

GAME 15 WEEKLY RELEASE



TITANS VS. 49ERS

THURSDAY, DECEMBER 23, 2021



PRESS RELEASE



TENNESSEE TITANS

Saint Thomas Sports Park | 460 Great Circle Road | Nashville, TN 37228 | 615-565-4100 | TennesseeTitans.com | @Titans

ROBBIE BOHREN Senior Director of Communications | DWIGHT SPRADLIN Director of Media Relations

JARED PUFFER Media Relations Manager | KIM SMITH Media Relations Coordinator

FOR IMMEDIATE RELEASE

DECEMBER 20, 2021



TITANS HOST 49ERS ON THURSDAY NIGHT FOOTBALL



Tennessee Titans (9-5) vs. San Francisco 49ers (8-6)

Thursday, Dec. 23, 2021 • 7:20 p.m. CST • Nissan Stadium • Nashville, Tenn. • TV: NFL Network & WZTV

NASHVILLE — The Tennessee Titans host the San Francisco 49ers this week in a primetime showdown on Thursday Night Football. Kickoff at Nissan Stadium (capacity 69,143) is scheduled for 7:20 p.m. CST on Dec. 23.

San Francisco makes its third all-time appearance at Nissan Stadium, which opened in 1999, and its first appearance at the venue since 2013. This marks the first Thursday primetime game for the Titans franchise against an NFC opponent.

THE BROADCAST

Thursday's contest will be nationally televised on NFL Network, and the telecast also can be seen locally in Nashville on WZTV FOX 17. The broadcast team includes play-by-play announcer **Kevin Burkhardt**, analyst **Greg Olsen** and reporters **Pam Oliver** and **Kristina Pink**.

Fans can livestream the broadcast on their mobile devices from the Titans Mobile App (iOS and Android), as well as on desktop computers and mobile web at TennesseeTitans.com. Restrictions apply. For information and more streaming options visit TennesseeTitans.com or NFL.com/ways-to-watch.

The Titans Radio Network and Nashville flagship 104.5 The Zone will carry the game across the Mid-South with the "Voice of the Titans" Mike Keith, analyst Dave McGinnis, sideline reporter Amie Wells and gameday host Rhett Bryan.

Additionally, Westwood One Sports will broadcast the game to a national radio audience. Play-by-play announcer **Ian Eagle** and analyst **Tony Boselli** will have the call.

TITANS RETURN HOME FOR TWO OF FINAL THREE GAMES

With three games remaining on the schedule, the Titans are 9-5 and hold a onegame lead over the 8-6 Indianapolis Colts in the AFC South. With any two combined Titans wins and/or Colts losses, the Titans will win their second consecutive division title. The Colts travel to face the Arizona Cardinals this week in a Saturday night matchup.

This is the first of two consecutive home games for the Titans. After Thursday night, they have a long rest before hosting the Miami Dolphins on Jan. 2. To close the regular season, the Titans play at the division rival Houston Texans on Jan. 9.

The Titans went to Pittsburgh last week and fell by a final score of 19-13. They led 13-3 in the third quarter, but the Steelers scored the game's final 16 points, and a final drive by the Titans offense ended at Pittsburgh's 10-yard line in the final minute of the fourth quarter.

The Titans defense surrendered only 168 total yards, the fewest by any Titans opponent since Sept. 19, 2010, when they yielded 127 yards in a game to the Steelers. Additionally, the Titans defense allowed only 35 rushing yards, 133 passing yards and 12 first downs.

Offensively, the Titans rushed for 201 yards at Pittsburgh, including 108 yards on a career-high 22 carries by **D'Onta Foreman. Ryan Tannehill** provided the Titans' lone touchdown on a one-yard run to tie his career high with seven rushing touchdowns on the season.

THE 49ERS

The 49ers have won two consecutive games to improve to 8-6 on the season. They are looking to gain ground in the NFC West on the 10-4 Arizona Cardinals and the second-place Los Angeles Rams, whose record is 9-4 prior to their Dec. 21 game against Seattle.

Last week, the 49ers hosted the Falcons and rushed for 162 yards and three touchdowns in a 31-13 victory. It was their fifth win in their last six games after beginning the season 3-5 in their first eight contests.

Kyle Shanahan is in his fifth season since being named head coach of the 49ers in 2017. He is looking to guide the 49ers back to the playoffs after previously taking them to the Super Bowl at the conclusion of the 2019 campaign.

San Francisco quarterback **Jimmy Garoppolo** has started 12 of the team's 13 games this season. The eighth-year quarterback arrived in San Francisco in a trade with New England in 2017, and in his fifth season with the club, he has passed for 3,172 yards and 18 touchdowns with eight interceptions and a 100.7 passer rating.

2021 TITANS SCHEDULE

All kickoff times Central

			Result,	7.97
Day	Date	Opponent	Kickoff	Score, TV
Sun.	Sept. 12	ARIZONA	L	13-38
Sun.	Sept. 19	at Seattle	W (OT)	33-30
Sun.	Sept. 26	INDIANAPOLIS	W	25-16
Sun.	Oct. 3	at New York Jets	L (OT)	24-27
Sun.	Oct. 10	at Jacksonville	W	37-19
Mon.	Oct. 18	BUFFALO	W	34-31
Sun.	Oct. 24	KANSAS CITY	W	27-3
Sun.	Oct. 31	at Indianapolis	W (OT)	34-31
Sun.	Nov. 7	at Los Angeles Rams	W	28-16
Sun.	Nov. 14	NEW ORLEANS	W	23-21
Sun.	Nov. 21	HOUSTON	L	13-22
Sun.	Nov. 28	at New England	L	13-36
Sun.	Dec. 5	Bye		
Sun.	Dec. 12	JACKSONVILLE	W	20-0
Sun.	Dec. 19	at Pittsburgh	L	13-19
Thu.	Dec. 23	SAN FRANCISCO	7:20 p.m.	NFLN
Sun.	Jan. 2	MIAMI	Noon*	CBS
Sun.	Jan. 9	at Houston	Noon*	CBS

* Time, TV subject to change

All games on Titans Radio Network (Flagship 104.5 The Zone)

AFC SOUTH STANDINGS

TEAM	W	L	<u>T</u>	PCT	CONF	DIV
Tennessee Titans	9	5	0	.643	6-4-0	4-1-0
Indianapolis Colts	8	6	0	.571	7-3-0	3-2-0
Houston Texans	- 3	11	0	.214	3-7-0	3-2-0
Jacksonville Jaguars	2	12	0	.143	2-7-0	0-5-0

<u>LAST WEEK:</u> NE 17 at Ind 27, Hou 30 at Jax 16, Ten 13 at Pit 19

THIS WEEK (central time): SF at TEN (Thu 7:20), Ind at Ari (Sat 7:15), LAR at Hou (Sun 12:00), Jax at NYJ (Sun 12:00)

NEXT WEEK (central time): Mia at TEN (Sun 12:00), LV at Ind (Sun 12:00), Jax at NE (Sun 12:00), Hou at SF (Sun 3:05)



GAME INFORMATION

Date of Game Thursday, Dec. 23, 2021

 Kickoff Time
 7:20 p.m. CST

 Venue
 Nissan Stadium

 Location
 Nashville, Tenn.

Surface Natural Grass Capacity 69,143

Home Team Tennessee Titans (9-5)

 Website
 www.TennesseeTitans.com

 Media Guide
 www.TennesseeTitans.com/Media

 Franchise since
 1960 (1960-96 Houston Oilers; 1997-98

Tennessee Oilers)

Ownership Amy Adams Strunk (Chairman, Board

of Directors); Kenneth S. Adams, IV (Board of Directors); Barclay Adams; Susan Lewis

President/CEO Burke Nihill EVP/General Manager Jon Robinson

Head Coach Mike Vrabel (since 2018)

Defensive Coordinator Shane Bowen **Offensive Coordinator** Todd Downing

2021 NFL Offensive Rank 18 (Total), 5 (Rush), 25 (Pass) **2021 NFL Defensive Rank** 9 (Total), 2 (Rush), 19 (Pass)

Visiting Team.....San Francisco 49ers (8-6)

Website..... www.49ers.com

Franchise since 1950

Co-Chairman Denise DeBartolo York

 Co-Chairman
 John York

 Chief Executive Officer
 Jed York

 General Manager
 John Lynch

Head Coach Kyle Shanahan (since 2017)

Special Teams Coordinator . . . Richard Hightower Offensive Coordinator Mike McDaniel Defensive Coordinator DeMeco Ryans

2021 NFL Offensive Rank 11 (Total), 7 (Rush), 13 (Pass) **2021 NFL Defensive Rank** 6 (Total), 12 (Rush), 6 (Pass)

Referee.....Shawn Hochuli

Television.....NFL Network & WZTV FOX 17

In Nashville. WZTV FOX 17

Mobile* Titans Mobile Site, Titans App, NFL App,

Yahoo! Sports App

*Geographic and device restrictions apply. Data charges may apply.

 Play-by-Play
 Kevin Burkhardt

 Analyst
 Greg Olsen

Reporters Pam Oliver and Kristina Pink

Radio Titans Radio Network

 Play-by-Play
 Mike Keith

 Analyst
 Dave McGinnis

 Gameday Host
 Rhett Bryan

 Reporter
 Amie Wells

National Radio Westwood One Sports

Play-by-Play lan Eagle
Analyst Tony Boselli

Satellite Radio Sirius 88, XM 88, SXM 88 (Streaming 88)

Scheduled Gameday Promotions (subject to change)

Charitable Drive..... Snacks for The Bridge Ministry

Honorary 12th Titan...... Surprise guest **National Anthem** Mandisa

Halftime Performance Titans Light Show Extravaganza

presented by BETMGM

QUICK CLICKS

Page 2

From Last Week's Game

Game Center

Gamebook (PDF)

Watch Highlights

Postgame Press Conference Video: Mike Vrabel

Jim Wyatt: Six Things That Stood Out

Game Photos

Titans Information

Titans 2021 Media Guide

Titans Tickets

Titans in the Community
Nissan Stadium Information

The OTP: Official Titans Podcast

WHAT TO LOOK FOR THIS WEEK

DL DENICO AUTRY

- > Can record his third consecutive game with at least one sack.
- Needs two sacks to match his career high of nine sacks in a season (2018).

K RANDY BULLOCK

Needs two points (98 in 2021) to reach 100 points for the fourth time in his career.

S KEVIN BYARD

- With 23 career interceptions, he needs one interception to tie Zeke Moore (24) for 10th place on the franchise's career interception list. He is currently tied with Willie Alexander (23) and Samari Rolle (23) for 11th place.
- > Needs one interception to register his second season with at least six interceptions (2017).

TE ANTHONY FIRKSER

> Needs two receptions to reach 100 for his career.

RB D'ONTA FOREMAN

Can register his third 100-yard rushing performance in a four-game span.

WR JULIO JONES

- ➤ Can record his 63rd career 100-yard receiving game in the regular season and postseason. It would be his 60th such performance in the regular season, ahead of **Marvin Harrison** (59) for third place in NFL history behind only **Jerry Rice** (76) and **Randy Moss** (64).
- With 13,265 career receiving yards, he needs 118 yards to pass Torry Holt (13,382) for 16th place on the NFL's all-time career receiving yards list

P BRETT KERN

Scheduled to appear in his 195th career game with the Titans, which would put him ahead of Brad Hopkins (194 games from 1993 to 2005) for third on the franchise's all-time games played list. Only Bruce Matthews (296) and Elvin Bethea (210) have more career games with the Titans/Oilers.

OLB HAROLD LANDRY III

With 11 sacks in 2021, he needs two sacks to rank second on the franchise's "Titans era" (1999–present) single-season sack list. He would trail only **Jevon Kearse**, who had 14.5 sacks in 1999.

QB RYAN TANNEHILL

- Can record his 25th career 300-yard passing game and his ninth such performance since joining the Titans in 2019. Nine 300-yard games with the Titans would put him past **Marcus Mariota** (eight) for fourth place in franchise history.
- Needs one rushing touchdown to set a new career high for a season, surpassing his total of seven rushing touchdowns in 2020.
- Can extend his streak to 13 consecutive games with at least one passing or rushing touchdown.

THIS WEEK'S CHARITABLE DRIVE

THIS WEEK'S PARTNER: The Bridge Ministry

ITEMS NEEDED: Individually packaged snack items

Fans attending Sunday's game are encouraged to participate in this week's drive for The Bridge Ministry, a local non-profit that provides service to the food insecure, poor, homeless and partner agencies to bring necessities for everyday life to the needy. Individually packaged snack items are requested, particularly packaged chips and crackers, such as peanut butter crackers. Items can be dropped off at several collections sites near the gates at Nissan Stadium prior to kickoff. The donated food items will be used to prepare snack packs for kids on free and reduced lunch in the Nashville area.



SERIES AT A GLANCE

- Overall series (regular & postseason): 49ers lead 9-5
- Regular season series: 49ers lead 9-5
- Postseason series: None
- Total points: Titans 283, 49ers 321
- Current streak: Two wins by 49ers
- > Titans at home vs. 49ers: 2-5
- Titans on the road vs. 49ers: 3-4
- Longest winning streak by Titans: 2 (twice, last 2005-09)
- Longest losing streak by Titans: 4 (1981-90)
- Titans vs. 49ers at Nissan Stadium: 1-1
- Last time at Nissan Stadium: 49ers 17 at TITANS 31 (10-20-13)
- > Titans vs. 49ers at Levi's Stadium: 0-1
- Last time at Levi's Stadium: Titans 23 at 49ERS 25 (12-17-17)
- First time: 49ERS 30 at Oilers 20 (1-15-70)
- Mike Vrabel's record vs. 49ers: 0-0
- Kyle Shanahan's record vs. Titans: 1-0
- Mike Vrabel's record vs. Kyle Shanahan: 0-0

A TITANS VICTORY WOULD ...

- ➤ Give the Titans a 3-0 record in primetime games in 2021.
- Improve the Titans' all-time record at Nissan Stadium, including playoffs, to 108-81.
- Improve their all-time franchise record to 12-12 in Thursday games, including a 5-3 mark in Thursday primetime home games in the "Titans era" (since 1999).
- Give the Titans their second consecutive season with at least 10 wins. The last time they did so was 2007 (10 wins) to 2008 (13).
- Improve Mike Vrabel's career record to 41-26 as a head coach, including playoffs.
- Improve QB Ryan Tannehill's combined starting record in the regular season and playoffs to 72-61, including a 30-15 record with the Titans.

SERIES HISTORY

In total, the Titans and 49ers have met only 14 times since the AFL-NFL merger in 1970. The 49ers lead the series 9-5, including 49ers wins in each of the last two meetings.

Most recently, the Titans and 49ers played on Dec. 17, 2017, when the Titans made their first appearance at Levi's Stadium, which opened in 2014. **Ryan Succop** made a 50-yard field goal to provide the Titans a one-point lead with 1:07 remaining in the fourth quarter, but the 49ers responded with a 45-yard field goal by **Robbie Gould** as time expired to give them a 25-23 victory.

The last Titans-49ers game at Nissan Stadium was on Oct. 20, 2013. Titans quarterback **Jake Locker** passed for 326 yards and two touchdowns, but the Titans were unable to overcome the 49ers scoring the first 24 points of the game. San Francisco quarterback **Colin Kaepernick** completed 12 of his first 14 pass attempts and rushed for 68 yards and a score.

The Titans played a memorable game at Candlestick Park in 1999, when the 3-0 Titans were still in the beginning stages of their run to Super Bowl XXXIV. Highlights included a 54-yard touchdown pass from Titans quarterback **Neil O'Donnell** to **Eddie George** and a blocked punt by **Anthony Dorsett**. The 49ers eventually took the lead on **Jeff Garcia's** 22-yard touchdown pass to **Terrell Owens**. Late in the fourth quarter, the Titans trailed 24-16 when O'Donnell found wide receiver **Yancey Thigpen** for a 32-yard touchdown. The Titans attempted a two-point coversion to tie the game, but a stubborn 49ers defense tackled George short of the goal line to preserve the San Francisco victory.

The initial Oilers-49ers game occurred in Houston on Nov. 15, 1970. The 49ers won 30-20, one of 10 regular season victories that year for the eventual NFC West Champions.

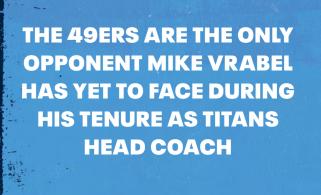
ALL-TIME SERIES RESULTS

TITANS vs. 49ERS 49ers lead 9-5

Date	Site	W/L	Score
11-15-70	Hou	L	20-30
12-7-75	SF	W	27-13
9-17-78	Hou	W	20-19
12-13-81	SF	L	6-28
10-21-84	Hou	L	21-34
11-8-87	SF	L	20-27
10-7-90	Hou	L	21-24
12-25-93	SF	W	10-7
10-27-96	Hou	L	9-10
10-3-99	SF	L	22-24
11-27-05	Ten	W	33-22
11-8-09	SF	W	34-27
10-20-13	Ten	L	17-31
12-17-17	SF	L	23-25







MOST RECENT MATCHUPS

2005 Week 12 • Nov. 27, 2005 • 49ers 22 at TITANS 33

Steve McNair passes for 343 yards and three touchdowns ... Running back Chris Brown records his first career 100-yard receiving game of his career (105) ... Rob Bironas boots four field goals, defensive end Kyle Vanden Bosch records two sacks, and the Titans defense forces four turnovers, including a key interception by middle linebacker Keith Bulluck in the second quarter ... The Titans trail at the half 14-9 but storm back with 24 consecutive points, including a 41-yard touchdown catch by Brown and a 50-yard touchdown catch by Roydell Williams.

2009 Week 9 • Nov. 8, 2009 • TITANS 34 at 49ers 27

Chris Johnson rushes for 135 yards and two touchdowns ... Vince Young passes for 172 yards and rushes for a seven-yard score ... The Titans defense intercepts three Alex Smith passes and adds four sacks and a fumble recovery ... The score is tied 17-17 through three quarters before the Titans score 17 points in the fourth quarter ... Cornerback Cortland Finnegan scores and seals the win with a 39-yard interception return for a touchdown with less than three minutes remaining.


2013 Week 7 • Oct. 20, 2013 • 49ERS 31 at Titans 17

The 49ers convert eight of their first 10 third downs and score the game's first 24 points while holding the Titans scoreless until the fourth quarter ... 49ers quarterback Colin Kaepernick passes for 199 yards and adds 68 rushing yards and a rushing touchdown ... Frank Gore scores on a pair of one-yard runs for the 49ers ... The Titans cut the deficit to 24-10 before a muffed punt return results in another 49ers touchdown ... Jake Locker passes for 326 yards, two touchdowns and an interception.

2017 Week 15 • Dec. 17, 2017 • Titans 23 at 49ERS 25

Robbie Gould makes six field goals, including the game-winner from 45 yards as time expires ... Gould's game-winner follows a 50-yarder by Ryan Succop that put the Titans ahead 23-22 with 1:07 remaining ... Jimmy Garoppolo passes for 381 yards and engineers seven scoring drives in nine San Francisco possessions ... 49ers receiver Marquise Goodwin records a game-high 10 receptions for 114 yards ... Marcus Mariota passes for 241 yards and a pair of touchdowns.





Click to access the 2021 Titans Media Guide

NOTABLE PERFORMANCES VS. THE 49ERS

LB JAYON BROWN

On 12/17/17 at San Francisco, rookie Brown posted five tackles and one sack.

<u>LB ZACH CUNNINGHAM</u>

On 12/10/17 against San Francisco, Cunningham tallied nine tackles and a half sack while with the Houston Texans.

OLB BUD DUPREE

On 9/20/15 against San Francisco, Dupree tallied four tackles and one sack as a rookie with the Pittsburgh Steelers.

RB DONTRELL HILLIARD

On 10/7/19 at San Francisco, Hilliard returned three kickoffs for 64 yards including a long of 26 while with the Cleveland Browns.

CB JACKRABBIT JENKINS

On 12/2/12 against San Francisco, Jenkins tallied five tackles and one fumble recovery that he returned two yards for a score. It marked his third touchdown in two games as a member of the St. Louis Rams.

WR JULIO JONES

- In two career regular season games against the 49ers, Jones has compiled 23 receptions for 271 yards and two touchdowns while with the Atlanta Falcons.
- On 1/20/13 against San Francisco in the NFC Championship, Jones registered postseason-career-highs with 11 catches for 182 yards with two touchdowns. He set a Falcons franchise record for the most receiving yards in a postseason game and tied the club's playoff record of 11 receptions.
- On 11/8/15 at San Francisco, Jones caught 10 passes for 137 yards including a long of 54, recording his fourth game with 10-plus receptions and his fifth 100-yard receiving game.
- On 12/15/19 at San Francisco, Jones collected a season-best 13 receptions for 134 yards and two touchdowns, including the game-winning five-yard touchdown catch with two seconds remaining in the game for a 23-22 victory.

QB RYAN TANNEHILL

On 11/27/16 against San Francisco, Tannehill completed 20 of 30 passes for 285 yards and three touchdowns with no interceptions for a passer rating of 130.6 while with the Miami Dolphins. He added six carries for 34 yards.

Regular Season Week 16: Titans vs. 49ers



Titans 23, 49ers 25

2017 Week 15 • Sunday, Dec. 17, 2017 • 1:25 p.m. PST • Levi's Stadium

In Week 15 of the 2017 season, the Titans concluded a two-week West Coast trip with the franchise's first visit to Levi's Stadium. Tennessee fell to the San Francisco 49ers by a score of 25-23

San Francisco got on the board first with a field goal on its opening possession to take an early 3-0 lead, and Tennessee punted on its opening possession to give the ball back to the 49ers. On the following drive, DT Jurrell Casey deflected 49ers QB Jimmy Garoppolo's third down pass and caused an incompletion, which held the 49ers to another field goal as San Francisco went up 6-0. The Titans responded on the following possession, as QB Marcus Mariota drove the offense down the field into 49ers territory with help from first downs by RBs DeMarco Murray, Derrick Henry, and WR Rishard Matthews. Tennessee got on the board on a 40-yard field goal by K Ryan Succop to make the score

In the second quarter, San Francisco constructed its third consecutive scoring drive as Garoppolo connected on a five-yard touchdown pass to 49ers TE Garrett Celek as San Francisco took a 13-3 lead. With Tennessee driving on the following possession, Mariota completed a six-yard pass to TE Delanie Walker, but Walker fumbled the ball and gave possession back to the 49ers at the Titans' 37-yard line. San Francisco capitalized on the turnover and tacked on another field goal to extend its lead to 16-3. Later in the second quarter, Mariota led the offense on a quick scoring drive as he connected with WRs Corey Davis, Eric Decker and Matthews for four first downs. Mariota finished the drive by hitting Walker for a four-yard score to cut San Francisco's lead to 16-10 heading into halftime.

Tennessee made it a three-point game as Succop tacked on another field goal in the third quarter to make it 16-13, San Francisco. On the next Titans possession, with first downs by Henry, Walker, Matthews and Decker, Mariota connected with Matthews for an eight-yard touchdown. Tennessee took its first lead of the day as the Titans went up 20-16.

In the fourth quarter, Tennessee lost the lead over as the defense surrendered a pair of 49ers field goals to make the score 22-20, San Francisco. The Titans regained possession, down by one point with 3:08 remaining in regulation. Mariota led the offense from the Tennessee 25-yard line down to the San Francisco 32-yard line in two minutes and

one second, but the Titans were forced to settle for a field goal. Succop nailed a 50-yard kick as Tennessee regained the lead, 23-22. With just over one minute remaining to play, Garoppolo and the 49ers offense took the field in search of a game-winning score. San Francisco drove 48 yards into Tennessee territory and converted a 45-yard field goal as time expired. Tennessee was unable to hang on and fell to San Francisco, 25-23.

SCORING					
	1	2	3	4	Final
Tennessee	0	10	3	10	23
San Francisco	6	10	0	9	25

TEAM	SCORING PLAY	TIME
49ers	R.Gould 38 yd. Field Goal	1-8:51
49ers	R.Gould 48 yd. Field Goal	1-4:35
Titans	R.Succop 40 yd. Field Goal	2-14:06
49ers	G.Celek 5 yd. pass from J.Garoppolo (R.Gould kick)	2-5:30
49ers	R.Gould 28 yd. Field Goal	2-1:37
Titans	D.Walker 4 yd. pass from M.Mariota (R.Succop kick)	2-0:29
Titans	R.Succop 31 yd. Field Goal	3-8:29
Titans	R.Matthews 8 yd. pass from M.Mariota (R.Succop kick)	4-13:31
49ers	R.Gould 50 yd. Field Goal	4-8:27
49ers	R.Gould 48 yd. Field Goal	4-3:08
Titans	R. Succop 50 yd. Field Goal	4-1:07
49ers	R. Gould 45 yd. Field Goal	4-0:00

Missed FGs: None Attendance: 70.133 Time of Game: 3:07

Weather: Sunny, 65° F, wind N 12-22 mph

Referee: John Parry

CLICK TO WATCH HIGHLIGHTS



TEAM STATISTICS

	Titans	49ers
TOTAL FIRST DOWNS	23	23
THIRD DOWN EFFICIENCY	6-12-50%	7-14-50%
FOURTH DOWN EFFICIENCY	1-1-100%	0-0-0%
TOTAL NET YARDS	328	414
Plays - Avg.	62-5.3	68-6.1
NET YARDS RUSHING	90	51
Rushes - Avg.	28-3.2	22-2.3
NET YARDS PASSING	238	363
Sacks - Yards Lost	1-3	3-18
PASS ATT-COMP-INT	33-23-0	43-31-0
PUNTS - Avg.	2-55.5	1-43.0
PUNT RETURNS - Yards	1-0	1-12
KICKOFF RETURNS - Yards	1-21	4-65
INTERCEPTIONS - Yards	0-0	0-0
PENALTIES Number and Yards	3-22	7-70
FUMBLES - Lost	1-1	0-0
TOUCHDOWNS	2	1
FIELD GOALS Made-Attempts	3-3	6-6
RED ZONE EFFICIENCY	2-3-67%	1-4-25%
GOAL TO GO EFFICIENCY	2-2-100%	1-2-50%
SAFETIES	0	0
GIVEAWAYS	1	0
TAKEAWAYS	0	1
TIME OF POSSESSION	27:25	32:35

TITANS STARTERS	49ERS STARTERS								
OFFENSE	DEFENS	SE	OFF	OFFENSE			DEFENSE		
WR 13 T.Taylor	DE 94	4 A.Johnson	WR	18	L.Murphy	LDE	95	T.Carradine	
TE 82 D.Walker	NT 96	S.Williams	LT	74	J.Staley	LDT	90	E.Mitchell	
LT 77 T.Lewan	DT 99	J.Casey	LG	75	L.Tomlinson	RDT	99	D.Buckner	
LG 67 Q.Spain	OLB 93	B E.Walden	С	67	D.Kilgore	RDE	94	S.Thomas	
C 60 B.Jones	ILB 59	W.Woodyard	RG	63	B.Fusco	MIKE	56	R.Foster	
RG 64 J.Kline	ILB 54	4 A.Williamson	RT	68	Z.Beadles	WILL	50	B.Coyle	
RT 78 J.Conklin	OLB 98	B.Orakpo	TE	88	G.Celek	CB	24	K.Williams	
WR 87 E.Decker	CB 25	5 A.Jackson	WR	11	M.Goodwin	LCB	23	A.Witherspoon	
WR 84 C.Davis	CB 26	6 L.Ryan	QB	10	J.Garoppolo	RCB	36	D.Johnson	
QB 8 M.Mariota	SS 37	7 J.Cyprien	FB	44	K.Juszczyk	SS	38	A.Colbert	
RB 29 D.Murray	FS 31	I K.Byard	RB	28	C.Hyde	FS	35	E.Reid	

Yds

Avg

Rushing

D.Murray		18	59	3.3		11	U
D.Henry	7		19	2.7		10	0
T.Taylor		1	8	8.0		8	0
M.Mariota		2	4	2.0		2	0
Total		28	90	3.2		11	0
		_					
Passing	Att	Cmp	Yds	TD	Lg	IN	Rt
M. Mariota	33	23	241	2	25	0 1	110.8
Total	33	23	241	2	25	01	10.8
Receiving		No	Yds	Avg		Lg	TD
R.Matthews		6	95	15.8		25	1
E.Decker		5	63	12.6		17	0
D.Walker		5	37	7.4		13	1
C.Davis		3	28	9.3		13	0
D.Henry		2	9	4.5		8	0
J.Smith		1	5	5.0		5	0
D.Murray		1	4	4.0		4	0
Total		23	241	10.5		25	2
Interceptions		No	Yds	Avg		Lg	TD
Total		0	0	-		-	0

Leading Tacklers (Coaching Totals)

W. Woodyard 12-7-5; J. Casey 6-6-0; A. Jackson 6-6-0; A. Williamson 6-6-0

Sacks: J. Brown 1; A. Williamson 1; W. Woodyard 1 FF: None FR: None

49ERS INDIVIDUAL STATISTICS

Rushing	Att	Yds	Avg	Lg	TD
C.Hyde	16	25	1.6	8	0
M.Breida	5	16	3.2	6	0
M.Goodwin	1	10	10.0	10	0
Total	22	51	2.3	10	0
M.Goodwin	1	10	10.0	10	(

Passing	Att	Cmp	Yds	TD	Lg	IN Rt	_
J. Garoppolo	43	31	381	1	54	0106.8	
Total	43	31	381	1	54	0106.8	

Receiving	No	Yds	Avg	Lg	TD
M.Goodwin	10	114	11.4	18	0
K.Bourne	4	85	21.3	54	0
G.Kittle	4	52	13.0	24	0
T.Taylor	4	40	10.0	17	0
G.Celek	3	63	21.0	41	1
K.Juszczyk	2	16	8.0	9	0
C.Hyde	2	14	7.0	8	0
A.Robinson	1	3	3.0	3	0
J.Garoppolo	1	-6	-6.0	-6	0
Total	31	381	12.3	54	1
Interceptions	No	Yds	Avg	Lg	TD

Total

Leading Tacklers (Press Box Totals) D. Buckner 9-7-2; R. Foster 8-7-1; E. Reid 8-6-2

Sacks: D. Buckner 0.5; T. Carradine 0.5 FF: B. Coyle 1 FR: A. Colbert 1

2021 TALI	OF 1	THE T	APE
OFFENSE	S.F.	Tenn.	NFL/Avg
GAMES (Won-Lost)	8-6	9-5	1
FIRST DOWNS Rushing	297 109	306 117	281.7 91.0
Passing	161	160	164.8
Penalty	27	29	25.81
YDS GAINED (tot)	5133	4831	4759.7
Avg per Game RUSHING (net)	366.6 1773	345.1 1992	346.2 1564.5
Avg per Game	126.6	142.3	113.8
Rushes	410	455	363.9
Yards per Rush PASSING (net)	4.3 3360	4.4 2839	4.3 3195.1
Avg per Game	240.0	202.8	232.4
Passes Att.	423	455	477.8
Completed	277	301	310.2
Pct Completed Yards Gained	65.5 3526	66.2 3129	64.9 3410.7
Sacked	27	41	31.2
Yards Lost	166	290	215.5
Had intercepted	9	14	11.3
Yards Opp Ret Opp TDs on Int	105 0	252 0	141.4 1.0
PUNTS	49	45	53.2
Avg Yards	46.0	43.7	45.9
PUNT RETURNS	28	23	22.4
Avg Return Returned for TD	7.9 0	10.5 0	8.7 0.0
KICKOFF RETURNS	31	34	27.6
Avg Return	19.2	18.8	22.2
Returned for TD	0	0	0.2
PENALTIES	84	86	85.1
Yards Penalized FUMBLES BY	858 18	804 22	732.1 16.9
Fumbles Lost	10	11	7.2
Opp Fumbles	30	14	16.9
Opp Fum Lost	11	5	7.2
POSS. TIME (avg) TOUCHDOWNS	30:38	32:48 39	30:00 36.0
Rushing	20	20	12.9
Passing	21	15	21.2
Returns	2 35/39	4	1.9
EXTRA-PT KICKS 2-PT CONVERSIONS	2/3	33/37 2/2	93% 50%
FIELD GOALS/FGA	21/26	22/27	22/26
POINTS SCORED	360	337	315.2
DEFENSE	- F	Tonn	NFL/Avg
DEFENSE POINTS ALLOWED	S.F. 314	Tenn. 309	315.2
OPP FIRST DOWNS	268	275	281.7
Rushing	84	74	91.0
Passing Penalty	151 33	168 33	164.8 25.8
OPP YARDS GAINED	4505	4609	4759.7
Avg per Game	321.8	329.2	346.2
OPP RUSHING(net)	1520	1217	1564.5
Avg per Game Rushes	108.6 361	86.9 310	113.8 363.9
Yards per Rush	4.2	3.9	4.3
OPP PASSING(net)	2985	3392	3195.1
Avg per Game	213.2	242.3	232.4
Passes Att. Completed	451 308	521 328	477.8 - 310.2
Pct Completed	68.3	63.0	64.9
Sacked	36	35	31.2
Yards Lost	279	265	215.5
INTERCEPTED BY Yards Returned	6 134	13 107	11.3 141.4
Returned for TD	2	2	1.0
OPP PUNT RETURNS		16	22.4
Avg return	5.8	10.8	8.7
OPP KICKOFF RET	43 23.5	35 20.6	27.6
Avg return OPP TOUCHDOWNS	37	33	22.2 36.0
Rushing	16	13	12.9
Passing	20	20	21.2
Returns	1	0	1.9

2021 SCHEDULE & RESULTS



REGIII	ΔR	SE	A SON

Date	Opponent	VV/L	Score
09/12	Arizona	L	13-38
09/19	at Seattle	W (OT)	33-30
09/26	Indianapolis	W	25-16
10/03	at N.Y. Jets	L (OT)	24-27
10/10	at Jacksonville	W	37-19
10/18	Buffalo	W	34-31
10/24	Kansas City	W	27-3
10/31	at Indianapolis	W (OT)	34-31
11/07	at L.A. Rams	W	28-16
11/14	New Orleans	W	23-21
11/21	Houston	L	13-22
11/28	at New England	L	13-36
12/12	Jacksonville	W	20-0
12/19	at Pittsburgh	L	13-19
12/23	San Francisco		
01/02	Miami		
01/09	at Houston		

F. Warner

108

62

46

49ers



Page 6

REGULAR SEASON

	112002711102		
Date	Opponent	W/L	Score
09/12	at Detroit	W	41-33
09/19	at Philadelphia	W	17-11
09/26	Green Bay	L	28-30
10/03	Seattle	L	21-28
10/10	at Arizona	L	10-17
10/24	Indianapolis	L	18-30
10/31	at Chicago	W	33-22
11/07	Arizona	L	17-31
11/15	L.A. Rams	W	31-10
11/21	at Jacksonville	W	30-10
11/28	Minnesota	W	34-26
12/05	at Seattle	L	23-30
12/12	at Cincinnati	W (OT)	26-23
12/19	Atlanta	W	31-13
12/23	at Tennessee		
01/02	Houston		
01/09	at L.A. Rams		

ANAI DECLII	AD CEACON INDI	VIDUALLEADERS
	ar season indli	VIDUALICADERS

2	021 REG	ULAF	R SE	4 SO	N IN	DIVI	DU/	AL L	EA	DERS_	
Passing		Att	Cmp	Yds	Pct	Y/Att	TD	Int	Lg	Sack/Lost	Rtg
Titans	R. Tannehill	452	299	3,118	66.2	6.9	14	14	57t	41/290	83.4
49ers	J. Garoppolo	374	252	3,172	67.4	8.5	18	8	83	24/159	100.7
Rushing		No.	Yds	Avg	Long	TD					
Titans	D. Henry	219	937	4.3	76t	10					
	D. Foreman	77	348	4.5	30	1					
	R. Tannehill	46	243	5.3	28	7					
	D. Hilliard	34	228	6.7	68t	1					
49ers	E. Mitchell	165	759	4.6	39	5					
	D. Samuel	39	269	6.9	49	7					
	J. Wilson	65	249	3.8	17	1					
	T. Sermon	41	167	4.1	16	1					
Receiving		No.	Yds	Ava	Long	TD					
Titans	A. Brown	46	615	13.4	57t	3					
	N. Westbrook-lk		360	11.3	46	3					
	J. McNichols	28	240	8.6	27	1					
	A. Firkser	26	198	7.6	14	0					
49ers	G. Kittle	63	850	13.5	48t	6					
100.0	D. Samuel	61	1,088	17.8	83	5					
	B. Aiyuk	42	585	13.9	37	4					
	K. Juszczyk	25	242	9.7	26	1					
Intercentic	one	No	Yds	Δνα	Long	TD					
Interception Titans	K. Byard	No.	66	13.2	Long 24t	1 1 1 1					
49ers	J. Ward	5 2	27	13.5		1					
49ers	J. Ward	2	21	13.5	27t	I					
Punting		No.	Yds	Avg	Net	TB	In	Lg	В		
Titans	B. Kern	34	1,501	44.1	40.2	0	12	59	0		
49ers	M. Wishnows	ky 49	2,252	46.0	42.0	5	18	67	0		
Punt Retu		No.	FC	Yds	Avg	Lg	TD				
Titans	C. Rogers	23	18	242	10.5	55	0				
49ers	B. Aiyuk	25	10	174	7.0	27	0				
Kickoff Re	eturns	No.	Yds	Avg	Lg	TD					
Titans	C. Rogers	12	225	18.8	30	0					
49ers	T. Cannon	16	328	20.5	68	0					
Scoring/K	ickers	PAT	FG	Pts							
Titans	R. Bullock	32/35	22/26	98							
49ers	R. Gould	32/33	14/17	74							
Sacks		Tot									
Titans	H. Landry	11.0									
49ers	N. Bosa	15.0									
Tackles		Tot	Solo	Asst							
Titans	K. Byard	73	47	26							
1110115	K. Dyalu	100	62	46							

2021 INDIVIDUAL NFL RANKINGS

TennesseeTitans.com/Media

(qualifiers only, where applicable)

Category	Team	Player	Stat	NFL Rank
Passer Rating	Titans	Ryan Tannehill	83.4	26
	49ers	Jimmy Garoppolo	100.7	7
Passing Yards	Titans	Ryan Tannehill	3,118	15
	49ers	Jimmy Garoppolo	3,172	13
Passing TDs	Titans	Ryan Tannehill	14	30t
	49ers	Jimmy Garoppolo	18	14t
Rushing Yards	Titans	Derrick Henry	937	4
	49ers	Elijah Mitchell	759	14
Rushing Average	Titans	Derrick Henry	4.28	23
	49ers	Elijah Mitchell	4.60	12
Rushing TDs	Titans	Derrick Henry	10	4t
	49ers	Elijah Mitchell	5	16t
Receptions	Titans	A.J. Brown	46	57t
	49ers	George Kittle	63	26
Receiving Yards	Titans	A.J. Brown	615	46
	49ers	Deebo Samuel	1,088	6
Receiving TDs	Titans	(three tied)	3	60t
	49ers	George Kittle	6	18t
Sacks	Titans	Harold Landry III	11.0	8t
	49ers	Nick Bosa	15.0	2t
Interceptions	Titans	Kevin Byard	5	4t
	49ers	Jimmie Ward	2	33t

2021 SITUATIONAL RECORDS

TENNESSE	E TITANS	SAN FRANCISCO 49ERS		
Total	9 - 5	Home	3 - 4	
Home	5 - 2	Away	5 - 2	
Away	4 - 3	Grass	6 - 5	
Grass	6 - 3	Turf	2 - 1	
Turf	3 - 2	AFC	2 - 1	
AFC	6 - 4	NFC	6 - 5	
NFC	3 - 1	In Division	1 - 4	
In Division	4 - 1	Out Division	7 - 2	
Out Division	5 - 4	Indoor	1 - 1	
Indoor	0 - 0	Outdoor	7 - 5	
Outdoor	9 - 5	Total	8 - 6	
September	2 - 1	September	2 - 1	
October	4 - 1	October	1 - 3	
November	2 - 2	November	3 - 1	
December	1 - 1	December	2 - 1	
Sunday	8 - 5	Sunday	7 - 6	
Monday	1 - 0	Monday	1 - 0	

THE TITANS ARE 12-4
AGAINST NFC TEAMS SINCE
MIKE VRABEL BECAME THE
TEAM'S HEAD COACH
IN 2018

				Total State
THIS W	EEK'S NFL S	CHEDUL	=	
	All Times Centra	1	1	
				遊
Thursday, Dec. 2	<u>23</u>		744	
San Francisco	at Tennessee	NFLN	7:20	
				34
Saturday, Dec. 2	<u>!5</u>			
Cleveland	at Green Bay	FOX/NFLN/	3:30	
		Amazon	17.3	
Indianapolis	at Arizona	NFLN	7:15	148
Sunday, Dec. 26			100	Circ
Detroit	at Atlanta	FOX	12:00	
Tampa Bay	at Carolina	FOX	12:00	
Baltimore	at Cincinnati	CBS	12:00	
L.A. Chargers	at Houston	CBS	1:00	
L.A. Rams	at Minnesota	FOX	12:00	
Buffalo	at New England	CBS	12:00	131
Jacksonville	at New York Jets	CBS	12:00	1
New York Giants	at Philadelphia	FOX	12:00	1
Chicago	at Seattle	FOX	3:05	器
Pittsburgh	at Kansas City	CBS	3:25	
Denver	at Las Vegas	CBS	3:25	
Washington	at Dallas	NBC	7:20	18
			4.0	
Monday, Dec. 27		1 2 3 3 3	- 3	
Miami	at New Orleans	ESPN	7:15	

LAST WEEK'S STARTERS

Titans vs. Steelers | 49ers vs. Falcons

	TITANS OFFENSE				49ERS DEFENSE		
WR	2	Julio Jones	LDE	56	Samson Ebukam		
TE	85	MyCole Pruitt	LDT	91	Arik Armstead		
LT	77	Taylor Lewan	RDT	93	D.J. Jones		
LG	62	Aaron Brewer	RDE	97	Nick Bosa		
С	60	Ben Jones	NB	24	K'Waun Williams		
RG	64	Nate Davis	MIKE	54	Fred Warner		
RT	72	David Quessenberry	WILL	36	Marcell Harris		
TE	87	Geoff Swaim	LCB	20	Ambry Thomas		
WR	15	Nick Westbrook-Ikhine	RCB	26	Josh Norman		
QB	17	Ryan Tannehill	FS	1	Jimmie Ward		
RB	40	Dontrell Hilliard	SS	3	Jaquiski Tartt		
	TI	TANS DEFENSE		49	ERS OFFENSE		
DT	TI 95	TANS DEFENSE Kyle Peko	TE	49	DERS OFFENSE Charlie Woerner		
DT NT		Kyle Peko Naquan Jones	TE TE		Charlie Woerner George Kittle		
	95	Kyle Peko		89	Charlie Woerner		
NT	95 90	Kyle Peko Naquan Jones	TE	89 85 71	Charlie Woerner George Kittle		
NT DT	95 90 98	Kyle Peko Naquan Jones Jeffery Simmons	TE LT	89 85 71	Charlie Woerner George Kittle Trent Williams Laken Tomlinson		
NT DT OLB	95 90 98 58	Kyle Peko Naquan Jones Jeffery Simmons Harold Landry III	TE LT LG	89 85 71 75	Charlie Woerner George Kittle Trent Williams Laken Tomlinson		
NT DT OLB OLB	95 90 98 58 48	Kyle Peko Naquan Jones Jeffery Simmons Harold Landry III Bud Dupree	TE LT LG C	89 85 71 75 50	Charlie Woerner George Kittle Trent Williams Laken Tomlinson Alex Mack		
NT DT OLB OLB LB	95 90 98 58 48 54	Kyle Peko Naquan Jones Jeffery Simmons Harold Landry III Bud Dupree Rashaan Evans	TE LT LG C RG	89 85 71 75 50	Charlie Woerner George Kittle Trent Williams Laken Tomlinson Alex Mack Daniel Brunskill		
NT DT OLB OLB LB ILB	95 90 98 58 48 54 41	Kyle Peko Naquan Jones Jeffery Simmons Harold Landry III Bud Dupree Rashaan Evans Zach Cunningham	TE LT LG C RG RT	89 85 71 75 50 60 66	Charlie Woerner George Kittle Trent Williams Laken Tomlinson Alex Mack Daniel Brunskill Tom Compton		
NT DT OLB OLB LB ILB	95 90 98 58 48 54 41 26	Kyle Peko Naquan Jones Jeffery Simmons Harold Landry III Bud Dupree Rashaan Evans Zach Cunningham Kristian Fulton	TE LT LG C RG RT WR	89 85 71 75 50 60 66 11	Charlie Woerner George Kittle Trent Williams Laken Tomlinson Alex Mack Daniel Brunskill Tom Compton Brandon Aiyuk Jimmy Garoppolo		



WHERE THE TEAMS RANK IN 2021

2021 <u>OFFENSIVE</u> STATISTICS AND NFL RANKING						
	TITANS	49ERS				
OFFENSIVE CATEGORY	STAT (RANK)	STAT (RANK)	_ [
Yards / Game	345.1 (18)	366.6 (11)	\			
Yards / Play	5.08 (22)	5.97 (2)	`			
Rushing Yards / Game	142.3 (5)	126.6 (7)	F			
Rushing Yards / Play	4.38 (15)	4.32 (17)	F			
Passing Yards / Game	202.8 (25)	240.0 (13)	F			
Passing Yards / Play	6.24 (23)	7.94 (1)	F			
Interception Rate	3.08% (27)	2.13% (14)	I			
Sacks / Pass Attempt	9.01% (28)	6.38% (19)				
First Downs / Game	21.9 (7)	21.2 (13)	F			
Punt Return Avg	10.5 (7)	7.9 (19)	F			
Kickoff Return Avg	18.8 (28)	19.2 (27)	ŀ			
Field Goals Made	81.48% (21t)	80.77% (24t)	3			
3rd Down Pct	41.15% (13)	38.41% (21)	4			
4th Down Pct	60.87% (6t)	56.25% (12t)	F			
Red Zone Pct	59.62% (15)	73.81% (1)	(
Goal to Go%	85.19% (1)	78.57% (4t)	F			
Avg Time of Possession	32:48 (2)	30:38 (11)	F			
Points / Game	24.1 (15)	25.7 (13)	`			
Turnover Ratio	-7 (26t)	-2 (20t)				

2021 <u>DEFENSIVE</u> STATISTICS AND NFL RANKING							
	49ERS						
DEFENSIVE CATEGORY	STAT (RANK)	STAT (RANK)					
Yards / Game	329.2 (9)	321.8 (6)					
Yards / Play	5.32 (12)	5.31 (11)					
Rushing Yards / Game	86.9 (2)	108.6 (12)					
Rushing Yards / Play	3.93 (5)	4.21 (14)					
Passing Yards / Game	242.3 (19)	213.2 (6)					
Passing Yards / Play	6.51 (11)	6.62 (15)					
Interception Rate	2.50% (14)	1.33% (27)					
Sacks / Pass Attempt	6.72% (14)	7.98% (6)					
First Downs / Game	19.6 (10)	19.1 (6t)					
Punt Return Avg	10.8 (27)	5.8 (3)					
Kickoff Return Avg	20.6 (10)	23.5 (22)					
3rd Down Pct	37.43% (11)	37.21% (9)					
4th Down Pct	61.11% (25)	43.48% (7t)					
Red Zone Pct	51.92% (8)	53.85% (11)					
Goal to Go%	63.33% (11)	59.26% (5)					
Points / Game	22.1 (13)	22.4 (16t)					
Point Differential / Game	2.0 (14t)	3.3 (12)					
Yard Differential / Game	15.9 (16)	44.9 (5)					

Page 8

49ERS HEAD COACH KYLE SHANAHAN

KYLE SHANAHAN AT A GLANCE

- Regular season record: 37-41
- Postseason record: 2-1
- Overall record: 39-42
- vs. Titans: 1-0
- on the road vs. Titans: 0-0
- at home vs. Titans: 1-0
- vs. Mike Vrabel: 0-0
- Year as 49ers head coach: 5
- Year as NFL head coach: 5



Kyle Shanahan's Assistant Coaching Staff:

Richard Hightower
Mike McDaniel
DeMeco Ryans
Special Teams Coordinator
Offensive Coordinator
Defensive Coordinator

Jon Embree Tight Ends/Assistant Head Coach

Butch Barry Assistant Offensive Line

James Bettcher Senior Defensive Assistant/Run Game Specialist

Daniel Bullocks Safeties

Brian Fleury Offensive Quality Control

Chris Foerster Offensive Line

Garrett Giemont Senior Conditioning Coordinator
Patrick Hagedorn Assistant to the Head Coach
Leonard Hankerson Offensive Quality Control
Matthew Harper Assistant Special Teams
Andrew Hayes-Stoker Defensive Quality Control

Johnny Holland Linebackers Kris Kocurek Defensive Line

Nick Kray Chief of Staff / Coaching
Klay Kubiak Defensive Quality Control
August Mangin Special Teams Quality Control

Rich Scangarello Quarterbacks

Bobby Slowik Offensive Passing Game Specialist

Darryl Tapp Assistant Defensive Line

Robert Turner Jr. Running Backs

Cory Undlin Defensive Pass Game Specialist/Secondary

Wes Welker Wide Receivers
Zach Yenser Assistant Offensive Line

Kyle Shanahan was named the 20th head coach of the San Francisco 49ers on Feb. 6, 2017. Shanahan signed a multi-year contract extension with the 49ers on June 15, 2020.

In 2019, he was named Coach of the Year by Sporting News and NFC Coach of the Year by the Committee of 101 after leading the 49ers to a 13-3 regular season record, the NFC West division title and an appearance in Super Bowl LIV.

San Francisco's nine-win improvement from 2018 to 2019 was the largest win improvement from one season to the next in franchise history. The 49ers became one of three teams since the NFL switched to a 12-team playoff format in 1990 to finish 4-12 or worse one season followed by earning the number one seed in its conference the next season.

During his second season at the helm of the 49ers, the 2018 team overcame adversity early in the season after top free agent acquisition running back **Jerick McKinnon** tore his ACL prior to Week 1, as did starting quarterback **Jimmy Garoppolo** in Week 3.

In his first season as head coach, Shanahan led the team to a 6-10 record, which was a four-game improvement from the previous year. After a difficult stretch to start the season, the 49ers won six of their final seven games, including victories in five-straight games to close out the season.

Prior to being named head coach of the 49ers, Shanahan had 15 seasons of coaching experience at the NFL level, including nine as an offensive coordinator for the Atlanta Falcons (2015-16), Cleveland Browns (2014), Washington (2010-13) and Houston Texans (2008-09).

In six of his nine seasons as an offensive coordinator (2008-09, 2012-13 and 2015-16), Shanahan directed an offense that ranked in the top 10 in the NFL in yards gained.

Following the 2016 season, Shanahan was named Associated Press Assistant Coach of the Year, Coordinator of the Year by Sporting News and Assistant Coach of the Year by the Pro Football Writers of America after a record-setting performance by the Falcons offense en route to capturing the NFC South division title and an appearance in Super Bowl LI.

Under Shanahan, the 2016 Falcons set franchise records in yards per game (415.8), points scored (540), net passing yards per game (295.3) and average yards per play (6.7).

Shanahan joined the Falcons after spending 2014 as offensive coordinator of the Cleveland Browns.

Prior to his stint in Cleveland, Shanahan spent four seasons (2010-13) as offensive coordinator of Washington. Washington won the NFC East division championship in 2012 as they became the first team in NFL history to register 3,400 or more passing yards (3,422) and 2,700 or more rushing yards (2,709) in the same season.

Before joining Washington, Shanahan spent four seasons (2006-09) with the Houston Texans, including the final two as the team's offensive coordinator.

He broke into the NFL in 2004 with the Tampa Bay Buccaneers, where he served as an offensive quality control coach for two seasons (2004-05). His first coaching experience was as a graduate assistant at UCLA in 2003.

TITANS-49ERS CONNECTIONS

FORMER 49ERS

TennesseeTitans.com/Media

- Titans running back Jeremy McNichols made his NFL Debut in 2017 with the San Francisco 49ers. He appeared in two games for the club and recorded a special teams tackle.
- Titans cornerback Greg Mabin spent a portion of the 2017 season and the entire 2018 campaign with the 49ers. He appeared in 19 games and made his first career start with the squad. He recorded 16 tackles, one pass defensed, one forced fumble and one fumble recovery during his time there.
- Titans cornerback Buster Skrine appeared in one game earlier in the 2021 season for the 49ers. He was used on special teams in Week 4 against the Seahawks.

FORMER TITANS

➤ 49ers defensive line coach Kris Kocurek spent two seasons with the Titans from 2001-02. He appeared in one game for the club.

TITANS WITH NORTHERN CALIFORNIA CONNECTIONS

- Titans tackle David Quessenberry played collegiately at San Jose State University (2009-12). Quessenberry appeared in 49 games, starting the final 37 contests he appeared in at left tackle for the Spartans. As a senior (2012), he became the first offensive lineman in program history to play in the Senior Bowl after recording 32 touchdown-resulting blocks. He was also named a finalist for the Burlsworth Trophy, given to the top FBS player that began his career as a non-scholarship player.
- ➤ Titans tight end Geoff Swaim is a native of Chino, Calif. He attended Pleasant Valley High School where he earned an all-city selection and all-league honors at linebacker after totaling 124 tackles, six sacks and one interception as a senior.
- Titans linebacker Jayon Brown (Long Beach), safety Dane Cruikshank (Chino Hills), linebacker Nick Dzubnar (Mission Viejo), running back Jeremy McNichols (Santa Margarita) and defensive tackle Kyle Peko (La Harba) are all also from California.

49ERS WITH TENNESSEE CONNECTIONS

- ➤ 49ers wide receiver **Jauan Jennings** played collegiately at the University of Tennessee (2015-19). He capped his career as one of the top receivers in program history, finishing fifth all-time at UT in receptions with 146, fourth in receiving yards with 2,153 and tied for fifth in touchdown receptions with 18. The Murfreesboro, Tenn., native played in 50 career games with 30 starts, and also threw two touchdown passes and made an interception on defense in his career to go along with his receiving accolades.
- 49ers wide receiver Trent Sherfield appeared in 48 games with 27 starts and recorded 136 receptions, for 1,869 yards and nine touchdowns over four seasons at Vanderbilt (2014-17). He set a school record for receiving yards in a single game with 240 on Sept. 19, 2015, against Austin Peay.
- ➤ 49ers assistant defensive line coach Darryl Tapp spent the 2019 season as a special teams quality control coach at Vanderbilt University.
- > 49ers safeties coach **Daniel Bullocks** is a native of Chattanooga, Tenn.

COACHING CONNECTIONS

- ➤ Titans head coach Mike Vrabel and 49ers wide receivers coach Wes Welker spent two seasons together playing for New England (2007-08). The two would cross paths again when they were on the Houston coaching staff in 2017. Titans quarterbacks coach Pat O'Hara, secondary coach Anthony Midget, defensive coordinator Shane Bowen and strength and conditioning assistant Brian Bell were also on the coaching staff during that season.
- Titans offensive line coach Keith Carter coached alongside 49ers head coach Kyle Shanahan, offensive coordinator Mike McDaniel, running backs coach Robert Turner Jr. and quarterbacks coach Rich Scangarello at Atlanta (2015-16). 49ers offensive quality control coach Leonard Hankerson was on Atlanta's roster during the 2015 season.
- Titans inside linebacker coach **Jim Haslett** was on the Washington coaching staff (2010-14) with 49ers head coach **Kyle Shanahan**, tight ends/assistant head coach **Jon Embree**, special teams coordinator **Richard Hightower**, running backs coach **Robert Turner Jr.**, offensive coordinator **Mike McDaniel**, offensive passing game specialist **Bobby Slowik** and offensive line coach **Chris Foerster** at Washington. Haslett would also cross paths with 49ers assistant defensive line coach **Darryl Tapp** when he was on Washington's roster during the 2013 season and 49ers offensive quality control coach **Leonard Hankerson** as he was on Washington's roster for four years from 2011-14.

- ➤ Titans senior defensive assistant Jim Schwartz was on the same coaching staff as 49ers assistant special teams coach Matthew Harper and defensive pass game specialist/secondary coach Cory Undlin at Philadelphia (2016-20). The trio would help lead the way to a Super Bowl LII victory for the Eagles with Schwartz serving as the defensive coordinator and Undlin and Harper serving in their respective roles. Schwartz would also cross paths with 49ers quarterbacks coach Rich Scangarello when he joined the Eagles coaching staff for the 2020 season as a senior offensive assistant.
- ➤ Titans head coach **Mike Vrabel** was on New England's roster while 49ers defensive pass game specialist/secondary coach **Cory Undlin** was on the coaching staff as a defensive assistant in 2004. The duo would go on and win help the Patriots to a Super Bowl XXXIX victory.
 - Titans senior defensive assistant Jim Schwartz and offensive coordinator Todd Downing with 49ers defensive line coach Kris Kocurek at Detroit...Titans assistant offensive line coach Mike Sullivan with 49ers tight ends/assistant head coach Jon Embree at Cleveland...Titans strength and conditioning assistant Mondray Gee with 49ers linebackers coach Johnny Holland at Detroit...Titans special teams coordinator Craig Aukerman with 49ers defensive pass game specialist/secondary coach Cory Undlin at Jacksonville...Titans defensive line coach Terrell Williams with 49ers offensive quality control coach Brian Fleury and offensive line coach Chris Foerster at Miami...Titans strength and conditioning assistant Mondray Gee with 49ers safeties coach Daniel Bullocks at Detroit...Titans assistant offensive line coach Mike Sullivan with 49ers defensive passing game specialist/secondary coach Cory Undlin at Cleveland...Titans defensive line coach Terrell Williams with 49ers linebacker coach Johnny Holland at Oakland (2014).

COACH-PLAYER CONNECTIONS

- During Julio Jones' 10-year career at Atlanta he would cross paths with 49ers head coach Kyle Shanahan, offensive coordinator Mike McDaniel, running backs coach Robert Turner Jr. and quarterbacks coach Rich Scangarello (2015-16). Jones would also play alongside 49ers offensive quality control coach Leonard Hankerson when he was on the roster for eight games during the 2015 season.
- Titans cornerback Jackrabbit Jenkins and guard Rodger Saffold III played with 49ers wide receivers coach Wes Welker during the Rams final season at St. Louis in 2015. Welker would then cross paths with Titans tight end MyCole Pruitt, tackle Kendall Lamm, tackle David Quessenberry and running back D'Onta Foreman when he was on the coaching staff in Houston from 2017-18.
- Titans cornerback Buster Skrine played for Cleveland (2013-14) while 49ers head coach Kyle Shanahan, special teams coordinator Richard Hightower, offensive coordinator Mike McDaniel, offensive quality control coach Brian Fleury and tight ends/assistant head coach Jon Embree were all on the coaching staff.
- ➤ Titans offensive line coach **Keith Carter** served as an assistant offensive line coach for Atlanta (2016-17) while 49ers center **Alex Mack** was on the roster. Mack started all 32 games under the guidance of Carter during their two years together with the Falcons. Carter would also coach 49ers offensive lineman **Tom Compton** when he was on the roster for the 2016 season.
- Titans fullback Tory Carter (IR), cornerback Kristian Fulton and wide receiver Racey McMath all played collegiately at Louisiana State while 49ers special teams quality control coach August Mangin was on the coaching staff there (2019-20).
- > Titans offensive coordinator Todd Downing and wide receivers coach Rob Moore with 49ers linebacker Tyrell Adams at Oakland...Titans secondary coach Anthony Midget with 49ers defensive end Charles Omenihu at Houston...Titans inside linebackers coach Jim Haslett with 49ers defensive lineman Jordan Willis at Cincinnati...Titans secondary coach Anthony Midget with 49ers linebacker Tyrell Adams at Houston...Titans tight end coach Luke Steckel with 49ers wide receiver Travis Benjamin at Cleveland...Titans defensive line coach Terrell Williams with 49ers offensive lineman Jake Brendel at Miami...Titans inside linebacker coach **Jim Haslett** with 49ers offensive lineman **Tom** Compton and tackle Trent Williams at Washington...Titans tight ends coach Luke Steckel and assistant offensive line coach Mike Sullivan with 49ers center Alex Mack at Cleveland...Titans special teams coordinator Craig Aukerman with 49ers wide receiver Travis Benjamin at San Diego Chargers...Titans offensive coordinator Todd Downing with 49ers offensive lineman Tom Compton at Minnesota...Titans cornerback Jackrabbit Jenkins with 49ers senior defensive assistant/

TITANS-49ERS CONNECTIONS

running game specialist James Bettcher at New York Giants...Titans quarterback Ryan Tannehill with 49ers offensive quality control coach Brian Fleury, defensive line coach Kris Kocurek and offensive line coach Chris Foerster at Miami...Titans tight end MyCole Pruitt with 49ers special teams coordinator Richard Hightower at Chicago.

NOTABLE PRO TEAMMATES

- > Titans defensive lineman Denico Autry with 49ers linebacker Tyrell Adams at Oakland...Titans running back D'Onta Foreman with 49ers linebacker Tyrell Adams at Houston...Titans cornerback Buster Skrine with 49ers wide receiver Travis Benjamin, cornerback K'Waun Williams and center Alex Mack at Cleveland...Titans linebacker Nick Dzubnar with 49ers wide receiver Travis Benjamin at Los Angeles Chargers...Titans quarterback Ryan Tannehill with 49ers offensive lineman Jake Brendel at Miami...Titans wide receiver Julio Jones with 49ers offensive lineman Tom Compton and center Alex Mack at Atlanta...Titans safety Matthias Farley with 49ers offensive lineman Tom Compton and defensive lineman Jordan Willis at New York Jets... Titans guard Rodger Saffold III with 49ers defensive lineman Samson Ebukam at Los Angeles Rams...Titans cornerback Jackrabbit Jenkins with 49ers kicker Robbie Gould at New York Giants...Titans long snapper Morgan Cox with 49ers fullback Kyle Juszczyk at Baltimore... Titans kicker Randy Bullock with 49ers defensive lineman Jordan Willis at Cincinnati.
- ➤ Titans safety Dane Cruikshank with 49ers linebacker Demetrius Flannigan-Fowles at Arizona...Titans safety Amani Hooker and cornerback Greg Mabin with 49ers tight end George Kittle at lowa... Titans fullback Tory Carter (IR), cornerback Kristian Fulton and wide receiver Racey McMath with 49ers defensive lineman Arden Key at Louisiana State...Titans offensive lineman Dillon Radunz with 49ers quarterback Trey Lance at North Dakota State...Titans linebacker Jayon Brown with 49ers offensive lineman Jake Brendel at UCLA... Titans fullback Khari Blasingame with 49ers wide receiver Trent Sherfield at Vanderbilt...Titans linebacker David Long Jr. with 49ers offensive lineman Colton McKivitz at West Virgina.

Page 10

NOTABLE COLLEGE TEAMMATES

CAREER GAME-BY-GAME STATS VS. THE 49ERS: TITANS OFFENSE

QUARTERBACKS

Ryan Tann	ehill (Pass	ing)														
Date	Орр	W-L	G/S	Att	Cmp	Pct	Yds	Yd/A	TD	TD%	Int	Int%	Lg	Sk	Lst	Rate
12/9/12	@ SF	L	QB	33	17	51.5	150	4.5	1	3.0	0	0.0	28	2	17	74.1
11/27/16	SF	W	QB	30	20	66.7	285	9.5	3	10.0	0	0.0	46	2	22	130.6
Totals		1-1	2/2	63	37	58.7	435	6.9	4	6.3	0	0.0	46	4	39	101.0
Ryan Tann	ehill (Rush	ning)														
Date	Opp	W-L	G/S	Att	Yds	Avg	Lg	TD								
12/9/12	@ SF	L	QB	3	25	8.3	20	0								
11/27/16	SF	W	QB	6	34	5.7	17	0								
Totals		1-1	2/2	9	59	6.6	20	0								
Logan Woo	odside															
Date	Орр	W-L	G/S	Att	Cmp	Pct	Yds	Yd/A	TD	TD%	Int	Int%	Lg	Sk	Lst	Rate
None																
Totals		0-0	0/0	0	0	-	0	-	0	-	0	-	-	0	0	-

RUNNING BACKS

Khari Blasi	ingame (FI	3)			R	ushing				Re	eceiving		
Date	Орр	W-L	G/S	Att	Yds	Avg	Lg	TD	Rec	Yds	Avg	Lg	TD
None													
Totals		0-0	0/0	0	0	-	-	0	0	0	-	-	0
D'Onta For	eman				Rı	ushing				R	eceiving		
Date	Орр	W-L	G/S	Att	Yds	Avq	Lg	TD	Rec	Yds	Avq	Lg	TD
None													
Totals		0-0	0/0	0	0	-	-	0	0	0	-	-	0
Dontrell Hil	lliard				R	ushing				Re	eceiving		
Dontrell Hil	lliard Opp	W-L	G/S	Att	Rı Yds	ushing Avg	Lg	TD	Rec	Ro Yds	eceiving Avg	Lg	TD
		W-L	G/S	Att 0		•	Lg -	TD 0	Rec 0		_	Lg -	TD 0
Date	Орр		G/S 1/0		Yds	Avg				Yds	Avg	Lg - -	
Date 10/7/19	Opp @ SF	L		0	9 Yds 0 0	Avg -		0	0	9 Yds 0 0	Avg -	Lg - -	0
Date 10/7/19 Totals	Opp @ SF	L		0	9 Yds 0 0	Avg - -		0	0	9 Yds 0 0	Avg -	Lg - - Lg	0
Date 10/7/19 Totals Jeremy Mc	Opp @ SF Nichols	L 0-1	1/0	0 0	9 Yds 0 0 0 Ri	Avg - - ushing	-	0 0	0 0	9 Yds 0 0 0 Re	Avg - - eceiving	-	0 0

CAREER GAME-BY-GAME STATS VS. THE 49ERS: TITANS OFFENSE

WIDE RECEIVERS

Dez Fitzpa	trick							
Date	Opp	W-L	G/S	Rec	Yds	Avg	Lg	TD
None								
Totals		0-0	0/0	0	0	-	-	0
Julio Jone	s							
Date	Opp	W-L	G/S	Rec	Yds	Avg	Lg	TD
11/8/15	@ SF	L	WR	10	137	13.7	54	0
12/15/19	@ SF	W	WR	13	134	10.3	28	2
Totals		1-1	2/2	23	271	11.8	54	2
Playoffs								
1/20/13	SF	L	WR	11	182	16.5	46t	2
Playoff Tot	als	0-1	1/1	11	182	16.5	46t	2

Racey Mc	Math							
Date	Орр	W-L	G/S	Rec	Yds	Avg	Lg	TD
None								
Totals		0-0	0/0	0	0	-	-	0
Chester R	ogers							
Date	Орр	W-L	G/S	Rec	Yds	Avg	Lg	TD
None								
Totals		0-0	0/0	0	0	-	-	0
Nick West	brook-lkhir	ne						
Date	Орр	W-L	G/S	Rec	Yds	Avg	Lg	TD
None								
Totals		0-0	0/0	0	0	-	-	0

TIGHT ENDS

Anthony Fi	rkser							
Date	Орр	W-L	G/S	Rec	Yds	Avg	Lg	TD
None								
Totals		0-0	0/0	0	0	-	-	0
MyCole Pro	uitt							
Date	Орр	W-L	G/S	Rec	Yds	Avg	Lg	TD
9/14/15	@ SF	L		0	0	-	-	0
12/10/17	SF	L		0	0	-	-	0
Totals		0-2	2/0	0	0	-	-	0

Geoff Swai	m							
Date	Орр	W-L	G/S	Rec	Yds	Avg	Lg	TD
10/2/16	@ SF	W		0	0	-	-	0
10/22/17	@ SF	W		1	7	7.0	7	0
Totals		2-0	2/0	1	7	7.0	7	0

CAREER GAME-BY-GAME STATS VS. THE 49ERS: TITANS SPECIALISTS

RETURNERS

Dontrell H	lilliard												
Date	Орр	W-L	PR	FC	Yds	Avg	Lg	TD	KR	Yds	Avg	Lg	TD
10/7/19	@ SF	L	0	0	0	-	-	0	3	64	21.3	26	0
Totals		0-1	0	0	0	-	-	0	3	64	21.3	26	0
Chester R	ogers												
Date	Орр	W-L	PR	FC	Yds	Avg	Lg	TD	KR	Yds	Avg	Lg	TD
None													
Totals		0-0	0	0	0	-	-	0	0	0	-	-	0

KICKERS

Randy Bul	llock														
Date	Орр	W-L	FGM	FGA	Pct	XPM	XPA	1-19	20-29	30-39	40-49	50+	Lg	KO	TB
10/6/13	@ SF	L	1	2	50.0	0	0	0-0	0-0	0-0	1-2	0-0	41	2	1
9/15/19	SF	L	1	2	50.0	2	2	0-0	0-0	1-1	0-0	0-1	37	4	3
Totals		0-2	2	4	50.0	2	2	0-0	0-0	1-1	1-2	0-1	41	6	4

<u>PUNTERS</u>

Brett Kern										
Date	Орр	W-L	Num	Blk	Yds	Avg	Lg	TB	In20 N	letAvg
11/8/09	@ SF	W	5	0	217	43.4	57	0	2	44.0
10/20/13	SF	L	6	0	263	43.8	55	0	3	43.8
12/17/17	@ SF	L	2	0	111	55.5	59	0	1	49.5
Totals		1-2	13	0	591	45.5	59	0	6	44.8

TennesseeTitans.com/Media **CAREER GAME-BY-GAME STATS VS. THE 49ERS: TITANS DEFENSE** Ola Adeniyi (OLB) W-L Date Opp G/S Tackle Sack Int <u>FR</u> 9/22/19 @ SF L 0 0.0 0 0 0 1/0 0 0.0 0 0 Totals 0-1 0 Denico Autry (DL) W-L Date Opp G/S Tackle Sack <u>FR</u> 12/7/14 SF W DE 0 0.0 0 0 0 Totals 0 0.0 0 0 0 1-0 1/0 Jayon Brown (LB)

Jayon Brow								
Date	Орр	W-L	G/S	Tackle	Sack	Int	FF	<u>FR</u>
12/17/17	@ SF	L		5	1.0	0	0	0
Totals		0-1	1/0	5	1.0	0	0	0
Kevin Byard								
Date	Орр	W-L	G/S	Tackle	Sack	Int	FF	<u>FR</u>
12/17/17	@ SF	L	FS	5	0.0	0	0	0
Totals		0-1	1/1	5	0.0	0	0	0
Dylan Cole (. ,							
Date	Орр	W-L	G/S	Tackle	Sack	Int	FF	FR
12/10/17	SF	L		0	0.0	0	0	0
Totals		0-1	1/0	0	0.0	0	0	0
Dane Cruiks	shank (S)							
Date	Орр	W-L	G/S	Tackle	Sack	Int	FF	FR
None								
Totals		0-0	0/0	0	0.0	0	0	0
Zach Cunnii	ngham (L	B)						
Date	Орр	W-L	G/S	Tackle	Sack	Int	FF	FR
12/10/17	SF	L	WLB	9	0.5	0	0	0
Totals		0-1	1/1	9	0.5	0	0	0
Bud Dupree	(OLB)							
Date	Opp	W-L	G/S	Tackle	Sack	Int	FF	FR
9/20/15	SF	W		4	1.0	0	0	0
9/22/19	@ SF	Ľ	OLB	3	0.0	0	0	0
Totals	@ OI	1-1	2/1	7	1.0	0	o	0
iotais		1-1	2/ 1	'	1.0	U	U	U
Niek Daube	or (LD)							
Nick Dzubna	• •	W-L	CIE	Tackle	Cook	Int	FF	FR
Date	Opp CF		G/S		Sack			
9/30/18	SF	W	4.0	0	0.0	0	0	0
Totals		1-0	1/0	0	0.0	0	0	0
	(1.5)							
Rashaan Ev	_ ` ,	147.1	0.10					
Date	Орр	W-L	G/S	Tackle	Sack	Int	FF	<u>FR</u>
None			- 1-	_		_	_	_
Totals		0-0	0/0	0	0.0	0	0	0
	. (0)							
Matthias Fa			- 10					
Date	Орр	W-L	G/S	<u>Tackle</u>	Sack	<u>Int</u>	FF	<u>FR</u>
10/8/17	SF	W	SS	5	0.0	0	0	0
9/20/20	SF	L		0	0.0	0	0	0
Totals		1-1	2/1	5	0.0	0	0	0
Kristian Ful	ton (CB)							
Date	Орр	W-L	G/S	Tackle	Sack	Int	FF	<u>FR</u>
None								
Totals		0-0	0/0	0	0.0	0	0	0
Amani Hook					_			
Date	Орр	W-L	G/S	Tackle	Sack	Int	FF	<u>FR</u>
None								•
None Totals		0-0	0/0	0	0.0	0	0	0
		0-0	0/0	0	0.0	0	0	U
	Jenkins (C	CB)	0/0		0.0	0	0	U
Totals	Jenkins (C Opp		0/0 G/S	0 Tackle	0.0 Sack	0 Int	0 FF	FR_
Totals Jackrabbit		CB)						
Totals Jackrabbit Joate	Орр	CB) W-L	G/S	Tackle	Sack	Int	FF	FR_
Jackrabbit Joate 12/2/12	Opp SF	W-L W	G/S CB	Tackle 5	Sack 0.0	Int 0	FF 0	FR 1
Jackrabbit J Date 12/2/12 9/26/13	Opp SF SF	W-L W	G/S CB CB CB	Tackle 5 5 2	Sack 0.0 0.0 0.0	Int 0 0	FF 0 0	FR 1 0 0
Totals Jackrabbit John 1975 Date 12/2/12 9/26/13 12/1/13 10/13/14	Opp SF SF @ SF SF	W-L W L L L	G/S CB CB CB	Tackle 5 5 2 3	Sack 0.0 0.0 0.0 0.0	0 0 0 0	FF 0 0 0 0	FR 1 0 0 0 0
Totals Jackrabbit John 12/2/12 9/26/13 12/1/13 10/13/14 11/1/15	Opp SF SF @ SF SF SF	W-L W L L L	G/S CB CB CB CB	5 5 2 3 2	0.0 0.0 0.0 0.0 0.0	0 0 0 0	FF 0 0 0 0 0	FR 1 0 0 0 0 0
Totals Jackrabbit 3 Date 12/2/12 9/26/13 12/1/13 10/13/14 11/1/15 1/3/16	Opp SF SF @ SF SF SF @ SF	W-L W L L L W	G/S CB CB CB CB CB	Tackle 5 5 2 3 2 6	Sack 0.0 0.0 0.0 0.0 0.0 0.0 0.0	0 0 0 0 0	FF 0 0 0 0 0 0 0	FR 1 0 0 0 0
Totals Jackrabbit Joate 12/2/12 9/26/13 12/1/13 10/13/14 11/1/15 1/3/16 11/12/17	Opp SF SF @ SF SF SF @ SF @ SF	W-L W L L W L	G/S CB CB CB CB CB CB	Tackle 5 5 2 3 2 6 2	Sack 0.0 0.0 0.0 0.0 0.0 0.0 0.0 0.0	0 0 0 0 0 0	FF 0 0 0 0 0 0 0 0 0 0 0 0 0 0 0 0 0 0	FR 1 0 0 0 0 0 0 0 0 0
Totals Jackrabbit Joate 12/2/12 9/26/13 12/1/13 10/13/14 11/1/15 1/3/16 11/12/17 11/12/18	Opp SF	W-L W L L W L W	G/S CB CB CB CB CB CB CB CB	5 5 2 3 2 6 2 5	Sack 0.0 0.0 0.0 0.0 0.0 0.0 0.0 0.0 0.0 0.	0 0 0 0 0 0 0	FF 0 0 0 0 0 0 0 0 0 0 0 0 0 0 0 0 0 0	FR 1 0 0 0 0 0 0 0 0 0 0 0
Totals Jackrabbit Joate 12/2/12 9/26/13 12/1/13 10/13/14 11/1/15 1/3/16 11/12/17 11/12/18 11/15/20	Opp SF SF @ SF SF SF @ SF @ SF	W-L W L L W L W W	G/S CB	5 5 2 3 2 6 2 5 3	Sack 0.0 0.0 0.0 0.0 0.0 0.0 0.0 0.0 0.0 0.	Int 0 0 0 0 0 0 0 0 0 0 0 0 0 0 0 0 0 0 0	FF 0 0 0 0 0 0 0 0 0 0 0 0 0 0 0 0 0 0	FR 1 0 0 0 0 0 0 0 0 0 0 0 0 0 0
Totals Jackrabbit Joate 12/2/12 9/26/13 12/1/13 10/13/14 11/1/15 1/3/16 11/12/17 11/12/18	Opp SF	W-L W L L W L W	G/S CB CB CB CB CB CB CB CB	5 5 2 3 2 6 2 5	Sack 0.0 0.0 0.0 0.0 0.0 0.0 0.0 0.0 0.0 0.	0 0 0 0 0 0 0	FF 0 0 0 0 0 0 0 0 0 0 0 0 0 0 0 0 0 0	FR 1 0 0 0 0 0 0 0 0 0 0 0
Totals Jackrabbit Joate 12/2/12 9/26/13 12/1/13 10/13/14 11/1/15 1/3/16 11/12/17 11/12/18 11/15/20	Opp SF	W-L W L L W L W W	G/S CB	5 5 2 3 2 6 2 5 3	Sack 0.0 0.0 0.0 0.0 0.0 0.0 0.0 0.0 0.0 0.	Int 0 0 0 0 0 0 0 0 0 0 0 0 0 0 0 0 0 0 0	FF 0 0 0 0 0 0 0 0 0 0 0 0 0 0 0 0 0 0	FR 1 0 0 0 0 0 0 0 0 0 0 0 0 0 0
Totals Jackrabbit Joate 12/2/12 9/26/13 12/1/13 10/13/14 11/1/15 1/3/16 11/12/17 11/12/18 11/15/20	Opp SF	W-L W L L W L W W	G/S CB	5 5 2 3 2 6 2 5 3	Sack 0.0 0.0 0.0 0.0 0.0 0.0 0.0 0.0 0.0 0.	Int 0 0 0 0 0 0 0 0 0 0 0 0 0 0 0 0 0 0 0	FF 0 0 0 0 0 0 0 0 0 0 0 0 0 0 0 0 0 0	FR 1 0 0 0 0 0 0 0 0 0 0 0 0 0 0

VO. ITE	49EK	5 ; III	ANG	DEFE	:N9E			
Chris Jones	s (CB)							
Date	Орр	W-L	G/S	Tackle	Sack	Int	FF	FR
11/17/19	@ SF	L		0	0.0	0	0	0
Totals		0-1	1/0	0	0.0	0	0	0
Joe Jones (0/0					
Date	Opp	W-L	G/S	Tackle	Sack	<u>Int</u>	FF	FR
12/9/18	@ SF	L	410	0	0.0	0	0	0
Totals		0-1	1/0	0	0.0	0	0	0
Naguan Jor	os (DT)							
	Opp	W-L	G/S	Tackle	Sack	Int	FF	FR
None	Орр	**-L	0,0	Tackie	Jack			
Totals		0-0	0/0	0	0.0	0	0	0
			0,0	•	0.0	•	•	·
Harold Land	dry III (OLI	B)						
Date	Орр	W-L	G/S	Tackle	Sack	Int	FF	FR
None								
Totals		0-0	0/0	0	0.0	0	0	0
David Long	Jr. (LB)							
<u>Date</u>	Орр	W-L	G/S	Tackle	Sack	Int	FF	FR
None								
Totals		0-0	0/0	0	0.0	0	0	0
Greg Mabin	` '		0/0					
Date	Орр	W-L	G/S	Tackle	Sack	Int	FF	FR
None			0/0	•		•	•	•
Totals		0-0	0/0	0	0.0	0	0	0
Elijoh Molde	on (CB)							
Elijah Molde Date	Opp	W-L	G/S	Tackle	Sack	Int	FF	FR
None	Орр	VV-L	6/3	Iackie	Sack	IIIL		FK
Totals		0-0	0/0	0	0.0	0	0	0
Totals		0.0	0,0	v	0.0	·	·	·
Larrell Muro	hison (DL	_)						
Date	Орр	W-L	G/S	Tackle	Sack	Int	FF	FR
None								
Totals		0-0	0/0	0	0.0	0	0	0
Kyle Peko (DT)							
Date	Орр	W-L	G/S	Tackle	Sack	Int	FF	FR
None								
Totals		0-0	0/0	0	0.0	0	0	0
Derick Robe			0/0					
Date	Орр	W-L	G/S	Tackle	Sack	Int	FF	FR
None Totals		0.0	0/0	0	0.0	0	0	0
TOTALS		0-0	0/0	U	0.0	U	U	U
Jeffery Simi	mone (DT	١						
Date	Opp	W-L	G/S	Tackle	Sack	Int	FF	FR
None	ОРР		0,0	radicio	Ouon			
Totals		0-0	0/0	0	0.0	0	0	0
Buster Skrii	ne (CB)							
Date	Òpp´	W-L	G/S	Tackle	Sack	Int	FF	FR
10/30/11	@ SF	L		0	0.0	0	0	0
12/11/16	@ SF	W	CB	1	0.0	0	0	0
Totals		1-1	2/1	1	0.0	0	0	0
Teair Tart (D	•				_			
Date	Орр	W-L	G/S	Tackle	Sack	Int	FF	FR
None				_		_	_	
Totals		0-0	0/0	0	0.0	0	0	0
I								

Page 12

REGULAR TITANS LINEUP

OFFENSIVE STARTERS

WR 2-Julio Jones (6-3, 220, 11th Year/1st with Titans, Alabama) - The Titans traded for Jones during the 2021 offseason, adding Atlanta's all-time leader in catches (848), receiving yards (12,896) and 100-yard receiving games (58). His 60 touchdowns were second in Falcons annals, and his 95.5 receiving yards per game through 2020 ranked first in NFL history.

	G	GS	Rec	Yds	Avg	Lg	TD
2021	8	8	25	369	14.8	51	0
Career	143	142	8731	3.265	15.2	81t	60

TE 87-Geoff Swaim (6-4, 260, 6th year/2nd with Titans, Texas) - Swaim was signed as a free agent in 2020 after previous stints with the Cowboys (2015-18) and Jaguars (2019). He was a seventh-round pick with Dallas in 2015

	G	GS	Rec	Yds	Avg	Lg	TE
2021	13	13	24	189	7.9	26	2
Career	66	41	81	673	8.3	43	4

T7-Taylor Lewan (6-7, 309, 8th Year/8th with Titans, Michigan) - The team's first-round pick in 2014 (11th overall) was voted to the Pro Bowl each season from 2016-18. He was limited to five games in 2020 after landing on injured reserve due to a knee injury.

2021 G/GS: 11/11, Career G/GS: 101/96

LG 76-Rodger Saffold III (6-5, 325, 12th Year/3rd with Titans, Indiana) -The former second-round pick was signed in 2019 as an unrestricted free agent from the Rams. In his first two seasons in Tennessee, he started all but one contest at left guard.

2021 G/GS: 13/13, Career G/GS: 158/155

60-Ben Jones (6-3, 308, 10th Year/6th with Titans, Georgia) - Added as an unrestricted free agent in 2016, the former fourth-round pick played four previous seasons with the Houston Texans. He started 79 of 80 possible games during his first five seasons in Tennessee.

2021 G/GS: 14/14, Career G/GS: 157/136

RG 64-Nate Davis (6-3, 316, 3rd Year/3rd with Titans, Charlotte) - The 2019 third-round pick started 12 contests at right guard as a rookie and followed with 16 starts in his second season

2021 G/GS: 11/11, Career G/GS: 40/39

RT 72-<u>David Quessenberry</u> (6-5, 305, 3rd Year/3rd with Titans, San Jose State) - The former sixth-round pick entered the NFL with Houston in 2013. After battling non-Hodgkin's lymphoma, he spent most of 2017-19 on the practice squads of the Texans and Titans (2018-19) before getting his first starting opportunity during the 2020 campaign.

2021 G/GS: 14/14, Career G/GS: 32/20

WR 15-Nick Westbrook-Ikhine (6-2, 211, 2nd Year/2nd with Titans, Indiana)
- The former undrafted rookie appeared in 14 games with one start in 2020.
He caught three passes and also played extensively on special teams.

	G	GS	Rec	Yds	Avg	Lg	TD
2021	13	6	32	360	11.3	46	3
Career	27	7	35	393	11 2	46	3

TE 85-MyCole Pruitt (6-2, 245, 6th year, Southern Illinois) - After signing from Houston's practice squad in September 2018, he totaled 20 catches for 241 yards and four scores in his first three seasons in Tennessee.

	G	GS	Rec	Yds	Avg	Lg	TD
2021	14	7	14	145	10.4	22	3
Career	77	25	46	488	10.6	42	7

QB 17-Ryan Tannehill (6-4, 217, 10th Year/3rd with Titans, Texas A&M)
- Acquired via trade from Miami in 2019, Tannehill led the Titans to two consecutive playoff appearances. From the time he took over as the Titans' starter in 2019 through 2020, his 111.3 passer rating ranked third in the NFL. His 40 total touchdowns (33 passing, seven rushing) in 2020 set a franchise record.

	G	GS	Att	Cmp	Pct	Yds	TD	Int	Lg	Sk	Rate
2021	14	14	452	299	66.2	3,118	14	14	57t	41	83.4
Career	130	128	4,130	2,644	64.0	30,113	192	102	91t	344	91.0

RB 7-<u>D'Onta Foreman</u> (6-1, 236, 4th year/2nd with Titans, Texas) - He rejoined the Titans in November after spending most of 2021 with the team. He was originally a third-round pick with Houston in 2017.

	G	GS	Att	Yds	Avg	Lg	TD	Rec	Yds	Avg	Lg	TD
2021	6	2	77	348	4.5	30	1	8	108	13.5	39	0
Career	23	3	184	769	4.2	39	3	17	224	13.2	39	2

OFFENSIVE RESERVES

B 45-Khari Blasingame (6-0, 233, 3rd Year/3rd with Titans, Vanderbilt) - Originally an undrafted free agent with the Vikings, he was signed by the Titans off Minnesota's practice squad during the 2019 campaign.

	G	GS	Att	Yds	Avg	Lg	TD	Rec	Yds	Avg	Lg	TD
2021	8	3	3	6	2.0	3	0	0	0	-	0	0
Career	29	13	3	6	2.0	3	0	8	93	11.6	24	0

- C/G 62-<u>Aaron Brewer</u> (6-1, 295, 2nd Year/2nd with Titans, Texas State) As an undrafted rookie in 2020, he played 12 games with one start. He recorded 47 starts in college, including starts at all five offensive line spots. 2021 G/GS: 9/4, Career G/GS: 21/5
- TE 86-Anthony Firkser (6-2, 246, 4th year/4th with Titans, Harvard) The former undrafted free agent joined the Titans in 2018 after previous stints with the Jets and Chiefs. He appeared in a career-high 16 games in 2020.

	G	GS	Rec	Yds	Avg	Lg	TD
2021	12	1	26	198	7.6	14	0
Career	55	3	98	1,014	10.3	45	3

RB 40-<u>Dontrell Hilliard</u> (5-11, 202, 4th year/1st with Titans, Tulane) - The former undrafted free agent joined the Titans in October 2021 after previous time in Cleveland (2018-20) and Houston (2020). He adds experience as a punt returner and kickoff returner.

	G	GS	Att	Yds	Avg	Lg	TD	Rec	Yds	Avg	Lg	TD
2021	5	3	34	228	6.7	68t	1	13	59	4.5	10	0
Career	37	3	56	325	5.8	68t	3	35	258	7.4	24	0

71-Kendall Lamm (6-5, 310, 7th Year/1st with Titans, Appalachian State) - Lamm was originally a rookie free agent with Houston in 2015. He played in 74 total games (27 starts) with Houston and Cleveland before arriving in Tennessee as a free agent in 2021.

2021 G/GS: 12/1, Career G/GS: 86/28

RB 28-<u>Jeremy McNichols</u> (5-9, 205, 2nd Year/2nd with Titans, Boise State) - Originally a fifth-round pick by Tampa Bay in 2017, McNichols also has spent time with San Francisco, Indianapolis, Denver and Jacksonville. He appeared in all 16 games in 2020 and rushed for 204 yards.

	G	GS	Att	Yds	Avg	Lg	TD	Rec	Yds	Avg	Lg	TD
2021	12	0	32	111	3.5	14	0	28	240	8.6	27	1
Career	32	0	81	319	3.9	20	1	40	295	7.4	27	1

WR 80-<u>Chester Rogers</u> (6-0, 184, 5th Year/1st with Titans, Grambling State) - The former undrafted rookie caught 111 passes for 1,221 yards in four seasons with the Colts before stints with Miami and Tennessee in 2020.

Receivin	g G	GS	Rec	Yds	Avg		Lg	ID			
2021	13	1	25	281	11.2	2	39	1			
Career	66	23	136	1502	11.0)	61t	6			
							140	V-I-	A		TD
Returns	PR	FC	Yds	Avg	Lg	טו	KK	ras	Avg	Lg	טו
Returns 2021			242				12		18.8		

QB 5-Logan Woodside (6-1, 213, 2nd Year/2nd with Titans, Toledo) - Originally a seventh-round draft pick with Cincinnati in 2018, he initially joined the Titans practice squad in 2018. After spending 2019 on the practice squad/injured list, he appeared in six games in 2020 as Ryan Tannehill's understudy.

	G	GS	Att	Cmp	Pct	Yds	TD	Int	Lg	Sk	Rate
2021	4	0	0	0	-	0	0	0	0	0	-
Career	10	0	3	1	33.3	7	0	0	7	0	42.4

SPECIALISTS

6-Brett Kern (6-2, 214, 14th Year/13th with Titans, Toledo) - Claimed off waivers from the Broncos during the 2009 season, he was named to the Pro Bowl in 2017, 2018 and 2019. He is the franchise's career and single-season leader in every major punting category.

	G	Punt	Blk	Yds	Avg	Lg	TB	120	NetAvg
2021	11	34	0	1501	44.1	59	0	12	40.2
Career	216	983	5	45124	45.9	79	57	389	40.5

K 14-Randy Bullock (5-9, 210, 10th Year/1st with Titans, Texas A&M) -Bulluck was signed to the practice squad prior to Week 1 and added to the 53-man roster prior to Week 2. He was 168-of-202 on field goals in his first nine seasons, primarily spent with Houston (2012-15) and Cincinnati (2016-20).

	G	FGM	FGA	Pct	Lg	XPM	XPA	Pts
2021	13	22	26	84.6	51	32	35	98
Career	120	190	228	83.3	57	247	260	817

REGULAR TITANS LINEUP

LS 46-Morgan Cox (6-4, 233, 12th Year/1st with Titans, Tennessee) - Signed as an unrestricted free agent in 2021 after playing his first 11 seasons in Baltimore and earning three Pro Bowl berths.
2021 G/GS: 14/0, Career G/GS: 179/0

DEFENSIVE STARTERS

96-<u>Denico Autry</u> (6-5, 285, 8th Year/1st with Titans, Mississippi State)
 Originally a rookie free agent with the Raiders in 2014, he totaled 30.5 sacks and 50 tackles for loss in 96 games with the Raiders (2014-17) and Colts (2018-20) before signing with Tennessee in 2021.

	GP	GS	Tackle	Sack	QBP	TFL	Int	PD	FF	FR
2021	14	11	23	7.0	38	8	0	5	0	0
Career	110	67	239	37.5	91	58	0	24	3	3

NT 93-Teair Tart (6-2, 304, 2nd Year/2nd with Titans, Florida International)
- As an undrafted rookie in 2020, he appeared in seven games with one start. His rookie statistics included five tackles and two pressures.

	GP	GS	Tackle	Sack	QBP	TFL	Int	PD	FF	FR
2021	9	9	15	0.0	3	2	0	0	0	0
Career	16	10	20	0.0	5	3	0	1	0	0

DT 98-Jeffery Simmons (6-4, 305, 3rd Year/3rd with Titans, Mississippi State) - The two-time All-SEC selection and 2019 19th overall draft pick registered three sacks and 19 quarterback pressures and tied for the NFL lead with three fumble recoveries in his second season.

	GP	GS	Tackle	Sack	QBP	TFL	Int	PD	FF	FR
2021	14	14	50	7.5	48	11	0	6	0	0
Career	38	36	139	12.5	82	16	0	12	1	3

OLB 48-<u>Bud Dupree</u> (6-4, 269, 7th Year/1st with Titans, Kentucky) - The former first-round pick signed in Tennessee in 2021 following six seasons in Pittsburgh, where he totaled 39.5 sacks in 81 games. He had eight sacks in 11 games in 2020 before landing on IR.

	GP	GS	Tackle	Sack	QBP	TFL	Int	PD	FF	FR
2021	8	3	9	2.0	10	1	0	1	1	0
Career	89	69	240	41.5	74	54	1	12	9	3

ILB 51-<u>David Long Jr.</u> (5-11, 227, 3rd Year/3rd with Titans, West Virginia) -The 2019 fifth-round pick emerged as a starter in the second half of 2020 after Jayon Brown went to IR. He totaled five starts and 50 total tackles in 14 games.

ŭ	GP	GS	Tackle	Sack	QBP	TFL	Int	PD	FF	FR
2021	8	8	66	0.0	6	4	1	5	0	0
Career	36	13	131	0.0	7	8	1	8	1	Ω

ILB 54-Rashaan Evans (6-2, 232, 4th Year/4th with Titans, Alabama) - The 22nd overall pick in 2018 started every game in 2019 and 2020. He led the team with 139 tackles and 11 tackles for loss in 2019, followed by 96 tackles in 2020.

	GP	GS	Tackle	Sack	QBP	TFL	Int	PD	FF	FR
2021	9	9	48	0.0	1	2	2	2	0	1
Career	56	48	346	3.0	24	16	2	11	Ω	3

OLB 58-<u>Harold Landry III</u> (6-2, 252, 4th Year/4th with Titans, Boston College) - The 41st overall draft pick in 2018 totaled a team-high 19 sacks from 2018-20. He started all 16 games for the second consecutive season in 2020 and led the defense with 5.5 sacks, 29 pressures and 10 tackles for loss

	GP	GS	Tackle	Sack	QBP	TFL	Int	PD	FF	FR
2021	14	14	65	11.0	44	13	0	0	1	0
Carpor	61	10	261	30.0	122	20	2	8	3	2

CB 20-Jackrabbit Jenkins (5-10, 190, 10th Year/1st with Titans, North Alabama) - Jenkins signed with the Titans in 2021 after recording three interceptions with New Orleans in 2020. The former second-rounder has played for the Rams (2012-15), Giants (2016-19) and Saints (2019-20).

	GP	GS	Tackle	Sack	QBP	TFL	Int	PD	FF	FR
2021	11	11	47	0.0	0	0	0	4	1	0
Career	139	136	586	2.0	Ω	Ω	26	128	7	2

31-Kevin Byard (5-11, 212, 6th Year/6th with Titans, Middle Tennessee State) - The 2016 third-round pick appeared in all 80 games with 71 starts during his first five seasons. He ranked second in the NFL from 2017-20 with 18 total interceptions. His 111 tackles in 2020 set a career high and led the team.

	GP	GS	Tackle	Sack	QBP	TFL	Int	PD	FF	FR
2021	14	14	73	1.0	2	1	5	13	1	1
Career	94	85	521	4.0	15	13	23	62	2	3

37-<u>Amani Hooker</u> (5-11, 210, 3rd Year/3rd with Titans, Iowa) - The fourth-round pick in 2019 played in all 32 games in his first two seasons. He made three starts in 2020 and tied for the team lead with four interceptions.

Page 14

	GP	GS	Tackle	Sack	QBP	TFL	Int	PD	FF	FR
2021	9	9	48	0.0	0	0	0	2	1	0
Career	41	12	105	0.0	0	1	4	10	1	0

CB 26-Kristian Fulton (5-11, 197, 2nd Year/2nd with Titans, Louisiana State) - The 2020 second-rounder was drafted after winning a national title and second-team AP All-SEC recognition. He had one interception in six games as a rookie.

	GP	GS	Tackle	Sack	QBP	TFL	Int	PD	FF	FR
2021	10	10	32	0.0	0	0	2	11	0	0
Career	16	12	48	1.0	1	1	3	12	0	0

DEFENSIVE RESERVES

OLB 92-Ola Adeniyi (6-1, 248, 4th Year/1st with Titans, Toledo) - The former undrafted free agent with Pittsburgh in 2018 was signed by the Titans in 2021. He totaled 14 special teams tackles for Pittsburgh from 2019-20.

	GP	GS	таскіе	Баск	QBP	IFL	Int	עץ	FF	FK
2021	13	0	11	2.5	20	2	0	1	0	0
Career	45	1	30	2.5	20	3	0	1	0	1

ILB 55-Jayon Brown (6-0, 226, 5th Year/5th with Titans, UCLA) - The 2017 fifth-round pick appeared in 56 games from 2017-20. He played 10 games and registered 76 tackles in 2020 before he ended the season on injured reserve.

	GP	GS	Tackle	Sack	QBP	TFL	Int	PD	FF	FR
2021	9	6	50	0.0	0	0	1	2	0	0
Career	65	39	417	9.5	35	17	4	30	4	3

S 29-<u>Dane Cruikshank</u> (6-1, 209, 4th Year/4th with Titans, Arizona) - The fifth-round pick was a core special teamer with 18 special teams tackles in his first two years. He was limited to two games in 2020 due to injury.

	GP	GS	Tackle	Sack	QBP	TFL	Int	PD	FF	FR
2021	11	4	30	0.0	1	0	0	1	0	0
Career	41	4	32	0.0	1	0	1	2	Ο	Ο

ILB 41-Zach Cunningham (6-3, 238, 5th Year, Vanderbilt) - The Pinson, Ala., native was claimed off waivers from Houston on Dec. 9, 2012. In four-plus seasons with the Texans, the second-round pick played 72 games with 570 tackles, 6.5 sacks and one interception.

	GP	GS	Tackle	Sack	QBP	TFL	Int	PD	FF	FR
2021	11	8	73	0.0	1	4	0	3	1	0
Caroar	72	67	560	6.5	12	26	4	10	5	2

CB 24-<u>Elijah Molden</u> (5-10, 192, Rookie, Washington) - The third-round draft pick (100th overall) played 44 collegiate games with 153 tackles, five interceptions, 25 passes defensed, four forced fumbles and two fumble recoveries

GP	GS	Tackle	Sack	QBP	TFL	Int	PD	FF	FR
'21/Career 14	6	53	0.0	6	2	1	3	1	

DL 90-Naquan Jones (6-3, 313, Rookie, Michigan State) - The undrafted rookie appeared in 46 games in four collegiate seasons, totaling 78 tackles and three sacks.

(3P	GS	Tackle	Sack	QBP	TFL	Int	PD	FF	<u>FR</u>
'21/Career	11	3	22	2.5	3	4	0	0	0	0

OLB 50-<u>Derick Roberson</u> (6-3, 250, 3rd Year/3rd with Titans, Sam Houston State) - The 2019 rookie free agent appeared in 11 games (one start) in his first two seasons, contributing three sacks and a forced fumble.

	GP	GS	Tackle	Sack	QBP	TFL	Int	PD	FF	FR
2021	5	0	10	1.5	4	3	0	0	0	0
Career	16	1	20	4.5	8	3	0	1	1	0

CB 38-<u>Buster Skrine</u> (5-9, 187, 11th Year/1st with Titans, Chattanooga) - The former fifth-round pick joined the Titans in Week 12 of 2021. He has played for the Browns (2011-14), the Jets (2015-18), Bears (2019-20) and 49ers (2021). Prior to joining the Titans, his career totals included 152 games played, 92 starts and nine interceptions.

	GP	GS	Tackle	Sack	QBP	TFL	Int	PD	FF	FR
2021	4	2	9	0.0	0	0	1	2	0	0
Career	155	94	554	3.5	11	16	10	87	6	4

THE TITANS ON THURSDAYS

The Titans play on Thursday this week for the 24th time in franchise history. The team enters the game with an all-time record of 11-12 on Thursdays.

More specifically, the Titans own a 6-10 all-time record in Thursday primetime games. They are 6-4 at home on Thursday nights and 0-6 on the road.

This week marks the first time the Titans have played the 49ers in a night game. It is also the first time they have played an NFC team in a Thursday night contest.



All-time Thursday games in Oilers/Titans history (includes primetime and daytime games):

Date	Opponent	Result, Score
11/28/68*	at Kansas City	L, 10-24
11/27/69*	San Diego	L, 17-21
11/22/79*	at Dallas	W, 30-24
12/04/80	Pittsburgh	W, 6-0
12/03/81	Cleveland	W, 17-13
11/24/88*	at Dallas	W, 25-17
11/26/92*	at Detroit	W, 24-21
10/13/94	Cleveland	L, 8-11
11/27/97*	at Dallas	W, 27-14
12/04/97	at Cincinnati	L, 14-41
Titans Era (199	9-present):	
12/09/99	Oakland	W, 21-14
11/27/08*	at Detroit	W, 47-10
09/10/09	at Pittsburgh	L, 10-13 (OT)
12/09/10	Indianapolis	L, 28-30
10/11/12	Pittsburgh	W, 26-23
11/14/13	Indianapolis	L, 27-30
12/18/14	at Jacksonville	L, 13-21
11/19/15	at Jacksonville	L, 13-19
10/27/16	Jacksonville	W, 36-22
11/16/17	at Pittsburgh	L, 17-40
12/6/18	Jacksonville	W, 30-9
9/19/19	at Jacksonville	L, 7-20
11/12/20	Indianapolis	L, 17-34
All-Time Thurs	day Record	11-12

^{*} Thanksgiving Day

FRANCHISE PRIMETIME SUMMARY

All-time, the Titans are 45-42 in primetime telecasts, which includes regular season games played on Monday, Tuesday, Thursday, Friday, Saturday and Sunday evenings.

This week's game is the third of three scheduled primetime appearances for the Titans in 2021. They defeated the Buffalo Bills at home on Monday night, Oct. 18, and they beat the Rams at Los Angeles on Sunday night, Nov. 7.

Franchise history in primetime games:

Day	Overall	Pct.	Home	Road	
Monday Night	25-18	.581	15-9	10-9	
Tuesday Night	1-0	1.000	1-0	0-0	
Thursday Night	6-10	.375	6-4	0-6	
Friday Night	0-1	.000	0-1	0-0	
Saturday Night	1-2	.333	0-2	1-0	
Sunday Night	12-11	.522	8-5	4-6	
Totals	45-42	.517	30-21	15-21	

PRIMETIME GAMES IN THE TITANS ERA

Primetime results in the "Titans era" (since 1999):

Year	Day, Date	Opponent	Score	Result
1999	Sun., Nov. 7	at Miami (ESPN)	0-17	L
1999	Thurs., Dec. 9	OAKLAND (ESPN)	21-14	W
2000	Sun., Sept. 3	at Buffalo (ESPN)	13-16	L
2000	Mon., Oct. 16	JACKSONVILLE (ABC)	27-13	W
2000	Mon., Oct. 30	at Washington (ABC)	27-21	W
2000	Mon, Dec. 25	DALLAS (ABC)	31-0	W
2001	Sun, Sept. 9	MIAMI (ESPN)	23-31	L
2001	Mon., Oct. 29	at Pittsburgh (ABC)	7-34	L
2001	Mon., Nov. 12	BALTIMORE (ABC)	10-16	L
2001	Sat., Dec. 22	at Oakland (ABC)	13-10	W

2002	Mon., Dec. 16	NEW ENGLAND (ABC)	24-7	W
2002	Sun., Sept. 7	OAKLAND (ESPN)	25-20	W
2003	Mon., Dec. 1	at New York Jets (ABC)	17-24	L
2003	Mon., Oct. 11	at Green Bay (ABC)	48-27	W
2004	Mon., Dec. 13	KANSAS CITY (ABC)	38-49	ĭ
2004	Sat., Dec. 25	DENVER (ESPN)	16-37	<u>-</u> _
2007	Mon., Sept. 24	at New Orleans (ESPN)	31-14	W
2007	Mon., Nov. 19	at Denver (ESPN)	20-34	Ľ
2007	Sun., Dec. 30	at Indianapolis (NBC)	16-10	W
2008	Mon., Oct. 27	INDIANAPOLIS (ESPN)	31-21	W
2009	Thurs., Sept. 10	at Pittsburgh (NBC)	10-13	L (OT)
2009	Sun., Oct. 11	INDIANAPOLIS (NBC)	9-31	_ (0.) L
2009	Mon., Nov. 23	at Houston (ESPN)	20-17	W
2009	Fri., Dec. 25	SAN DIEGO (NFLN)	17-42	Ĺ
2010	Mon., Oct. 18	at Jacksonville (ESPN)	30-3	W
2010	Thur., Dec. 9	INDIANAPOLIS (NFLN)	28-30	L
2012	Thur., Oct. 11	PITTSBURGH (NFLN)	26-23	W
2012	Mon., Dec. 17	N.Y. JETS (ESPN)	14-10	W
2013	Thur., Nov. 14	INDIANAPÒLIS (NFLN)	27-30	L
2014	Mon., Nov. 17	PITTSBURGH (ESPN)	24-27	L
2014	Thur., Dec. 18	at Jacksonville (NFLN)	13-21	L
2015	Thur., Nov. 19	at Jacksonville (NFLN)	13-19	L
2016	Thur., Oct. 27	JACKSONVILLE (NFLN)	36-22	W
2017	Mon., Oct. 16	INDIANAPOLIS (ESPN)	36-22	W
2017	Thur., Nov. 16	at Pittsburgh (NBC/NFLN)	17-40	L
2018	Mon., Nov. 5	at Dallas (ESPN)	28-14	W
2018	Mon., Nov. 26	at Houston (ESPN)	17-34	L
2018	Thur., Dec. 6	JACKSONVILLE (FOX/NFLN)	30-9	W
2018	Sun., Dec. 30	INDIANAPOLIS (NBC)	17-33	L
2019	Thur., Sept. 19	at Jacksonville (NFLN)	7-20	L
2020	Mon., Sept. 14	at Denver (ESPN)	16-14	W
2020	Tues., Oct. 13	BUFFALO (CBS)	42-16	W
2020	Thur., Nov. 12	INDIANAPOLIS (FOX/NFLN)	17-34	L
2020	Sun., Dec. 27	at Green Bay (NBC)	14-40	L
2021	Mon., Oct. 18	BUFFALO (ESPN)	34-31	W
2021	Sun., Nov. 7	at Los Angeles Rams (NBC)	28-16	W

TOP PRIMETIME PERFORMANCES, 1999-2021

Below are the Titans' top individual statistical performances in primetime games during the "Titans era" (1999–present):

PASSING

Passing	Stat	Player	Opp	Night	Date
Passing Yards	426	Billy Volek	KC	Mon	12/13/04
	306	Marcus Mariota	Ind	Mon	10/16/17
Passing Attempts	48	Steve McNair	Bal	Mon	11/12/01
	44	Matt Hasselbeck	Pit	Thu	10/11/12
Pass Completions	29	Ryan Tannehill	Den	Mon	9/14/20
	29	Billy Volek	KC	Mon	12/13/04
Passing TDs	4	Billy Volek	KC	Mon	12/13/04
	3	(Twice, last by Ryan 10/13/20)	n Tanneh	ill vs. Buf	falo, Tues.,
Passer Rating	148.1	Marcus Mariota	Jax	Thu	10/27/16
	147.7	Marcus Mariota	Hou	Mon	11/26/18

RUSHING

Passing	Stat	Player	Opp	Night	Date
Rushing Yards	238	Derrick Henry	Jax	Thu	12/6/18
	199	Eddie George	Oak	Thu	12/9/99
Rush Attempts	31	Derrick Henry	Den	Mon	9/14/20
	31	Eddie George	NE	Mon	12/16/02
Rushing TDs	4	Derrick Henry	Jax	Thu	12/6/18
_	3	Derrick Henry	Buf	Mon	10/18/21

RECEIVING

Passing	Stat	Player	Орр	Night	Date
Receptions	12	Drew Bennett	KC	Mon	12/13/04
	12	Derrick Mason	Bal	Mon	11/12/01
Receiving Yards	233	Drew Bennett	KC	Mon	12/13/04
	133	Derrick Mason	@NYJ	Mon	12/1/03
Receiving TDs	3	Drew Bennett	KC	Mon	12/13/04
	2	(Twice, last by Jon	nu Smith	vs. Buf.,	Tues.,
		10/13/20)			

DEFENSE

	DLI LIASE								
Passing	Stat	Player	Opp	Night	Date				
Sacks	3.0	Jeffery Simmons	@LAR	Sun	11/7/21				
	2.5	Henry Ford	@Mia	Sun	11/7/99				
Interceptions	3	Keith Bulluck	@NO	Mon	9/24/07				
	2	(six times, last by I	Malcolm B	utler vs.	Buf., Tues.,				
		10/13/20)							

LAST WEEK VS. THE STEELERS

Week 15: Titans 13, Steelers 19 Sunday, Dec. 19, 2021 • 1:00 p.m. ET • Heinz Field



In Week 15 of the 2021 season, the Titans traveled to Pittsburgh and lost by a score of 19-13. Despite limiting the Steelers' offense to just 168 total yards and 12 first downs, Tennessee was unable to win the contest.

Tennessee built a 10-0 first quarter lead with two scoring drives. First, WR Chester Rogers returned a punt 55 yards, and after an additional 10-yard penalty the Titans began with field possession at the Pittsburgh 25-yard line. RB Jeremy McNichols contributed an 11-yard catch as QB Ryan Tannehill ultimately ran in a one-yard touchdown for a 7-0 lead. On the next offensive series, Tennessee began the drive at their own 47-yard line. First-down contributions from WR Nick Westbrook-Ikhine, RB D'Onta Foreman, and from Tannehill allowed K Randy Bullock to convert a 26-yard field goal as the Titans took a 10-0 lead.

In the second quarter, Pittsburgh got on the board after capitalizing on a Titans turnover. Tannehill connected on a pass with TE **Anthony Firkser**, but Steelers CB **Arthur Maulet** forced a fumble and the ball was recovered by Steelers S **Minkah Fitzpatrick**. Pittsburgh took over at the Tennessee 36-yard line, and ultimately converted a 36-yard field goal to make it 10-3.

On the ensuing Titans possession, Tennessee constructed a season-high 19-play scoring drive that consumed over 10 minutes of clock. Foreman racked up 36 scrimmage yards, while WR **Cody Hollister**, McNichols, and Firkser all contributed first-down catches. The drive culminated in a 32-yard field goal, as Tennessee went ahead, 13-3.

Pittsburgh scored 16 points in the second half of the contest to pull ahead of the Titans. In the third quarter, Steelers QB **Ben Roethlisberger** engineered a 63-yard scoring drive. Facing a third-and-goal at the Tennessee one-yard line, Roethlisberger rushed the ball into the end zone to inch the score closer, 13-10 Tennessee. Later in the third quarter, Pittsburgh tied the score after capitalizing on another Titans turnover. WR **Racey McMath** caught a pass from Tannehill, but Steelers CB **Cameron Sutton** forced a fumble which was recovered by Steelers **CB Joe Haden**. Pittsburgh took possession of the ball at the Tennessee 41-yard line, as Steelers K **Chris Boswell** converted a 28-yard field goal to knot the score, 13-13.

On the ensuing Titans possession, Tannehill's pass was intercepted by Schobert and

returned 24 yards to the Tennessee 31-yard line. However, the Titans defense forced Pittsburgh to settle for a field goal, with help from a third-down sack by DL **Denico Autry**. The Steelers converted a 46-yard kick to take the lead, 16-13.

Later in the fourth quarter, trailing by three points, Tannehill fumbled the ball on the quarterback-center exchange and it was recovered by Steelers LB **T.J. Watt** at the Tennessee 35-yard line. Boswell connected on a 48-yard field goal to put Pittsburgh ahead, 19-13. Despite late-game efforts to mount a comeback, Tennessee was unable to do so and fell to the Steelers on the road.

SCORING						
	1	2	3	4	Final	
Tennessee	10	3	0	0	13	
Pittsburgh	0	3	7	9	19	

TEAM	SCORING PLAY	TIME
Titans	R.Tannehill 1 yd. run (R.Bullock kick)	1-7:41
Titans	R.Bullock 26 yd. Field Goal	1-1:13
Steelers	C.Boswell 36 yd. Field Goal	2-10:35
Titans	R.Bullock 32 yd. Field Goal	2-0:18
Steelers	B.Roethlisberger 1 yd. run (C.Boswell kick)	3-3:08
Steelers	C.Boswell 28 yd. Field Goal	4-13:24
Steelers	C.Boswell 46 yd. Field Goal	4-7:20
Steelers	C.Boswell 48 yd. Field Goal	4-4:29

Missed FGs: C. Boswell 56SH

Attendance: 59,521 Time of Game: 3:09

Weather: 34°, Cloudy, Wind N 10 mph

Referee: Brad Rogers

CLICK TO WATCH HIGHLIGHTS



TEAM STATISTICS

	Titans	Steelers
TOTAL FIRST DOWNS	22	12
THIRD DOWN EFFICIENCY	8-18-44.4%	2-11-18.2%
FOURTH DOWN EFFICIENCY	1-2-50.0%	0-0-0.0%
TOTAL NET YARDS	318	168
Plays - Avg.	78-4.1	45-3.7
NET YARDS RUSHING	201	35
Rushes - Avg.	42-4.8	17-2.1
NET YARDS PASSING	117	133
Sacks - Yards Lost	4-36	3-15
PASS ATT-COMP-INT	32-23-1	25-16-0
PUNTS - Avg.	3-47.7	5-39.8
Net Punting Average	34.7	30.2
PUNT RETURNS - Yards	2-48	3-39
KICKOFF RETURNS - Yards	2-40	2-38
INTERCEPTIONS - Yards	0-0	1-23
PENALTIES Number and Yards	7-68	5-30
FUMBLES Number and Lost	5-3	0-0
TOUCHDOWNS	1	1
EXTRA POINTS Made-Attempts	1-1	1-1
RED ZONE EFFICIENCY	1-4-25%	1-3-33%
GOAL TO GO EFFICIENCY	1-2-50%	1-1-100%
SAFETIES	0	0
GIVEAWAYS	4	0
TAKEAWAYS	0	4
TIME OF POSSESSION	39:08	20:52

TIT	ANS	STARTERS				STE	ELE	RS STARTER	S		
OF	FENS	SE .	DEFE	ENSE		OFF	ENS	E	DEFE	NSE	
WF	R 2	J.Jones	DT	95	K.Peko	WR	18	D.Johnson	DT	97	C.Heyward
TE	85	M.Pruitt	NT	90	N.Jones	WR	11	C.Claypool	DE	95	C.Wormley
LT	77	T.Lewan	DT	98	J.Simmons	LT	65	D.Moore	NT	99	H.Mondeaux
LG	62	A.Brewer	OLB	58	H.Landry	LG	77	J.Leglue	LOLB	90	T.Watt
C	60	B.Jones	OLB	48	B.Dupree	С	53	K.Green	LILB	55	D.Bush
RG	64	N.Davis	ILB	54	R.Evans	RG	51	T.Turner	RILB	93	J.Schobert
RT	72	D.Quessenberry	LB	41	Z.Cunningham	RT	76	C.Okorafor	ROLE	56	A.Highsmith
TE	87	G.Swaim	CB	26	K.Fulton	TE	81	Z.Gentry	LCB	23	J.Haden
WF	R 15	N.Westbrook-Ikhine	CB	38	B.Skrine	TE	88	P.Freiermuth	RCB	20	C.Sutton
QB	17	R.Tannehill	S	31	K.Byard	QB	7	B.Roethlisberge	rSS	34	Te.Edmunds
RB	40	D.Hilliard	S	37	A.Hooker	RB	22	N.Harris	FS	39	M.Fitzpatrick

TITAN	S INI	DIVID	UAL S	TATIS	TIC	S	
Rushing		Att	Yds	Avg		Lg	TD
D.Foreman		22	108	4.9		20	(
D.Hilliard		9	49	5.4		15	C
J.McNichols		6	26	4.3		9	(
R.Tannehill		5	18	3.6		11	1
Total		42	201	4.8		20	1
Passing	Att	Cmp	Yds	TD	Lg	IN	R
R.Tannehill	32	23	153	0	18	1	68.9
Total	32	23	153	0	18	1	68.9
Receiving		No	Yds	Avg		Lg	TE
N.Westbrook-I	khine	e 4	32	8.0		12	(
C.Rogers		4	30	7.5		13	(
D.Hilliard		4	10	2.5		5	(
J.McNichols		3	25	8.3		11	(
D.Foreman		2	27	13.5		18	(
A.Firkser		2	19	9.5		11	(
G.Swaim		1	5	5.0		5	(
C.Hollister		1	5	5.0		5	(
M.Pruitt		1	1	1.0		1	(
R.McMath		1	-1	-1.0		-1	C
Total		23	153	6.7		18	(

Leading	lacklers ((Press	Box	lotais)	
7 Cunnin	gham 6-4	-2· R	Evans	5-3-2	

Sacks: N. Jones 1; B. Dupree 1; D. Autry 1

FF: None FR: None

STEELERS INDIVIDUAL STATISTICS

Rushing	Att	Yds	Avg	Lg	TD
N.Harris	12	18	1.5	7	0
D.Johnson	1	10	10.0	10	0
C.Claypool	1	7	7.0	7	0
B.Roethlisberger	3	0	0.0	1	1
Total	17	35	2.1	10	1

Passing	Att	Cmp	Yds	TD	Lg	IN	Rt
B.Roethlisberger	25	16	148	0	19	0	80.1
Total	25	16	148	0	19	0	80.1

Receiving	No	Yds	Avg	Lg	TD
D.Johnson	5	38	7.6	16	0
P.Freiermuth	4	37	9.3	14	0
J.Washington	3	36	12.0	19	0
N.Harris	2	8	4.0	5	0
Z.Gentry	1	17	17.0	17	0
R.McCloud	1	0	0.0	0	0
C.Claypool	0	12	0.0	12	0
Total	16	148	9.3	19	0

iotai	10	140	3.5	13	U
Interceptions	No	Yds	Avg	Lg	TD
J.Schobert	1	23	23.0	23	0
Total	1	23	23.0	23	0

Leading Tacklers (Press Box Totals)

M. Fitzpatrick 14-12-2; Te. Edmunds 10-7-3; J. Schobert 7-4-3


Sacks: T. Watt 1.5; C. Wormley 1; D. Tuszka 1; C. Heyward 0.5

FF: A. Maulet 1; C. Sutton 1; D. Tuszka 1 FR: M. Fitzpatrick 1; T. Watt 1; J. Haden 1

GAME PREVIEW

TennesseeTitans.com/Media





TEAM NOTES - DEFENSE

- A 36-yard field goal by the Steelers in the second quarter ended a streak of five scoreless quarters by the Titans defense, including four quarters in the shutout performance against the Jacksonville Jaguars on Dec. 12. The Titans defense also had a streak of six consecutive quarters without allowing a touchdown until the Steelers reached the end zone in the third quarter.
- The Titans defense allowed the Steelers offense to gain a total of 168 yards, including 35 rushing yards and 133 net passing yards. In the franchise's "Titans era" (since 1999), it was the seventh-lowest opponent yardage total in a game against the Titans and the lowest since yielding 127 yards against the Steelers on Sept. 19, 2010. For the Steelers, their 168 yards of offense was their lowest total since the same 2010 game against the Titans.
- > The Titans defense limited the Steelers to 12 first downs. Over a twoweek period, the defense allowed only 21 total first downs, including nine against Jacksonville on Dec. 12.
- The Steelers offense converted only two of their 11 third-down attempts, a rate of 18.2 percent. That was the best third-down percentage by the Titans defense of the season and the best since allowing 13.3 percent (two of 15) against Chicago on Nov. 8, 2020.
- The Titans defense allowed 43 total rushing yards in a two-game span. The unit held Pittsburgh to 35 rushing yards on 17 attempts (2.1 avg.) one week after limiting the Jaguars to eight rushing yards. The Titans, who went into the week ranked second in rushing defense, are allowing opponents an average of only 86.9 rushing yards per game in 2021.
- The 133 passing yards by the Steelers were the second fewest by a Titans opponent in 2021 behind only the 107 passing yards by the Houston Texans on Nov. 21.
- The Titans defense took the field four times following Steelers takeaways in Titans territory. On those four drives for the Steelers, the Titans defense allowed only three total first downs and forced four field goals.
- When newly-acquired inside linebacker **Zach Cunningham** made his first appearance with the Titans, he became the 87th different player this season to participate for the team in a game. The total is the most in league history outside of the 1987 strike season that included replacement players. Cunningham also recorded his first start with the Titans, making him the 51st player this season to start at least once for the team. The Titans entered the week tied for second place in the NFL for most starters used in 2021.

TEAM NOTES – OFFENSE

- The Titans totaled 201 rushing yards, including 108 ground yards by D'Onta Foreman, 49 by Dontrell Hilliard, 26 by Jeremy McNichols and 18 by Ryan Tannehill. It was their third game in 2021 with at least 200 rushing yards and their second such performance in a three-game span.
- For the 11th time in 14 games this season, the Titans won the time-of-possession battle. Their time of possession was 39:08, compared to 20:52 by the Steelers.
- On a drive in the second quarter that ended on a 32-yard field goal by Randy Bulluck, the Titans offense drove 64 yards on 19 plays, taking 10 minutes and 17 seconds to do so. It was the highest number of plays on a Titans drive since a 19-play touchdown series at Houston on Jan. 3, 2021. It was the most time used on a Titans scoring drive since Oct. 26, 2003, when the Titans offense had a drive for a field goal that used 11 minutes and 14 seconds.

DL DENICO AUTRY

- Registered a sack in the fourth quarter, dropping Ben Roethlisberger for a one-yard loss. The play gave him seven sacks in 2021 and 37.5 career sacks.
- Recorded his second consecutive season with at least seven sacks and his third career season with at least seven sacks.

K RANDY BULLOCK

Made both of his field goal attempts, hitting from 26 yards in the first quarter and from 32 yards in the second quarter. He also made his only extra point attempt.

ILB ZACH CUNNINGHAM

After being added to the roster off waivers from the Houston Texans 10 days prior to the game, he started in his Titans debut and led the defense with six tackles.

OLB BUD DUPREE

- Returned to the field after missing three games due to injury.
- Registered a nine-yard sack against his former team, dropping Ben Roethlisberger in the third quarter. It was his second sack of 2021, giving him 41.5 career sacks. He totaled two tackles in the contest.

RB D'ONTA FOREMAN

- Led the team with 108 rushing yards on a career-high 22 rushing attempts, including a 20-yard run in the fourth quarter.
- Added 27 yards on two receptions to give him a career-high 135 scrimmage yards.
- Registered his second career 100-yard rushing game and his second 100-yard performance in a three-game span.

RB DONTRELL HILLIARD

Totaled 49 yards on nine rushing attempts and 10 yards on four receptions. His four receptions tied for the team lead.

WR JULIO JONES

Left the game in the third quarter with an injury and did not return. His streak of 134 consecutive individual games with at least one reception came to an end. The streak dated back to Dec. 4, 2011, when he was a rookie with the Atlanta Falcons.

NOTES FROM LAST WEEK'S GAME

Regular Season Week 16: Titans vs. 49ers

DL NAQUAN JONES

- Totaled four tackles, one sack and a team-high two tackles for loss.
- Registered a five-yard sack of **Ben Roethlisberger** in the first quarter. It gave him 2.5 sacks during his rookie season.

P BRETT KERN

- Appeared in his 194th career game with the Titans, which placed him in a tie with Brad Hopkins (194 games from 1993 to 2005) for third on the franchise's all-time games played list. Only Bruce Matthews (296) and Elvin Bethea (210) have more career games with the Titans/
- Averaged 47.7 yards (34.7 net) on three punts with a long punt of 54

RB JEREMY McNICHOLS

Totaled 51 scrimmage yards, including 26 rushing yards on six carries and 25 yards on three receptions.

WR CHESTER ROGERS

- Tied for the team lead with four receptions and finished second on the squad with 30 receiving yards. He added 48 total yards on two punt returns and 40 yards on two kickoff returns.
- Recorded a career-long 55-yard punt return in the first quarter, leading to a Titans touchdown. His previous career long was 51 yards against the Titans as a member of the Indianapolis Colts on Nov. 18, 2018. Rogers recorded the longest punt return by a Titans player since Darius Reynaud had 69- and 81-yard touchdown returns against the Jacksonville Jaguars on Dec. 30, 2012.

QB RYAN TANNEHILL

- Completed 23 of 32 passes for 153 yards with one interception and added five rushing attempts for 18 yards and a touchdown.
- Recorded a one-yard rushing touchdown in the first quarter. With his seventh rushing touchdown of the season, he tied the career high he set in 2020. It was his 24th career touchdown run.



- Reached the 3,000-yard passing mark (3,118) for the second consecutive season and for the sixth time in his career.
- Eclipsed 30,000 career passing yards, becoming the 51st player in NFL history to reach the mark. He now has thrown for 30,113 yards during his career.
- Extended his streak to 12 consecutive games with at least one passing or rushing touchdown.

WR NICK WESTBROOK-IKHINE

Led the offense with 32 receiving yards and tied for the team lead with four receptions.

SELECT TITANS POSTGAME QUOTES

SUNDAY, DEC. 19, 2021

HEAD COACH MIKE VRABEL

(on the mistakes and turnovers)

Well, I mean, there wasn't a – I mean, when you say 'mistakes,' obviously, mistakes are a part of the game. The turnovers the – we have to hold the ball in a much more regard. Obviously, you can't do that and think you're going to win. That's what I appreciate about this team, is that they battle and make it so hard on ourselves. It was kind of a tale of two heads today. What was the thing that turned it over in the second half? We moved the ball on them. And we turned the ball over and stopped them when they got turnovers. And pretty much appreciate the way the defense played. I thought they played - they flew around. We moved the ball offensively. We were efficient on third down. Unfortunately, we just turned the football over. And had some penalties, right?

(on if the turnovers are a result of the players not receiving the messaging)

I don't know.

(on his view of the final play where wide receiver Nick Westbrook-Ikhine was marked short of the first down)

Initially, the ball was spot where they spotted it. And then replay assist comes in, New York comes in, and then, you know.

(on if he was able to look at the replay) Uh huh.

(on what he thought of that call)

The call was the call. They had a bunch of guys looking at it, a bunch of people looking at it, and they said he was short.

(on the holding call and the personal foul call on the same drive)

I mean, it's part of the game. Penalties are part of the game. You know, Jeff (Jeffery Simmons) got the personal foul on the quarterback. He knows that they're protected and he just has to try to swipe at his leg if he's falling.

(on if the defense kept the team in the game today) Uh huh. Of course.

(on the defense forcing Pittsburgh to kick field goals)

Yeah. They're starting to figure out they're going to have play defense wherever they put the ball down at. We could have been better inside the one. On the third down, they stopped them two downs. But they're starting to develop a mentality and an attitude that you'll go out there and play defense wherever they have to.

(on the challenge of playing on a short week and a quick turnaround) I think that's - I love our football team, the type of people they are and the character they have. And we'll just have to get home, get some rest, give them a plan and try to get their bodies back and their minds back as fast as we possibly can for Thursday.

SELECT TITANS POSTGAME QUOTES

(on if he feels this game 'got away from them')

No. Got away? No, it didn't look like that to me. It looked like we came up a few inches short on fourth down. Overcame a lot.

(on quarterback Ryan Tannehill and the turnovers)

Yeah, a guy made a good play on the one over there. And we turned it over, we fumbled it. And then, we've got to protect him. We got some guys open, try to hit some shots down the field and continue to have to find ways to protect.

(on players competing today)

Yeah, I mean, I think that's the story of everybody. It just — we don't have front runners. We don't have guys that are going to complain. They compete. And I appreciate that out of them. I've enjoyed coaching them and know that we're always going to have a shot. It may not be very pretty, but there's guys out there competing, working, and fighting for each other.

(on if it was disappointing to lose wide receiver Julio Jones in-game due to injury)

It's just disappointing to lose. You know what I mean? It's just – we concern ourselves with everybody's health. You know, no different than anybody else, whether it's somebody's ankle or shoulder. Just disappointing to lose.

(on if Julio Jones was open when he was on the field) I don't recall. I got to watch the tape.

(on how much losing a player during the game affects the gameplan) I mean, we're ready for anything that comes up. That's our job, is to be ready to make sure that there's guys out there that are ready to go whether they had a lot of reps in practice or didn't have a whole lot of reps. Those things happen and we're used to it. And I know that we're ready for it.

(on if containing Steelers running back Najee Harris was the focus) No, we knew that they'd probably – I mean, we didn't think they'd run the ball on us. All their runs were jet sweeps, razzle dazzles on the outside. Didn't think that the run game was going to be an issue.

(on the turnovers and the defense's 'bend don't break' mentality)

Yeah, well, some of them – we didn't really have a chance to bend. They started with the ball down there, right? So they played pretty well defensively, kept us in it. And offense came down there at the end and just came up a little bit short. I thought they played together. I thought they played fast. We've still got to start getting some more turnovers.



QUARTERBACK RYAN TANNEHILL

(on today's game)

It's a sick feeling. Any time you walk away with a loss, it's a sick feeling. And for as many mistakes we had throughout the game, to have a shot there at the end and to be moving the ball, with the ton of confidence that we had in the huddle, that we were going to walk away with the win, find a way to score at the end. Felt confident moving the ball down the field. You know, we had some big runs, good pass completions to keep us going there. But, unfortunately, just came up whatever it was, a few inches short.

(on if he thought the offense had the first down on the final drive)

I did, I did. You know, I knew it was going to be, like, right about the sticks. They did a good job of taking away the deeper options. They kind of popped right there. Big body receiver, I thought he was right there at the sticks for the first down. Unfortunately, we were just a couple inches short there.

(on the turnovers today)

Yeah, all different things. It has to get cleaned up, obviously. You turn the ball over as many times as we did, you're going to put yourself in a tough position. The defense kept us in the game by the way they played. Huge stops after those turnovers, holding them to field goals. But, offensively, we got to play cleaner football. I felt like we moved the ball throughout the game. We were doing a good job. I felt we were pretty good -- I don't know where we ended up, but pretty good on third down throughout the game.

(on the fumble on the exchange with center Ben Jones)

Yeah, I don't know exactly what happened there. It's wild. I don't know how many snaps I've taken with Ben (Jones) over the last three years, and I don't think we've ever had one on the ground at practice or anything. It's a sick feeling. And, you know, for whatever reason, I didn't get a handle on it. Not something I'm worried about moving forward. But just terrible timing for something like that to come up.

(on how difficult it was to see wide receiver Julio Jones leave the game due to injury after battling his way back to the field)

Yeah, it's tough. Obviously, we want him out on the field. Had a shot to him on the first play of the game. Just couldn't get the ball off. We stretched the field with him. We were feeling good. He's been moving well all week. We were excited to get him rolling and then, you know, you lose him again. Definitely not where we want to be.

(on if the team isn't receiving the messaging about limiting turnovers) No, I don't think it's the messaging. I think we're focused on it. It's something that we talk about, something that (Mike) Vrabel preaches. We talk about it on the field, we talk about it in practice. We emphasize it and work drills to have good ball security and finish. Just, unfortunately, we're not translating it right now. So we need to find a way, as an offense, everybody who touches the ball, everybody's who's involved to carry over what we work in practice onto the football field on Sundays.

(on flushing today's game and moving on to San Francisco on a short week)

Yeah, we have to turn the page. You have to evaluate, clean up the things that obviously need to be cleaned up. But turn the page quickly, get your mind right, and flush this. Start working to get your body right. It's going to take a few days to physically get right, physically start getting ready for the next game. Obviously, Thursday night games are tough, have been and always will be, physically. So being able to mentally flush this, reset, and come out firing on Thursday.

(on the Steelers pass rush)

They did a good job. They were disruptive the whole game. Obviously, we knew coming in this was a disruptive group and had a ton of respect for them. T.J. Watt's got a million sacks on the year and -- (inaudible).

EVP/GENERAL MANAGER JON ROBINSON

Regular Season Week 16: Titans vs. 49ers

Video: Jon Robinson recaps the 2021 preseason

Robinson Talks About Trade for Julio Jones

From the Senior Bowl: Jon Robinson Looking for Titans in Mobile

Video: Titans GM Jon Robinson on Social Justice

Video: Jaimie Robinson's Work with Diabetes Nonprofit JDRF

JDRF Event a Success, with Help of Titans GM Jon Robinson

Jon Robinson was hired as Titans general manager on Jan. 14, 2016 after spending two years as director of player personnel for the Tampa Bay Buccaneers. Nearly one year later, on Jan. 5, 2017, he was promoted to executive vice president/general manager.

In his first five seasons on the job, the Titans finished with four consecutive 9-7 records followed by an 11-5 mark in 2020. It was the first time the organization produced at least five consecutive winning seasons since a seven-year run of winning records from 1987-1993. The Titans, Seattle Seahawks and Kansas City Chiefs were the only NFL teams without a losing season from 2016 to 2020.

Robinson became only the second general manager in franchise history whose first five teams finished above the .500 mark, joining Mike Holovak (1989-93).

Robinson's work helped the team go from three wins in the season prior to his arrival (2015) to a divisional round playoff finish following the 2017 campaign. He became the fifth general manager in franchise history to have the team in the playoffs within his first two full seasons.

Then, in 2019, the team he constructed advanced to the AFC Championship game. It was the organization's first appearance in the conference title game in 17 seasons (2002).

In 2020. Robinson and the Titans clinched the 2020 AFC South title with an 11-5 record in the regular season, claiming their best record and first division title since going 13-3 in 2008. They did so while navigating the challenges associated with the COVID-19 pandemic.

Robinson has overseen a nearly complete overhaul of the roster during his tenure. In six drafts as general manager from 2016 to 2021, he selected 48 total players, and 23 of those players were still with the organization through the 2021 offseason. The only members of the roster who predated Robinson at that time were punter Brett Kern and tackle Taylor Lewan. During that same time period (through June 2021), he engineered 26 trades and made 12 waiver claims.

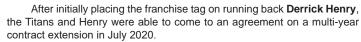
2021: After the NFL's new league year began in March, the Titans struck several deals with veterans in the initial days of free agency. The incoming players included Pittsburgh Steelers outside linebackers Bud Dupree and Ola Adeniyi, New Orleans Saints cornerback Jackrabbit Jenkins, Indianapolis Colts defensive lineman Denico Autry, New York Jets safety Matthias Farley, Los Angeles Rams wide receiver Josh Reynolds, Browns tackle **Kendall Lamm** and Baltimore Ravens long snapper **Morgan Cox**.

The Titans also re-signed several of their own free agents: tight ends Anthony Firkser and Geoff Swaim, tackle Ty Sambrailo and inside linebacker Jayon Brown.

During the 2021 NFL Draft, Robinson led the selection of eight total players, beginning with Virginia Tech cornerback Caleb Farley with the 22nd overall selection in the first round. In the second round, the Titans chose North Dakota State tackle Dillon Radunz, followed by Georgia linebacker Monty Rice and Washington defensive back Elijah Molden in Round 3.

Perhaps the most notable transaction of the organization's 2021 offseason was the trade for wide receiver **Julio Jones** on June 9. Robinson dealt draft picks in 2022 (second round) and 2023 (fourth round) to the Atlanta Falcons in exchange for Jones and a 2023 sixth-rounder. Through 2020, Jones' average of 95.5 receiver yards per game ranked first in NFL history, and he is Atlanta's all-time career leader in receptions (848), receiving yards (12,896) and 100-yard receiving games (58).

2020: Early in 2020, the Titans reached an agreement on a multi-year contract to keep quarterback Ryan Tannehill in Tennessee. The Titans also re-signed tackle **Dennis Kelly**, who would go on to start all 16 games at right tackle.



Tannehill responded with 16 starts for the first time since 2015 and produced one of the best seasons of any quarterback in franchise history. He finished in the top five of several of the organization's single-season record lists with 40 total touchdowns (first), a 106.5 passer rating (second), 3,819 passing yards (third) and 33 touchdown passes (tied for second).

Robinson acquired Tannehill for the Titans in a 2019 trade with the Miami Dolphins, and in the quarterback's first two seasons with the team, he led the Titans to two playoff appearances. From the time he took over as the Titans' starter in Week 7 of 2019 through the end of 2020, Tannehill's 111.3 passer rating ranked third in the NFL behind only Drew Brees' 112.3 and Aaron Rodgers' 111.7. Tannehill's 2020 successes followed a 2019 season in which he led the NFL and set franchise records with a 117.5 passer rating and a 9.6-yard passing average. In addition to being named to his first Pro Bowl, he earned the 2019 Associated Press Comeback Player of the Year Award.

After securing his multi-year extension, Henry produced one of the greatest seasons in NFL history by a running back. He led the NFL in rushing for the second consecutive season with 2,027 rushing yards, which was only the eighth 2,000-yard rushing season in league annals, and also paced the league with 17 rushing touchdowns. He was recognized with the Associated Press Offensive Player of the Year Award.

Henry, a second-round pick by Robinson in 2016, led the Titans in rushing every season from 2017 through 2020, during which time he also led the NFL with 5,370 total rushing yards. In 2019, he won his first of two consecutive NFL rushing crowns with 1,540 yards and tied for the NFL lead with 16 rushing touchdowns.

In the 2020 NFL Draft, the Titans had six total picks, including Louisiana State cornerback Kristian Fulton in the second round (61st overall) and Appalachian State running back **Darrynton Evans** in the third round (93rd

2019: Near the beginning of the 2019 free agent signing period, Robinson worked quickly to add several veterans from other teams who played key roles, including Tannehill and former Rams guard Rodger Saffold. Robinson also worked to re-sign safety Kenny Vaccaro and punter Brett Kern.

Then, in the 2019 NFL Draft, Robinson directed the selection of six total players, including Mississippi State defensive lineman Jeffery Simmons in the first round (19th overall), Ole Miss wide receiver A.J. Brown in the second round (51st overall) and Charlotte offensive lineman Nate Davis in the third round (82nd overall).

In his first two seasons, Brown led the Titans in every major receiving category, totaling 122 catches for 2,126 yards and 19 touchdowns. He became the 11th NFL player to reach 1,000 receiving yards in each of his first two NFL seasons and the first player to do so since Michael Thomas (2016-17). From 1970 through 2020, Brown and Randy Moss were the only players to post at least 120 receptions and 19 touchdown catches while averaging 17.0 yards per reception in their first two seasons. He was named to the Pro Bowl in 2020 after totaling 70 receptions for 1,075 yards and 11 touchdowns.

As a rookie, Brown ranked first among rookies in receiving yards (1,051), tied for the rookie lead in touchdown receptions (eight) and placed fifth in receptions (52). Among all NFL players in 2019-rookies and veterans—Brown finished second in receiving average (20.2), behind only the Los Angeles Chargers' Mike Williams (20.4).

2018: The Titans' 2018 free agent class included Pro Bowl cornerback Malcolm Butler. In his three seasons in Tennessee, Butler played in 41 games (36 starts) and totaled nine interceptions. In early August 2018, the Titans signed Vaccaro, who went on to start 42 games over his three seasons with the club.

Robinson's 2018 draft class was comprised of four players after he used multiple trades to go up and get his targets. It included first-round linebacker Rashaan Evans from Alabama (22nd overall pick) and secondround outside linebacker Harold Landry III from Boston College (41st overall). Evans started all 32 games from 2019 to 2020, and in 2019 he led the team with 139 tackles. Landry appeared in 47 games (35 starts) in his first three seasons, and his 19.0 sacks from 2018-2020 (nine in 2019) ranked first on the team.

5-Year Total

2017: During the 2017 offseason, Robinson used free agency to address needs on defense and special teams. Most notably, he spearheaded deals for cornerback Logan Ryan (New England) and special teams contributor and 2017 Pro Bowler Brynden Trawick (Oakland).

In the 2017 NFL Draft, Robinson spent first-round picks on wide receiver Corey Davis (fifth overall) and cornerback Adoree' Jackson (18th overall). It marked the first time the franchise had a pair of first-round draft selections since 1987. The Titans' 2017 draft haul also featured tight end Jonnu Smith in the third round and linebacker Jayon Brown in the fifth

The 2017 Titans advanced to the playoffs for the first time since 2008. Robinson became the fifth general manager in franchise history to have the team in the postseason within his first two full seasons.

2016: In his first year as an NFL general manager, Robinson's leadership and decision-making helped the Titans triple their win total from the previous season, finishing 9-7 in 2016 after a 3-13 finish in 2015. The sixwin improvement tied for the most in franchise history (1967 and 1974) and doubled the previous club benchmark for the most wins in the first year under a new general manager (three by Bum Phillips in 1975).

Within the first four months at his post, Robinson pulled the trigger on several key personnel decisions. On March 9, 2016, he made his first major acquisition, swapping fourth-round draft picks with the Philadelphia Eagles in exchange for running back **DeMarco Murray**. The trade provided major dividends in 2016, as Murray led the AFC and ranked third in the NFL with 1,287 rushing yards.

Around the same time, Robinson began to work the free agent market. Center Ben Jones and wide receiver Rishard Matthews highlighted the haul, and both were instrumental in helping to transform the Titans offense into the 11th-ranked unit in the NFL.

On April 14, 2016, two weeks before the NFL Draft, Robinson and the Titans dealt the first overall pick to the Los Angeles Rams in one of the biggest trades in recent NFL history. The Titans gave up the No. 1 pick and a fourth-rounder in order to receive the 15th overall pick, two secondrounders and a third-rounder in 2016, plus the Rams' first- and third-round picks in 2017. From 1990-2015, there were seven trades involving the No. 1 overall pick, but this was the first since 2004, when the San Diego Chargers selected **Eli Manning** with the first pick and dealt his rights to the New York Giants.

The Titans had their hands at one point or another on 17 selections in the 2016 draft due to five different trades (including one trade in 2015), and in the end, they ended up with a class of 10 players, including four of the top 45 picks. Robinson swung a draft-day trade with the Cleveland Browns to move back up to the eighth slot to choose Michigan State tackle Jack Conklin.

All 10 members of Robinson's first draft class played in at least one game in 2016. They accumulated a total of 110 games played and 38 starts, including 16 starts at right tackle by Conklin. The eighth-overall pick capped his successful rookie campaign by being named first-team All-Pro by Associated Press.

Third-round safety Kevin Byard earned first-team All-Pro honors in his second campaign. He ranked second in the NFL from 2017-2020 with 18 total interceptions also was named to the Pro Bowl in 2017.

PRIOR HISTORY: Robinson arrived in Tennessee with a wide range of experience from working his way up on the personnel side of the NFL. From 2014–2015, he served as director of player personnel for the Buccaneers and oversaw both college and pro departments as the team rebuilt its roster. The 2015 Buccaneers draft class made a significant impact, including four rookie starters: quarterback Jameis Winston, tackle Donovan Smith, quard Ali Marpet and linebacker Kwon Alexander.

Prior to joining Tampa Bay, Robinson spent 12 years with the New England Patriots, including his last five years (2009-13) as the director of college scouting. In the five years heading up their college scouting, the Patriots added a number of key components to their roster that won the Super Bowl in 2014, including wide receiver Julian Edelman, defensive back Devin McCourty, tight end Rob Gronkowski, tackle Nate Solder and defensive end Chandler Jones. He joined the Patriots as an area scout in 2002, a role he served for four seasons. Robinson then spent two years (2006-07) as a regional scout, before being promoted to assistant director of college scouting in 2008 and then director of college scouting in 2009. In his time scouting for the Patriots the team won 10 division titles, four conference titles and two Super Bowls (2003, 2004).

Robinson played three years at Southeast Missouri State as a defensive lineman after starting his college career at the Air Force Academy. Following his college career as a player, he spent one season



Click to play the latest episode of "Out of Bounds," a new lifestyle and sports podcast from Jaimie Robinson and Abby Flittner.

(1998) coaching at his alma mater and three years (1999-2001) coaching at

A native of Union City, Tenn., Robinson and his wife, Jaimie, have two daughters, Taylor and Bailey.

JON ROBINSON'S BACKGROUND:

2017-21: Tennessee Titans - Executive Vice President/General Manager

2016: Tennessee Titans - General Manager

2014-15: Tampa Bay Buccaneers - Director of Player Personnel 2009-13: New England Patriots - Director of College Scouting

New England Patriots - Assistant Director of College Scouting 2008:

2006-07: New England Patriots - Regional Scout 2002-05: New England Patriots - Area Scout 1999-01: Nicholls State - Assistant Coach

Southeast Missouri State - Assistant Coach

FIVE YEARS, THREE PLAYOFF BERTHS

Jon Robinson constructed a roster that produced five consecutive winning seasons in Robinson's first five years on the job, including 2020. The club went 9-7 in 2016, 2017, 2018 and 2019 with postseason berths following the 2017 and 2019 campaigns. Then, in 2020, the Titans finished the regular season 11-5 and won the team's first division championship since 2008.

Robinson is only the second general manager in franchise history whose first five teams finished above the .500 mark, joining Mike Holovak (1989-93).

He is also the second general manager in team annals who has helped guide the club to three playoff berths in his first five seasons. Holovak did so in each of his first five years.

Most winning seasons in a general manager's first five seasons, franchise history:

1st 5 Seasons Seasons

	131 3 06030113	Ocasons	i layon	-	,- I G U		Lai
New GM	(or fewer)	Over .500	Seasons	W	L	Т	Pct
Mike Holovak	1989-93	5	5	51	29	0	.638
Jon Robinson	2016-20	5	3	47	33	0	.588
Bum Phillips	1975-79	4	2	44	30	0	.595
Mike Reinfeldt	2007-11	3	2	46	34	0	.575
Don Suman	1961-62 (2)	2	2	21	6	1	.768
Don Klosterman	1966-69 (4)	1	2	25	28	3	.473
Floyd Reese	1994-98	0	0	33	47	0	.413
Ruston Webster	2012-15 (4)	0	0	18	46	0	.281
Ladd Herzeg	1981-85	0	0	18	55	0	.247
Sid Gillman	1973-74 (2)	0	0	8	20	0	.286
Carroll Martin	1964-65 (2)	0	0	8	20	0	.286
Frank "Pop" Ivy	1963 (1)	0	0	6	8	0	.429
John Breen	1971-72 (2)	0	0	5	22	1	.196

TITANS FOOTBALL ADMINISTRATION PLAYER PERSONNEL STAFF Jon Robinson Executive Vice President/General Manager

Vin Marino Vice President of Football Administration Ryan Cowden Vice President of Player Personnel

Monti Ossenfort .. Director of Player Personnel Brian Gardner Director of Pro Scouting Jon Salge Director of College Scouting

Kevin Turks Assistant Director of Pro Scouting

Jay Thomas Personnel Analyst Mike Boni National Scout Dale Thompson... National Scout Blaise Taylor Pro Scout Brandon Taylor . . . Pro Scout Casey Callahan... College Scout Patrick Callaway . College Scout

TennesseeTitans.com/Media

T.J. Earley College Scout Matt Miller College Scout Tom Roth..... College Scout Wes Slay College Scout Rob Riederer Pro Scouting Coordinator

Patrick Woo Scouting Coordinator Mical Johnson ... Scouting Assistant

Max Curtis Executive Assistant to EVP & General

Manager/Football Administration Coordinator Adam Bondi Lead Developer of Football Technology

Matt Iammarino .. Asst. Developer, Analytical Football

Research

SIX CONSECUTIVE WINNING SEASONS

With a winning record secured during the 2021 regular season, the Titans have recorded their sixth season with a winning record in six seasons since Jon Robinson was hired as general manager.

In the "Titans era" (1999-present), it marks the first time the team has had as many as three consecutive winning campaigns.

With this year's record, their 2020 mark of 11-5, and their 9-7 marks every season from 2016 through 2019, the Titans have built the thirdlongest active streak of winning seasons in the NFL.

Most current consecutive winning seasons (through 2021):

Tea	ım	Total	Seasons
1.	Seattle Seahawks	9	2012-2020
	Kansas City Chiefs	9	2013-2021
3.	Tennessee Titans	6	2016-2021
4.	Los Angeles Rams	5	2017-2021
5.	New Orleans Saints	4	2017-2020
	Baltimore Ravens	4	2017–2020

TO THE PLAYOFFS IN YEAR 2

In January 2016, Titans controlling owner Amy Adams Strunk hired general manager Jon Robinson, who helped turn the Titans into a playoff team by his second season.

Robinson became the fifth general manager in franchise history to have the team in the playoffs within his first two full seasons.

Titans/Oilers general managers in the playoffs within their first two full seasons:

	First Full Season	Postseason Berths	
Head Coach	as General Manager	in First Two Seasons	
Jon Robinson	2016	2017 (Year 2)	
Mike Reinfeldt	2007	2007, 2008 (Years 1 & 2)	
Mike Holovak	1989	1989, 1990 (Years 1 & 2)	
Don Klosterman	1966	1967 (Year 2)	
Don Suman	1961	1961, 1962 (Years 1 & 2)	

UNRESTRICTED FREE AGENCY UNDER ROBINSON

2021

Free Agents Signed	Former Team
OLB Ola Adeniyi	Pittsburgh
DL Denico Autry	Indianapolis
LB B.J. Bello	L.A. Chargers
WR Fred Brown	Denver
DT Trevon Coley	N.Y. Jets
LS Morgan Cox	Baltimore
T Christian DiLauro	Pittsburgh
OLB Bud Dupree	Pittsburgh
S Matthias Farley	N.Y. Jets
DT Woodrow Hamilton IV	Carolina
DT Bruce Hector	Carolina
RB Brian Hill	Atlanta
CB Jackrabbit Jenkins	New Orleans
CB Kevin Johnson	Cleveland
DT Abry Jones	Jacksonville
CB Chris Jones	Minnesota
T Kendall Lamm	Cleveland
WR Kalija Lipscomb	Green Bay
CB Greg Mabin	Jacksonville
LB Justin March-Lillard	Dallas
CB Kevin Peterson	Arizona
WR Josh Reynolds	L.A. Rams

Free Agents Lost **New Team** OLB Jadeveon Clowney Cleveland WR Corey Davis N.Y. Jets DE Matt Dickerson Las Vegas G/C Jamil Douglas Buffalo DT DaQuan Jones Carolina DB Joshua Kalu N.Y. Giants **CB** Desmond King Houston CB Chris Milton N.Y. Giants TE MyCole Pruitt San Francisco WR Kalif Raymond Detroit TE Jonnu Smith New England CB Tye Smith Minnesota

2020

Free Agents Signed	Former Team
OLB Vic Beasley Jr.	Atlanta
DB Ibraheim Campbell	Green Bay
DL Jack Crawford	Atlanta
LB Nick Dzubnar	L.A. Chargers
CB Johnathan Joseph	Houston
RB Senorise Perry	Buffalo
T Tv Sambrailo	Atlanta

Free Agents Lost **New Team** T Jack Conklin Cleveland WR Darius Jennings L.A. Chargers DL Austin Johnson N.Y. Giants QB Marcus Mariota Las Vegas New York Giants CB Logan Ryan WR Tajaé Sharpe Minnesota CB LeShaun Sims Cincinnati

2019

Free Agents Signed	Former Team
DL Frank Herron	New England
TE Ryan Hewitt	Indianapolis
WR Cody Hollister	New England
WR Adam Humphries	Tampa Bay
G Rodger Saffold	L.A. Rams
DL Brent Urban	Baltimore
OLB Cameron Wake	Miami

Free Agents Lost	New Team
TE Luke Stocker	Atlanta
G Quinton Spain	Buffalo

2018

Free Agents Signed	Former Team
CB Malcolm Butler	New England
WR Michael Campanaro	Baltimore
LB Will Compton	Washington
QB Blaine Gabbert	Arizona
RB Dion Lewis	New England
S Kendrick Lewis	Baltimore
DL Bennie Logan	Kansas City
G Kevin Pamphile	Tampa Bay
OL Xavier Su'a-Filo	Houston
S Kenny Vaccaro	New Orleans
WR Nick Williams	Atlanta

Free Agents Lost	New Team
DB Curtis Riley	N.Y. Giants
QB Brandon Weeden	Houston
LB Avery Williamson	N.Y. Jets
G/C Brian Schwenke	New England
WR Eric Decker	New England

2017

Former Team
Oakland
Jacksonville
N.Y. Jets
Chicago
New Orleans
New England
Oakland
Indianapolis
Atlanta
Denver

Free Agents Lost	New Team
T/G Byron Bell	Dallas
CB Valentino Blake	N.Y. Giants
TE Anthony Fasano	Miami
C/G Brian Schwenke	Indianapolis (later re-signed in Tennessee)
LB Sean Spence	Indianapolis
G Chance Warmack	Philadelphia
WR Kendall Wright	Chicago

2016

Free Agents Signed	Former Team
CB Brice McCain	Miami
C Ben Jones	Houston
QB Matt Cassel	Dallas
WR Rishard Matthews	Miami
LB Sean Spence	Pittsburgh
CB Valentino Blake	Pittsburgh
S Rashad Johnson	Arizona

Free Agents Lost	New Team
LB Zach Brown	Buffalo
LB Steven Johnson	Pittsburgh
OL Joe Looney	Dallas
CB Coty Sensabaugh	Los Angeles



Ben Jones was signed as an unrestricted free agent in 2016.

JON ROBINSON'S DRAFT CLASSES

Bold = currently on the Titans roster, practice squad or reserve lists * = currently on another NFL roster, practice squad or reserve list

2021

Ka.	PICK	Player	POS.	College
1	22	Caleb Farley	CB	Virginia Tech
2	53	Dillon Radunz	Т	North Dakota State
3	92	Monty Rice	ILB	Georgia
3	100	Elijah Molden	CB	Washington
4	109	Dez Fitzpatrick	WR	Louisville
4	135	Rashad Weaver	OLB	Pittsburgh
6	205	Racey McMath	WR	Louisiana State
6	215	Brady Breeze*	S	Oregon

2020

Ra.	PICK	Player	Pos.	College
1	29	Isaiah Wilson*	T	Georgia
2	61	Kristian Fulton	CB	Louisiana State
3	93	Darrynton Evans	RB	Appalachian State
5	174	Larrell Murchison	DL	North Carolina State
7	224	Cole McDonald	QB	Hawaii
7	243	Chris Jackson	DB	Marshall

2019

Ka.	PICK	Player	Pos.	College	
1	19	Jeffery Simmons	DT	Mississippi State	
2	51	A.J. Brown	WR	Mississippi	
3	82	Nate Davis	OL	Charlotte	
4	116	Amani Hooker	DB	Iowa	
5	168	D'Andre Walker	OLB	Georgia	
6	188	David Long Jr.	LB	West Virginia	

2018

Rd.	Pick	Player	Pos.	College
1	22	Rashaan Evans	LB	Alabama
2	41	Harold Landry III	OLB	Boston College
5	152	Dane Cruikshank	DB	Arizona
6	199	Luke Falk	QB	Washington State

2017

Rd.	Pick	Player	Pos.	College
1	5	Corey Davis *	WR	Western Michigan
1	18	Adoree' Jackson *	CB	Southern California
3	72	Taywan Taylor	WR	Western Kentucky
3	100	Jonnu Smith *	TE	Florida International
5	155	Jayon Brown	LB	UCLA
6	217	Corey Levin	OL	Chattanooga
7	227	Josh Carraway	OLB	Texas Christian
7	236	Brad Seaton	Т	Villanova
7	241	Khalfani Muhammad	RR	California

2016

Rd.	Pick	Player	Pos.	College
1	8	Jack Conklin *	Т	Michigan State
2	33	Kevin Dodd	OLB	Clemson
2	43	Austin Johnson *	DL	Penn State
2	45	Derrick Henry	RB	Alabama
3	64	Kevin Byard	S	Middle Tennessee St.
5	140	Tajaé Sharpe *	WR	Massachusetts
5	157	LeShaun Sims	CB	Southern Utah
6	193	Sebastian Tretola	G	Arkansas
7	222	Aaron Wallace	OLB	UCLA
7	253	Kalan Reed	CB	Southern Mississippi

TRADES BY JON ROBINSON

2021 TRADES

			LULI	TRADEO	
Trade Date/Teams	Compensation		Overall	Player Selected	Note
1. March 17, 2021	-			-	
Tennessee Receives:	Draft Choice:	Round 7, 2021	#232	(DT Phil Hoskins)	Pick originally from Atlanta; traded to Carolina
Miami Receives:	Player: Draft Choice:	T Isaiah Wilson Round 7, 2022			
2. April 30, 2021 (Draft D	ay Trade)				
Tennessee Receives:	Draft Choice:	Round 3, 2021	#92	ILB Monty Rice	
	Draft Choice:	Round 4, 2021	#135	OLB Rashad Weaver	
Green Bay Receives:	Draft Choice:	Round 3, 2021	#85	WR Amari Rodgers	
3. May 1, 2021 (Draft Day		5 110001	"		
Tennessee Receives:	Draft Choice:	Round 4, 2021	#109	WR Dez Fitzpatrick	Pick originally from Houston
Carolina Receives:	Draft Choice:	Round 4, 2021	#126	RB Chuba Hubbard	
	Draft Choice:	Round 5, 2021	#166	DB Keith Taylor	Diele eniminally frame Atlanta theresen Missei
	Draft Choice:	Round 7, 2021	#232	DT Phil Hoskins	Pick originally from Atlanta through Miami
4. June 6, 2021					
Tennessee Receives:	Player:	WR Julio Jones			
	Draft Choice:	Round 6, 2023			
Atlanta Receives:	Draft Choice:	Round 2, 2022			
	Draft Choice:	Round 4, 2023			Conditional draft choice
			<u>2020</u>	<u>TRADES</u>	
Trade Date/Teams	Compensation		Overall	Player Selected	Note
1. March 19, 2020	Compensation		Overan	Thayer ocieoted	Hoto
Tennessee Receives:	Draft Choice:	Round 7, 2020	#237	(CB Thakarius Keyes)	Pick originally from New England; traded to Kansas City
Denver Receives:	Player:	DT Jurrell Casey		(
	,	,			
2. April 25, 2020 (Draft Da	ay Trade)				
Tennessee Receives:	Draft Choice:	Round 6, 2021	#215	S Brady Breeze	
Kansas City Receives:	Draft Choice:	Round 7, 2020	#237	CB Thakarius Keyes	Pick originally from New England through Denver
3. Oct. 14, 2020					

4. Nov. 2, 2020

Tennessee Receives:

Jacksonville Receives:

Tennessee Receives: Player: CB Desmond King II
L.A. Chargers Receive: Draft Choice: Round 6, 2021 #185 LB Nick Niemann Pick originally from Jacksonville

#185

#249

(LB Nick Niemann)

(WR Ben Skowronek)

Pick traded to L.A. Chargers

Pick traded to L.A. Rams

Round 6, 2021 Round 7, 2021

OLB Kamalei Correa

Draft Choice:

Draft Choice:

Player:



Ryan Tannehill was acquired in a trade in 2019.

TRADES BY JON ROBINSON

2019 TRADES

Trade Date/Teams	Compensation		Overal	I Player Selected	Note
1. March 15, 2019					
Tennessee Receives:	Player:	QB Ryan Tanneh	ill		
	Draft Choice:	Round 6, 2019	#188	LB David Long	
Miami Receives:	Draft Choice:	Round 7, 2019	#233	RB Chandler Cox	
	Draft Choice:	Round 4, 2020	#135	(G Kevin Dotson)	Pick traded to Pittsburgh
2. April 27, 2019 (Draft D	ay Trade)				
Tennessee Receives:	Draft Choice:	Round 4, 2019	#116	DB Amani Hooker	Pick originally from Miami through New Orleans
	Draft Choice:	Round 5, 2019	#168	OLB D'Andre Walker	Pick originally from New Orleans
N.Y. Jets Receive:	Draft Choice:	Round 4, 2019	#121	TE Trevon Wesco	
	Draft Choice:	Round 5, 2019	#157	LB Blake Cashman	
3. August 29, 2019					
Tennessee Receives:	Player:	OLB Reggie Gilb	ert		
Green Bay Receives:	Draft Choice:	Round 6, 2020	#208	C Jake Hanson	
4. August 31, 2019					
Tennessee Receives:	Draft Choice:	Round 7, 2020	#224	QB Cole McDonald	
Cleveland Receives:	Player:	WR Taywan Taylo	or		

2018 TRADES

Trade Date/Teams	Compensation		Overal	I Player Selected	Note			
1. April 26, 2018 (Draft D	1. April 26, 2018 (Draft Day Trade)							
Tennessee Receives:	Draft Choice:	Round 1, 2018	#22	LB Rashaan Evans	Pick originally from Kansas City through Buffalo			
	Draft Choice:	Round 6, 2018	#215	(C Bradley Bozeman)	Pick traded back to Baltimore			
Baltimore Receives:	Draft Choice:	Round 1, 2018	#25	TE Hayden Hurst				
	Draft Choice:	Round 4, 2018	#125	(DB Avonte Maddox)	Pick traded to Philadelphia			
0 A	> T (I-)							
2. April 27, 2018 (Draft D	• '							
Tennessee Receives:	Draft Choice:	Round 2, 2018	#41	OLB Harold Landry III				
Oakland Receives:	Draft Choice:	Round 2, 2018	#57	DT P.J. Hall				
	Draft Choice:	Round 3, 2018	#89	(T Joseph Noteboom)	Pick traded to L.A. Rams			
3. April 28, 2018 (Draft D)av Trade)							
Tennessee Receives:	Draft Choice:	Round 5, 2018	#152	DB Dane Cruikshank				
Baltimore Receives:	Draft Choice:	Round 5, 2018	#162	WR Jordan Lasley				
Daitimore Receives.		,		,	Diek eriginally from Poltimore			
	Draft Choice:	Round 6, 2018	#215	C Bradley Bozeman	Pick originally from Baltimore			
4. August 28, 2018								
Tennessee Receives:	Player:			LB Kamalei Correa				
Baltimore Receives:	Draft Choice:	Round 6, 2019		(DB Marcus Epps)	Pick traded to Minnesota			

2017 TRADES

Trade Date/Teams	Compensation		Overall	Player Selected	Note
1. April 28, 2017 (Draft Da	ıy Trade)				
Tennessee Receives:	Draft Choice: Draft Choice:	Round 3, 2017 Round 6, 2017	#72 #200	WR Taywan Taylor (T Adam Bisnowaty)	Pick originally from Carolina Pick traded to N.Y. Giants; originally from Indianapolis
New England Receives:	Draft Choice: Draft Choice:	Round 3, 2017 Round 4, 2017	#83 #124	DE Derek Rivers (LB Jalen Reeves-Maybin)	Pick traded to Detroit
2. April 29, 2017 (Draft Da	y Trade)				
Tennessee Receives:	Draft Choice:	Round 5, 2017	#155	LB Jayon Brown	
Philadelphia Receives:	Draft Choice: Draft Choice:	Round 5, 2017 Round 6, 2017	#164 #214	(G Isaac Asiata) DT Elijah Qualls	Pick traded to Miami Pick originally from Atlanta
3. April 29, 2017 (Draft Da	y Trade)				
Tennessee Receives:	Draft Choice: Draft Choice:	Round 6, 2017 Round 7, 2017	#207 #241	(DB Brandon Wilson) RB Khalfani Muhammad	Pick traded to Cincinnati
N.Y. Giants Receive:	Draft Choice:	Round 6, 2017	#200	T Adam Bisnowaty	Pick originally from Indianapolis through New England

Page 26

TennesseeTitans.com/Media

TRADES BY JON ROBINSON

4. April 29, 2017 (Draft Day Trade)									
Tennessee Receives:	Draft Choice: Draft Choice:	Round 6, 2017 Round 7, 2017	#217 #227	OL Corey Levin OLB Josh Carraway	Compensatory pick				
Cincinnati Receives:	Draft Choice:	Round 6, 2017	#207	DB Brandon Wilson	Pick originally from N.Y. Giants				
5. Sept. 1, 2017									
Tennessee Receives:	Player:	DE David King							
Kansas City Receives:	Draft Choice:	Round 7, 2018	#243	(DB Keion Crossen)	Conditional draft choice; traded to New England				

201		TD.	A I	\sim	0
201	סו	I K	ΑI	ノヒ	2

Trade Date/Teams	Compensation		Overal	Player Selected	Note
1. March 9, 2016					
Tennessee Receives:	Player:	RB DeMarco Mur	ray		
	Draft Choice:	Round 4, 2016	#113	(LB Nick Kwiatkoski)	Pick traded from Tennessee to Los Angeles to Chicago
Philadelphia Receives:	Draft Choice:	Round 4, 2016	#100	(QB Connor Cook)	Pick traded from Philadelphia to Cleveland to Oakland
2. April 14, 2016					
Tennessee Receives:	Draft Choice: Draft Choice: Draft Choice:	Round 1, 2016 Round 2, 2016 Round 2, 2016	#15 #43 #45	(WR Corey Coleman) DL Austin Johnson RB Derrick Henry	Pick traded from Tennessee to Cleveland Pick originally from Philadelphia
	Draft Choice: Draft Choice:	Round 3, 2016 Round 1, 2017	#76 #5	(T Shon Coleman) WR Corey Davis	Pick traded from Tennessee to Cleveland
	Draft Choice:	Round 3, 2017	#100	TE Jonnu Smith	Compensatory pick
Los Angeles Receives:	Draft Choice: Draft Choice:	Round 1, 2016 Round 4, 2016	#1 #113	QB Jared Goff (LB Nick Kwiatkoski)	Pick originally from Philadelphia; traded from Los
					Angeles to Chicago
	Draft Choice:	Round 6, 2016	#177	TE Temarrick Hemingway	
3. April 28, 2016 (Draft I	Day Trade)				
Tennessee Receives:	Draft Choice:	Round 1, 2016	#8	T Jack Conklin	Pick originally from Miami through Philadelphia
	Draft Choice:	Round 6, 2016	#176	(RB Andy Janovich)	Pick traded from Tennessee to Denver
Cleveland Receives:	Draft Choice: Draft Choice: Draft Choice:	Round 1, 2016 Round 3, 2016 Round 2, 2017	#15 #76 #52	WR Corey Coleman T Shon Coleman QB DeShone Kizer	Pick originally from Los Angeles Pick originally from Los Angeles
4. April 30, 2016 (Draft I	Day Trade)				
Tennessee Receives:	Draft Choice: Draft Choice:	Round 5, 2016 Round 7, 2016	#157 #253	CB LeShaun Sims CB Kalan Reed	Pick originally from N.Y. Jets
Denver Receives:	Draft Choice:	Round 6, 2016	#233	RB Andy Janovich	Pick originally from Cleveland
Benver reconves.	Draft Choice:	Round 6, 2017	#203	RB De'Angelo Henderson	
5. Aug. 16, 2016					
Tennessee Receives:	Player:	G/T Dennis Kelly			
Philadelphia Receives:	Player:	WR Dorial Green	-Beckhai	m	



The Titans used one of their picks from a 2016 trade to select Derrick Henry.

HEAD COACH MIKE VRABEL

Regular Season Week 16: Titans vs. 49ers

Click For Complete Online Bio

Video: Watch "The Mike Vrabel Show"

Video: Watch Mike Vrabel's latest press conference

Video: Introducing Mike Vrabel's Second and Seven **Foundation**

Video: Igniting the Fire - Who is Mike Vrabel?

Mike Vrabel was named head coach of the Titans on Jan. 20, 2018, becoming the 19th head coach in franchise history.

In 2020, the Titans made their second consecutive playoff appearance under Vrabel, who finished his third season with the organization with 31 total wins and a .596 winning percentage (31-21), including the regular season and postseason. His win total and winning percentage each tied Jack Pardee (31-21 from 1990 to 1992) for the best in franchise history over a head coach's first three seasons.

The Titans won the 2020 AFC South title with an 11-5 record in the regular season, claiming their best record and first division title since going 13-3 in 2008. They finished with a 5-1 record within the division and a 6-2 mark in road games, all while navigating the challenges of the COVID-19 pandemic.

The Titans led the NFL in 2020 with a plus-11 turnover differential. Their 23 takeaways ranked seventh in the NFL, while their 12 turnovers were the second-fewest in the league in 2020 and tied for the ninth-lowest number since the NFL went to a 16-game schedule in 1978.

In 2020, the Tennessee offense continued its ascent into the NFL's upper echelon. The Titans tied for second place in total offense (396.4 yards per game) and ranked fourth in scoring offense (30.7 points per game). They became the first team in NFL history to generate at least 2,500 rushing yards (2,690) and 3,500 net passing yards (3,653) while surrendering 25 or fewer sacks (25). Their 6,343 total yards and 381 first downs established franchise records, while their 491 points amounted to the organization's second-best total.

The 2020 Titans joined the 1997 Detroit Lions as the only teams in NFL history to feature a 2.000-yard rusher, a 3.000-yard passer and a 1.000-yard receiver. Derrick Henry led the NFL in rushing for the second consecutive season, and his 2,027 rushing yards gave him the fifth-best total in league history. Meanwhile, Ryan Tannehill passed for 3,819 yards, and his 106.5 passer rating was the fifth-best number in the NFL. A.J. Brown was named to the Pro Bowl after recording his second consecutive 1,000-yard season (1,075) and tying for fifth place in the NFL with 11 touchdown catches.

Situationally, Vrabel's teams fared well among the NFL leaders in his first three seasons as head coach. From 2018 to 2020, their .935 winning percentage (29-2) in regular season games in which they had a fourthquarter lead ranked second in the NFL behind the New Orleans Saints (.974). In the same time period, the Titans had a .643 winning percentage in three-point games (9-5), good for fifth in the league. The Titans and Saints were the only clubs to win at least three overtime contests in the regular season from 2018 to 2020, and neither suffered a loss.

The Titans were called for 267 penalties from 2018 through 2020, which was the second-fewest total in the NFL. Only the New England Patriots (249) fared better.

Also from 2018 to 2020, the Titans were a top-10 team in scoring defense. They allowed opponents to score 22.4 points per game during that time period, the eighth-lowest average in the NFL.

Titans to AFC Championship Game in Vrabel's Second Season

In 2019, Vrabel became the first head coach in the organization's history to win multiple playoff games within his first two seasons. The Titans won a pair of road games—at New England in the wild card round and at Baltimore in the divisional round—to advance to the 2019 AFC championship game, falling at Kansas City to the eventual Super Bowl champion Chiefs.

The Titans began the 2019 campaign with two wins in their first six games but rallied to win seven of their final 10 games in the regular season. From the time the NFL went to its current playoff format in 1990 through 2019, 345 teams went 2-4 or worse in their first six games of a season. From that group, the Titans became only the third team to advance to a conference championship game, joining the 2002 Titans (2-4) and the 1996 Jacksonville Jaguars (2-4).

The 2019 Titans ranked in the NFL's top 10 in scoring margin (eighth, +71), turnover margin (sixth, +6), offensive yards per play (fourth, 6.12), rushing offense (third, 138.9 yards per game), red zone efficiency (first, 75.6 percent), total touchdowns (tied for third, 54) and third-down defense (eighth, 36.3 percent).

In his first season as head coach, Vrabel directed the Titans to a 9-7 record. His nine wins tied for the fourth-highest total in franchise history by a first-year head coach

With only 82 penalties enforced against the Titans in 2018, Vrabel's team led the NFL and set a franchise record (16-game season) for fewest penalties in a season. The 2018 Titans also placed third in points allowed (18.9 per game), eighth in total defense (333.4 yards per game), sixth in passing defense (216.9), second in red zone defense (44.7 percent touchdown rate) and seventh in rushing offense (126.4) in the league rankings.

Background as a Player and Coach

Vrabel arrived in Tennessee with 18 years of NFL experience, including four seasons as a coach and 14 seasons as a player. His distinguished playing career included three Super Bowl wins (2001, 2003 and 2004), one Pro Bowl selection (2007) and an All-Pro honor (2007). Vrabel played in 206 NFL games and totaled 57 sacks, 496 tackles, 11 interceptions, 20 forced fumbles, nine fumble recoveries and 10 touchdown receptions. Additionally, his teams advanced to the playoffs eight times (20 postseason games), with Vrabel recording eight postseason sacks and two postseason touchdown receptions.

Vrabel joined the Titans after four seasons with the Houston Texans, spending the first three seasons (2014-16) coaching linebackers and one year (2017) as the team's defensive coordinator. During his time in Houston, the Texans built one of the best defenses in the NFL and experienced tremendous success as a team - earning two division titles (2015, 2016).

Between 2014-16, the Texans defense ranked third in the NFL in yards allowed per game (319.9) and net passing yards (218.4). Houston also ranked first in third-down defense (33.6), fourth in opponent completion percentage (59.5) and sixth in points allowed per game (19.8). The 2016 defense ranked number one in the NFL, for the first time in franchise history, in yards allowed (301.3).

MIKE VRABEL AT A GLANCE

- Years as Titans head coach: 4
- Years as NFL head coach: 4
- Regular season record: 38-24
- Postseason record: 2-2
- Overall record: 40-26
- Regular season home record: 20-11
- Regular season road record: 18-13
- vs. 49ers: 0-0
- At home vs. 49ers: 0-0
- On the road vs. 49ers: 0-0
- vs. Kyle Shanahan: 0-0

Mike Vrabel's Career Coaching Ledger:

Years	Team	Position	14.
2018-21	Tennessee Titans	Head Coach	3.
2017	Houston Texans	Defensive Coordinator	4
2014-16	Houston Texans	Linebackers Coach	-
2012-13	Ohio State University	Defensive Line Coach	
2011	Ohio State University	Linebackers Coach	- 20
Mike Vra	abel's Career Playing	Ledger:	3

Years	Team	Position
2009-10	Kansas City Chiefs	Linebacker
2001-08	New England Patriots	Linebacker
1997-00	Pittsburgh Steelers	Linebacker



TITANS 2021 COACHING STAFF Mike Vrabel Head Coach Craig Aukerman Special Teams Brian Bell Strength & Conditioning Assistant Scott Booker Safeties Shane Bowen..... Defensive Coordinator Kylan Butler..... Offensive Assistant Keith Carter Offensive Line Ryan Crow Outside Linebackers Tony Dews Running Backs Todd Downing Offensive Coordinator Matt Edwards Assistant Special Teams Erik Frazier..... Offensive Skill Assistant Mondray Gee Strength & Conditioning Assistant Jim Haslett..... Inside Linebackers Jason Houghtaling... Offensive Line Assistant Zak Kuhr Inside Linebackers Assistant Anthony Midget..... Secondary Rob Moore..... Wide Receivers Pat O'Hara Quarterbacks Frank Piraino Strength and Conditioning Jim Schwartz..... Senior Defensive Assistant Luke Steckel Tight Ends John Streicher..... Coordinator of Football Development Mike Sullivan Assistant Offensive Line Kenechi Udeze Defensive Line Assistant

In 2017, his first year as a defensive coordinator, the Texans finished the campaign with 19 players on injured reserve. Despite the injuries, Vrabel led the defense to the fifth-best third-down percentage in the NFL and a franchise-record 3.97 yards per carry by opponents. Houston also had 18 different players record at least half a sack last year and 26 players tally at least one tackle for loss.

Terrell Williams..... Defensive Line

Vrabel spent his career playing and coaching with accomplished leaders, including Bill Belichick, Bill Cowher, Romeo Crennel, Urban Meyer, Bill O'Brien and Todd Haley.

As the Texans linebackers coach from 2014-16, Vrabel developed several players into top-notch performers, including Jadeveon Clowney (Pro Bowl, 2016), Whitney Mercilus, Benardrick McKinney (secondteam All-Pro, 2016) and Brian Cushing. The 2015 Texans defense had the top third-down defense in the NFL (28.5 percent), which was the lowest percentage in franchise history and the lowest by any NFL team since the 2003 Titans (27.7 percent). The 2015 defense also set a franchise mark for sacks in a season with 45 - 22.5 coming from Vrabel's linebacking corps.

Prior to joining the NFL coaching ranks, Vrabel transitioned immediately from an NFL player to college coach. He started as the linebacker coach at Ohio State in 2011 and coached the defensive line from 2012-2013. The 2012 Buckeyes finished the season undefeated at 12-0. He also was named Big Ten Recruiter of the Year by ESPN.com in 2012.

Vrabel was selected by the Pittsburgh Steelers in the third round (91st overall) of the 1997 NFL Draft, after his playing career at Ohio State, where he earned All-America honors and Big Ten Conference Defensive Lineman of the Year in both 1995 and 1996.

A native of Akron, Ohio, Vrabel attended Walsh Jesuit High School. He and his wife, Jennifer, have two sons: Tyler and Carter.



MOST WINS IN FIRST THREE SEASONS

In the 2020 regular season finale at Houston, Mike Vrabel earned his 31st win in the regular season and postseason since taking over as Titans head coach in 2018. He finished the campaign with a three-year record of 31-21, including a 2-2 mark in the playoffs.

His 31 victories tied for the three-year franchise record originally established by former Oilers coach Jack Pardee from 1990 to 1992.

Vrabel, Pardee and Jerry Glanville (1986-1988) are the only head coaches in team annals to preside over at least two playoff squads in their initial three seasons. All three of Pardee's first three teams made the postseason, while Glanville's Oilers advanced to the postseason in his second and third years.

With a 31-21 record, Vrabel's winning percentage of .596 tied Pardee for the highest mark of any head coach in franchise history who has been with the organization at least three years.

Most total wins in Titans/Oilers history in a head coach's first three seasons, including playoffs*:

Coach		Seasons	Wins	Losses	Ties	Win Pct.
1.	Mike Vrabel	2018-2020	31	21	0	.596
	Jack Pardee	1990-1992	31	21	0	.596
3.	Jerry Glanville	1986-1988	26	25	0	.510
4.	O.A. "Bum" Phillips	1975–1977	23	19	0	.548
	Jeff Fisher	1995-1997	23	25	0	.479
6.	Mike Munchak	2011-2013	22	26	0	.458
7.	Wally Lemm	1966-1968	19	23	1	.453
	Mike Mularkey	2016-2017**	19	15	0	.559
9.	Frank "Pop" Ivy	1962-1963**	17	12	0	.586
10.	Lou Rymkus	1960–1961**	12	7	1	.625

* Does not include interim seasons ** Two total seasons

When Vrabel was hired in 2018, he joined six other head coaches who joined (or rejoined) their respective clubs in the same offseason: Jon Gruden (Oakland/Las Vegas Raiders), Matt Nagy (Chicago Bears), Matt Patricia (Detroit Lions), Frank Reich (Indianapolis Colts), Pat Shurmur (New York Giants) and Steve Wilks (Arizona Cardinals). Of those seven coaches, Vrabel had the most wins from 2018 to 2020.

Vrabel, Reich and Nagy each led their respective teams to the playoffs twice in their first three seasons.

Most total wins from 2018 to 2020 by head coaches hired during the 2018 offseason:

							Playoff
Coach		Team	Wins	Losses	Ties	Pct. A	Appearances
1.	Mike Vrabel	Tennessee	31	21	0	.596	2
2.	Frank Reich	Indianapolis	29	22	0	.569	2
3.	Matt Nagy	Chicago	28	22	0	.560	2
4.	Jon Gruden	Las Vegas	19	29	0	.396	0
5.	Matt Patricia	Detroit	13	29	1	.314	0
6.	Pat Shurmur	N.Y. Giants	9	23	0	.281	0
7.	Steve Wilks	Arizona	3	13	0	.188	0

VRABEL LEADS TITANS TO AFC TITLE GAME

Titans head coach **Mike Vrabel** became the franchise's sixth head coach in franchise annals to have the team in the playoffs within his first two full seasons.

Vrabel is the fourth head coach in Titans/Oilers history to win at least one playoff game in his first two full seasons, joining **Mike Mularkey** (2017 playoff victory), **Jack Pardee** (1991) and **Lou Rymkus** (1960 and 1961). He is the first head coach in the team's history to win multiple playoff games within his first two seasons.

Titans/Oilers head coaches in the playoffs within their first two full seasons:

	1st Full Season	Postseason Berths	Playoff Wins in
Head Coach	as Head Coach	in 1st 2 Seasons	1st 2 Seasons
Mike Vrabel	2018	2019 (Year 2)	2
Mike Mularkey	2016*	2017 (Year 2)	1
Jack Pardee	1990	1990, 1991 (Years 1 & 2)	1
Wally Lemm	1966*	1967 (Year 2)	0
Frank "Pop" Ivy	1962	1962 (Year 1)	0
Lou Rvmkus	1960	1960 (Year 1)	1

* Mularkey served as interim head coach for the final nine games of the 2015 season. Lemm was the head coach for the 1961 AFL Champion Oilers after taking over as head coach for the final nine games of the season. He left the team following the season and returned in 1966.

TITANS/OILERS HEAD COACH HISTORY

COACH	YEARS	WON	LOST	TIED	PCT.
Lou Rymkus	1960-61	12	7	1	.625
Wally Lemm	1961, 1966-70	38	40	4	.487
Frank "Pop" Ivy	1962-63	17	12	0	.586
Sammy Baugh	1964	4	10	0	.285
Hugh "Bones" Taylor	1965	4	10	0	.285
Ed Hughes	1971	4	9	1	.321
Bill Peterson	1972-73	1	18	0	.052
Sid Gillman	1973-74	8	15	0	.347
O.A. "Bum" Phillips	1975-80	59	38	0	.608
Ed Biles	1981-83	8	23	0	.258
Chuck Studley	1983	2	8	0	.200
Hugh Campbell	1984-85	8	22	0	.266
Jerry Glanville	1985-89	35	35	0	.500
Jack Pardee	1990-94	44	35	0	.556
Jeff Fisher	1994-2010	147	126	0	.538
Mike Munchak	2011-13	22	26	0	.458
Ken Whisenhunt	2014-15	3	20	0	.130
Mike Mularkey	2015-17	21	22	0	.488
Mike Vrabel	2018-21	40	26	0	.606

Records include postseason



TITANS 2021 ASSISTANT COACHES

SHANE BOWEN DEFENSIVE COORDINATOR

Click For Complete Online Bio

- Bowen was promoted to defensive coordinator in 2021 after spending his first three seasons with the Titans as outside linebackers coach.
- In 2020, he added defensive play-caller to his responsibilities. The Titans defense ranked seventh in the NFL with 23 takeaways, which tied for the most by a Titans defense since 2013 (25).
- The Titans also tallied 15 interceptions, which ranked seventh in the NFL and the most by the Titans since 2012 (19).
- In 2019, Harold Landry III (nine sacks) and Kamalei Correa (five) achieved career highs in sacks, while undrafted rookie Derick Roberson added three sacks.
- Bowen joined the Titans in 2018 after spending two seasons (2016-17) as a defensive assistant for the Houston Texans. He arrived with nine years of coaching experience.
- In 2016, Bowen was part of a Texans staff that produced the NFL's number one defense (yards allowed) for the first time in franchise history. In 2017, the defense ranked fifth in third-down defense and set a franchise record for yards per carry by opponents (3.97).
- ➢ He also served at Kennesaw State as linebackers coach (2013-15), at Ohio State as a defensive graduate assistant (2012). He began his coaching career as an assistant at Georgia Tech (2009-11).
- A native of Pickerington, Ohio, Bowen was a three-year letter winner at Georgia Tech as an outside linebacker.

TODD DOWNING OFFENSIVE COORDINATOR

- Downing was promoted to offensive coordinator in 2021 after initially joining the Titans in 2019 as tight ends coach. He came to the team with 18 years of previous NFL coaching experience.
- From 2019 to 2020, the Titans tight ends' 21 touchdowns tied for the third-highest total in the NFL among tight end groups. Over those two
- seasons the Titans tight ends also produced the league's seventh-best receiving yardage total (1,915) and tied for the eighth-best reception total (170).
- ➤ Among their peers in 2020, the Titans tight end corps ranked second in total touchdowns (14), third in touchdown receptions (12), sixth in receptions (94) and ninth in receiving yards (967). Jonnu Smith tied the franchise single-season record for tight ends with eight touchdown catches, which also tied for third place in the NFL in 2020.
- In his first season with the Titans (2019), Downing helped Smith set then-career highs in receptions (35) and yards (439), while Anthony Firkser (15 games) and MyCole Pruitt (10 starts) emerged as steady contributors.
- He spent 2018 as the tight ends coach for the Minnesota Vikings, helping Pro Bowl tight end Kyle Rudolph post the second-highest reception (64) and yardage totals (634) of his career.
- Downing spent three seasons (2015-17) with the Oakland Raiders, first as quarterbacks coach and then one season as offensive coordinator. In all three seasons with the Raiders, quarterback Derek Carr earned Pro Bowl invites.
- Downing coached the quarterbacks for one season (2014) in Buffalo and spent five seasons (2009-13) with the Detroit Lions. He originally joined the Lions as an offensive quality control coach and worked his way up to quarterbacks coach for the final three seasons.
- Downing began his NFL coaching career with the Minnesota Vikings (2001-05) and then the St. Louis Rams (2006-08).
- > The Minneapolis, Minn., native attended the University of Minnesota.






TITANS 2021 ASSISTANT COACHES

CRAIG AUKERMAN SPECIAL TEAMS

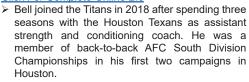
Click For Complete Online Bio

- Aukerman was promoted to special teams coach in 2018. He joined the Titans in January 2017 as the assistant special teams coach.
- In 2020, Titans punter Brett Kern's 59.5 percent (22 of 37) of punts placed inside the 20 was the best of any player with at least 30 punts in a season since 1991.



- In 2019, the Titans finished fourth in the NFL in net punting and tied for the NFL lead with four total blocked kicks. Brett Kern was named to his third consecutive Pro Bowl.
- ➤ The 2018 Titans set the NFL kickoff return average record (32.0).
- > Prior to his arrival in Tennessee, he gained 17 years of coaching experience, including 10 seasons on the college level and seven years in the NFL.
- ➤ He spent four seasons (2013-16) with the San Diego Chargers working with their special teams, first as an assistant special teams coach (2013-15) and then as the special teams coordinator (2016).
- > He also spent time in the NFL on the coaching staffs with the Jacksonville Jaguars (2011-12) and Denver Broncos (2010).
- ➤ In the college ranks, he coached at Findlay (2000), Miami (Ohio) (2001-02, 2005-08), Western Kentucky (2003-04), and Kent State (2009).
- Aukerman was a two-time NAIA All-American at the University of Findlay (Ohio), where he played defensive back and wide receiver from 1995-98.

BRIAN BELL STRENGTH & CONDITIONING ASSISTANT Click For Complete Online Bio





- > Bell was an assistant strength and conditioning coach at Penn State from 2012-13 and the head football strength and conditioning coach at his high school alma mater, DeMatha Catholic, in Hyattsville, Md., from 2011-12.
- ➤ Bell was a tight end and fullback at Kent State from 2002-06. In 2007, Bell signed with the Washington Redskins as an undrafted free agent and served on the team's practice squad.

SCOTT BOOKER **SAFETIES**

Click For Complete Online Bio

- Booker joined the Titans in 2018 after spending 15 seasons in the college coaching ranks. After two seasons as a defensive assistant, he was promoted to safeties coach in 2020.
- In 2020, the Titans defense ranked seventh in the NFL with 15 interceptions, which was most by the Titans since 2012. Safety Kevin Byard led the defense and set a career high with 111 tackles.

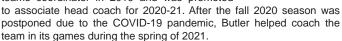


- > He spent the 2017 season as the safeties coach/special teams coordinator at Nebraska.
- > Previously, Booker spent seven years (2010-16) at Notre Dame, as a tight ends/special teams coordinator (2012-16) and offensive intern (2010-11). He coached the secondary at Western Kentucky for one season (2009).
- > Booker began his coaching career at his alma mater Kent State as a graduate assistant (2003-04) and secondary coach (2005-08).
- ➤ The Pittsburgh, Pa., native played collegiately at Kent State.

KYLAN BUTLER OFFENSIVE ASSISTANT

Click For Complete Online Bio

- Butler joined the Titans for 2021 as part of the The NFL Bill Walsh Diversity Coaching Fellowship after seven years coaching at the collegiate level.
- Before arriving in Tennessee, he spent two seasons coaching wide receivers at Morehead State University. He also served as co-special teams coordinator in 2019 and was promoted

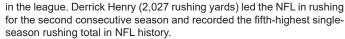


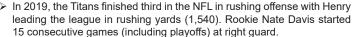
- > He spent two years at Glenville (W.Va.) State College, first as running backs coach in 2017 and then as offensive coordinator/wide receivers coach in 2018.
- Butler began his coaching career in 2014 at his alma mater, the University of Arizona, and spent three total seasons as an offensive graduate assistant.
- A native of Antioch, Calif., he appeared in 35 career games as a running back and on special teams for the Arizona Wildcats.

KEITH CARTER OFFENSIVE LINE

Click For Complete Online Bio

- > Carter joined the Titans in 2018 with 13 years of prior coaching experience, including five seasons
- In 2020, while using three different starting left tackles, the Titans had the NFL's second-ranked rushing offense (168.1 yards per game), and the unit's 25 sacks allowed was the sixth-best finish





- > Prior to arriving in Tennessee, he spent three seasons with the Atlanta Falcons as running backs coach (2017) and assistant offensive line coach (2015-16). The 2016 Falcons offensive line protected NFL MVP Matt Ryan and paved the way for the NFL's fifth-best rushing attack while also winning the NFC Championship.
- He tallied two seasons as the offensive quality control coach for the Seattle Seahawks (2012-13).
- In the college ranks, Carter has experience as the offensive line/run game coach at San Jose State (2014), tight ends (2009) and offensive line coach (2010-11) at the University of San Diego, offensive line coach at University of the Redlands (2007-08), tight ends coach at Wagner College (2006) and as an undergraduate assistant at UCLA (2005).
- The Downington, Pa., native was a tight end, H-back and fullback at

RYAN CROW OUTSIDE LINEBACKERS

Click For Complete Online Bio

- Crow was promoted to outside linebackers coach in 2021 after initially joining the Titans in 2018. He arrived with seven previous seasons of coaching experience in the college ranks.
- > After serving as a defensive assistant for his first two seasons with the Titans, his title was changed to assistant special teams coach in 2020.
- > Crow served as a graduate assistant at Ohio State (2017) and worked primarily with linebackers.
- Crow spent three seasons at Baldwin Wallace University as offensive coordinator/offensive line coach (2015-16) and offensive line coach (2014). He also spent three seasons at Purdue as a graduate assistant working with the offensive line (2012-13) and one season as assistant strength coach (2011).
- A native of Findlay, Ohio, Crow played linebacker at Bowling Green and earned a scholarship after initially walking on.



Page 30





GAME PREVIEW

TONY DEWS RUNNING BACKS

Click For Complete Online Bio

- ➤ Dews joined the Titans in 2018 with 20 previous years of coaching in the college ranks.
- In 2020, the Titans had the NFL's second-ranked rushing offense (168.1 yards per game). Derrick Henry led the NFL in rushing for the second consecutive season and produced the eighth 2,000-yard rushing season in league history.



- ➤ In 2019, the Titans finished third in the NFL in rushing offense with Henry leading the league with 1,540 rushing yards.
- In 2018, the Titans finished with the NFL's seventh-ranked rushing offense, as Henry ranked second in the AFC with 1,059 rushing yards.
- Prior to his arrival in Tennessee. Dews coached running backs at West Virginia in 2017.
- > Dews had stints coaching wide receivers at Arizona (2012-16), tight ends at Pittsburgh (2011), wide receivers at Michigan (2008-10), wide receivers at West Virginia (2007), linebackers at UNLV (2006), special teams (2005) and tackles/tight ends (2004) at Central Michigan, defensive line at Holy Cross (2002), offensive line at California (Pa.) and defensive line at Millersville (1998). He was a graduate assistant at West Virginia from 1999-2001.
- A native of Clifton, Va., Dews played tight end at Liberty University, where he was the team's leading receiver in both of his final two seasons.

MATT EDWARDS ASSISTANT SPECIAL TEAMS

Click For Complete Online Bio

- > Edwards joined the Titans in 2018 with 15 previous years of collegiate coaching experience.
- > Edwards returns to assistant special teams coach in 2021 after holding the title for each of his first two seasons in Tennessee. He served as defensive assistant in 2020.
- > He spent four seasons (2014-17) as the defensive coordinator at Tiffin University.
- Edwards served as the defensive line/special teams coordinator at Florida Atlantic (2013), the linebackers/special teams coordinator (2012) and defensive ends coach (2011) at Miami (Ohio), and seven seasons (2004-10) at Kent State primarily coaching the defensive line. Edwards began his coaching career as linebackers coach at the College of
- A native of Cincinnati, Ohio, Edwards played linebacker and defensive end at Miami (Ohio).

ERIK FRAZIER OFFENSIVE SKILL ASSISTANT

Click For Complete Online Bio

- > Erik Frazier joined the Titans in 2021 after two seasons as wide receivers coach/pass game coordinator at Montana State.
- Served as the Bill Walsh Minority Intern with the New York Giants (2019), Minnesota Vikings (2018) and Kansas City Chiefs (2017).
- > Also had previous stints coaching at Delaware Valley (wide receivers, 2014; wide receivers/quarterbacks, 2015), Dayton (wide receivers, 2016), Northwestern (graduate assistant, 2017) and Western Illinois (wide receivers, 2018).
- A native of Philadelphia, Pa., he earned Division II All-America honors in 2011 as a wide receiver at Kutztown University.



Regular Season Week 16: Titans vs. 49ers

TITANS 2021 ASSISTANT COACHES

MONDRAY GEE STRENGTH & CONDITIONING ASSISTANT

Click For Complete Online Bio

- Gee (pronounced "jee") joined the Titans in 2019 after spending nine seasons with the Seattle Seahawks (2010-18), where he served as an assistant strength and conditioning coach.
- Prior to joining the Titans, Gee accrued 19 seasons in coaching, including 18 seasons in the
- The Seahawks earned playoff berths in seven of his nine seasons there, including a Super Bowl XLVII victory following the 2013 season and an NFC title the following year.
- > From 2008-09, Gee was a strength and conditioning assistant with the Green Bay Packers. His stint in Green Bay followed seven seasons (2001-07) with the Detroit Lions as a strength and conditioning assistant.
- Gee also worked at Michigan State (1996–2001), first as an intern as an undergrad and then as a strength and conditioning graduate assistant.
- He is a native of Detroit, Mich.

JIM HASLETT **INSIDE LINEBACKERS**

Click For Complete Online Bio

- Haslett joined the Titans in 2020 with 24 years of NFL coaching experience and nine years of NFL playing experience.
- > He arrived in Tennessee after spending three seasons (2016-18) as the linebackers coach for the Cincinnati Bengals.
- ➤ He holds the distinction as being the only person recognized as a College Football Hall of Fame member (as a player), an Associated Press NFL Defensive Rookie of the Year and an AP NFL
- His 12 total seasons as an NFL coordinator include stints with New Orleans (1996), Pittsburgh (1997-99), St. Louis (2006-08) and Washington (2010-14).
- > He coached Mike Vrabel during his stint as defensive coordinator in
- > His experience includes six seasons (2000-05) as the head coach for the New Orleans Saints, where he earned AP Coach of the Years honors in 2000. He also had stints as a head coach in 2008 on an interim basis with the St. Louis Rams, and for the Florida Tuskers in the United Football League in 2009.
- > A Pittsburgh native, Haslett was a four-time little All-America defensive player (LB and DE) at Indiana (Pa.) University. He was a second-round draft pick by the Buffalo Bills in 1979.

JASON HOUGHTALING OFFENSIVE LINE ASSISTANT

- > Houghtaling (pronounced (HO-tail-ing) joined the Titans in 2021. He spent 2020 as offensive line coach with Colgate.
- Houghtaling spent 12 total seasons over three stints at Wagner College (2006-09, 2011-12, 2014-19), including serving as head coach for the Seahawks from 2015 to 2019.
- > He also served as head coach at Hudson Valley Community College in 2010 and as the offensive coordinator at Cornell in 2013.
- A native of Windsor, N.Y., he attended Lafayette College and played defensive line before injuries ended his career. He graduated from the University of Binghamton.







TITANS 2021 ASSISTANT COACHES

ZAK KUHR INSIDE LINEBACKERS ASSISTANT

Click For Complete Online Bio

TennesseeTitans.com/Media

- Kuhr joined the Titans in 2020 after a season as offensive analyst at the University of Texas in 2019
- He spent two seasons at Texas State. In addition to coaching running backs for the Bobcats from 2017-18, he was the co-offensive coordinator in 2017 and the offensive coordinator/assistant head coach in 2018.

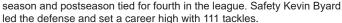


- > He coached running backs at Rutgers in 2016.
- Following the 2013 season as a graduate assistant at Old Dominion, he spent two years at James Madison, where he coached running backs in 2014 and added co-offensive coordinator to his title in 2015.
- He interned under Urban Meyer at Ohio State from 2011 to 2012 after a two-year stint as a special teams coordinator at Edward Waters College.
- A native of Jacksonville, Fla., he attended the University of Florida.

ANTHONY MIDGET SECONDARY

Click For Complete Online Bio

- Midget was hired by the Titans in 2020 to coach the Titans secondary. He arrived in Tennessee with 14 years of coaching experience, including six seasons (2014-19) with the Houston Texans.
- ➤ In 2020, Titans defense ranked seventh in the NFL with 15 interceptions. Cornerback Malcolm Butler's five combined interceptions in the regular



- From 2018-19, he was the Texans secondary coach. In 2018, the Texans finished ninth in the NFL with 15 interceptions and ranked fourth in points allowed (19.8 per game).
- > He joined the Texans in 2014 as the assistant secondary coach and spent four seasons in that role before being promoted.
- ➢ Before joining the NFL, he spent one season at Penn State coaching safeties (2013) and five seasons (2008-12) at Georgia State, including his final season there as defensive coordinator.
- His college coaching career started at his alma mater as a graduate assistant at Virginia Tech (2007) after entering coaching at Lake Worth (Fla.) High School from 2003-06.
- A Florida native, Midget was a three-year starter at cornerback for Virginia Tech and was a fifth-round selection by the Atlanta Falcons in 2000.

ROB MOORE WIDE RECEIVERS

Click For Complete Online Bio

- Moore joined the Titans in 2018 with 16 years of NFL experience as a player and coach.
- In 2020, A.J. Brown was selected to the Pro Bowl in his second year after posting 70 receptions for 1,075 yards and 11 touchdowns. Corey Davis set career highs with 984 receiving yards and five touchdowns and tied his career high with 65 catches



- In 2019, Brown led the 2019 NFL rookie class in receiving yards (1,051), tied for the rookie lead in touchdown receptions (eight), ranked fifth among rookies in receptions (52) and ranked second among all NFL players in receiving average (20.2).
- In 2018, Corey Davis, led the offense in his second season with 65 receptions, 891 receiving yards and four touchdowns, seeing dramatic increases from his rookie campaign.
- ➤ Moore spent three seasons (2015-17) as the wide receivers coach for the Oakland Raiders and one year (2014) with the Buffalo Bills.
- During his three years in Oakland, he worked with Amari Cooper and Michael Crabtree, who totaled 435 receptions, 5,556 receiving yards and 43 touchdowns in that time.
- > During his one year in Buffalo, he worked with Sammy Watkins, who set franchise records for a rookie with 65 receptions for 982 yards.
- Moore also spent time coaching at Syracuse (2010-13), Phoenix (Ariz.) Junior College (2009) and Montclair (N.J.) High School (2002-03).

A native of Hempstead, N.Y., Moore had a 12-year NFL career playing for the New York Jets (1990-94) and Arizona Cardinals (1995-2001).

PAT O'HARA QUARTERBACKS

Click For Complete Online Bio

- O'Hara joined the Titans in 2018 after spending three seasons (2015-17) with the Houston Texans as an offensive assistant who helped coach quarterbacks. He arrived in Tennessee with 19 previous seasons of coaching experience.
- In 2020, Ryan Tannehill ranked fifth in the NFL with a 106.5 passer rating, which was second in franchise history behind Tannehill's own 2019 record of 117.5. Tannehill produced top-five numbers on several other franchise single-season lists in 2020, including 40 total touchdowns (first), 3,819 passing yards (third), 33 touchdown passes (tied for second), 65.5 completion percentage
- (fourth) and 7.9 yards per attempt (tied for fifth).
 In 2019, Tannehill led the NFL in passer rating (117.5—fourth in NFL history) and passing average (9.6). Tannehill set franchise records in both categories in addition to the team's completion percentage benchmark (70.3).
- In 2018, quarterback Marcus Mariota set a then-franchise record with a 68.9 completion percentage. He also finished with a career-best average of 7.64 yards per attempt and a career-low eight interceptions.
- O'Hara spent 10 years coaching in the Arena Football League, including stints as a head coach for the Los Angeles Avengers (2009), Tri-Cities Fever (AF2, 2009), Orlando Predators (2010-11) and New Orleans Voo-Doo (2012-14).
- O'Hara was an offensive coordinator for the AFL's Tampa Bay Storm for three seasons (2005, 2007-08).
- A native of Santa Monica, Calif., O'Hara was a 10th round selection for the Tampa Bay Buccaneers in the 1991 NFL Draft.

FRANK PIRAINO STRENGTH & CONDITIONING


Click For Complete Online Bio

- Piraino joined the Titans in 2019 after serving as head strength and conditioning coach for football at Boston College, where he spent six total seasons (2013-18).
- Piraino joined head coach Steve Addazio at Boston College after spending two seasons (2011-12) as his head strength and conditioning
 - coach at Temple and one year as the head strength and conditioning coach for football at Marshall (2010).
- He served on the strength and conditioning staff at the University of Florida for five years (2005-09), during a stretch when Florida won a pair of national championships (2006 and 2008) under head coach Urban Meyer.
- ➤ He also spent time at Notre Dame (2004), Michigan State (2003-04) and Walsh Jesuit (Cuyahoga Falls, Ohio) High School (2000-03), as well as an internship with the Cleveland Indians (2000-01).
- Piraino graduated from the University of Akron and later earned a master's degree from Michigan State.

JIM SCHWARTZ SENIOR DEFENSIVE ASSISTANT

- Schwartz rejoined the Titans in 2021 as senior defensive assistant. He previously spent 10 seasons with the Titans from 1999 to 2008 and was the team's defensive coordinator from 2001 to 2008.
- He has 14 years of experience as an NFL defensive coordinator and an additional five years as the head coach of the Detroit Lions (2009-13).
- ➤ From 2016 to 2020, Schwartz was the defensive coordinator with the Philadelphia Eagles. During his five seasons in Philadelphia, the Eagles ranked third in third-down defense (35.9 percent), sixth in red-zone defense (52.7 percent), third in rushing defense (99.1 yards per game) and seventh in sacks (208).





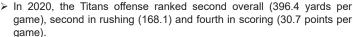
TITANS 2021 ASSISTANT COACHES

- In 2020, the Eagles defense ranked third in the NFL with 49 sacks, and in 2019, the team led the NFL in forcing three-and-out drives (27.5 percent).
- In Philadelphia's 2017 Super Bowl winning season, he guided the Eagles to the league's best rushing defense (79.2 yards allowed), the third best third-down defense (32.2 percent) and the fourth best takeaway total (31).
- Schwartz originally joined the Titans as a defensive assistant (1999) and then linebackers/third-down package (2000) before taking the reins as defensive coordinator in 2001.
- He is a native of Baltimore, Md., and a graduate of Georgetown University.

LUKE STECKEL TIGHT ENDS

Click For Complete Online Bio

- > Steckel was promoted to tight ends coach in 2021 following eight previous years with the organization.
- Steckel joined the Titans in 2013 as an assistant to the head coach and was promoted to offensive assistant the following season. He also served as assistant wide receivers coach in 2017.



- The 2019 Titans ranked third in the NFL in rushing, first in red zone efficiency and fourth in yards per play.
- He joined the Titans after spending four seasons (2009-2012) with the Cleveland Browns as the assistant to the head coach.
- He spent three seasons as a linebacker at Princeton (2004-06), where he helped lead the Tigers to an Ivy League Championship.
- > He is the son of former Titans offensive coordinator Les Steckel and attended Brentwood (Tenn.) High School.

JOHN STREICHER COORDINATOR OF FOOTBALL DEVELOPMENT

Click For Complete Online Bio

- Streicher was promoted to coordinator of football development in 2020 after previously serving the team as assistant to head coach Mike Vrabel.
- > Streicher joined the Titans in 2018 following two years (2016-17) as Texas State's director of football operations. There he managed the day
 - to-day operations of the program and oversaw recruiting under Bobcats head coach Everett Withers.
- From 2014-15, Streicher served on James Madison's football staff. He was promoted to the director of football operations and player personnel in 2015 after originally joining JMU as special assistant to the head coach.
- A native of Cincinnati, Ohio, Streicher went to James Madison after spending six seasons on the football staff at Ohio State.

MIKE SULLIVAN ASSISTANT OFFENSIVE LINE

Click For Complete Online Bio

- Sullivan joined the Titans in 2014 and has worked with the offensive line since that time.
- In 2020, Sullivan completed his seventh season with the team. While using three different starting left tackles, the Titans had the NFL's secondranked rushing offense (168.1 yards per game), and the unit's 25 sacks allowed was the sixth-best
 - finish in the league. Derrick Henry led the league and recorded the fifthhighest single-season rushing total in NFL history with 2,027 rushing
- ➤ In 2019, the Titans finished third in the NFL in rushing offense with Henry leading the league in rushing yards (1,540). Rookie Nate Davis started 15 consecutive games (including playoffs) at right guard.
- > He joined the Titans in 2014 after one season as offensive line coach for the Cleveland Browns (2013).
- Sullivan spent four seasons (2009-12) as offensive line coach for the San Diego Chargers. He had two other stints with the Browns as offensive line coach (2007-08) and assistant offensive line coach (2001-04).

- > He has three seasons of college experience, as offensive line coach for Western Michigan (2005-06) and as a graduate assistant for the University of Miami (Fla.) (2000).
- Sullivan began his coaching career in 1997, spending five seasons coaching in Europe.
- A native of Chicago, III., Sullivan played in 48 games for the Tampa Bay Buccaneers from 1992-95.

KENECHI UDEZE DEFENSIVE LINE ASSISTANT

Click For Complete Online Bio

- ➤ Udeze joined the Titans in 2021 as defensive line assistant after spending the 2020 season as linebackers coach at Vanderbilt University.
- ➤ In 2019, he served as an analyst on the defensive staff during Louisiana State University's 2019 national championship season.
- > Prior to joining LSU, Udeze served on the defensive staff at his alma mater, the University of Southern California, from 2016-18 after serving as an assistant strength and conditioning coach in 2015.
- He was an assistant defensive line coach for the Seattle Seahawks in 2012 and a minority coaching fellow for the Minnesota Vikings (2013) and the Buffalo Bills (2015). He also has coaching experience at the University of Washington (2009-11) and the University of Pittsburgh
- > He was the 20th overall pick by the Minnesota Vikings in the 2004 NFL Draft and went on to play four seasons before a battle with leukemia cut his career short.
- > As a defensive end for USC (2001-03), the Los Angeles native earned consensus All-America honors after leading the country with 16.5 sacks as a senior.

TERRELL WILLIAMS **DEFENSIVE LINE**

- > Williams joined the Titans in 2018 with 20 previous years of coaching experience, including six seasons in the NFL.
- ▶ In 2020, defensive tackle Jeffery Simmons continued to emerge as one of the NFL's top young talents. Simmons ranked second on the team with 19 quarterback pressures and became
 - the first player in the franchise's "Titans era" (since 1999) to post at least three fumble recoveries, three sacks and five passes defensed in the same season.
- In 2019, Williams helped acclimate Simmons to the NFL as a first-round rookie, while veteran Jurrell Casey earned his fifth consecutive Pro Bowl berth.
- In 2018, Casey was named to the Pro Bowl after leading the defense with seven sacks. The Titans defense ranked eighth overall and third in points allowed.
- He spent three seasons coaching the defensive line with the Miami Dolphins (2015-17).
- > During Williams' tenure with the Dolphins, Cameron Wake tallied 29 sacks, the eighth-highest total by a player, and Ndamukong Suh posted 15.5 sacks, the eighth-highest number of sacks among defensive tackles.
- Williams also spent three seasons coaching the defensive line with the Oakland Raiders (2012-14).
- > Prior to joining the NFL coaching ranks, Williams spent time at Texas A&M (2010-11), Purdue (2006-09), Akron (2004-05), Youngstown State (2002-03), North Carolina A&T (1999-2001) and Fort Scott Community College (1998).
- A native of Los Angeles, Calif., Williams played collegiately at East Carolina as a nose tackle.







By Draft Round:

First Round

Third Round Fourth Round

Fifth Round

Sixth Round

Undrafted

Seventh Round

Second Round

TennesseeTitans.com/Media

TITANS ROSTER BREAKDOWN

Out of the 52 players on the Titans roster (as of Dec. 19), there are 22 offensive players, 27 defensive players and three specialists. Twenty-four players were added to the roster since the end of the 2020 campaign.

The following is a closer breakdown of the roster (as of Dec. 19, 2021):

Years in NFL (including	2021).	First-Round Draft Picks:
14th	1	CB Caleb Farley (2021) *
13th	0	DT Jeffery Simmons (2019)
12th	2	ILB Rashaan Evans (2018)
1201 11th	2	OLB Bud Dupree (2015)
10th	4	. ,
9th	0	T Taylor Lewan (2014)
****	-	QB Ryan Tannehill (2012)
8th	2	WR Julio Jones (2011)
7th	4	* Indiana d Danama
6th	3	* Injured Reserve
5th	6	
4th	7	Pro Bowl Seasons:
3rd	10	WR A.J. Brown (2020) *
2nd	7	S Kevin Byard (2017)
1st	0	LS Morgan Cox (2015-16,
Rookie	4	2019-20)
		RB Derrick Henry (2019-20) *
By Age (roster, age as	of season	CB Jackrabbit Jenkins (2016)
opener on Sept. 12, 202	21):	WR Julio Jones (2012, 2014-
20-24	20	19)
25-28	19	P Brett Kern (2017-19)
29-32	10	T Taylor Lewan (2016-18)
33+	4	QB Ryan Tannehill (2019)
		, , ,
By Position:		* Injured Reserve
OL	9	
ILB	7	Drafted by the Titans: 15
DL	6	-
СВ	6	New players in 2021: 24
WR	4	
S	4	Oldest player:
RB/FB	4	P Brett Kern (2/17/86)
OLB	4	, ,
TE	3	Youngest player:
Specialists	3	WR Racey McMath (6/14/99)
QB	2	, (== .52)

States that produced the most current Titans (high school location):

Tallest player:

T Taylor Lewan (6-7)

RB Jeremy McNichols (5-9)

CB Buster Skrine (5-9)

Shortest player: K Randy Bullock (5-9)

California - 7 (Jayon Brown, Dane Cruikshank, Nick Dzubnar, Jeremy McNichols, Kyle Peko, David Quessenberry, Geoff Swaim)

Alabama - 6 (Khari Blasingame, Zach Cunningham, Rashaan Evans, Ben Jones, Julio Jones, Chester Rogers)

Texas - 6 (Ola Adeniyi, Aaron Brewer, Randy Bullock, D'Onta Foreman, Derick Roberson, Ryan Tannehill)

North Carolina - 5 (Denico Autry, Matthias Farley, Kendall Lamm, Harold Landry III, Larrell Murchison)

Universities that produced the most current Titans:

6

6

2

7

2

3

22

Toledo - 3 (Ola Adeniyi, Brett Kern, Logan Woodside)

Alabama, Chattanooga, Indiana, Iowa, Louisiana State, Mississippi State, Texas, Texas A&M, Vanderbilt - 2

NISSAN STADIUM

In 2015, the Titans and Nissan North America announced the formation of a 20-year, exclusive namingrights partnership that

NISSAN

Page 34

rebranded Nashville's downtown stadium as Nissan Stadium.

Nissan Stadium hosts all Titans home football games, Tennessee State University football games, the Music City Bowl, the CMA Music Festival and numerous other events.

The procurement of naming rights to Nissan Stadium fit the automotive company's 'Fewer, Bigger, Better' marketing strategy, which has included ongoing sponsorships of NBC's 'The Voice,' the Heisman House college football program and a major advertising presence in this year's Super Bowl. Nissan is also now the official automotive partner of the Tennessee Titans

Nissan's ever-growing footprint in Tennessee includes vehicle and powertrain manufacturing facilities in Smyrna and Decherd respectively, along with its North American headquarters in Franklin.

The Nissan Smyrna Plant began operations in 1983 and employs more than 8,400 people. In 2014, the Smyrna plant assembled more than 648,000 vehicles, making it the highest volume automotive assembly plant in North America. Nissan also has a major manufacturing presence in Canton, Miss., along with research and development groups in California, Arizona and Michigan. In total, the company employs more than 22,000 employees in the U.S.

One component of the Titans-Nissan partnership is assisting charitable organizations throughout Middle Tennessee in an array of community outreach programs. A centerpiece of this is the annual "Taste of Titans" charitable event, for which Nissan serves as presenting sponsor. During the course of a 20-year relationship, a total of more than \$1 million resulting from these annual events is anticipated to be distributed to local non-profit organizations.

Nissan Stadium is a city-owned venue that has housed the Titans since 1999. The naming rights agreement includes the opportunity for Nissan branding on the exterior of the stadium, as well as stadium signage and other unique displays inside the stadium. LP Building Products held the naming rights to the stadium from 2006 until the Nissan partnership was established in 2015.

Titans/Oilers all-time regular-season record by home venue:

Stadium	Seasons	W-L-T	Pct.
Jeppesen Stadium	1960-1964	25-11-0	.694
Rice Stadium	1965-1967	11-10-0	.524
Astrodome	1968-1996	113-103-2	.523
Liberty Bowl	1997	6-2-0	.750
Dudley Field (Vanderbilt Stadium)	1998	3-5-0	.375
Nissan Stadium	1999-2021	105-78-0	.574

TICKETS ON SALE

Tickets for the 2021 season at Nissan Stadium are now on sale. To find out about ticket options, fans can visit TennesseeTitans.com/tickets, email ticketsales@titans.nfl.com or call (615) 565-4200. Information on season ticket memberships, single-game tickets, flex plans, group tickets, suite sales and "Fireball Fast Passes" is available.

Titans season ticket members receive the best seat locations at the best price, flexible interest-free payment plans and playoff ticket priority. Additional benefits include access to exclusive VIP events year-round, special discounts on concession items, pre-sales to Nissan Stadium events and concerts, and a unique season ticket member gift each season.



NISSAN STADIUM RECORD WHEN...

The Titans at Nissan Stadium (1999-present):

	Games	Record	Pct.
Regular Season	183	105-78	.574
Postseason	5	2-3	.400
Combined	188	107-81	.569

Record When	Reg. Season	Playoffs
September	21-16	
October	25-21	
November	24-18	
December	33-22	
January	2-1	2-3
Thursday	4-3	
Friday	0-1	
Saturday	2-1	2-1
Sunday	91-70	0-2
Monday	7-3	
Tuesday	1-0	
Against own division	43-32	0-1
Against AFC	76-61	2-3
Against NFC	29-17	
Overtime games	7-6	1-0
In primetime	13-11	
Temperature 80+	7-6	
Temperature <40	8-10	1-1
Titans score 20 points	88-32	2-0
Titans score 30 points	38-6	1-0
Titans allow <20 points	67-13	1-1
Titans allow <10 points	15-0	
Titans net 300 yards	78-46	1-2
Opponents net <300 yard	ds 50-11	1-2
Titans commit 0 turnover	s 35-11	
Titans force 2 turnovers	68-23	

WINNING AT HOME

Since the midway point of the 2016 season, the Titans have been one of the NFL's most successful teams at home.

In 2018, the Titans won six games and lost twice at Nissan Stadium. They followed that with a 4-4 home record in 2019 and a 5-3 mark in 2020.

Since the weekend of their 2016 home victory over the Jaguars (Oct. 27, 2016), the Titans' winning percentage in home games is one of the highest in the NFL.

Highest winning percentage in home games (regular season) since Week 8 of 2016 (Oct. 27, 2016):

Team		Wins	Losses	Ties	Win Pct
1.	Green Bay Packers	32	9	1	.774
2.	Baltimore Ravens	33	11	0	.750
3.	Kansas City Chiefs	33	12	0	.733
4.	New England Patriots	31	12	0	.721
5.	Pittsburgh Steelers	31	12	1	.716
6.	Tennessee Titans	30	13	0	.698
	New Orleans Saints	30	13	0	.698
8.	Dallas Cowboys	28	15	0	.651
9.	Seattle Seahawks	27	16	0	.628
	Minnesota Vikings	27	16	0	.628



TITANS/OILERS ALL-TIME RECORD

	VV	L	1	
Regular Season:	460	480	6	
Home	263	208	2	
Road	197	272	4	
As Titans (1999-present)	193	173	0	
As Oilers (1960-1998)	267	307	6	
Postseason:	17	22	0	
Home	6	6	0	
Road	11	15	0	
Super Bowl (XXXIV)	0	1	0	
As Titans (1999-present)	8	9	0	
As Oilers (1960-1998)	9	13	0	

All-time playoff appearances by the Oilers/Titans: 1960, 1961, 1962, 1967, 1969, 1978, 1979, 1980, 1987, 1988, 1989, 1990, 1991, 1992, 1993, 1999, 2000, 2002, 2003, 2007, 2008, 2017, 2019, 2020

All-time division titles by the Oilers/Titans: 1960, 1961, 1962, 1967, 1991, 1993, 2000, 2002, 2008, 2020

SIX CONSECUTIVE WINNING SEASONS

With a winning record secured during the 2021 regular season, the Titans have recorded their sixth season with a winning record in six seasons since **Jon Robinson** was hired as general manager.

In the "Titans era" (1999–present), it marks the first time the team has had as many as three consecutive winning campaigns.

With this year's record, their 2020 mark of 11-5, and their 9-7 marks every season from 2016 through 2019, the Titans have built the third-longest active streak of winning seasons in the NFL.

Most current consecutive winning seasons (through 2021):

Team		Seasons
Seattle Seahawks	9	2012-2020
Kansas City Chiefs	9	2013-2021
Tennessee Titans	6	2016-2021
Los Angeles Rams	4	2017-2021
New Orleans Saints	4	2017-2020
Baltimore Ravens	4	2017–2020
	Seattle Seahawks Kansas City Chiefs Tennessee Titans Los Angeles Rams New Orleans Saints	Seattle Seahawks 9 Kansas City Chiefs 9 Tennessee Titans 6 Los Angeles Rams 4 New Orleans Saints 4

WINNING IN THE AFC SOUTH

Since the start of the 2017 season, the Titans have built the best division record in the AFC South.

The Titans finished the 2020 regular season with a 5-1 record in the AFC South, tying (2017) for their second-best divisional record since the formation of the AFC South in 2002.

Best division winning percentage in the AFC South from 2017–2021:

Tea	m	Wins	Losses	Ties	Win %
1.	Tennessee Titans	20	9	0	.690
2.	Indianapolis Colts	16	13	0	.552
3.	Houston Texans	14	15	0	.483
4.	Jacksonville Jaguars	8	21	0	.276

Best final division records for the Titans since the AFC South was formed in 2002:

Season		Wins	Losses	Win %
1.	2002	6	0	1.000
2.	2020	5	1	.833
	2017	5	1	.833
3.	2008	4	2	.667
	2003	4	2	.667
	2006	4	2	.667
	2007	4	2	.667
7.	2019	3	3	.500
	2018	3	3	.500
	2011	3	3	.500



TOP OFFENSES SINCE 2020

Since the beginning of the 2020 campaign, the Titans have been one of the NFL's most productive offenses.

In 2020, the Titans tied for second place in total offense (396.4 yards per game), which was the franchise's highest ranking since finishing second in 1991. They also ranked second in rushing offense (168.1) and fourth in points per game (30.7).

NFL's top-ranked total offenses from 2020 to 2021 (yards per game):

Tea	m	Tot Yards Per Game
1.	Kansas City Chiefs	407.1
2.	Tampa Bay Buccaneer	s 392.6
3.	Minnesota Vikings	392.0
4.	Buffalo Bills	387.8
5.	Dallas Cowboys	386.5
6.	Los Angeles Chargers	385.0
7.	Arizona Cardinals	380.8
8.	Los Angeles Rams	380.4
9.	Las Vegas Raiders	378.4
10.	Green Bay Packers	375.6
11.	Baltimore Ravens	373.6
12.	Tennessee Titans	372.5

NFL's top-ranked $\underline{\text{rushing offenses}}$ from 2020 to 2021 (yards per game):

Tea	m	Rush Yards Per Game
1.	Baltimore Ravens	169.9
2.	Tennessee Titans	156.1
3.	Cleveland Browns	146.2
4.	Philadelphia Eagles	141.6
5.	Indianapolis Colts	139.8
6.	New England Patriots	134.4
7.	Minnesota Vikings	133.9
8.	Arizona Cardinals	131.2
9.	New Orleans Saints	130.2
10.	San Francisco 49ers	122.1

Most points per game from 2020 to 2021:

Tea	m	Points Per Game
1.	Tampa Bay Buccaneers	30.1
2.	Buffalo Bills	29.8
3.	Green Bay Packers	28.9
4.	Kansas City Chiefs	28.6
5.	Indianapolis Colts	28.3
6.	Tennessee Titans	27.6
7.	Baltimore Ravens	26.7
	Minnesota Vikings	26.7
9.	Dallas Cowboys	26.5
	New Orleans Saints	26.5



YARDS PER PLAY SINCE 2019

Page 36

Since the start of the 2019 season, the Titans rank in the top 10 in the NFL in average net yards per offensive play.

The 2019 Titans finished the season with 5,805 total yards on 949 total plays. Their average of 6.12 yards per play was the fourth-best in the NFL. They finished fourth again in 2020, averaging 6.15 yards per play (1,031 plays, 6,343 yards).

Highest average yards per play since 2019:

Tea	m ·	Yards Per Play
1.	Kansas City Chiefs	6.16
2.	Minnesota Vikings	5.97
3.	Tampa Bay Buccaneers	s 5.95
4.	Las Vegas Raiders	5.91
5.	Dallas Cowboys	5.88
	San Francisco 49ers	5.88
7.	Green Bay Packers	5.82
	Baltimore Ravens	5.82
9.	Tennessee Titans	5.79
10.	Los Angeles Rams	5.77

TOUCHDOWNS SINCE 2019

Since the beginning of the 2019 season, the Titans rank near the top of the NFL in total touchdowns scored.

In 2020, the Titans finished with 62 total touchdowns, which ranked second in the NFL and second all-time for the franchise (66 in 1961).

Most total touchdowns from 2019 to 2021:

Tea	m	Total Touchdowns
1.	Tampa Bay Buccaneers	165
2.	Tennessee Titans	155
	Baltimore Ravens	155
4.	Kansas City Chiefs	153
	Green Bay Packers	153
6.	New Orleans Saints	150
7.	San Francisco 49ers	144
8.	Buffalo Bills	141
	Minnesota Vikings	141
10.	Indianapolis Colts	139

RED ZONE SUCCESS SINCE 2019

During the past three seasons, the Titans have fielded the NFL's most efficient offense in the red zone. From 2019 to 2020, they had 82 touchdowns in 109 possessions inside their opponent's 20-yard line.

During the 2019 campaign alone, they scored touchdowns on 75.6 percent (34 of 45) of their drives inside the opponent's 20-yard line to lead the league. That was the third-best figure in the NFL since 1991 and the highest since the 2013 Denver Broncos (76.1 percent).

In 2020, their 75.0 percent rate in the red zone (48 of 64) ranked second to the Green Bay Packers (80.0 percent).

Top red zone offenses (touchdown percentage) from 2019–2021:

Team		RZ Drives	Touchdowns	TD Pct.
1.	Tennessee Titans	161	113	70.2%
2.	Green Bay Packers	166	113	68.1%
3.	Seattle Seahawks	148	100	67.6%
4.	Tampa Bay Buccanee	rs 173	115	66.5%
5.	New Orleans Saints	170	112	65.9%
6.	Minnesota Vikings	158	104	65.8%
7.	Baltimore Ravens	173	112	64.7%
8.	Cleveland Browns	140	90	64.3%
9.	Philadelphia Eagles	144	92	63.9%
10.	San Francisco 49ers	159	101	63.5%

LEAST PENALIZED TEAMS FROM 2018–2021

Under head coach **Mike Vrabel**, who was named to his current post in 2018, the Titans have been one of the NFL's least penalized teams.

From 2018-20, the Titans were called for the second-fewest total penalties in the NFL—267 total infractions. Only the New England Patriots (249) fared better.

In 2018, the Titans were called for only 82 penalties, leading the NFL and setting a team record for the lowest number in a 16-game season (since 1978, excluding strike-shortened 1982 and 1987 seasons). They received no more than four penalties in nine of their 16 games. The previous franchise record for fewest penalties in a 16-game season was 84 by the 1983 Oilers.

Fewest total penalties from 2018-2021:

Team		Penalties
1.	New England Patriots	330
2.	Cincinnati Bengals	348
3.	Los Angeles Rams	349
4.	Tennessee Titans	353
5.	Indianapolis Colts	357
	Green Bay Packers	357
7.	New York Giants	361
8.	Miami Dolphins	362
9.	Minnesota Vikings	365
10.	Chicago Bears	370

WINNING CLOSE GAMES

Since the beginning of the 2019 season, no NFL team has more wins than the Titans in games decided by three points or less.

The Titans won their first three games of 2020 by a total of six points—a 16-14 victory at Denver followed by a 33-30 win against the Jaguars and a 31-30 win at Minnesota. They closed the season with a 41-38 win at Houston.

In 2019, with **Ryan Tannehill** piloting the offense, they earned a pair of three-point wins: 23-20 over the Los Angeles Chargers (Oct. 20) and 35-32 against the Kansas City Chiefs (Nov. 10).

Most wins in games decided by three points or less, 2019-2021:

Tea	m	Wins		
1.	Tennessee Titans	10		
2.	Cleveland Browns	8		
3.	Kansas City Chiefs	7		
	New Orleans Saints	7		
	Baltimore Ravens	7		
6.	Green Bay Packers	6		
	Seattle Seahawks	6		
	Houston Texans	6		
	Las Vegas Raiders	6		
	Los Angeles Chargers	6		
	Detroit Lions	6		



DEFEATING LAST YEAR'S PLAYOFF TEAMS

In 2021, the Titans have played eight games against teams that made the NFL playoffs in 2020 and have gone 7-1 in those opportunities. Their record includes wins against the Seattle Seahawks, Indianapolis Colts (twice), Buffalo Bills, Kansas City Chiefs, Los Angeles Rams and the New Orleans Saints, with their lone loss at the Pittsburgh Steelers.

With five such wins in consecutive fashion from Week 6 to Week 10, they became the second team in NFL history to win five straight contests with each of the wins coming at the expense of a participant in the previous year's postseason. They joined the 2003 Philadelphia Eagles as the only teams to do so.

Since the 1970 NFL-AFL merger, the Titans are the 11th team with at least seven total wins against incumbent playoff teams.

Most wins in a season since 1970 against the previous year's playoff participants:

Tea	m	Year	Games	W	L	Т	Win%
1.	New England	2007	8	8	0	0	1.000
2.	New England	2003	7	7	0	0	1.000
	New Orleans	2002	7	7	0	0	1.000
	Tennessee	2021	8	7	1	0	.875
	New Orleans	2018	8	7	1	0	.875
	New England	2010	8	7	1	0	.875
	Indianapolis	2000	8	7	1	0	.875
	Dallas	1992	8	7	1	0	.875
	Washington	1983	9	7	2	0	.778
	N.Y. Jets	1999	10	7	3	0	.700
	Cleveland	1983	11	7	4	0	.636

SEVEN-POINT COMEBACKS UNDER VRABEL

The Titans' 34-31 come-from-behind victory over the Buffalo Bills on Oct. 18 marked the seventh time **Mike Vrabel's** Titans won after trailing by at least seven points in the fourth quarter, and it was the second such occasion in 2021. They were down 30-16 at Seattle (Sept. 19) before rallying to win 33-30 in overtime.

Since Vrabel's tenure began in 2018, the Titans have had the NFL's most fourth-quarter comebacks of seven or more points. The Green Bay Packers are second on the list with five victories.

Most victories since 2018 after trailing by seven or more points in the fourth quarter:

Team		Wins	
1.	Tennessee Titans	7	
2.	Kansas City Chiefs	5	
	Green Bay Packers	5	
4.	New Orleans Saints	4	
	Pittsburgh Steelers	4	
	Los Angeles Chargers	4	
7.	Baltimore Ravens	3	
	Washington Football Team	3	
	Las Vegas Raiders	3	
	New York Jets	3	

Titans wins from 2018 to 2021 after trailing by seven or more points in the fourth quarter:

		Largest 4th		
Date	Opponent	Quarter Deficit	Final Score	
Sept. 30, 2018	Philadelphia	10-17	26-23 (OT)	
Dec. 2, 2018	N.Y. Jets	13-22	26-22	
Nov. 10, 2019	Kansas City	20-29	35-32	
Oct. 18, 2020	Houston	29-36	42-36 (OT)	
Nov. 22, 2020	at Baltimore	13-21	30-24 (OT)	
Sept. 19, 2021	at Seattle	16-30	33-30 (OT)	
Oct. 18, 2021	Buffalo	24-31	34-31	



TIME OF POSSESSION LEADERS IN 2021

The Titans have built one of the NFL's best time-of-possession averages in the NFL in 2021.

Highest average time of possession in 2021:

Tea	m Tim	e of Possession	
1.	Baltimore Ravens	33:18	
2.	Tennessee Titans	32:47	
3.	Green Bay Packers	32:33	
4.	Indianapolis Colts	32:01	
5.	Denver Broncos	31:41	
6.	Washington Football Team	31:28	
7.	Cleveland Browns	31:16	
8.	Arizona Cardinals	31:09	
9.	Dallas Cowboys	30:47	
10.	New England Patriots	30:41	

MOST PLAYERS/STARTERS IN 2021

More players have participated in at least one game for the Titans than any other team. Their total is the most in league history outside of the 1987 strike season that included replacement players.

Additionally, the Titans are among this season's leaders in total number of starters used.

Most total players used in 2021:

Tea	m	Players	_
1.	Tennessee Titans	87	
2.	Detroit Lions	83	
3.	New York Jets	80	
4.	Carolina Panthers	75	
	Houston Texans	75	
	Las Vegas Raiders	75	
	New Orleans Saints	75	
	San Francisco 49ers	75	
8.	Washington Football Team	74	
	Arizona Cardinals	74	
10.	(three tied)	72	

Most players used in an NFL season (does not include 1987 season):

Tea	ım	Season	Players	
1.	Tennessee Titans	2021	87	
2.	San Francisco 49ers	2020	84	
	Miami Dolphins	2019	84	
4.	Detroit Lions	2021	83	
5.	Philadelphia Eagles	2020	81	
	Jacksonville Jaguars	2020	81	
	New York Jets	2021	80	
	New York Jets	2020	80	

Teams with the most players with at least one start in 2021:

Tea	m	Starters
1.	New Orleans Saints	54
2.	Detroit Lions	52
	Houston Texans	52
4.	Tennessee Titans	51
5.	New York Jets	48
6.	Chicago Bears	45
7.	Miami Dolphins	44
	New York Giants	44
	San Francisco 49ers	44
	Washington Football Team	44

KEY NUMBERS

Page 38

1

Opposing rusher who has reached the 100-yard mark against the Titans defense in 2021.

3

Titans players in 2021 with at least seven sacks: **Harold Landry III** (11.0), **Jeffery Simmons** (7.5) and **Denico Autry** (seven). The Titans and the Cincinnati Bengals are the only teams in the NFL with three players who have reached the mark this season.

5

Players for the Titans who were not with the team at the beginning of the regular season and have recorded at least one start in the past two games.

6

Consecutive winning seasons for the Titans from 2016 to 2021. It is the second-longest such streak in franchise history trailing only the Oilers' seven consecutive winning records from 1987 through 1993.

6

Players who have started each of the first 14 games of the season for the Titans: Kevin Byard, Ben Jones, Harold Landry III, David Quessenberry, Jeffery Simmons and Ryan Tannehill.

12

Game-winning drives by **Ryan Tannehill** since the time he arrived in Tennessee in 2019. No quarterback has had more in that time period.

14.0

Total sacks by **Harold Landry III** in the Titans' last 16 regular season and postseason games (since Jan. 3, 2021). In those 16 games, there have been only four times he has been been held without at least a half sack.

21

Total first downs allowed by the Titans defense in the past two games: nine against Jacksonville and 12 at Pittsburgh.

23

Interceptions from 2017 to 2021 by Titans safety **Kevin Byard**, who ranks first among safeties and third in the NFL in that time period behind **Xavien Howard** (26) and **J.C. Jackson** (24).

25

Seasons, including 2021, that the Titans franchise has spent in Tennessee (1997 to 2021).

40

Total wins, including playoffs, by **Mike Vrabel** as a head coach. In 2020, Vrabel tied **Jack Pardee** (1990–1992) for the most wins in a head coach's first three seasons in franchise history (31).

43

Total rushing yards allowed by the Titans defense in the past two games: eight yards against Jacksonville and 35 yards at Pittsburgh.

87

League-high number of players who have appeared in at least one game for the Titans this season. It is the highest number in NFL history in any non-strike year.

30,113

Career passing yards by Titans quarterback **Ryan Tannehill**, who last week became the 51st player in NFL history to reach 30,000 career passing yards.



No.	Name	Ht	Wt	Exp	College
17	Tannehill, Ryan	6-4	217	10	Texas A&M
5	Woodside, Logan	6-1	213	2	Toledo

#17 • QB RYAN TANNEHILL

6-4, 207, 10th Year (3rd with Titans), Texas A&M Click for complete bio

Quarterback **Ryan Tannehill** is in his 10th NFL season and his third campaign with the Titans in 2021.

After receiving a multi-year contract extension during the 2020 offseason, Tannehill responded with 16 starts for the first time since 2015 and produced one of the best seasons of any quarterback in



franchise history. A Titans team captain for the first time, his statistics finished in the top five of several of the organization's single-season record lists, including 40 total touchdowns (first), a 106.5 passer rating (second), 3,819 passing yards (third), 33 touchdown passes (tied for second), 65.5 completion percentage (fourth) and 7.9 yards per attempt (tied for fifth).

Tannehill and Buffalo's **Josh Allen** became the fourth and fifth quarterbacks in NFL history with at least 3,800 passing yards, 33 passing touchdowns and seven rushing touchdowns in the same season. Only **Cam Newton** (2015), **Daunte Culpepper** (2000) and **Steve Young** (1994) had done so previously.

From 2019 to 2020, Tannehill built an 18-8 record as a starter in the regular season and led the Titans to two playoff appearances, including an appearance in the 2019 AFC championship game. He was the team's first quarterback since **Steve McNair** in 2002 and 2003 to start playoff games in back-to-back seasons.

From the time he took over as the Titans' starter in Week 7 of 2019 through the 2020 campaign, Tannehill's 111.3 passer rating ranked third in the NFL behind only **Drew Brees'** 112.3 and **Aaron Rodgers'** 111.7. Among qualifiers, Tannehill became the fourth player in NFL history with a passer rating of at least 106.0 in consecutive seasons, joining Brees (2018-20), **Russell Wilson** (2018-19) and Rodgers (2011-12).

In 2019, Tannehill set single-season franchise records and led the NFL with a 117.5 passer rating and a passing average of 9.6 yards per attempt. His passer rating was the fourth-highest figure in NFL history among qualifiers. Additionally, he set a club record and placed third in the NFL with a 70.3 completion percentage.

Tannehill was named AFC Offensive Player of the Month for December 2019 and was named to his first career Pro Bowl. He also won the Associated Press Comeback Player of the Year Award.

Originally a first-round selection (eighth overall) by the Miami Dolphins in the 2012 NFL Draft, Tannehill was acquired by the Titans in a trade with the Dolphins on March 15, 2019. The Titans sent a 2019 seventh-round pick and a 2020 fourth-round selection to Miami in exchange for Tannehill and a 2019 sixth-rounder.

Over his seven seasons in Miami, he started 88 games, threw for 20,434 yards and 123 touchdowns, and rushed for 1,210 yards and six scores. When he left Miami, he ranked second in franchise history behind **Chad Pennington** in both career completion percentage (62.8) and career passer rating (87.0). He authored 13 game-winning drives for the Dolphins.

From 2012 through 2015, Tannehill's passing yardage total—15,460 yards—was the third highest mark in NFL history for a player's first four seasons, behind only **Peyton Manning** and **Dan Marino**. Tannehill's two 4,000-yard passing seasons (2015 and 2014) were the only ones recorded by a Dolphins quarterback other than Marino (six times). The Dolphins reached the playoffs in 2016, breaking an eight-year postseason drought.

A native of Big Spring, Texas, Tannehill attended Texas A&M, where he earned honorable mention All-America honors as a senior. He played both quarterback and wide receiver, passing for 5,450 yards and 42 touchdowns and adding 112 receptions for 1,596 yards and 10 scores.

2021 Game Notes:

Regular Season Week 16: Titans vs. 49ers

- ➤ Against Arizona (9/12), completed 21 of 35 passes for 212 yards with one touchdown and one interception (74.9 passer rating). He completed a 39-yard pass to Chester Rogers on a flea flicker in the second quarter and threw a 13-yard touchdown pass to A.J. Brown in the third quarter. It was his 14th consecutive game with at least one touchdown pass, tying George Blanda (14 games from 1961–1962) for the fifth-longest such streak in franchise history. He scored a touchdown on a one-yard rushing attempt in the second quarter to give him four consecutive games with at least one touchdown run, dating back to the 2020 season. He became the first quarterback in franchise history to rush for at least one touchdown in four consecutive contests. He also became the first player for the franchise and only the third NFL player since 1970 to register four consecutive games with at least one touchdown pass and at least one rushing touchdown, joining Kyler Murray (five in 2020) and Michael Vick (four in 2010).
- ➤ At Seattle (9/19), completed 27 of 40 passes for 347 yards (94.5 passer rating), leading the team to an overtime victory. He added 27 rushing yards on four attempts. He recorded his 23rd career game-winning drive and his 10th game-winning drive since joining the Titans in 2019. It was his 23rd career 300-yard passing game and his 10th such performance since joining the Titans in 2019. He had a 51-yard completion to Julio Jones in the second guarter.
- ➤ Against Indianapolis (9/26), completed 18 of 27 passes for 197 yards with three touchdowns and two interceptions for a passer rating of 94.2. It was his 24th career game with at least three touchdown passes. He also tied his career high with 56 rushing yards on five attempts. He converted a third down with a 17-yard run in the first quarter and added a 28-yard run in the third quarter. All three touchdown passes were delivered to players with whom he had never previously connected for a touchdown: a six-yard touchdown pass to wide receiver Chester Rogers in the first quarter, an 18-yarder to wide receiver Nick Westbrook-Ikhine in the second quarter and a 10-yarder to running back Jeremy McNichols in the fourth quarter.
- > At New York Jets (10/3), completed 30 of 49 passes for 298 yards with one touchdown and no interceptions (85.2 passer rating). His 49 attempts tied for the second-highest total of his career and were his most since his career-high 58 attempts at the Jets as a member of the Dolphins on Nov. 29, 2015. His 30 completions tied for the fifth-highest total of his career. He helped tie the score in the final minute of the fourth quarter with a two-yard touchdown pass to Cameron Batson. He also completed a pass to MyCole Pruitt for a two-point conversion in the fourth quarter.
- > At Jacksonville (10/10), completed 14 of 22 passes for 197 yards and a touchdown without throwing an interception (107.6 passer rating). He completed a 14-yard touchdown pass to MyCole Pruitt in the second quarter. He added 21 rushing yards on three attempts. The win improved his record to 10-2 within the AFC South since he became the Titans' starter in 2019.
- > Against Buffalo (10/18), completed 18 of 29 passes for 216 yards with one interception and added a rushing touchdown on Monday Night Football. In the second half, he was 14-of-17 for 145 yards with no interceptions (102.2 passer rating). He completed a 48-yard pass to Julio Jones in





Tannehill's 2021 Game-by-Game Statistics:																			
		•		Pa	assing										Rushing				
Date/Opp W-L	G/S	Att	Cmp	Pct	Yds	Yd/Att	TD	TD%	Int	Int%	Lg	Sack	Lost	Rate	Att	Yds	Avg	Lg	TD
9/12 vs. Ari L	QB	35	21	60.0	212	6.06	1	2.9	1	2.9	39	6	56	74.9	2	17	8.5	16	1
9/19 at Sea W	QB	40	27	67.5	347	8.68	0	0.0	0	0.0	51	3	27	94.5	4	27	6.8	19	0
9/26 vs. Ind W	QB	27	18	66.7	197	7.30	3	11.1	2	7.4	26	1	9	94.2	5	56	11.2	28	0
10/3 at NYJ L	QB	49	30	61.2	298	6.08	1	2.0	0	0.0	27	7	45	85.2	3	9	3.0	7	0
10/10 at Jax W	QB	22	14	63.6	197	8.95	1	4.5	0	0.0	26	3	13	107.6	3	21	7.0	8	0
10/18 vs. Buf W	QB	29	18	62.1	216	7.45	0	0.0	1	3.4	48	0	0	70.5	2	3	1.5	4t	1
10/24 vs. KC W	QB	27	21	77.8	270	10.00	1	3.7	1	3.7	46	1	9	105.2	2	6	3.0	4	1
10/31 at Ind W	QB	33	23	69.7	265	8.03	3	9.1	2	6.1	57t	3	18	98.7	2	26	13.0	13	0
11/7 at LAR W	QB	27	19	70.4	143	5.30	1	3.7	1	3.7	16	3	18	79.7	2	3	1.5	2	1
11/14 vs. NO W	QB	27	19	70.4	213	7.89	1	3.7	0	0.0	50	2	15	105.9	5	1	0.2	2	1
11/21 vs. Hou L	QB	52	35	67.3	323	6.21	1	1.9	4	7.7	46	2	6	58.4	2	3	1.5	3	0
11/28 at NE L	QB	21	11	52.4	93	4.43	1	4.8	1	4.8	24	2	8	60.2	5	24	4.8	11	0
12/12 vs. Jax W	QB	31	20	64.5	191	6.16	0	0.0	0	0.0	24	4	30	81.5	4	29	7.3	17	1
12/19 at Pit L	QB	32	23	71.9	153	4.78	0	0.0	1	3.1	18	4	36	68.9	5	18	3.6	11	1
12/23 vs. SF																			
1/2 vs. Mia																			
1/9 at Hou																			
															•				- 1

Tannehill's Career Regular Season Statistics (2012-18 with Miami):

	o ou.o.	o. <u>110</u>	gaiai	<u> </u>		Passing			,.							I	R	ushing		
Year	G	S	Att	Cmp	Pct	Yds	Yd/Att	TD	TD%	Int	Int%	Lg	Sack	Lost	Rate	Att	Yds	Avg	Lg	TD
2012	16	16	484	282	58.3	3,294	6.8	12	2.5	13	2.7	80	35	234	76.1	49	211	4.3	31	2
2013	16	16	588	355	60.4	3,913	6.7	24	4.1	17	2.9	67	58	399	81.7	40	238	6.0	48	1
2014	16	16	590	392	66.4	4,045	6.9	27	4.6	12	2.0	50	46	337	92.8	56	311	5.6	40	1
2015	16	16	586	363	61.9	4,208	7.2	24	4.1	12	2.0	54	45	420	88.7	32	141	4.4	28	1
2016	13	13	389	261	67.1	2,995	7.7	19	4.9	12	3.1	74	29	216	93.5	39	164	4.2	18	1
2017	0	0						li	njured F	Reserv	/e									
2018	11	11	274	176	64.2	1,979	7.2	17	6.2	9	3.3	75	35	279	92.7	32	145	4.5	20	0
2019	12	10	286	201	70.3	2,742	9.6	22	7.7	6	2.1	91	31	212	117.5	43	185	4.3	25	4
2020	16	16	481	315	65.5	3,819	7.9	33	6.9	7	1.5	75	24	173	106.5	43	266	6.2	45	7
2021	14	14	452	299	66.2	3,118	6.9	14	3.1	14	3.1	57t	41	290	83.4	46	243	5.3	28	7
Totals	130	128	4,130	2,644	64.0	30,113	7.3	192	4.6	102	2.5	91t	344	2,560	91.0	380	1,904	5.0	48	24

Tannehill's Career Postseason Statistics:

					Pi	assing										I	R	ushing		
Year	G	S	Att	Cmp	Pct	Yds	Yd/Att	TD	TD%	Int	Int%	Lg	Sack	Lost	Rate	Att	Yds	Avg	Lg	TD
2016	0	0	0	0	-	0	-	0	-	0	-	-	0	0	-	0	0	-	-	0
2019	3	3	60	36	60.0	369	6.2	5	8.3	1	1.7	45	5	40	98.5	13	35	2.7	9	1
2020	1	1	26	18	69.2	165	6.3	1	3.8	1	3.8	35	1	7	83.0	2	6	3.0	4	0
Totals	4	4	86	54	62.8	534	6.2	6	7.0	2	2.3	45	6	47	93.8	15	41	2.7	9	1

Tannehill's Regular Season Single-Game Highs:

Attempts - 58 at N.Y. Jets (11/29/15)

Completions - 35 (Twice, last vs. Houston, 11/21/21)

Passing Yards - 431 at Arizona (9/30/12)

Touchdown Passes - 4 (Four times, last vs. Houston, 10/18/20)

Long Completion - 91t at Oakland (12/8/19)

Completion Percentage - 79.3 vs. L.A. Chargers (10/20/19)

Passer Rating - 155.3 vs. Oakland (9/23/18)

Rushing Attempts - 8 (Twice, last at N.Y. Jets, 9/16/18)

Rushing Yards - 56 (Twice, last vs. Indianapolis, 9/26/21)

Long Rush - 48 at Pittsburgh (12/8/13)

Rushing Touchdowns - 2 (Three times, last at Houston, 1/3/21)

Tannehill's Playoff Single-Game Highs:

Attempts - 31 at Kansas City (1/19/20)

Completions - 21 at Kansas City (1/19/20)

Passing Yards - 209 at Kansas City (1/19/20)

Touchdown Passes - 2 (Twice, last at Kansas City, 1/19/20)

Long Completion - 45t at Baltimore (1/11/20)

Completion Percentage - 69.2 vs. Baltimore (1/10/21)

Passer Rating - 108.1 at Kansas City (1/19/20)

Rushing Attempts - 6 at Baltimore (1/11/20)

Rushing Yards - 13 at Baltimore (1/11/20)

Long Rush - 9 at Baltimore (1/11/20)

Rushing Touchdowns - 1 at Baltimore (1/11/20)


the second quarter and rushed for a four-yard touchdown in the second quarter. He was credited with his 24th career game-winning drive and his 11th game-winning drive since joining the Titans in 2019. He completed all five of his pass attempts for 58 total yards during the go-ahead drive in the fourth quarter.

Against Kansas City (10/24), completed 21 of 27 passes for 270 yards with one touchdown and one interception. He added two rushing attempts for six yards and a touchdown. His 105.2 passer rating gave him his 21st performance with the Titans in which he recorded at least a 100.0 passer rating, which ranks third in franchise history after passing Marcus Mariota (20) and trailing only Steve McNair (40) and Warren Moon (33). He had a streak of 21 consecutive pass completions before his first incompletion in the second quarter. He completed his last 10 passes in the previous game against Buffalo (Oct. 18) and his first 11 passes against the Chiefs. He rushed for a two-yard touchdown in the second quarter, notching his third rushing touchdown of 2021 and the 20th rushing touchdown of his career.

It was his second game of 2021 and his 12th career game in which he had at least one passing touchdown and at least one rushing touchdown. In the second quarter, he found A.J. Brown for a 46-yard completion, and five plays later, he connected with Brown on a 24-yard touchdown pass.

Page 40

- At Indianapolis (10/31), completed 23 of 33 passes for 265 yards with three touchdowns and two interceptions for a passer rating of 98.7. He added 26 rushing yards on two attempts. He threw a six-yard touchdown pass to Geoff Swaim and a 57-yard touchdown pass to A.J. Brown in the second quarter, and he tossed a five-yard touchdown pass to Nick Westbrook-Ikhine in the third quarter. He registered his second game of 2021 with three (or more) touchdown passes and the 24th such performance of his career. He was credited with his 25th career game-winning drive, including 12 game-winning drives since joining the Titans in 2019.
- > At Los Angeles Rams (11/7), completed 19 of 27 passes for 143 yards with one touchdown and one interception (79.7 passer rating) on Sunday Night Football. He added a rushing touchdown. In the second quarter, he



Regular Season Week 16: Titans vs. 49ers

competed a two-yard touchdown pass to Geoff Swaim and rushed for a one-yard touchdown to convert a fourth down. Reached four rushing touchdowns for the third consecutive season. Prior to joining the Titans, his career high for rushing touchdowns in a season was two touchdowns as a rookie in 2012. He registered his third game of 2021 and the 13th game of his career with at least one passing touchdown and at least one rushing touchdown.

- > Against New Orleans (11/14), completed 19 of 27 passes for 213 yards with one touchdown and no interceptions. He registered a 105.9 passer rating, improving his record to 19-3 in contests with a 100-plus passer rating since joining the Titans in 2019. He tossed a two-yard touchdown pass to MyCole Pruitt in the third quarter and rushed for a one-yard touchdown in the second quarter. He logged his fourth game of 2021 and the 14th game of his career with at least one passing touchdown and at least one rushing
- > Against Houston (11/21), passed for 323 yards to record his 24th career 300-yard passing game and his eighth such performance since joining the Titans in 2019. His eight 300-yard games with the Titans put him in a tie with Marcus Mariota for fourth place in franchise history. He completed an 18-yard touchdown pass to Dez Fitzpatrick in the third quarter. His 52 pass attempts were the second-most passes of his career. It was the most passes attempted by a Titans quarterback since Ryan Fitzpatrick's 58 attempts in an overtime game against the Arizona Cardinals on Dec. 15, 2013. His 35 completions tied for the most in his career (35 against Minnesota on Dec. 21, 2014) and were the most passes completed by a Titans guarterback since Fitzpatrick's 36 completions against the Cardinals (Dec. 15, 2013). Tannehill's 35 completions tied for seventh in franchise history for a single game. He went over the 4,000-yard mark in pass attempts for his career (4,046).
- > At New England (11/28), competed 11 of 21 passes for 93 yards with one touchdown and one interception. In the first half, he was 10-of-13 passing for 79 yards and one touchdown for a 117.1 passer rating. He completed his first eight passes of the game before his first incompletion in the second quarter. Also in the second quarter, he tossed a one-yard touchdown pass to Nick Westbrook-Ikhine. He added 24 rushing yards on five attempts.
- Against Jacksonville (12/12), completed 20 of 31 passes for 191 yards with no interceptions (81.5 passer rating). He rushed for 29 yards and three first downs on four attempts. His rushing performance included a 17-yard gain in the first quarter and a five-yard touchdown in the third quarter.
- > At Pittsburgh (12/19), completed 23 of 32 passes for 153 yards with one interception and added five rushing attempts for 18 yards and a touchdown. He recorded his seventh rushing touchdown of the season on a one-yard run in the first quarter, tying the career high he set in 2020. He reached the 3,000-yard passing mark (3,118) for the second consecutive season and for the sixth time in his career. He also eclipsed 30,000 career passing yards, becoming the 51st player in NFL history to reach the mark. With his rushing touchdown, he extended his streak to 12 consecutive games with at least one passing or rushing touchdown.

RYAN TANNEHILL'S STARTING RECORD WHEN ... **Playoffs** Regular Season **Record When Tannehill** 2021 2019-21 | Career 2020 Career Starts at quarterback Starts vs. division opponents 25-22 Passes for 300 or more yards 5-3 60-43 0-1 Completes 1 or more TD passes 6-4 Completes 2 or more TD passes 2-0 0-0 Completes 3 or more TD passes 2-0 8-2 19-5 Starts and passes for no INTs 42-19 0-0 Completes 70.0% of his passes 32-6 0-0 24-8 Has a passer rating of 80.0+ Has a passer rating of 90.0+ 23-5 55-13 Has a passer rating of 100.0+ 3-0 19-3 0-0 Sacked 0 times 0-0 0-0 7-3 Rushes for 1 or more TDs 10-5 12-9 1-0 Rushes for 2 or more TDs 0-0 Rushes and Passes for 1 TD 9-5 0-0

A NEW START

Since Rvan Tannehill's first start with the Titans, which took place Oct. 20, 2019 against the Los Angeles Chargers, he has been one of the NFL's passing leaders in several categories. He is tied for 10th place in the NFL in that time period in passer rating.

Highest passer rating since Ryan Tannehill became the Titans starter in Week 7 of 2019 (minimum 224 attempts):

Play	ver er	Att	Cmp	Pct	Yds	TD	Int	Rating
1.	Drew Brees	720	521	72.4%	5,513	49	8	112.3
2.	Aaron Rodgers	1,317	887	67.4%	10,198	96	11	111.3
3.	Matthew Stafford	468	315	67.3%	3,898	33	9	108.4
4.	Deshaun Watson	838	575	68.6%	7,031	47	16	105.0
5.	Kirk Cousins	1,282	867	67.6%	10,063	79	21	104.9
6.	Russell Wilson	1,172	779	66.5%	8,920	73	22	102.1
7.	Patrick Mahomes	,1391	922	66.3%	10,719	80	23	101.7
8.	Tom Brady	1,212	805	66.4%	8,981	76	23	101.3
9.	Jimmy Garoppolo	844	573	67.9%	7,083	45	21	101.0
10.	Ryan Tannehill	1,203	802	66.7%	9,535	69	26	100.8
	Lamar Jackson	964	626	64.9%	7,259	67	23	100.8





2020 NFL PASSING LEADERS

Ryan Tannehill finished among the 2020 NFL passing leaders in several categories.

Highest passer rating in 2020 (qualifiers only):

Play	/er	Team	Passer Rating
1.	Aaron Rodgers	Green Bay Packers	121.5
2.	Deshaun Watson	Houston Texans	112.4
3.	Patrick Mahomes	Kansas City Chiefs	108.2
4.	Josh Allen	Buffalo Bills	107.2
5.	Ryan Tannehill	Tennessee Titans	106.5
6.	Drew Brees	New Orleans Saints	106.4
7.	Russell Wilson	Seattle Seahawks	105.1
8.	Kirk Cousins	Minnesota Vikings	105.0
9.	Tom Brady	Tampa Bay Buccanee	ers 102.2
10.	Derek Carr	Las Vegas Raiders	101.4

Most touchdown passes in 2020:

Play	yer	Team	TD Passes
1.	Aaron Rodgers	Green Bay Packers	48
2.	Russell Wilson	Seattle Seahawks	40
	Tom Brady	Tampa Bay Buccaneers	s 40
4.	Patrick Mahomes	Kansas City Chiefs	38
5.	Josh Allen	Buffalo Bills	37
6.	Kirk Cousins	Minnesota Vikings	35
7.	Ryan Tannehill	Tennessee Titans	33
	Deshaun Watson	Houston Texans	33
	Ben Roethlisberger	Pittsburgh Steelers	33
10.	Justin Herbert	Los Angeles Chargers	31

Highest passing average in 2020 (yards per attempt):

Pla	yer	Team	Yards/Att	
1.	Deshaun Watson	Houston Texans	8.9	
2.	Kirk Cousins	Minnesota Vikings	8.3	
3.	Aaron Rodgers	Green Bay Packers	8.2	
4.	Patrick Mahomes	Kansas City Chiefs	8.1	
5.	Josh Allen	Buffalo Bills	7.9	
	Ryan Tannehill	Tennessee Titans	7.9	
	Derek Carr	Las Vegas Raiders	7.9	
8.	Ryan Fitzpatrick	Miami Dolphins	7.8	
9.	Matthew Stafford	Detroit Lions	7.7	
	Philip Rivers	Indianapolis Colts	7.7	

Highest touchdown-to-interception ratio in 2020:

Play	yer	Team	TDs per INT
1.	Aaron Rodgers	Green Bay Packers	9.60
2.	Patrick Mahomes	Kansas City Chiefs	6.33
3.	Ryan Tannehill	Tennessee Titans	4.71
	Deshaun Watson	Houston Texans	4.71
5.	Drew Brees	New Orleans Saints	4.00
6.	Josh Allen	Buffalo Bills	3.70
7.	Tom Brady	Tampa Bay Buccaneer	s 3.33
8.	Ben Roethlisberger	Pittsburgh Steelers	3.30
9.	Baker Mayfield	Cleveland Browns	3.25
10.	Gardner Minshew	Jacksonville Jaguars	3.20



SINGLE-SEASON FRANCHISE RECORDS

Ryan Tannehill enjoyed one of the finest statistical passing seasons of any quarterback in Titans/Oilers franchise history in 2020. He concluded the season ranked among the franchise greats in several passing categories, including yards and touchdowns.

Prior to 2020, Tannehill's 2019 totals included 2,742 yards, 22 touchdowns and six interceptions on 201-of-286 passing. His passer rating of 117.5 ranked first in the NFL and was one of three major single-season passing records he set for the franchise. He also established new benchmarks for completion percentage (70.3) and passing average (9.6).

Single-season <u>passing yardage</u> leaders, franchise history:

Pla	yer	Season	Pass Yards	
1.	Warren Moon	1991	4,690	
2.	Warren Moon	1990	4,689	
3.	Ryan Tannehill	2020	3,819	
4.	Warren Moon	1989	3,631	
5.	Matt Hasselbeck	2011	3,571	

Single-season touchdown pass leaders, franchise history:

Pla	yer	Season	TD Passes	
1.	George Blanda	1961	36	_
2.	Ryan Tannehill	2020	33	
	Warren Moon	1990	33	
4.	George Blanda	1962	27	
5.	Marcus Mariota	2016	26	

Single-season passer rating leaders, franchise history:

Pla	yer	Season	Rating	
1.	Ryan Tannehill	2019	117.5	
2.	Ryan Tannehill	2020	106.5	
3.	Steve McNair	2003	100.4	
4.	Warren Moon	1990	96.8	
5.	Marcus Mariota	2016	95.6	

Single-season completion percentage leaders, franchise history:

Pla	yer	Season	Comp Pct	
1.	Ryan Tannehill	2019	70.3	
2.	Marcus Mariota	2018	68.9	
3.	Cody Carlson	1992	65.6	
4.	Ryan Tannehill	2020	65.5	
5.	Warren Moon	1992	64.7	

Single-season <u>passing average</u> leaders (yards per attempt), franchise history:

Pla	yer	Season	Yards/Att	
1.	Ryan Tannehill	2019	9.6	
2.	George Blanda	1961	9.2	
3.	Steve McNair	2003	8.0	
	Warren Moon	1990	8.0	
5.	Ryan Tannehill	2020	7.9	
	Warren Moon	1988	7.9	

Single-season <u>combined passing and rushing touchdown</u> leaders, franchise history:

Player		Season	Pass + Rush TD	
1.	Ryan Tannehill	2020	40	
2.	George Blanda	1961	36	
3.	Warren Moon	1990	35	
4.	Steve McNair	2003	28	
	Marcus Mariota	2016	28	
	George Blanda	1960	28	

GAME PREVIEW

TANNEHILL'S CAREER 300-YARD PASSING GAMES

🕡 TennesseeTitans.com/Media

									1
Date	Орр	W/L	Att	Cmp	Pct	Yds	TD	Int	Rtg
9/30/12	at Arizona	L	41	26	63.4	431	1	2	86.5
12/21/14	Minnesota	W	47	35	74.5	396	4	1	118.7
12/8/19	at Oakland	W	27	21	77.8	391	3	1	140.4
12/6/20	Cleveland	L	45	29	64.4	389	3	1	104.8
9/18/16	at New England	L	45	32	71.1	387	2	2	93.5
10/18/20	Houston	W	41	30	73.2	366	4	1	122.6
9/20/15	at Jacksonville	L	44	30	68.2	359	2	0	108.0
11/29/15	at N.Y. Jets	L	58	33	56.9	351	3	1	84.8
1/3/16	New England	W	38	25	65.8	350	2	0	112.8
9/19/21	at Seattle	W	40	27	67.5	347	0	0	94.5
12/14/14	at New England	L	47	29	61.7	346	1	2	73.5
11/3/19	at Carolina	L	39	27	69.2	331	1	2	82.3
12/1/13	at N.Y. Jets	W	43	28	65.1	331	2	1	94.2
12/27/15	Indianapolis	L	38	26	68.4	329	0	1	84.2
11/21/21	Houston	L	52	35	67.3	323	- 1	4	58.4
9/27/20	at Minnesota	W	37	23	62.2	321	0	1	78.8
9/25/16	Cleveland	W	39	25	64.1	319	3	2	93.9
9/15/13	at Indianapolis	W	34	23	67.6	319	. 1	0	107.4
10/20/19	L.A. Chargers	W	29	23	79.3	312	2	1	120.1
12/15/13	New England	W	37	25	67.6	312	3	0	120.6
11/24/13	Carolina	L	42	28	66.7	310	- 1	1	86.4
11/8/15	at Buffalo	L	35	26	74.3	307	. 0	0	100.5
10/6/13	Baltimore	L	40	21	52.5	307	1	0	86.1
10/29/15	at New England	L	44	28	63.6	300	0	2	64.6

TEAM SINGLE-GAME PASSER RATING

On Dec. 20, 2020, **Ryan Tannehill** recorded a 145.8 passer rating against the Detroit Lions. It qualified as the seventh best single-game passer rating in franchise history (minimum 20 attempts) and was Tannehill's second-highest passer rating in a qualifying game (155.3 vs. Oakland on Sept. 23, 2018).

On Sept. 20, 2020, Tannehill posted a 145.7 passer rating against the Jacksonville Jaguars that at the time ranked seventh in team history.

Highest single-game passer ratings in franchise history (min. 20 attempts):

Play	er	Opp	Date	Att	Cmp	Yds	TD	Int	Rtg
1.	Chris Chandler	at Cin	9/24/95	26	23	352	4	0	158.3
2.	Marcus Mariota	GB	11/13/16	26	19	295	4	0	149.8
3.	Marcus Mariota	Jax	10/27/16	22	18	270	2	0	148.1
4.	Marcus Mariota	at Hou	11/26/18	23	22	303	2	0	147.7
5.	Steve McNair	Hou	10/12/03	27	18	421	3	0	146.8
6.	Warren Moon	at Cle	11/18/90	32	24	322	5	0	146.1
7.	Ryan Tannehill	Det	12/20/20	27	21	273	3	0	145.8
8.	Ryan Tannehill	Jax	9/20/20	24	18	239	4	0	145.7
9.	Warren Moon	Buf	11/26/90	22	16	300	2	0	145.1
10.	Chris Chandler	Den	11/26/95	26	18	280	3	0	143.1



LEADING VETERAN QBS ON NEW TEAMS

In 2019, **Ryan Tannehill** set a new standard for veteran quarterbacks in their first year with a new team. Tannehill, who was acquired in a trade after seven years with the Miami Dolphins, had a passer rating of 117.5. No quarterback has ever finished with a passer rating that high in his first season with a new team after playing at least one year with another team.

Brett Favre held the distinction until 2019. In 2009, Favre's 107.2 passer rating with the Minnesota Vikings became the best figure in league annals by a veteran in his first campaign with a new club.

Highest passer rating in a veteran's first season with a new team:

Play	ver .	Season	New Team	Former Team	Rating
1.	Ryan Tannehill	2019	Tennessee	Miami	117.5
2.	Brett Favre	2009	Minnesota	N.Y. Jets	107.2
3.	Peyton Manning	2012	Denver	Indianapolis	105.8
4.	Vinny Testaverde	1998	N.Y. Jets	Baltimore	101.6
5.	Kirk Cousins	2018	Minnesota	Washington	99.7
6.	Tyrod Taylor	2015	Buffalo	Baltimore	99.4
7.	Sam Bradford	2016	Minnesota	Philadelphia	99.3
8.	Len Dawson	1962	Dallas Texans	Cleveland	98.3
	Case Keenum	2017	Minnesota	L.A. Rams	98.3
10.	Brian Griese	2004	Tampa Bay	Miami	97.5

SINGLE-SEASON NFL LEADERS

Ryan Tannehill established the fourth-highest single-season passer rating in NFL history in 2019. His 117.5 passer rating is surpassed in league annals by only **Aaron Rodgers'** 122.5 passer rating in 2011, **Peyton Manning's** 121.1 in 2004 and **Nick Foles'** 119.2 in 2013.

Meanwhile, his 9.6-yard passing average tied for eighth in NFL annals.

NFL all-time single-season passer rating leaders (through 2019):

Play	er	Team	Season	Rating
1.	Aaron Rodgers	Green Bay Packers	2011	122.5
2.	Peyton Manning	Indianapolis Colts	2004	121.1
3.	Nick Foles	Philadelphia Eagles	2013	119.2
4.	Ryan Tannehill	Tennessee Titans	2019	117.5
5.	Tom Brady	New England Patriots	2007	117.2
6.	Matt Ryan	Atlanta Falcons	2016	117.1
7.	Drew Brees	New Orleans Saints	2019	116.3
8.	Drew Brees	New Orleans Saints	2018	115.7
9.	Peyton Manning	Denver Broncos	2013	115.1
10.	Patrick Mahomes	Kansas City Chiefs	2018	113.8

NFL all-time single-season passing average leaders (through 2019):

Player		Team	Season	Yds/Att
1.	Sid Luckman	Chicago Bears	1943	10.9
2.	Otto Graham	Cleveland Browns	1953	10.6
3.	Otto Graham	Cleveland Browns	1947	10.2
4.	Norm Van Brocklin	Los Angeles Rams	1954	10.1
5.	Ed Brown	Chicago Bears	1956	9.9
	Kurt Warner	St. Louis Rams	2000	9.9
7.	Otto Graham	Cleveland Browns	1949	9.8
8.	Chris Chandler	Atlanta Falcons	1998	9.6
	Ryan Fitzpatrick	Tampa Bay Buccaneers	2018	9.6
	Ryan Tannehill	Tennessee Titans	2019	9.6

2019 NFL PASSING LEADERS

Ryan Tannehill led the NFL in 2019 with a 117.5 passer rating and a 9.6-yard passing average. He also placed third in completion percentage (70.3) and second in touchdown percentage (7.7).

Tannehill became the organization's only quarterback other than Steve McNair in 2003 to lead the NFL in passer rating. New Orleans' Drew Brees finished in second place behind Tannehill with a 116.3 passer rating.

Highest passer rating in 2019 (qualifiers only):

🕡 TennesseeTitans.com/Media

Play	/er	Team	Passer Rating
1.	Ryan Tannehill	Tennessee Titans	117.5
2.	Drew Brees	New Orleans Saints	116.3
3.	Lamar Jackson	Baltimore Ravens	113.3
4.	Kirk Cousins	Minnesota Vikings	107.4
5.	Russell Wilson	Seattle Seahawks	106.3
6.	Matthew Stafford	Detroit Lions	106.0
7.	Patrick Mahomes	Kansas City Chiefs	105.3
8.	Jimmy Garoppolo	San Francisco 49ers	102.0
9.	Derek Carr	Oakland Raiders	100.8
10.	Dak Prescott	Dallas Cowboys	99.7

Highest completion percentage in 2019 (qualifiers only):

Player		Team	Comp. Pct.
1.	Drew Brees	New Orleans Saints	74.3
2.	Derek Carr	Oakland Raiders	70.4
3.	Ryan Tannehill	Tennessee Titans	70.3
4.	Kirk Cousins	Minnesota Vikings	69.1
	Jimmy Garoppolo	San Francisco 49ers	69.1
6.	Deshaun Watson	Houston Texans	67.3
7.	Matt Ryan	Atlanta Falcons	66.2
8.	Russell Wilson	Seattle Seahawks	66.1
	Lamar Jackson	Baltimore Ravens	66.1
10.	Philip Rivers	Los Angeles Chargers	66.0

Highest passing average in 2019 (yards per attempt; qualifiers only):

Player		Team	Yards/Att.	
1.	Ryan Tannehill	Tennessee Titans	9.6	
2.	Matthew Stafford	Detroit Lions	8.6	
3.	Jimmy Garoppolo	San Francisco 49ers	8.4	
4.	Patrick Mahomes	Kansas City Chiefs	8.3	
5.	Dak Prescott	Dallas Cowboys	8.2	
	Jameis Winston	Tampa Bay Buccaneers	8.2	
7.	Kirk Cousins	Minnesota Vikings	8.1	
8.	Russell Wilson	Seattle Seahawks	8.0	
9.	Derek Carr	Oakland Raiders	7.9	
	Drew Brees	New Orleans Saints	7.9	

Highest touchdown percentage in 2019 (qualifiers only):

Pla	yer	Team	TD Pct.	
1.	Lamar Jackson	Baltimore Ravens	9.0	
2.	Ryan Tannehill	Tennessee Titans	7.7	
3.	Drew Brees	New Orleans Saints	7.1	
4.	Matthew Stafford	Detroit Lions	6.5	
5.	Russell Wilson	Seattle Seahawks	6.0	
6.	Kirk Cousins	Minnesota Vikings	5.9	
7.	Jimmy Garoppolo	San Francisco 49ers	5.7	
8.	Patrick Mahomes	Kansas City Chiefs	5.4	
9.	Jameis Winston	Tampa Bay Buccaneers	5.3	
	Deshaun Watson	Houston Texans	5.3	



Page 44

GAMES WITH A 130 PASSER RATING

During the 2019 campaign, Ryan Tannehill produced a streak of four consecutive games with a passer rating greater than 130. The run included a 133.9 passer rating against the Kansas City Chiefs (Nov. 10), a 155.8 against the Jacksonville Jaguars (Nov. 24), a 131.2 at the Indianapolis Colts (Dec. 1) and a 140.4 at the Oakland Raiders (Dec. 8).

In franchise history, no quarterback prior to Tannehill had ever produced four consecutive starts with a passer rating of 130 or better (minimum 10 attempts per game). Marcus Mariota (2016) was the most recent of six Titans/Oilers signal callers to do so for three games before Tannehill.

Most consecutive games in a single season with a 130 passer rating, franchise history (minimum 10 attempts each game):

Player		Dates	Games	
1.	Ryan Tannehill	Nov. 10-Dec. 8, 2019	4	
2.	Marcus Mariota	Nov. 13-Nov. 27, 2016	3	
	Ryan Fitzpatrick	Nov. 10-Nov. 24, 2013	3	
	Steve McNair	Dec. 2-Dec. 16, 2001	3	
	Warren Moon	Oct. 22-Nov. 5, 1989	3	
	Dan Pastorini	Nov. 11-Nov. 22, 1979	3	
	George Blanda	Dec. 3-Dec. 17, 1961	3	

Tannehill joined Russell Wilson (2015) and John Hadl (1973) as the only players in NFL history to register four consecutive games with a minimum of 10 pass attempts and a passer rating of at least 130.

Most consecutive games in a single season with a 130 passer rating, NFL history (through 2019; minimum 10 attempts each game):

Player		Team	Dates	Games	
1.	Ryan Tannehill	Tennessee	Nov. 10-Dec. 8, 2019	4	
	Russell Wilson	Seattle	Nov. 22-Dec. 13, 2015	4	
	John Hadl	L.A. Rams	Sept. 16-Oct. 7, 1973	4	
4	(several tied)			3	

Tannehill registered a total of six single-game passer ratings of 130 or greater in only 10 starts during the 2019 regular season. He tied Wilson with the most such performances in 2019 and also tied for the most by any NFL starting quarterback in any season since 1960. Green Bay's Aaron Rodgers (2011) and Dallas' Tony Romo (2014) are the only other quarterbacks to accomplish the feat.

In franchise history, former Oilers quarterback Chris Chandler previously had the most season games with a 130-plus passer rating, with four in 1995.

Most starts by a quarterback with a passer rating of 130.0 or greater, 1960-2019:

Player		Season	Team	Games	
1.	Ryan Tannehill	2019	Tennessee Titans	6	
	Russell Wilson	2019	Seattle Seahawks	6	
	Tony Romo	2014	Dallas Cowboys	6	
	Aaron Rodgers	2011	Green Bay Packers	6	
5.	(seven tied)			5	

TennesseeTitans.com/Media

RYAN TANNEHILL'S GAME-WINNING DRIVES

Regular Season Week 16: Titans vs. 49ers

In his NFL career, quarterback **Ryan Tannehill** has led 25 game-winning drives in the fourth quarter or overtime, including the regular season and postseason. That includes 12 total games with the Titans from 2019 to 2021.

Per the Elias Sports Bureau, a game-winning drive is defined as when a quarterback's team scores on an offensive possession to put the team ahead (whether tied or from behind) for good in the fourth quarter or overtime.

Ryan Tannehill's game-winning drives:

Largest 4th Date/Opp. Qtr Deficit/Tie	Score, Sta		Tannehill's Drive Stats (Att-Cmp-Yds, TD, Rushing)	Drive Totals	Drive End	Game-Winning Scoring Play	Final Score
Dolphins Career:	OI DIIVE	Start	Stats (Att-Chip-rus, 1D, Rushing)	iotais	Ellu	Game-winning Scoring Play	Score
11/25/12 at Sea 14-21	21-21	1:32	4-3-51, 0 TD, 1 rush for 15 yds	7-65-1:32	0:00	D. Carpenter 43-yard FG	24-21
9/22/13 vs. Atl 20-23	20-23	4:46	12-9-69. 1 TD. 0 rushes	13-75-4:08	0:38	Tannehill 1-yard pass to D. Sims	27-23
12/8/13 at Pit 24-28	20-23	4:46		4-80-1:38	2:53	Tannehill 12-yard pass to C. Clay	27-23 34-28
12/0/13 at Pit 24-20 12/15/13 vs. NE 17-20	24-26 17-20	4:07	3-3-25, 1 TD, 0 rushes 8-6-66, 1 TD, 0 rushes	9-60-2:52	1:15		34-26 24-20
, ,	17-20	4:07 5:42				Tannehill 14-yard pass to M. Thigpen	24-20 16-13
			5-4-43, 0 TD, 0 rushes	9-57-3:45	1:57	C. Sturgis 26-yard FG	
11/15/15 at Phi 13-16	13-16	, ,	3-3-62, 1 TD, 0 rushes	7-87-3:14	14:55	Tannehill 4-yard pass to J. Landry	20-19
1/3/16 vs. NE 10-10	10-10	9:50	4-4-77, 1 TD, 0 rushes	6-82-2:52	6:58	Tannehill 2-yard pass to J. Cameron	20-10
9/25/16 vs. Cle 24-24	24-24	9:39 (OT)	1-1-32, 0 TD, 0 rushes	3-44-1:13	8:26	J. Ajayi 11-yard run	30-24
10/23/16 vs. Buf 14-17	14-17	7:45	1-1-18, 0 TD, 0 rushes	6-64-3:49	3:56	D. Williams 12-yard run	28-25
11/20/16 at LAR 0-10	7-10	2:11	5-5-53, 1 TD, 0 rushes	7-75-1:35	0:36	Tannehill 9-yard pass to D. Parker	14-10
9/23/18 vs. Oak 14-17	14-17	8:06	0-0-0, 0 TD, 1 rush for 18 yds	2-70-0:48	7:18	A. Wilson end around 52-yard pass to J. Grant	28-20
12/2/18 vs. Buf 14-17	14-17	12:00	3-3-25, 1 TD, 0 rushes	6-75-3:18	8:42	Tannehill 13-yard pass to K. Stllls	21-17
12/9/18 vs. NE 28-33	28-33	0:07	1-1-69, 1 TD, 0 rushes	1-69-0:07	0:00	K. Drake 69-yard pass play by R. Tannehill	34-33
Titans Career:							
10/20/19 vs. LAC 10-10	10-10	5:20 (3rd Q)	8-6-76, 1 TD, 1 rush for 2 yds	14-85-7:09	13:11	Tannehill 5-yard pass to T. Sharpe	23-20
10/27/19 vs. TB 20-23	20-23	13:49	11-9-85, 1 TD, 0 rushes	12-90-6:54	6:55	Tannehill 8-yard pass to A. Brown	27-23
11/10/19 vs. KC 20-29	27-32	1:21	3-2-43, 1 TD, 1 rush for 18 yds	4-61-0:58	14:37	Tannehill 23-yard pass to A. Humphries	35-32
9/14/20 at Den 13-14	13-14	3:05	7-5-40, 0 TD, 0 rushes	12-83-2:48	0:17	Gostkowski 25-yard FG	16-14
9/20/20 vs. Jax 30-30	30-30	3:29	2-4-10, 0 TD, 0 rushes	8-29-1:53	1:36	Gostkowski 49-yard FG	33-30
9/27/20 at Min 25-30	28-30	3:42	4-5-34, 0 TD, 0 rushes	9-44-1:58	1:44	Gostkowski 55-yard FG	31-30
10/18/20 vs. Hou 29-36	36-36	10:00 (OT)	2-2-55, 0 TD, 0 rushes	6-82-3:30	6:30	Henry 5-yard run	42-36
11/22/20 at Bal 13-21	24-24	7:58 (OT)	3-3-36, 0 TD, 0 rushes	6-73-2:37	5:21	Henry 29-yard run	30-24
1/3/21 at Hou 31-35	38-38	0:18	1-1-52, 0 TD, 0 rushes	3-56-0:18	0:00	Sloman 37-yard FG	41-38
9/19/21 at Sea 16-30	30-30	7:19 (OT)	0-0-0, 0 TD, 0 rushes	5-21-2:34	4:45	Bullock 36-yard FG	33-30
10/18/21 vs. Buf 24-31	27-31	8:01	5-5-58. 0 TD. 0 rushes	8-70-4:56	3:05	Henry 13-yard run	34-31
10/31/21 at Ind 21-24	31-31	5:48 (OT)	1-2-13, 0 TD, 0 rushes	4-5-1:45	4:03	Bullock 44-yard FG	34-31

2 TD PASSES W/ LESS THAN 2 INTS

To end the 2019 regular season, **Ryan Tannehill** completed multiple touchdown passes for seven consecutive games, one game shy of **Marcus Mariota's** 2016 franchise record of eight consecutive games with multiple touchdown passes.

However, Tannehill did establish a franchise benchmark in his final seven contests for most consecutive games with multiple touchdown passes and fewer than two interceptions. Over those seven games, he had two total interceptions—one each on Dec. 8 (at Oakland) and Dec. 15 (vs. Houston)—to go along with 19 touchdown passes and a 129.8 passer rating.

Most consecutive games in a season in franchise history with multiple touchdown passes and fewer than two interceptions:

Player		Season	Consec. Games	
1.	Ryan Tannehill	2019	7	
2.	Ryan Tannehill	2020	5	
3.	Marcus Mariota	2016	4	
	Warren Moon	1990	4	
4.	(multiple tied)		3	

Tannehill's streak was the best in the NFL in 2019. **Drew Brees, Kirk Cousins** and **Jacoby Brissett** had runs of four consecutive games with multiple touchdown passes and fewer than two interceptions, tying for second.

Most consecutive games in 2019 with multiple touchdown passes and fewer than two interceptions:

Player		Team	Consec. Games	
1.	Ryan Tannehill	Tennessee Titans	7	
2.	Drew Brees	New Orleans Saints	4	
	Kirk Cousins	Minnesota Vikings	4	
	Jacoby Brissett	Indianapolis Colts	4	
5.	(several tied)		3	

MOST TD PASSES IN A POSTSEASON

During the 2019 playoffs, **Ryan Tannehill** completed at least one touchdown pass in all three of the team's games and totaled five touchdown passes. Tannehill tied **Warren Moon's** 1991 franchise record for the most touchdown passes in a single postseason.

Most touchdown passes in a single postseason, franchise history:

Player		Season	TD Passes	
1.	Ryan Tannehill	2019	5	
	Warren Moon	1991	5	
3.	Marcus Mariota	2017	4	
	Warren Moon	1992	4	
	Dan Pastorini	1978	4	
6.	Steve McNair	2002	3	
	George Blanda	1960	3	





BAUGH, MONTANA & TANNEHILL

During the 2019 season, Titans quarterback **Ryan Tannehill** accomplished a statistical feat only reached previously by a pair of Pro Football Hall of Fame quarterbacks.

Tannehill's season statistics included a 70.3 completion percentage and an average of 9.6 yards per passing attempt.

In the history of the NFL, only two previous qualifying passers have enjoyed a season in which they completed at least 70.0 percent of their passes and averaged at least 9.0 yards per attempt: **Sammy Baugh** and **Joe Montana**.

Montana led the San Francisco 49ers to a Super Bowl XXIV title and won the NFL MVP award following a 1989 season in which he completed 70.2 percent of his passes (271 of 386) and averaged 9.1 yards per attempt (3,521 yards).

Baugh directed the Washington Redskins to the NFL Championship game in 1945, while completing 70.3 percent of his passes (128 of 182) and averaging 9.2 yards per attempt (1,669 yards).

Players in NFL history (through 2019) with a completion rate of at least 70.0 percent and a passing average of at least 9.0 yards per attempt (qualifiers only):

Player	Team	Year	Comp %	Yards/Att	
Ryan Tannehill	Tennessee	2019	70.3	9.6	
Joe Montana	San Francisco	1989	70.2	9.1	
Sammy Baugh	Washington	1945	70.3	9.2	

MORE TITANS QUARTERBACKS

5 - QB LOGAN WOODSIDE 6-1, 213, 2nd Year, Toledo

- ➤ Logan Woodside was re-signed by the Titans as a free agent during the 2019 offseason after spending three weeks on the Titans practice squad during the 2018 campaign.
- > In 2020, he spent the entire year on the 53-man roster as the Titans' backup quarterback behind Ryan Tannehill. He appeared in six games during the regular season, attempting three passes with one could be appeared.
- the regular season, attempting three passes with one completion for seven yards. He added seven rushing attempts for 10 yards.
- > He spent the entire 2019 season on the Titans' practice squad/injured list.
- ➤ Prior to rejoining the Titans during the 2019 offseason, he had a stint with the Alliance of American Football League's San Antonio Commanders. In seven AAF games, he completed 116-of-201 passes for 1,385 yards and seven touchdowns.
- > Woodside was originally selected by the Cincinnati Bengals in the seventh round (249th overall) of the 2018 NFL Draft.
- ➤ A native of Frankfort, Ky., he established program records at Toledo in passing yards (10,514), touchdowns (93), passing efficiency (162.87) and 300-yard games (17) during a four-year career. His 93 touchdown passes ranks fifth all-time in MAC history.
- ➤ As a senior for the Rockets in 2017, he led the MAC in completion percentage (64.2), passing efficiency (162.2), touchdowns (28), passing yards (3,882), yards per completion (14.7), and yards per attempt (9.45). He was named the MAC Offensive Player of the Year.
- ➤ Woodside attended Franklin County High School (Frankfort, Ky.) where he completed 138-of-212 passes for 2,951 yards and a school-record 41 touchdowns as a senior.



TITANS RUNNING BACKS

No.	Name	Ht	Wt	Exp	College
41	Blasingame, Khari	6-0	233	3	Vanderbilt
44	Carter, Tory (IR)	6-0	229	R	Louisiana State
32	Evans, Darrynton (IR)	5-10	203	2	Appalachian State
7	Foreman, D'Onta	6-1	236	4	Texas
22	Henry, Derrick (IR)	6-3	247	6	Alabama
40	Hilliard, Dontrell	5-11	202	4	Tulane
28	McNichols, Jeremy	5-9	205	2	Boise State
	•				

#22 • RB DERRICK HENRY

6-3, 247, 6th Year, Alabama Click for complete bio

Running back **Derrick Henry** is in his sixth NFL season in 2021. He was selected by the Titans with the 45th overall pick in the second round of the 2016 NFL Draft.

Henry was named the Associated Press NFL Offensive Player of the Year in 2020 after an historic campaign in which he totaled 378 rushing attempts



Page 46

for 2,027 yards and 17 touchdowns. His rushing yardage total established a new franchise record and led the NFL. As the eighth player in NFL annals to hit the 2,000-yard mark, his 2,027 yards finished fifth on the all-time single-season rushing charts. He was honored with his second consecutive Pro Bowl, named first-team Associated Press All-Pro, and won the FedEx Ground Player of the Year Award for the second consecutive year.

Henry was a first-time team captain in 2020. He started all 16 regular season games for the first time and became the first player since **LaDainian Tomlinson** (2006-07) to lead the NFL in rushing yards in consecutive years. He was the first player in more than 50 years to lead the league in rushing yards, attempts and rushing touchdowns in consecutive seasons and the fifth player ever to do so. The most recent prior to him was Cleveland's **Leroy Kelly** from 1967 to 1968.

Henry's 17 rushing touchdowns in 2020 set a career high and finished as the second-best total in franchise history behind **Earl Campbell's** 19 rushing touchdowns in 1979.

In 2019, Henry was named to his first Pro Bowl and added second-team Associated Press All-Pro honors after leading the NFL in rushing. In 15 games, he totaled 1,540 yards on 303 carries (5.1 avg.), joining **Billy Cannon** (AFL, 1961), Campbell (1978-80) and **Chris Johnson** (2009) as the only running backs in franchise history to lead their respective leagues in rushing. At the time, Henry's single-season total ranked fourth in franchise annals behind Johnson's 2009 total (2,006) and Campbell's 1979 (1,697) and 1980 (1,934) performances.

With 16 rushing touchdowns in 2019, Henry tied for the NFL lead (**Aaron Jones**). Adding his two receiving touchdowns, his 18 total touchdowns were third in the NFL and tied for second in franchise annals (19 by Campbell in 1979; 18 by **Bill Groman** in 1961).

Henry's performance late in the 2019 season was instrumental in the team's run to the AFC championship game. Over the final six games of the regular season plus three playoff appearances, Henry registered seven 100-yard games. During a three-game stretch (Dec. 29 at Houston, Jan. 4 at New England and Jan. 11 at Baltimore), he became the first player in NFL history to rush for at least 180 yards in three consecutive regular season and/or postseason games.

Henry authored his first career 1,000-yard season in 2018 and the 28th 1,000-yard rushing season in franchise history, totaling 1,059 yards and 12 touchdowns on 215 carries—all then-career highs.

His 2018 rushing yardage ranked second in the AFC to **Joe Mixon's** 1,168 yards, and he finished seventh in the NFL. Henry's 12 rushing touchdowns tied **James Connor** for third place in the NFL behind **Todd Gurley** (17) and **Alvin Kamara** (14).

Henry was named AFC Offensive Player of the Month for December 2018. His 625 rushing yards in the month were the most by any NFL player in any month during the season.

Against the Jacksonville Jaguars on Dec. 6, 2018, Henry recorded

one of the greatest single games in franchise history in front of a national television audience. He broke Johnson's single-game franchise record (228) with 238 rushing yards, including a 99-yard touchdown run. He joined **Tony Dorsett** as the only two players in NFL history to rush for a 99-yard score.

In 2017, Henry shared time in the Titans backfield with **DeMarco Murray**. Henry led the team with 744 rushing yards on 176 carries, and he added 11 receptions for 136 yards and a touchdown. His five rushing touchdowns tied for second on the club.

As a rookie in 2016, Henry played in 15 games with one start, splitting reps in the backfield with Murray. He carried the ball 110 times for 490 yards and five touchdowns and added 137 yards on 13 receptions. Henry became the third rookie for the franchise in the "Titans era" to score at least five touchdowns in a season, joining **Vince Young** (seven rushing touchdowns in 2006) and Johnson (nine rushing and one receiving in 2008).

The Heisman Trophy winner played three seasons (2013–2015) at the University of Alabama, where he set numerous school and SEC records while helping his team win a National Championship in 2015. He played in 39 games and totaled 602 carries for 3,591 yards and 42 rushing touchdowns and added 285 yards on 17 career receptions with three receiving scores. During Alabama's victory over Clemson in the 2016 College Football Playoff National Championship, he broke **Shaun Alexander's** record for most career rushing yards in Alabama history.

In his final collegiate season, Henry rushed for an Alabama and Southeastern Conference record 2,219 yards, which led the nation and ranked fifth in FBS history. He recorded 100-yard rushing games 10 times and had four 200-yard games during the season. His 28 rushing touchdowns were a national best and an SEC record, snapping **Tim Tebow** and **Tre Mason's** old mark of 23. In addition to the Heisman, he also won the Doak Walker Award, Walter Camp Award and Maxwell Award, among a multitude of other honors.

Henry is a native of Yulee, Fla.

2021 Game Notes:

- > Against Arizona (9/12), led the team with 58 rushing yards on 17 attempts, including a long of 19 yards. He added three receptions for 19 yards.
- > At Seattle (9/19), rushed for 182 yards and three touchdowns on a career-high 35 carries. His 182 rushing yards ranked seventh in his career during the regular season. It marked his 24th career 100-yard rushing game, including regular season and playoffs. He also established a career high with six receptions for 55 yards. He became the fourth player in NFL history with 10 career games with at least 150 rushing yards and two rushing touchdowns, joining Jim Brown (13), LaDainian Tomlinson (12) and Barry Sanders (10). His 237 scrimmage yards was the 10th-best total in franchise history and the fourth-highest output of his career. His 187 scrimmage yards in the second half and overtime (147 rushing, 40 receiving) were the most by a Titans player since Kenny Britt's 199 yards in the second half against Philadelphia on Oct. 24, 2010. In the third quarter, he reversed field for a nine-yard touchdown run. In the fourth quarter, he scored on a 60-yard run and then helped send the game to overtime at 30-30 with a one-yard touchdown run with 29 seconds remaining in regulation. It was the third performance for the team in its "Titans era" (1999 to present) in which a player had three rushing touchdowns in the second half. Eddie George accomplished the feat on Nov. 19, 2000 against Cleveland, and Henry did so for the first time on Dec. 29, 2019 at Houston. On his first touchdown of



the day, he passed Chris Johnson (58) for third place on the team's all-time touchdowns list behind only Eddie George (74) and Earl Campbell (73). His 60-yard touchdown run in the fourth quarter was his seventh career touchdown run of 60 yards or longer, placing him in a tie with Ahman Green for the fifth most in NFL history behind only Adrian Peterson (15), Jim Brown (nine), Chris Johnson (eight) and Barry Sanders (eight). Henry joined Eddie George (10,009), Earl Campbell (8,574) and Chris Johnson (7,965) as the only players in franchise history to reach 6,000 career rushing yards. He was named AFC Offensive Player of the Week and the FedEx Ground Player of the Week.

- > Against Indianapolis (9/26), recorded 28 rushing attempts for 113 yards and added three receptions for 31 yards. It was his 25th career 100-yard rushing game, including regular season and playoffs, and his second consecutive game to reach the 100-yard rushing mark. He registered his sixth consecutive divisional game with at least 100 rushing yards, dating back to the 2020 season. His 19-yard run in the first quarter set up a touchdown three plays later. In the fourth quarter, he scored his second career two-point conversion. During the contest he passed Ken Burrough (6,965) for the sixth-highest career scrimmage yards total in franchise history. Over a two-week span, including Week 2 at Seattle, he produced 381 scrimmage yards on 72 scrimmage touches. For the second consecutive week, he was named the FedEx Ground Player of the Week.
- ➤ At New York Jets (10/3), recorded 157 yards and one touchdown on 33 rushing attempts (4.8 avg.) and added 20 yards on two receptions. It was his third consecutive 100-yard game. He rushed for 22 yards on a carry in the fourth quarter and on the next play scored on a one-yard run. His 177 scrimmage yards gave him 13 career games with at least 175 scrimmage yards, including regular season (10 games) and playoffs (three). It was his third consecutive road game with at least 175 scrimmage yards. He became the third player in NFL history with at least 150 rushing yards in three consecutive road games, joining Earl Campbell and O.J. Simpson, and he also tied Earl Campbell for the franchise record with seven career 150-yard rushing performances in road games.
- At Jacksonville (10/10), rushed for 130 yards and three touchdowns on 29 attempts. It was his fifth career game with three or more touchdown runs and his second such game in a four-week span (three touchdown runs at Seattle on Sept. 19). He scored on runs of one yard in the second quarter, nine yards in the third quarter and 10 yards in the fourth quarter. With his first rushing touchdown of the day, he became the third player in franchise history to reach 60 rushing touchdowns, joining Earl Campbell (73) and Eddie George (64). In notching his fifth career game with at least 100 rushing yards and three rushing touchdowns, he joined LaDainian Tomlinson (nine), Shaun Alexander (six), Joe Morris (five) and Adrian Peterson (five) as the only NFL players since 1967 with five such performances in their first six NFL seasons. He became the first player since Jim Brown (three) in 1958 to have multiple 100-yard, three-touchdown rushing performances within a team's first five games of a season. Henry posted his fourth consecutive 100-yard rushing game to tie his career-best streak (2019). He was named the FedEx Ground Player of the Week.
- > Against Buffalo (10/18), rushed for 143 yards and three touchdowns on 20 carries and added two receptions for 13 yards on Monday Night Football. He went over the 100-yard mark on a 19-yard run in the third quarter, marking his fifth consecutive 100-yard rushing game and the longest such streak of his career (four in 2019). He tied Eddie George (1998) for the fourth-longest such streak in franchise history. The last NFL player with 100 rushing yards in five consecutive games was DeMarco Murray (eight) in 2014. In notching his sixth career game with at least 100 rushing yards and three rushing touchdowns, he joined LaDainian Tomlinson (nine) and Shaun Alexander (six) as the only NFL players since 1967 with six such performances in their first six NFL seasons. Henry registered his third career 100-yard rushing game on Monday Night Football. He scored on a 76-yard run in the second quarter to give him the third-longest touchdown run of his career. The run was his fourth career rushing touchdown of at least 75 yards and his fifth overall touchdown of at least 75 yards (one receiving). He joined Chris Johnson (seven), Adrian Peterson (six), O.J. Simpson (five), Jamaal Charles (four), Tony Dorsett (four) and Barry Sanders (four) as the only players in NFL history with four or more rushing touchdowns of 75-plus yards. He added a three-yard touchdown run in the third quarter and a 13-yard touchdown run in the fourth quarter, the latter of which was the game-winning score. He became the NFL's first player since Atlanta's Devonta Freeman in 2015 with three or more rushing touchdowns in consecutive games. He scored his 65th career rushing touchdown to move past Eddie George (64) for second place on the franchise rushing touchdowns list behind only Earl Campbell (73). He joined Campbell (Oct. 23, 1978 and Nov. 20, 1978) as the only players in franchise history to rush for three or more touchdowns in a Monday Night Football game. Henry's 31st consecutive game with at least 50 rushing yards tied Seattle's Chris

1/9 at Hou

Warren (1993-95) for the second-longest such streak in the NFL since 1960 (Priest Holmes, 36 consecutive games from 2001-03). Henry joined Eric Dickerson (1983) as the NFL's only players since 1960 with 750 rushing yards and 10 rushing touchdowns in the first six games of a season. He was named AFC Offensive Player of the Week for the second time in 2021 and for the sixth time in his career.

- > Against Kansas City (10/24), totaled 102 scrimmage yards, rushing for 86 yards on 29 attempts with two receptions for 16 yards. It was his sixth consecutive game with at least 100 scrimmage yards, extending his careerbest streak. On the first offensive series of the game, he took a shotgun snap and delivered a five-yard touchdown pass to tight end MyCole Pruitt. It was his first career touchdown pass in the regular season, in addition to his one postseason touchdown pass. He joined LaDainian Tomlinson (2005) as the only players with 10 or more rushing touchdowns and a passing touchdown in his team's first seven games of a season in the Super Bowl era.
- ➤ At Indianapolis (10/31), carried the ball 28 times for 68 yards, bringing his 2021 totals through eight games to 937 rushing yards and 10 rushing touchdowns on 219 attempts, plus an additional 18 receptions for 154 yards to give him a total of 1,091 scrimmage yards. Of all players in NFL history with a 2,000-yard rushing season, his 937 rushing yards through eight games in 2021 were the most of any player in their first eight games in the season after hitting the 2,000-yard mark. The previous mark was held by Barry Sanders with 872 rushing yards in Detroit's first eight games of 1998. ➤ Placed on injured reserve on Nov. 1, 2021.
- > At Los Angeles Rams (11/7), after being placed on injured reserve, ended his streak of 25 consecutive starts, which was the longest active streak in the NFL among running backs.

Henry's 2021 Game-by-Game Statistics:

TennesseeTitans.com/Media

Henry's <u>202</u>	Gam	<u>1e-by-</u>	<u>Game</u>	Statis	tics:						
		R	ushing	3			F	Receiv	/ing		
Date/Opp	G/S	Att	Yds	Avg	Lg	TD	Rec	Yds	Avg	Lg	TD
9/12 vs Ari	RB	17	58	3.4	19	0	3	19	6.3	8	0
9/19 at Sea	RB	35	182	5.2	60t	3	6	55	9.2	15	0
9/26 vs Ind	RB	28	113	4.0	19	0	3	31	10.3	14	0
10/3 at NYJ	RB	33	157	4.8	22	1	2	20	10	16	0
10/10 at Jax	RB	29	130	4.5	15	3	0	0	-	-	0
10/18 vs Buf	RB	20	143	7.2	76t	3	2	13	6.5	9	0
10/24 vs KC	RB	29	86	3.0	11	0	2	16	8.0	13	0
10/31 at Ind	RB	28	68	2.4	9	0	0	0	-	-	0
11/7 at LAR		F	Placed	on Inju	red R	leser	ve on	Nov.	1		
11/14 vs NO											
11/21 vs Hou											
11/28 at NE											
12/12 vs. Jax											
12/19 at Pit											
12/23 vs SF											
1/2 vs Mia											

Henry's Career Regular Season Statistics:

Year	GP	GS	Att	Yds	Avg	Lg	TD	Rec	Yds	Avg	Lg	TD
2016	15	2	110	490	4.5	22	5	13	137	10.5	29	0
2017	16	2	176	744	4.2	75t	5	11	136	12.4	66t	1
2018	16	12	215	1,059	4.9	99t	12	15	99	6.6	21	0
2019	15	15	303	1,540	5.1	74t	16	18	206	11.4	75t	2
2020	16	16	378	2,027	5.4	94t	17	19	114	6.0	53	0
2021	8	8	219	937	4.3	76t	10	18	154	8.6	16	0
Totals	86	55	1,401	6,797	4.9	99t	65	94	846	9.0	75t	3

Henry's Career Postseason Statistics:

Year	GP	GS	Att	Yds	Avg	Lg	TD	Rec	Yds	Avg	Lg	TD
2017	2	2	35	184	5.3	35t	1	5	56	11.2	29	0
2019	3	3	83	446	5.4	66	2	5	21	4.2	22	0
2020	1	1	18	40	2.2	8	0	3	11	3.7	7	0
Totals	6	6	136	670	4.9	66	3	13	88	6.8	29	0

Henry's Regular Season Single-Game Highs:

Rushing Attempts - 35 at Seattle (9/19/21)

Rushing Yards - 250 at Houston (1/3/21)

Long Rush - 99t vs. Jacksonville (12/6/18)

Rushing Touchdowns - 4 vs. Jacksonville (12/6/18)

Receptions - 6 at Seattle (9/19/21)

Receiving Yards - 75 at Cleveland (9/8/19)

Long Reception - 75t at Cleveland (9/8/19)

Receiving Touchdowns - 1 (Three times, last at Carolina, 11/3/19)



Henry's Playoff Single-Game Highs:

Rushing Attempts - 34 at New England (1/4/20)

Rushing Yards - 195 at Baltimore (1/11/20)

Long Rush - 66 at Baltimore (1/11/20)

Rushing Touchdowns - 1 (Three times, last at Kansas City, 1/19/20)

Receptions - 3 (Twice, last vs. Baltimore, 1/10/21)

Receiving Yards - 35 at Kansas City (1/6/18)

Long Reception - 29 at Kansas City (1/6/18)

Receiving Touchdowns - (none)

2021 NFL RUSHING LEADERS

Despite having not played since Week 8 due to injury, Titans running back **Derrick Henry** ranks fourth in the NFL in rushing in 2021 after taking the league's rushing crown for the 2019 and 2020 seasons.

NFL rushing leaders in 2021:

Play	ver .	Team F	Rushing Yards
1.	Jonathan Taylor	Indianapolis Colts	1,518
2.	Joe Mixon	Cincinnati Bengals	1,094
3.	Dalvin Cook	Minnesota Vikings	978
4.	Derrick Henry	Tennessee Titans	937
5.	Nick Chubb	Cleveland Browns	926
6.	Najee Harris	Pittsburgh Steelers	891
7.	Ezekiel Elliott	Dallas Cowboys	862
8.	Antonio Gibson	Washington Football T	eam 836
9.	Javonte Williams	Denver Broncos	815
10.	Leonard Fournette	Tampa Bay Buccaneer	rs 812

2020 NFL RUSHING LEADERS

Titans running back **Derrick Henry** won the NFL's 2020 rushing title with 2,027 yards in 2020, outdistancing the next-closest competitor by 470 yards (1,557 by **Dalvin Cook**).

Henry became the first player to lead the NFL in rushing in consecutive seasons since LaDainian Tomlinson in 2006 and 2007. Since the 1970 AFL-NFL merger, Henry is the eighth different player to lead the league in rushing in back-to-back seasons. The list includes Tomlinson, O.J. Simpson (1972-73, 1975-76), Earl Campbell (1978-80), Eric Dickerson (1983-84), Emmitt Smith (1991-93), Barry Sanders (1996-97) and Edgerrin James (1999–2000).

NFL rushing yardage leaders in 2020:

Play	yer	Team	Rushing Yards
1.	Derrick Henry	Tennessee Titans	2,027
2.	Dalvin Cook	Minnesota Vikings	1,557
3.	Jonathan Taylor	Indianapolis Colts	1,169
4.	Aaron Jones	Green Bay Packers	1,104
5.	James Robinson	Jacksonville Jaguars	1,070
6.	David Montgomery	Chicago Bears	1,070
7.	Nick Chubb	Cleveland Browns	1,067
8.	Josh Jacobs	Las Vegas Raiders	1,065
9.	Lamar Jackson	Baltimore Ravens	1,005
10.	Melvin Gordon	Denver Broncos	986

Henry also led the NFL with 17 rushing touchdowns in 2020. The total was tied for the second most in the NFL in a 10-year span (2011-20). In that time, only **LeGarrette Blount** (18 in 2016) had more than Henry, **Todd Gurley** (17 in 2018) and **LeSean McCoy** (17 in 2011).

Duchine

NFL rushing touchdown leaders in 2020:

TennesseeTitans.com/Media

Play	/er	Team I	Rushing TDs
1.	Derrick Henry	Tennessee Titans	17
2.	Alvin Kamara	New Orleans Saints	16
	Dalvin Cook	Minnesota Vikings	16
4.	Josh Jacobs	Las Vegas Raiders	12
	Cam Newton	New England Patriots	12
	Nick Chubb	Cleveland Browns	12
7.	Jonathan Taylor	Indianapolis Colts	11
	Antonio Gibson	Washington Football Te	eam 11
	Kyler Murray	Arizona Cardinals	11
10.	Kenyan Drake	Arizona Cardinals	10

THE 2,000-YARD CLUB

Derrick Henry was the eighth player in NFL history to reach the 2,000-yard rushing mark in a season. His 2,027 yards rank fifth all-time.

All-time NFL single-season rushing leaders:

				Rusning
Pla	yer	Team	Season	Yards
1.	Eric Dickerson	Los Angeles Rams	1984	2,105
2.	Adrian Peterson	Minnesota Vikings	2012	2,097
3.	Jamal Lewis	Baltimore Ravens	2003	2,066
4.	Barry Sanders	Detroit Lions	1997	2,053
5.	Derrick Henry	Tennessee Titans	2020	2,027
6.	Terrell Davis	Denver Broncos	1998	2,008
7.	Chris Johnson	Tennessee Titans	2009	2,006
8.	O.J. Simpson	Buffalo Bills	1973	2,003

SINGLE-GAME FRANCHISE RUSHING

On Jan. 3, 2021, **Derrick Henry** rushed for 250 yards to break his own franchise single-game record. He now owns five of the top eight single-game rushing totals in team annals.

Most rushing yards in a game, franchise history:

		_	-	Rushing
Play	/er	Date	Opponent	Yards
1.	Derrick Henry	1/3/21	at Houston	250
2.	Derrick Henry	12/6/18	Jacksonville	238
3.	Chris Johnson	11/1/09	Jacksonville	228
4.	Eddie George	8/31/97	Oakland	216
	Billy Cannon	12/10/61	at New York	216
6.	Derrick Henry	12/13/20	at Jacksonville	215
7.	Derrick Henry	10/18/20	Houston	212
8.	Derrick Henry	12/29/19	at Houston	211
9.	Earl Campbell	11/16/80	at Chicago	203
	Earl Campbell	10/19/80	Tampa Bay	203

SINGLE-SEASON FRANCHISE RUSHING

Derrick Henry recorded the top rushing season in franchise history with 2,027 rushing yards in 2020. He now owns two of the top five rushing seasons in franchise annals.

In 2019, Henry led the NFL with 1,540 yards, which at the time ranked fourth for a single Titans/Oilers season.

Most rushing yards in a season, franchise history:

Play	/er	Season	Att	Yds	Avg	Long	TD
1.	Derrick Henry	2020	378	2,027	5.4	94t	17
2.	Chris Johnson	2009	358	2,006	5.6	91	14
3.	Earl Campbell	1980	373	1,934	5.2	55	13
4.	Earl Campbell	1979	368	1,697	4.6	61	19
5.	Derrick Henry	2019	303	1,540	5.1	74	16
6.	Eddie George	2000	403	1,509	3.7	35	14
7.	Earl Campbell	1978	302	1,450	4.8	81	13
8.	Eddie George	1997	357	1,399	3.9	30	6
9.	Earl Campbell	1981	361	1,376	3.8	43	10
10.	Eddie George	1996	335	1,368	4.1	76	8

FRANCHISE TOUCHDOWN LEADERS

On Oct. 19, 2021, **Derrick Henry** passed **Eddie George** (64 career rushing touchdowns) for the second-highest total of rushing touchdowns in franchise history. Only **Earl Campbell** (73) has more with the franchise than Henry.

Most career rushing touchdowns in franchise history:

Play	er	Seasons	Rushing TDs
1.	Earl Campbell	1978-1984	73
2.	Derrick Henry	2016-2021	65
3.	Eddie George	1996-2003	64
4.	Chris Johnson	2008-2013	50
5.	Steve McNair	1995-2005	36
6.	Lorenzo White	1988–1994	29
7.	Mike Rozier	1985-1990	27
8.	LenDale White	2006-2009	24
9.	(three tied)		21

Henry ranks third in franchise history in total touchdowns. George ranks first with 74 (64 rushing, 10 receiving), followed by Campbell with 73 (73 rushing) and then Henry.

Most total touchdowns in franchise history:

Opp

			Rush	Rec	Ret	Total
Play	yer	Seasons	TDs	TDs	TDs	TDs
1.	Eddie George	1996-2003	64	10	0	74
2.	Earl Campbell	1978–1984	73	0	0	73
3.	Derrick Henry	2016-2021	65	3	0	68
4.	Chris Johnson	2008-2013	50	8	0	58
5.	Charlie Hennigan	1960-1966	0	51	0	51
6.	Ken Burrough	1971-1981	1	47	0	48
7.	Ernest Givins	1986-1994	1	46	1	48
8.	Drew Hill	1985-1991	0	47	0	47
9.	Haywood Jeffires	1987-1995	0	47	0	47
10.	Derrick Mason	1997-2004	0	37	3	40

HENRY'S CAREER 100-YARD RUSHING GAMES

No. Yds. Avg

1/3/21 at Houston W 34 250 7.4 52t 2 12/6/18 Jacksonville W 17 238 14.0 99t 4 12/13/20 at Jacksonville W 26 215 8.3 47 2 10/18/20 Houston W 22 212 9.6 94t 2 12/29/19 at Houston W 32 211 6.6 53t 3 1/11/20 at Baltimore* W 30 195 6.5 66 0 1/1/19 Kansas City W 23 188 8.2 68t 2 9/19/21 at Seattle W 35 182 5.2 60t 3 1/4/20 at New England* W 34 182 5.4 29 1 1/29/20 at Indianapolis W 27 178 6.6 31 3 12/16/18 at N.Y. Giants W 33 170 5.2 22 2 11/24/19 Jacksonville <
12/13/20 at Jacksonville W 26 215 8.3 47 2 10/18/20 Houston W 22 212 9.6 94t 2 12/29/19 at Houston W 32 211 6.6 53t 3 1/11/20 at Baltimore* W 30 195 6.5 66 0 11/10/19 Kansas City W 23 188 8.2 68t 2 9/19/21 at Seattle W 35 182 5.2 60t 3 1/4/20 at New England* W 34 182 5.4 29 1 11/29/20 at Indianapolis W 27 178 6.6 31 3 12/16/18 at N.Y. Giants W 33 170 5.2 22 2 11/24/19 Jacksonville W 19 159 8.4 74t 2 10/3/21 at N.Y. Jets L 33 157 4.8 22 1 1/6/18 at Kansas City*
10/18/20 Houston W 22 212 9.6 94t 2 12/29/19 at Houston W 32 211 6.6 53t 3 1/11/20 at Baltimore* W 30 195 6.5 66 0 1/1/10/19 Kansas City W 23 188 8.2 68t 2 9/19/21 at Seattle W 35 182 5.2 60t 3 1/4/20 at New England* W 34 182 5.4 29 1 1/2/202 at Indianapolis W 27 178 6.6 31 3 12/16/18 at N.Y. Giants W 33 170 5.2 22 2 1/2/4/19 Jacksonville W 19 159 8.4 74t 2 10/3/21 at N.Y. Jets L 33 157 4.8 22 1 1/6/18 at Kansas City* W <t< td=""></t<>
12/29/19 at Houston W 32 211 6.6 53t 3 1/11/20 at Baltimore* W 30 195 6.5 66 0 11/10/19 Kansas City W 23 188 8.2 68t 2 9/19/21 at Seattle W 35 182 5.2 60t 3 1/4/20 at New England* W 34 182 5.4 29 1 11/29/20 at Indianapolis W 27 178 6.6 31 3 12/16/18 at N.Y. Giants W 33 170 5.2 22 2 11/24/19 Jacksonville W 19 159 8.4 74t 2 10/31/21 at N.Y. Jets L 33 157 4.8 22 1 1/6/18 at Kansas City* W 23 156 6.8 35t 1 12/1/19 at Indianapolis W 26 149 5.7 34 1 12/20/20 Detroit W 24 147 6.1 33 1 10/18/21 Buffalo W 20 143 7.2 76t
1/11/20 at Baltimore* W 30 195 6.5 66 0 11/10/19 Kansas City W 23 188 8.2 68t 2 9/19/21 at Seattle W 35 182 5.2 60t 3 1/4/20 at New England* W 34 182 5.4 29 1 11/29/20 at Indianapolis W 27 178 6.6 31 3 12/16/18 at N.Y. Giants W 33 170 5.2 22 2 11/24/19 Jacksonville W 19 159 8.4 74t 2 10/31/21 at N.Y. Jets L 33 157 4.8 22 1 1/6/18 at Kansas City* W 23 156 6.8 35t 1 12/21/19 at Indianapolis W 26 149 5.7 34 1 12/20/20 Detroit W 24 147 6.1 33 1 10/18/21 Buffalo W 20 143 7.2 76t 3 11/22/20 at Baltimore W 28 133 4.8 29t
11/10/19 Kansas City W 23 188 8.2 68t 2 9/19/21 at Seattle W 35 182 5.2 60t 3 1/4/20 at New England* W 34 182 5.4 29 1 11/29/20 at Indianapolis W 27 178 6.6 31 3 12/16/18 at N.Y. Giants W 33 170 5.2 22 2 11/24/19 Jacksonville W 19 159 8.4 74t 2 10/3/21 at N.Y. Jets L 33 157 4.8 22 1 1/6/18 at Kansas City* W 23 156 6.8 35t 1 12/11/19 at Indianapolis W 26 149 5.7 34 1 12/20/20 Detroit W 24 147 6.1 33 1 10/18/21 Buffalo W 20 143 7.2 76t 3 11/22/20 at Baltimore W 28 133 4.8 29t 1 10/16/17 Indianapolis W 19 131 6.9 72t
9/19/21 at Seattle W 35 182 5.2 60t 3 1/4/20 at New England* W 34 182 5.4 29 1 11/29/20 at Indianapolis W 27 178 6.6 31 3 12/16/18 at N.Y. Giants W 33 170 5.2 22 2 11/24/19 Jacksonville W 19 159 8.4 74t 2 10/3/21 at N.Y. Jets L 33 157 4.8 22 1 1/6/18 at Kansas City* W 23 156 6.8 35t 1 12/11/19 at Indianapolis W 26 149 5.7 34 1 12/20/20 Detroit W 24 147 6.1 33 1 10/18/21 Buffalo W 20 143 7.2 76t 3 11/22/20 at Baltimore W 28 133 4.8 29t 1 10/16/17 Indianapolis W 19 131 6.9 72t 1
1/4/20 at New England* W 34 182 5.4 29 1 11/29/20 at Indianapolis W 27 178 6.6 31 3 12/16/18 at N.Y. Giants W 33 170 5.2 22 2 11/24/19 Jacksonville W 19 159 8.4 74t 2 10/3/21 at N.Y. Jets L 33 157 4.8 22 1 1/6/18 at Kansas City* W 23 156 6.8 35t 1 12/1/19 at Indianapolis W 26 149 5.7 34 1 12/20/20 Detroit W 24 147 6.1 33 1 10/18/21 Buffalo W 20 143 7.2 76t 3 11/22/20 at Baltimore W 28 133 4.8 29t 1 10/16/17 Indianapolis W 19 131 6.9 72t 1
1/4/20 at New England* W 34 182 5.4 29 1 11/29/20 at Indianapolis W 27 178 6.6 31 3 12/16/18 at N.Y. Giants W 33 170 5.2 22 2 11/24/19 Jacksonville W 19 159 8.4 74t 2 10/3/21 at N.Y. Jets L 33 157 4.8 22 1 1/6/18 at Kansas City* W 23 156 6.8 35t 1 12/1/19 at Indianapolis W 26 149 5.7 34 1 12/20/20 Detroit W 24 147 6.1 33 1 10/18/21 Buffalo W 20 143 7.2 76t 3 11/22/20 at Baltimore W 28 133 4.8 29t 1 10/16/17 Indianapolis W 19 131 6.9 72t 1
11/29/20 at Indianapolis W 27 178 6.6 31 3 12/16/18 at N.Y. Giants W 33 170 5.2 22 2 11/24/19 Jacksonville W 19 159 8.4 74t 2 10/3/21 at N.Y. Jets L 33 157 4.8 22 1 1/6/18 at Kansas City* W 23 156 6.8 35t 1 12/1/19 at Indianapolis W 26 149 5.7 34 1 12/20/20 Detroit W 24 147 6.1 33 1 10/18/21 Buffalo W 20 143 7.2 76t 3 11/22/20 at Baltimore W 28 133 4.8 29t 1 10/16/17 Indianapolis W 19 131 6.9 72t 1
11/24/19 Jacksonville W 19 159 8.4 74t 2 10/3/21 at N.Y. Jets L 33 157 4.8 22 1 1/6/18 at Kansas City* W 23 156 6.8 35t 1 12/1/19 at Indianapolis W 26 149 5.7 34 1 12/20/20 Detroit W 24 147 6.1 33 1 10/18/21 Buffalo W 20 143 7.2 76t 3 11/22/20 at Baltimore W 28 133 4.8 29t 1 10/16/17 Indianapolis W 19 131 6.9 72t 1
11/24/19 Jacksonville W 19 159 8.4 74t 2 10/3/21 at N.Y. Jets L 33 157 4.8 22 1 1/6/18 at Kansas City* W 23 156 6.8 35t 1 12/1/19 at Indianapolis W 26 149 5.7 34 1 12/20/20 Detroit W 24 147 6.1 33 1 10/18/21 Buffalo W 20 143 7.2 76t 3 11/22/20 at Baltimore W 28 133 4.8 29t 1 10/16/17 Indianapolis W 19 131 6.9 72t 1
1/6/18 at Kansas City* W 23 156 6.8 35t 1 12/1/19 at Indianapolis W 26 149 5.7 34 1 12/20/20 Detroit W 24 147 6.1 33 1 10/18/21 Buffalo W 20 143 7.2 76t 3 11/22/20 at Baltimore W 28 133 4.8 29t 1 10/16/17 Indianapolis W 19 131 6.9 72t 1
12/1/19 at Indianapolis W 26 149 5.7 34 1 12/20/20 Detroit W 24 147 6.1 33 1 10/18/21 Buffalo W 20 143 7.2 76t 3 11/22/20 at Baltimore W 28 133 4.8 29t 1 10/16/17 Indianapolis W 19 131 6.9 72t 1
12/1/19 at Indianapolis W 26 149 5.7 34 1 12/20/20 Detroit W 24 147 6.1 33 1 10/18/21 Buffalo W 20 143 7.2 76t 3 11/22/20 at Baltimore W 28 133 4.8 29t 1 10/16/17 Indianapolis W 19 131 6.9 72t 1
10/18/21 Buffalo W 20 143 7.2 76t 3 11/22/20 at Baltimore W 28 133 4.8 29t 1 10/16/17 Indianapolis W 19 131 6.9 72t 1
11/22/20 at Baltimore W 28 133 4.8 29t 1 10/16/17 Indianapolis W 19 131 6.9 72t 1
11/22/20 at Baltimore W 28 133 4.8 29t 1 10/16/17 Indianapolis W 19 131 6.9 72t 1
10/10/21 at Jacksonville W 29 130 4.5 15 3
9/27/20 at Minnesota W 26 119 4.6 16 2
9/14/20 at Denver W 31 116 3.7 13 0
9/26/21 Indianapolis W 28 113 4.0 19 0
11/1/20 at Cincinnati L 18 112 6.2 21 1
12/3/17 Houston W 11 109 9.9 75t 1
11/12/20 Indianapolis L 19 103 5.4 20 0
12/8/19 at Oakland W 18 103 5.7 24 2
9/29/19 at Atlanta W 27 100 3.7 16 0

^{*} Playoffs

Page 50

1,000 RUSH YARDS/12 TOUCHDOWNS

TennesseeTitans.com/Media

Titans running back Derrick Henry rushed for 2,027 yards and 17 touchdowns in 2020. The performance came after he produced 1,059 rushing yards and 12 rushing touchdowns in 2018, followed by 1,540 rushing yards and 16 rushing touchdowns in 2019.

Henry became the first NFL player since LaDainian Tomlinson (2002-07) and the ninth player in NFL history to record at least three consecutive seasons in which he rushed for at least 1,000 yards and 12 touchdowns.

Players in NFL history with 1,000 rushing yards and 12 rushing touchdowns in three consecutive seasons:

Player	Team	Seasons	Total	
Derrick Henry	Tennessee	2018-2020	3	
LaDainian Tomlinson	San Diego	2002-2007	6	
Rudi Johnson	Cincinnati	2004-2006	3	
Shaun Alexander	Seattle	2001-2005	5	
Terrell Davis	Denver	1996-1998	3	
Emmitt Smith	Dallas	1994-1996	3	
Barry Sanders	Detroit	1989-1991	3	
Eric Dickerson	L.A. Rams	1983-1985	3	
Earl Campbell	Houston	1978-1980	3	

SINGLE-SEASON RUSHING TDS, TEAM HISTORY

Derrick Henry's 17 rushing touchdowns in 2020 gave him the secondhighest single-season total in team history. Only Earl Campbell—with 19 rushing touchdowns in 1979—had more.

Most rushing touchdowns in a season, franchise history:

Play	/er	Season	Rushing TDs
1.	Earl Campbell	1979	19
2.	Derrick Henry	2020	17
3.	Derrick Henry	2019	16
4.	LenDale White	2008	15
5.	Eddie George	2000	14
	Chris Johnson	2009	14
7.	Earl Campbell	1978	13
	Earl Campbell	1980	13
9.	Derrick Henry	2018	12
	Earl Campbell	1983	12
	Eddie George	2002	12

FRANCHISE ALL-TIME RUSHING LEADERS

On Sept. 27, 2020, Titans running back Derrick Henry passed Lorenzo White (4,079 career rushing yards) for fourth place on the franchise's all-time rushing list. Henry trails only Eddie George (10,009), Earl Campbell (8,574) and Chris Johnson (7,965) on the list.

Franchise all-time rushing leaders:

Play	yer	Seasons	Rushing Yards
1.	Eddie George	1996-2003	10,009
2.	Earl Campbell	1978-1984	8,574
3.	Chris Johnson	2008-2013	7,965
4.	Derrick Henry	2016-2021	6,797
5.	Lorenzo White	1988-1994	4,079
6.	Hoyle Granger	1966-1970,1972	3,514
7.	Steve McNair (QB)	1995-2005	3,439
8.	Mike Rozier	1985-1990	3,426
9.	Charles Tolar	1960-1966	3,277
10.	Ronnie Coleman	1974-1981	2,769

300 CARRIES/15 TOUCHDOWNS/5.0 AVG

Derrick Henry won the NFL's rushing title with 303 carries for 1,540 yards and 16 touchdowns in 2019. He followed in 2020 with 378 carries for 2,027 yards and 17 touchdowns.

He became the first player in NFL history to produce multiple seasons with a minimum of 300 rushing attempts, a rushing average of at least 5.0 yards per carry and a minimum of 15 rushing touchdowns

The only other players to do so once in their careers are O.J. Simpson (1975), Terrell Davis (1998), Priest Holmes (2002), Ahman Green (2003), Larry Johnson (2005), Shaun Alexander (2005), LaDainian Tomlinson (2016), Ezekiel Elliott (2016) and Dalvin Cook (2020).

Individual seasons in NFL history with a minimum of 300 rushing attempts, 15 rushing touchdowns and a 5.0 rushing average in a single season:

Player	Team	Season	Att	Yards	Avg	TD
Derrick Henry	Tennessee	2020	378	2,027	5.4	17
Dalvin Cook	Minnesota	2020	312	1,557	5.0	16
Derrick Henry	Tennessee	2019	303	1,540	5.1	16
Ezekiel Elliott	Dallas	2016	322	1,631	5.1	15
LaDainian Tomlinson	San Diego	2006	348	1,815	5.2	28
Shaun Alexander	Seattle	2005	370	1,880	5.1	27
Larry Johnson	Kansas City	2005	336	1,750	5.2	20
Ahman Green	Green Bay	2003	355	1,883	5.3	15
Priest Holmes	Kansas City	2002	313	1,615	5.2	21
Terrell Davis	Denver	1998	392	2,008	5.1	21
O.J. Simpson	Buffalo	1975	329	1,817	5.5	16

CONSECUTIVE 100-YARD ROAD GAMES

Titans running back Derrick Henry recorded 149 rushing yards at Indianapolis on Dec. 1, 2019. Over the course of the next year, he registered at least 100 rushing yards in eight more consecutive regular season road games, increasing his streak to nine games before it ended with a 98-yard effort at Green Bay on Dec. 27, 2020.

In NFL history, Henry's streak is the second-longest continuous stretch of its kind. Detroit's Barry Sanders had 10 road games in a row with 100plus yards from 1996 to 1997.

Most consecutive road games with at least 100 rushing yards in NFL

Play	/er	Team	Dates	Games
1.	Barry Sanders	Detroit	11/24/1996-12/14/1997	10
2.	Derrick Henry	Tennessee	12/1/2019-12/13/2020	9
3.	Chris Johnson	Tennessee	10/18/2009-10/18/2010	8
4.	Marcus Allen	L.A. Raiders	11/3/1985–9/14/1986	7
5.	Arian Foster	Houston	12/22/2011-11/22/2012	6
	Gerald Riggs	Atlanta	10/13/1985-12/22/1985	6
	DeMarco Murray	Dallas	9/14/2014-12/4/2014	6

2018-21 RUSHING TOUCHDOWN LEADERS

Since Derrick Henry became the team's primary ball carrier in 2018, he has the most rushing touchdowns in the NFL.

NFL leaders in rushing touchdowns from 2018 to 2021:

Pla	yer	Rushing Touchdowns	
1.	Derrick Henry	55	
2.	Alvin Kamara	39	
3.	Aaron Jones	37	
	Dalvin Cook	37	
5.	Nick Chubb	34	
6.	Ezekiel Elliott	33	
7.	Josh Allen	29	
	Todd Gurley	29	
9.	Jonathan Taylor	28	
	Joe Mixon	28	
	Christian McCaffrey	28	

DERRICK HENRY IN 2020

- Led the NFL and set a franchise record with 2,027 rushing yards in 2020, becoming the eighth player in league annals to rush for at least 2,000 yards in a season. His 2,027 rushing yards gave him the fifth-highest total in NFL history behind Eric Dickerson's 2,105 (1984), Adrian Peterson's 2,097 (2012), Jamal Lewis' 2,066 (2003) and Barry Sanders' 2,053 (1997). Henry broke Chris Johnson's franchise mark of 2,006 rushing yards in 2009.
- Named the <u>Associated Press NFL Offensive Player of the Year</u> and was named to his second consecutive Pro Bowl. He won his second consecutive FedEx Ground Player of the Year Award and added first-team AP All-Pro honors. Additionally, he earned first-team All-Pro honors from Pro Football Focus, Pro Football Writers of America and Sporting News and was the 101 Awards AFC Offensive Player of the Year.
- Became the first player since LaDainian Tomlinson (2006-07) to lead the NFL in rushing yards in consecutive seasons. Henry previously led the league in 2019 with 1,540 rushing yards.
- Became the <u>fifth all-time NFL player to lead the NFL in rushing yards</u>, <u>attempts and rushing touchdowns in consecutive seasons</u>. It is a feat that had not been attained since Cleveland's Leroy Kelly did it from 1967 to 1968. The only other players to achieve it are Jim Brown (1958-59), Steve Van Buren (1947-49) and Bill Paschal (1943-44).
- Established a single-game franchise record with 250 rushing yards on Jan. 3 at Houston. He broke his own club record of 238 rushing yards, established against the Jacksonville Jaguars on Dec. 6, 2018. Henry's 250 rushing yards tied for the 13th-best single-game total in the NFL since 1948.
- Became the first player in NFL history with five career games with at least 200 rushing vards and two rushing touchdowns.
- Became the fourth player in NFL history with at least <u>five career 200-yard rushing games</u>, joining **O.J. Simpson** (six), **Adrian Peterson** (six) and **Tiki Barber** (five).
- Set a career high with <u>17 rushing touchdowns in 2020</u>, finishing with the second-best total in franchise history behind **Earl Campbell's** 19 rushing touchdowns in 1979.
- Finished the 2020 season with 1.221 rushing yards in road games, the most by any NFL running back since 1948. The previous high was held by **Eric Dickerson**, who had 1,087 rushing yards in road games for the Los Angeles Rams in 1984.





- Dating back to 2019, he had a streak of <u>nine consecutive road games with at least 100 rushing yards</u>, passing **Chris Johnson** (eight games from 2009-10) for the second-longest such streak in NFL history behind only Barry Sanders' 10-game road streak from 1996-97).
- Became the fifth player in NFL history with three 200-yard rushing games in a season, joining Earl Campbell (four in 1980), O.J. Simpson (1973), Tiki Barber (2005) and Jay Ajayi (2016).
- Became the first NFL player since **LaDainian Tomlinson** (2002-07) and the ninth player in NFL history to record <u>at least three consecutive seasons in which he rushed for at least 1,000 yards and 12 touchdowns.</u>
- Finished the season with <u>2.141 scrimmage yards</u> (2,027 rushing and 114 receiving), which ranks second in franchise history behind **Chris Johnson's** 2,509 scrimmage yards in 2009.
- Registered 10 games in 2020 with at least 100 rushing yards to tie Earl Campbell (1980) for the third-most in franchise history. Only Campbell in 1979 (11) and Chris Johnson in 2009 (12) had more 100-yard rushing games in a Titans/Oilers season than Henry. Henry's 10 100-yard games in 2020 were the most in the NFL since Dallas running back DeMarco Murray had 12 in 2014.
- Became the NFL's <u>first player to rush for at least 175 and two touchdowns four times in a season</u>.
- Joined Terrell Davis (1997-98), Shaun Alexander (2004-05) and Larry Johnson (2005-06) as the only players in NFL history to rush for 1,500 yards and 15 touchdowns in two consecutive seasons.
 - Established a streak of 20 consecutive games in the regular season and playoffs with at least 18 rushing attempts, the second-longest streak of its kind in the NFL since 1948. The only player with more consecutive 18-carry games in the regular season and postseason was **Emmitt Smith**, whose streak was 23 games with the Dallas Cowboys from 1995 to 1996.
- Became the <u>first player in NFL history to produce more than one overtime touchdown run in a season</u>. He joined **LaDainian Tomlinson** as the NFL's only players with multiple career touchdown runs in overtime. Tomlinson had three during his career.
- Joined Bo Jackson, Ahman Green, Chris Johnson and Lamar Miller as the only NFL players to record two career rushing touchdowns of at least 90 yards. Henry joined Miller (two 97-yard touchdown runs) as the only players to ever record multiple touchdown runs of at least 94 yards.

RUSHING IN THE FOURTH QUARTER

Since 2017, running back **Derrick Henry** has accumulated more rushing yards in the fourth quarter than any other NFL running back, including a league-high 523 fourth-quarter rushing yards in 2020.

Most fourth-quarter rushing yards from 2017–2021:

Pla	yer	Att	Yds	Avg	TD	
1.	Derrick Henry	337	1,813	5.4	16	
2.	Ezekiel Elliott	283	1,259	4.5	11	
3.	Nick Chubb	194	1,250	6.4	11	
4.	Joe Mixon	237	983	4.2	12	
5.	Dalvin Cook	205	950	4.6	10	
6.	Alvin Kamara	223	936	4.2	12	
7.	Todd Gurley	187	879	4.7	8	
8.	Aaron Jones	173	877	5.1	7	
9.	Gus Edwards	136	743	5.5	1	
10.	Austin Ekeler	162	708	4.4	10	

ACTIVE RUSHING AVERAGE LEADERS BY RBS

Among all active NFL running backs, Henry ranks third in career rushing average.

Best career rushing average among all active NFL running backs (minimum 750 career attempts):

Play	yer	Rushing Average	
1.	Nick Chubb	5.29	
2.	Aaron Jones	5.01	
3.	Derrick Henry	4.85	
4.	Dalvin Cook	4.80	
5.	Alvin Kamara	4.68	
6.	Christian McCaffrey	4.59	
7.	Chris Carson	4.55	
8.	Mark Ingram	4.51	
9.	Ezekiel Elliott	4.49	
10.	Jordan Howard	4.33	

65+ YARD SCRIMMAGE TOUCHDOWNS

Since the beginning of the 2017 campaign, **Derrick Henry** has scored nine total touchdowns—seven rushing and two receiving—that went for 65 yards or more. He leads the NFL in that time period.

Most scrimmage touchdowns of 65-plus yards, 2017-21:

65+ Yard Scrimmage			
Play	yer To	uchdowns	
1.	Derrick Henry	9	
2.	Tyreek Hill	7	
3.	A.J. Brown	4	
	Robby Anderson	4	
	Saquon Barkley	4	
	Kenyan Drake	4	
	JuJu Smith-Schuster	4	
	Marquez Valdes-Scantling	4	
9.	(several tied)	3	

Derrick Henry's career scrimmage touchdowns of 65-plus yards:

Date	Opponent	Rush/Rec	Yards	
Dec. 6, 2018	Jacksonville	Rushing	99	
Oct. 18, 2020	Houston	Rushing	94	
Oct. 18, 2021	Buffalo	Rushing	76	
Sept. 9, 2019	at Cleveland	Receiving	75	
Dec. 3, 2017	Houston	Rushing	75	
Nov. 24, 2019	Jacksonville	Rushing	74	
Oct. 16, 2017	Indianapolis	Rushing	72	
Nov. 10, 2019	Kansas City	Rushing	68	
Dec. 31, 2017	Jacksonville	Receiving	66	

RUSHING TDS OF 50+ YARDS

Page 52

Since he entered the NFL as a second-round draft pick in 2016, **Derrick Henry** has had a league-high 11 touchdown runs of at least 50 yards.

Chris Johnson (11) and **DeMarco Murray** (two) are the only other Tennessee players in the "Titans era" (1999–present) with more than one total rushing touchdown of at least 50 yards.

Most rushing touchdowns of 50 yards or more from 2016-2021:

Pla	yer	Rushing TDs	
1.	Derrick Henry	11	
2.	Saquon Barkley	6	
3.	Nick Chubb	5	
4.	Kenyan Drake	4	
5.	Isaiah Crowell	3	
	Aaron Jones	3	
	Christian McCaffrey	3	
	Miles Sanders	3	
	Jonathan Taylor	3	
9.	(several tied)	2	

RUSHING YARDS SINCE WEEK 14 OF 2018

Since Dec. 6, 2018, when **Derrick Henry** set a then-franchise record with 238 rushing yards in a game against Jacksonville, he has been the NFL's rushing leader. He has over 1,000 yards more than any other player since that time.

NFL rushing yards leaders since Week 14 of 2018:

Play	yer	Rushing Yards	
1.	Derrick Henry	5,089	
2.	Dalvin Cook	3,973	
3.	Nick Chubb	3,789	
4.	Ezekiel Elliott	3,483	
5.	Lamar Jackson	3,269	
6.	Joe Mixon	3,072	
7.	Aaron Jones	2,931	
8.	Josh Jacobs	2,711	
9.	Jonathan Taylor	2,687	
10.	Chris Carson	2,590	



FIVE CONSEC. TEAM GAMES WITH RUSHING TD

Derrick Henry recorded a streak in 2020 of at least one rushing touchdown in five consecutive team games. It was his second such streak in as many seasons and tied for the longest such streak in franchise history. **DeMarco Murray** (2016) and **Earl Campbell** (twice—1979 and 1983) are the only other franchise players with five consecutive team games with a rushing touchdown.

Most consecutive team games with a rushing touchdown, franchise history:

			Consec. Team Games	
Player		Season	with a Rushing TD	
1.	Derrick Henry	2020	5	
	Derrick Henry	2019	5	
	DeMarco Murray	2016	5	
	Earl Campbell	1983	5	
	Earl Campbell	1979	5	
6.	(eight tied)		4	

2019 NFL RUSHING LEADERS

Titans running back **Derrick Henry** claimed the NFL's 2019 rushing title with 1,540 yards on 303 carries (5.1 avg.). The next-closest finisher was Cleveland's **Nick Chubb**, who had 1,494 rushing yards.

Henry joined **Billy Cannon** (AFL, 1961), **Earl Campbell** (1978-80) and **Chris Johnson** (2009) as the only running backs in franchise history to lead their respective leagues in rushing.

NFL rushing leaders in 2019:

Player		Team	Rushing Yards
1.	Derrick Henry	Tennessee Titans	1,540
2.	Nick Chubb	Cleveland Browns	1,494
3.	Christian McCaffrey	Carolina Panthers	1,387
4.	Ezekiel Elliott	Dallas Cowboys	1,357
5.	Chris Carson	Seattle Seahawks	1,230
6.	Lamar Jackson	Baltimore Ravens	1,206
7.	Leonard Fournette	Jacksonville Jaguars	1,152
8.	Josh Jacobs	Oakland Raiders	1,150
9.	Joe Mixon	Cincinnati Bengals	1,137
10.	Dalvin Cook	Minnesota Vikings	1,135

2019 TOUCHDOWN LEADERS

Titans running back **Derrick Henry** tied Green Bay's **Aaron Jones** for the NFL lead with 16 rushing touchdowns in 2019.

Additionally, Henry ranked third in the NFL with 18 total touchdowns behind Carolina's **Christian McCaffrey** and Jones, who each scored 19 total touchdowns.

NFL leaders in rushing touchdowns in 2019:

Play	/er	Team	Rushing TDs
1.	Derrick Henry	Tennessee Titans	16
	Aaron Jones	Green Bay Packers	16
3.	Christian McCaffrey	Carolina Panthers	15
4.	Dalvin Cook	Minnesota Vikings	13
5.	Todd Gurley	Los Angeles Rams	12
	Ezekiel Elliott	Dallas Cowboys	12

NFL leaders in total touchdowns in 2019:

Play	er	Team	Total TDs
1.	Christian McCaffrey	Carolina Panthers	19
	Aaron Jones	Green Bay Packers	19
3.	Derrick Henry	Tennessee Titans	18
4.	Mark Ingram	Baltimore Ravens	15
5.	Ezekiel Elliott	Dallas Cowboys	14
	Todd Gurley	Los Angeles Rams	14

3 CONSEC. GAMES W/ 200 SCRIMMAGE YDS

From the final week of the 2019 regular season (Dec. 29 at Houston) through the Titans' first two playoff games (Jan. 4 at New England and Jan. 11 at Baltimore), **Derrick Henry** became the **first player in NFL history to rush for at least 180 yards in three consecutive regular season or postseason games**.

He also became only the third player since the 1970 NFL-AFL merger to have 200 scrimmage yards in three consecutive games. The other two players to accomplish the feat were Chicago Bears running back **Walter Payton** (1977) and Pittsburgh Steelers running back **Le'Veon Bell** (2014).

During the 2019 regular season and playoffs, Henry and Carolina Panthers running back **Christian McCaffrey** (two) were the only two players with multiple 200-yard scrimmage games. Together they accounted for five of the 14 such individual performances.

Most consecutive games with at least 200 scrimmage yards in the regular season and/or postseason, 1970–present:

Pla	yer	Team	Dates	Games
1.	Derrick Henry	Tennessee	Dec. 29, 2019-Jan. 11, 2020	3
	Le'Veon Bell	Pittsburgh	Nov. 17-Dec. 7, 2014	3
	Walter Payton	Chicago	Nov. 13-Nov. 24, 1977	3
4.	(several tied)	Ü		2

2018 NFL RUSHING LEADERS

Derrick Henry recorded 215 carries in 2018 for 1,059 yards. He ranked second in the AFC in rushing yardage behind Cincinnati's **Joe Mixon** (1,168) and ranked seventh overall in the NFL.

NFL rushing leaders in 2018 (rushing yards):

Play	ver er	Team	Rushing Yards
1.	Ezekiel Elliott	Dallas Cowboys	1,434
2.	Saquon Barkley	New York Giants	1,307
3.	Todd Gurley	Los Angeles Rams	1,251
4.	Joe Mixon	Cincinnati Bengals	1,168
5.	Chris Carson	Seattle Seahawks	1,151
6.	Christian McCaffrey	Carolina Panthers	1,098
7.	Derrick Henry	Tennessee Titans	1,059
8.	Adrian Peterson	Washington Redskins	1,042
9.	Phillip Lindsay	Denver Broncos	1,037
10.	Nick Chubb	Cleveland Browns	996

2018 RUSHING TOUCHDOWN LEADERS

Derrick Henry's scored a career-high 12 rushing touchdowns in 2018. He tied for the third-highest rushing touchdown total in the NFL.

Henry became the first Titans player with 12 rushing touchdowns in a season since **Chris Johnson** had 14 rushing touchdowns in 2009.

Most rushing touchdowns in 2018:

Play	yer	Team	Rushing TDs	
1.	Todd Gurley	Los Angeles Rams	17	
2.	Alvin Kamara	New Orleans Saints	14	
3.	Derrick Henry	Tennessee Titans	12	
4.	James Conner	Pittsburgh Steelers	12	
5.	Saquon Barkley	New York Giants	11	
6.	Melvin Gordon	Los Angeles Chargers	10	
7.	Phillip Lindsay	Denver Broncos	9	
8.	Chris Carson	Seattle Seahawks	9	
9.	Marlon Mack	Indianapolis Colts	9	
10.	Jordan Howard	Chicago Bears	9	

Page 54

DECEMBER TO REMEMBER

TennesseeTitans.com/Media

In five games in the month of December 2018, Derrick Henry's rushing totals included 97 carries for 625 yards and eight touchdowns. His 625 yards were the most by any NFL player in any calendar month in 2018.

Additionally, Henry authored one of only four calendar months for the franchise since 1970 in which a player rushed for at least 600 yards. Chris Johnson (800 rushing yards in November 2009) and Earl Campbell (633 in October 1980; 662 in November 1980) were the organization's only other players to accomplish the feat in that timespan.

Henry's December rushing totals included 40 yards against the New York Jets (Dec. 2), a franchise-record 238 yards against the Jacksonville Jaguars (Dec. 6), 170 yards at the New York Giants (Dec. 16), 84 yards against the Washington Redskins (Dec. 22) and 93 yards against the Indianapolis Colts (Dec. 30).

For his efforts, Henry was named AFC Offensive Player of the Month.

Titans/Oilers with 500 rushing yards in any calendar month from 1970-2021 (includes playoffs):

Play	/er	Season	Month	Rushing Yards
1.	Chris Johnson	2009	November	800
2.	Earl Campbell	1980	November	662
3.	Earl Campbell	1980	October	633
4.	Derrick Henry	2018	December	625
5.	Derrick Henry	2020	November	594
6.	Derrick Henry	2021	October	584
7.	Earl Campbell	1979	September	569
8.	Derrick Henry	2019	December	549
9.	Eddie George	2000	October	548
10.	Earl Campbell	1979	November	534
11.	Derrick Henry	2020	December	520
12.	DeMarco Murray	2016	October	511
13.	Earl Campbell	1981	October	510
8. 9. 10. 11. 12.	Derrick Henry Eddie George Earl Campbell Derrick Henry DeMarco Murray	2019 2000 1979 2020 2016	December October November December October	549 548 534 520 511

RUSHING YARDS IN A TWO-GAME SPAN

Following a franchise-record 238 rushing yards against the Jacksonville Jaguars on Dec. 6, 2018, Derrick Henry then totaled 170 rushing yards at the New York Giants on Dec. 16 to give him a franchise record of 408 rushing yards in a two-game span.

The previous record of 405 rushing yards in two games was set by Earl Campbell in 1980, when Campbell posted 203 yards against Tampa Bay (Oct. 19) and 202 yards against Cincinnati (Oct. 26).

Most total rushing yards in two consecutive games, franchise history:

Player	Game 1	Yds	Game 2	Yds	Total
Derrick Henry	12/6/18 vs. Jax	238	12/16/18 at NYG	170	408
Earl Campbell	10/19/80 vs. TB	203	10/26/80 vs. Cin	202	405

RECORD-SETTING NIGHT

On Dec. 6, 2018, Derrick Henry had one of the most memorable rushing performances in NFL history on Thursday Night Football. He rushed for a then-team-record 238 yards and four touchdowns (tied franchise record), including a 99-yard touchdown run.

WATCH: Highlights from Derrick Henry's performance on 12/6/18

Henry's 238 rushing yards set a new franchise record, breaking Chris Johnson's mark of 228 yards against the Jaguars on Nov. 1, 2009. It was the highest single-game rushing total in the NFL in 2018 and the league's highest total since Doug Martin's 251 rushing yards for the Tampa Bay Buccaneers against the Oakland Raiders on Nov. 4, 2012.

Henry later broke his own record with 250 rushing yard at Houston on Jan. 3, 2021 to take possession of five of the top eight single-game rushing totals in team annals.

Most rushing yards in a game, franchise history:

				r	tusning	
I	Play	/er	Date	Opponent	Yards	
-	1.	Derrick Henry	1/3/21	at Houston	250	
2	2.	Derrick Henry	12/6/18	Jacksonville	238	
3	3.	Chris Johnson	11/1/09	Jacksonville	228	
4	4.	Eddie George	8/31/97	Oakland	216	
		Billy Cannon	12/10/61	at New York	216	
(ô.	Derrick Henry	12/13/20	at Jacksonville	215	
7	7.	Derrick Henry	10/18/20	Houston	212	
8	3.	Derrick Henry	12/29/19	at Houston	211	
ç	9.	Earl Campbell	11/16/80	at Chicago	203	
		Earl Campbell	10/19/80	Tampa Bay	203	

In the second quarter, Henry took a handoff from Marcus Mariota inside his own one-yard line and raced 99 yards for a touchdown. It was the second 99-yard run in NFL history, tying Tony Dorsett's record-setting touchdown run for the Dallas Cowboys against the Minnesota Vikings on Jan. 3, 1983. It was also the team record, topping Johnson's 94-yard touchdown run against the New York Jets on Dec. 17, 2012. The only other runs in franchise history of at least 90 yards were Johnson's 91-yard rush against the Houston Texans on Sept. 20, 2009 and a 91-yarder by Sid Blanks against the Jets on Dec. 13, 1964.

Henry's 99-yard touchdown run tied for the longest scrimmage play in NFL history. It was the 15th such play, including his and Dorsett's runs and 13 passing plays. The last 99-yard scrimmage play before Henry's was New York Giants wide receiver Victor Cruz's 99-yard reception from Eli Manning against the New York Jets on Dec. 24, 2011.

Longest runs from scrimmage in NFL history:

					Rushing
Player		Team	Date	Opponent	Yards
1.	Derrick Henry	Tennessee	12/6/18	Jacksonville	99t
	Tony Dorsett	Dallas	1/3/83	Minnesota	99t
3.	Ronald Jones	Tampa Bay	11/15/20	Carolina	98t
	Ahman Green	Green Bay	12/28/03	Denver	98t
5.	Lamar Miller	Houston	11/26/18	Tennessee	97t
	Lamar Miller	Miami	12/28/14	N.Y. Jets	97t
	Andy Uram	Green Bay	10/8/39	Chi. Cardinals	97t
	Bob Gage	Pittsburgh	12/4/49	Chi. Bears	97t

Henry scored on a three-yard run in the first quarter, a 99-yard run in the second quarter, a 16-yard run in the third quarter, and finally a 54yard run in the third quarter. He tied the franchise record and became the third player in franchise history to rush for four touchdowns in a game, joining Earl Campbell (against Miami on Nov. 20, 1978) and Lorenzo White (against Cleveland on Dec. 9, 1990).

The only franchise player with more overall touchdowns in a game than Henry was Oilers running back Billy Cannon, who had five total touchdowns (three rushing, two receiving) at the New York Titans on Dec. 10, 1961. Henry became the first NFL player with four rushing touchdowns in a game since New England Patriots running back Jonas Gray at Indianapolis on Nov. 16, 2014.

Most rushing touchdowns in a game, franchise history:

				Rusillig	
Player		Date Opponent		Touchdowns	
1.	Derrick Henry	12/6/18	Jacksonville	4	
	Lorenzo White	12/9/90	Cleveland	4	
	Earl Campbell	11/20/78	Miami	4	
4.	(several tied)			3	

Additionally, Henry's rushing performance against the Jaguars accomplished the following:

- > He became the ninth NFL player since 1975 with at least one 90-yard run and at least one 60-yard reception in his career. The others were Tony Dorsett, Garrison Hearst, Tiki Barber, Chris Johnson, Jamaal Charles, Herschel Walker, Warrick Dunn and Adrian Peterson.
- ➤ Henry became the seventh NFL player since the 1970 AFL-NFL merger with at least four rushing touchdowns and at least 200 rushing yards in a game, joining Clinton Portis, Barry Sanders, Doug Martin, Jonas Gray, Mike Anderson and Corey Dillon. Henry became the first to accomplish the feat in fewer than 20 carries (17).
- > He matched former Titans running back Chris Johnson as the only players in NFL history with a rushing touchdown of at least 90 yards and a rushing touchdown of at least 50 yards in the same game. Johnson

accomplished the feat against the Houston Texans on Sept. 20, 2009.

- ➤ His 24 points tied for the fourth-highest single-game total in franchise history, trailing only Billy Cannon (30 on Dec. 10, 1961), Rob Bironas (26 on Oct. 21, 2007) and George Blanda (26 on Sept. 18, 1960). Earl Campbell (Nov. 20, 1978) and Lorenzo White (Dec. 9, 1990) also had 24 points on four touchdowns in a single game.
- ➤ His 238 rushing yards and four rushing touchdowns were each the most in any Thursday Night Football game in history.

RUSHING YARDS IN A SINGLE POSTSEASON

Derrick Henry accumulated 446 rushing yards during the 2019 playoffs. He had 182 yards on 34 carries in the wild card round at New England, followed by 195 yards on 30 attempts in the divisional round at Baltimore. In the AFC championship game, he had 69 yards on 19 rushing attempts.

Henry's average of 148.7 rushing yards per game ranked fourth in NFL history for players with at least two games played. Only a trio of Pro Football Hall of Fame members-Denver Broncos running back Terrell Davis (156.0 in 1998), Los Angeles Raiders running back Marcus Allen (155.3 in 1983) and Washington Redskins running back John Riggins (152.5 in 1982) have averaged more rushing yards in a single postseason than Henry.

In Titans/Oilers history, Eddie George established the previous record for average rushing yards in a single postseason during the 1999 playoffs. In four games, George carried the ball 108 times for 449 yards, or an average of 112.3 yards per contest.

Most rushing yards per game in a single NFL postseason (minimum two games):

					Rusn	Per
Play	er er	Team	Season	Games	Yards	Game
1.	Terrell Davis	Denver	1998	3	468	156.0
2.	Marcus Allen	L.A. Raiders	1983	3	466	155.3
3.	John Riggins	Washington	1982	4	610	152.5
4.	Derrick Henry	Tennessee	2019	3	446	148.7
5.	Eric Dickerson	L.A. Rams	1985	2	294	147.0
6.	Terrell Davis	Denver	1997	4	581	145.3
7.	Arian Foster	Houston	2011	2	285	142.5
8.	Thurman Thomas	Buffalo	1990	3	390	130.0
9.	Brian Westbrook	Philadelphia	2006	2	257	128.5
10.	Fred Taylor	Jacksonville	1998	2	248	124.0
10.	Fred Taylor	Jacksonville	1998	2	248	124.0

George's 449 yards during the team's run to Super Bowl XXXIV also established the franchise benchmark for most total rushing vards in a single postseason. Henry came within three yards of the mark in one fewer game.

Most rushing yards in a single postseason, franchise history:

Play	/er	Season	Games	Rush Yards	
1.	Eddie George	1999	4	449	
2.	Derrick Henry	2019	3	446	
3.	Earl Campbell	1978	3	264	
4.	Steve McNair	1999	4	209	
5.	Derrick Henry	2017	2	184	

Henry's 2019 playoff rushing yardage total ranked sixth in NFL history. It was the most by any NFL player since George's 1999 postseason.

Most total rushing yards in a single NFL postseason:

					Rusn	
Play	/er	Team	Season	Games	Yards	
1.	John Riggins	Washington	1982	4	610	
2.	Terrell Davis	Denver	1997	4	581	
3.	Terrell Davis	Denver	1998	3	468	
4.	Marcus Allen	L.A. Raiders	1983	3	466	
5.	Eddie George	Tennessee	1999	4	449	
6.	Derrick Henry	Tennessee	2019	3	446	
7.	Thurman Thomas	Buffalo	1990	3	390	
8.	Natrone Means	Jacksonville	1996	3	358	
9.	Le'Veon Bell	Pittsburgh	2016	3	357	
10.	Freeman McNeil	N.Y. Jets	1982	3	349	

RUSHING YARDS IN A TITANS PLAYOFF GAME

On Jan. 4, 2020, Derrick Henry rushed for 182 yards and one touchdown on 34 attempts in a wild card playoff victory at New England. In doing so, he set a new franchise single-game postseason record for rushing yards in a game, surpassing Eddie George's 162 yards at Indianapolis on Jan. 16, 2000.

One week later, on Jan. 11, 2020, Henry broke his own record, going for 195 rushing yards on 30 carries at Baltimore.

Henry now owns two of the top three rushing games in franchise postseason history.

Most single-game rushing yards in franchise postseason history:

Pla	yer	Date	Орр	Att	Yds	Avg	TD
1.	Derrick Henry	1/11/20	at Bal	30	195	6.5	0
2.	Derrick Henry	1/4/20	at NE	34	182	5.4	1
3.	Eddie George	1/16/00	at Ind	26	162	6.2	1
4.	Derrick Henry	1/6/18	at KC	23	156	6.8	1
5.	Earl Campbell	12/31/78	at NE	27	118	4.4	1
6.	Eddie George	1/8/00	Buf	29	106	3.7	0
7.	Eddie George	1/30/00	StL (SB)	28	95	3.4	2

SCRIMMAGE YARDS IN A TITANS PLAYOFF GAME

Derrick Henry's 182 rushing yards and 22 receiving yards in the team's wild card playoff victory at New England on Jan. 4, 2020 gave him a franchise-record 204 scrimmage yards.

Henry broke his own record of 191 scrimmage yards in a wild card playoff contest at Kansas City on Jan. 6, 2018 (156 rushing, 35 receiving).

On Jan. 11, 2020, one week after establishing the current record, Henry had 202 scrimmage yards (195 rushing, seven receiving) at Baltimore, giving him the three biggest scrimmage yards totals in franchise postseason history.

Prior to Henry, the organization record stood for 57 years. It was set on Jan. 1, 1961, when Billy Cannon had 178 scrimmage yards against the Los Angeles Chargers.

Most single-game scrimmage yards in franchise postseason history:

Player		Date	Орр	Rush Yards	Rec Yards	Scrim Yards
1.	Derrick Henry	1/4/20	at NE	182	22	204
2.	Derrick Henry	1/11/20	at Bal	195	7	202
3.	Derrick Henry	1/6/18	at KC	156	35	191
4.	Billy Cannon	1/1/61	LAC	50	128	178
5.	Eddie George	1/16/00	at Ind	162	14	176
6.	Eddie George	1/7/01	Bal	91	52	143
7.	Ernest Givins	12/31/89	at Pit	0	136	136

FRANCHISE PLAYOFF RUSHING LEADERS

In the 2020 postseason, Derrick Henry increased his career playoff totals to 670 rushing yards on 136 attempts. He is second on the franchise's all-time postseason rushing list.

During the 2019 playoffs, he passed Earl Campbell (420 career postseason rushing yards) to trail only Eddie George (776) on the Titans/ Oilers franchise playoff rushing list.

Franchise career postseason rushing leaders:

Play	/er	Games	Att	Yards	Avg	TD	
1.	Eddie George	9	206	776	3.8	5	
2.	Derrick Henry	6	136	670	4.9	3	
3.	Earl Campbell	6	135	420	3.1	4	
4.	Steve McNair	9	54	349	6.5	6	
5.	Lorenzo White	7	76	264	3.5	1	


MORE TITANS RUNNING BACKS

45 - FB KHARI BLASINGAME 6-0, 233, 3rd Year, Vanderbilt

TennesseeTitans.com/Media

➤ Blasingame was signed by the Titans to their active roster from the Minnesota Vikings' practice squad on Nov. 13, 2019.

➤ In 2020, he appeared in 15 games with seven starts during the regular season and caught four passes for 39 yards. He also started one postseason game. He was a key contributor as a blocker for Derrick Henry's 2,027 rushing yards, helping Henry



become the eighth player in NFL history to reach the 2,000-yard rushing mark in a season.

- ➤ In his rookie season (2019), he saw action in six games with three starts at fullback, catching four passes for 54 yards and collecting two special teams tackles, tying for the team lead in special teams tackles twice in 2019 (at IND, at NE).
- > The former Vanderbilt product played in all three postseason contests with a start at fullback and notched two special teams tackles and a forced fumble on coverage units.
- > Made his first career start in his NFL debut against Jacksonville (11/24/19).
- ➤ Amassed 997 rushing yards and 15 rushing scores as well as 35 catches for 380 yards and two receiving touchdowns during his collegiate career at Vanderbilt.
- > The New Market, Ala., native was originally signed by the Minnesota Vikings as a rookie free agent on May 3, 2019.

2021 Game Notes:

- > Placed on injured reserve on Nov. 6, 2021 and returned to the 53-man roster on Nov. 27.
- > At New England (11/28), registered the first three rushing attempts of his career for a total of six yards.

44 - FB TORY CARTER

6-0, 229, Rookie, Louisiana State

➤ Signed by the Titans as an undrafted free agent on May 14, 2021. He spent the first seven games of the 2021 season on the practice squad before being signed to the 53-man roster on Oct. 30.





passes for 157 yards and two touchdowns.

As a senior in 2020, Carter saw action in seven games with one start at fullback and caught four passes for 42 yards, including a long of 15.

2021 Game Notes:


> Against Indianapolis (9/26), made his NFL debut.

- > Against New Orleans (11/14), recovered a fumble on special teams, leading to an eventual Titans touchdown. On the opening kickoff of the second half, he was credited with a fumble recovery after Saints returner Deonte Harris lost the ball. The Titans offense scored a touchdown five plays later. The fumble recovery was the first of Carter's career.
- > Against Houston (11/21), registered his first career start.
- Placed on injured reserve on Dec. 18, 2021.

32 - RB DARRYNTON EVANS 5-10, 203, 2nd Year, Appalachian State

> The Oak Hill, Fla., native was selected by the Titans in the third round (93rd overall) of the 2020 NFL Draft.

➤ In 2020, he appeared in five games as a rookie during the regular season and totaled 14 rushing attempts for 54 yards. He added two receptions for 27 yards and a touchdown and nine kickoff returns



for 206 yards. He also appeared in one postseason contest, registering two kickoff returns for 46 yards and one yard on one rushing attempt.

- ➤ In three on-field seasons at Appalachian State (2016, 2018-19), Evans appeared in 39 games and made 22 starts.
- > He was a two-time All-Sun Belt first-team selection and was the Sun Belt's Offensive Player of the Year in 2019. Evans was a two-time Sun Belt Championship Game MVP and MVP of the 2019 New Orleans Bowl.
- ➤ He finished his career with 2,884 rushing yards (ninth all-time at Appalachian State) despite being the primary running back for just 23 career games. Set school records for most career rushes without a fumble

(482) and single-season rushes without a fumble (255 in 2019). Had 4,642 all-purpose yards, including 1,439 yards on kickoff returns and 319 yards as a receiver, plus 14 passing yards on a forward-flipped jet sweep. Scored 34 total touchdowns with 25 rushing, six receiving and a program-record three as a kick returner. Totaled 11 runs of at least 50 yards in his final two seasons. **2021 Game Notes:**

- Placed on injured reserve on Sept. 2, 2021.
- > Activated from injured reserve on Oct. 23, 2021.
- ➤ Against Kansas City (10/24), made his season debut and caught two passes for 11 yards and rushed two times for seven yards. He added a 17-yard kickoff return.
- Placed on season-ending injured reserve on Oct. 29, 2021.

7 - RB D'ONTA FOREMAN

6-1, 236, 4th Year, Texas

- Re-signed with the Titans to the practice squad on Nov. 2, 2021, and he was then signed to the 53-man roster on Nov. 6.
- ➤ In 2020, he spent time with the Titans on the practice squad before being promoted to the 53-man roster. He appeared in six games during the regular season, totaling 22 carries for 95 yards and one reception for a five-yard touchdown.



- > Originally entered the NFL as a third-round pick (89th overall) of the Houston Texans in the 2017 NFL Draft.
- ➤ Prior to his arrival in Tennessee, the University of Texas product appeared in 11 NFL contests with one start over two seasons (2017-18) with the Texans. He posted 326 rushing yards on 85 carries with two rushing touchdowns and added eight catches for 111 yards with a receiving score.
- > Foreman was released by the Texans during the 2019 preseason and was claimed off waivers by the Indianapolis Colts. He did not see any game action in 2019 after being waived injured by the Colts prior to the regular season.

2021 Game Notes:

- > At Los Angeles Rams (11/7), led the Titans with 29 rushing yards on five attempts in his first game since re-signing with the team less than a week before the game.
- > Against New Orleans (11/14), registered his second career start and his first start since his rookie season in 2017 with the Houston Texans. He totaled 78 scrimmage yards, the third-best total of his career. He rushed for a team-high 30 yards on 11 carries and added two receptions for 48 yards. In the third quarter, he took a screen pass 39 yards for the longest catch of his career, eclipsing his 34-yarder at New England as a member of the Houston Texans on Sept. 24, 2017.
- > Against Houston (11/21), rushed for 35 yards on seven carries and added a 15-yard reception.
- > At New England (11/28), posted career highs with 19 rushing attempts and 109 rushing yards, registering his first career 100-yard rushing game. His 19 attempts led the team. Foreman and Dontrell Hilliard (131 rushing yards) combined to become the franchise's first duo with at least 100 rushing yards each in the same game since Chris Johnson and LenDale White at Detroit on Nov. 27, 2008. It marked the eighth such occasion in franchise annals. In the third quarter, he recorded a 30-yard rushing attempt. He and Hilliard became the first players in 2021 to rush for at least



100 yards against the Patriots and the first to do so since Miami's Ahmed Salvon on Dec. 20, 2020.

> Against Jacksonville (12/12), led the team with 47 rushing yards on a team-high 13 attempts and added 15 yards on a pair of receptions. His 47 rushing yards ranked fourth in his career. He registered his first rushing touchdown of the season (third career) on a five-vard run in the first quarter. > At Pittsburgh (12/19), led the team with 108 rushing yards on a careerhigh 22 rushing attempts, including a 20-yard run in the fourth quarter. With an additional 27 yards on two receptions, he set a career high with 135 scrimmage yards. He logged his second career 100-yard rushing game and his second 100-yard performance in a three-game span.

40 - RB DONTRELL HILLIARD

5-11, 202, 4th Year, Tulane

- > The Titans signed Dontrell Hilliard to the practice squad on Oct. 27, 2021.
- Prior to joining the Titans, Hilliard appeared in 32 games over three seasons with stops in Cleveland (2018-20) and Houston (2020). He rushed 22 times for 97 yards and two touchdowns, also registering 22 receptions for 199 yards. As a returner, he posted a 7.1-yard average on 15 punt returns and 23.1-yard average on 23 kickoff returns.



- ➤ In 2020, Hilliard recorded nine rushes for 48 yards and returned seven kickoffs for 125 yards while with the Brown and Texans.
- > He originally signed with the Cleveland Browns as a rookie free agent on May 4, 2018.
- As a college player at Tulane, Hilliard played in 47 games and rushed for 2,948 yards and 30 touchdowns.

2021 Game Notes:

- > At Indianapolis (10/31), made his Titans debut.
- Against Houston (11/21), rushed for 35 yards on seven carries, setting career highs in each category. He led the team and set a career high with eight receptions, tying Jeremy McNichols (Oct. 3 at New York Jets) for the most by a Titans running back through 11 games in 2021. Hilliard's 47 receiving yards also set a career high. He established a career high and ranked second on the team with 82 scrimmage yards. His rushing performance included a 16-yard gain in the third quarter. He added three kickoff returns for 65 yards (long of 26).
- > At New England (11/28), registered his first career start and his first career 100-yard rushing game, leading the team with 131 yards on 12 attempts, including a touchdown. He averaged 10.9 yards per attempt. In the second quarter, he rushed for a career-long 68-yard touchdown. It was his third career rushing touchdown and his first in a Titans uniform. He combined with D'Onta Foreman (109 rushing yards) to become the franchise's first duo with at least 100 rushing yards each in the same game since Chris Johnson and LenDale White at Detroit on Nov. 27, 2008. It marked the eighth such occasion in franchise annals. He and Foreman became the first players in 2021 to rush for at least 100 yards against the Patriots and the first to do so since Miami's Ahmed Salvon on Dec. 20, 2020. He added two kickoff returns for 42 total yards.
- > Against Jacksonville (12/12), accumulated 13 yards on six carries.
- > At Pittsburgh (12/19), totaled 49 yards on nine rushing attempts and 10 yards on four receptions. His four receptions tied for the team lead.





28 - RB JEREMY McNICHOLS 5-9, 205, 2nd Year, Boise State

> The Long Beach, Calif. native was re-signed by the Titans on August 26, 2020. He previously spent time on the Titans practice squad in 2018 and played the 2019 preseason with Tennessee, rushing for 108 yards on 26 carries. He also scored a touchdown on a 15-yard completion.



In 2020, he appeared in all 16 games for the first time in his career. He ranked second on the team

with 47 rushing attempts and totaled 204 rushing yards with one touchdown. He added 12 receptions for 55 yards. In one postseason game, he posted one rushing attempt for four yards.

- > Originally a fifth-round pick by Tampa Bay in the 2017 NFL Draft out of Boise State, McNichols has also spent time with the Jaguars, Bears, Broncos, Colts, and 49ers, playing in five games and registering four carries for eight yards.
- ➤ His junior year at Boise State (2016), he finished with 1,709 rushing yards (third in Boise State single-season history) and 23 rushing touchdowns (fourth) on 314 attempts (second). McNichols also caught 37 passes for 474 yards and four touchdowns. His 27 total touchdowns ranked second in the nation and third all-time in a single season at Boise State, while his 2,255 all-purpose yards were the second-most in a season in Boise State history.

2021 Game Notes:

- > At Seattle (9/19), caught three passes for 26 yards and added a threeyard rushing attempt.
- Against Indianapolis (9/26), totaled one reception for a 10-yard touchdown, two rushing attempts for six yards, and two kickoff returns for 31 yards. He caught a 10-yard touchdown pass from Ryan Tannehill in the fourth quarter. It was his first career touchdown reception (second overall touchdown).
- > At New York Jets (10/3), set career highs and led the team with eight receptions and 74 receiving yards. He added one rushing attempt for 11 yards to give him a career-high 85 scrimmage yards in the contest. He converted a third down with a career-long 27-yard reception on a screen pass in the first quarter. He also caught a short pass and gained 23 yards in the third quarter. His eight receptions were the most by a Titans running back since the nine by Dion Lewis against Philadelphia on Sept. 30, 2018, and his 74 receiving yards were the most by a Titans running back since Derrick Henry's 75 yards at Cleveland on Sept. 8, 2019.
- > At Jacksonville (10/10), converted a third down with a 25-yard reception in the first quarter. His game totals included two receptions for 26 yards and one rushing attempt for nine yards.
- > At Indianapolis (10/31), caught three passes for 33 yards.
- At Los Angeles (11/7), totaled 24 yards on seven rushing attempts and added 11 yards on three receptions.
- > Against New Orleans (11/14), totaled seven yards on four rushing attempts and one yard on one catch.
- > Against Jacksonville (12/12), accumulated 16 yards on eight carries.
- At Pittsburgh (12/19), totaled 51 scrimmage yards, including 26 rushing yards on six carries and 25 yards on three receptions.

Page 58



TITANS TIGHT ENDS

Name	Ht	Wt	Exp	College
Firkser, Anthony	6-2	246	4	Harvard
Hudson, Tommy (IR)	6-3	255	1	Arizona State
Moore, Briley (IR)	6-4	240	R	Kansas State
Pruitt, MyCole	6-2	245	6	Southern Illinois
Swaim, Geoff	6-4	260	7	Texas
	Firkser, Anthony Hudson, Tommy (IR) Moore, Briley (IR) Pruitt, MyCole	Firkser, Anthony 6-2 Hudson, Tommy (IR) 6-3 Moore, Briley (IR) 6-4 Pruitt, MyCole 6-2	Firkser, Anthony 6-2 246 Hudson, Tommy (IR) 6-3 255 Moore, Briley (IR) 6-4 240 Pruitt, MyCole 6-2 245	Firkser, Anthony 6-2 246 4 Hudson, Tommy (IR) 6-3 255 1 Moore, Briley (IR) 6-4 240 R Pruitt, MyCole 6-2 245 6

#86 • TE ANTHONY FIRKSER

6-2, 246, 4th Year, Harvard Click for complete bio

Tight end Anthony Firkser is in his fourth NFL season in 2021. He was signed by the Titans during the 2018 offseason.

In 2020, Firkser played in every game for the first time in his career. He set career highs with 39 receptions and 387 yards and caught one touchdown

pass. His reception total and receiving yardage total each ranked fourth on the team and second among the club's tight ends. In

one playoff contest, he registered a pair of receptions for 44 yards. In 2019, he set career highs with 15 games played and one start and

contributed 14 receptions for 204 yards and one touchdown. He added three catches for 45 yards and a team-high two touchdowns in three playoff games.

In 2018, Firkser spent time on the Titans' 53-man roster and practice squad. He produced a total of 19 receptions for 225 yards and one touchdown in 12 games.

He was originally signed by the New York Jets as an undrafted free agent on May 5, 2017. After his release from the Jets, he spent time as a rookie on the practice squad of the Kansas City Chiefs and stayed with the Chiefs for part of the 2018 offseason.

A native of Manalapan, N.J., Firkser appeared in 29 games with 24 starts over four seasons at Harvard (2013-16) and caught 99 passes for 1,559 yards and 14 touchdowns. He finished his career ranked 12th all-time in school history in receptions, ninth all-time in receiving yards and sixth alltime in touchdown receptions. He was named to the All-Ivy League second team as both a junior and sophomore.

2021 Game Notes:

- Against Arizona (9/12), caught three passes for 19 yards.
- > At Seattle (9/19) and against Indianapolis (9/26), he was inactive with
- At New York Jets (10/3), returned from injury and caught three passes for 23 vards.
- > At Jacksonville (10/10), gained 33 yards on three receptions.
- Against Buffalo (10/18), caught one pass for 11 yards.
- Against Kansas City (10/24), caught one pass for nine yards.
- At Indianapolis (10/31), caught one pass for eight yards. He also recovered a fumble by defensive end Tyquan Lewis after an interception to get the ball back for Tennessee.
- > At Los Angeles Rams (11/7), caught one pass for seven yards in his 50th career game.
- Against New Orleans (11/14), caught one pass for two yards.
- > Against Houston (11/21), credited with a fumble recovery for a touchdown. In the fourth quarter, running back Dontrell Hilliard caught a pass and fumbled the ball into the end zone, where Firsker recovered it for the score. It was Firkser's fourth career touchdown (three receiving). He totaled five receptions for 26 yards against the Texans
- > At New England (11/28), caught one pass for seven yards.
- > Against Jacksonville (12/12), tied for the team lead with four receptions and ranked second on the team with 34 receiving yards. All four of his receptions resulted in first downs, including three on third down.
- ➤ At Pittsburgh (12/19), posted two receptions for 19 yards. He went over the 1,000-yard career receiving mark during the contest.

Firkser's Career Regular Season Statistics:

Regular Season Week 16: Titans vs. 49ers

Year	GP	GS	Rec	Yds	Avg	Lg	TD
2018	12	0	19	225	11.8	28	1
2019	15	1	14	204	14.6	39	1
2020	16	1	39	387	9.9	45	1
2021	12	1	26	198	7.6	14	0
Totals	55	3	98	1 014	10.3	45	3

Firkser's Career Postseason Statistics:

Year	GP	GS	Rec	Yds	Avg	Lg	TD
2019	3	0	3	45	15.0	22t	2
2020	1	0	2	44	22.0	35	0
Totals	4	0	5	89	17.8	35	2

Firkser's NFL Regular Season Single-Game Highs:

Receptions - 8 vs. Houston (10/18/20)

Receiving Yards - 113 vs. Houston (10/18/20)

Long Reception - 45 vs. Houston (10/18/20)

Touchdowns - 1 (Three times, last vs. Houston, 10/18/20)

Firkser's NFL Playoff Single-Game Highs:

Receptions - 2 (Twice, last vs. Baltimore, 1/10/21)

Receiving Yards - 44 vs. Baltimore (1/10/21)

Long Reception - 35 vs. Baltimore (1/10/21)

Touchdowns - 1 (Twice, last at Kansas City, 1/19/20)

MORE TITANS TIGHT ENDS

89 - TE TOMMY HUDSON

6-3, 255, 1st Year, Arizona State

- The Titans signed Tommy Hudson as a rookie free agent following the 2020 NFL Draft.
- In 2020, Hudson spent 10 games during the regular season and one game during the playoffs on the practice squad. He was on the reserve/practice squad suspended list for the remaining six contests.
- > Hudson appeared in 40 games with 26 starts over four seasons at Arizona State (2016-19). He totaled 25 receptions for 205 yards and played primarily as a blocking tight end.
- As a senior at Arizona State (2019), he appeared in 13 games with 11 starts and caught 10 passes for a career-high 112 yards.
- He is a native of San Jose. Calif.

2021 Game Notes:

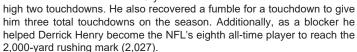
- > At Seattle (9/19), played his first career game and recorded a 14-yard reception on his first career catch. The play converted a third-and-three in the first quarter.
- > At New York Jets (10/3), caught one pass for 14 yards before leaving the game with an ankle injury in the third guarter.
- Placed on injured reserve on Oct. 8, 2021 and activated on Nov. 20.
- Placed on season-ending injured reserve on Dec. 11.

85 - TE MyCOLE PRUITT

6-2, 245, 6th Year, Southern Illinois

> Pruitt rejoined the Titans on Sept. 3, 2021, when he was signed to the practice squad, and he was later promoted to the 53-man roster on Sept. 13. He was previously with the team from 2018 to 2020 before a stint with the San Francisco 49ers during the 2021 offseason and preseason.

➤ In 2020, he appeared in 11 games with four starts and totaled five catches for 49 yards and a career-



- ➤ In 2019, he played in all 16 games for the second time in his career and set a career high with 10 starts. He posted six receptions for 90 yards and one touchdown, and he added four catches for 28 yards in three playoff games (one start).
- ➤ He arrived in Tennessee in 2018 with 21 games of NFL experience with the Texans, Chicago Bears and Minnesota Vikings. His statistics prior to joining the Titans included 12 receptions for 102 yards.
- Pruitt was a fifth-round selection by the Vikings in the 2015 NFL Draft.
- > A native of South Bend, Ind., he amassed multiple school records for tight ends during a four-year career at Southern Illinois, where he tallied 211 career receptions for 2,601 yards and 25 touchdowns. He earned All-America honors for both his junior and senior seasons. Pruitt also



was named the best tight end in the 30-year history of Missouri Valley Conference.

2021 Game Notes:

- > At Seattle (9/19), established new career highs with three receptions and 43 receiving yards, topping his previous highs of two receptions (eight previous games) and 42 receiving yards (Dec. 8, 2019 at Oakland). He had a 22-yard reception in the third quarter.
- > Against Indianapolis (9/26), converted a third-and-four with a sevenyard catch in the fourth quarter. It helped lead to a Titans field goal.
- > At New York Jets (10/3), caught a pass for a two-point conversion in the fourth quarter to help give the Titans a seven-point lead. He added 14 yards on one reception.
- > At Jacksonville (10/10), caught a 14-yard touchdown pass from Ryan Tannehill in the second quarter. It was his first touchdown reception of 2021 and the fifth touchdown of his career.
- > Against Kansas City (10/24), totaled 27 yards and a touchdown on two receptions. He caught a five-yard touchdown pass from running back Derrick Henry in the first quarter and added a 22-yard reception in the second quarter to help set up a Titans field goal.
- Against New Orleans (11/14), caught a two-yard touchdown pass from Ryan Tannehill in the third quarter. He established a new career high with his third touchdown reception of the season.

87 - TE GEOFF SWAIM

6-4, 260, 7th Year, Texas

- Swaim was signed by the Titans prior to the start of the 2020 season.
- Originally a seventh-round pick by the Cowboys in the 2015 NFL Draft, Swaim played in 43 total games over five seasons with the Cowboys (2015-18) and the Jaguars (2019). His career totals in that time included 48 catches for 401 yards and a touchdown



- In 2020, he appeared in 10 games (eight starts) in his first season in Tennessee. He produced nine receptions for 83 yards and one touchdown and helped block for Derrick Henry's 2,027-yard rushing season. Swaim started one playoff game with one reception for five yards.
- In 2019, Swaim appeared in six games with two starts for the Jaguars, totaling 13 receptions for 65 yards.
- > As a senior at the University of Texas, he started all 13 games, spending most of his time helping block for a running game that rushed for 1,786 yards and seven touchdowns. He totaled 13 catches for 84 yards.
- A native of Chico, Calif., Swaim played at Butte College in Oroville, Calif., for two years prior to transferring to Texas.

2021 Game Notes:

- > Placed on reserve/COVID-19 on Aug. 26 and removed from the list on Sept. 6.
- > At Seattle (9/19), started and caught two passes for 10 yards.
- Against Indianapolis (9/26), totaled three receptions for 27 yards, including a 26-yard catch in the second quarter.
- > At Indianapolis (10/31), totaled four receptions for 23 yards and a touchdown. He caught a six-yard touchdown pass from Ryan Tannehill in the second quarter to notch his first touchdown catch of 2021 and the third touchdown reception of his career.
- > At Los Angeles Rams (11/7), totaled four receptions for 29 yards and caught a two-yard touchdown pass from Ryan Tannehill in the second guarter. With touchdown catches in consecutive weeks, his two touchdowns in 2021 established a new career high for a season.
- > Against New Orleans (11/14), caught four passes for 26 yards.
- Against Jacksonville (12/12), led the team with 45 receiving yards on three receptions. He turned a screen pass into a 24-yard gain in the third quarter.



Regular Season Week 16: Titans vs. 49ers

TITANS WIDE RECEIVERS

No.	Name	Ht	Wt	Exp	College
13	Batson, Cameron (IR)	5-8	175	4	Texas Tech
11	Brown, A.J. (IR)	6-1	226	3	Mississippi
10	Fitzpatrick, Dez (R/COVID-19)	6-2	208	R	Louisville
88	Johnson, Marcus (IR)	6-1	207	4	Texas
2	Jones, Julio	6-3	220	11	Alabama
81	McMath, Racey	6-3	217	R	Louisiana State
80	Rogers, Chester	6-0	184	5	Grambling State
15	Westbrook-Ikhine, Nick	6-2	211	2	Indiana

#11 • WR A.J. BROWN

6-1, 226, 3rd Year, Mississippi Click for complete bio

Wide receiver A.J. Brown is in his third NFL season in 2021. He was selected by the Titans in the second round (51st overall) of the 2019 NFL Draft.

In his first two years in the NFL, Brown totaled 122 receptions for 2,126 yards (17.4 avg.) with 19 touchdown catches. He became the 11th player to reach 1,000 receiving yards in each of his first two



NFL seasons, the first player to do so since Michael Thomas (2016-17) and the only player in Titans/Oilers history other than Bill Groman (1960-61) to accomplish the feat. From 1970 through 2020, Brown and Randy Moss were the only players to post at least 120 receptions and 19 touchdown catches while averaging 17.0 yards per reception in their first two seasons.

Brown was selected to his first Pro Bowl in 2020 after leading the team with 70 receptions, 1,075 receiving yards and 11 touchdown catches in 14 games (12 starts). He tied for fifth place in the NFL in touchdown receptions and joined **Drew Bennett** (11 in 2004) as the only players in the team's "Titans era" (since 1999) with 10 or more touchdown receptions in a season. He added a touchdown on a kickoff return.

As a rookie, Brown led the Titans in every major receiving category, totaling 52 catches for 1,051 yards and eight touchdowns. He added a 49-yard rushing touchdown. Among all rookies in franchise history, Brown ranked third in receiving yards and fifth in receptions, and he tied for the third-highest receiving touchdown total.

Brown led the 2019 NFL rookie class in receiving yards and total touchdowns, and he tied for the rookie lead in touchdown receptions. He also placed fifth among rookies in receptions. Among all NFL players in 2019—rookies and veterans—Brown finished second in receiving average (20.2), behind only the Los Angeles Chargers' Mike Williams (20.4).

During a three-year career at Mississippi (2016-18), Brown became the program's all-time leading receiver with 2,984 yards. He ranked third in school history with 189 receptions and fifth all-time with 19 touchdowns. Brown averaged 15.8 yards per catch and 82.9 yards per game, and he tallied the most 100-yard receiving games in Ole Miss history with 12. He became the only receiver in Ole Miss history to tally 60 or more receptions in back-to-back seasons.

In 2018, Brown started all 12 games and set Ole Miss' single-season receiving records in yards (1,320) and catches (85), leading the SEC in both categories. His 1,320 receiving yards ranked seventh in the nation. Brown caught six touchdowns, averaging 110.0 yards per game, and he topped the 100-yard receiving mark in six contests. He earned AP first-team All-SEC and third-team All-American honors for the second consecutive season.

Brown was selected in the 19th round of the 2016 Major League Baseball Draft by the San Diego Padres as a centerfielder and he participated in the team's extended spring training program each summer from 2016-18.

He is a native of Starkville, Miss.

TennesseeTitans.com/Media

2021 Game Notes:

- > Against Arizona (9/12), tied for the team lead with four receptions for 49 receiving yards with one touchdown. He caught a 13-yard touchdown pass from Ryan Tannehill in the third quarter. It was his 20th career touchdown reception, making him the 15th player in franchise history to reach 20 touchdown catches. He also recorded a solo tackle on defense on the final play of the first half.
- > At Seattle (9/19), caught three passes for 43 yards.
- > Against Indianapolis (9/26), recorded a three-yard rushing attempt before leaving the game with an injury in the first quarter. It ended his streak of 32 consecutive games with a reception to begin his career.
- At New York Jets (10/3), he was inactive with a hamstring injury.
- > At Jacksonville (10/10), returned to the starting lineup after missing a week with an injury. He tied for the team lead with three receptions for 38 yards, including a 22-yard reception in the first quarter to help set up a touchdown two plays later.
- > Against Buffalo (10/18), led the team with seven receptions and 91 receiving yards, all of which came in the second half of the Monday night victory. He converted a fourth-and-two with a 14-yard reception in the third quarter to help set up a touchdown four plays later.
- > Against Kansas City (10/24), led the team with eight receptions for 133 yards, including a touchdown catch. His reception total tied for the second-highest of his career, while his yardage total was the fifth-best of his career. He became the eighth player in franchise history with at least 10 career 100-yard receiving games and the first since Ernest Givins (1986-88) to accomplish the feat within his first three seasons. In the first quarter, he caught a 46-yard pass from Ryan Tannehill and later on the same drive registered a 24-yard touchdown catch.
- > At Indianapolis (10/31), totaled 10 receptions for 155 yards and a touchdown. He tied his career high in receptions (Jan. 3, 2021 at Houston) and set a new career high in receiving yards. Previously, his best yardage total was 153 yards on two separate occasions (Dec. 8, 2019 at Oakland; Oct. 25, 2020 against Pittsburgh). He registered his fourth career game with at least 150 receiving yards and at least one touchdown reception. In the second quarter, he recorded a 57-yard touchdown reception, which was his league-leading seventh touchdown catch of 50-plus yards since entering the NFL in 2019. He went over the 150 career reception mark (157) and the 2,500 career receiving yardage mark (2,635). It was his 11th career 100-yard receiving game, as he became the only player for the franchise other than Bill Groman (16 games from 1960-61) and Charlie Hennigan (14 games from 1960-62) with at least 11 100-yard receiving games his first three seasons. His 155 receiving yards were the most by a Titans player since Corey Davis had 182 receiving yards against Cleveland on Dec. 6, 2020. In overtime, he helped set up with game-winning field goal in overtime with a 13-yard reception.
- > At Los Angeles Rams (11/7), led the team with five receptions and 42 receiving yards.
- > Against New Orleans (11/14), caught one pass for 16 yards and added seven rushing yards and a first down on one attempt.
- > Against Houston (11/21), recorded five receptions for 48 yards before leaving the contest in the third quarter due to a chest injury.
- Placed on injured reserve on Nov. 27.

Brown's Career Regular Season Statistics:

Year	Team	GP	GS	Rec	Yds	Avg	Lg	TD
2019	Ten	16	11	52	1,051	20.2	91t	8
2020	Ten	14	12	70	1,075	15.4	73t	11
2021	Ten	10	10	46	615	13.4	57t	3
Totals		40	33	168	2,741	16.3	91t	22

Brown's Career Postseason Statistics:

Year	Team	GP	GS	Rec	Yds	Avg	Lg	TD
2019	Ten	3	3	5	64	12.8	37	0
2020	Ten	1	1	6	83	13.8	28	1
Totals		4	4	11	147	13.4	37	1

Brown's Regular Season Single-Game Highs:

Receptions - 10 (twice, last at Indianapolis, 10/31/21)

Receiving Yards - 155 at Indianapolis (10/31/21)

Long Reception - 91t at Oakland (12/8/19)

Touchdown Receptions - 2 (three times, last vs. Houston, 10/18/20)

Brown's Playoff Single-Game Highs:

Receptions - 6 vs. Baltimore (1/10/21)

Receiving Yards - 83 vs. Baltimore (1/10/21)

Long Reception - 37 at Kansas City (1/19/20)

Touchdown Receptions - 1 vs. Baltimore (1/10/21)

BROWN'S FIRST TWO SEASONS

Page 60

Titans wide receiver **A.J. Brown's** statistics in his first two seasons placed him in distinguished company. His totals included 122 receptions for 2,126 receiving yards—a 17.4-yard average—and 19 touchdown catches.

In the last 50 years (since 1970), Brown and **Randy Moss** are the only players to enter the NFL and reach 120 receptions and 19 touchdown catches while averaging at least 17.0 yards per reception in their first two seasons.

NFL players since 1970 with 120 receptions, 19 touchdown receptions and a 17.0-yard receiving average in their first two seasons (through 2020):

Player	Seasons	Team	Rec	Yards	Avg	Rec TD
Randy Moss	1998-1999	Minnesota	149	2,726	18.3	28
A.J. Brown	2019-2020	Tennessee	122	2,126	17.4	19

In his first two campaigns, Brown had eight performances in which he registered at least 100 receiving yards with one or more touchdown catches. Since 1970, only three players—Odell Beckham Jr. (12), Moss (nine) and John Jefferson (eight)—had more performances within their first two seasons in which they had 100 or more receiving yards and reached the end zone at least once.

Most games with at least 100 receiving yards and one touchdown reception within a player's first two seasons, 1970–2020:

				Games w/ 100 Rec
Pla	yer	Seasons	Team	Yards + Rec TD
1.	Odell Beckham Jr.	2014-2015	N.Y. Giants	12
2.	Randy Moss	1998-1999	Minnesota	9
3.	A.J. Brown	2019-2020	Tennessee	8
	John Jefferson	1978-1979	San Diego	8
5.	(three tied)			7

2019-21 RECEIVING TD LEADERS

A.J. Brown registered 11 touchdown receptions in 2020. The total tied for fifth place in the NFL behind only **Davante Adams** (18), **Tyreek Hill** (15), **Adam Thielen** (14) and **Mike Evans** (13).

Brown additionally scored one touchdown on a kickoff return in 2020.

Most touchdown receptions in 2020:

Play	yer	Team	Rec TD	
1.	Davante Adams	Green Bay Packers	18	
2.	Tyreek Hill	Kansas City Chiefs	15	
3.	Adam Thielen	Minnesota Vikings	14	
4.	Mike Evans	Tampa Bay Buccaneers	: 13	
5.	A.J. Brown	Tennessee Titans	11	
	Travis Kelce	Kansas City Chiefs	11	
	Robert Tonyan	Green Bay Packers	11	
8.	Tyler Lockett	Seattle Seahawks	10	
	DK Metcalf	Seattle Seahawks	10	
10.	(five tied)		9	

Since the beginning of his rookie season, Brown's touchdown reception total ranks among the NFL's best.

Most total touchdown receptions from 2019 through 2021:

Pla	yer	Current Team	Rec TD
1.	Mike Evans	Tampa Bay Buccaneers	32
2.	Tyreek Hill	Kansas City Chiefs	31
	Davante Adams	Green Bay Packers	31
4.	Adam Thielen	Minnesota Vikings	30
5.	Mark Andrews	Baltimore Ravens	25
	Cooper Kupp	Los Angeles Rams	25
	DK Metcalf	Seattle Seahawks	25
8.	Travis Kelce	Kansas City Chiefs	23
	Tyler Lockett	Seattle Seahawks	23
10.	A.J. Brown	Tennessee Titans	22

* Playoffs

50-YARD RECEPTIONS FROM 2019-21

Since entering the NFL in 2019, **A.J. Brown** has recorded a total of 10 receptions that have gone at least 50 yards. He owns the most such receptions in the NFL and also leads the league with seven 50-yard touchdown receptions.

Most 50-yard receptions from 2019-2021:

			ou+ rard	ou+ rara
Play	er	Current Team	Receptions	TD Rec
1.	A.J. Brown	Tennessee Titans	10	7
2.	D.J. Moore	Carolina Panthers	8	4
3.	Cooper Kupp	Los Angeles Rams	7	3
4.	Marquez Valdes-Scantling	Green Bay Packers	6	5
	DK Metcalf	Seattle Seahawks	6	3
	Mike Williams	Los Angeles Charge	ers 6	3
7.	Darnell Mooney	Chicago Bears	5	1
	Tyler Lockett	Seattle Seahawks	5	3
9.	(several tied)		4	

BROWN'S RECEIVING PACE

Wide receiver **A.J. Brown** is off to one of the best beginnings to a career in franchise history. Since 1970, his pace to this point in his career ranks among the franchise's top players in both receiving yards and receiving touchdowns.

Most touchdown receptions for the Titans/Oilers during a player's first 30 games with the team, 1970–present:

Play	yer	Games	Rec TD	
1.	A.J. Brown	30	19	
2.	Kenny Britt	30	15	
3.	Dave Casper	30	14	
	Drew Hill	30	14	
5.	Rishard Matthews	30	13	
	Chris Sanders	30	13	
7.	Charlie Joiner	29	12	
	Nate Washington	30	12	
9.	(four tied)		10	

Most <u>receiving yards</u> for the Titans/Oilers during a player's first <u>30</u> games with the team, 1970–present:

Play	ver	Games	Rec Yards	
1.	Ernest Givins	30	2,214	
2.	A.J. Brown	30	2,126	
3.	Drew Hill	30	2,073	
4.	Kenny Britt	30	1,747	
5.	Rishard Matthews	30	1,740	
6.	Kendall Wright	30	1,655	
7.	Chris Sanders	30	1,600	
8.	Webster Slaughter	30	1,599	
9.	Justin Gage	30	1,506	
10.	Delanie Walker	30	1,461	

TOTAL TDS IN YEARS 1-2

A.J. Brown registered 21 total touchdowns from 2019 to 2020, his first two NFL seasons. He reached the end zone 19 times on receptions and added one rushing touchdown and one kickoff return touchdown.

In Titans/Oilers history, Brown became the fifth player with 20 or more total touchdowns in his first two NFL seasons and the first since **Chris Johnson** (2008-09).

Players in Titans/Oilers history with at least 20 touchdowns in their first two NFL seasons:

Pla	yer	Position	Seasons	Total TD	
1.	Earl Campbell	RB	1978-1979	32	
2.	Bill Groman	WR	1960-1961	30	
3.	Chris Johnson	RB	2008-2009	26	
4.	Billy Cannon	RB	1960-1961	22	
5.	A.J. Brown	WR	2019-2020	21	

BROWN'S CAREER 100-YARD RECEIVING GAMES Date Opp Yds TD No. Avg Lq 10/31/2021 at Indianapolis 10 155 15.5 57t at Oakland 153 30.6 10/25/2020 Pittsburgh 25.5 153 73t at Houston 01/03/2021 10 151 15.1 52 11/24/2019 **Jacksonville** 135 33.8 65t 10/24/2021 Kansas City 8 133 16.6 46 12/29/2019 at Houston 31.0 12/15/2019 Houston 114 14.3 60 12/13/2020 at Jacksonville 112 16.0 37t Chicago 11/08/2020 25.3 40t 4 101 09/08/2019 at Cleveland 51 100 33.3

FRANCHISE ROOKIE RECEIVING

Wide receiver **A.J. Brown** was the team's leading receiver in every major category during the 2019 regular season, and he vaulted high up the franchise's all-time rookie receiving charts.

Brown had 52 receptions for 1,051 yards for an average of 20.2 yards per catch, and he scored on eight touchdown receptions. He added a 49-yard rushing touchdown.

Among rookies in the history of the organization, Brown ranked third in receiving yards and fifth in receptions, and he tied for the third-highest receiving touchdown total.

Most receiving yards by a rookie in franchise history:

Pla	yer	Season	Rec Yds	
1.	Bill Groman	1960	1,473	
2.	Ernest Givins	1986	1,062	
3.	A.J. Brown	2019	1,051	
3.	Chris Sanders	1995	823	
5.	Charlie Hennigan	1960	722	
6.	Kenny Britt	2009	701	
7.	Jerry LeVias	1969	696	
8.	Kendall Wright	2012	626	
9.	Mac Haik	1968	584	
10.	Dorial Green-Beckham	2015	549	

Most receptions by a rookie in franchise history:

Play	yer	Season	Receptions	
1.	Bill Groman	1960	72	
2.	Kendall Wright	2012	64	
3.	Ernest Givins	1986	61	
4.	Sid Blanks	1964	56	
5.	A.J. Brown	2019	52	
6.	Charlie Hennigan	1960	44	
7.	Chris Johnson	2008	43	
8.	Kenny Britt	2009	42	
	Jerry LeVias	1969	42	
10.	Tajaé Sharpe	2016	41	

Most touchdown receptions by a rookie in franchise history:

Play	/er	Season	Rec TD	
1.	Bill Groman	1960	12	
2.	Chris Sanders	1995	9	
3.	A.J. Brown	2019	8	
	Mac Haik	1968	8	
5.	Charlie Hennigan	1960	6	
	Tony Jones	1990	6	
7.	Billy Cannon	1960	5	
	Curtis Duncan	1987	5	
	Jerry LeVias	1969	5	
10.	(several tied)		4	

ROOKIE & 1ST-YEAR RECEIVING LEADERS

TennesseeTitans.com/Media

Titans wide receiver **A.J. Brown**, a second-round pick in the 2019 NFL Draft (51st overall), led the 2019 rookie class in receiving yards (1,051), and he tied for the rookie lead in touchdown receptions (eight). He also placed fifth in receptions.

Most receiving yardage in 2019 by NFL rookies and first-year players:

Play	yer	Team	Position	Rec Yds	
1.	A.J. Brown	Tennessee Titans	WR	1,051	
2.	Terry McLaurin	Washington Redskins	WR	919	
3.	DK Metcalf	Seattle Seahawks	WR	900	
4.	Deebo Samuel	San Francisco 49ers	WR	802	
5.	Darius Slayton	New York Giants	WR	740	
6.	Diontae Johnson	Pittsburgh Steelers	WR	680	
7.	Hunter Renfrow	Oakland Raiders	WR	605	
8.	Marquise Brown	Baltimore Ravens	WR	584	
9.	Noah Fant	Denver Broncos	TE	562	
10.	Mecole Hardman	Kansas City Chiefs	WR	538	

Most receptions in 2019 by NFL rookies and first-year players:

Play	/er	Team	Position	Rec	
1.	Diontae Johnson	Pittsburgh Steelers	WR	59	
2.	Terry McLaurin	Washington Redskins	WR	58	
	DK Metcalf	Seattle Seahawks	WR	58	
4.	Deebo Samuel	San Francisco 49ers	WR	57	
5.	A.J. Brown	Tennessee Titans	WR	52	
6.	Miles Sanders	Philadelphia Eagles	RB	50	
7.	Hunter Renfrow	Oakland Raiders	WR	49	
8.	Darius Slayton	New York Giants	WR	48	
9.	Marquise Brown	Baltimore Ravens	WR	46	
10.	Noah Fant	Denver Broncos	TE	40	

Most touchdown receptions in 2019 by NFL rookies and first-year players:

Pla	yer	Team	Position	TD	
1.	A.J. Brown	Tennessee Titans	WR	8	
	Darius Slayton	New York Giants	WR	8	
3.	DK Metcalf	Seattle Seahawks	WR	7	
	Terry McLaurin	Washington Redskins	WR	7	
	Marquise Brown	Baltimore Ravens	WR	7	
6.	Mecole Hardman	Kansas City Chiefs	WR	6	
7.	Diontae Johnson	Pittsburgh Steelers	WR	5	
	Foster Moreau	Oakland Raiders	TE	5	
9.	Hunter Renfrow	Oakland Raiders	WR	4	
	Steven Sims	Washington Redskins	WR	4	

2019 RECEIVING AVERAGE LEADERS

Titans rookie wide receiver **A.J. Brown** finished second among all qualifying NFL players in 2019 in receiving average. Only the Chargers' **Mike Williams** (20.4) averaged more yards per reception than Brown.

Highest receiving average in 2019 (all players; minimum 16 receptions):

Pla	yer	Rec	Rec Yds	Rec Avg	
1.	Mike Williams	49	1,001	20.4	
2.	A.J. Brown	52	1,051	20.2	
3.	Kenny Golladay	65	1,190	18.3	
4.	Stefon Diggs	63	1,130	17.9	
	Breshad Perriman	36	645	17.9	
6.	Mike Evans	67	1,157	17.3	
7.	Michael Gallup	66	1,107	16.8	
8.	James Washington	44	735	16.7	
	DeVante Parker	72	1,202	16.7	
10.	Chris Conley	47	775	16.5	



2019 RECEIVING LEADERS, FINAL 6 GAMES

Over the final six regular season games of 2019, Titans second-round pick **A.J. Brown** not only led all rookies but also led all NFL players with 605 receiving yards and a remarkable average of 24.2 yards per catch. His five touchdown receptions in the final six games tied for the second-most in the NFL.

Most receiving yards in the final six games (team games) of 2019:

Play	/er	Team	Rec	Yds	Avg	TD
1.	A.J. Brown	Tennessee	25	605	24.2	5
2.	DeVante Parker	Miami	32	598	18.7	5
3.	Michael Thomas	New Orleans	55	584	10.6	4
4.	Robert Woods	L.A. Rams	45	568	12.6	2
5.	Breshad Perriman	Tampa Bay	26	550	21.2	5
6.	Tyler Higbee	L.A. Rams	48	542	11.3	2
7.	Allen Robinson	Chicago	41	514	12.5	4
8.	George Kittle	San Francisco	39	512	13.1	3
	Julio Jones	Atlanta	40	512	12.8	2
10.	Travis Kelce	Kansas City	41	488	11.9	2
	Christian McCaffrey	Carolina	57	488	8.6	1

50 RECEPTIONS, 1,000 YARDS

A.J. Brown enjoyed one of the finest seasons in franchise history by a rookie wide receiver. His 2019 regular season totals included 52 receptions, 1,051 receiving yards and eight touchdown catches, and his 20.2-yard receiving average ranked second in the NFL.

Brown achieved a rare statistical combination matched by only three other NFL rookies since 1970. Since then, **John Jefferson** (1978), **Bill Brooks** (1986), **Randy Moss** (1998) and Brown are the league's only rookies to have a minimum of 50 receptions, 1,000 receiving yards and five receiving touchdowns while averaging at least 17.0 yards per catch.

NFL rookies since 1970 with 50 receptions, 1,000 receiving yards, five touchdown receptions and a 17.0-yard receiving average:

Player	Year	Team	Rec	Yards	TD	Avg
A.J. Brown	2019	Tennessee	52	1,051	8	20.2
Randy Moss	1998	Minnesota	69	1,313	17	19.0
Bill Brooks	1986	Indianapolis	65	1,131	8	17.4
John Jefferson	1978	San Diego	56	1,001	13	17.9

#2 • WR JULIO JONES

6-3, 220, 11th Year, Alabama Click for complete bio

Wide receiver **Julio Jones** is in his 11th NFL season and his first campaign with the Titans in 2021. He was acquired in a June 2021 trade in which the Titans sent a 2022 second-round draft pick and a conditional 2023 fourth-rounder to the Atlanta Falcons in exchange for Jones and a 2023 sixth-round pick.



The seven-time Pro Bowler and two-time first-team All-Pro selection arrived in Tennessee with 848 career receptions for 12,896 yards and 60 touchdowns in 135 games (134 starts). He set Falcons franchise receiving records in both catches and yards, while his touchdowns ranked second all-time.

Through the 2020 campaign, Jones averaged 95.5 receiving yards per game, ranking first in NFL history. Hall of Famer **Calvin Johnson** established the previous record of 86.1 receiving yards per game.

Jones' 12,896 career receiving yards through 2020 put him 20th in league annals, while his 58 career 100-yard receiving games put him fourth all-time behind Hall of Famers **Jerry Rice** (76), **Randy Moss** (64) and **Marvin Harrison** (59). Among all players in NFL history with at least 848 career catches, only Moss' 15.6-yard average ranked higher than Jones' average of 15.2 yards per reception through 2020.

Jones eclipsed the 12,000-yard career receiving mark faster than any other player in NFL history, doing so in 125 games and shattering Rice's old record of 142 games.

Jones was selected to the Pro Bowl in 2012 and every season from 2014 to 2019. He earned Associated Press first-team All-Pro honors in both 2015 and 2016.

In 2015, Jones posted one of the best seasons by a receiver in NFL history after leading the NFL with 1,871 receiving yards and tying for the NFL lead with 136 receptions. His final numbers ranked second all-time in receiving yards for a season and tied for second all-time in receptions for a season in NFL history.

A native of Foley, Ala., Jones established himself as one of the premier wide receivers in college football in three seasons at the University of Alabama. After 40 collegiate games, his 179 receptions ranked second all-time at Alabama, while his 2,653 receiving yards ranked second in school history and his 15 touchdowns tied for fourth in Crimson Tide annals. As a junior (2010), he garnered second-team All-American honors and was a first-team All-Southeastern Conference selection after leading the Tide and setting school records with 78 receptions and 1,133 receiving yards to go along with seven touchdown catches.

He was drafted by the Falcons with the sixth overall selection in the 2011 NFL Draft.

2021 Game Notes:

- > Against Arizona (9/12), made his Titans debut and caught three passes for 29 yards. He recorded his first reception with the Titans on a nine-yard pass from Ryan Tannehill in the second quarter. He recorded his 850th career reception in his 136th career game, surpassing Marvin Harrison (140 games) as the second-fastest player to reach 850 career receptions in NFL history. Only Antonio Brown (133 games) reached the mark in fewer games.
- ➤ At Seattle (9/19), led the team with 128 receiving yards on six receptions (tied for team lead), including a 51-yard reception in the second quarter. With 13,053 receiving yards in 137 career games, he became the fastest player in NFL history to reach 13,000 receiving yards, surpassing Jerry Rice (154 games). Jones also became the 20th overall player in NFL history to reach the 13,000-yard career receiving mark. He passed Jason Witten (13,046) for 19th place on the NFL's career leaderboard for receiving yards. Jones recorded his 62nd career 100-yard receiving game in the regular season and postseason. It was his 59th such performance in the regular season, which placed him in a tie with Marvin Harrison for third place in NFL history behind only Jerry Rice (76) and Randy Moss (64).
- ➤ Against Indianapolis 9/26), totaled three receptions for 47 yards, including a 25-yard catch in the second quarter. He passed Steve Largent (13,089 yards) for 18th place on the NFL's career list for receiving yards.
- (13,089 yards) for 18th place on the NFL's career list for receiving yards. ➤ At New York Jets (10/3) and at Jacksonville (10/10), he was inactive with a hamstring injury.
- > Against Buffalo (10/18), totaled three receptions for 59 yards on Monday Night Football. His totals included a 48-yard reception on a pass from Ryan Tannehill in the second quarter.
- > Against Kansas City (10/24), totaled 38 yards on a pair of receptions.

He took a pass 20 yards in the second quarter to help set up a touchdown three plays later.

- > At Indianapolis (10/31), he was inactive with a hamstring injury.
- ➤ At Los Angeles Rams (11/7), totaled four receptions for 35 yards. He passed Andre Reed (13,198) for 17th place on the NFL's career leaderboard for receiving yards.
- Placed on injured reserve on Nov. 13 and activated on Dec. 11.
- ➤ Against Jacksonville (12/12), returned to the lineup after missing three games on injured reserve. He tied for the team lead with four receptions for 33 yards (long of 16). He extended his streak to 134 consecutive individual games with at least one reception.
- At Pittsburgh (12/19), left the game in the third quarter with an injury and did not return. His streak of 134 consecutive individual games with at least one reception came to an end. The streak dated back to Dec. 4, 2011, when he was a rookie with the Atlanta Falcons.

Jones' Career Regular Season Statistics:

Year	Team	GP	GS	Rec	Yds	Avg	Lg	TD
2011	Atl	13	13	54	959	17.8	80t	8
2012	Atl	16	15	79	1,198	15.2	80t	10
2013	Atl	5	5	41	580	14.1	81t	2
2014	Atl	15	15	104	1,593	15.3	79	6
2015	Atl	16	16	136	1,871	13.8	70t	8
2016	Atl	14	14	83	1,409	17.0	75t	6
2017	Atl	16	16	88	1,444	16.4	53	3
2018	Atl	16	16	113	1,677	14.8	58	8
2019	Atl	15	15	99	1,394	14.1	54t	6
2020	Atl	9	9	51	771	15.1	44	3
2021	Ten	8	8	25	369	14.8	51	0
Totals		143	142	873	13,265	15.2	81t	60

Jones' Career Postseason Statistics:

Year	Team	GP	GS	Rec	Yds	Avg	Lg	TD
2011	Atl	1	1	7	64	9.1	20	0
2012	Atl	2	2	17	241	14.2	46t	2
2016	Atl	3	3	19	334	17.6	73t	3
2017	Atl	2	2	18	195	10.8	27	<u>1</u>
Plavof	f Totals	8	8	61	834	13.7	73t	6

Jones' Regular Season Single-Game Highs:

Receptions - 13 (Twice, last at San Francisco, 10/15/19)

Receiving Yards - 300 vs. Carolina (10/2/16)

Long Reception - 81t vs. St. Louis (9/15/13)

Touchdowns - 2 (13 times, last at Minnesota, 10/18/20)

Rushes - 2 at Indianapolis (11/6/11)

Rushing Yards - 33 at Indianapolis (11/6/11)

Long Rush - 19 at Indianapolis (11/6/11)

Jones' Playoff Single-Game Highs:

Receptions - 11 vs. San Francisco (1/20/13)

Receiving Yards - 182 vs. San Francisco (1/20/13)

Long Reception - 73t vs. Green Bay (1/22/17)

Touchdowns - 2 (Twice, last vs. Green Bay 1/22/17)

RECEIVING YARDS PER GAME, NFL HISTORY

Since he entered the NFL in 2011, **Julio Jones** has averaged more receiving yards per game than any other player in NFL history with at least 100 career games.

Calvin Johnson held the previous record with an average of 86.1 receiving yards per contest.

Most career receiving yards per game (min. 100 games):

					Rec Yds	
Play	/er	Games	Rec	Rec Yds	Per Game	
1.	Julio Jones	143	873	13,265	92.8	
2.	Calvin Johnson	135	731	11,619	86.1	
3.	Antonio Brown	144	915	12,164	84.5	
4.	DeAndre Hopkins	136	789	10,581	77.8	
5.	Torry Holt	173	920	13,382	77.4	
6.	Marvin Harrison	190	1102	14,580	76.7	
7.	Mike Evans	120	596	9,165	76.4	
8.	Jerry Rice	303	1549	22,895	75.6	
9.	Michael Irvin	159	750	11,904	74.9	
10.	Keenan Allen	113	716	8,404	74.4	



CAREER 100-YARD RECEIVING GAMES

Julio Jones has posted 59 career games with at least 100 receiving yards. In NFL history, only Hall of Famers **Jerry Rice** (76) and **Randy Moss** (64) have accounted for more than Jones and **Marvin Harrison**, who also has 59 such performances.

Jones' 58 career regular season games with 100 receiving yards from 2011 to 2020 were the most in NFL history by a player in his first 10 seasons. Moss held the previous mark with 51 such performances in his first 10 campaigns from 1998 to 2007.

Most career 100-yard receiving games in NFL history:

Play	yer 1	00-Yard Receiving Games	
1.	Jerry Rice	76	
2.	Randy Moss	64	
3.	Julio Jones	59	
	Marvin Harrison	59	
5.	Andre Johnson	51	
	Terrell Owens	51	
	Steve Smith	51	
8.	Don Maynard	50	
9.	Larry Fitzgerald	49	
10.	Torry Holt	47	

NFL CAREER RECEIVING YARDS TOP 20

Titans wide receiver **Julio Jones** currently ranks 18th in NFL history in career receiving yards. He leads all active NFL players in the category.

Most career receiving yards in NFL history:

Play	yer	Seasons	Receiving Yards	
1.	Jerry Rice*	1985-2004	22,895	
2.	Larry Fitzgerald	2004-2020	17,492	
3.	Terrell Owens*	1996-2010	15,934	
4.	Randy Moss*	1998-2012	15,292	
5.	Isaac Bruce*	1994-2009	15,208	
6.	Tony Gonzalez*	1997–2013	15,127	
7.	Tim Brown*	1988-2004	14,934	
8.	Steve Smith	2001-2016	14,731	
9.	Marvin Harrison*	1996-2008	14,580	
10.	Reggie Wayne	2001-2014	14,345	
11.	Andre Johnson	2003-2016	14,185	
12.	James Lofton*	1978-1993	14,004	
13.	Cris Carter*	1987-2002	13,899	
14.	Anquan Boldin	2003-2016	13,779	
15.	Henry Ellard	1983-1998	13,777	
16.	Torry Holt	1999–2009	13,382	
17.	Julio Jones	2011-2021	13,265	
18.	Andre Reed*	1985-2000	13,198	
19.	Steve Largent*	1976–1989	13,089	
20.	Jason Witten	2003-2020	13,046	

* Member of the Pro Football Hall of Fame Italics = Active



JONES' ATLANTA RECORDS

From the time the Atlanta Falcons selected **Julio Jones** with the sixth overall pick in the 2011 NFL Draft through his final season with the club in 2020, Jones set several franchise records. Here are the most notable:

- > 12,896 Most career receiving yards
- > 1,871 Most receiving yards in a single season (2015)
- > 959 Most receiving yards as a rookie (2011)
- 848 Most career receptions
- 300 Most receiving yards in a game (vs. Carolina, 10/2/16)
- 182 Most receiving yards in a playoff game (vs. San Francisco, 1/20/13)
- 136 Most receptions in a single season (2015)
- > 58 Most career 100-yard receiving games
- 9 Most 100-yard receiving games in a season (2015 and 2018)
- 3 Most seasons with 100 receptions

MORE TITANS WIDE RECEIVERS

13 - WR CAMERON BATSON 5-8, 175, 4th Year, Texas Tech

- > Promoted from the practice squad to the 53-man roster on Nov. 7, 2020.
- > Originally signed with the Titans as an undrafted free agent following the 2018 NFL Draft.
- ➤ In 2019, he spent the entire season on injured reserve after suffering an injury during training camp.
- ➤ In 2020, he appeared in 12 games with one start and totaled 12 receptions for 100 yards and one touchdown. He added four rushing attempts for 20 yards and 11 kickoff returns for 231 yards (21.0 avg.). He appeared in one playoff game and caught one pass for six yards.
- > As a rookie, appeared in 11 games with two starts at wide receiver and posted eight catches for 82 yards.
- ➤ A native of Oklahoma City, Okla., he appeared in 50 games over four seasons at Texas Tech and totaled 157 receptions for 1,499 yards and 14 touchdowns. He also returned 22 kickoffs for 417 yards and returned 65 punts for 394 yards. Batson was roommates with Kansas City Chiefs quarterback Patrick Mahomes at Texas Tech.
- > He was the valedictorian of his class at Millwood (Okla.) High School. 2021 Game Notes:
- > At New York Jets (10/3), helped send the game to overtime with a twoyard touchdown reception with 16 seconds remaining in the fourth quarter. It was his second career touchdown reception and his first of 2021.
- > Against Buffalo (10/18), returned five kickoffs for 80 yards before leaving the game in the second quarter with a knee injury.
- Placed on injured reserve on Oct. 19, 2021.

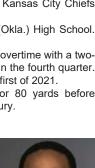
10 - WR DEZ FITZPATRICK

6-2, 208, Rookie, Louisville

- ➤ The Titans selected Dez Fitzpatrick in the fourth round (109th overall) of the 2021 NFL Draft. He spent the first nine games of his rookie season on the practice squad before being signed to the 53-man roster on Nov. 13, 2021.
- ➤ A native of Farmington Hills, Mich., he played four seasons at Louisville (2017-20) and recorded 154 receptions for 2,589 yards with 21 touchdowns
- during his career. His 154 receptions ranked ninth in Louisville annals, and his 2,589 receiving yards ranked sixth in Cardinals history.
- ➤ He tied for fifth in program history with 21 career touchdown catches and tied for 10th in team annals with eight 100-yard receiving games.
- ➤ In 2020, he appeared in 11 games with nine starts and finished the season with 43 catches for 833 yards and three touchdowns.

2021 Game Notes:

- > Against New Orleans (11/14), played his first NFL game and recorded his first NFL reception in the third quarter (no gain).
- > Against Houston (11/21), totaled three receptions for 35 yards and one touchdown in his second career game. He recorded his first career touchdown reception, hauling in an 18-yard pass from Ryan Tannehill in the third quarter.
- At New England (11/28), caught a 14-yard pass.
- Placed on reserve/COVID-19 on Dec. 14.





88 - WR MARCUS JOHNSON

6-1, 207, 4th Year, Texas

- > The Titans signed Marcus Johnson to the team's practice squad during the 2020 postseason to add depth and experience to the receiving corps.
- ➤ Johnson has appeared in 34 career games with nine starts for the Philadelphia Eagles (2016-17) and Indianapolis Colts (2018-20), and has caught 42 passes for 679 yards and three touchdowns. He has also spent time with the Seattle Seahawks.



- ➤ In 2020, Johnson appeared in 11 games with three starts, and hauled in 14 receptions for 255 yards while with the Colts.
- ➤ In 2019, Johnson set career-highs in games started (six), receptions (17), receiving yards (277) and receiving touchdowns (two).
- ➤ While at the University of Texas, Johnson saw action in 42 games with 18 starts over four seasons at Texas (2012-15), and tallied 61 receptions for 793 yards and four touchdowns.
- > Johnson originally signed with the Philadelphia Eagles as a rookie free agent on May 5, 2016.
- > He is a native of Clear Springs, Texas.

2021 Game Notes:

- > Placed on injured reserve on Sept. 2, 2021.
- > Activated from injured reserve on Oct. 9, 2021.
- ➤ At Jacksonville (10/10), started in his first game in a Titans uniform and led the team with 52 receiving yards on three receptions (tied for team lead). He sparked a touchdown drive with a 22-yard reception in the second quarter.
- > Against Buffalo (10/18), returned two kickoffs for 53 yards, including a 31-yard return.
- > Against New Orleans (11/14), led the team with five receptions for 100 yards, tying his career high for receptions in a game (five against Cincinnati on Oct. 18, 2020). His yardage total ranked third in his career. He logged his third career 100-yard receiving game and his first such performance with the Titans. In the first quarter, he took a pass from Ryan Tannehill 50 yards to set up a field goal. The play tied for the second-longest reception of his career, and it was his longest catch since a 55-yarder as a member of the Indianapolis Colts against Cincinnati on Oct. 13, 2020.
- Placed on season-ending injured reserve on Nov. 23.

81 - WR RACEY MCMATH

6-3, 217, Rookie, Louisiana State

- > The Titans selected Racey McMath with the 205th overall pick in the sixth round of the 2021 NFL Draft.
- ➤ A native of New Orleans, La., he spent four seasons at LSU, appearing in 34 total games with six starts, 33 receptions for 522 yards and four touchdowns. He was a key contributor during the Tigers' 2019 national championship campaign.



> As a senior (2020), started all six games in which

he appeared and caught 14 passes for 195 yards and one touchdown. Added a pair of special teams tackles and a forced fumble.

- ➤ In 2019, he appeared in 14 games producing career highs with 17 receptions, 285 receiving yards and three touchdowns during a national championship season.
- ➤ He is a native of New Orleans, La.

2021 Game Notes:

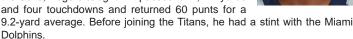
Regular Season Week 16: Titans vs. 49ers

- > Against Arizona (9/12), made his NFL debut.
- Placed on injured reserve on Oct. 8 and activated on Dec. 11.
- > Against Jacksonville (12/12), gained nine yards on his first career reception in the third quarter.

80 - WR CHESTER ROGERS

6-0, 184, 5th Year, Grambling State

- ➤ Rogers joined the Titans as a member of their practice squad in September 2020. He spent the remainder of the 2020 campaign on the practice squad.
- Fig. He entered the NFL as a rookie free agent with the Indianapolis Colts in 2016. In four seasons with the Colts, Rogers caught 111 passes for 1,221 yards and four touchdowns and returned 60 punts for a



- ➤ In 2019, he appeared in 12 games with six starts for the Colts and posted 16 receptions for 179 yards and two touchdowns.
- ➤ In 2018, Rogers appeared in all 16 games for the Colts and amassed career-highs with 53 receptions, 485 receiving yards and two touchdowns.
- > A native of Huntsville, Ala., he played in 40 games at Grambling State and finished with 155 receptions for 2,257 yards and 17 touchdowns. Also had seven carries for 72 yards, two kickoff returns for 61 yards and eight punt returns for 70 yards and one touchdown.

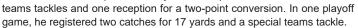
2021 Game Notes:

- > Against Arizona (9/12), tied for the team lead with four receptions and led the club with 62 receiving yards, including a 39-yard catch on a flea flicker in the second quarter. He added a 14-yard kickoff return.
- > At Seattle (9/19), totaled two receptions for 22 yards and three punt returns for 32 yards, while setting career highs with six kickoff returns for 100 yards.
- > Against Indianapolis (9/26), caught a six-yard touchdown pass from Ryan Tannehill in the first quarter. It was his first touchdown reception in a Titans uniform and his sixth career touchdown catch. He also totaled 44 yards on three punt returns, including returns of 12 yards and 18 yards in the first quarter and 14 yards in the third quarter.
- ➤ At New York Jets (10/3), totaled five receptions for 63 yards and three punt returns for 44 yards (14.7 avg.). His five receptions were the most he had in a game since a seven-catch effort as a member of the Indianapolis Colts against the New York Giants on Dec. 23, 2018. His 63 receiving yards made up his best total since he had 66 yards for the Colts at the New England Patriots on Oct. 4, 2018. He recorded a 21-yard punt return in the first quarter.
- ➤ At Indianapolis (10/31), returned two punts for 21 yards, including a 19-yard return.
- ➤ Against Houston (11/21), caught four passes for 41 yards and added four punt returns for 20 yards, including a long punt return of 16 yards.
- Against Jacksonville (12/12), caught one pass for 13 yards. He added three punt returns for 13 yards and one kickoff return for 25 yards.
- ➤ At Pittsburgh (12/19), tied for the team lead with four receptions and finished second on the squad with 30 receiving yards. He added 48 total yards on two punt returns and 40 yards on two kickoff returns. In the first quarter, he recorded a career-long 55-yard punt return. His previous career long was 51 yards against the Titans as a member of the Indianapolis Colts on Nov. 18, 2018. Rogers recorded the longest punt return by a Titans player since Darius Reynaud had 69- and 81-yard touchdown returns against the Jacksonville Jaguars on Dec. 30, 2012.

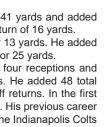
15 - WR NICK WESTBROOK-IKHINE (pronounced uh-KEEN-uh)

6-2, 211, 2nd year, Indiana

- ➤ The Lake Mary, Fla., native was originally signed by the Titans as an undrafted free agent on May 7, 2020. He was promoted to the Titans active roster on Sept. 16, 2020.
- ➤ In 2020, he appeared in 14 games with one start and totaled three receptions for 33 yards, two special



> The former Indiana product appeared in 52 games with 36 starts and totaled 144 receptions for 2,226 yards with 16 touchdowns over four collegiate seasons.





TennesseeTitans.com/Media



- ➤ Westbrook-Ikhine ranked sixth in school history in catches, seventh in yardage and touchdowns, and tied for seventh in 100-yard receiving games (six). He became the seventh Hoosier to reach 125 receptions and 2,000 yards.
- As a senior (2019), caught 42 passes for 572 yards and five touchdowns. His touchdowns total tied for the team lead.
- ➤ As a junior (2018), recorded 42 catches for a team-leading 590 yards and four touchdowns. He averaged 49.2 yards per game and 14.0 yards per catch, which both ranked first on the team.
- > As a sophomore (2016), totaled 995 receiving yards to lead the team and ranked seventh on Indiana's single-season list.

2021 Game Notes:

- ➤ Against Indianapolis (9/26), established career highs and led the team with four receptions for 53 yards, including a touchdown. He scored his first career touchdown on an 18-yard pass from Ryan Tannehill in the second quarter. In the fourth quarter, he drew a 30-yard pass interference penalty to help set up a touchdown three plays later.
- > At New York Jets (10/3), posted three receptions for 29 yards.
- > Against Buffalo (10/18), totaled 27 yards on three receptions on Monday Night Football. All of his catches came during the game-winning touchdown drive in the fourth quarter. He added a special teams tackle.
- > At Indianapolis (10/31), posted two receptions for 16 yards and a touchdown, and he added a special teams tackle. He registered a five-yard touchdown reception in the third quarter, giving him his second touchdown catch of 2021 (second career).
- > Against New Orleans (11/14), caught one pass for 10 yards and also recovered the Saints' onside kick late in the fourth quarter to preserve the victory.
- > Against Houston (11/21), led the team with 107 yards on seven receptions (second on team), setting career highs in both categories. He went over the 100-yard mark with a 14-yard catch in the fourth quarter to register his first career 100-yard game. He caught a 46-yard pass from Ryan Tannehill in the fourth quarter to record the longest reception of his career.
- ➤ At New England (11/28), started and recorded a team-high 25 yards on a pair of receptions (tied for team lead), including a touchdown. In the second quarter, he caught a one-yard touchdown pass from Ryan Tannehill to notch his third career touchdown reception and his third of 2021.
- > Against Jacksonville (12/12), caught three passes for 31 yards.
- > At Pittsburgh (12/19), led the offense with 32 receiving yards and tied for the team lead with four receptions.



TITANS OFFENSIVE LINEMEN

CENTERS

No.	Name	Ht	Wt	Exp	College
60	Jones, Ben	6-3	308	10	Georgia
61	Levin, Corey	6-4	307	3	Chattanooga

GUARDS

No.	Name	Ht	Wt	Exp	College
62	Brewer, Aaron	6-1	295	2	Texas State
64	Davis, Nate	6-3	316	3	Charlotte
75	Radunz, Dillon	6-6	301	R	North Dakota St.
76	Saffold III Rodger	6-5	325	12	Indiana

TACKLES

No.	Name	Ht	Wt	Exp	College
66	Kemp, Brandon (IR)	6-6	317	1	Valdosta State
71	Lamm, Kendall	6-5	310	7	Appalachian State
77	Lewan, Taylor	6-7	309	8	Michigan
72	Quessenberry, David	6-5	310	3	San Jose State

#64 • G NATE DAVIS

6-3, 316, 3rd Year, Charlotte Click for complete bio

Nate Davis is in his third NFL season in 2021. He was selected by the Titans in the third round (82nd overall) of the 2019 NFL Draft.

Davis started all 16 games at right guard in 2020, giving him 28 consecutive starts dating back to the final 12 games of his rookie season. He also started all four of the team's postseason games from 2019 to 2020.



Davis was a part of a 2020 offense that tied for the second-overall ranking in the NFL (396.4 yards per game), finished second in rushing (168.1), and allowed the sixth-fewest sacks (25). Davis helped pave the way for **Derrick Henry** to produce the NFL's eighth all-time 2,000-yard rushing season (2,027).

As a rookie in 2019, Davis played in 13 games with 12 starts at right guard. It was the highest number of starts at guard by a Titans rookie since **Chance Warmack's** 16 starts in 2013. He also started all three of the team's postseason games.

In four seasons at Charlotte (2015-18), Davis appeared in 41 career games with 37 starts. A four-year starter on the offensive line, Davis started at guard from 2015-17 before switching to right tackle for his senior season in 2018.

He is a native of Ashburn, Va.

Davis' Career Regular Season Games Played/Games Started:

Year	Team	GP	GS	Starts by Position	
2019	Ten	13	12	RG-12	
2020	Ten	16	16	RG-16	
2021	Ten	11	11	RG-11	
NFL To	tals	40	39	RG-39	

Davis' Career Postseason Games Played/Games Started:

Year	Team	GP	GS	Starts by Position	
2019	Ten	3	3	RG-3	
2020	Ten	1	1	RG-1	
Plavof	f Totals	4	4	RG-4	

#60 • C BEN JONES

6-3, 303, 10th Year, Georgia Click for complete bio

Center **Ben Jones** is in his 10th NFL season and his sixth campaign with the Titans in 2021. He was signed as an unrestricted free agent on March 10, 2016.

From 2012 through 2020, Jones appeared in 143 of 144 possible regular season games, including starts in all but one game during his first five seasons in Tennessee.



In 2020, Jones started every game at center and was a part of an offense that tied for the second-overall ranking in the NFL (396.4 yards per game), finished second in rushing (168.1), and allowed the sixth-fewest sacks (25). He helped pave the way for **Derrick Henry** to produce the NFL's eighth all-time 2,000-yard rushing season (2,027).

In 2019, Jones captained an offensive line that helped Henry win the NFL's rushing title (1,540 yards). He started all three playoff games en route to an AFC Championship Game appearance.

On Dec. 12, 2019, Jones was named the Titans nominee for the Walter Payton NFL Man of the Year Award. Considered one of the league's most prestigious honors, the award recognizes an NFL player for outstanding community service activities off the field, as well as excellence on the field.

On Nov. 3, 2019, Jones' streak of 120 consecutive games played and 88 consecutive starts came to an end when he was deactivated with a concussion. At the time, Jones' consecutive games streak tied Kansas City's **Mitchell Schwartz** for the longest active streak in the NFL among offensive linemen, and his starting streak ranked first in the NFL among all centers.

Jones started all 16 games at center in 2018, registering a start in every contest for the fifth consecutive season, dating back to his third year in Houston (2014).

In his first year in Tennessee, Jones played a key role in an offensive turnaround. The veteran was a key cog in a line that helped the Titans finish 11th overall in offense, third in rushing and tied for seventh in fewest sacks allowed.

Jones was originally selected by the Houston Texans in the fourth round (99th overall) of the 2012 NFL Draft. Over the following four seasons, he started contests at center and both guard spots. He was a starter on two playoff teams in Houston (2012 and 2015).

In 2015, Jones started every game at center, extending his streak of consecutive regular season games played to 64, which was the second-longest active streak among NFL centers at the conclusion of the season.

A native of Centreville, Ala., Jones attended the University of Georgia, where his 49 total starts ranked third in school annals. He was a two-time All-SEC selection by the league's coaches and was named to Georgia's Team of the Decade. As a senior (2011), the team captain earned All-SEC first-team honors.

Jones' Career Regular Season Games Played/Games Started:

Year	Team	ĞP	GS	Starts by Position
2012	Hou	16	10	RG-10
2013	Hou	16	1	RG-1
2014	Hou	16	16	LG-16
2015	Hou	16	16	C-16
2016	Ten	16	16	C-16
2017	Ten	16	16	C-16
2018	Ten	16	16	C-16
2019	Ten	15	15	C-15
2020	Ten	16	16	C-16
2021	Ten	14	14	C-14
NFL Totals		157	136	C-109, LG-16, RG-11

Jones' Career Postseason Games Played/Games Started:

001103	Ourcer <u>r</u>	03130	<u> </u>	inico i laycaroanico otari	
Year	Team	GP	GS	Starts by Position	
2012	Hou	2	2	RG-2	
2015	Hou	1	1	C-1	
2017	Ten	2	2	C-2	
2019	Ten	3	3	C-3	
2020	Ten	1	1	C-1	_
Playof	f Totals	9	9	C-7 RG-2	

#77 • T TAYLOR LEWAN

6-7, 309, 8th Year, Michigan Click for complete bio

Tackle **Taylor Lewan** is in his eighth NFL season in 2021. He was selected by the Titans with the 11th overall pick of the 2014 NFL Draft.

Lewan's 2020 season was cut short after he was placed on injured reserve on Oct. 19, 2020, one day after suffering a knee injury against the Houston Texans. He started each of the team's first five games of the season.



In 2019, Lewan registered 12 starts during the regular season, anchoring an offensive line that helped running back **Derrick Henry** win the NFL's rushing title (1,540 yards). He started all three playoff games, including the AFC Championship Game.

Lewan was named to the Pro Bowl for the third consecutive season in 2018. He played and started in 15 of the team's 16 games at left tackle, marking his fourth consecutive season with at least 15 starts.

In 2017, Lewan became the team's first offensive lineman to make multiple Pro Bowls since center **Kevin Mawae** from 2008–2009. Lewan started all 16 games for the second consecutive season in 2017 and added starts in both postseason contests.

In 2016, Lewan started all 16 games for the first time. The left tackle was the anchor a line that helped the Titans finish 11th overall in offense, third in rushing and tied for seventh in fewest sacks allowed.

In 2015, Lewan started the first 15 games of the season at left tackle before missing the finale with a concussion.

As a rookie in 2014, Lewan played in 11 games with six starts before suffering an ankle injury. He played as a reserve for the first five games and then started in six consecutive contests before the injury caused him to be inactive the final five weeks. For his efforts, Lewan was named to the Pro Football Writers of America All-Rookie Team.

In four seasons at Michigan, Lewan appeared in 50 games with 48 starts at left tackle. He started the final 41 games of his career and was named the Big Ten Conference Offensive Lineman of the Year in 2012 and 2013. As a senior in 2013, he started all 13 games at left tackle for the third consecutive season and was named second-team *Associated Press* All-American.

At the 2014 NFL Scouting Combine, he ran the 40-yard dash in 4.87 seconds, beating all other offensive linemen in his class and clocking the fourth-fastest time among offensive linemen in the last five years (2010-14). He also ranked among the top offensive linemen at the 2014 combine in the broad jump (first at nine feet, nine inches), vertical jump (tied for third at 30.5 inches) and three-cone drill (fourth at 7.39 seconds).

A native of Cave Creek, Ariz., Lewan became the first offensive tackle selected by the Titans/Oilers in the first round since tackle Brad Hopkins (13th overall) in 1993.

Lewan's Career Regular Season Games Played/Games Started:

Year	Team	GP	GS	Starts by Position
2014	Ten	11	6	LT-6
2015	Ten	15	15	LT-15
2016	Ten	16	16	LT-16
2017	Ten	16	16	LT-16
2018	Ten	15	15	LT-15
2019	Ten	12	12	LT-12
2020	Ten	5	5	LT-5
2021	Ten	11	11	LT-11
NFL Totals		101	96	LT-96

Lewan's Career Postseason Games Played/Games Started:

Year	Team	GP	GS	Starts by Position	
2017	Ten	2	2	LT-2	
2019	Ten	3	3	LT-3	
2020	Ten	0	0		_
Playoff	Totals	5	5	LT-5	



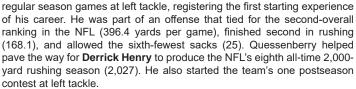
#72 • T DAVID QUESSENBERRY

6-5, 310, 3rd Year, San Jose State Click for complete bio

TennesseeTitans.com/Media

David Quessenberry first entered the NFL in 2013 and originally joined the Titans in 2018, spending the final 15 games of the season on the practice squad.

In 2020, he was promoted from the Titans practice squad to the 53-man roster on Oct. 27. He appeared in 12 games and started the final six



The La Jolla, Calif., native appeared in four games in 2019 with the Titans and recorded his first career touchdown catch.

The 6-foot-5-inch, 305-pounder was originally drafted by the Houston Texans in the sixth round (176th overall) of the 2013 NFL Draft.

He spent his rookie season on injured reserve and then spent the 2014-16 seasons on reserve/non-football illness list after being diagnosed with non-Hodgkin's lymphoma in June 2014. He was medically cleared and returned to action in 2017 as a member of the Texans practice squad. He was signed to the active roster on Dec. 19, 2017 and appeared in two contests for Houston.

In four seasons at San Jose State (2009-12), Quessenberry appeared in 49 games, starting the final 37 contests he appeared in at left tackle.

Quessenberry's Career Regular Season Games Played/Games Started:

Year	Team	GP	GS	Starts by Position	
2017	Hou	2	0		
2019	Ten	4	0		
2020	Ten	12	6	LT-6	
2021	Ten	14	14	RT-14	
NFL To	tals	32	20	RT-14, LT-6	

Quessenberry's Career Postseason Games Played/Games Started:

			. <u> </u>	- concentration in jour current			
Year	Team	GP	GS	Starts by Position			
2020	Ten	1	1	LT-1			
Plavof	f Totals	1	1	LT-1			

#76 • G RODGER SAFFOLD III

6-5, 325, 12th Year, Indiana Click for complete bio

Guard **Rodger Saffold III** is in his 12th NFL season and his third campaign with the Titans in 2021. He was signed by the Titans as an unrestricted free agent from the Los Angeles Rams on March 15, 2019.

In 2020, Saffold started 15 games at left guard in the NFL's second-overall ranked offense (396.4

yards per game). The Titans also finished second in rushing (168.1) and allowed the sixth-fewest sacks (25) in the league. Saffold helped pave the way for **Derrick Henry** to produce the NFL's eighth all-time 2,000-yard rushing season (2,027).

In 2019, Saffold started all 16 games for the second consecutive season and for the fourth time in his career. He was a key member of an offensive line that helped running back **Derrick Henry** win the NFL's rushing title (1,540 yards). He started all three playoff games, including the AFC Championship Game.

During the first nine seasons of his career (2010-18), Saffold appeared in 114 regular season games with 111 starts for the Rams. He also gained experience in the postseason, starting four career playoff games, including all three postseason contests on the Rams' run to Super Bowl LIII at the conclusion of 2018.

From 2017-18, Saffold played an integral role in one of the NFL's topranked offenses. According to STATS Inc., he allowed only two sacks during that time.

Saffold is extremely versatile, having started with the Rams at right tackle (three games), left tackle (36), right guard (13) and left guard (43).

A native of Bedford, Ohio, he spent four seasons at Indiana University (2006-09), where he started 41 career games and earned All-Big Ten honors as a senior.

Saffold was originally selected by the Rams in the second round (33rd overall) of the 2010 NFL Draft.

Saffold's Career Regular Season Games Played/Games Started:

Year	Team	GP	GS	Starts by Position	
2010	StL	16	16	LT-16	
2011	StL	9	9	LT-9	
2012	StL	10	10	LT-10	
2013	StL	12	9	RG-5, RT-3, LT-1	
2014	StL	16	16	LG-13, RG-3	
2015	StL	5	5	RG-5	
2016	LAR	15	15	LG-12, LT-2, RT-1	
2017	LAR	15	15	LG-15	
2018	LAR	16	16	LG-16	
2019	Ten	16	16	LG-16	
2020	Ten	15	15	LG-15	
2021	Ten	13	13	LG-13	
NFL To	tals	158	155	LG-100, LT-38, RG-13, RT-4	

Saffold's Career Postseason Games Played/Games Started:

Year	Team	GP	GS	Starts by Position	
2017	LAR	1	1	LG-1	
2018	LAR	3	3	LG-3	
2019	Ten	3	3	LG-3	
2020	Ten	1	1	LG-1	
Playoff	Totals	8	8	LG-8	

MORE TITANS OFFENSIVE LINEMEN

62 - G/C AARON BREWER

6-1, 295, 2nd year, Texas State

- > Brewer was signed by the Titans as an undrafted free agent on May 7, 2020.
- ➤ As a rookie in 2020, he appeared in 12 games with one start at left guard (Nov. 22 at Baltimore) before landing on reserve/COVID-19 for the postseason.
- > The Dallas, Texas, native appeared in 48 games with 47 consecutive starts in four seasons at Texas State.
- > He started at least five games at every position on the offensive line. He totaled eight starts at left tackle, seven starts at left guard, 15 starts at center, five starts at right guard and 12 starts at right tackle.



As a senior, he started all 12 contests at right tackle and earned All-Sun Belt second-team recognition. He was the highest-graded offensive lineman in the Sun Belt Conference (82.8) by Pro Football Focus, surrendering just three combined sacks and hits in 496 snaps in pass protection.

71 - T KENDALL LAMM

6-5, 310, 7th Year, Appalachian State

> The Titans signed tackle Kendall Lamm during the 2021 offseason after he spent the 2019 and 2020 season with the Cleveland Browns.

- > In his first six seasons, Lamm appeared in 74 games with 27 starts for the Texans (2015-18) and the Browns (2019-2020).
- > In 2020, Lamm appeared in 15 games with one start. He also hauled in his first career touchdown

as he caught a one-yard touchdown pass in the second quarter against Tennessee (12/6).

- ➤ He has primarily lined up at right tackle (15) during his NFL career, but has also made starts at left tackle (two) and as an extra tackle (10).
- > As a rookie in 2015, Lamm started four games for Houston and caught a seven-yard reception resulting in a first-down.

The Charlotte, N.C. native was a four-year starter at Appalachian State (2011-14) where he appeared in 44 games with 42 starts at left tackle.

61 - C/G COREY LEVIN

6-4, 307, 3rd year, Chattanooga

> Levin was claimed by the Titans off waivers from the New York Jets on Sept. 1, 2021, rejoining the team that selected him in the sixth round (217th overall) of the 2017 NFL Draft. After spending the first four games of 2021 on the practice squad, he was signed to the 53-man roster on Oct. 8.



Regular Season Week 16: Titans vs. 49ers

> He played in 16 games during his previous stint with the Titans (2017-18) before spending time with

Denver and Chicago in 2019 and New England in 2020. He signed with the Jets during the 2021 offseason and was there through the 2021 preseason. ➤ In 2018, he appeared in all 16 games for the Titans with one start (Oct. 21 vs. the Chargers in London).

- ➤ As a rookie in 2017, Levin spent the entire season on the 53-man roster but did not see game action. He was inactive 14 times and did not play in two other contests.
- > A native of Dacula, Ga., he appeared in 52 career games with 51 starts at Chattanooga, 45 of which were consecutive. He developed versatility over his four-year collegiate career, making starts at left guard, and both tackle spots.

> 75 - OL DILLON RADUNZ

6-6, 301, Rookie, North Dakota State

- > The Titans used their second-round selection in the 2021 NFL Draft on offensive lineman Dillon Radunz.
- > A native of Becker, Minn., Radunz declared for the NFL Draft after North Dakota State's Ione fall game his senior season, choosing to forego the Bisons' spring football schedule.



- > He started 32 collegiate games at NDSU and was
- a member of four Missouri Valley Football Conference championship teams and three NCAA Division I football national championships.
- In 2020, he made his 32nd consecutive and final start at left tackle for the Bison in the Oct. 3 season opener against Central Arkansas and helped the Bison rush for 276 yards in the 39-28 victory.
- As a junior in 2019, he started all 16 games at left tackle. In 12 regular season games, he played 682 snaps with 63 knockdowns and zero sacks allowed. NDSU rushed for a school-record 4,601 yards.
- He is a native of Becker, Minn.



No.	Name	Ht	Wt	Exp	College
96	Autry, Denico	6-5	285	8	Mississippi State
97	Coley, Trevon (IR)	6-1	300	5	Florida Atlantic
90	Jones, Naquan	6-3	313	R	Michigan State
91	Murchison, Larrell	6-2	297	2	North Carolina St.
95	Peko, Kyle	6-1	305	3	Oregon State
98	Simmons, Jeffery	6-4	305	3	Mississippi State
93	Tart, Teair	6-2	304	2	Florida International

#96 • DL DENICO AUTRY

6-5, 285, 8th Year, Mississippi State Click for complete bio

Defensive lineman Denico Autry is in his eighth NFL season and his first season with the Titans in 2021. He was signed by the Titans as an unrestricted free agent on March 19, 2021.

After entering the NFL as a rookie free agent with the Oakland Raiders in 2014, Autry played four seasons with the Raiders (2014-17) and then



three seasons with the Indianapolis Colts (2018-20). During that time he appeared in 96 games with 56 starts and amassed 200 tackles, 30.5 sacks, 53 quarterback hits, 17 passes defensed, three forced fumbles and three fumble recoveries.

Autry also produced a total of eight blocked kicks from 2014 to 2020: two field goals, five extra points and one punt. That was three more than the next-closest NFL players on the list (five by Margus Hunt and Ra'Shede Hageman).

Over his three seasons in Indianapolis, his 20 total sacks ranked in the top 15 in the NFL for defensive linemen.

In 2020, Autry collected 33 tackles, 7.5 sacks, 10 quarterback pressures and nine tackles for loss in 14 games with the Colts. His 13 starts were the second-highest total of his career (14 in 2019).

In 2018, Autry led the Colts with a career-best nine sacks in his first season in Indianapolis. He also posted career highs with 13 tackles for loss and two forced fumbles.

The Albemarle, N.C., native played in 26 games (23 starts) in two seasons at Mississippi State University, totaling 73 tackles, 16 tackles for loss, six sacks and three forced fumbles. He spent his first two collegiate seasons at East Mississippi Community College where he was an NJCAA All-American and national champion.



2021 Game Notes:

TennesseeTitans.com/Media

- > Against Arizona (9/12), registered a tackle in his Titans debut.
- > At Seattle (9/19), registered a four-yard sack of Russell Wilson in the second quarter, and later in the same drive, he shared a seven-yard sack with Jeffery Simmons. His 1.5 sacks were his first as a member of the Titans. It was his ninth career game with 1.5 or more sacks. He totaled three tackles and two quarterback pressures in the contest.
- > Against Indianapolis (9/26), recorded his first start of the season and tallied five quarterback pressures against his former team.
- > At New York Jets (10/3), credited with three tackles, two tackles for loss and five quarterback pressures in his 100th career game in the regular season
- > At Jacksonville (10/10), posted one tackle and one quarterback pressure.
- > Against Buffalo (10/18), deflected a Josh Allen pass that was then intercepted by Kevin Byard in the second quarter, leading to a Titans touchdown on the subsequent drive. He added six quarterback pressures.
- > Against Kansas City (10/24), totaled three tackles and a team-high two sacks, logging his eighth career game with at least two sacks. He recorded a 10-yard sack on third down in the third quarter, and on the next play the Chiefs missed a 57-yard field goal. He added an eight-yard sack to end a Chiefs drive on fourth down in the fourth quarter.
- > At Indianapolis (10/31), posted three tackles.
- ➤ At Los Angeles Rams (11/7), totaled three tackles, 1.5 sacks and two passes defensed. He registered a nine-yard sack of Matthew Stafford in the first quarter and split a six-yard sack with Harold Landry III in the third quarter. He secured the fourth season of his career with at least five sacks.
- Against New Orleans (11/14), posted one tackle, a quarterback pressure and one pass defensed.
- > Against Houston (11/21), totaled one tackle and one pass defensed.
- > At New England (11/28), posted a pair of quarterback pressures.
- ➤ Against Jacksonville (12/12), dropped Trevor Lawrence for a nine-yard sack in the first quarter. He led the team with four quarterback pressures and notched two total tackles.
- > At Pittsburgh (12/19), registered a sack in the fourth quarter, dropping Ben Roethlisberger for a one-yard loss. It secured his second consecutive season with at least seven sacks and his third career season with at least seven sacks.

Autry's Career Regular Season Statistics:

Year	Team	GP	GS	Tackle	Sack	QBP	TFL	Int	PD	FF	FR
2014	Oak	10	0	13	0.0	1	3	0	0	0	0
2015	Oak	14	8	29	3.0	7	6	0	4	0	0
2017	Oak	16	3	35	5.0	9	9	0	7	0	0
2018	Ind	12	11	37	9.0	11	13	0	1	2	1
2019	Ind	14	14	32	3.5	11	4	0	4	1	0
2020	Ind	14	13	33	7.5	10	9	0	0	0	0
2021	Ten	14	11	23	7.0	38	8	0	5	0	0
Totals		110	67	239	37.5	91	58	0	24	3	3

Autry's Career Postseason Statistics:

Year	Team	GP	GS T	ackle	Sack	QBP	TFL	Int	PD	FF	FR
2016	Oak	1	0	3	0.0	0	2	0	1	0	0
2018	Ind	2	2	4	1.0	3	2	0	0	0	0
2020	Ind	1	1	4	1.5	2	1	0	0	1	0
Totals		4	3	11	2.5	5	5	0	1	1	0

Autry's Regular Season Single-Game Highs:

Tackles - 9 vs. Houston (9/30/18)

Sacks - 3 at Jacksonville (12/2/18)

Forced Fumbles - 2 at Jacksonville (12/2/18)

Fumble Recovery - 1 (Three times, last vs. Miami, 11/25/18) Pass Defensed - 2 (Three times, last at L.A. Rams, 11/7/21)

Tackles for Loss - 4 vs. Houston (9/30/18)

Autry's Playoff Single-Game Highs:

Tackles - 4 (Three times, last at Buffalo, 1/9/21)

Sacks - 1.5 at Buffalo (1/9/21)

Forced Fumbles - 1 at Buffalo (1/9/21)

Passes Defensed - 1 at Houston (1/7/17)

Tackles for Loss - 2 (Twice, last at Kansas City, 1/12/19)



SACKS BY DTs FROM 2018-21

In the past four seasons, Titans defensive tackle **Denico Autry** ranks in the NFL's top five in sacks among players at his position.

From 2018 to 2020, when Autry played for the Indianapolis Colts, he produced a total of 20 sacks. During that time, only five NFL players whose primary position was defensive tackle (or nose tackle) had more sacks than him

Most total sacks among defensive tackles or nose tackles (primary position) from 2018 to 2021:

Play	Sacks	
1.	Aaron Donald	56.5
2.	Chris Jones	39.0
3.	DeForest Buckner	35.5
4.	Cameron Heyward	28.0
5.	Denico Autry	27.0
6.	Jonathan Allen	23.5
7.	Javon Hargrave	22.5
8.	Fletcher Cox	21.5
9.	Larry Ogunjobi	20.5
	Jarran Reed	20.5

MOST TOTAL BLOCKS FROM 2014-2020

During his first seven NFL seasons (2014-20), **Denico Autry** recorded a total of eight blocks, getting a hand on five extra point attempts, two field goals and one punt. Autry led the NFL in total blocks during that time, three ahead of the next-closest players on the list (five by **Margus Hunt** and **Ra'Shede Hageman**).

Most total blocked field goals, extra points and punts from 2014 to 2020:

	Blocked									
Player		FG	PAT	Punt	Total					
1.	Denico Autry	2	5	1	8					
2.	Margus Hunt	2	3	0	5					
	Ra'Shede Hageman	1	4	0	5					
4.	William Gholston	2	2	0	4					
	Vincent Taylor	3	1	0	4					
	Cory Littleton	0	0	4	4					
	Derek Barnett	2	2	0	4					
	Henry Anderson	2	1	1	4					
9.	Shaquil Barrett	0	2	1	3					
	A'Shawn Robinson	2	1	0	3					

#98 • DT JEFFERY SIMMONS

6-4, 305, 3rd Year, Mississippi State Click for complete bio

TennesseeTitans.com/Media

Defensive lineman **Jeffery Simmons** is in his third NFL season in 2021. He was selected by the Titans in the first round (19th overall) of the 2019 NFL Draft.

In 2020, Simmons appeared and started in 15 games. With three defensive fumble recoveries, he tied **Chase Young** for the most in the NFL in 2020



and was the first Titans defender with three fumble recoveries in a season since 2005, when linebacker **Brad Kassell** accomplished the feat. Simmons ranked second on the team with 19 quarterback pressures and added 49 tackles, three sacks, three tackles for loss, five passes defensed and one forced fumble. In the franchise's "Titans era" (since 1999), he became the first player to post at least three fumble recoveries, three sacks and five passes defensed in the same season. He also had three tackles and a tackle for loss in one playoff contest.

Simmons began his rookie season on the non-football injury list due to a knee injury he suffered during training in February 2019. He missed the first six games of the season before joining the 53-man roster in Week 7.

His rookie totals included 40 tackles, two sacks, two tackles for loss, 14 quarterback pressures and one pass defensed in nine games (seven starts). He added four tackles, three quarterback pressures and a fumble recovery in three playoff contests.

During a three-year career as a defensive tackle at Mississippi State, Simmons appeared in 38 contests with 28 starts. He finished his career ranked sixth in school history with 32.5 in tackles for loss. He also tied for sixth in MSU annals with five forced fumbles and tied for fourth with three blocked kicks. His totals also included 163 tackles, seven sacks, seven passes defensed and two defensive touchdowns.

He was a first-team All-SEC selection as a sophomore and junior and was one of two players in the nation to be named a Bednarik Award Semifinalist in both 2017 and 2018.

As a junior in 2018, Simmons was named second-team All-American after totaling 63 tackles, 17 tackles for loss and two sacks. His 17 tackles for loss led the team, ranked fourth in the SEC and were the third-most in single-season school history.

During his sophomore season (2017), he set a career high with five sacks and added 12 tackles for loss. With three total blocked kicks and punts, he became the first SEC player since 2004 to lead the nation in the category.

Simmons is a native of Macon, Miss.

2021 Game Notes:

- > Against Arizona (9/12), totaled five tackles, including a sack. He ended a Cardinals drive with a seven-yard sack on third down in the third quarter.
- > At Seattle (9/19), shared a seven-yard sack with Denico Autry in the second quarter and added a pair of quarterback pressures.
- > Against Indianapolis (9/26), tallied three tackles, seven quarterback pressures and one pass defensed.





- At New York Jets (10/3), posted four tackles, including a tackle for loss.
 At Jacksonville (10/10), totaled three tackles, four quarterback pressures, one tackle for loss and one pass defensed.
- > Against Buffalo (10/18), totaled five tackles, one sack, one tackle for loss and six quarterback pressures. He sacked Josh Allen for a seven-yard loss in the fourth quarter. In the final minute of the fourth quarter, he made a game-saving tackle. The Bills faced a fourth-and-one at Tennessee's three-yard line with 22 seconds on the clock, when Simmons tackled Josh Allen for no gain on a quarterback sneak to preserve the victory.
- > Against Kansas City (10/24), registered two tackles and four quarterback pressures.
- > At Indianapolis (10/31), registered one tackle and eight quarterback pressures.
- > At Los Angeles Rams (11/7), totaled six tackles and three sacks, becoming the first Titans player with three sacks in a game since Dec. 21, 2008, when defensive lineman Jason Jones had 3.5 sacks against Pittsburgh. He registered a seven-yard sack of Matthew Stafford in the first quarter. In the second quarter, he ended a Rams drive with a 10-yard sack, dropping Stafford on third down. On the next Rams possession, he added a nine-yard sack. He became the franchise's first player in the "Titans era" (1999 to present) with at least three sacks in a primetime game. He also became the only Titans/Oilers players with three sacks in the first half of a game since individual sacks became an official NFL statistic in 1982. He joined Ray Childress (Jan. 2, 1994), William Fuller (Oct. 6, 1991), Kenny Holmes (Oct. 26, 1997) and Kyle Vanden Bosch (Dec. 9, 2007)-all of whom previously accomplished the feat in the second half-as the only players for the franchise since 1982 to record three sacks in either half. Additionally in the second quarter, Simmons caused an interception, getting his hands on Matthew Stafford in the end zone as Stafford attempted to pass. Stafford's throw was intercepted by David Long Jr. to set up a Titans touchdown on the next play.
- ➤ Against New Orleans (11/14), totaled four tackles, including an eightyard sack in the first quarter and a four-yard sack in the second quarter. With five sacks in two games (three at Los Angeles on Nov. 7), he recorded multiple sacks in consecutive games for the first time in his career. He also led the team with three quarterback pressures.
- > Against Houston (11/21), credited with five tackles, one tackle for loss and one pass defensed.
- > At New England (11/28), finished with six tackles.
- > Against Jacksonville (12/12), totaled three tackles, three quarterback pressures, one tackle for loss and one pass defensed.
- > At Pittsburgh (12/19), posted two tackles, a quarterback pressure and a pass defensed.

Simmons' Career Regular Season Statistics:

Year	GP	GS	Tackle	Sack	QBP	TFL	Int	PD	FF	<u>FR</u>
2019	9	7	40	2.0	14	2	0	1	0	0
2020	15	15	49	3.0	19	3	0	5	1	3
2021	14	14	50	7.5	48	11	0	6	0	0
Totals	38	36	139	12.5	82	16	0	12	1	3

Simmons' Career Postseason Statistics:

Year	GP	GS	Tackle	Sack	QBP	TFL	Int	PD	FF	FR	
2019	3	0	4	0.0	3	0	0	0	0	1	
2020	1	1	3	0.0	0	1	0	0	0	0	
Totals	4	1	7	0.0	3	1	0	0	0	1	



Simmons' Regular Season Single-Game Highs: Tackles - 7 vs. Cleveland (12/6/20)

Sacks - 3 at Los Angeles Rams (11/7/21) Forced Fumbles - 1 vs. Chicago (11/8/20)

Fumble Recoveries - 1 (Three times, last vs. Detroit, 12/20/20)

Simmons' Playoff Single-Game Highs:

Tackles - 3 vs. Baltimore (1/10/21)

Fumble Recoveries - 1 at Baltimore (1/11/20)

MORE TITANS DEFENSIVE LINEMEN

90 - DL NAQUAN JONES

6-3, 313, Rookie, Michigan State

- > Signed by the Titans as an undrafted free agent on May 14, 2021.
- > A native of Foley, Ala., he appeared in 46 games with five starts on the defensive line over four seasons at Michigan State (2017-20) and totaled 78 tackles, 12.5 tackles for loss, three sacks, three passes defensed, one forced fumble and one fumble recovery over his career



Regular Season Week 16: Titans vs. 49ers

> As a senior (2020), Jones saw action in all seven games and made four starts. He recorded 24 tackles, a career-high five stops for loss, one pass defensed and one fumble recovery.

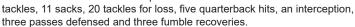
2021 Game Notes:

- > At New York Jets (10/3), made his NFL debut as a reserve and tallied three tackles.
- > Against New Orleans (11/14), logged his first career start and registered his first career sack in the opening quarter, dropping Trevor Siemian for a seven-vard loss.
- At New England (11/28), combined with outside linebacker Derick Roberson on a 10-yard sack of Mac Jones in the fourth quarter.
- > At Pittsburgh (12/19), totaled four tackles, one sack, one quarterback pressure and a team-high two tackles for loss. He registered a five-yard sack of Ben Roethlisberger in the first quarter.

91 - DL LARRELL MURCHISON

6-2, 297, 2nd year, North Carolina State

- Murchison was selected by the Titans in the fifth round (174th overall) of the 2020 NFL Draft.
- In 2020, he appeared in 10 games as a rookie and totaled five tackles. He added a tackle in one postseason contest.
- During a two-year stint as a defensive tackle at North Carolina State, Murchison started in all 25 contests. He finished his Wolfpack career with 85



- ➤ In 2019, Murchison was named second-team All-ACC after leading the Wolfpack with a 12 tackles for loss and seven sacks as a senior.
- > The Elizabethtown, N.C., native started his collegiate career at Louisburg (N.C.) College and was named a NJCAA junior-college honorable mention All-American.

2021 Game Notes:

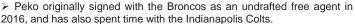
- > Against Arizona (9/12), logged his first career start and was credited with one tackle.
- Placed on injured reserve on Oct. 1, 2021.
- Activated from injured reserve on Oct. 23, 2021.



95 - DT KYLE PEKO

6-1, 305, 3rd Year, Oregon State

- > Peko rejoins the Titans, where he spent a portion of training camp, after being signed to the practice squad on Oct. 13, 2021.
- > He has appeared in 13 regular season games and amassed 13 career tackles over three NFL campaigns (2016-19) with the Denver and Buffalo.
- In 2020, he was a COVID-19 opt out.
- In 2017, Peko saw action in six games and recorded a six tackles.



- ➤ The La Habra, Calif., native started 12 games over one season (2014) at Oregon State and posted 45 tackles, two sacks, 4.5 tackles-for-loss, and two blocked kicks.
- > Peko transferred to Oregon State before the 2015 season from Cerritos Community College where he recorded 85 tackles, 11 sacks, and 11.5 tackles-for-loss over two seasons (2012-2013).

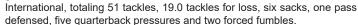
2021 Game Notes:

- Against New Orleans (11/14), posted three tackles and one quarterback pressure in his Titans debut.
- > At New England (11/28), registered his first career start.

93 - DT TEAIR TART

6-2, 304, 2nd year, Florida International

- > Signed by the Titans as an undrafted free agent on May 7, 2020.
- In 2020, he appeared in seven games with one start as a rookie and totaled five tackles, two quarterback pressures, one tackle for loss, one pass defensed.
- > The Philadelphia, Pa., native appeared in 23 games with 10 starts over two seasons at Florida



- > Tart also played at Ellsworth (Iowa) Community College in 2017 and ASA (N.Y.) College in 2016.
- His first name is pronounced "tee-AIR."

- > At New York Jets (10/3), posted two tackles, including a tackle for loss.
- > At Jacksonville (10/10), helped deny the Jaguars on a goal-line stand in the fourth quarter. His penetration allowed cornerback Chris Jackson to stuff running back Carlos Hyde for a three-yard loss on fourth-and-goal from the one-yard line.
- > Against Houston (11/21), registered three tackles, one quarterback pressure and one tackle for loss.



INSIDE LINEBACKERS

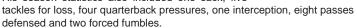
No.	Name	Ht	Wt	Ехр	College
53	Bello, B.J. (IR)	6-3	229	4	Illinois State
55	Brown, Jayon	6-0	226	5	UCLA
53	Cole, Dylan	6-0	237	5	Missouri State
41	Cunningham, Zach	6-3	238	5	Vanderbilt
49	Dzubnar, Nick	6-1	240	7	Cal Poly-San Luis Obispo
54	Evans, Rashaan	6-2	232	4	Alabama
42	Jones, Joe	6-0	240	5	Northwestern
51	Long Jr., David	5-11	227	3	West Virginia
56	Rice, Monty (IR)	6-0	233	R	Georgia

#55 • ILB JAYON BROWN

6-0, 226, 5th Year, UCLA Click for complete bio

Linebacker Jayon Brown is in his fifth NFL season in 2021. He was selected by the Titans in the fifth round (155th overall) of the 2017 NFL Draft.

Brown was placed on injured reserve on Nov. 24, 2020 after starting the season's first 10 games. At the time, he led the team with 76 total tackles. His season statistics also included one sack, five



Brown appeared in 14 contests in 2019 with a career-high 14 starts. He finished third on the team and set a career high with 117 tackles while adding one sack, four tackles for loss, seven quarterback pressures, one interception, nine passes defensed and one fumble return for a touchdown. He added eight tackles and one pass defensed in two postseason contests.

Brown played in all 16 games with nine starts in 2018. He finished second on the defense with 107 tackles and six sacks, and his 18 quarterback pressures tied for the second-highest total on the team. He was one of only six NFL linebackers with at least six sacks, one interception, one forced fumble and one fumble recovery during the season.

As a rookie, Brown appeared in all 16 regular season games and both postseason games as the team's nickel linebacker. He registered 67 tackles, which tied for the 10th-highest total by a "Titans era" rookie (1999present) and ranked fifth among the team's rookie linebackers in that span.

In four seasons at UCLA (2013-16), Brown appeared in 49 games with 21 starts and totaled 220 tackles, three sacks, nine tackles for loss, three interceptions, 15 passes defensed, one forced fumble and four fumble recoveries. He started 21 games over his final two seasons and totaled nine games with double-digit tackles.

As a senior in 2016, he earned first-team All-Pac-12 honors after leading the Bruins with 119 tackles, which tied for 16th on the all-time school single-season list. He added 2.5 sacks, seven tackles for loss, three interceptions, 23 passes defensed and two fumble recoveries.

Brown is a native of Long Beach, Calif.

2021 Game Notes:

- Against Arizona (9/12), tied for second on the defense with six tackles.
- At Seattle (9/19), he was inactive with a hamstring injury.
- Against Indianapolis (9/26), posted one tackle.
- At New York Jets (10/3), tallied one tackle.
- Placed on injured reserve (knee) on Oct. 8 and activated from injured reserve on Nov. 6.
- > At Los Angeles Rams (11/7), returned to the lineup and totaled seven tackles.
- > Against New Orleans (11/14), tied for the team lead with 10 tackles.
- Against Houston (11/21), led the defense with 14 tackles.
- At New England (11/28), totaled eight tackles and one pass defensed.
- Against Jacksonville (12/12), registered his first interception of the season, picking off a Trevor Lawrence pass in the third quarter. It was his fourth career interception. He added three tackles in the contest.



Brown's Career Regular Season Statistics:

Regular Season Week 16: Titans vs. 49ers

Year	GP	GS	Tackle	Sack	QBP	TFL	Int	PD	FF	FR
2017	16	0	67	1.5	6	2	0	4	0	1
2018	16	9	107	6.0	18	6	1	7	2	1
2019	14	14	117	1.0	7	4	1	9	0	1
2020	10	10	76	1.0	4	5	1	8	2	0
2021	9	6	50	0.0	0	0	1	2	0	0
Totals	65	39	417	9.5	35	17	4	30	4	3

Brown's Career Postseason Statistics:

Year	GP	GS	Tackle	Sack	QBP	TFL	Int	PD	FF	FR	
2017	2	0	5	0.0	0	0	0	1	0	0	
2019	2	2	8	0.0	0	0	0	1	0	0	
2020	0	0	0	0.0	0	0	0	0	0	0	
Totals	4	2	13	0.0	0	0	0	2	0		

Brown's NFL Regular Season Single-Game Highs:

Tackles - 16 vs. Jacksonville (11/24/19)

Sacks - 1 (Eight times, last vs. Chicago, 11/8/20)

Interceptions - 1 (Four times, last vs. Jacksonville, 12/12/21)

Pass Defensed - 4 vs. Pittsburgh (10/25/20)

Forced Fumbles - 1 (Four times, last vs. Chicago, 11/8/20) Fumble Recoveries - 1 (Three times, last at Oakland, 12/8/19)

Brown's NFL Playoff Single-Game Highs:

Tackles - 5 at Kansas City (1/19/20)

BROWN IN ELITE GROUP IN 2018

Jayon Brown emerged in 2018 as one of the top playmakers on the Titans defense. He was one of only six NFL linebackers during the season to accumulate at least six sacks, one interception, one forced fumble and one opponent fumble recovery, joining Denver's Von Miller, Chicago's Khalil Mack, Kansas City's Justin Houston, Indianapolis' Darius Leonard and Buffalo's Lorenzo Alexander.

NFL linebackers in 2018 with at least six sacks, one interception, one forced fumble and one opponent fumble recovery:

				Forced	Орр
Player	Team	Sacks	Int	Fum	Fum Rec
Von Miller	Denver Broncos	14.5	1	4	3
Khalil Mack	Chicago Bears	12.5	1	6	2
Justin Houston	Kansas City Chiefs	9.0	1	5	3
Darius Leonard	Indianapolis Colts	7.0	2	4	2
Lorenzo Alexander	Buffalo Bills	6.5	2	2	1
Jayon Brown	Tennessee Titans	6.0	1	2	1

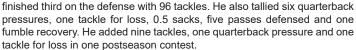
#54 • ILB RASHAAN EVANS

6-2, 232, 4th Year, Alabama Click for complete bio

🗑 TennesseeTitans.com/Media

Linebacker **Rashaan Evans** is in his fourth NFL season in 2021. He was selected by the Titans with the 22nd pick in the first round of the 2018 NFL Draft. The Titans traded up from the 25th spot in order to take the former Alabama standout.

In 2020, Evans started all 16 games at inside linebacker for the second consecutive season and



In 2019, Evans started every game and led the Titans with 139 tackles and 11 tackles for loss. He added 2.5 sacks, 11 quarterback pressures, one pass defensed and one fumble return for a touchdown. He started all three postseason games and finished second on the squad with 22 tackles, including a team-high three tackles for loss.

During his rookie season, Evans overcame an injury that kept him out of the preseason. He played in 15 games with seven starts at inside linebacker and totaled 63 tackles, six quarterback pressures, two tackles for loss and three passes defensed.

In four seasons with the Crimson Tide (2014–2017), Evans appeared in 53 games with 14 starts and totaled 152 tackles, 15.0 sacks, 23.5 tackles for loss, five passes defensed, 19 quarterback hurries, two forced fumbles and two fumble recoveries. During his four years there, he appeared in three CFP National Championship contests with two victories.

As a senior in 2017, Evans started 12 games and tied for the team lead with 74 tackles. He led the Crimson Tide with 13 tackles for loss despite missing a pair of games due to injury and also posted seven quarterback hurries, six sacks, three passes defensed, one forced fumble and one fumble recovery.

Following his senior campaign, he was named a first-team All-American by the AFCA, earned first-team All-SEC honors from Associated Press and second-team All-SEC honors from the conference coaches.

Evans is a native of Auburn, Ala.

2021 Game Notes:

- > Against Arizona (9/12), tied for second on the defense with six tackles.
- > At Seattle (9/19), tallied four tackles.
- > Against Indianapolis (9/26), tied for the team lead with eight tackles, including a tackle for loss.
- > At New York Jets (10/3), tallied six tackles and a quarterback pressure.
- > At Jacksonville (10/10), recorded one tackle.
- Against Buffalo (10/18), totaled seven tackles.
- ➤ Against Kansas City (10/24), posted four tackles, one interception and one fumble recovery. In the second quarter, he recorded his first career interception, picking off a deflected Patrick Mahomes pass. It led to a Titans touchdown on the ensuing drive. In the fourth quarter, he recovered a fumble by Mecole Hardman, notching his first fumble recovery of 2021 and the third fumble recovery of his career. He became the 10th player in the team's "Titans era" (1999 to present) to register an interception and a fumble recovery in the same game.
- > At Indianapolis (10/31), he was inactive with an ankle injury, ending his streaks of 54 consecutive games played and 39 consecutive starts.





- > At Los Angeles Rams (11/7), against New Orleans (11/14), against Houston (11/21) and at New England (11/28), he was inactive with an ankle injury.
- ➤ Against Jacksonville (12/12), returned to the starting lineup after missing five games due to injury and led the defense with six tackles. He registered his second career interception (second of 2021) in the third quarter, picking off a deflected pass from Trevor Lawrence. He also had a tackle for loss.
- > At Pittsburgh (12/19), finished second on the defense with five tackles.

Evans' Career Regular Season Statistics:

Year	GP	GS	Tackle	Sack	QBP	TFL	Int	PD	FF	FR
2018	15	7	63	0.0	6	2	0	3	0	0
2019	16	16	139	2.5	11	11	0	1	0	1
2020	16	16	96	0.5	6	1	0	5	0	1
2021	9	9	48	0.0	1	2	2	2	0	1
Totals	56	48	346	3.0	24	16	2	11	0	3

Evans' Career Postseason Statistics:

Year	GP	GS	Tackle	Sack	QBP	TFL	Int	PD	FF	FR
2019	3	3	22	0.0	2	3	0	0	0	0
2020	1	1	9	0.0	1	1	0	0	0	0
Totals	4	4	31	0.0	3	4	0	0	0	0

Evans' Regular Season Single-Game Highs:

Tackles - 14 vs. Tampa Bay (10/27/19)

Sacks - 1 (Twice, last vs. Jacksonville, 11/24/19)

Interceptions - 1 (Twice, last vs. Jacksonville, 12/12/21)

Fumble Recoveries - 1 (Three times, last vs. Kansas City, 10/24/21)

Evans' Playoff Single-Game Highs:

Tackles - 12 at New England (1/4/20)

Tackles for Loss - 3 at New England (1/4/20)

#51 • ILB DAVID LONG JR.

5-11, 227, 3rd Year, West Virginia Click for complete bio

Linebacker **David Long Jr.** is in his third NFL season in 2021. He was selected by the Titans in the sixth round (188th overall) of the 2019 NFL Draft.

In 2020, he appeared in 14 games with five starts at inside linebacker. He totaled 50 tackles, one quarterback pressure, two tackles for loss, two passes defensed and four stops on special

teams. He recorded a start in the playoffs and tallied five tackles and one quarterback pressure.

As a rookie in 2019, Long appeared in 14 games during the regular season. He also played in all three playoff contests with one start.

During a three-year career at West Virginia, he played in 34 games with 31 starts and totaled 252 tackles, 14 sacks and 40 career tackles for loss which tied for third place on West Virginia's all-time list. In his final campaign in 2018, tied for the single-season program record with 19 tackles for loss.

As a junior at West Virginia in 2018, he was selected Big 12 Defensive Player of the Year by the coaches and the Associated Press. He also received second-team All-America honors by the Associated Press and first-team All-Big 12 accolades by the Associated Press.

Long is a native of Cincinnati, Ohio.



2021 Game Notes:

- > At Seattle (9/19), started and totaled six tackles, including a tackle for loss.
- > Against Indianapolis (9/26), started and tied for the team lead with eight tackles, including a tackle for loss.
- > At New York Jets (10/3), tallied three tackles.
- > At Jacksonville (10/10), led the team and tied his career high with 12 tackles, including a tackle for loss.
- > Against Buffalo (10/18), led the team and set a career high with 14 tackles and added a pair of quarterback pressures.
- > Against Kansas City (10/24), tied for the team lead with eight tackles, including a tackle for loss, and added two passes defensed. He helped cause an interception in the second quarter, deflecting Patrick Mahomes' pass that was intended for Josh Gordon and then intercepted by Titans linebacker Rashaan Evans.
- > At Indianapolis (10/31), led the defense with nine total tackles and added a pass defensed.
- > At Los Angeles Rams (11/7), posted six tackles, one interception and two passes defensed. He registered his first career interception in the second quarter, picking off Matthew Stafford's pass at the Los Angeles eight-yard line and returning the ball to the two-yard line to set up a Titans touchdown on the next play.
- > Against New Orleans (11/14), against Houston (11/21), at New England (11/28), against Jacksonville (12/12) and at Pittsburgh (12/19), he was inactive with a hamstring injury.

Long's Career Regular Season Statistics:

Year	GP	GS	Tackle	Sack	QBP	TFL	Int	PD	FF	FR
2019	14	0	15	0.0	0	2	0	1	1	0
2020	14	5	50	0.0	1	2	0	2	0	0
2021	8	8	66	0.0	6	4	1	5	0	0
Totals	36	13	131	0.0	7	8	1	8	1	0

Long's Career Postseason Statistics:

Year	GP	GS	Tackle	Sack	QBP	TFL	Int	PD	FF	<u>FR</u>	
2019	3	1	16	0.0	0	2	0	0	0	0	
2020	1	1	5	0.0	1	0	0	0	0	0	
Totals	4	2	21	0.0	1	2	0	0	0	0	

Long's Regular Season Single-Game Highs:

Tackles - 14 vs. Buffalo (10/18/21)

Interceptions - 1 at Los Angeles Rams (11/7/21)

Forced Fumbles - 1 vs. Kansas City (11/10/19)

Long's Playoff Single-Game Highs:

Tackles - 8 at Baltimore (1/11/20)

MORE TITANS INSIDE LINEBACKERS

53 - LB DYLAN COLE

6-0, 237, 5th Year, Missouri State

- ➤ Cole was signed to the Titans practice squad on Oct. 13, 2021 and promoted to the 53-man roster on Nov. 16.
- > Cole played four years with the Houston Texans (2017-20) after originally signing as an undrafted free agent. He played in 37 games for the Texans and totaled 67 tackles, two interceptions, one fumble recovery and 19 special teams stops.
 - mble tackles
- In 2020, Cole saw action in six games and recorded six tackles.
- ➤ In his rookie season in 2017, he played in 12 games with one start, and tallied career highs in tackles (32), interceptions (two), sacks (one) and tackles for loss (four).
- > A native of Springfield, Mo., Cole earned All-American honors as a senior at Missouri State after he led all FCS players in total tackles per game (12.9) and was second nationally in solo tackles per game (7.7).

2021 Game Notes:

- > Against New Orleans (11/14), forced a fumble on special teams, leading to a Titans recovery and eventual touchdown. On the opening kickoff of the second half, he was credited with causing a fumble by returner Deonte Harris. The Titans recovered the ball, and the offense scored a touchdown five plays later. The forced fumble was the first of Cole's career.
- > Against Houston (11/21), totaled three tackles, one quarterback pressure, one tackle for loss and one special teams tackle.
- > At Pittsburgh (12/19), led the team with two special teams tackles.

41 - LB ZACH CUNNINGHAM

6-3, 238, 5th Year, Vanderbilt

- > The Titans claimed Cunningham off of waivers from the Houston Texans on Dec. 9, 2021.
- ➤ Cunningham joined the Titans after four-plus seasons (2017-21) in Houston, playing 72 games with 66 starts. During his time with the Texans, he tallied 570 tackles, 26 tackles for loss, 6.5 sacks, five forced fumbles, thee fumble recoveries and one interception.



- ➤ In 2020, he started all 16 games and led the NFL with 163 total tackles while also notching a single-season career high with three sacks. He tallied 14 tackles (nine solo) in Week 16 against Cincinnati. He also joined J.J. Watt as the only players in Texans history with at least 10 total tackles, one tackle for loss and one forced fumble in a single game in Week 17 vs. Tennessee.
- ➤ In 2019, Cunningham started in all 16 regular season games and both postseason contests. He finished the season with 137 total tackles, seven tackles for loss, two sacks, three quarterback hits, two passes defensed and two fumble recoveries, while tallying five tackles on special teams. His 137 tackles led the AFC and ranked seventh in the NFL. He was the only player in the NFL in 2019 to record over 100 tackles on defense and at least five tackles on special teams.
- ➤ In 2018, he tied for the team lead with a then career-high 105 total tackles, five passes defensed, one interception returned for a touchdown, three tackles for loss, two forced fumbles and one fumble recovery.
- ➤ In 2017, Cunningham finished second on the team with 82 total tackles, six passes defensed, five tackles for loss, two quarterback hits, 1.5 sacks and one forced fumble in 16 games during his rookie campaign. Finished tied for second among all NFL rookies in total tackles and fourth in franchise history among Houston rookies. He was the first player in franchise history to record 80 total tackles and eight special teams tackles in a single season.
- ➤ The Pinson, Ala., native played three seasons (2014-16) at Vanderbilt University after redshirting the 2013 campaign. He finished his Commodores career ranked third in program history with 39.5 tackles for loss and totaled 295 career tackles.
- Cunningham was originally a second round selection (57th) overall in the 2017 NFL Draft by the Houston Texans.

2021 Game Notes:

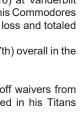
> At Pittsburgh (12/19), after being added to the roster off waivers from the Houston Texans 10 days prior to the game, he started in his Titans debut and led the defense with six tackles.

49 - LB NICK DZUBNAR

6-1, 240, 7th Year, Cal Poly-San Luis Obispo

- ➤ Dzubnar (pronounced duh-ZOOB-nar) re-signed with the Titans on Aug. 17, 2021. He initially joined the Titans as an unrestricted free agent on March 26, 2020.
- ➤ The Mission Viejo, Calif., native was originally signed by the San Diego Chargers as undrafted free agent on May 12, 2015.
- agent on May 12, 2015.

 ➤ In five seasons with the Chargers, he produced 61 special teams tackles in 65 games.
- In 2020, he appeared in every game for the third consecutive season and led the Titans with 13 special teams tackles. He added one defensive tackle. He started one postseason game and posted one tackle.
- > In 2019, Dzubnar appeared in all 16 games for the third time in his career, posting 12 special teams tackles.
- > In 2018, Dzubnar collected 15 special teams tackles on coverage units and tied for the team lead with three special teams tackles in the 2018 postseason.
- ➤ In 2017, Dzubnar led the Chargers with a career-best 21 special teams tackles.
- ➤ Played four seasons (2011-14) at Cal Poly-San Luis Obispo, ending his Mustang career as the second-leading tackler in school history with 414 stops. **2021 Game Notes:**
- > At Indianapolis (10/31), led the team with three total special teams



42 - LB JOE JONES

6-0, 240, 5th Year, Northwestern

- ➤ Jones was signed to the Titans practice squad on Sept. 13, 2021 and promoted to the 53-man roster on Oct. 8.
- ➤ Prior to joining the Titans, he totaled 49 games of experience over four seasons (2017-20) with the Denver Broncos, recording 26 career special teams stops.



Regular Season Week 16: Titans vs. 49ers

- > During the 2021 offseason, he signed with Tampa Bay and was waived during training camp.
- > Jones entered the NFL as an undrafted college free agent with the Dallas Cowboys in 2017, following his career at Northwestern.

2021 Game Notes:

- > At Jacksonville (10/10), led the team and set a career high with three special teams tackles in his first game with the Titans. He previously had two special teams tackles in a game six times during his career.
- > Placed on Reserve/COVID-19 on Nov. 22, 2021 and returned to the 53-man roster on Nov. 29.

56 - LB MONTY RICE 6-0, 233, Rookie, Georgia

- > The Titans selected Monty Rice in the third round (92nd overall) of the 2021 NFL Draft.
- ➤ The Huntsville, Ala., native played four seasons at Georgia (2017-20) where he appeared in 47 games with 28 starts and tallied 219 tackles, 10.5 tackles for loss, two sacks, 21 quarterback pressures, five passes defensed, three forced fumbles and one fumble recovery returned for a touchdown for the Bulldogs.



- ➤ In 2020, Rice was named a finalist for the Butkus Award, which recognizes the nation's best linebacker, after amassing 49 tackles, four tackles for loss, one sack, one pass defensed, two forced fumbles and one fumble recovery returned for a score.
- > As a junior in 2019, Rice was Georgia's leading tackler with 89 total stops.
- ➤ In 2018, he played in nine games and made five starts. Finished as Georgia's third-leading tackler with 59 stops. Also posted 1.5 tackles for loss, one sack, two quarterback pressures, one pass defensed and one forced fumble.

2021 Game Notes:

- > Against Arizona (9/12), posted two tackles in his NFL debut.
- > At Indianapolis (10/31), logged his first career start and finished second on the team with seven tackles. He added a pass defensed.
- > Against New Orleans (11/14), logged his second career start and tied for the team lead with 10 tackles. He added a stop on special teams.
- > Against Houston (11/21), started and totaled seven tackles plus an additional tackle on special teams.
- ➤ At New England (11/28), started and totaled four tackles on defense with an additional stop on special teams before leaving the contest with an ankle injury.
- Placed on injured reserve on Nov. 30, 2021.

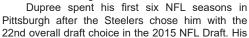


No.	Name	Ht	Wt	Exp	College
92	Adeniyi, Ola	6-1	248	4	Toledo
48	Dupree, Bud	6-4	269	7	Kentucky
58	Landry III, Harold	6-2	252	4	Boston College
50	Roberson, Derick	6-3	250	3	Sam Houston St.
99	Weaver, Rashad (IR)	6-4	259	R	Pittsburgh
					_

#48 • OLB BUD DUPREE

6-4, 269, 7th Year, Kentucky Click for complete bio

Outside linebacker **Bud Dupree** is in his seventh NFL season and his first campaign with the Titans in 2021. He was signed by the Titans as an unrestricted free agent on March 19, 2021.





totals with the Steelers included 231 tackles, 39.5 sacks, 64 quarterback pressures, 53 tackles for loss, one interception, eight forced fumbles and three fumble recoveries in 81 games.

From 2019 to 2020, Dupree totaled 19.5 sacks, ranking eighth in the NFL despite missing five games. His six strip-sacks tied for fourth in the same period. In his final 17 games in Pittsburgh, he registered at least half a sack on 12 occasions.

In 2020, Dupree started the first 11 games but missed the final five contests due to injury. He totaled eight sacks, 15 quarterback hits, 31 tackles, eight tackles for loss, two forced fumbles and two passes defensed.

In 2019, Dupree posted a career-best 11.5 sacks, 68 tackles, 16 tackles for loss, 17 quarterback hits, four forced fumbles, two fumble recoveries and three passes defensed in a career-high 16 starts. His 16 tackles for loss ranked fourth in the NFL, while his sack total was the ninth-best in the league.

A native of Irwinton, Ga., Dupree played in 47 games with 38 starts at the University of Kentucky (2011-14) and finished with 247 tackles, 23.5 sacks, 38.0 tackles for loss and four forced fumbles. At the time he left school for the NFL, he ranked second in Wildcat history in career sacks.

- > Against Arizona (9/12), registered one tackle and a team-best three quarterback pressures in his Titans debut.
- > At Seattle (9/19), recorded a tackle and a quarterback pressure.
- > Against Indianapolis (9/26), did not play due to an injury.
- > At New York Jets (10/3) and at Jacksonville (10/10), he was inactive with a knee injury.
- > Against Buffalo (10/18), returned from injury and tallied two tackles, a pass defensed and three quarterback pressures.
- ➤ Against Kansas City (10/24), credited with a sack and a forced fumble. He ended Kansas City's first offensive series with a sack on third down, dropping Patrick Mahomes for a seven-yard loss. He forced a fumble on the play, but the ball was recovered by the Chiefs. Dupree logged his first sack in a Titans uniform, which gave him 40.5 career sacks.
- > At Indianapolis (10/31), posted two tackles and also helped cause an interception late in the fourth quarter. His pressure in the end zone helped force Carson Wentz to throw an errant pass that was intercepted by Elijah Molden and returned for a touchdown.
- > At Los Angeles Rams (11/7), registered a quarterback pressure.
- > Against New Orleans (11/14), left the contest in the first quarter due to an abdominal injury.
- Placed on injured reserve on Nov. 20, 2021 and activated on Dec. 18.
- > At Pittsburgh (12/19), returned to the field after missing three games due to injury. He registered a nine-yard sack against his former team, dropping Ben Roethlisberger in the third quarter. He totaled two tackles and two quarterback pressures in the contest.

Dupre	Dupree's Career Regular Season Statistics:										
Year	Team	GP	GS	Tackle	Sack	QBP	TFL	Int	PD	FF	FR
2015	Pit	16	5	26	4.0	6	4	0	1	0	0
2016	Pit	7	4	24	4.5	6	5	0	1	1	0
2017	Pit	15	15	40	6.0	7	12	0	1	0	1
2018	Pit	16	15	42	5.5	13	8	1	3	1	0
2019	Pit	16	16	68	11.5	17	16	0	3	4	2
2020	Pit	11	11	31	8.0	15	8	0	2	2	0
2021	Ten	8	3	9	2.0	10	1	0	1	1	0
NFL To	otals	89	69	240	41.5	74	54	1	12	9	3

Dupree's Career Postseason Statistics:

Year	Team	GP	GS 1	<u> </u>	Sack	QBP	TFL	Int	PD	FF	FR
2015	Pit	2	2	6	0.0	0	2	0	0	0	0
2016	Pit	3	3	15	0.5	3	1	0	1	0	0
2017	Pit	1	1	4	0.0	0	0	0	0	0	0
Playof	f Totals	6	6	25	0.5	3	3	0	1	0	0

Dupree's Regular Season Single-Game Highs:

Tackles - 7 vs. Cleveland (1/1/17) **Sacks -** 2.5 at Buffalo (12/11/16)

Interceptions - 1 at Tampa Bay (9/24/18)

Forced Fumbles - 1 (Eight times, last at Baltimore, 11/1/20) Fumble Recovery - 1 (Three times, last at Cincinnati, 11/24/19)

Passes Defensed - 2 at Cleveland (9/9/18)

Dupree's Playoff Season Single-Game Highs:

Tackles - 6 vs. Miami (1/8/17) **Sacks -** 0.5 vs. Miami (1/8/17)

Passes Defensed - 1 at Kansas City (1/15/17)

SACKS FROM 2019 TO 2020

In **Bud Dupree's** final two seasons in Pittsburgh, he ranked eighth in the NFL with 19.5 total sacks despite missing the final five games of the 2020 campaign. He posted 11.5 sacks in 2019 and eight sacks in 2020.

Dupree also ranked ninth in the NFL from 2019 to 2020 with 24 tackles for loss.

Most sacks in the NFL from 2019 to 2020:

Pla	yer	Sacks	
1.	T.J. Watt	29.5	
2.	Shaquil Barrett	27.5	
3.	Aaron Donald	26.0	
	Za'Darius Smith	26.0	
5.	Cameron Jordan	23.0	
6.	Myles Garrett	22.0	
7.	Chandler Jones	20.0	
8.	Bud Dupree	19.5	
9.	Joey Bosa	19.0	
	Justin Houston	19.0	

Out of Dupree's 19.5 sacks from 2019 to 2020, he forced a fumble on six of those plays. His six strip-sacks tied for fourth place in that period.

Most strip-sacks in the NFL from 2019 to 2020:

Play	/er	Strip-Sacks	
1.	Shaquil Barrett	8	
2.	Yannick Ngakoue	7	
	Chandler Jones	7	
4.	Bud Dupree	6	
	Jason Pierre-Paul	6	
	Myles Garrett	6	
	T.J. Watt	6	
	Khalil Mack	6	
9.	Aaron Donald	5	
	Benson Mayowa	5	
	Haason Reddick	5	

#58 • OLB HAROLD LANDRY III

6-2, 252, 4th Year, Boston College Click for complete bio

Outside linebacker **Harold Landry III** is inhis fourth NFL season in 2021. He was selected by the Titans in the second round (41st overall) of the 2018 NFL Draft after the Titans traded up 16 spots in the second round (57 to 41) in order to take the former Boston College standout.



From the start of his rookie season through 2020, Landry's 19 total sacks led the Titans. Other than **Jevon Kearse** (36.0), Landry produced the highest sack total by a Titans/Oilers player in his first three NFL seasons since individual sacks became an official NFL statistic in 1982.

In 2020, Landry recorded 16 starts for the second consecutive season. He led the team with 5.5 sacks, a career-high 32 quarterback pressures and a career-high 10 tackles for loss. He totaled 69 tackles and added one interception and a career-high five passes defensed. In one playoff contest, he led the team with 10 tackles and two sacks.

Landry started all 16 games in 2019 and led the Titans with nine sacks. His 28 quarterback pressures ranked second, and he added 81 tackles, four tackles for loss, one pass defensed, one forced fumble and two fumble recoveries. He also started all three postseason games and registered a sack and a team-high eight quarterback pressures.

As a rookie in 2018, he played in 15 games with three starts. His 4.5 sacks tied for third place on the team, and he also tied for second on the defense with 18 quarterback pressures.

In 46 career games playing defensive end for Boston College, Landry totaled 160 tackles, 26 sacks, 47.5 tackles for loss, seven passes defensed, 10 forced fumbles, one fumble recovery and one interception. His 26 career sacks were exceeded in school history by only **Mathias Kiwanuka** (37.5 from 2002-05).

As a senior in 2017, Landry played and started eight games before a season-ending ankle injury ended his year. He finished second on the team with five sacks and totaled 38 tackles, 8.5 tackles for loss and two passes defensed.

In 2016, Landry set the school's single-season record with 16.5 sacks, which led the nation. He added seven forced fumbles, which also led the country, while his 22 tackles for loss ranked fifth nationally and ranked second all-time for the Eagles. His numerous honors included Walter Camp second-team All-America, AP second-team All-America and second-team All-ACC by the Atlantic Coast Sports Media Association and the league's head coaches.

He is a native of Spring Lake, N.C.

2021 Game Notes:

> Against Arizona (9/12), ran Kyler Murray out of bounds in the first quarter for a two-yard sack, which was the 20th sack of his career. He totaled three tackles in the contest and added three quarterback pressures.



- TennesseeTitans.com/Media
- > At Seattle (9/19), led the defense with seven tackles and added a team-high three quarterback pressures.
- ➤ Against Indianapolis (9/26), totaled four tackles, two quarterback pressures and a half sack. He shared a 10-yard sack with Ola Adeniyi in the third quarter. He appeared in his 50th career game, and in doing so, he joined Jevon Kearse as the only players to get at least 20 sacks (20.5) for the organization in their first 50 NFL games since individual sacks became an official statistic in 1982.
- ➤ At New York Jets (10/3), recorded an eight-yard sack of Zach Wilson on third down to stall a Jets drive in the second quarter. He was credited with a team-high seven tackles, including a team-high three tackles for loss, and three quarterback pressures.
- > At Jacksonville (10/10), registered seven tackles and tied his career high with two sacks. He recorded a four-yard sack on Trevor Lawrence in the second quarter and then ended a Jaguars drive in the third quarter with a 13-yard sack on third down. It was his third consecutive game with at least a half sack.
- > Against Buffalo (10/18), totaled eight tackles, two sacks and a tackle for loss. His two sacks matched his career high, as did his eight tackles. He ended a Bills drive with an eight-yard sack of Josh Allen in the first quarter and added a three-yard sack in the second quarter. It was his fourth consecutive game with at least a half sack, his third consecutive game with at least one sack, and his second consecutive game with two sacks. He became Tennessee's first player since Kyle Vanden Bosch in 2005 (Sept. 18-25) with two or more sacks in consecutive games.
- Against Kansas City (10/24), recorded an eight-yard sack of Patrick Mahomes in the fourth quarter. It was his fifth consecutive game with at least a half sack and his fourth consecutive game with at least one sack. It marked the second time in his career he put together a streak of four or more games with a sack (five straight contests in 2019). With 7.5 sacks, he tied William Fuller (1991) and Kyle Vanden Bosch (2005) for most sacks by a Titans player through a season's first seven games since individual sacks became an official statistic in 1982. He added seven quarterback pressures.
- At Indianapolis (10/31), totaled five tackles, one sack and one forced fumble. In the second quarter, he registered a seven-yard sack of Carson Wentz on third down to end a Colts drive. His 8.5 sacks through eight games were the most by a Titans/Oiler player In the first eight games of a season since individual sacks became an official statistic in 1982, eclipsing the previous mark of eight sacks by Ray Childress (1992) and Jevon Kearse (2001). Landry registered his sixth consecutive game with at least a half sack, which is the longest such streak of his career. He logged his fifth consecutive game with at least one sack, which tied the longest such streak of his career (2019) and tied for the seventh-longest such streak in franchise history. Additionally, he was credited with a forced fumble on Wentz in the second quarter (recovered by the Colts).
- > At Los Angeles Rams (11/7), totaled five tackles, including a half sack. He split a six-yard sack with Denico Autry in the third quarter to match his career high for sacks in a season with nine (2019).
- > Against New Orleans (11/14), totaled five tackles, including a three-yard sack of Trevor Siemian in the second quarter. With his 10th sack of 2021, he set a new career high for sacks in a season, eclipsing his nine sacks in 2019. He became the team's first player since Brian Orakpo (10.5) in 2016 to record double-digit sacks in a season. It was his eighth consecutive game with at least a half sack, extending the longest such streak of his career. He joined Jevon Kearse (12 consecutive games from 1999 to 2000) as the franchise's only players to accomplish the feat since individual sacks became an official statistic in 1982.
- > Against Houston (11/21), totaled five tackles, one quarterback pressure and a team-high two tackles for loss.
- > At New England (11/28), posted three tackles.
- ➤ Against Jacksonville (12/12), totaled three tackles, including an eightyard sack of Trevor Lawrence in the first quarter. He became the first Titans player with 11 sacks in a season since Jason Babin had 12.5 sacks in his 2010 Pro Bowl campaign. Landry became the ninth player since individual sacks became an official statistic in 1982 to reach 30 career sacks for the franchise
- ➤ At Pittsburgh (12/19), posted two tackles and a quarterback pressure.

Landry's Career Regular Season Statistics	andrv's Caree	Regular Season	Statistics:
---	---------------	----------------	-------------

Year	GP	GS	Tackle	Sack	QBP	TFL	Int	PD	FF	FR
2018	15	3	46	4.5	18	2	0	2	1	0
2019	16	16	81	9.0	28	4	1	1	1	2
2020	16	16	69	5.5	29	10	1	5	0	0
2021	14	14	65	11.0	44	13	0	0	1	0
Totals	61	49	261	30.0	122	29	2	8	3	2

Page 78

Landry's Career Postseason Statistics:

Year	GP	GS	Tackle	Sack	QBP	TFL	Int	PD	FF	FR
2019	3	3	8	1.0	8	1	0	1	0	0
2020	1	1	10	2.0	4	1	0	0	0	0
Totals	4	4	18	3.0	12	2	0	1	0	

Landry's Regular Season Single-Game Highs:

Tackles - 8 (Three times, last vs. Buffalo, 10/18/21)

Sacks - 2 (Three times, last vs. Buffalo, 10/18/21)

Quarterback Pressures - 9 at N.Y. Giants (12/16/18)

Interceptions - 1 (Twice, last vs. Jacksonville, 9/20/20)

Forced Fumbles - 1 (Three times, last at Indianapolis, 10/31/21)

Fumble Recovery - 1 (Twice, last vs. Tampa Bay, 10/27/19)

Landry's Playoff Season Single-Game Highs:

Tackles - 10 vs. Baltimore (1/10/21)

Sacks - 2 vs. Baltimore (1/10/21)

Quarterback Pressures - 4 vs. Baltimore (1/10/21)

2021 NFL SACK LEADERS

Titans outside linebacker **Harold Landry III** ranks among the NFL leaders in sacks in 2021.

Most sacks in 2021:

Pla	yer	Team	Sacks
1.	T.J. Watt	Pittsburgh Steelers	17.5
2.	Myles Garrett	Cleveland Browns	15.0
	Nick Bosa	San Francisco 49ers	15.0
4.	Robert Quinn	Chicago Bears	14.0
5.	Trey Hendrickson	Cincinnati Bengals	13.0
6.	Matt Judon	New England Patriots	12.5
7.	Micah Parsons	Dallas Cowboys	12.0
8.	Harold Landry III	Tennessee Titans	11.0
	Markus Golden	Arizona Cardinals	11.0
	Haason Reddick	Carolina Panthers	11.0



SACKS IN FIRST 60 GAMES

Outside linebacker Harold Landry III produced 30 sacks for the Titans in his first 60 career games, placing him in select company for defensive performance in the early stages of a career.

Since individual sacks became an official statistic in 1982, the only player whose career originated with the Titans/Oilers to record more sacks than Landry in his first 60 games with the organization was defensive end Jevon Kearse. Kearse tallied 44.5 sacks during his initial 60 games from 1999 to 2003.

Most sacks through 60 games with the Titans/Oilers by players who began their careers with the organization (since 1982):

Play	/er	Seasons	Sacks		
1.	Jevon Kearse	1999-2003	44.5		
2.	Harold Landry III	2018-2021	30.0		
3.	Ray Childress	1985-1988	23.0		
4.	Kenny Holmes	1997-2000	22.5 *		
5.	William Fuller	1986-1990	21.5		
6.	Jurrell Casey	2011-2014	21.0		
7.	Travis LaBoy	2004-2007	19.5 *		
8.	Derrick Morgan	2010-2014	19.0		
9.	Gary Walker	1995-1998	16.0		
10.	Jason Jones	2008-2011	15.5 *		
	Jacob Ford	2007-2010	15.5 *		

^{*} Fewer than 60 games

CONSECUTIVE GAMES WITH A HALF SACK

When Harold Landry III registered a sack against the New Orleans Saints on Nov. 14, he joined Jevon Kearse as the only Titans/Oilers players since individual sacks became an official NFL statistic in 1982 to produce at least a half sack in eight consecutive games. Kearse had a half sack or more in each of the final 10 games of his 1999 NFL Defensive Rookie of the Year campaign and in the first two games of his second season.

In 2019, Landry recorded five consecutive games with at least a half

Most consecutive games with at least a half sack for the Titans/Oilers (1982-present):

		Consecutive
yer	Dates	Games
Jevon Kearse	Oct. 31, 1999-Sept. 10, 2000	12
Harold Landry III	Sept. 26, 2021-Nov. 14, 2021	8
Sean Jones	Nov. 4, 1990-Dec. 23, 1990	7
Kevin Carter	Dec. 16, 2002-Sept. 28, 2003	7
Jevon Kearse	Sept. 28, 2003-Nov. 9, 2003	6
William Fuller	Sept. 8, 1991-Oct. 20, 1991	6
Harold Landry III	Oct. 27, 2019-Dec. 1, 2019	5
Brian Orakpo	Sept. 18, 2016-Oct. 16, 2016	5
Sean Jones	Nov. 1, 1992-Nov. 26, 1992	5
Lee Williams	Sept. 13, 1992-Oct. 18, 1992	5
	Jevon Kearse Harold Landry III Sean Jones Kevin Carter Jevon Kearse William Fuller Harold Landry III Brian Orakpo Sean Jones	Jevon Kearse Harold Landry III Sean Jones Kevin Carter Jevon Kearse William Fuller Harold Landry III Brian Orakpo Sean Jones Oct. 31, 1999—Sept. 10, 2000 Sept. 26, 2021—Nov. 14, 2021 Nov. 4, 1990—Dec. 23, 1990 Dec. 16, 2002—Sept. 28, 2003 Sept. 28, 2003—Nov. 9, 2003 Sept. 8, 1991—Oct. 20, 1991 Oct. 27, 2019—Dec. 1, 2019 Sept. 18, 2016—Oct. 16, 2016 Nov. 1, 1992—Nov. 26, 1992

SACKS IN FIRST 3 SEASONS

From the start of his rookie season in 2018 through 2020. Harold Landry III's 19 total sacks led the Titans. Other than Jevon Kearse (36.0 sacks from 1999 through 2001), Landry produced the highest sack total by a Titans/Oilers player in his first three NFL seasons since individual sacks became an official NFL statistic in 1982.

Most sacks for the Titans/Oilers in a player's first three NFL seasons, 1982-2020:

Play	/er	Seasons	Sacks
1.	Jevon Kearse	1999-2001	36.0
2.	Harold Landry III	2018-2020	19.0
3.	Jurrell Casey	2011-2013	16.0
4.	Gary Walker	1995-1997	15.0
5.	Ray Childress	1985-1987	14.5
6.	Travis LaBoy	2004-2006	13.5
	Carlos Hall	2002-2004	13.5
	Kenny Holmes	1997-1999	13.5
9.	(three tied)		12.5



MORE TITANS OUTSIDE LINEBACKERS

> 92 - OLB OLA ADENIYI (Pronounced: OH-la ah-DAY-nee)

6-1, 248, 4th Year, Toledo

- Adeniyi joined the Titans as a free agent in 2021 after spending his first three seasons with the Pittsburgh Steelers organization.
- Adeniyi appeared in 32 games with one start and tallied 25 tackles and three forced fumbles during his three-year career with the Steelers.
- In 2020, Adeniyi appeared in 15 games for the

Steelers and tallied career-highs with 16 tackles and eight special teams stops.

> The Fort Bend County, Texas native saw action in 34 games with 25 starts at Toledo (2015-17) and totaled 118 tackles, 28 tackles for loss, 12.5 sacks, three forced fumbles, a fumble recovery and a pass defensed in his collegiate career.

2021 Game Notes:

- > Against Arizona (9/12), made his Titans debut and led the club with two special teams tackles.
- > At Seattle (9/19), recorded his first career sack, dropping Russell Wilson for a 12-yard loss at Seattle's one-yard line in overtime. The play, which came on third down, helped force a Seahawks punt, and the Titans won the game on the ensuing possession. He also led the club with two special teams tackles.
- > Against Indianapolis (9/26), established career highs with 1.5 sacks and four tackles. He recorded his second consecutive game with a sack, taking down Carson Wentz for a six-yard loss in the second quarter. He later shared a 10-yard sack with Harold Landry III in the third quarter. He added three quarterback pressures.

50 - OLB DERICK ROBERSON 6-3, 250, 3rd Year, Sam Houston State

- > Roberson (pronounced ROW-ber-son) signed with the Titans as a rookie free agent on May 10,
- In 2020, he appeared in eight games with one start and totaled six tackles, four quarterback pressures, one pass defensed and one forced fumble.
- ➤ In 2019, Roberson played in three regular season games and totaled four tackles and three sacks. He

also played in all three playoff games, adding two tackles, three quarterback pressures and one tackle for loss.

- > He spent the first six games of his rookie season on the practice squad before being elevated to the 53-man roster on Oct. 19. He then spent the next four weeks on the practice squad before being re-signed to the 53-man roster on Nov. 26.
- Roberson appeared in 32 games with 20 starts over three seasons at Sam Houston State (2016-18) and totaled 123 tackles, 23 sacks, eight passes defensed, one interception and seven forced fumbles.
- > Transferred to Sam Houston State from Texas where he played one season as a redshirt freshman. He saw action in 10 contests at Texas and registered six tackles, two sacks and one forced fumble.
- He is a native of San Antonio, Texas.



2021 Game Notes:


TennesseeTitans.com/Media

- > Against Arizona (9/12), set a career high with three tackles.
- > Placed on injured reserve on Sept. 28, 2021 and activated back to the 53-man roster on Nov. 16.
- > At New England (11/28), totaled four tackles, a half sack, two quarterback pressures and two tackles for loss. In the fourth quarter, he combined with defensive tackle Naquan Jones on a 10-yard sack of Mac Jones.
- ➤ Against Jacksonville (12/12), provided a 20-yard sack in the fourth quarter, taking down Trevor Lawrence on third down to force a punt. His 20-yard sack was the most yardage recorded on a sack by a Titans defender since Jacksonville's Gardner Minshew was sacked by Jack Crawford for a 20-yard loss on Sept. 20, 2020. He totaled three tackles in the contest.

99 - OLB RASHAD WEAVER

6-4, 259, Rookie, Pittsburgh

- > Weaver was selected by the Titans in the fourth round (135th overall) of the 2021 NFL Draft.
- ➤ In four seasons at the University of Pittsburgh (2017-20), Weaver appeared in 35 games with 28 starts. He tallied 110 tackles, 34.5 tackles for loss, 17.0 sacks, nine passes defensed, 28 quarterback pressures, five forced fumbles and four fumble recoveries.



> As a senior in 2020, he started nine games and totaled 35 tackles, 14.5 tackles for loss, 7.5 sacks, 12 quarterback pressures, two passes defensed, three forced fumbles and one fumble recovery. Weaver was also Awarded first team All-ACC honors and was a semifinalist for the Bednarik Award.

> He is a native of Fort Lauderdale, Fla.

2021 Game Notes:

- > At Seattle (9/19), made his NFL debut.
- > Against Indianapolis (9/26), tallied his first two career tackles before leaving the game late in the third quarter with an ankle injury.
- ➤ Placed on injured reserve on Sept. 28, 2021.



TITANS CORNERBACKS

<u>No.</u>	Name	Ht	Wt	Exp	College
3	Farley, Caleb (IR)	6-2	197	R	Virginia Tech
26	Fulton, Kristian	5-11	197	2	Louisiana State
35	Jackson, Chris (IR)	5-10	193	2	Marshall
20	Jenkins, Jackrabbit	5-10	190	10	North Alabama
23	Jones, Chris	6-0	200	3	Nebraska
30	Mabin, Greg	6-2	200	5	lowa
24	Molden, Elijah (R/COVID-19)	5-10	192	R	Washington
38	Skrine, Buster	5-9	187	11	Chattanooga

#3 • CB CALEB FARLEY

6-2, 197, Rookie, Virginia Tech Click for complete bio

Cornerback **Caleb Farley** was selected by the Titans in the first round (22nd overall) of the 2021 NFL Draft.

Farley played two seasons at Virginia Tech, appearing in 24 games with 23 starts. His career totals included six interceptions, 25 passes defensed, 56 tackles, one sack, two quarterback hits and seven kickoff returns for 152 yards (21.7 avg.).



Page 80

Farley redshirted as a wide receiver in 2017 and then began playing cornerback for the first time in his redshirt freshman campaign in 2018. He continued playing for the Hokies in 2019 and then opted out of the 2020 campaign due to COVID-19 concerns.

In 2019, he started all 11 games in which he appeared and was named first team All-ACC after leading the conference with 16 passes defensed. His four interceptions tied for second place in the conference. He also totaled 20 tackles and a quarterback hit.

In 2018, he earned honorable mention for the Mayo Clinic Comeback Player of the Year Award after registering 36 tackles, one tackle for loss, one sack, two interceptions and nine passes defensed. He also added seven kickoff returns for 152 total yards (21.7 avg.).

Farley is a native of Maiden, N.C.

2021 Game Notes:

- > Against Arizona (9/12), made his NFL debut as a reserve.
- > At Seattle (9/19), against Indianapolis (9/26) and at New York Jets (10/3), he was inactive with a shoulder injury.
- > Against Arizona (9/12), made his NFL debut as a reserve.
- > At Jacksonville (10/10), registered two tackles and a pass defensed.
- > Against Buffalo (10/18), registered his first career start and tallied a pair of tackles before leaving the contest in the second quarter with a knee injury.
- Placed on injured reserve on Oct. 19, 2021.

Farley's 2021/Career Statistics:

Year	GP	GS	Tackle	Sack	QBP	TFL	Int	PD	FF	FR
2021	3	1	4	0.0	0	0	0	1	0	0

Farley's College Statistics:

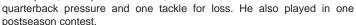
Year	Team	GP	GS T	ackle	Sack	QBP	TFL	Int	PD	FF	FR
2017	Va. Tec	h 0	0		Red	dshirted	d				
2018	Va. Ted	h 13	12	36	1.0	1	1	2	9	0	0
2019	Va. Ted	h 11	11	20	0.0	1	0	4	16	0	0
2020	Va. Ted	h 0	0	COVID-19 Opt-Out							
Totals		24	23	56	1.0	2	1	6	25	0	0

#26 • CB KRISTIAN FULTON

5-11, 197, 2nd Year, Louisiana State Click for complete bio

Cornerback Kristian Fulton is in his second NFL season in 2021. He was selected by the Titans in the second round (61st overall) of the 2020 NFL

In 2020, Fulton appeared in six games with two starts as a rookie. He totaled 16 tackles, one interception, one pass defensed, one sack, one



Prior to entering the NFL, the New Orleans, La., native was a twoyear starter at Louisiana State. He appeared in 28 games with 25 starts and finished his career with 65 tackles, 25 passes defensed and two interceptions.

As a senior in 2019, he started all 15 games and posted 38 tackles, one tackle for loss, 15 passes defensed and one interception. He was recognized with second-team All-SEC honors from the Associated Press. In his final collegiate game, Fulton helped LSU secure a National Championship victory over Clemson with a career-high six tackles and one pass defensed.

2021 Game Notes:

- > Against Arizona (9/12), set a career high and led the defense with two passes defensed in his third NFL start. He added three tackles.
- > At Seattle (9/19), recorded one tackle and one pass defensed.
- > Against Indianapolis (9/26), tied his career high with four tackles and added a pass defensed.
- > At New York Jets (10/3), recorded his second career interception, picking off a Zach Wilson pass in the second quarter and returning the ball 13 yards. He added three tackles.
- > At Jacksonville (10/10), set a career high with five tackles and added a pass defensed.
- > Placed on injured reserve on Oct. 18 and returned to the 53-man roster
- > Against New Orleans (11/14), returned to the starting lineup after returning from injured reserve. He posted two tackles and a team-high two passes defensed.
- Against Houston (11/21), registered three tackles.
- > At New England (11/28), posted four tackles and one pass defensed.
- > Against Jacksonville (12/12), recorded his second interception of the season, picking off a deep pass by Trevor Lawrence in the fourth quarter. It was his third career interception. He totaled four tackles and two passes defensed in the contest.
- At Pittsburgh (12/19), registered three tackles.

Fulton's Career Regular Season Statistics:

Year	GP	GS	Tackle	Sack	QBP	TFL	Int	PD	FF	FR
2020	6	2	16	1.0	1	1	1	1	0	0
2021	10	10	32	0.0	0	0	2	11	0	0
Totals	16	12	48	1.0	1	1	3	12	0	



Fulton's Career Postseason Statistics:

Year	GP	GS	Tackle	Sack	QBP	TFL	Int	PD	FF	<u>FR</u>
2020	1	0	0	0.0	0	0	0	0	0	0
Totals	1	0	0	0.0	0	0	0	0	0	0

Fulton's Regular Season Single-Game Highs:

Tackles - 5 at Jacksonville (10/10/21)

Sacks - 1 at Minnesota (9/27/20)

Regular Season Week 16: Titans vs. 49ers

Interceptions - 1 (Three times, last vs. Jacksonville, 12/12/21)

#20 • CB JACKRABBIT JENKINS

5-10, 190, 10th Year, North Alabama Click for complete bio

Cornerback Jackrabbit Jenkins is in his 10th NFL season and his first campaign with the Titans in 2021. He was signed by the Titans as a free agent on March 19, 2021.

Prior to his arrival in Tennessee, Jenkins played 128 games (125 starts) in nine NFL seasons with the St. Louis Rams (2012-15), New York Giants

(2016-19) and New Orleans Saints (2019-20). In that time, he tallied 26 interceptions, 118 passes defensed, six forced fumbles, two fumble recoveries and 522 tackles.

From 2012 through 2020, Jenkins ranked first in the NFL in passes defensed (119), first in defensive touchdowns scored (nine) and fourth in interceptions (26). Jenkins registered two or more interceptions in eight of those nine seasons.

In 2020, Jenkins started 13 games for the Saints and recorded three interceptions, 12 passes defensed and 55 tackles. His interception total tied for the team lead.

In 2016, he earned his first Pro Bowl berth and Associated Press second-team All-Pro honors for the 11-5 Giants, as he totaled three interceptions and a career-best 18 passes defensed.

In 2012, Jenkins was named to the PFWA All-Rookie team after leading the Rams with four interceptions and tying the NFL rookie record with three interception returns for touchdowns.

Jenkins was a second-round selection by the Rams in the 2012 NFL Draft. He finished his college career at North Alabama after spending three seasons at the University of Florida.

2021 Game Notes:

- > Against Arizona (9/12), led the team with eight tackles in his Titans debut.
 - At Seattle (9/19), tallied six tackles and one pass defensed.
- Against Indianapolis (9/26), posted four tackles.
- At New York Jets (10/3), credited with three tackles and a forced fumble (recovered by Jets).
- > At Jacksonville (10/10), registered three tackles.
- Against Buffalo (10/18), credited with three tackles.
- Against Kansas City (10/24), posted three tackles.
- At Indianapolis (10/31), recorded four tackles.
- At Los Angeles Rams (11/7), notched five tackles and one pass defensed.
- > Against New Orleans (11/14), tallied three tackles and one pass defensed.
- Against Houston (11/21), he was inactive with a chest injury.
- > At New England (11/28), posted four tackles before leaving the contest with an injury in the fourth quarter.
- > Against Jacksonville (12/12) and at Pittsburgh (12/19), he was inactive with an ankle injury.

Jenkins' Career Regular Season Defensive Statistics:

Year	Team	GP	GS	<u>Tackle</u>	Sack	QBP	TFL	Int	PD	FF	<u>FR</u>
2012	StL	15	14	83	0.0	NA	NA	4	15	0	1
2013	StL	16	16	69	1.0	NA	NA	1	19	0	1
2014	StL	14	13	59	0.0	NA	NA	2	5	2	0
2015	StL	15	15	64	0.0	NA	NA	3	15	1	0
2016	NYG	15	15	49	1.0	NA	NA	3	18	1	0
2017	NYG	9	9	31	0.0	NA	NA	3	9	1	0
2018	NYG	16	16	69	0.0	NA	NA	2	15	1	0
2019	NYG/N	1015	14	61	0.0	NA	NA	5	16	0	0
2020	NO	13	13	54	0.0	NA	NA	3	12	0	0
2021	Ten	11	11	47	0.0	0	0	0	4	1	0
NFL To	otals	139	136	586	2.0	0	0	26	128	7	2



Jenkins' Career Postseason Defensive Statistics:

Year	Team	GP	GS	Tackle	Sack	QBP	TFL	Int	PD	FF	FR
2016	NYG	1	1	1	0.0	NA	NA	0	0	0	0
2019	NO	1	1	8	0.5	NA	NA	0	0	1	0
2020	NO	2	2	9	0.0	NA	NA	0	1	0	0
Playof	f Totals	4	4	18	0.5	NA	NA	0	1	1	0

Jenkins' NFL Regular Season Single-Game Highs:

Tackles - 10 at Dallas (9/22/13)

TennesseeTitans.com/Media

Interceptions - 2 (Three times, last vs. Washington, 9/29/19)

Interception Long - 99t at San Diego (11/23/14)

Sacks - 1 (Twice, last at Cleveland 11/27/16)

Passes Defensed - 5 vs. Atlanta (11/22/20)

Forced Fumbles - 1 (Seven times, last at New York Jets, 10/3/21)

Fumble Recoveries - 1 (Twice, last at Arizona, 12/8/13)

Jenkins' NFL Playoff Single-Game Highs:

Tackles - 8 vs. Minnesota (1/5/20)

Sacks - 0.5 vs. Minnesota (1/5/20)

Forced Fumbles - 1 vs. Minnesota (1/5/20)

Passes Defensed - 1 vs. Chicago (1/10/21)

PASSES DEFENSED SINCE 2012

Since entering the NFL as a second-round draft pick in 2012, Jackrabbit Jenkins has been one of the NFL's most productive cornerbacks. He ranks first in the NFL in that time period in passes defensed (press box statistics) and defensive touchdowns and also ranks fourth in interceptions.

Most passes defensed since 2012 (press box statistics):

Player		Passes Defensed	
1.	Jackrabbit Jenkins	123	
2.	Joe Haden	117	
	Darius Slay	117	
4.	Stephon Gilmore	116	
5.	Johnathan Joseph	109	
6.	Casey Hayward	105	
7.	Richard Sherman	99	
8.	Logan Ryan	92	
9.	Xavier Rhodes	91	
10.	(two tied)	89	

Most interceptions since 2012:

Pla	yer	Interceptions	
1.	Richard Sherman	33	
2.	Marcus Peters	31	
3.	Harrison Smith	29	
4.	Stephon Gilmore	27	
5.	Jackrabbit Jenkins	26	
	Patrick Peterson	26	
	Tashaun Gipson	26	
	Xavien Howard	26	
	Tyrann Mathieu	26	
10.	Reggie Nelson	25	

Most defensive touchdowns since 2012:

Play	/er	Defensive TDs	
1.	Jackrabbit Jenkins	9	
2.	Marcus Peters	7	
	Aqib Talib	7	
4.	Eddie Jackson	6	
	Reshad Jones	6	
	Malcolm Jenkins	6	
7.	Deion Jones	5	
	Captain Munnerlyn	5	
	William Gay	5	
10.	(several tied)	4	

JENKINS' CAREER TOUCHDOWNS

Page 82

Date	Орр	Туре	Yards
11/25/12	at Arizona	Interception Return	36
11/25/12	at Arizona	Interception Return	39
12/02/12	San Francisco	Fumble Return	2
12/23/12	at Tampa Bay	Interception Return	41
09/21/14	Dallas	Interception Return	25
11/23/14	at San Diego	Interception Return	99
09/18/16	New Orleans	Blocked Field Goal	65
10/15/17	at Denver	Interception Return	43
11/23/17	at Washington	Interception Return	53
09/13/20	Tampa Bay	Interception Return	36

INTERCEPTION TD CAREER LEADERS

Titans cornerback Jackrabbit Jenkins has eight career interception returns for touchdowns. He is tied with three others for eighth place in NFL history and leads all active players in the category.

Most career interception return touchdowns, NFL history:

Pla	yer	Seasons	Interception TDs	
1.	Rod Woodson	1987-2003	12	
2.	Darren Sharper	1997-2010	11	
	Charles Woodson	1998-2015	11	
4.	Aqib Talib	2008-2019	10	
5.	Ken Houston	1967-1980	9	
	Deion Sanders	1989-2005	9	
	Aeneas Williams	1991-2004	9	
8.	Jackrabbit Jenkins	2012-2021	8	
	Eric Allen	1988-2001	8	
	Ronde Barber	1997-2012	8	
	Charles Tillman	2003–2015	8	

MORE TITANS CORNERBACKS

35 - DB CHRIS JACKSON 5-10, 193, 2nd Year, Marshall

- > The Tallahassee, Fla., native was selected by the Titans in the seventh round (243rd overall) of the 2020 NFL Draft.
- In 2020, he appeared in 11 games with three starts as a rookie. He totaled 21 tackles, one tackle for loss, one pass defensed and three special teams stops.
- Jackson started and registered a tackle in his NFL
- debut on Monday Night Football at Denver on Sept. 14, 2020. He became the franchise's first rookie drafted in the seventh round or later to start a Week 1 game since Sept. 10, 1989, when Oilers ninth-round rookie tight end Bob Mrosko started at Minnesota.
- > During a four-year career at Marshall, he started 48 games and posted 189 tackles, 6.5 tackles for loss, two sacks, seven interceptions with one returned for a touchdown, 45 passes defensed and two fumble recoveries with one returned for a score for the Thundering Herd.
- > Jackson's 45 passes defensed rank first in Marshall history and his 48 career starts rank 14th in program history. He earned all-conference recognition in all four of his collegiate seasons.
- > Jackson earned all-Conference USA recognition each year of his collegiate career, including first-team all-conference as a senior in 2019 after recording a team-high 11 passes defensed.

- > At Seattle (9/19), tied his career high with six tackles.
- > At Jacksonville (10/10), credited with a tackle for loss and a pass defensed. He tallied a three-yard tackle for loss on a goal-line stand in the fourth quarter, when he stuffed running back Carlos Hyde on fourth-and-

GAME PREVIEW

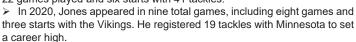


goal from the one-yard line.

- Against Buffalo (10/18), totaled five tackles and a pass defensed.
- > At Los Angeles Rams (11/7), posted a career-high seven tackles and a pass defensed.
- > Placed on injured reserve on Nov. 23, 2021.

23 - CB CHRIS JONES 6-0, 200, 3rd Year, Nebraska

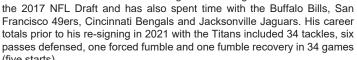
- > The Titans signed Chris Jones as a free agent during the 2021 offseason. He spent the first nine games of the 2021 season on the practice squad before being signed to the 53-man roster on Nov. 13.
- ➤ Jones spent time with the Lions (2018 and 2020), Arizona Cardinals (2018–2020) and Minnesota Vikings (2020) prior to arriving in Tennessee, totaling 22 games played and six starts with 41 tackles.



- > In 2019, he established a then-career high with 11 games played (three starts) as well as a 18 tackles for the Cardinals.
- > Jones was signed by the Detroit Lions as an undrafted free agent.
- > A native of Jacksonville, Fla., he played 45 games in four years (2014-17) at Nebraska, totaling five interceptions and 16 passes defensed.

30 - CB GREG MABIN 6-2, 200, 5th Year, Iowa

- > Re-signed by the Titans off Arizona's practice squad on Oct. 20, 2021.
- > He had two previous stints with the Titans, originally joining Tennessee's practice squad in 2020 and then spending 2021 training camp with the organization.
- ➤ He originally signed with the Tampa Bay Buccaneers as a rookie free agent following



- \succ In the final five games of the 2020 season with the Jaguars, he started four games at cornerback.
- > Mabin initially accepted a scholarship to lowa to play wide receiver before switching to cornerback following his freshman season.

2021 Game Notes:

> Against Kansas City (10/24), started in his first appearance in a Titans uniform and produced three tackles.

24 - CB ELIJAH MOLDEN

5-10, 192, Rookie, Washington

- > The Titans selected Elijah Molden in the third round (100th overall) of the 2021 NFL Draft.
- Molden totaled 153 tackles, five interceptions, 25 passes defensed, four forced fumbles and two fumble recoveries in 44 games at the University of Washington.
- ➤ In 2020, Washington's football season was limited to four games due to the COVID-19 pandemic.
- Molden started all four contests and finished third on the squad with 26 tackles to go with one interception and two passes defensed.
- ➤ In 2019, Molden set career highs with a team-high 79 tackles, four interceptions and three forced fumbles with the Huskies.
- ➤ He earned first team All-Pac-12 honors on defense as a junior and senior and was named second team All-Pac-12 as an all-purpose/special teams player as a sophomore.
- > He is a native of West Linn, Oregon.

2021 Game Notes:

- > Against Arizona (9/12), registered two tackles in his NFL debut.
- > At Jacksonville (10/10), totaled three tackles and registered his first career forced fumble, which resulted in a Titans touchdown. On Jacksonville's first offensive series, he knocked the ball out of the hands of tight end Dan Arnold, and Kevin Byard picked it up and ran 30 yards for a touchdown. It was the Titans' first fumble return for a touchdown since Nov. 8, 2020 against Chicago (Desmond King II).
- > Against Buffalo (10/18), posted eight tackles, including a tackle for loss, in addition to a special teams stop.
- > Against Kansas City (10/24), recorded his second career start and tied for the team lead with eight tackles, which also tied the career high he set in the previous game against Buffalo.
- ➤ At Indianapolis (10/31), produced his first career interception and his first career touchdown, picking off a Carson Wentz pass in the fourth quarter and returning the ball two yards for a score. It was Tennessee's first interception return for a touchdown since Malcolm Butler's 38-yard interception return for a touchdown at Cleveland on Sept. 8, 2019. He was also credited with two tackles and two passes defensed.
- ➤ Against Houston (11/21), recorded six tackles and a team-high two quarterback pressures.
- > Against Jacksonville (12/12), started and totaled five tackles.
- ➤ At Pittsburgh (12/19), totaled four tackles, one tackle for loss and a team-high three quarterback pressures.
- ➤ Placed on Reserve-COVID-19 on Dec. 20.

38 - CB BUSTER SKRINE 5-9, 187, 11th Year, Chattanooga

- > The Titans signed veteran cornerback Buster Skrine to the team's 53-man roster on Nov. 23, 2021.
- ➤ The 11-year vet arrived in Tennessee having collected nine interceptions, 85 pass defensed and 539 tackles in 11 seasons with the Cleveland Browns (2011-14), New York Jets (2015-18), Chicago Bears (2019-20) and San Francisco 49ers (2021).
- > In 2020, he appeared in 12 games with three starts and totaled 66 tackles, three pass defensed and one forced fumble in his final season with the Bears. He also recorded a career-high 13 tackles at Green Bay on Nov. 29.
- ➤ Skrine appeared in every game for five consecutive years (2011-2015) while with the Cleveland Browns and the New York Jets.
- ➤ In his final year with Cleveland during the 2014 season, Skrine started all 16 games for the first time in his career and set career highs in interceptions (four) and pass defensed (18) and also added 66 tackles.
- ➤ The Woodstock, Ga., native appeared in 42 games at the University of Tennessee-Chattanooga (2007-10) with 30 starts and totaled 155 career tackles and five interceptions including a 46-yard return for a touchdown. He also returned 40 kickoffs for 891 yards (22.3 avg.).
- > Skrine originally entered the NFL as a fifth-round pick (137th overall) of the 2011 NFL Draft by the Cleveland Browns.

- > At New England (11/28), recorded two tackles in his Titans debut.
- ➤ Against Jacksonville (12/12), recorded his first interception in a Titans uniform, picking off a Trevor Lawrence pass in the fourth quarter and returning the ball 17 yards. It was his 10th career interception. He totaled four tackles and two passes defensed in his first start for the Titans.
- > At Pittsburgh (12/19), started and tallied three tackles.







TITANS SAFETIES

No.	Name	Ht	Wt	Exp	College
31	Byard, Kevin	5-11	212	6	Middle Tennessee St.
29	Cruikshank, Dane	6-1	209	4	Arizona
21	Farley, Matthias	5-11	209	6	Notre Dame
37	Hooker, Amani	5-11	210	3	lowa

#31 • S KEVIN BYARD

5-11, 212, 6th Year, Middle Tennessee State Click for complete bio

Safety Kevin Byard is in his sixth NFL season in 2021. He was selected by the Titans in the third round (64th overall) of the 2016 NFL Draft.

Byard did not miss a game in his first five seasons in the NFL, totaling 80 games in the regular season and six postseason games. At the conclusion of 2020, his 71 consecutive starts in the

regular season was the leading current streak among all Titans players and ranked second to Malcolm Jenkins (119) among active NFL safeties.

Over a four-year period from 2017 through 2020, he ranked second in the NFL with 18 interceptions. Only Miami's Xavien Howard (22) had more in that period.

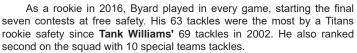
In 2020, Byard was a defensive team captain for the second consecutive season and the team's Walter Payton NFL Man of the Year nominee. His 111 tackles led the team and established a career high. Additionally, he registered one interception, seven passes defensed, two quarterback pressures, one tackle for loss and one forced fumble. In one playoff game he produced five tackles, one pass defensed and a quarterback pressure.

From 2017 through 2019, no NFL player had more interceptions than Byard, who had 17. His 2019 totals included a team-leading five interceptions, 10 passes defensed, 91 tackles, one quarterback pressure and two tackles for loss. In three postseason games, he added 20 tackles and one interception.

In 2018, Byard finished with a team-leading four interceptions, 10 passes defensed, 96 tackles and two sacks. He also completed a touchdown pass on a memorable fake punt to help defeat the Houston Texans (Sept. 16).

Byard experienced a breakthrough second-year season in 2017. He was named to the Pro Bowl and earned first-team Associated Press All-Pro honors after tying Detroit's Darius Slay for the NFL lead with eight interceptions. He added a pair of fumble recoveries to pace the league with 10 total takeaways.





During a four-year career at Middle Tennessee State University, he appeared in 49 games and notched 46 starts at safety while becoming one of the most prolific defenders in school history. He set school records with 19 career interceptions, 377 interception return yards and four interception returns for touchdowns, and he finished sixth in MTSU history with 312 career tackles. In total, he had a hand in 25 turnovers (19 interceptions, five forced fumbles and one fumble recovery) during his career and added 17 career passes defensed and five tackles for loss. He was twice named first-team All-Conference USA.

As a senior in 2015, Byard appeared in 12 games with nine starts as a permanent team captain and was named first-team All-Conference USA for the second consecutive year. He ranked fourth on the team with 66 tackles and led the squad with four interceptions and six additional pass breakups.

The Lithonia, Ga., native set a career high in college with six interceptions as a junior and forced to fumbles the same season.

- > Against Arizona (9/12), intercepted a Kyler Murray pass and returned the ball 12 yards in the third quarter. The takeaway led to a Titans touchdown on the ensuing possession. It was his 19th career interception, which tied Keith Bulluck (19) and Miller Farr (19) for 15th place on the franchise's career interception list.
- > At Seattle (9/19), totaled three tackles.
- Against Indianapolis (9/26), totaled five tackles and a pass defensed.
- > At New York Jets (10/3), started his 75th consecutive game and was credited with six tackles and a pass defensed.
- > At Jacksonville (10/10), scored a touchdown on a fumble return, finished second on the team with 10 tackles, and posted an interception and a team-high two passes defensed. He registered his first career touchdown on his third career fumble recovery. On Jacksonville's first offensive series, Elijah Molden knocked the ball out of the hands of tight end Dan Arnold, and Byard picked it up and raced 30 yards for a touchdown. It was the Titans' first fumble return for a touchdown since Nov. 8, 2020 against Chicago (Desmond King II). On the final play of the game, he intercepted a Trevor Lawrence pass in the end zone to become the ninth player in Titans/ Oilers history with a fumble return for a touchdown and an interception in the same game. He became the first Titans player to accomplish the feat since cornerback Samari Rolle at Houston on Dec. 21, 2003. Byard was the NFL's first player to accomplish the feat since Denver's Kareem Jackson at Houston on Dec. 8, 2019. With his 20th career interception, he moved past Keith Bulluck (19) and Miller Farr (19) for sole possession of 15th place on the franchise's career interception list.
- > Against Buffalo (10/18), intercepted a deflected Josh Allen pass in the second quarter and returned the ball 16 yards to Buffalo's 11-yard line to set up a Titans touchdown on the subsequent drive. With his 21st career interception, he tied Gregg Bingham (21) for 14th place on the franchise's career interception list. With an interception in back-to-back games, it marked the fourth time in his career he intercepted at least one pass in consecutive contests. His three interceptions in the first six games of 2021 tied his career high through the first six weeks of a season (2019). He added two tackles against the Bills.
- Against Kansas City (10/24), forced a fumble that was recovered by teammate Matthias Farley in the second quarter, punching the ball out of the hands of Chiefs quarterback Patrick Mahomes. It gave Byard his first forced fumble of 2021 and his second career forced fumble. He added four tackles in the contest.
- > At Indianapolis (10/31), totaled four tackles, one interception and three passes defensed. He set up the game-winning scoring drive in overtime by intercepting a Carson Wentz pass in Indianapolis territory and returning the ball 14 yards. The Titans won the game with a field goal four plays later. He joined former safety Michael Griffin (Dec. 20, 2009 vs. Miami) as the only Titans/Oilers players with an interception in overtime since 1991. With his 22nd career interception, he tied Marcus Robertson for 13th place on the franchise's career interception list. It was his fourth consecutive game with either an interception or a forced fumble. He secured his fourth season in a five-year span with at least four interceptions.
- > Received his first career AFC Offensive Player of the Month Award after totaling 27 tackles, seven passes defensed, three interceptions, one forced fumble and one fumble recovery touchdown in five games during October. He was the only player to record three interceptions and a defensive touchdown in October. He became the fifth player in franchise history to earn Defensive Player of the Month honors and first since Michael Griffin

in October 2010.

- > At Los Angeles Rams (11/7), recorded his first career interception return for a touchdown, picking off Matthew Stafford's pass in the second quarter and returning the ball 24 yards for a touchdown. It was his second career touchdown and second in 2021 after returning a fumble for a score at Jacksonville on Oct. 10. He passed Marcus Robertson (22) and tied Willie Alexander (23) and Samari Rolle (23) for 11th place on the franchise's career interception list. It was his fifth consecutive game with either an interception, forced fumble or fumble recovery. He secured his third season with at least five interceptions (2017 and 2019). He added three tackles.
- > Against New Orleans (11/14), totaled five tackles and added a pass defensed.
- > Against Houston (11/21), tallied seven tackles. He reached 500 career tackles.
- > At New England (11/28), led the team with 12 tackles, including an 11yard sack of Mac Jones in the third quarter. It was his fourth career sack and his first since 2018.
- > Placed on Reserve-COVID-19 on Nov. 29 and returned to the 53-man roster on Dec. 7.
- Against Jacksonville (12/12), tied for second on the team with five tackles and added one pass defensed.
- > At Pittsburgh (12/19), registered four tackles.

Byard's Career Regular Season Statistics:

Year	GP	GS	Tackle	Sack	QBP	TFL	Int	PD	FF	FR
2016	16	7	63	1.0	3	5	0	4	0	0
2017	16	16	87	0.0	3	4	8	18	0	2
2018	16	16	96	2.0	4	0	4	10	0	0
2019	16	16	91	0.0	1	2	5	10	0	0
2020	16	16	111	0.0	2	1	1	7	1	0
2021	14	14	73	1.0	2	1	5	13	1	1
Totals	94	85	521	4.0	15	13	23	62	2	3

Byard's Career Postseason Statistics:

Year	GP	GS	Tackle	Sack	QBP	TFL	Int	PD	FF	FR
2017	2	2	16	0.0	0	0	0	0	0	0
2019	3	3	20	0.0	0	0	1	1	0	0
2020	1	1	5	0.0	1	0	0	1	0	0
Totals	6	6	41	0.0	1	0	1	2	0	0

Byard's Regular Season Single-Game Highs:

Tackles - 16 vs. Washington (12/22/18)

Sacks - 1 (Four times, last at New England, 11/28/21)

Tackles For Loss - 2 (Twice, last at Miami, 10/8/17)

Interceptions - 3 at Cleveland (10/22/17)

Passes Defensed - 3 (Twice, last vs. Baltimore, 11/5/17)

Forced Fumbles - 1 (Twice, last vs. Kansas City, 10/24/21)

Fumble Recoveries - 1 (Three times, last at Jacksonville, 10/10/21)

Byard's Playoff Single-Game Highs:

Tackles - 11 at Baltimore (1/11/20)

Interceptions - 1 at Baltimore (1/11/20)

2021 NFL INTERCEPTION LEADERS

Titans safety Kevin Byard is tied for third place in the NFL in 2021 with five interceptions. Only Cowboys cornerback Trevon Diggs and Patriots cornerback J.C. Jackson have more.

Most interceptions in 2021:

Play	/er	Team	Interceptions
1.	Trevon Diggs	Dallas Cowboys	10
2.	J.C. Jackson	New England Patriots	7
3.	Amani Oruwariye	Detroit Lions	6
4.	Kevin Byard	Tennessee Titans	5
	Jordan Poyer	Buffalo Bills	5
	Justin Simmons	Denver Broncos	5
	Xavier McKinney	New York Giants	5
8.	(seven tied)		4

MOST INTERCEPTIONS FROM 2017–2021

Since the beginning of the 2017 campaign, Titans safety Kevin Byard leads all safeties and ranks third in the NFL with 23 interceptions.

Most interceptions from 2017-2021:

Play	ver	Interceptions	
1.	Xavien Howard	26	
2.	J.C. Jackson	24	
3.	Kevin Byard	23	
4.	Justin Simmons	19	
5.	Jordan Poyer	18	
6.	Harrison Smith	17	
7.	Tre'Davious White	16	
8.	Marcus Williams	15	
9.	Kenny Moore II	14	
10.	(four tied)	13	

FRANCHISE INTERCEPTION LEADERS

Titans safety Kevin Byard is tied with Willie Alexander and Samari Rolle for 11th place on the franchise's all-time interceptions list. He is in sixth place among all Titans/Oilers safeties.

Most career interceptions in franchise history:

Play	er (Position)	Years	Int	Yds	Avg	Lg	TD
1.	Jim Norton (S)	1960-68	45	592	13.2	56	1
2.	Cris Dishman (CB)	1988-96	31	348	11.2	43	1
3.	Fred Glick (S)	1961-66	30	390	13.0	45	1
4.	Tony Banfield (CB)	1960-65	27	224	8.3	58	0
	W.K. Hicks (CB)	1964-69	27	457	16.9	62	0
	Darryll Lewis (CB)	1991-98	27	540	20.0	98t	5
7.	Mike Reinfeldt (S)	1976-83	26	375	14.4	39	0
8.	Michael Griffin (S)	2007-15	25	328	13.1	83t	1
	Ken Houston (S)	1967-72	25	650	26.0	78	9
10.	Zeke Moore (CB)	1967-77	24	444	18.5	74	2
11.	Kevin Byard (S)	2016-21	23	276	12.0	33	1
	Willie Alexander (CB)	1971-79	23	379	16.5	95t	1
	Samari Rolle (CB)	1998-04	23	349	15.2	81t	1
14.	Marcus Robertson (S)	1991-00	22	428	19.5	69	0
15.	Gregg Bingham (LB)	1973-84	21	279	13.3	54	0

CONSECUTIVE STARTS, ACTIVE SAFETIES

Titans safety Kevin Byard has never missed a game in his NFL career and has started every game since the 10th game of his rookie season in 2016.

Among all current safeties, Byard's active consecutive starting streak ranks second in the NFL behind only Malcolm Jenkins.

Longest current starting streak among active NFL safeties:

			Active Consecutive
Pla	yer	Current Team	Starting Streak
1.	Malcolm Jenkins	New Orleans Saints	133
2.	Kevin Byard	Tennessee Titans	85
3.	Adrian Amos	Green Bay Packers	64
4.	Justin Simmons	Denver Broncos	62
5.	Duron Harmon	Atlanta Falcons	36





2019 NFL INTERCEPTION LEADERS

Titans safety **Kevin Byard** tied for fourth place in the NFL with five interceptions in 2019.

Most interceptions in 2019:

Play	er	Interceptions	
1.	Stephon Gilmore	6	
	Anthony Harris	6	
	Tre'Davious White	6	
4.	Kevin Byard	5	
	J.C. Jackson	5	
	Devin McCourty	5	
	Janoris Jenkins	5	
	Marcus Peters	5	
	Minkah Fitzpatrick	5	
	Darius Leonard	5	
	Kevin King	5	
	Joe Haden	5	

INTERCEPTIONS IN FIRST FOUR SEASONS

Titans safety **Kevin Byard** totaled 17 interceptions from the time he entered the NFL in 2016 as a third-round draft pick through 2019. Since the 1970 NFL-AFL merger, his total ranked second among all franchise players in their first four seasons.

Most interceptions in a Titans/Oilers player's first four seasons, 1970–2019:

		rirst rour		
Pla	yer (Position)	Seasons	Interceptions	
1.	Mike Reinfeldt (S)	1976-1979	19	
2.	Kevin Byard (S)	2016-2019	17	
3.	Andre Dyson (CB)	2001-2004	16	
4.	Michael Griffin (S)	2007-2010	15	
5.	Cris Dishman (CB)	1988-1991	14	
	Samari Rolle (CB)	1998-2001	14	

Among all active NFL players in 2019, only two had more interceptions than Byard in their first four NFL seasons: **Richard Sherman** and **Marcus Peters**.

Active NFL players with the most interceptions their first four NFL seasons (through 2019):

		rirst rour		
Pla	yer (Position)	Seasons	Interceptions	
1.	Richard Sherman (CB)	2011-2014	24	
2.	Marcus Peters (CB)	2015-2018	22	
3.	Kevin Byard (S)	2016-2019	17	
	Aqib Talib (CB)	2008-2011	17	
5.	Devin McCourty (S)	2010-2013	15	
	Earl Thomas (S)	2010-2013	15	
	Patrick Peterson (CB)	2011-2014	15	
	Trumaine Johnson (CB)	2012-2015	15	

SEASON INTERCEPTIONS, TEAM HISTORY

Page 86

Kevin Byard recorded a team-high eight interceptions in 2017. His total tied for seventh in franchise history and was the highest by any franchise player since Oilers cornerback **Rishard Johnson** picked off eight passes in 1990.

Most interceptions in a season, franchise history:

Pla	yer	Season	Position	Interceptions
1.	Mike Reinfeldt	1979	S	12
	Fred Glick	1963	S	12
3.	Miller Farr	1967	CB	10
4.	Ken Houston	1971	S	9
	W.K. Hicks	1965	CB	9
	Jim Norton	1961	S	9
7.	Kevin Byard	2017	S	8
	Richard Johnson	1990	CB	8
	Pete Jaquess	1964	CB	8
	Jim Norton	1962	S	8
	Tony Banfield	1961	CB	8

2017 NFL LEADERS

Titans safety **Kevin Byard** tied for the NFL lead with eight interceptions in 2017, his second NFL season. He shared the top of the leaderboard with Detroit Lions cornerback **Darius Slay**.

Most interceptions in 2017:

Pla	yer	Team	Position	Interceptions
1.	Kevin Byard	Tennessee	S	8
	Darius Slay	Detroit	CB	8
3.	Eric Weddle	Baltimore	S	6
	A.J. Bouye	Jacksonville	CB	6
5.	(five tied)			5

Additionally, Byard recorded two fumble recoveries on defense. His 10 total defensive takeaways were the most in the NFL.

Slay ranked second with nine takeaways, while Kansas City cornerback **Marcus Peters** tied Baltimore safety **Eric Weddle** for third place with seven takeaways.

Most total defensive takeaways in 2017:

				Def. Fumble	Total
Play	yer	Team	Interceptions	Recoveries	Takeaways
1.	Kevin Byard	Ten	8	2	10
2.	Darius Slay	Det	8	1	9
3.	Marcus Peters	KC	5	2	7
	Eric Weddle	Bal	6	1	7
5.	(four tied)				6

INTERCEPTIONS IN A GAME, TEAM HISTORY

With three interceptions at Cleveland on Oct. 22, 2017, safety **Kevin Byard** tied a franchise record and became the ninth player in franchise history to record three interceptions in a regular season game.

Byard became the first NFL player in 2017 to record three interceptions in a game and the first NFL player to do so since Philadelphia Eagles safety **Kurt Coleman** at Washington on Oct. 16, 2011. He was the first Titans player to record three interceptions in a game since linebacker **Keith Bulluck** accomplished the feat at New Orleans on Monday night, Sept. 24, 2007.

Most interceptions in a game, franchise history:

Play	yer (Pos)	Date	Орр	Int	Yds	Avg	TD
1.	Kevin Byard (S)	10/22/17	Cle	3	60	20.0	0
	Keith Bulluck (LB)	9/24/07	NO	3	51	17.0	0
	Samari Rolle (CB)	12/26/99	Jac	3	66	22.0	0
	Marcus Robertson (S) 11/21/93	Cle	3	69	23.0	0
	Willie Alexander (CB)	11/14/71	Oak	3	40	13.3	0
	Ken Houston (S)	10/24/71	Pit	3	28	9.3	0
	Miller Farr (CB)	10/15/67	NYJ	3	128	42.7	1
	W.K. Hicks (CB)	10/31/65	Buf	3	50	16.7	0
	Jim Norton (S)	12/2/62	Den	3	22	7.3	0





PLAYERS WITH INTERCEPTION & TD PASS

In a victory over the Houston Texans on Sept. 16, 2018, Kevin Byard completed a 66-yard touchdown pass to defensive back **Dane Cruikshank**.

Byard became the first defensive player in franchise history to record a touchdown pass, while Cruikshank became the first defensive player in team annals to record a touchdown reception. Additionally, Byard's touchdown pass was the longest by a defensive player in the Super Bowl era. The previous long was held by Los Angeles Rams defensive back Ed **Meador**, who had an 18-yard touchdown pass at Atlanta on Nov. 19, 1967.

Byard, who tied for the NFL lead in 2017 with eight interceptions, also became only the fifth player in the Super Bowl era to throw at least one touchdown pass and record at least one career interception.

NFL players in the Super Bowl era with at least one career interception and one career touchdown pass (1966 through 2018):

		Career	Career
Player	NFL Seasons	Pass TDs	Interceptions
Kevin Byard	2016-2018	1	12
Randy Moss	1998-2012	2	1
Tom Myers	1972-1981	1	36
Eddie Meador	1966*-1970	1	26
Paul Krause	1966*-1979	1	63

^{*} Meador played from 1959-1970; Krause played from 1964-1979

FIVE INTERCEPTIONS IN TWO GAMES

On Oct. 22, 2017 at Cleveland, Titans safety Kevin Byard registered three interceptions. The following game, on Nov. 5, 2017 against Baltimore, Byard tallied two interceptions to become the first player in franchise history to record five interceptions in a two-game span.

Prior to Byard, the last NFL player to accomplish the feat was Washington Redskins cornerback DeAngelo Hall in 2010. On Oct. 24, 2010, Hall intercepted four passes at Chicago, and seven days later at Detroit, Hall picked off another pass.

Byard became only the fifth player since the 1970 AFL-NFL merger with five interceptions over two games. In addition to Byard and Hall, the others were Patriots cornerback Mike Haynes in 1976, Packers cornerback Willie Buchanon in 1978 and Chiefs cornerback Albert Lewis in 1985.

Most interceptions in a two-game span, 1970-2017:

				Interceptions
Pla	yer	Team	Season	in Two Games
1.	Kevin Byard	Ten	2017	5
	DeAngelo Hall	Was	2010	5
	Albert Lewis	KC	1985	5
	Willie Buchanon	GB	1978	5
	Mike Haynes	NE	1976	5

#37 • S AMANI HOOKER

5-11, 210, 3rd Year, Iowa

Click for complete bio

Safety Amani Hooker is in his third NFL season in 2021. He was selected by the Titans in the fourth round (116th overall) of the 2019 NFL Draft.

In 2020, Hooker played 16 games with three starts. He tied Malcolm Butler for the team lead with four interceptions and ranked fourth on the team with seven special teams tackles. Additionally, he totaled

one tackle for loss and eight passes defensed. He also appeared in one postseason contest.

As a rookie in 2019, Hooker played as a reserve safety in all 16 games and collected 13 tackles while ranking third on the team with eight special teams tackles.

During a three-year career at lowa, Hooker played in 36 games with 19 starts and totaled 125 tackles, six interceptions, a sack, 3.5 tackles for loss and nine passes defensed. He declared for the NFL Draft following his junior campaign.

Hooker is a native of Minneapolis, Minn.

2021 Game Notes:

- > Against Arizona (9/12), caught a six-yard pass from Matthias Farley on a fake punt to convert a fourth-and-four in the first quarter. He also tied for second on the squad with six tackles before leaving the game late in the second quarter.
- Placed on injured reserve on Sept. 15 and returned to the 53-man roster on Oct. 18.
- > Against Buffalo (10/18), returned from injured reserve and started the game. He totaled a career-high nine tackles and a forced fumble.
- Against Kansas City (10/24), he was inactive with a groin injury.
- At Indianapolis (10/31), registered four tackles and one pass defensed.
- > At Los Angeles Rams (11/7), led the team and set a new career high with 12 tackles.
- Against New Orleans (11/14), totaled four tackles.
- Against Houston (11/21), totaled four tackles.
- At New England (11/28), registered five tackles.
- > Against Jacksonville (12/12), finished with two tackles and one pass defensed.
- > At Pittsburgh (12/19), posted two tackles.

Hooker's Career Regular Season Statistics:

				,						
Year	GP	GS	Tackle	Sack	QBP	TFL	Int	PD	FF	FR
2019	16	0	13	0.0	0	0	0	0	0	0
2020	16	3	44	0.0	0	1	4	8	0	0
2021	9	9	48	0.0	0	0	0	2	1	0
Totals	41	12	105	0.0	0	1	4	10	1	

Hooker's Career Postseason Statistics:

Year	GP	GS	Tackle	Sack	QBP	TFL	Int	PD	FF	<u>FR</u>
2019	3	0	3	0.0	0	0	0	0	0	0
2020	1	0	0	0.0	0	0	0	0	0	0
Totals	4	0	3	0.0	0	0	0	0	0	0

Hooker's Regular Season Single-Game Highs:

Tackles - 12 at L.A. Rams (11/7/21)

Interceptions - 1 (Four times, last at Houston, 1/3/21)

Passes Defensed - 2 (Twice, last at Baltimore, 11/22/20)

Hooker's Playoff Single-Game Highs:

Tackles - 2 at New England (1/4/20)



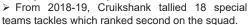


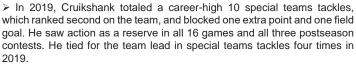
MORE TITANS SAFETIES

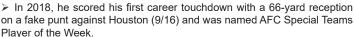
29 - DB DANE CRUIKSHANK 6-1, 209, 4th Year, Arizona

➤ The Chino Hills, Calif., native was selected by the Titans in the fifth round (152nd overall) of the 2018 NFL Draft.

➤ In 2020, he was limited to two games due to two separate stints on injured reserve. He totaled one interception and one special teams tackle.







➤ During a two-year career at Arizona (2016-2017), he started all 25 games at 'spur' safety and cornerback. Cruikshank recorded 135 tackles, 1.5 sacks, seven tackles for loss, 17 passes defensed, one forced fumble and intercepted five passes for 68 yards.

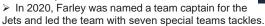
2021 Game Notes:

- > At Seattle (9/19), totaled three tackles.
- > Against Indianapolis (9/26), registered his first career start at safety and set a career high with six tackles.
- > At New York Jets (10/3), tallied four tackles on defense and also forced a fumble on a Jets kickoff return (recovered by the Jets).
- > At Jacksonville (10/10), set a career high with seven tackles.
- > Against Kansas City (10/24), tied for the team lead and set a career high with eight tackles after starting the game.
- > Placed on injured reserve on Nov. 13 and activated on Dec. 11.

21 - S MATTHIAS FARLEY

5-11, 209, 6th Year, Notre Dame

- > The Titans signed Matthias Farley as an unrestricted free agent during the 2021 offseason.
- ➤ Farley amassed 132 tackles, three interceptions, 14 passes defensed, two forced fumbles and a fumble recovery, while adding 27 tackles on special teams in his first five NFL seasons (2016-20) with the Indianapolis Colts and N.Y. Jets.



- > In 2017, Farley started 15 games at safety for the Colts and posted a career-high 95 tackles to go along with two interceptions, seven passes defensed, a forced fumble and a fumble recovery.
- > The Charlotte N.C., native played in 52 games with 26 starts in four seasons at Notre Dame and recorded 192 tackles, 9.5 tackles for loss, 3.5 sacks, eight interceptions, 13 passes defensed and a forced fumble. Collected 40 or more tackles in all four years with the Fighting Irish.

2021 Game Notes:

- > Against Arizona (9/12), made his Titans debut and completed a sixyard pass to Amani Hooker on a fake punt to convert a fourth-and-four in the first quarter.
- > Against Kansas City (10/24), credited with three tackles, one forced fumble and one fumble recovery. In the second quarter, he recorded his first fumble recovery in a Titans uniform and his second career fumble recovery, scooping up the ball after it was lost by Patrick Mahomes. In the fourth quarter, he posted his first forced fumble in a Titans uniform and his third career forced fumble, knocking the ball from the hands of Mecole Hardman. The ball was recovered by Titans linebacker Rashaan Evans.
- > Against New Orleans (11/14), led the team with four total special teams tackles.





TITANS SPECIALISTS

Page 88

PUNTERS	
---------	--

No.	Name	Ht	Wt	Exp	College
6	Kern, Brett	6-2	214	14	Toledo

KICKERS

No.	Name	Ht	Wt	Exp	College
14	Bullock, Randy	5-9	210	10	Texas A&M
4	Ficken, Sam (IR)	6-1	192	3	Penn State

LONG SNAPPERS

No.	Name	Ht	Wt	Exp	College
46	Cox, Morgan	6-4	233	12	Tennessee

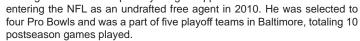
#46 • LS MORGAN COX

6-4, 233, 12th Year, Tennessee

Click for complete bio

Long snapper **Morgan Cox** is in his 12th NFL season and his first campaign with the Titans in 2021. He was signed by the Titans as an unrestricted free agent on March 19, 2021.

In his first 11 seasons, Cox appeared in 165 regular season games for the Baltimore Ravens, serving as the team's primary long snapper after



In 2020, he earned his fourth career Pro Bowl selection. He helped kicker Justin Tucker record his fifth consecutive season with at least 130 points, tying the NFL record of consecutive seasons with 130-plus points. Tucker connected on 26 of 29 field goals (89.7 percent) and was 52 of 53 on extra points (98.1 percent). Cox also snapped on all 51 of Sam Koch's 51 punts, as Koch was the NFL's only punter to place at least 20 punts (22) inside in the 20-yard line and have no more than one touchback.

A native of Collierville, Tenn., Cox played 38 games in three seasons (2007-09) as the primary long snapper at the University of Tennessee.

Cox's Career Regular Season Statistics:

Year	Team	GP	GS	SpT Tackles
2010	Bal	15	0	1
2011	Bal	16	0	0
2012	Bal	16	0	2
2013	Bal	16	0	2
2014	Bal	7	0	0
2015	Bal	16	0	0
2016	Bal	16	0	2
2017	Bal	16	0	1
2018	Bal	16	0	1
2019	Bal	16	0	0
2020	Bal	15	0	2
2021	Ten	14	0	1
NFL T	otals	179	0	12

Cox's Career Postseason Statistics:

	<u>-</u>			
Year	Team	GP	GS	SpT Tackles
2011	Bal	2	0	0
2012	Bal	4	0	0
2018	Bal	1	0	0
2019	Bal	1	0	0
2020	Bal	2	0	0
Playof	f Totals	10	0	0



#14 • K RANDY BULLOCK

5-9, 210, 10th Year, Texas A&M Click for complete bio

Kicker **Randy Bullock** is in his 10th NFL season and his first campaign with the Titans in 2021. He was added to the practice squad on Sept. 11, 2021 and promoted to the 53-man roster four days later.

Prior to joining the Titans, Bullock appeared in 107 games over nine seasons with the Houston

Texans (2012-15), New York Jets (2015), New York Giants (2016), Pittsburgh Steelers (2016 and Cincinnati Bengals (2016-20). He also had a stint with the Detroit Lions during the 2021 offseason.

Through his first nine seasons, he connected on 168 of 202 field goal attempts (83.2 percent) and 215 of 225 extra points (95.6 percent).

In 2020, he played in 12 games for the Bengals and made 21 of 26 field goal attempts and 24 of 25 extra point attempts.

In 2017, he registered a career-best rate of 90 percent on field goals (18 of 20) and also was 31 of 33 on extra point chances.

In four seasons at Texas A&M (2008-11), he set school records for total points (365), field goals (63) and extra points (176). As a senior in 2011, he was named first-team All-American and won the Lou Groza Award for college football's best placekicker.

2021 Game Notes:

- > At Seattle (9/19), in his Titans debut, made four of his five field goal attempts, including the game-winning field goal in overtime. He was good from 33, 30, 24 and 36 yards, the latter of which gave the Titans a 33-30 win. It was his fifth career game-winning field goal. He notched his fifth career game with at least four field goals.
- > Against Indianapolis (9/26), booted a 32-yard field goal in the fourth quarter and made both extra points during the game.
- > At New York Jets (10/3), made three of his four field goal attempts and his only extra point attempt, logging his 24th career game with at least three field goals. He made a 44-yard field goal in the first quarter and added 46-and 36-yarders in the second quarter. It was his second game of 2021 with three field goals in the first half (Sept. 19 at Seattle).
- > At Jacksonville (10/10), made his only field goal attempt (34 yards in the second quarter) and made four of his five PAT attempts.
- > Against Buffalo (10/18), made both field goals (43 yards in the second quarter and 38 yards in the fourth quarter) and made all four PATs.
- > Against Kansas City (10/24), made both of his field goal attempts and all three of his extra point attempts. He hit both field goals in the second quarter from 34 yards and 51 yards. He booted all six of his kickoffs into the end zone for touchbacks, marking the third time in his career he had six or more kickoffs and had touchbacks on 100 percent of them.
- > At Indianapolis (10/31), made a 46-yard field goal in the fourth quarter and delivered the game-winning score with a 44-yard field goal in overtime. It was his sixth career game-winning field goal and his second game-winner in 2021. He also made all four extra point attempts and put all seven of his kickoffs in the end zone (four touchbacks). His heroics earned him his second career AFC Special Teams Player of the Week Award.





- > At Los Angeles Rams (11/7), made all four extra point attempts.
- > Against New Orleans (11/14), made all three field goals and both extra point attempts. He made a 28-yard field goal in the first quarter, a 36-yard field goal in the second quarter and another 36-yarder in the fourth quarter. It was the 25th game of his career with at least three field goals.
- Against Houston (11/21), made one of his two extra point attempts.
- ➤ At New England (11/28), made one of his two extra point attempts and missed his only field goal attempt.
- > Against Jacksonville (12/12), made two of his three field goal attempts, connecting on a 44-yard field goal in the second quarter and a 29-yarder in the fourth quarter. He also made both extra point attempts.
- > At Pittsburgh (12/19), made both of his field goal attempts, hitting from 26 yards in the first quarter and from 32 yards in the second quarter. He also made his only extra point attempt.

Bullock's Career Regular Season Statistics:

-	on o oar oo	. <u></u>	<u> </u>	<u> </u>					
Year	Team	GP	FGM	FGA	Pct	Lg	XPM	XPA	Pts
2013	Hou	16	26	35	74.3	51	26	26	104
2014	Hou	16	30	35	85.7	55	40	40	130
2015	Hou/NYJ	11	19	23	82.6	49	22	25	79
2016	NYG/Pit/C	in 5	8	9	88.9	44	9	10	33
2017	Cin	15	18	20	90.0	51	31	33	85
2018	Cin	16	19	23	82.6	51	39	41	96
2019	Cin	16	27	31	87.1	57	24	25	105
2020	Cin	12	21	26	80.8	55	24	25	87
2021	Ten	13	22	26	84.6	51	32	35	98
NFL 1	Totals	120	190	228	83.3	57	247	260	817

Bullock's Regular Season Single-Game Highs:

Field Goals Made - 6 vs. Baltimore (12/21/14) Field Goal Attempts - 6 vs. Baltimore (12/21/14)

Longest Field Goal - 57 at Miami (12/22/19)

PATs Made - 6 vs. Tennessee (11/30/14) PATs Attempted - 6 vs. Tennessee (11/30/14)

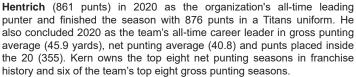
Points - 19 vs. Baltimore (12/21/14)

#6 • P BRETT KERN

6-2, 214, 14th Year, Toledo Click for complete bio

Punter **Brett Kern** is in his 14th NFL season and his 12th full campaign with the Titans in 2021. The three-time Pro Bowl selection was claimed off waivers by the Titans during the 2009 season.

During his time in Tennessee, Kern has placed his name at the top of most of the franchise's leaderboards at his position. He passed **Craig**



In 2020, Kern appeared in 13 games, missing three contests on injured reserve. He punted 37 times for a 45.8 gross average and a 41.5-yard net average with 22 punts placed inside the 20. Since the 1991 season, Kern's 59.5 percent of punts placed inside the 20 in 2020 was the best of any player with at least 30 punts in a season.

When Kern was placed on injured reserve during the 2020 season, it ended his consecutive games played streak ended at 199 games, including his career with the Titans and Denver Broncos. At the time, he owned the fourth-longest active consecutive games played streak in the NFL. His streak with the Titans ended at 177 consecutive games played, finishing as the second-longest streak in franchise history behind **Bruce Matthews**' 232 consecutive games from 1987 to 2001.

With 183 career games with the Titans through 2020, Kern ranked fourth in franchise history behind **Bruce Matthews** (296), **Elvin Bethea** (210) and **Brad Hopkins** (194). Kern's total was the most for any player during the franchise's "Titans era" (since 1999).

In 2019, Kern was named to the Pro Bowl for the third consecutive season, and he earned first-team Associated Press All-Pro honors for the first time in his career. His 37 punts inside the 20 led the NFL, and his 43.1-yard net average ranked second in team history.

In 2018, his 47.1-yard gross average ranked fifth in team history, and his 41.7-yard net average ranked second in team annals. He set a franchise record and recorded a career high with 39 of his 74 punts inside the 20-yard line. He finished the season with a career-long streak of 16 consecutive punts placed inside the 20, including every punt in the final three games of the season.

In 2017, Kern had arguably one of the best seasons by a punter in NFL history and was named to his first career Pro Bowl in addition to earning second-team Associated Press All-Pro honors. He punted 75 times for 3,728 yards with 28 punts placed inside the 20-yard line. His 44.6-yard net average broke his own team record and finished second in NFL history behind only **Johnny Hekker's** 46.0-yard net average in 2016. Kern's 49.7-yard gross average also broke his team mark and finished eighth in NFL history.

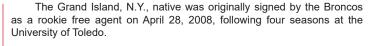
In 2015, Kern continued his annual assault on the team's all-time punting records and accomplished a first-of-its-kind NFL feat, becoming the first punter in league history to record 80 or more punts, a net average of 40 yards, and one or zero touchbacks in a single season. His season totals included 88 punts (tied for fifth place in franchise history), a 47.4-yard gross average (second in franchise history), a 40.3 net average (third in franchise history) and only one touchback (career low).

In 2014, Kern launched a career-high 88 total punts for a gross average of 46.8 yards and a net average of 40.8 yards, which broke his own single-season team record (40.4-yard net average in 2012).

Kern produced one of the best punting seasons in team history in 2012. He set then-franchise records with a gross punting average of 47.6 yards and a net punting average of 40.4 yards (he later broke both marks).

Kern was claimed by the Titans off waivers from the Denver Broncos on Oct. 27, 2009. He spent the entire 2008 season and the first six games of 2009 campaign in Denver, totaling 73 punts and a 46.5-yard average in 22 games with the Broncos.

In 2008, Kern ranked fifth in the league with a 46.7-yard punting average that marked the third-best season total by a Bronco in club history. At the time, his punting average was the best in NFL history by a rookie. He was named to the All-Rookie team by Pro Football Weekly/PFWA and The Sporting News.



2021 Game Notes:

- > Against Arizona (9/12), punted three times for a 50.3-yard gross average and a 42.3-yard net average. His first game of 2021 marked the beginning of his 13th season with the Titans. It put him in a tie with Brad Hopkins (13) for third place in franchise history for most seasons played behind only Bruce Matthews (19) and Elvin Bethea (16).
- > At Seattle (9/19), averaged 47.0 gross yards (47.0 net) on two punts with one punt placed inside the 20.
- > Against Indianapolis (9/26), recorded one punt for 42 yards.
- > At New York Jets (10/3) and at Jacksonville (10/10), he was inactive with a groin injury.
- > Placed on the reserve/COVID-19 list on Oct. 12.
- > Against Kansas City (10/24), averaged 47.0 gross yards (47.0 net) on two punts with both punts placed inside the five-yard line during the fourth quarter. On his first punt, he pinned the Chiefs on their three-yard line with a 45-yard punt out of bounds. On his second punt of the game, he pinned the Chiefs with a 49-yard punt that was downed by the Titans on the three-yard line
- > At Indianapolis (10/31), averaged 47.0 yards (40.3 net) on four punts with two punts placed inside the 20. Late in the fourth quarter, his 37-yard punt to the Indianapolis eight-yard line led to a Titans interception return for a touchdown on the next play. In overtime, his 49-yarder to the Indianapolis 15-yard line preceded an interception to set up the game-winning field goal.
- > At Los Angeles Rams (11/7), averaged 43.4 yards (42.0 net) on five punts with three punts placed inside the 20. In the second quarter, he pinned the Rams on their four-yard line with a 57-yard punt in the second quarter.
- > Against New Orleans (11/14), averaged 41.0 yards (40.2 net) on five punts with one punt placed inside the 20.
- ➤ Against Houston (11/21), averaged 40.0 yards (35.0 net) on two punts with one punt placed inside the 20. He became the first player in franchise history to reach 900 career punts with the team.
- > At New England (11/28), averaged 47.5 yards (36.0 net) on two punts.
- > Against Jacksonville (12/12), averaged 38.4 yards (38.4 net) on five punts with two punts placed inside the 20.
- At Pittsburgh (12/19), appeared in his 194th career game with the Titans, which placed him in a tie with Brad Hopkins (194 games from 1993 to 2005) for third on the franchise's all-time games played list. Only Bruce Matthews (296) and Elvin Bethea (210) have more career games with the Titans/Oilers. He averaged 47.7 yards (34.7 net) on three punts with a long punt of 54 yards.

Kern's Career Regular Season Statistics:

1101113	Ourcer IN	cguit	41 000	<u> </u>	Julionos	•				
Year	Team	GP	No	Blk	Yds	Avg	Lg	TB	In20	Net
2008	Den	16	46	0	2,150	46.7	64	4	13	37.8
2009	Den/Ten	16	64	0	2,910	45.5	67	10	27	38.5
2010	Ten	16	77	0	3,302	42.9	68	4	24	39.1
2011	Ten	16	86	0	3,747	43.6	64	7	31	39.4
2012	Ten	16	81	2	3,855	47.6	71	5	30	40.4
2013	Ten	16	78	1	3,386	43.4	63	2	32	39.7
2014	Ten	16	88	1	4,118	46.8	79	7	28	40.8
2015	Ten	16	88	0	4,175	47.4	61	1	34	40.3
2016	Ten	16	77	0	3,402	44.2	71	4	32	38.6
2017	Ten	16	75	0	3,728	49.7	74	5	28	44.6
2018	Ten	16	74	1	3,483	47.1	62	3	39	41.7
2019	Ten	16	78	0	3,672	47.1	70	2	37	43.1
2020	Ten	13	37	0	1,695	45.8	66	3	22	41.5
2021	Ten	11	34	0	1,501	44.1	59	0	12	40.2
Totals		216	983	5	45,124	45.9	79	57	389	40.5

Kern's Career Postseason Statistics:

Year	Team	GP	No	Blk	Yds	Avg	Lg	TB	In20	Net
2017	Ten	2	10	0	447	44.7	62	0	4	41.2
2019	Ten	3	15	0	729	48.6	63	4	6	41.3
2020	Ten	1	5	0	228	45.6	53	0	4	45.6
Totals		6	30	0	1,404	46.8	63	4	14	42.0

Kern's Regular Season Single-Game Highs:

Punts - 10 (Twice, last at Miami, 10/8/17)

Gross Avg. - 60.5 vs. Pittsburgh (10/25/20)

Net Avg. - 50.2 at Miami (10/8/17)

Long Punt - 79 vs. Indianapolis (12/28/14)

In20 - 8 at Denver (10/14/19)

Kern's Playoff Single-Game Highs:

Punts - 6 (Twice, last at Baltimore, 1/11/20)

Gross Avg. - 52.5 at Baltimore (1/11/20)

Net Avg. - 45.6 (five punts) vs. Baltimore (1/10/21)

Long Punt - 63 at Baltimore (1/11/20)

In20 - 4 (Twice, last vs. Baltimore, 1/10/21)

FRANCHISE CAREER PUNTING LEADERS

On Nov. 30, 2020, Brett Kern passed Craig Hentrich (861 punts with the Titans) for first place on the franchise's all-time punting list. Kern also is the all-time career leader in Titans/Oilers history in both gross punting average and net punting average.

Most career punts, franchise history:

Pla	yer	Years	Punts	
1.	Brett Kern	2009-2021	910	
2.	Craig Hentrich	1998-2009	861	
3.	Jim Norton	1960-1968	522	

Highest career gross punting average, franchise history (minimum 250 punts):

Player		Years	Gross Avg.
1.	Brett Kern	2009-2021	45.9
2.	Greg Montgomery	1988-1993	43.6
3.	Craig Hentrich	1998-2009	42.9
4.	Jim Norton	1960-1968	42.1
5.	Cliff Parsley	1977-1982	39.8
6.	Dan Pastorini	1971-1979	39.7

Highest career net punting average, franchise history (since 1976, minimum 250 punts):

Player		Years	Net Avg.	
1.	Brett Kern	2009-2021	40.8	
2.	Craig Hentrich	1998-2009	37.2	
3.	Greg Montgomery	1988-1993	36.6	
4	Cliff Parsley	1977-1982	32.3	

PCT. INSIDE THE 20 IN A SEASON SINCE 1991

Over a 30-season span from 1991 through 2020, no player with at least 30 punts in a season put a higher percentage of their punts inside the 20 than Titans punter Brett Kern in 2020. Twenty-two of Kern's 37 punts were placed inside the 20 for a rate of 59.5 percent.

Highest percentage of punts in a season placed inside the 20 from 1991 to 2020 (minimum 30 punts): Incide Det Incide

				Total	Inside	Pct. Inside
Play	er er	Team	Season	Punts	the 20	the 20
1.	Brett Kern	Tennessee	2020	37	22	59.5
2.	Jake Bailey	New England	2020	55	31	56.4
3.	Dustin Colquitt	Kansas City	2012	83	45	54.2
4.	Andy Lee	San Francisco	2012	67	36	53.7
5.	Mike Scifres	San Diego	2013	56	30	53.6
6.	Bryan Anger	Houston	2019	45	24	53.3
7.	Bryan Anger	Tampa Bay	2016	70	37	52.9
8.	Mat McBriar	Dallas	2009	72	38	52.8
9.	Brett Kern	Tennessee	2018	74	39	52.7
10.	Sam Koch	Baltimore	2019	40	21	52.5

MOST GAMES PLAYED, TEAM HISTORY

Titans punter Brett Kern is currently tied with Brad Hopkins (194) for third place in franchise history in career games. He trails only Bruce Matthews (296), Elvin Bethea (210). Kern was acquired by the Titans off waivers from Denver during the 2009 season.

Most games played, franchise history (regular season):

Play	/er	Position	Years	Games	
1.	Bruce Matthews	OL	1983-2001	296	
2.	Elvin Bethea	DE	1968-1983	210	
3.	Brett Kern	Р	2009-2021	194	
	Brad Hopkins	T	1993-2005	194	
5.	Craig Hentrich	Р	1998-2009	177	
6.	Gregg Bingham	LB	1973-1984	173	
7.	Ray Childress	DL	1985-1995	160	
8.	Mike Munchak	G	1982-1993	159	
9.	Keith Bulluck	LB	2000-2009	157	
10.	Benji Olson	G	1998–2007	152	

2019 NFL PUNTING LEADERS

Titans punter Brett Kern ranks near the top of the NFL in gross punting average and net punting average in 2019.

He also is at the top of the NFL in total punts placed inside the 20.

Highest gross punting average in 2019:

Pla	yer	Team	Gross Average
1.	Tress Way	Washington Redskins	49.6
2.	Andy Lee	Arizona Cardinals	47.8
3.	Johnny Hekker	Los Angeles Rams	47.4
4.	Brett Kern	Tennessee Titans	47.1
5.	Ty Long	Los Angeles Chargers	47.0
6.	Logan Cooke	Jacksonville Jaguars	46.8
7.	Bryan Anger	Houston Texans	46.5
8.	Cameron Johnston	Philadelphia Eagles	46.4
9.	Jamie Gillan	Cleveland Browns	46.2
	Thomas Morstead	New Orleans Saints	46.2

Highest net punting average in 2019:

Play	yer	Team	Net Average
1.	Logan Cooke	Jacksonville Jaguars	44.5
	Bryan Anger	Houston Texans	44.5
3.	Tress Way	Washington Redskins	44.1
4.	Brett Kern	Tennessee Titans	43.1
	Thomas Morstead	New Orleans Saints	43.1
6.	Britton Colquitt	Minnesota Vikings	42.6
7.	Johnny Hekker	Los Angeles Rams	42.4
8.	Cameron Johnston	Philadelphia Eagles	42.3
	Riley Dixon	New York Giants	42.3
10.	Kevin Huber	Cincinnati Bengals	42.1

Most punts placed inside the 20 in 2019:

Player		Team	Inside the 20
1.	Brett Kern	Tennessee Titans	37
2.	Jake Bailey	New England Patriots	36
3.	Michael Dickson	Seattle Seahawks	34
	Corey Bojorquez	Buffalo Bills	34
5.	A.J. Cole	Oakland Raiders	33
6.	Sam Martin	Detroit Lions	31
7.	Kevin Huber	Cincinnati Bengals	30
	Tress Way	Washington Redskins	30
9.	Colby Wadman	Denver Broncos	29
	Thomas Morstead	New Orleans Saints	29
	J.K. Scott	Green Bay Packers	29
	Rilev Dixon	New York Giants	29



PERCENT INSIDE THE 20 IN 2018

Titans punter **Brett Kern** set a franchise record with 39 punts placed inside the opponent's 20-yard line in 2018. He ranked second in the NFL in the category, but he led the NFL for the highest percentage of his punts placed inside the 20 at 52.7 percent (39 of 74).

Kern finished the season with a career-long streak of 16 consecutive punts placed inside the 20, including every punt in the final three games of the season.

His 52.7 percent of punts placed inside the 20 was the highest percentage for the franchise from 1991–2018.

Highest percentage of punts placed inside the 20 in 2018:

Player		Team	Punt	In20	Pct In20	
1.	Brett Kern	Tennessee	74	39	52.7	
2.	Tress Way	Washington	79	41	51.9	
3.	Corey Bojorquez	Buffalo	45	22	48.9	
4.	Johnny Hekker	L.A. Rams	43	21	48.8	
5.	Trevor Daniel	Houston	74	36	48.6	
6.	Dustin Colquitt	Kansas City	45	21	46.7	
7.	Pat O'Donnell	Chicago	62	28	45.2	
8.	Sam Koch	Baltimore	60	27	45.0	
9.	Jordan Berry	Pittsburgh	63	28	44.4	
10.	Sam Martin	Detroit	74	32	43.2	

NET AVERAGE IN A SEASON, TEAM HISTORY

Titans punter **Brett Kern** owns the top eight net punting seasons in franchise history and nine of the team's top 11 net punting seasons.

In 2017, he shattered his own franchise record (40.76 net average in 2014) by averaging 44.56 net yards on 75 punts.

He initially set the club mark for the first time in 2011 with a 39.37-yard net average, eclipsing **Craig Hentrich's** 1998 net average of 39.22 yards.

Highest single-season net punting average, franchise history:

Play	/er	Year	Net Average
1.	Brett Kern	2017	44.56
2.	Brett Kern	2019	43.12
3.	Brett Kern	2018	41.69
4.	Brett Kern	2014	40.76
5.	Brett Kern	2012	40.36
6.	Brett Kern	2015	40.34
7.	Brett Kern	2013	39.70
8.	Brett Kern	2011	39.37
9.	Craig Hentrich	1998	39.22
10.	Greg Montgomery	1993	39.13
11.	Brett Kern	2010	39.06

SINGLE-SEASON NET AVG, NFL HISTORY

Brett Kern led the NFL with a 44.6-yard net punting average in 2017. His average ranked second in NFL history. The only better single-season net punting average in NFL history was Rams punter **Johnny Hekker's** 46.0-yard net average in 2016.

Highest single-season net punting average, NFL history (through 2018):

Player		Year	Team	Net Average
1.	Johnny Hekker	2016	LAR	46.0
2.	Brett Kern	2017	Ten	44.6
3.	Johnny Hekker	2017	LAR	44.3
4.	Johnny Hekker	2013	StL	44.2
	Sam Martin	2016	Det	44.2
6.	Andy Lee	2011	SF	44.0
7.	Shane Lechler	2009	Oak	43.9
8.	Johnny Hekker	2015	StL	43.7
9.	Sam Koch	2014	Bal	43.3
10.	(two tied)			43.2

SINGLE-SEASON GROSS AVG, TEAM HISTORY

Page 92

Brett Kern's 2017 gross punting average (49.71) broke his own franchise record. He initially set the franchise mark in 2012 by surpassing **Craig Hentrich's** 47.22-yard gross average from 1998.

Highest single-season gross punting average, franchise history:

Player		Year	Gross Average
1.	Brett Kern	2017	49.71
2.	Brett Kern	2012	47.59
3.	Brett Kern	2015	47.44
4.	Craig Hentrich	1998	47.22
5.	Brett Kern	2019	47.08
6.	Brett Kern	2018	47.07
7.	Greg Montgomery	1992	46.92
8.	Brett Kern	2014	46.80
9.	Greg Montgomery	1993	45.59
10.	Reggie Roby	1996	44.37

SINGLE-SEASON GROSS AVG, NFL HISTORY

Titans punter **Brett Kern** led the NFL with a 49.7-yard gross punting average in 2017. His average ranked eighth in NFL history and was the highest of any player since 2012.

Highest single-season gross punting average, NFL history (through 2018):

Play	/er	Year	Team	Gross Average
1.	Sammy Baugh	1940	Was	51.4
2.	Shane Lechler	2009	Oak	51.1
3.	Andy Lee	2011	SF	50.9
4.	Shane Lechler	2011	Oak	50.8
5.	Brandon Fields	2012	Mia	50.2
6.	Thomas Morstead	2012	NO	50.1
7.	Donnie Jones	2008	StL	50.0
8.	Brett Kern	2017	Ten	49.7
9.	Pat McAfee	2016	Ind	49.3
10.	Shane Lechler	2007	Oak	49.1



SINGLE-GAME GROSS AVERAGE, TEAM HISTORY

On Oct. 25, 2020 against Pittsburgh, Brett Kern set a new franchise record and a career high with a gross punting average of 60.5 yards (minimum requirement of four punts).

Kern has recorded seven of the franchise's top 11 single-game gross punting averages (minimum four punts).

Highest single-game gross punting average, since 1976 (min. 4 punts):

					01033
Play	/er	Date	Орр	Punts	Avg
1.	Brett Kern	10/25/20	Pittsburgh	4	60.5
2.	Greg Montgomery	12/27/92	Buffalo	5	59.2
3.	Greg Montgomery	09/19/93	San Diego	5	57.6
4.	Craig Hentrich	11/04/01	Jacksonville	4	57.5
5.	Brett Kern	09/24/17	Seattle	6	56.8
6.	Brett Kern	11/12/17	Cincinnati	6	56.5
7.	Craig Hentrich	11/15/98	Pittsburgh	4	55.3
8.	Brett Kern	10/08/17	Miami	10	54.9
9.	Brett Kern	12/28/14	Indianapolis	7	54.7
10.	Brett Kern	12/20/15	New England	5	54.4
11.	Brett Kern	01/03/10	Seattle	4	53.5

SINGLE-GAME NET AVERAGE, TEAM HISTORY

On Oct. 8, 2017 at Miami, Brett Kern punted 10 times for 549 yards with no blocks and no touchbacks, averaging 54.9 yards per attempt. The Dolphins returned seven of the punts for 47 total yards. Kern's net punting average of 50.2 set a career high and set the franchise's singlegame record, topping Greg Montgomery's previous mark of a 49.8-yard net average against the San Diego Chargers on Sept. 19, 1993 (statistic tracked since 1976).

In doing so, Kern became the first NFL player to punt at least 10 times and finish a game with a net punting average of at least 50 vards.

Kern has recorded nine of the franchise's top 12 net punting performances.

Highest single-game net punting average, since 1976 (min. 4 punts):

					Gross			Net
Play	/er	Date	Opp	Punt	Avg	TB	In20	Avg
1.	Brett Kern	10/8/17	Mia	10	54.9	0	4	50.2
2.	Brett Kern	11/10/19	KC	4	51.0	0	2	49.8
3.	Greg Montgomery	9/19/93	SD	5	57.6	1	0	49.8
4.	Greg Montgomery	12/27/92	Buf	5	59.2	1	2	49.4
5.	Brett Kern	10/6/19	Buf	6	49.7	0	1	49.3
6.	Brett Kern	11/25/12	Jax	4	50.3	0	1	49.0
7.	Brett Kern	11/9/14	Bal	8	51.8	0	0	48.8
8.	Brett Kern	10/26/14	Hou	6	51.7	0	2	48.7
9.	Brett Kern	9/16/12	SD	7	51.6	1	3	48.6
10.	Craig Hentrich	11/4/01	Jac	4	57.5	0	2	48.5
11.	Brett Kern	10/1/17	Hou	5	49.2	0	1	48.4
12.	Brett Kern	9/24/17	Sea	6	56.8	1	2	48.2

MOST CONSECUTIVE GAMES, TEAM HISTORY

Punter Brett Kern played in 177 consecutive games for the Titans before the streak came to an end against the Chicago Bears on Nov. 8, 2020. His streak ranks second in franchise history, behind only Hall of Fame offensive lineman Bruce Matthews (232).

Most consecutive games played in franchise history (regular season):

Play	/er	Position	Years	Consec. Games
1.	Bruce Matthews	OL	1987-2001	232
2.	Brett Kern	P	2009-2020	177
3.	Robert Brazile	LB	1975-1984	147
4.	Craig Hentrich	Р	1998-2007	146
5.	Rob Bironas	K	2005-2013	144
6.	Beau Brinkley	LS	2012-2020	135
	Keith Bulluck	LB	2000-2009	135
	Elvin Bethea	DE	1968-1977	135
9.	Gregg Bingham	LB	1973-1981	134
10.	Eddie George	RB	1996–2003	128

2017 NFL PUNTING LEADERS

Titans punter Brett Kern finished in first place on the 2017 NFL leaderboard in gross punting average and net punting average.

Highest gross punting average in 2017:

Regular Season Week 16: Titans vs. 49ers

Gross

Play	/er	Team	Gross Average			
1.	Brett Kern	Tennessee	49.7			
2.	Shane Lechler	Houston	49.0			
3.	Drew Kaser	LA Chargers	48.1			
4.	Johnny Hekker	LA Rams	47.9			
5.	Britton Colquitt	Cleveland	47.6			
6.	Marquette King	Oakland	47.4			
7.	Andy Lee	Arizona	47.3			
8.	Thomas Morstead	New Orleans	47.0			
	Pat O'Donnell	Chicago	47.0			
10.	Kevin Huber	Cincinnati	46.6			

Highest net punting average in 2017:

Play	yer	Team	Net Average		
1.	Brett Kern	Tennessee	44.6		
2.	Johnny Hekker	LA Rams	44.3		
3.	Marquette King	Oakland	42.7		
4.	Rigoberto Sanchez	Indianapolis	42.6		
5.	Michael Palardy	Carolina	42.4		
6.	Thomas Morstead	New Orleans	42.2		
7.	Justin Vogel	Green Bay	41.6		
8.	Chris Jones	Dallas	41.4		
9.	Drew Kaser	LA Chargers	41.3		
	Shane Lechler	Houston	41.3		

MORE TITANS SPECIALISTS

4 - K SAM FICKEN

6-1, 192, 3rd Year, Penn State

> Ficken was claimed off waivers from the New York Jets on Aug. 1, 2021.

Prior to joining the Titans, he appeared in 28 games over four seasons with the Los Angeles Rams (2017-18) and New York Jets (2019-20). During that time he made 35 of 48 field goals (72.9 percent), including a long of 54, and 49 of 56 extra point tries (87.5 percent).



- > Additionally, Ficken recorded 111 kickoffs for 7,037 yards (63.4-yard avg.) with 63 touchbacks before joining the Titans.
- > Ficken originally entered the NFL as an undrafted free agent with the Jacksonville Jaguars in 2016 and has also spent time with the Kansas City Chiefs, Seattle Seahawks and Green Bay Packers.
- > A native of Valparaiso, Ind., he appeared in 40 games over four seasons at Penn State (2011-14) and finished his career ranked second in school annals in field goals made (54). He led the team in scoring each year from 2012-14, and as a senior (2014), he set the single-season school record for field goals made (24).

2021 Game Notes:

➤ Placed on injured reserve on Sept. 11, 2021.

TITANS PRACTICE SQUAD CAPSULES



TITANS PRACTICE SQUAD

No.	Name	Pos	Ht	Wt	Exp	College
94	Bledsoe, Amani	DE	6-4	280	2	Oklahoma
36	Boddy-Calhoun, Briean	CB	5-9	193	4	Minnesota
39	Brooks, Nate	DB	6-0	192	1	North Texas
25	Carter, Jamal *	S	6-1	215	4	Miami (Fla.)
47	Clemons, Rodney	S	6-0	205	1	Southern Methodist
69	DiLauro, Christian	Т	6-6	300	1	Illinois
84	Fort, Austin	TE	6-4	244	3	Wyoming
66	Gray, Derwin	OL	6-4	320	2	Maryland
8	Hogan, Kevin	QB	6-3	218	4	Stanford
16	Hollister, Cody	WR	6-4	216	3	Arkansas
12	Kinsey, Mason	WR	5-10	198	1	Berry College
52	Munyer, Daniel	С	6-1	305	4	Colorado
70	Roos, Jordan	G	6-3	302	3	Purdue
59	Skipper, Tuzar	OLB	6-3	246	2	Toledo
97	Strong, Kevin	DE	6-4	295	3	Texas-San Antonio
19	Tate, Golden	WR	5-11	191	12	Notre Dame
33	Wilkins, Jordan	RB	6-1	212	4	Mississippi

^{*} Practice squad reserve/COVID-19

94 - DE AMANI BLEDSOE

6-4, 280, 2nd Year, Oklahoma

- ➤ Bledsoe rejoined the Titans practice squad on Sept. 2, 2021. He was then promoted to the 53-man roster on Oct. 8 and returned to the practice squad on Nov. 17. He originally signed as an undrafted college free agent in 2019.
- > After being waived by the Titans in 2020, he signed with Cincinnati, where he played in 14 games with four starts and totaled 17 tackles and two passes defensed.
- ➤ In 2019, he spent his rookie season on the practice squad for Tennessee.
- > A native of Lawrence, Kan., he played 30 games at the University of Oklahoma totaling 59 tackles and four sacks.

36 - CB BRIEAN BODDY-CALHOUN

5-9, 193, 4th Year, Minnesota

- ➤ Boddy-Calhoun was signed by the Titans on July 28, 2021.
- ➤ Prior to arriving in Tennessee, he appeared in 47 career NFL games with 22 starts, tallying 151 tackles, three interceptions, one touchdown, two forced fumbles, and three sacks during his stints with Cleveland (2016-18), Indianapolis (2019), Houston (2019), and San Francisco (2020).
- > In 2020, Boddy-Calhoun appeared in one game for the 49ers and spent the rest of the season on San Francisco's practice squad.
- ➤ In 2018, he appeared in a career-high 16 games making eight starts and setting career highs in tackles (56) and QB hits (3).
- > In his NFL debut in 2016, Boddy-Calhoun recorded an interception and returned it for a touchdown on Sept. 25, 2016 at Miami. He would finish his rookie season with a career-high three interceptions.
- > A native of Wilmington, Del., he appeared in 24 games collecting 99 tackles, nine interceptions, 24 pass defensed, and one touchdown.

39 - DB NATE BROOKS

6-0, 192, 1st Year, North Texas

- > Initially signed to the Titans practice squad on Nov. 2, 2021 and spent one game with the team. He re-joined the practice squad on Dec. 15.
- ➤ Brooks has seen action in four games with two starts and totaled 11 tackles and two passes defensed during stints in Miami (2019) and Baltimore (2020).
- ➤ He spent the majority of his rookie campaign on the New England Patriots' practice squad before being signed by the Miami Dolphins to their active roster in December 2019.
- > In 2020, The North Texas product joined the Baltimore Ravens practice squad and was elevated to the active roster for one contest.
- Spent 2021 training camp with the Tampa Bay Buccaneers before being released and spending time in the Titans training camp.
- > Originally entered the NFL signing with the Arizona Cardinals as an undrafted free agent in 2019.
- ➤ The Whitehouse, Texas, native played in 48 games and recorded 193 tackles, 10 interceptions, three forced fumbles and one sack while attending the University of North Texas.

25 - S JAMAL CARTER

Regular Season Week 16: Titans vs. 49ers

6-1, 215, 4th Year, Miami (Fla.)

- > Signed by the Titans as an unrestricted free agent on August 18, 2021.
- ➤ Prior to joining the Titans, Carter appeared in 28 games and recorded 26 tackles and two pass defensed during his time with Denver (2017) and Atlanta (2019-20).
- > In 2020, he appeared in one game (Oct. 5) and made five tackles, four of which were solo. He spent the remainder of the season on Atlanta's practice squad.
- > As a rookie in 2017, Carter saw action in 16 games and tallied a career-high 11 tackles.
- ➤ The Naranja, Fla., native appeared in 37 games and finished with 156 tackles, one interception, and one forced fumble during his three years at the University of Miami (Fla.).

47 - S RODNEY CLEMONS

6-0, 205, 1st Year, Southern Methodist

- > Signed to the Titans practice squad on Dec. 8, 2021.
- > Clemons entered the NFL as an undrafted college free agent with Kansas City following the 2020 NFL Draft and spent his rookie season on the Chiefs practice squad.
- > The Katy, Texas, native played 54 games and totaled 203 tackles, seven interceptions, two fumble recoveries and two forced fumbles at Southern Methodist University.

69 - OL CHRISTIAN DILAURO

6-6, 300, 1st Year, Illinois

- ➤ Christian DiLauro joined the Titans during the 2021 offseason.
- > DiLauro originally signed with the Cleveland Browns as an undrafted free agent following the 2018 NFL Draft and then spent most of his rookie campaign on the San Francisco 49ers' practice squad.
- > In 2019, he spent most of the season with the Pittsburgh Steelers after a stint with the Houston Texans, and he remained with the Steelers through training camp in 2020.
- > The Uniontown, Ohio, native played in 48 games with 38 starts during his career at the University of Illinois.

84 - TE AUSTIN FORT

6-4, 244, 3rd Year, Wyoming

- > Fort was signed to the practice squad on Sept. 14, 2021.
- > He originally entered the NFL as an undrafted college free agent with the Denver Broncos in 2019.
- > As a rookie with the Broncos in 2019, he suffered an ACL injury during a preseason game that caused him to spend both 2019 and 2020 on injured reserve for the Broncos. He was released during Denver's 2021 training camp.
- > A native of Gillette, Wyo., Fort appeared in 30 games as a tight end at the University of Wyoming after converting positions from quarterback.

66 - OL DERWIN GRAY

6-4, 320, 2nd Year, Maryland

- > Gray initially joined the Titans when he was claimed off of waivers from the Jacksonville Jaguars on Aug. 25, 2021. He spent time on the practice squad prior to the regular season opener and then re-joined the practice squad on Oct. 12.
- ➤ In 2020, Gray made his NFL Debut on Sept. 20, 2020 with the Pittsburgh Steelers. He would go on to appear in five total games during the season.
- > Originally selected by the Pittsburgh Steelers in the seventh round (219th overall) of the 2019 NFL Draft.
- > A native of Washington, D.C., he appeared in 35 games and was a 2018 honorable mention All-Big Ten during his four-year career at the University of Maryland.

8 - QB KEVIN HOGAN

6-3, 218, 4th Year, Stanford

- > The Titans signed Kevin Hogan to their practice squad on Nov. 10, 2021.
- ➤ Prior to arriving in Tennessee, Hogan played in eight games with one start, all with the Cleveland Browns (2016-17). He has also spent time with Washington, Denver and Cincinnati.
- > In his eight games played before he joined the Titans, he completed 60 passes for 621 yards, four touchdowns and seven interceptions.
- ➤ Hogan was originally drafted in the fifth round (162nd overall) of the 2016 NFL Draft by the Kansas City Chiefs.
- ➤ The McLean, Va., native played in 46 games at Stanford and totaled 9,385 passing yards and 84 passing touchdowns along with 1,249 rushing yards and 17 rushing touchdowns.

16 - WR CODY HOLLISTER

6-4, 216, 3rd Year, Arkansas

- Rejoined the Titans when he signed to the Titans practice squad on Nov. 16, 2021.
- ➤ In 2020, Hollister spent the majority of the season on the practice squad after initially making the 53-man roster in Week 1. He appeared in two total games

and caught one pass for 12 yards.

- > He initially signed with the Titans as a free agent following a tryout during 2019 rookie minicamp. During the 2019 season he appeared in five games and posted two catches for 13 yards on the season.
- Originally signed by the New England Patriots as an undrafted free agent following the 2017 NFL Draft.
- > The Bend, Ore., native played in 29 games with 12 starts at Arkansas and caught 27 passes for 342 yards and a touchdown. Also rushed twice for 48 yards and one score.

12 - WR MASON KINSEY

5-10, 198, 1st Year, Berry College

- The Titans brought back Mason Kinsey during the 2021 offseason after they had originally signed him as a rookie free agent following the 2020 NFL Draft.
- He has also spent time on the New England Patriots' practice squad.
- A native of Demorest, Ga., he appeared in 43 games with 35 starts over four seasons at Berry College (2016-19). Totaled 203 receptions for 3,343 yards and 50 touchdowns, all of which rank first in program history. His career receiving yardage and touchdowns set Southern Athletic Association records.
- As a senior (2019), he started all 11 games and caught 65 passes for 1,221 yards and 16 touchdowns. Returned 13 kicks for 375 yards and one touchdown and returned 17 punts for 181 yards. Earned All-SAA first team recognition.

52 - C DANIEL MUNYER

6-1, 305, 4th Year, Colorado

- Munyer initially joined the Titans practice squad on Oct. 8, 2019 after previously spending time with the Kansas City Chiefs (2015-16), Arizona Cardinals (2016-2018) and Indianapolis Colts (2019).
- In 2020, he spent seven games on the Titans' 53-man roster and appeared in three games before being released on Nov. 7. On Nov. 10, he was re-signed to the practice squad, where he spent the remainder of the season. He was activated as a COVID-19 replacement for the team's wild card game but did not
- ➤ The 6-foot-1-inch, 305-pounder originally signed with Kansas City as a rookie free agent following the 2015 NFL Draft.
- > The Harbor City, Calif., native appeared in 16 total games with one start at right guard prior to joining the Titans.
- In four seasons at Colorado (2011-14), Munyer played in 43 games with 39 starts, including 36 consecutive starts over his final three seasons. Thirty of his starts came at right guard, and he made six starts at center.

70 - G JORDAN ROOS

6-3, 302, 3rd Year, Purdue

- > Roos was signed by the Titans on Aug. 7, 2021 and later added to their practice squad on Sept. 1, 2021.
- Roos saw action in 14 games while with Seattle. He has also spent time with Las Vegas and New England.
- The Celina, Texas, native appeared in 47 games and registered 24 consecutive starts his final two years at Purdue University.

57 - OLB TUZAR SKIPPER

6-3, 246, 2nd Year, Toledo

- > Skipper was re-signed by the Titans on Dec. 6, 2021 after a previous stint during the 2020 season and the 2021 offseason.
- In 2020, he was signed by the Titans to the practice squad during Week 2. Although he spent the majority of the season on the practice squad, he appeared in four total games as either a standard elevation or a COVID-19 replacement and totaled five tackles with two starts at outside linebacker. He spent the final three weeks of the regular season on the practice squad/injured list before rejoining the practice squad for the week of the wild card playoff game.
- > He originally signed as an undrafted free agent by the Pittsburgh Steelers following the 2019 NFL Draft. Skipper has also spent time with the New York Giants.
- ▶ In 2019, appeared in six games for the Giants and totaled two tackles, 0.5 sacks and a fumble recovery as a rookie.
- His first name is pronounced "TWO-zahr."

97 - DE KEVIN STRONG

6-4, 295, 3rd Year, Texas-San Antonio

- The Titans signed free agent Kevin Strong to the practice squad on Nov. 23,
- ➤ He played in 15 games with one start for the Lions during the previous three seasons (2019-21) and posted 16 tackles, a sack and a pass defensed.
- ➤ In 2020, he saw action in six games with one start and totaled 15 tackles as well as his first career sack.
- ➤ The Cleveland, Texas, product saw action in 47 career games with 40 starts for the University of Texas-San Antonio and totaled 106 tackles, 26.5 tackles for loss, 7.5 sacks, two forced fumbles and two blocked field goals.

19 - WR GOLDEN TATE

5-11, 191, 12th Year, Notre Dame


> The Titans signed free agent Golden Tate to the practice squad on Nov. 23,

- Prior to joining the Titans, the 12-year veteran appeared in 160 career games with 114 starts and recorded 695 receptions for 8,278 yards and 46 touchdowns with stints in Seattle (2010-13), Detroit (2014-18), Philadelphia (2018) and the New York Giants (2019-20).
- > Tate has played in 11 postseason games with eight starts, and he has 35 catches for 382 yards and three touchdowns. He was a member of the Seahawks' Super Bowl XLVIII championship squad.
- In 2020, Tate saw action in 12 games with four starts with the New York Giants and totaled 35 receptions for 388 yards and two touchdowns.
- In his first season with the Giants in 2019, Tate played in 11 games with 10 starts. He finished second among wide receivers and third on the team with 49 catches and second on the team in both receiving yards (676) and touchdowns catches (six).
- ➤ In 2018, Tate played 7 games for the Lions before being traded to the Eagles, with whom he played another 8 games, plus 2 in the playoffs. He totaled 74 receptions for 795 yards and 4 touchdowns.
- In 2017, he played in all 16 games with 12 starts in his final full season with Detroit. He recorded 92 receptions, marking his fourth consecutive season with 90-plus catches, for 1,003 yards and five touchdowns. Tate became the first player in Lions history and the seventh player in NFL history to record 90-plus receptions in four consecutive seasons.
- ➤ In 2016, he started all 16 regular-season games for the third consecutive season, and started in the NFC Wild Card Game. On the season, he caught 91 passes for 1,077 yards and four touchdowns. He recorded a career-high 165 yards and one touchdown on eight receptions against the Rams on Oct. 16 and also matched his career high in catches with 11 at Minnesota on Sept. 6.
- In 2015, he started all 16 games and finished with 90 catches for 813 yards and six touchdowns. He also contributed a career-high 41 rushing yards on six carries.
- In 2014, Tate was selected to the NFL Pro Bowl after he started all 16 regular-season games as well as the NFC Wild Card Game in his first season in Detroit. He posted career-high totals of 99 receptions and 1,331 yards and also scored four touchdowns. He exceeded 100 yards five times in a six-game span, including in three consecutive games.
- In his final season at Seattle in 2013, he played in all 16 games with 13 starts, and he played in three postseason games with two starts for a Seahawks team that won the Super Bowl. Tate caught 64 passes for 898 yards and five touchdowns in the regular season, and he added eight catches for 621 yards in the playoffs. He had three receptions for 17 yards in a victory against Denver in Super Bowl XLVIII.
- In 2012, he started all 15 games in which he appeared and also played in two postseason games with a start. He caught a career-high seven touchdown passes while finishing with 45 receptions for 688 yards. He registered career postseason highs with 10 catches for 138 yards and one touchdown.
- In 2011, Tate played in all 16 games for the first time with five starts. He finished the season with 35 receptions for 382 yards and three touchdowns. He scored his first career touchdown on an eight-yard catch vs. San Francisco on Sept. 11.
- During his rookie campaign in 2010, Tate played in 11 games and finished with 21 catches for 227 yards. He also played in two postseason games with one start and had one catch for five yards. The Notre Dame grad made his NFL debut at Denver on Sept. 19 and caught one pass for 52 yards.
- > At Notre Dame, Tate played in 37 games with 22 starts. During his career there, he totaled 157 receptions, 2,707 receiving yards and 26 touchdowns. The 157 catches placed him third in Fighting Irish history, and he established the school's single-season record with 93 receptions as a junior in his final season in 2009.
- He is a native of Hendersonville, Tenn., which is a suburb of Nashville.

33 - RB JORDAN WILKINS

6-1, 212, 4th Year, Mississippi

- > The Titans signed Jordan Wilkins to the team's practice squad on Dec. 8, 2021.
- > Prior to joining the Titans, Wilkins appeared in 49 games with four starts during his four years with the Indianapolis Colts and recorded 195 rushes for 951 yards and four touchdowns.
- ➤ In 2020, he saw action in 15 games for the Colts and tallied 84 carries for 308 yards and one touchdown, 12 receptions for 105 yards and one kickoff return for three yards. He set a career high in carries (20) and rushing yards (89) while adding one touchdown against the Lions on Nov. 1, 2020.
- In 2019, Wilkins appeared in 14 games with one start and totaled 51 carries for 307 yards and two touchdowns.
- > As a rookie with the Colts in 2018, he appeared in all 16 games with three starts and had 60 carries for 336 yards and one touchdown as well as 16 receptions for 85 yards.
- Wilkins originally entered the NFL as a fifth round (169th overall) selection by the Indianapolis Colts in the 2018 NFL Draft.
- The Cordova, Tenn., native played in 38 games with 14 starts at Ole Miss (2013-17). Wilkins totaled 279 rushing attempts for 1,751 yards and 14 touchdowns and 32 receptions for 322 yards and one touchdown for the Rebels.



TV RATINGS

2021 Titans television ratings in the Nashville market:

			Rating/	HH	
Date/Opp	Day/Time	Network	Share	(000)	Rank
9/12 vs Ari	Sun. noon	CBS	24.9/48	229	1
9/19 at Sea	Sun. 3:25 p.m.	CBS	29.4/48	270	1
9/26 vs. Ind	Sun. noon	CBS	24.0/49	207	1
10/3 at NYJ	Sun. noon	CBS	29.3/52	252	1
10/10 at Jax	Sun. noon	CBS	24.1/48	207	1
10/18 vs. Buf	Mon. 7:15 p.m.	ESPN/WZTV	29.9/48	257	1
10/24 vs. KC	Sun. noon	CBS	28.2/55	243	1
10/31 at Ind	Sun. noon	CBS	29.1/54	250	1
11/7 at LAR	Sun. 7:20 p.m.	NBC	26.8/44	231	1
11/14 vs. NO	Sun. noon	CBS	30.8/55	266	1
11/21 vs. Hou	Sun. noon	CBS	25.9/50	223	1
11/28 at NE	Sun. noon	CBS	25.8/48	222	1
12/12 vs. Jax	Sun. noon	CBS	25.5/49	220	1
12/19 at Pit	Sun. noon	CBS	TBA	TBA	
12/23 vs. SF	Thu. 7:20 p.m.	NFLN			
1/2 vs. Mia	Sun. noon	CBS			
1/9 at Hou	Sun. noon	CBS			
2021 Regular S	eason Average		27.3/50	238	

Note: One rating point is equal to 9,196 TV homes in the Nashville television market

Previous yearly Titans television ratings in the Nashville market (regular season only):

Season	Rtg/Shr	Season	Rtg/Shr	Season	Rtg/Shr
2020	25.8/47	2012	23.5/39	2004	26.5/48
2019	24.1/44	2011	27.7/46	2003	33.4/57
2018	22.7/39	2010	30.2/50	2002	26.8/49
2017	19.9/35	2009	30.9/50	2001	24.5/42
2016	22.0/38	2008	32.4/55	2000	29.1/50
2015	21.3/37	2007	28.6/49	1999	19.8/35
2014	20.7/36	2006	23.0/42		
2013	25.0/41	2005	21.8/42		

STREAMING TITANS GAMES

Local & Primetime Games Only

Watch Titans games live for free in the official Titans Mobile App (iOS & Android) and on TennesseeTitans.com mobile web.

Primetime and nationally televised games are free and available to anyone located in the United States. Local market games are restricted. Please check local TV listings for availability.

Be sure to "Allow Location Access" if and when prompted to access the live stream.

For more information, **CLICK HERE**.

DOWNLOAD THE TITANS MOBILE APP

Geographic and device restrictions apply. Local & primetime games only. Data charges may apply.



Titans All Access

Airs locally throughout the season on Nashville's FOX 17 on Friday nights at 11:05 p.m.

It also airs Saturdays in Nashville on MyTV 30 at 10:30 a.m. and on CW 58 at 3:00 p.m. Titans All Access also has affiliates in Chattanooga, Knoxville, Memphis, Jackson, Huntsville, Ala., and Paducah, Ky.



The Mike Vrabel Show

Airs throughout the season on Tuesday nights at 6:30 p.m. CT on WKRN Channel 2.

AM 1560



Titans Blitz

Airs throughout the season in Nashville on Wednesday nights at 6:30 p.m. on MyTV 30 and Friday nights at 10:35 p.m. on FOX 17.



The OTP: Official Titans Podcast

Hosted by Mike Keith and Amie Wells, The OTP features contributions from TennesseeTitans.com senior writer/editor Jim Wyatt, Titans Radio analyst Dave McGinnis and various Titans players and guests each week.



A Titans Story: Mississippi Made

A three-part original series that explores the intersecting paths of wide receiver A.J. Brown and defensive tackle Jeffery Simmons.



Titans Radio

Titans Radio brings football to fans across the Mid-South in one of the NFL's largest radio networks, including Nashville flagship 104.5 The Zone. Play-by-play announcer **Mike Keith** connection with pro football across the Mid-South dates back to 1996, a year before the Oilers arrived in Tennessee, and he became the "Voice of the Titans" in 1999. Former Titans assistant coach and NFL head coach **Dave McGinnis** began serving as Titans Radio's color analyst in 2017, while Titans Radio gameday host **Rhett Bryan's** involvement with the broadcast dates back to 1997. **Amie Wells** has been reporting on the sidelines since 2018.

TITANS RADIO WEEKLY PROGRAMMING

Monday:

"The Mike Vrabel Show" | 6-7 p.m. | Titans Radio/104.5 The Zone

Tuesday

"Mac Talk" with Dave McGinnis | 6-7 p.m. | 104.5 The Zone

Wednesday:

"Titans Tonight" with Keith Bulluck | 6-7 p.m. | Titans Radio/104.5 The Zone

Sunday (Noon Kickoff):

"Countdown to Kickoff" | 10-11 a.m. | 104.5 The Zone "Titans Countdown" | 11 a.m.-12 p.m. | Titans Radio/104.5 The Zone "Titans Talkback" | 3-5 p.m. | 104.5 The Zone

TITANS RADIO AFFILIATES

Flanskin			
Flagship Nashville	WGFX	FM	104.5
Tennessee			
Camden	WRJB	FM	95.9
	WFWL	AM	1220
Chattanooga	WGOW	FM	102.3
		AM	1150
Clarksville	WKFN	AM	540
		FM	104.1
Cleveland	WCLE	FM	104.1
Columbia	WMCP	AM	1280
Cookeville	WKXD	FM	106.9
Dickson	WDKN	AM	1260
Franklin	WAKM	AM	950
Greeneville	WIKQ	FM	103.1
Jackson	WZDQ	FM	102.3
Knoxville	WOKI	FM	98.7
Lebanon	WANT	FM	98.9
Lebanon	WCOR	AM	1490
Lewisburg	WJJM	FM	94.3
Manchester	WMSR	FM	107.9
		AM	1320
Memphis	WKIM	FM	98.9
Morristown	WCRK	FM	105.7
Nashville	WGFX	FM	104.5
Shelbyville	WZNG	FM	100.9
		AM	1400
Tri-Cities	WXSM	AM	640
Union City	WQAK	FM	105.7

Tennessee			
Waverly	WQMV	FM	93.5
•		AM	1060
Winchester	WCDT	AM	1340
Alabama			
Birmingham	WJOX	FM	94.5
Bridgeport	WJTW	AM	1480
Florence	WQLT	FM	107.3
Foley	WHEP	FM	92.5
		AM	1310
Huntsville	WUMP	AM	730
		FM	103.9
Huntsville	WVNN	AM	770
		FM	92.5
Scottsboro	WWIC	AM	1050
Kentucky			
Benton	WCBL	AM	1290
Bowling Greet		FM	105.3
Cadiz	WKDZ	FM	106.5
Henderson	WSON	AM	860
		FM	96.5
Madisonville	WWKY	FM	97.7
Murray	WFGS	FM	103.7
Owensboro	WVJS	FM	92.9
		AM	1420
Paducah	WPAD	FM	99.5

NISSAN STADIUM GAMEDAY MEDIA INFORMATION

MEDIA RELATIONS CONTACTS

Titans Media Relations (Press Box Seats 1-7): (615) 565-4450

Robbie Bohren, Senior Director of Media Relations

Dwight Spradlin, Director of Media Relations

Jared Puffer, Media Relations Manager (Field Contact)

Kim Smith, Media Relations Coordinator

Lucas Medeiros, Media Relations Seasonal Assistant (Media Will Call) Visiting Team Media Relations (Press Box Seats 29-32): (615) 565-4452

DIRECTIONS TO NISSAN STADIUM

FROM AIRPORT TO NISSAN STADIUM (APPROXIMATELY 15 MINUTES): Take I-40 West toward Nashville/Memphis to I-24 West (before downtown). Exit at James Robertson Parkway (Exit 48). Turn left at first light (Interstate Drive). Turn right on Woodland Street. Nissan Stadium will be on the left. Follow signs to parking lot ("M" lot on northwest corner/river side of stadium).

NISSAN STADIUM MEDIA WILL CALL/MEDIA ENTRANCE

The media will call window and media entrance are located in the northwest corner of Nissan Stadium near Gate 6. The media will call window opens three hours prior to kickoff.

FIELD MEDIA VESTS

All members of the media with field access during the game must wear a media vest. Still and video photographers will be issued tan vests, while team-affiliated video photographers (coaches' shows, etc.) will be issued gray vests. Additionally, media with in-game field access will be issued an armband. All vests and armbands must be obtained prior to each game at the check-in table. All vests must be returned at the conclusion of the game to Titans personnel or a designated vest receptacle.

NISSAN STADIUM PRESS BOX INTERNET ACCESS

Wireless internet access is available free of charge in the Nissan Stadium press box. The login information will be available upon arrival in the press box. A limited number of ethernet lines also are available. Accessing the wireless network works the same in the Nissan Stadium press box as it does in most areas with free connectivity. Titans staff may be able to assist in a limited manner, but you should first contact your company's I.T. department with any questions.

FROM NISSAN STADIUM PRESS BOX TO INTERVIEW ROOMS

Take the press box elevator (Level 3) to field level (Level 1). The Titans interview room is immediately on the right. Turn left and continue straight along the concourse to reach the visiting team's interview room (white line).

Page 98

POSTGAME POLICIES

Reporters with press box credentials will not be allowed on the field during pre-game activities or during the game itself. Press box credentials do NOT provide access to the field at the two-minute warning in the fourth quarter. Media will be allowed to gather in the Titans interview room to watch the end of the game or remain in the press box to make the short walk down to the field level at the conclusion of the game. Interviews with Titans players are not permitted on the field following the game. The press conference will begin approximately 10 minutes following the conclusion of the game and will be held in the interview room across from the Titans locker room. Key players also will be brought to the interview room. The press conference audio will be played live over the press box speakers.

POSTGAME QUOTES

Quotes from each team's head coach and key players will be transcribed and distributed throughout the Nissan Stadium press box following the game. The quotes also will be available at www.TennesseeTitans.com/media.

POOL REPORTS

Pool reporters are assigned by the Pro Football Writers of America. They are the only reporters allowed in the officials' locker room. Requests for pool reports must be made in advance. Pool reports will be recorded, transcribed and then distributed in the press box.

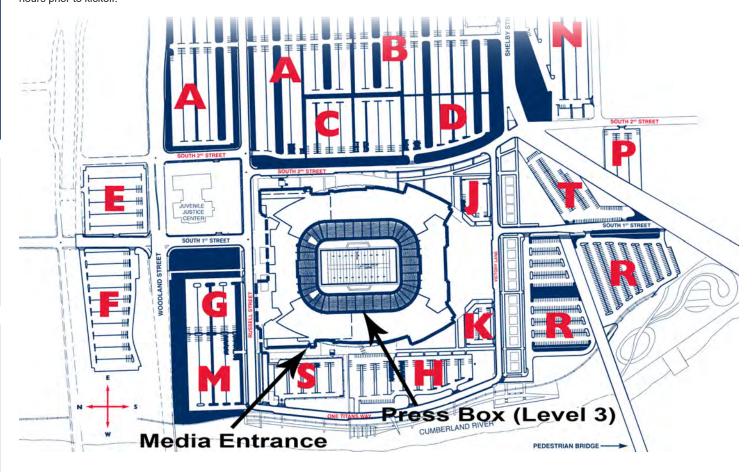
EXITING NISSAN STADIUM

FROM NISSAN STADIUM PRESS BOX TO STADIUM EXIT: Cross the press box catwalk to the third floor lobby. Take the stairs or elevator one floor down to Level 2. Exit through the doors and walk right to get to the "M" lot.

FROM NISSAN STADIUM TO AIRPORT (APPROXIMATELY 15 MINUTES): Take I-24 East toward Chattanooga to I-40 East toward Knoxville. The airport is at Exit 216A.

NISSAN STADIUM PARKING AND MEDIA ENTRANCE

The media will call window and media entrance are located in the northwest corner of Nissan Stadium near Gate 6. The media will call window opens three hours prior to kickoff.



NAL STANDINGS								
NFC East	W	L	Т	Pct	Home	Road	Conf	Div
Dallas Cowboys	10	4	0	.714	4-2-0	6-2-0	8-1-0	4-0-0
Washington Football Team	6	7	0	.462	3-4-0	3-3-0	5-3-0	1-1-0
Philadelphia Eagles	6	7	0	.462	1-4-0	5-3-0	4-4-0	0-2-0
New York Giants	4	10	0	.286	3-4-0	1-6-0	3-6-0	1-3-0
NFC North	w	L	т	Pct	Home	Daad	Conf	Div
								<u>Div</u>
y-Green Bay Packers	11	3	0	.786	6-0-0	5-3-0	8-2-0	3-1-0
Minnesota Vikings	6	7	0	.462	4-2-0	2-5-0	4-4-0	2-1-0
Chicago Bears	4	9	0	.308	2-4-0	2-5-0	2-6-0	2-2-0
Detroit Lions	2	11	1	.179	2-5-0	0-6-1	2-7-0	1-4-0
NFC South	w	L	т	Pct	Home	Poad	Conf	Div
Tampa Bay Buccaneers	10	4	0	.714	6-1-0	4-3-0	6-4-0	2-2-0
New Orleans Saints	7	7	0	.500	2-4-0	5-3-0	5-5-0	2-2-0
	•	•	0	.429	1-5-0	5-3-0	3-7-0	2-3-0
Atlanta Falcons	6	8	•					
Carolina Panthers	5	9	0	.357	2-5-0	3-4-0	3-6-0	2-1-0
NFC West	w	L	Т	Pct	Home	Road	Conf	Div
Arizona Cardinals	10	4	0	.714	3-3-0	7-1-0	6-4-0	4-1-0
Los Angeles Rams	9	4	0	.692	4-2-0	5-2-0	6-3-0	2-2-0
San Francisco 49ers	8	6	0	.571	3-4-0	5-2-0	6-5-0	1-4-0
Seattle Seahawks	5	8	0	.385	2-4-0	3-4-0	2-6-0	2-2-0

2021 S	eason	NF	L OFFEN	SE	AF	C OFFEN	<u>ISE</u>	2021 S	eason	NF	L DEFEN	SE	AF	AFC DEFENSE	
Week	Орр.	Tot	Rush	Pass	Tot	Rush	Pass	Week	Орр.	Tot	Rush	Pass	Tot	Rush	Pass
1	Ari	29	19	27	14	9	14	1	Ari	21	23	19	12	11	9
2	at Sea	11	4	16T	7	3	7	2	at Sea	23	13	27	13	8	14
3	Ind	15	4	20	8	3	10	3	Ind	15	12	18	9	7	10
4	at NYJ	10	4	22	6	3	9	4	at NYJ	17	8	23	10	5	13
5	at Jax	10	3	25	6	2	11	5	at Jax	22	15	21	12	8	12
6	Buf	11	3	27	6	2	13	6	Buf	24	9T	24	12	6T	12
7	KC	11	3	26	6	2	13	7	KC	22	9	23	10	6	11
8	at Ind	11	4	21	6	3	12	8	at Ind	22	8	24	10	5	11
9	at LAR	15	4	26	9	3	15	9	at LAR	19	8	24	9	5	12
10	NO	17	7	23	10	4	13	10	NO	21	7	27	11	4	13
11	Hou	15	7	21	9	4	12	11	Hou	14	4	24	5	2	11
12	at NE	16	5	23	9	4	13	12	at NE	16	6	26	7	4	13
13	Bye	17	5	23	9	4	13	13	Bye	17	7	26	8	4	13
14	Jax	17	5	23	9	4	13	14	Jax	13	2	22	5	2	11
15	at Pit	18	5	25	10	4	14	15	at Pit	9	2	19	5	2	11
16	SF							16	SF						
17	Mia							17	Mia						
18	at Hou							18	at Hou						
	egular sea	ason off	ensive te	am rankir	as:			Final r	regular season defensive team rankings:						
	in 2020	2T	2	23	2T	2	10		in 2020	28	19	29	14	9	16
Titans	in 2019	12	3	21	5	2	9	Titans	in 2019	21	12	24	11	7	13
	in 2018	25	7	29	11	3	14		in 2018	8	18	6	5	8	4
Titans	in 2017	23	15	23	9	8	11	Titans	in 2017	13	4	25	5	1	12
	in 2016	11	3	25	5	2	11		in 2016	20	2	30	11	1	16
	in 2015	30	25	25T	16	10	14		in 2015	12	18	7	8	12	3
	in 2014	29	26	22	14	14	11		in 2014	27	31	15	16	15	9
	in 2013	22	14	21	11	7	11		in 2013	14	20	11	8	8	6
	in 2012	26	21	22	12	10	11		in 2012	27	24	26	15	11	14
Titans		17	31	12	8	16	5	Titans		18T	24	14	11	11	10
	in 2010	27	17	25	15	10	13		in 2010	26	20	29	13	10	14
	in 2009	12	2	23	6	2	10		in 2009	28	11T	31	14	5T	16
	in 2008	21	7	27	10	3	12		in 2008	7	6	9	3	3	4
	in 2007	21	5	27	10	3	14		in 2007	5	5	10	4	3	9
	in 2006	27	5	30	12	3	15		in 2006	32	30	27	16	15	15
	in 2005	17	23	9	10	12	5		in 2005	19	22	17	10	11	7
	in 2003	11	14	10	6	10	5		in 2003	27	18	26	13	11	12
	in 2004	8	26	5	4	14	3		in 2004	12	1	30	9	1	15
	in 2003	17	11	20	9	7	11		in 2003	10	2	25	5	2	13
	in 2002 in 2001	8	12	20 8T	5	8	4	Titans		25	5	31	15	3	16
	in 2001 in 2000	8 14	7	81 16	8	6	4 8				3		1 1	2	
					_				in 2000	1		1	1		1
iiians	in 1999	13	13	13T	6	9	5T	iiians	in 1999	17	10	25	12	6	15

TITANS OFFENSIVE AND DEFENSIVE RANKINGS BY THE WEEK AND BY THE SEASON

Page 100

Returns



TENNESSEE TITANS OFFENSIVE AND DEFENSIVE STATS, 1999-2020 (REGULAR SEASON)

ILINIALS	OLL		AINE	, 011		31 V I	_		15115	1431	V L C	וחוי	0, 1	333		720	(172	GUL	AIV .		301	,
											S - OFFE											
OFFENSE	2020	2019	2018	2017	2016	2015	2014	2013	2012	2011	2010	2009	2008	2007	2006	2005	2004	2003	2002	2001	2000	1999
GAMES (Won-Lost)	11-5	9-7	9-7	9-7	9-7	3-13	2-14	7-9	6-10	9-7	6-10	8-8	13-3	10-6	8-8	4-12	5-11	12-4	11-5	7-9	13-3	13-3
FIRST DOWNS	381	317	289	290	322	298	258	311	260	281	252	288	268	306	261	279	308	310	312	288	299	294
Rushing	142	104	106	97	115	66	75	103	70	71	73	115	108	118	105	72	85	84	112	87	107	109
Passing	203	177	156	157	175	195	159	172	166	185	155	154	143	171	133	191	200	211	182	179	167	167
Penalty	36	36	27	36	32	37	24	36	24	25	24	19	17	17	23	16	23	15	18	22	25	18
YDS GAINED (tot)	6343	5805	4,998	5,024	5,728	4,988	4,859	5,390	5,010	5,361	4,834	5,623	5,018	4,987	4,810	5,122	5,487	5,501	5,272	5,352	5,350	5,296
Avg per Game	396.4	362.8	312.4	314.0	358.0	311.8	303.7	336.9	313.1	335.1	302.1	351.4	313.6	311.7	300.6	320.1	342.9	343.8	329.5	334.5	334.4	331.0
RUSHING (net)	2690	2223	2,023	1,833	2,187	1,485	1,447	1,894	1,687	1,438	1,727	2,592	2,199	2,109	2,214	1,525	1,871	1,623	1,952	1,794	2,085	1,811
Avg per Game	168.1	138.9	126.4	114.6	136.7	92.8	90.4	118.4	105.4	89.9	107.9	162.0	137.4	131.8	138.4	95.3	116.9	101.4	122.0	112.1	130.3	113.2
Rushes	521	445	454	443	476	371	356	462	378	376	406	499	508	543	469	397	420	486	511	468	546	459
Yards per Rush	5.2	5.0	4.5	4.1	4.6	4.0	4.1	4.1	4.5	3.8	4.3	5.2	4.3	3.9	4.7	3.8	4.5	3.3	3.8	3.8	3.8	3.9
PASSING (net)	3653	3582	2,975	3,191	3,541	3,503	3,412	3,496	3,323	3,923	3,107	3,031	2,819	2,878	2,596	3,597	3,616	3,878	3,320	3,558	3,265	3,485
Avg per Game	228.3	223.9	185.9	199.4	221.3	218.9	213.3	218.5	207.7	245.2	194.2	189.4	176.2	179.9	162.3	224.8	226.0	242.4	207.5	222.4	204.1	217.8
Passes Att.	485	448	437	496	504	551	513	533	540	584	474	476	453	464	447	594	589	502	500	515	462	527
Completed	316	297	293	306	307	342	299	328	318	353	273	271	265	288	226	358	356	315	306	307	286	304
Pct Completed	65.2	66.3	67.0	61.7	60.9	62.1	58.3	61.5	58.9	60.4	57.6	56.9	58.5	62.1	50.6	60.3	60.4	62.7	61.2	59.6	61.9	57.7
Yards Gained	3826	3956	3,255	3,394	3,720	3,893	3,738	3,710	3,577	4,113	3,278	3,104	2,902	3,077	2,748	3,797	3,933	4,031	3,441	3,867	3,430	3,622
Sacked	25	56	47	35	28	54	50	37	39	24	27	15	12	30	29	31	44	25	21	43	28	25
Yards Lost	173	374	280	203	179	390	326	214	254	190	171	73	83	199	152	200	317	153	121	309	165	137
Had intercepted	7	8	12	17	11	17	16	16	16	14	15	15	9	17	19	14	19	9	15	17	16	13
Yards Opp Ret	81	204	219	262	203	263	214	132	260	167	120	121	88	116	250	293	306	264	179	163	236	227
Opp TDs on Int	0	0	1	2	3	3	1	1	4	3	1	0	0	0	2	4	2	3	2	2	3	2
PUNTS	50	78	75	75	77	88	89	79	83	86	77	69	87	73	88	78	79	71	66	85	76	90
Avg Yards	45.1	47.1	46.4	49.7	44.2	47.4	46.3	42.9	46.4	43.6	42.9	43.4	42.8	41.9	42.7	43.2	42.9	43.9	41.3	42.0	40.8	42.5
PUNT RETURNS	23	22	27	36	30	38	30	31	31	47	27	33	34	42	37	45	40	37	28	36	53	40
Avg Return	9.0	7.7	8.8	8.5	7.9	8.1	6.9	7.7	15.3	10.4	12.2	6.7	9.7	8.7	12.6	9.3	4.3	11.6	7.8	7.8	12.7	9.0
Returned for TD	0	0	0	0	0	0	0	0	3	1	1	0	0	0	3	1	0	1	0	0	1	1
KICKOFF RETURNS	38	30	23	28	33	33	48	44	63	32	64	69	52	52	79	70	79	68	50	71	47	56
Avg Return	20.2	21.3	32.0	22.1	19.1	20.6	23.4	24.9	23.6	26.0	24.3	20.5	25.4	21.1	23.2	24.2	19.7	19.1	19.6	19.9	26.1	18.6
Returned for TD	1	0	1	0	0	0	0	0	1	1	1	0	0	0	0	0	0	0	0	1	0	0
PENALTIES	86	99	82	85	110	93	111	101	106	104	128	98	108	101	94	125	110	110	112	119	107	114
Yards Penalized	783	932	727	785	1,012	779	961	900	847	960	1,040	821	855	773	803	1,002	923	887	891	1,025	870	1,069
FUMBLES BY	15	21	18	10	17	25	23	27	21	17	22	27	18	32	29	27	33	24	20	18	24	17
Fumbles Lost	5	9	6	8	7	16	10	9	12	8	14	16	8	17	7	12	12	12	10	11	14	9
Opp Fumbles	21	16	14	23	12	16	7	24	15	20	25	20	28	26	19	20	22	21	22	21	39	39
Opp Fum Lost	8	9	6	9	6	8	4	12	5	12	8	7	11	12	11	11	12	13	11	11	13	24
POSS. TIME (avg)	28:28	28:31	29:28	29:51	30:32	29:25	27:31	30:00	27:18	27:52	25:54	28:27	29:09	31:38	27:17	31:13	31:40	32:52	32:47	31:29	33:48	31:30
TOUCHDOWNS	62	54	34	33	46	37	28	41	36	34	40	39	41	28	36	33	41	48	42	39	38	46
Rushing	26	21	15	18	16	10	6	16	10	8	13	19	24	17	15	8	12	11	16	12	14	19
Passing	33	29	16	14	29	25	20	22	17	22	24	16	13	9	13	20	27	30	22	23	18	23
Returns	3	4	3	1	1	2	2	3	9	4	3	4	4	2	8	5	2	7	4	4	6	4
EXTRA-PT KICKS	51/53	50/52	28/31	31/33	39/41	29/31	27/27	41/41	35/35	34/34	38/38	37/37	40/40	28/28	32/32	30/32	39/39	43/44	36/36	34/35	37/38	43/43
2-PT CONVERSIONS	4/7	1/2	0/1	0/0	0/5	3/5	0/1	0/0	1/1	0/0	1/2	1/2	1/1	0/0	3/3	0/1	1/2	3/4	2/6	3/4	0/0	1/3
FIELD GOALS/FGA	20/28	8/18	26/30	35/42	22/24	14/16	19/22	25/29	25/31	29/32	24/26	27/32	29/33	35/39	22/28	23/29	19/27	32/37	25/31	20/28	27/33	21/25
POINTS SCORED	491	402	310	334	381	299	254	362	330	325	356	354	375	301	324	299	344	435	367	336	346	392
TURNOVER DIFF.	+11	+6	-1	-4	0	-14	-10	0	-4	+1	-4	-4	+14	0	+2	-6	-1	+13	+4	-4	0	+19
								19	99–2020	TITAN	S - <u>DEFE</u>	NSE										
DEFENSE	2020	2019	2018	2017	2016	2015	2014	2013	2012	2011	2010	2009	2008	2007	2006	2005	2004	2003	2002	2001	2000	1999
POINTS ALLOWED	439	331	303	356	378	423	438	381	471	317	339	402	234	297	400	421	439	324	324	388	191	324
OPP FIRST DOWNS	391	335	298	323	324	317	357	329	358	324	356	323	276	268	329	294	318	275	297	300	215	300
Rushing	113	95	98	68	70	101	119	108	122	111	107	89	81	80	121	89	99	79	75	79	62	81
Passing	247	213	182	231	227	192	211	191	210	187	214	210	166	165	181	180	189	167	197	192	134	193
D "																				1		

								19	99–2020	TITANS	S - DEFE	NSE										
DEFENSE	2020	2019	2018	2017	2016	2015	2014	2013	2012	2011	2010	2009	2008	2007	2006	2005	2004	2003	2002	2001	2000	1999
POINTS ALLOWED	439	331	303	356	378	423	438	381	471	317	339	402	234	297	400	421	439	324	324	388	191	324
OPP FIRST DOWNS	391	335	298	323	324	317	357	329	358	324	356	323	276	268	329	294	318	275	297	300	215	300
Rushing	113	95	98	68	70	101	119	108	122	111	107	89	81	80	121	89	99	79	75	79	62	81
Passing	247	213	182	231	227	192	211	191	210	187	214	210	166	165	181	180	189	167	197	192	134	193
Penalty	31	27	18	24	27	24	27	30	26	26	35	24	29	23	27	25	30	29	25	29	19	26
OPP YARDS GAINED	6372	5752	5,334	5,248	5,720	5,475	5,968	5,407	5,999	5,682	5,883	5,850	4,698	4,665	5,915	5,110	5,724	4,901	4,964	5,515	3,814	5,245
Avg per Game	398.3	359.5	333.4	328.0	357.5	342.2	373.0	337.9	374.9	355.1	367.7	365.6	293.6	291.6	369.7	319.4	357.8	306.3	310.3	344.7	238.4	327.8
OPP RUSHING(net)	1933	1672	1,863	1,420	1,413	1,797	2,195	1,795	2,035	2,053	1,851	1,711	1,502	1,478	2,313	1,894	1,917	1,295	1,424	1,431	1,390	1,550
Avg per Game	120.8	104.5	116.4	88.8	88.3	112.3	137.2	112.2	127.2	128.3	115.7	106.9	93.9	92.4	144.6	118.4	119.8	80.9	89.0	89.4	86.9	96.9
Rushes	427	415	429	398	356	462	515	446	483	461	474	402	403	369	506	449	421	342	372	405	387	383
Yards per Rush	4.5	4.0	4.3	3.6	4.0	3.9	4.3	4.0	4.2	4.5	3.9	4.3	3.7	4.0	4.6	4.2	4.6	3.8	3.8	3.5	3.6	4.0
OPP PASSING(net)	4439	4080	3,471	3,828	4,307	3,678	3,773	3,612	3,964	3,629	4,032	4,139	3,196	3,187	3,602	3,216	3,807	3,606	3,540	4,084	2,424	3,695
Avg per Game	277.4	255.0	216.9	239.3	269.2	229.9	235.8	225.8	247.8	226.8	252.0	258.7	199.8	199.2	225.1	201.0	237.9	225.4	221.3	255.3	151.5	230.9
Passes Att.	630	598	533	605	635	502	545	545	564	591	625	604	575	569	530	470	524	546	562	559	466	557
Completed	423	386	337	369	388	319	347	344	374	369	410	404	342	349	335	296	333	332	339	328	242	312
Pct Completed	67.1	64.5	63.2	61.0	61.1	63.5	63.7	63.1	66.3	62.4	65.6	66.9	59.5	61.3	63.2	63.0	63.5	60.8	60.3	58.7	51.9	56.0
Sacked	19	43	39	43	40	39	39	36	39	28	40	32	44	40	26	41	32	38	40	32	55	54
Yards Lost	154	276	248	272	278	271	222	227	241	180	272	224	262	241	148	246	220	223	213	175	337	305
INTERCEPTED BY	15	14	11	12	12	11	12	13	19	11	17	20	20	22	17	9	18	21	18	13	17	16
Yards Returned	189	158	120	154	68	164	122	113	358	179	198	433	351	358	282	129	285	312	198	78	285	257
Returned for TD	0	1	2	0	0	1	1	1	4	1	1	4	3	2	2	2	1	3	3	0	4	1
OPP PUNT RETURN	S 20	30	33	41	36	47	43	35	39	36	35	29	32	31	33	32	31	30	28	36	28	45
Avg return	8.6	9.0	9.0	7.0	9.6	12.9	8.1	6.0	10.4	6.1	6.1	7.2	9.1	8.8	8.4	4.5	6.3	9.2	13.9	7.3	5.7	7.4
OPP KICKOFF RET	37	37	25	32	21	22	31	45	33	30	56	71	61	58	58	57	69	81	74	57	76	76
Avg return	22.2	23.7	27.8	23.4	22.0	27.2	27.6	24.4	26.1	22.7	24.8	24.1	25.0	24.2	21.8	22.6	20.1	18.8	20.0	24.9	20.9	21.0
OPP TOUCHDOWNS	55	39	32	36	43	51	48	40	55	34	32	48	25	35	46	51	52	35	40	46	20	39
Rushing	18	14	9	5	10	11	17	21	16	10	7	16	12	11	20	12	18	10	7	17	7	8
Passing	36	25	21	27	25	34	28	15	31	21	23	31	12	21	24	33	29	20	27	27	10	26

2021 TENNESSEE TITANS REGULAR SEASON STATISTICS

Won 9, Los	st 5				
Date	W-L	Score	ОТ	Opponent	Attendance
09/12	L	13-38		Arizona	67,216
09/19	W	33-30	OT	at Seattle	68,585
09/26	W	25-16		Indianapolis	67,914
10/03	L	24-27	OT	at N.Y. Jets	70,232
10/10	W	37-19		at Jacksonville	58,282
10/18	W	34-31		Buffalo	69,419
10/24	W	27-3		Kansas City	69,484
10/31	W	34-31	OT	at Indianapolis	59,175
11/07	W	28-16		at L.A. Rams	71,785
11/14	W	23-21		New Orleans	69,414
11/21	L	13-22		Houston	67,395
11/28	L	13-36		at New England	65,878
12/12	W	20-0		Jacksonville	67,808
12/19	L	13-19		at Pittsburgh	59,521
12/23				San Francisco	
01/02				Miami	
01/09				at Houston	

🗑 TennesseeTitans.com/Media

Statistic	Tenn.	Opp.
Total First Downs	306	275
Rushing	117	74
Passing	160	168
Penalty	29	33
3rd Down: Made/Att	79/192	67/179
3rd Down Pct.	41.1	37.4
4th Down: Made/Att	14/23	11/18
4th Down Pct.	60.9	61.1
Possession Avg.	32:48	27:12
Total Net Yards	4831	4609
Avg. Per Game	345.1	329.2
Total Plays	951	866
Avg. Per Play	5.1	5.3
Net Yards Rushing	1992	1217
Avg. Per Game	142.3	86.9
Total Rushes	455	310
Net Yards Passing	2839	3392
Avg. Per Game	202.8	242.3
Sacked/Yards Lost	41/290	35/265
Gross Yards	3129	3657
Att./Completions	455/301	521/328
Completion Pct.	66.2	63.0
Had Intercepted	14	13
Punts/Average	45/43.7	56/45.6
Net Punting Avg.	45/39.4	56/39.5
Penalties/Yards	86/804	104/909
Fumbles/Ball Lost	22/11	14/5
Touchdowns	39	33
Rushing	20	13
Passing	15	20
Returns	4	0

Q2

ОТ

Team		54	136	55	86	6	33	37
Opponents		49	106	74	77	3	30	09
Scoring	TD	Rush	Rec	Ret	K-PAT	FG	s	PTS
Bullock	0	0	0	0	32/35	22/26	0	98
Henry	10	10	0	0			0	62
Tannehill	7	7	0	0			0	42
Pruitt	3	0	3	0			0	20
A.J. Brown	3	0	3	0			0	18
Westbrook-Ikhine	3	0	3	0			0	18
Byard	2	0	0	2			0	12
Swaim	2	0	2	0			0	12
Batson	1	0	1	0			0	6
Firkser	1	0	0	1			0	6
Fitzpatrick	1	0	1	0			0	6
Foreman	1	1	0	0			0	6
Hilliard	1	1	0	0			0	6
McNichols	1	0	1	0			0	6
Molden	1	0	0	1			0	6
Peterson	1	1	0	0			0	6
Rogers	1	0	1	0			0	6
Badgley	0	0	0	0	1/2	0/1	0	1
Team	39	20	15	4	33/37	22/27	0	337
Opponents	33	13	20	0	25/30	28/34	0	309

Score By Periods Q1

2-Pt Conv: Henry, Pruitt, TM 2-2; OP 1-3 Sacks: Landry 11, Simmons 7.5, Autry 7, Adeniyi 2.5, N. Jones 2.5, Dupree 2, Roberson 1.5, Byard 1, TM 35, OPP 41

FUM/Lost: Tannehill 9/4, Rogers 3/1, Firkser 2/1, Hilliard 2/1, Blasingame 1/1, Brewer 1/0, Foreman 1/1, Henry 1/0, McMath 1/1, Westbrook-Ikhine 1/1

١	JOLAN SLAS		וחוי						
1	Rushing	No.	Yds	Avg	Long	TD			
1	Henry	219	937	4.3	76t	10			
1	Foreman	77	348	4.5	30	1			
	Tannehill	46	243	5.3	28	7			
1	Hilliard	34	228	6.7	68t	1			
1	McNichols	32	111	3.5	14	0			
1	Peterson	27	82	3.0	16	1			
1	Batson	2	15	7.5	11	0			
1	A.J. Brown	2	10	5.0	7	0			
1	Rogers	1	9	9.0	9	0			
1	D. Evans	2	7	3.5	5	0			
1	Blasingame	3	6	2.0	3	0			
1		2	4	2.0	2	0			
1	Sargent	2							
1	M. Johnson		-2	-1.0	5	0			
1	Woodside	6	-6	-1.0	-1	0			
1	Team	455	1992	4.4	76t	20			
1	Opponents	310	1217	3.9	58	13			
1									
1	Receiving	No.	Yds	Avg	Long	TD			
	A.J. Brown	46	615	13.4	57t	3			
1	Westbrook-Ikhine	32	360	11.3	46	3			
1	McNichols	28	240	8.6	27	1			
	Firkser	26	198	7.6	14	0			
	Ju. Jones	25	369	14.8	51	0			
1		25	281	11.2	39	1			
1	Rogers					2			
1	Swaim	24	189	7.9	26				
1	Henry	18	154	8.6	16	0			
1	Pruitt	14	145	10.4	22	3			
1	Hilliard	13	59	4.5	10	0			
1	Reynolds	10	90	9.0	12	0			
1	M. Johnson	9	160	17.8	50	0			
1	Foreman	8	108	13.5	39	0			
1	Fitzpatrick	5	49	9.8	18t	1			
1	Hollister	4	33	8.3	14	0			
	Peterson	4	8	2.0	5	0			
1	Hudson	3	31	10.3	14	0			
1	Batson	2	15	7.5	13	1			
1		2							
1	D. Evans		11	5.5	6	0			
1	McMath	2	8	4.0	9	0			
		1	6	6.0	6	0			
1	Hooker								
	Team	301	3129	10.4	57t	15			
	Team Opponents	301 328	3129 3657	10.4 11.1	57t 68t	15 20			
	Team Opponents Interceptions	301 328 No.	3129 3657 Yds	10.4 11.1 Avg	57t 68t Long	15 20 TD			
	Team Opponents Interceptions Byard	301 328 No.	3129 3657 Yds 66	10.4 11.1 Avg 13.2	57t 68t Long 24t	15 20 TD			
	Team Opponents Interceptions Byard Fulton	301 328 No. 5	3129 3657 Yds 66 13	10.4 11.1 Avg 13.2 6.5	57t 68t Long 24t 13	15 20 TD 1 0			
	Team Opponents Interceptions Byard Fulton R. Evans	301 328 No. 5 2 2	3129 3657 Yds 66 13 1	10.4 11.1 Avg 13.2 6.5 0.5	57t 68t Long 24t 13 1	15 20 TD 1 0 0			
	Team Opponents Interceptions Byard Fulton R. Evans Skrine	301 328 No. 5 2 2	3129 3657 Yds 66 13 1	10.4 11.1 Avg 13.2 6.5 0.5 17.0	57t 68t Long 24t 13 1	15 20 TD 1 0 0			
	Team Opponents Interceptions Byard Fulton R. Evans Skrine Long	301 328 No. 5 2 2 1 1	3129 3657 Yds 66 13 1 17 6	10.4 11.1 Avg 13.2 6.5 0.5 17.0 6.0	57t 68t Long 24t 13 1 17 6	15 20 TD 1 0 0 0			
	Team Opponents Interceptions Byard Fulton R. Evans Skrine Long J. Brown	301 328 No. 5 2 2 1 1	3129 3657 Yds 66 13 1 17 6 2	10.4 11.1 Avg 13.2 6.5 0.5 17.0 6.0 2.0	57t 68t Long 24t 13 1 17 6 2	15 20 TD 1 0 0 0 0			
	Team Opponents Interceptions Byard Fulton R. Evans Skrine Long J. Brown Molden	301 328 No. 5 2 2 1 1 1	3129 3657 Yds 66 13 1 17 6 2 2	10.4 11.1 Avg 13.2 6.5 0.5 17.0 6.0 2.0 2.0	57t 68t Long 24t 13 1 17 6 2 2t	15 20 TD 1 0 0 0 0 0			
	Team Opponents Interceptions Byard Fulton R. Evans Skrine Long J. Brown Molden Team	301 328 No. 5 2 2 1 1 1 1 1 13	3129 3657 Yds 66 13 1 17 6 2 2 107	10.4 11.1 Avg 13.2 6.5 0.5 17.0 6.0 2.0 2.0 8.2	57t 68t Long 24t 13 1 17 6 2 2t 24t	15 20 TD 1 0 0 0 0 1 2			
	Team Opponents Interceptions Byard Fulton R. Evans Skrine Long J. Brown Molden	301 328 No. 5 2 2 1 1 1	3129 3657 Yds 66 13 1 17 6 2 2	10.4 11.1 Avg 13.2 6.5 0.5 17.0 6.0 2.0 2.0	57t 68t Long 24t 13 1 17 6 2 2t	15 20 TD 1 0 0 0 0 0			
	Team Opponents Interceptions Byard Fulton R. Evans Skrine Long J. Brown Molden Team Opponents	301 328 No. 5 2 2 1 1 1 1 1 13 14	3129 3657 Yds 66 13 1 17 6 2 2 107 252	10.4 11.1 Avg 13.2 6.5 0.5 17.0 6.0 2.0 2.0 8.2 18.0	57t 68t Long 24t 13 1 17 6 2 2t 24t 82	15 20 TD 1 0 0 0 0 0 1 2 0	le.	la.	Ь
	Team Opponents Interceptions Byard Fulton R. Evans Skrine Long J. Brown Molden Team Opponents Punting	301 328 No. 5 2 2 1 1 1 1 1 1 1 1 1 1 1 1 1 1 1 1 1	3129 3657 Yds 66 13 1 17 6 2 2 107 252 Yds	10.4 11.1 Avg 13.2 6.5 0.5 17.0 6.0 2.0 2.0 8.2 18.0	57t 68t Long 24t 13 1 17 6 2 2t 24t 82 Net	15 20 TD 1 0 0 0 0 0 1 2 0	<u>In</u>	<u>Lg</u>	<u>B</u>
	Team Opponents Interceptions Byard Fulton R. Evans Skrine Long J. Brown Molden Team Opponents Punting Kern	301 328 No. 5 2 2 1 1 1 1 1 13 14 No.	3129 3657 Yds 66 13 1 17 6 2 2 107 252 Yds 1501	10.4 11.1 Avg 13.2 6.5 0.5 17.0 6.0 2.0 2.0 8.2 18.0 Avg	57t 68t Long 24t 13 1 17 6 2 2t 24t 82 Net 40.2	15 20 TD 1 0 0 0 0 0 1 2 0 TB	12	59	0
	Team Opponents Interceptions Byard Fulton R. Evans Skrine Long J. Brown Molden Team Opponents Punting Kern Townsend	301 328 No. 5 2 2 1 1 1 1 1 1 13 14 No.	3129 3657 Yds 66 13 1 17 6 2 2 107 252 Yds 1501 465	10.4 11.1 Avg 13.2 6.5 0.5 17.0 6.0 2.0 8.2 18.0 Avg 44.1 42.3	57t 68t Long 24t 13 1 17 6 2 2t 24t 82 Net 40.2 37.0	15 20 TD 1 0 0 0 0 0 1 2 0	12 2	59 63	0
	Team Opponents Interceptions Byard Fulton R. Evans Skrine Long J. Brown Molden Team Opponents Punting Kern Townsend Team Townsend Team	301 328 No. 5 2 2 1 1 1 1 1 1 1 1 1 1 1 1 1 1 1 1 1	3129 3657 Yds 66 13 1 17 6 2 2 107 252 Yds 1501 465 1966	10.4 11.1 Avg 13.2 6.5 0.5 17.0 6.0 2.0 2.0 8.2 18.0 Avg 44.1 42.3 43.7	57t 68t Long 24t 13 1 17 6 2 2t 24t 82 Net 40.2 37.0 39.4	15 20 TD 1 0 0 0 0 0 1 1 2 0 TB	12 2 14	59 63 63	0 0 0
	Team Opponents Interceptions Byard Fulton R. Evans Skrine Long J. Brown Molden Team Opponents Punting Kern Townsend	301 328 No. 5 2 2 1 1 1 1 1 1 13 14 No.	3129 3657 Yds 66 13 1 17 6 2 2 107 252 Yds 1501 465	10.4 11.1 Avg 13.2 6.5 0.5 17.0 6.0 2.0 8.2 18.0 Avg 44.1 42.3	57t 68t Long 24t 13 1 17 6 2 2t 24t 82 Net 40.2 37.0	15 20 TD 1 0 0 0 0 0 1 2 0	12 2	59 63	0
	Team Opponents Interceptions Byard Fulton R. Evans Skrine Long J. Brown Molden Team Opponents Punting Kern Townsend Team Opponents	301 328 No. 5 2 2 1 1 1 1 1 1 13 14 No. 34 11 45 56	3129 3657 Yds 66 13 1 17 6 2 2 107 252 Yds 1501 465 1966 2556	10.4 11.1 Avg 13.2 6.5 0.5 17.0 6.0 2.0 2.0 8.2 18.0 Avg 44.1 42.3 43.7 45.6	57t 68t Long 24t 13 1 17 6 2 2t 24t 82 Net 40.2 37.0 39.4 39.5	15 20 TD 1 0 0 0 0 0 1 2 0 TB	12 2 14 21	59 63 63	0 0 0
	Team Opponents Interceptions Byard Fulton R. Evans Skrine Long J. Brown Molden Team Opponents Punting Kern Townsend Team Opponents Punt Returns	301 328 No. 5 2 2 1 1 1 1 13 14 No. 34 11 45 56	3129 3657 Yds 66 13 1 17 6 2 2 107 252 Yds 1501 465 1966 2556 FC	10.4 11.1 Avg 13.2 6.5 0.5 17.0 6.0 2.0 8.2 18.0 Avg 44.1 42.3 43.7 45.6 Yds	57t 68t Long 24t 13 1 17 6 2 2t 24t 82 Net 40.2 37.0 39.4 39.5 Avg	15 20 TD 1 0 0 0 0 1 2 0 TB 0 1 1 5	12 2 14 21 TD	59 63 63	0 0 0
	Team Opponents Interceptions Byard Fulton R. Evans Skrine Long J. Brown Molden Team Opponents Punting Kern Townsend Team Opponents Punt Returns Rogers	301 328 No. 5 2 1 1 1 1 13 14 No. 34 11 45 56	3129 3657 Yds 66 13 1 17 6 2 2 107 252 Yds 1501 465 2556 FC	10.4 11.1 Avg 13.2 6.5 0.5 17.0 6.0 2.0 8.2 18.0 Avg 44.1 42.3 43.7 45.6 Yds 242	57t 68t Long 24t 13 1 17 6 2 2t 24t 82 Net 40.2 37.0 39.4 39.5 Avg 10.5	15 20 TD 1 0 0 0 0 1 1 2 0 TB 0 1 1 5 5	12 2 14 21 TD	59 63 63	0 0 0
	Team Opponents Interceptions Byard Fulton Fulton R. Evans Skrine Long J. Brown Molden Team Opponents Punting Kern Townsend Team Opponents Punt Returns Rogers Jackson	301 328 No. 5 2 2 1 1 1 1 1 1 13 14 No. 34 11 45 56 Ret 23 0	3129 3657 Yds 66 13 1 17 6 2 2 107 252 Yds 1501 465 1966 2556 FC 18	10.4 11.1 Avg 13.2 6.5 0.5 17.0 6.0 2.0 8.2 18.0 Avg 44.1 42.3 43.7 45.6 Yds 242 0	57t 68t Long 24t 13 1 17 6 2 2t 24t 82 Net 40.2 37.0 39.4 39.5 Avg 10.5	15 20 TD 1 0 0 0 0 0 1 1 2 0 TB 0 1 5 5 0 0	12 2 14 21 TD 0 0	59 63 63	0 0 0
	Team Opponents Interceptions Byard Fulton R. Evans Skrine Long J. Brown Molden Team Opponents Punting Kern Townsend Team Opponents Punt Returns Rogers Jackson Kinsey	301 328 No. 5 2 2 1 1 1 1 1 13 14 No. 34 11 45 56 Ret 23 0	3129 3657 Yds 66 13 1 17 6 2 2 107 252 Yds 1501 465 1966 2556 FC 18 0	10.4 11.1 Avg 13.2 6.5 0.5 17.0 6.0 2.0 2.0 8.2 18.0 44.1 42.3 43.7 45.6 Yds 242 0	57t 68t Long 24t 13 1 17 6 2 2t 24t 82 Net 40.2 37.0 39.4 39.5 Avg 10.5	15 20 TD 1 0 0 0 0 1 2 0 TB 0 1 1 5 5 5 0	12 2 14 21 TD 0 0 0	59 63 63	0 0 0
	Team Opponents Interceptions Byard Fulton R. Evans Skrine Long J. Brown Molden Team Opponents Punting Kern Townsend Team Opponents Punt Returns Rogers Jackson Kinsey Team	301 328 No. 5 2 2 1 1 1 1 13 14 No. 34 11 45 56 Ret 23 0 0 23	3129 3657 Yds 66 13 1 17 6 2 2 107 252 Yds 1501 465 2556 FC 18 0 1	10.4 11.1 Avg 13.2 6.5 0.5 17.0 6.0 2.0 8.2 18.0 Avg 44.1 42.3 43.7 45.6 Yds 242 0 0 242	57t 68t Long 24t 13 1 17 6 2 2t 24t 82 Net 40.2 37.0 39.4 39.5 Avg 10.5 10.5	15 20 TD 1 0 0 0 0 1 2 0 TB 0 1 1 5 5 5 0 55	12 2 14 21 TD 0 0 0	59 63 63	0 0 0
	Team Opponents Interceptions Byard Fulton R. Evans Skrine Long J. Brown Molden Team Opponents Punting Kern Townsend Team Opponents Punt Returns Rogers Jackson Kinsey	301 328 No. 5 2 2 1 1 1 1 1 13 14 No. 34 11 45 56 Ret 23 0	3129 3657 Yds 66 13 1 17 6 2 2 107 252 Yds 1501 465 1966 2556 FC 18 0	10.4 11.1 Avg 13.2 6.5 0.5 17.0 6.0 2.0 2.0 8.2 18.0 44.1 42.3 43.7 45.6 Yds 242 0	57t 68t Long 24t 13 1 17 6 2 2t 24t 82 Net 40.2 37.0 39.4 39.5 Avg 10.5	15 20 TD 1 0 0 0 0 1 2 0 TB 0 1 1 5 5 5 0	12 2 14 21 TD 0 0 0	59 63 63	0 0 0
	Team Opponents Interceptions Byard Fulton R. Evans Skrine Long J. Brown Molden Team Opponents Punting Kern Townsend Team Opponents Punt Returns Rogers Jackson Kinsey Team Opponents	301 328 No. 5 2 2 1 1 1 1 1 1 3 3 4 1 4 5 5 6 Ret 2 3 0 0 2 1 1 1 1 1 1 4 5 6 6 7 8 8 9 8 9 9 9 9 1 9 1 9 1 9 1 9 1 9 1 9	3129 3657 Yds 66 13 1 17 6 2 2 107 252 Yds 1501 465 1966 2556 FC 18 0 1 19 14	10.4 11.1 Avg 13.2 6.5 0.5 17.0 6.0 2.0 8.2 18.0 44.1 42.3 43.7 45.6 Yds 242 0 242 172	57t 68t Long 24t 13 1 17 6 2 2t 24t 82 Net 40.2 37.0 39.4 39.5 Avg 10.5 10.5 10.8	15 20 TD 1 0 0 0 0 1 2 0 TB 0 1 1 5 5 5 0 555 18	12 2 14 21 TD 0 0 0	59 63 63	0 0 0
	Team Opponents Interceptions Byard Fulton R. Evans Skrine Long J. Brown Molden Team Opponents Punting Kern Townsend Team Opponents Punt Returns Rogers Jackson Kinsey Team Opponents Kickoff Returns	301 328 No. 5 2 1 1 1 1 13 14 No. 34 11 45 56 Ret 23 0 0 23 16 No.	3129 3657 Yds 66 13 1 17 6 2 2 107 252 Yds 1501 465 1966 2556 FC 18 0 1 19 14	10.4 11.1 Avg 13.2 6.5 0.5 17.0 6.0 2.0 8.2 18.0 Avg 44.1 42.3 43.7 45.6 Yds 242 0 0 242 172	57t 68t Long 24t 13 1 17 6 2 2t 24t 82 Net 40.2 37.0 39.4 39.5 Avg 10.5 10.5 10.8 Long	15 20 TD 1 0 0 0 0 1 2 0 TB 0 1 5 5 5 0 55 18 TD	12 2 14 21 TD 0 0 0	59 63 63	0 0 0
	Team Opponents Interceptions Byard Fulton R. Evans Skrine Long J. Brown Molden Team Opponents Punting Kern Townsend Team Opponents Punt Returns Rogers Jackson Kinsey Team Opponents Kickoff Returns Rogers Rogers Rogers	301 328 No. 5 2 2 1 1 1 1 1 1 3 3 4 1 4 5 5 6 Ret 2 3 0 0 2 1 1 1 1 1 1 4 5 6 6 7 8 8 9 8 9 9 9 9 1 9 1 9 1 9 1 9 1 9 1 9	3129 3657 Yds 66 13 1 17 6 2 2 107 252 Yds 1501 465 1966 2556 FC 18 0 1 19 14 Yds 225	10.4 11.1 Avg 13.2 6.5 17.0 6.0 2.0 2.0 8.2 18.0 Avg 44.1 42.3 43.7 45.6 0 0 242 172 Avg 18.8	57t 68t Long 24t 13 1 17 6 2 2t 24t 82 Net 40.2 37.0 39.4 39.5 10.5 10.8 Long 30	15 20 TD 1 0 0 0 0 0 1 1 2 0 TB 0 1 1 1 5 5 5 0 55 18 TD 0	12 2 14 21 TD 0 0 0	59 63 63	0 0 0
	Team Opponents Interceptions Byard Fulton R. Evans Skrine Long J. Brown Molden Team Opponents Punting Kern Townsend Team Opponents Punt Returns Rogers Jackson Kinsey Team Opponents Kickoff Returns Rogers M. Johnson	301 328 No. 5 2 2 1 1 1 1 1 1 1 3 3 4 1 4 5 5 6 Ret 2 3 0 0 2 1 1 1 1 1 1 1 1 1 1 1 1 1 1 1 1 1	3129 3657 Yds 66 13 1 17 6 2 2 107 252 Yds 1501 465 1966 2556 FC 18 0 1 1 19 14 Yds 225 179	10.4 11.1 Avg 13.2 6.5 0.5 17.0 6.0 2.0 8.2 18.0 44.1 42.3 43.7 45.6 Yds 242 172 Avg 18.8 19.9	57t 68t Long 24t 13 1 17 6 2 2t 24t 82 Net 40.2 37.0 39.4 39.5 Avg 10.5 10.5 10.8 Long 30 31	15 20 TD 1 0 0 0 0 1 2 0 TB 0 1 1 5 5 5 0 555 18 TD 0 0 0	12 2 14 21 TD 0 0 0	59 63 63	0 0 0
	Team Opponents Interceptions Byard Fulton R. Evans Skrine Long J. Brown Molden Team Opponents Punting Kern Townsend Team Opponents Punt Returns Rogers Jackson Kinsey Team Opponents Kickoff Returns Rogers M. Johnson Batson	301 328 No. 5 2 2 1 1 1 1 13 14 No. 34 11 45 56 Ret 23 0 0 23 16 No.	3129 3657 Yds 66 13 1 17 6 2 2 107 252 Yds 1501 465 1966 2556 FC 18 0 1 1 19 14 Yds 225 1501 18 0 19 19 19 19 19 19 19 19 19 19 19 19 19	10.4 11.1 Avg 13.2 6.5 17.0 6.0 2.0 2.0 8.2 18.0 Avg 44.1 42.3 43.7 45.6 Yds 242 0 0 242 172 Avg 18.8 19.9 16.0	57t 68t Long 24t 13 1 17 6 2 2t 24t 82 Net 40.2 37.0 39.4 39.5 Avg 10.5 10.5 10.8 Long 30 31 20	15 20 TD 1 0 0 0 0 1 2 0 TB 0 1 5 5 5 18 TD 0 0 0 0 0 0 0 0 0 0 0 0 0 0 0 0 0 0	12 2 14 21 TD 0 0 0	59 63 63	0 0 0
	Team Opponents Interceptions Byard Fulton R. Evans Skrine Long J. Brown Molden Team Opponents Punting Kern Townsend Team Opponents Punt Returns Rogers Jackson Kinsey Team Opponents Kickoff Returns Rogers M. Johnson	301 328 No. 5 2 2 1 1 1 1 1 1 34 11 45 56 Ret 23 0 0 23 16 No.	3129 3657 Yds 66 13 1 17 6 2 2 107 252 Yds 1501 465 1966 2556 18 0 1 19 14 Yds 225 179 80 107	10.4 11.1 Avg 13.2 6.5 17.0 6.0 2.0 2.0 8.2 18.0 Avg 44.1 42.3 43.7 45.6 0 0 242 172 Avg 18.8 19.9 16.0 21.4	57t 68t Long 24t 13 1 17 6 2 2t 24t 82 Net 40.2 37.0 39.4 39.5 10.5 10.5 10.8 Long 30 31 20 26	15 20 TD 1 0 0 0 0 0 1 1 2 0 TB 0 1 1 5 5 5 0	12 2 14 21 TD 0 0 0	59 63 63	0 0 0
	Team Opponents Interceptions Byard Fulton R. Evans Skrine Long J. Brown Molden Team Opponents Punting Kern Townsend Team Opponents Punt Returns Rogers Jackson Kinsey Team Opponents Kickoff Returns Rogers M. Johnson Batson Hilliard	301 328 No. 5 2 2 1 1 1 1 13 14 No. 34 11 45 56 Ret 23 0 0 23 16 No.	3129 3657 Yds 66 13 1 17 6 2 2 107 252 Yds 1501 465 1966 2556 FC 18 0 1 19 14 Yds 225 179 80 107 31	10.4 11.1 Avg 13.2 6.5 0.5 17.0 6.0 2.0 2.0 8.2 18.0 Avg 44.1 42.3 43.7 45.6 Yds 242 172 Avg 18.8 19.9 16.0 21.4 15.5	57t 68t Long 24t 13 1 17 6 2 2t 24t 82 Net 40.2 37.0 39.4 39.5 Avg 10.5 10.5 10.8 Long 30 31 20 26 16	15 20 TD 1 0 0 0 0 1 2 0 TB 0 1 5 5 5 18 TD 0 0 0 0 0 0 0 0 0 0 0 0 0 0 0 0 0 0	12 2 14 21 TD 0 0 0	59 63 63	0 0 0
	Team Opponents Interceptions Byard Fulton R. Evans Skrine Long J. Brown Molden Team Opponents Punting Kern Townsend Team Opponents Punt Returns Rogers Jackson Kinsey Team Opponents Kickoff Returns Rogers M. Johnson Batson Hilliard McNichols	301 328 No. 5 2 2 1 1 1 1 1 1 34 11 45 56 Ret 23 0 0 23 16 No.	3129 3657 Yds 66 13 1 17 6 2 2 107 252 Yds 1501 465 1966 2556 18 0 1 19 14 Yds 225 179 80 107	10.4 11.1 Avg 13.2 6.5 17.0 6.0 2.0 2.0 8.2 18.0 Avg 44.1 42.3 43.7 45.6 0 0 242 172 Avg 18.8 19.9 16.0 21.4	57t 68t Long 24t 13 1 17 6 2 2t 24t 82 Net 40.2 37.0 39.4 39.5 10.5 10.5 10.8 Long 30 31 20 26	15 20 TD 1 0 0 0 0 1 2 0 TB 0 1 1 5 5 5 0	12 2 14 21 TD 0 0 0	59 63 63	0 0 0
	Team Opponents Interceptions Byard Fulton R. Evans Skrine Long J. Brown Molden Team Opponents Punting Kern Townsend Team Opponents Punt Returns Rogers Jackson Kinsey Team Opponents Kickoff Returns Rogers M. Johnson Batson Hilliard McNichols D. Evans	301 328 No. 5 2 2 1 1 1 1 1 1 3 3 4 1 4 5 5 6 Ret 23 0 0 23 16 No. 12 9 9 15 16 17 17 18 18 18 18 18 18 18 18 18 18 18 18 18	3129 3657 Yds 66 13 1 17 6 2 2 107 252 Yds 1501 465 1966 2556 FC 18 0 1 19 14 Yds 225 1501 17 19 14 19 14 17 18 18 18 18 18 18 18 18 18 18 18 18 18	10.4 11.1 Avg 13.2 6.5 0.5 17.0 6.0 2.0 8.2 18.0 Avg 44.1 42.3 43.7 45.6 Yds 242 0 0 242 172 Avg 18.8 19.9 16.0 21.4 15.5	57t 68t Long 24t 13 1 17 6 2 2t 24t 82 Net 40.2 37.0 39.4 39.5 Avg 10.5 10.5 10.8 Long 30 26 16 17	15 20 TD 1 0 0 0 0 1 2 0 TB 0 1 1 5 5 5 0	12 2 14 21 TD 0 0 0	59 63 63	0 0 0
	Team Opponents Interceptions Byard Fulton R. Evans Skrine Long J. Brown Molden Team Opponents Punting Kern Townsend Team Opponents Punt Returns Rogers Jackson Kinsey Team Opponents Kickoff Returns Rogers M. Johnson Batson Hilliard McNichols D. Evans Team Townsend Team Opponents	301 328 No. 5 2 2 1 1 1 1 1 1 34 11 45 56 Ret 23 0 0 0 23 16 No. 12 9 9 5 5 1 1 1 1 1 1 1 1 1 1 1 1 1 1 1 1	3129 3657 Yds 66 13 1 17 6 2 2 107 252 Yds 1501 465 1966 2556 2556 18 0 1 19 14 Yds 225 179 80 107 31 17 6 80 107 31 11 11 11 11 11 11 11 11 11 11 11 11	10.4 11.1 Avg 13.2 6.5 17.0 6.0 2.0 2.0 8.2 18.0 Avg 44.1 42.3 43.7 45.6 0 0 242 172 Avg 18.8 19.9 16.0 21.4 15.5 17.0	57t 68t Long 24t 13 1 17 6 2 2t 24t 82 Net 40.2 37.0 39.4 39.5 10.5 10.8 Long 30 31 20 26 16 17 31	15 20 TD 1 0 0 0 0 0 1 1 2 0 TB 0 1 1 5 5 5 0	12 2 14 21 TD 0 0 0	59 63 63	0 0 0
	Team Opponents Interceptions Byard Fulton R. Evans Skrine Long J. Brown Molden Team Opponents Punting Kern Townsend Team Opponents Punt Returns Rogers Jackson Kinsey Team Opponents Kickoff Returns Rogers M. Johnson Batson Hilliard McNichols D. Evans Team Townsend Team Opponents	301 328 No. 5 2 2 1 1 1 1 1 1 34 11 45 56 Ret 23 0 0 0 23 16 No. 12 9 9 5 5 1 1 1 1 1 1 1 1 1 1 1 1 1 1 1 1	3129 3657 Yds 66 13 1 17 6 2 2 107 252 Yds 1501 465 1966 2556 2556 18 0 1 19 14 Yds 225 179 80 107 31 17 6 80 107 31 11 11 11 11 11 11 11 11 11 11 11 11	10.4 11.1 Avg 13.2 6.5 17.0 6.0 2.0 2.0 8.2 18.0 Avg 44.1 42.3 43.7 45.6 0 0 242 172 Avg 18.8 19.9 16.0 21.4 15.5 17.0	57t 68t Long 24t 13 1 17 6 2 2t 24t 82 Net 40.2 37.0 39.4 39.5 10.5 10.8 Long 30 31 20 26 16 17 31	15 20 TD 1 0 0 0 0 0 1 1 2 0 TB 0 1 1 5 5 5 0	12 2 14 21 TD 0 0 0	59 63 63	0 0 0
	Team Opponents Interceptions Byard Fulton R. Evans Skrine Long J. Brown Molden Team Opponents Punting Kern Townsend Team Opponents Punt Returns Rogers Jackson Kinsey Team Opponents Kickoff Returns Rogers M. Johnson Batson Hilliard McNichols D. Evans Team Opponents	301 328 No. 5 2 2 1 1 1 1 1 1 34 14 No. 34 11 45 56 Ret 23 0 0 23 16 No.	3129 3657 Yds 66 13 1 17 6 2 2 107 252 Yds 1501 465 1966 2556 FC 18 0 0 1 19 14 Yds 225 179 80 107 179 80 107 107 107 107 107 107 107 107 107 10	10.4 11.1 Avg 13.2 6.5 0.5 17.0 6.0 2.0 2.0 8.2 18.0 44.1 42.3 43.7 45.6 Yds 242 172 Avg 18.8 19.9 16.0 21.4 15.5 17.0 18.8 20.6	57t 68t Long 24t 13 1 17 6 2 2t 24t 82 Net 40.2 37.0 39.4 39.5 Avg 10.5 10.5 10.8 Long 30 26 61 17 31 37	15 20 TD 1 0 0 0 0 0 1 1 2 0 TB 0 1 1 5 5 5 0 0 55 18 TD 0 0 0 0 0 0 0 0 0 0 0 0 0 0 0 0 0 0	12 2 14 21 TD 0 0 0	59 63 63	0 0 0
	Team Opponents Interceptions Byard Fulton R. Evans Skrine Long J. Brown Molden Team Opponents Punting Kern Townsend Team Opponents Punt Returns Rogers Jackson Kinsey Team Opponents Kickoff Returns Rogers M. Johnson Batson Hilliard McNichols D. Evans Team Opponents Field Goals	301 328 No. 5 2 2 1 1 1 1 1 1 1 1 34 11 4 5 5 6 Ret 23 0 0 0 23 16 No. 12 9 9 5 5 1 1 1 1 1 1 1 1 1 1 1 1 1 1 1 1	3129 3657 Yds 66 13 1 17 6 2 2 107 252 Yds 1501 465 1966 2556 18 0 1 19 14 Yds 225 179 80 107 31 17 639 720 20-29	10.4 11.1 Avg 13.2 6.5 17.0 6.0 2.0 2.0 8.2 18.0 Avg 44.1 42.3 43.7 45.6 242 172 Avg 18.8 19.9 16.0 21.4 15.5 17.0 20.0 18.8 21.0 24.0 18.0 24.0 24.0 24.0 24.0 24.0 24.0 24.0 24	57t 68t Long 24t 13 1 17 6 2 2t 24t 82 Net 40.2 37.0 39.4 39.5 10.5 10.8 Long 30 31 20 26 16 17 31 37	15 20 TD 1 0 0 0 0 1 1 2 0 TB 0 1 1 5 5 5 5 18 TD 0 0 0 0 0 0 0 0 0 0 0 0 0 0 0 0 0 0	12 2 14 21 TD 0 0 0	59 63 63	0 0 0
	Team Opponents Interceptions Byard Fulton R. Evans Skrine Long J. Brown Molden Team Opponents Punting Kern Townsend Team Opponents Punt Returns Rogers Jackson Kinsey Team Opponents Kickoff Returns Rogers M. Johnson Batson Hilliard McNichols D. Evans Team Opponents Field Goals Bullock	301 328 No. 5 2 2 1 1 1 1 1 1 34 11 45 56 Ret 23 0 0 0 23 16 No. 12 9 5 5 2 2 1 1 1 1 1 2 3 4 1 1 1 2 3 4 1 1 1 1 1 1 1 1 1 1 1 1 1 1 1 1 1 1	3129 3657 Yds 66 13 1 17 6 2 2 107 252 Yds 1501 465 1966 2556 FC 18 0 1 19 14 Yds 225 179 80 107 31 17 639 720	10.4 11.1 Avg 13.2 6.5 0.5 17.0 6.0 2.0 8.2 18.0 Avg 44.1 42.3 43.7 45.6 242 0 0 242 172 Avg 18.8 19.9 16.0 21.4 15.5 17.0 8.2 18.8 19.5 17.0 18.8 19.5 19.5 19.5 19.5 19.5 19.5 19.5 19.5	57t 68t Long 24t 13 1 17 6 2 2t 24t 82 Net 40.2 37.0 39.4 39.5 10.5 10.5 10.8 Long 30 31 20 616 17 31 37	15 20 TD 1 0 0 0 0 0 1 1 2 0 TB 0 1 1 5 5 5 0 0 55 18 TD 0 0 0 0 0 0 0 0 0 0 0 0 0 0 0 0 0 0	12 2 14 21 TD 0 0 0	59 63 63	0 0 0
	Team Opponents Interceptions Byard Fulton R. Evans Skrine Long J. Brown Molden Team Opponents Punting Kern Townsend Team Opponents Punt Returns Rogers Jackson Kinsey Team Opponents Kickoff Returns Rogers M. Johnson Batson Hilliard McNichols D. Evans Team Opponents Field Goals Bullock Badgley	301 328 No. 5 2 2 1 1 1 1 1 1 34 11 45 56 Ret 23 0 0 23 16 No. 12 9 5 5 2 1 1 1 1 3 4 1 1 1 1 3 4 1 1 1 1 1 1 1 1	3129 3657 Yds 66 13 1 17 6 2 2 107 252 Yds 1501 465 1966 2556 FC 18 0 0 1 19 14 Yds 225 179 80 107 17 63 17 80 17 80 17 80 18 18 18 18 18 18 18 18 18 18 18 18 18	10.4 11.1 Avg 13.2 6.5 0.5 17.0 6.0 2.0 8.2 18.0 2.0 8.2 18.0 44.1 42.3 43.7 45.6 Yds 242 172 Avg 18.8 19.9 16.0 21.4 15.5 17.0 18.8 20.6 30-39 11/11 0/0	57t 68t Long 24t 13 1 17 6 2 2t 24t 82 Net 40.2 37.0 39.4 39.5 Avg 10.5 10.5 10.8 Long 30 26 6710 6/10 0/1	15 20 TD 1 0 0 0 0 1 2 0 TB 0 1 1 5 55 0 555 18 TD 0 0 0 0 0 0 0 0 0 0 0 0 0 0 0 0 0 0 0	12 2 14 21 TD 0 0 0	59 63 63	0 0 0

Bullock: () (33G,30G,24G,44N,36G) (32G) (44G,46G,36G,49N) (34G) (43G,38G) (34G,51G) Bullock: () (33G,30G,24G,44N,36G) (32G) (44G,46G,36G,49N) (34G) (43G,36G) (34G,51G) (46G,44G) () (28G,36G,36G) () (44N) (47N,44G,29G) (26G,32G)

TM: (46N) (33G,30G,24G,44N,36G) (32G) (44G,46G,36G,49N) (34G) (43G,38G) (34G,51G) (46G,44G) () (28G,36G,36G) () (44N) (47N,44G,29G) (26G,32G)

OPP: (34G,43N) (31G) (43G,28G,24G,51N) (27G,22G) (53N) (24G,28G,52G) (42G,57N) (34G) (34G,22G,54G) (20G) (43G,24G,37G) (22G,37G,44G,53N,28G,52G) () (36G,56N,28G,46G,48G)

Passing	Att	Cmp	Yds	Cmp%	Yds/Att	TD	TD%	Int	Int%	Long	Sack/Lost	Rating
Tannehill	452	299	3118	66.2	6.90	14	3.1	14	3.1	57t	41/290	83.4
A.J. Brown	1	0	0	0.0	0.00	0	0.0	0	0.0		0/0	39.6
M. Farley	1	1	6	100.0	6.00	0	0.0	0	0.0	6	0/0	91.7
Henry	1	1	5	100.0	5.00	1	100.0	0	0.0	5t	0/0	127.1
Team	455	301	3129	66.2	6.88	15	3.3	14	3.1	57t	41/290	84.0
Opponents	521	328	3657	63.0	7.02	20	3.8	13	2.5	68t	35/265	86.2

GAME PREVIEW

TennesseeTitans.com/Media



2021 TENNESSEE TITANS REGULAR SEASON DEFENSIVE STATISTICS

	2021	IEININ	NE 221	=1=	ANS I	KEGU	LAK	DEAS	ם אט	EFEN	SIVE	SIAI	13110	3	
		TACKLE	S	SAC				INTE	RCEPTIC	NS			UMBLE	-	
PLAYER	Tot	Solo	Asst	Sk	Yds	QBP	TFL	No	Yds	Lg	TD	PD	FF	FR	Yds
Byard, Kevin	73	47	26	1.0	11.0	2	1	5	66	24t	1	13	1	1	30t
Long Jr., David	66	42	24	0.0	0.0	6	4	1	6	6	0	5	0	0	0
Landry III, Harold	65	47	18	11.0	72.0	44	13	0	0	0	0	0	1	0	0
Molden, Elijah	53	35	18	0.0	0.0	6	2	1	2	2t	1	3	1	0	0
Simmons, Jeffery	50	38	12	7.5	55.5	48	11	0	0	0	0	6	0	0	0
Brown, Jayon	50	34	16	0.0	0.0	0	0	1	2	2	0	2	0	0	0
Hooker, Amani	48	31	17	0.0	0.0	0	0	0	0	0	0	2	1	0	0
Evans, Rashaan	48	28	20	0.0	0.0	1	2	2	1	1	0	2	0	1	0
Jenkins, Jackrabbit	47	33	14	0.0	0.0	0	0	0	0	0	0	4	1	0	0
Fulton, Kristian	32	24	8	0.0	0.0	0	0	2	13	13	0	11	0	0	0
Jackson, Chris	31	27	4	0.0	0.0	2	1	0	0	0	0	4	0	0	0
Cruikshank, Dane	30	23	7	0.0	0.0	1	0	0	0	0	0	1	0	0	0
Rice, Monty	30	15	15	0.0	0.0	0	0	0	0	0	0	1	0	0	0
Autry, Denico	23	17	6	7.0	47.5	38	8	0	0	0	0	5	0	0	0
Jones, Naquan	22	13	9	2.5	17.0	3	4	0	0	0	0	0	0	0	0
Tart, Teair	15	10	5	0.0	0.0	3	2	0	0	0	0	0	0	0	0
Adeniyi, Ola	11	8	3	2.5	23.0	20	2	0	0	0	0	1	0	0	0
Mabin, Greg	10	9	1	0.0	0.0	0	0	0	0	0	0	1	0	0	0
Roberson, Derick	10	6	4	1.5	25.0	4	3	0	0	0	0	0	0	0	0
Dupree, Bud	9	7	2	2.0	14.0	10	1	0	0	0	0	1	1	0	0
Skrine, Buster	9	7	2	0.0	0.0	0	0	1	17	17	0	2	0	0	0
Murchison, Larrell	7	4	3	0.0	0.0	1	1	0	0	0	0	0	0	0	0
Jones, Chris	6	5	1	0.0	0.0	0	0	0	0	0	0	1	0	0	0
Cunningham, Zach	6	4	2	0.0	0.0	0	0	0	0	0	0	0	0	0	0
Simon, John	6	4	2	0.0	0.0	0	0	0	0	0	0	0	0	0	0
Cole, Dylan	6	2	4	0.0	0.0	1	1	0	0	0	0	1	0	0	0
Farley, Caleb	4	4	0	0.0	0.0	0	0	0	0	0	0	1	0	0	0
Borders, Breon	4	3	1	0.0	0.0	0	0	0	0	0	0	2	0	0	0
Farley, Matthias	4	3	1	0.0	0.0	0	0	0	0	0	0	0	1	1	0
Peko, Kyle	4	2	2	0.0	0.0	3	0	0	0	0	0	0	0	0	0
Dzubnar, Nick	4	1	3	0.0	0.0	0	0	0	0	0	0	0	0	0	0
McDougald, Bradley	3	3	0	0.0	0.0	0	0	Ö	0	0	0	ő	Ö	0	0
Ankou, Eli	3	0	3	0.0	0.0	0	0	0	0	0	0	0	0	0	0
Strong, Kevin	2	1	1	0.0	0.0	0	0	0	0	0	0	0	0	0	0
Weaver, Rashad	2	0	2	0.0	0.0	0	0	0	0	0	0	0	0	0	0
Bledsoe, Amani	1	1	0	0.0	0.0	1	0	0	0	0	0	1	0	0	0
Brown, A.J.	1	1	0	0.0	0.0	o .	0	0	0	0	0	0	0	0	0
Jones, Joe	0	0	0	0.0	0.0	2	0	0	0	0	0	0	0	0	0
Reid, Caraun	0	0	0	0.0	0.0	1	0	0	0	0	0	0	0	0	0
Total	795	539	256	35.0	265.0	197	56	13	107	24t	2	70	7	3	30t

	TATISTICS

		TACKLE	S	FUM	BLES	В	LOCKS	
PLAYER	Tot	Solo	Asst	FF	FR	PAT	FG	PUNT
Dzubnar, Nick	10	4	6	0	0	0	0	0
Farley, Matthias	9	6	3	0	0	0	0	0
Adeniyi, Ola	9	5	4	0	0	0	0	0
Cole, Dylan	7	5	2	1	0	0	0	0
Rice, Monty	6	2	4	0	0	0	0	0
Jones, Joe	5	2	3	0	0	0	0	0
Cruikshank, Dane	4	2	2	1	0	0	0	0
Westbrook-Ikhine, Nick	3	1	2	0	0	0	0	0
McMath, Racey	3	0	3	0	0	0	0	0
Blasingame, Khari	2	2	0	0	0	0	0	0
Carter, Tory	2	2	0	0	1	0	0	0
Molden, Elijah	2	1	1	0	0	0	0	0
Borders, Breon	1	1	0	0	0	0	0	0
Cox, Morgan	1	1	0	0	0	0	0	0
Johnson, Marcus	1	1	0	0	0	0	0	0
Townsend, Johnny	1	1	0	0	0	0	0	0
Jones, Chris	1	0	1	0	0	0	0	0
Pruitt, MyCole	1	0	1	0	0	0	0	0
Roberson, Derick	1	0	1	0	0	0	0	0
Rogers, Chester	0	0	0	0	2	0	0	0
TEAM TOTALS:	69	36	33	2	3	0	0	0

MISCELLANEOUS STATISTICS

Page 102

		TACKLI	ES	FUN	IBLES
PLAYER	Tot	Solo	Asst	FF	FR
Hilliard, Dontrell	3	2	1	0	0
Tannehill, Ryan	3	2	1	0	1
Brown, A.J.	2	2	0	0	1
Jones, Julio	2	2	0	0	0
Quessenberry, David	2	2	0	1	0
Swaim, Geoff	2	2	0	0	0
Davis, Nate	1	1	0	0	0
Firkser, Anthony	1	1	0	0	3
Fitzpatrick, Dez	1	1	0	0	0
McMath, Racey	1	1	0	0	0
McNichols, Jeremy	1	1	0	0	0
Radunz, Dillon	1	1	0	0	0
Brewer, Aaron	0	0	0	0	1
Henry, Derrick	0	0	0	0	1
Jones, Ben	0	0	0	0	1
Lewan, Taylor	0	0	0	0	1
Peterson, Adrian	0	0	0	0	1
TEAM TOTALS:	20	18	2	1	10

Yds Yards on Fumble Returns

Legend:

Tot Total Tackles Int Interceptions Solo.... Unassisted Tackles Yds Interception Return Yards

Asst.... Assisted Tackles TD Interceptions Return Touchdowns Sk Quarterback Sacks PD Passes Defensed Yds Yards Lost on Sack $\textbf{FF} \, \ldots \, . \, \, \text{Forced Fumble}$ QBP..... Quarterback Pressure $\textbf{FR} \ldots \ldots \text{Fumble Recoveries}$

TFL Tackle for Loss

2021 SAN FRANCISCO 49ERS REGULAR SEASON STATISTICS

***** 0 ***** 6			+ D	N
WON 8, LOST 6 09/12 W 41-33 at	- D	EO 274	* RUSHING	No. Yds Avg Long TD 165 759 4.6 39 5
	t Detroit		Mitchell Samuel	165 759 4.6 39 5 39 269 6.9 49 7
	t Philadelphia reen Bav		Je. Wilson	65 249 3.8 17 1
,	eattle		Sermon	41 167 4.1 16 1
	t Arizona	62,716		30 137 4.6 15 1
	ndianapolis	56,576		14 61 4.4 21 1
	t Chicago	-	Garoppolo	36 47 1.3 7 3
	rizona		Juszczyk	8 22 2.8 6t 1
	.A. Rams		Mostert	2 20 10.0 11 0
	t Jacksonville	60,268		5 17 3.4 8 0
	innesota		Kittle	2 14 7.0 9 0
	t Seattle		Patrick TM	2 12 6.0 8 0
12/12 W 26-23 OT at			Cannon LG	3 4 1.3 3 0
	tlanta		Cannon TM	1 -1 -1.0 -1 0
	t Tennessee	71,030	TEAM	410 1773 4.3 49 20
	ouston		OPPONENTS	361 1520 4.2 73t 16
	t L.A. Rams		* RECEIVING	No. Yds Avg Long TD
01/09 a	S.F.	Opp.	Kittle	63 850 13.5 48t 6
TOTAL FIRST DOWNS	297	268	Samuel	61 1088 17.8 83 5
Rushing	109	84	Aiyuk	42 585 13.9 37 4
Passing	161	151	Juszczyk	25 242 9.7 26 1
_	27	33	Mitchell	17 126 7.4 14 0
Penalty		64/172		
3rd Down: Made/At	tt 63/164 38.4	37.2	Hasty Sanu	17 104 6.1 23 0 15 177 11.8 21 0
3rd Down Pct.				
4th Down: Made/At		10/23	Jennings	
4th Down Pct.	56.3	43.5	Sherfield	7 62 8.9 18 1
POSSESSION AVG.	30:38	29:22	Woerner	5 52 10.4 27 0
TOTAL NET YARDS	5133	4505	Dwelley	4 51 12.8 21t 1
Avg. Per Game	366.6	321.8	Je. Wilson	4 19 4.8 8 0
Total Plays	860	848	Sermon	3 26 8.7 23 0
Avg. Per Play	6.0	5.3	TEAM	277 3526 12.7 83 21
NET YARDS RUSHING	1773	1520	OPPONENTS	308 3264 10.6 91 20
Avg. Per Game	126.6	108.6	* INTERCEPTIONS	No. Yds Avg Long TD
Total Rushes	410	361	Ward	2 27 13.5 27t 1
NET YARDS PASSING	3360	2985	Norman	1 40 40.0 40 0
Avg. Per Game	240.0	213.2	Greenlaw	1 39 39.0 39t 1
Sacked/Yards Lost		36/279	Al-Shaair	1 24 24.0 24 0
Gross Yards	3526	3264	K. Williams	1 4 4.0 4 0
Att./Completions	423/277	451/308	TEAM	
_				6 134 22.3 40 2
Completion Pct.	65.5	68.3	OPPONENTS	9 105 11.7 30 0
Completion Pct. Had Intercepted	9	68.3 6	OPPONENTS * PUNTING	9 105 11.7 30 0 No. Yds Avg Net TB In Lg B
Completion Pct. Had Intercepted PUNTS/AVERAGE	9 49/46.0	68.3 6 54/49.1	OPPONENTS * PUNTING Wishnowsky	9 105 11.7 30 0 No. Yds Avg Net TB In Lg B 49 2252 46.0 42.0 5 18 67 0
Completion Pct. Had Intercepted PUNTS/AVERAGE NET PUNTING AVG.	9 49/46.0 49/42.0	68.3 6 54/49.1 54/42.0	OPPONENTS * PUNTING Wishnowsky TEAM	No. Yds Avg Net TB In Lg B 49 2252 46.0 42.0 5 18 67 0 49 2252 46.0 42.0 5 18 67 0
Completion Pct. Had Intercepted PUNTS/AVERAGE NET PUNTING AVG. PENALTIES/YARDS	9 49/46.0 49/42.0 84/858	68.3 6 54/49.1 54/42.0 80/654	OPPONENTS * PUNTING Wishnowsky TEAM OPPONENTS	$ \begin{array}{c ccccccccccccccccccccccccccccccccccc$
Completion Pct. Had Intercepted PUNTS/AVERAGE NET PUNTING AVG. PENALTIES/YARDS FUMBLES/BALL LOST	9 49/46.0 49/42.0 84/858 18/10	68.3 6 54/49.1 54/42.0 80/654 30/11	OPPONENTS * PUNTING Wishnowsky TEAM OPPONENTS * PUNT RETURNS	No. Yds Avg Net TB In Lg B 49 2252 46.0 42.0 5 18 67 0 49 2252 46.0 42.0 5 18 67 0 49 2252 49.1 42.0 8 16 79 0 Ret FC Yds Avg Long TD
Completion Pct. Had Intercepted PUNTS/AVERAGE NET PUNTING AVG. PENALTIES/YARDS FUMBLES/BALL LOST TOUCHDOWNS	9 49/46.0 49/42.0 84/858 18/10 43	68.3 6 54/49.1 54/42.0 80/654 30/11 37	OPPONENTS * PUNTING Wishnowsky TEAM OPPONENTS * PUNT RETURNS Aiyuk	No. Yds Avg Net TB In Lg B 49 2252 46 . 0 42 . 0 5 18 . 67 . 0 0 49 2252 46 . 0 42 . 0 5 18 . 67 . 0 0 54 2649 49 . 1 42 . 0 8 . 16 . 79 . 0 0 Ret FC Yds Avg Long TD 25 10 174 7 . 0 27 . 0 0
Completion Pct. Had Intercepted PUNTS/AVERAGE NET PUNTING AVG. PENALTIES/YARDS FUMBLES/BALL LOST TOUCHDOWNS Rushing	9 49/46.0 49/42.0 84/858 18/10 43 20	68.3 6 54/49.1 54/42.0 80/654 30/11 37 16	OPPONENTS * PUNTING Wishnowsky TEAM OPPONENTS * PUNT RETURNS Aiyuk Sanu	No. Yds Avg Net TB In Lg B 49 2252 46.0 42.0 5 18.67 0 49 2252 46.0 42.0 5 18.67 0 54 2649 49.1 42.0 5 18.67 0 Ret FC Yds Avg Long TD 25 10 174 7.0 27 0 26 2 3 24 12.0 13 0
Completion Pct. Had Intercepted PUNTS/AVERAGE NET PUNTING AVG. PENALTIES/YARDS FUMBLES/BALL LOST TOUCHDOWNS Rushing Passing	9 49/46.0 49/42.0 84/858 18/10 43 20 21	68.3 6 54/49.1 54/42.0 80/654 30/11 37 16 20	OPPONENTS * PUNTING Wishnowsky TEAM OPPONENTS * PUNT RETURNS Aiyuk Sanu Benjamin	No. Yds Avg Net TB In Lg B 49 2252 46.0 42.0 5 18.67 0 49 2252 46.0 42.0 5 18.67 0 54 2649 49.1 42.0 5 16.79 0 Ret FC Vds Avg Long TD 25 10 174 7.0 27 0 2 3 24 12.0 13 0 1 0 22 22.0 22 0
Completion Pct. Had Intercepted PUNTS/AVERAGE NET PUNTING AVG. PENALTIES/YARDS FUMBLES/BALL LOST TOUCHDOWNS Rushing Passing Returns	9 49/46.0 49/42.0 84/858 18/10 43 20 21	68.3 6 54/49.1 54/42.0 80/654 30/11 37 16 20 1	OPPONENTS * PUNTING Wishnowsky TEAM OPPONENTS * PUNT RETURNS Aiyuk Sanu Benjamin TEAM	No Yds Avg Net TB In Lg B
Completion Pct. Had Intercepted PUNTS/AVERAGE NET PUNTING AVG. PENALTIES/YARDS FUMBLES/BALL LOST TOUCHDOWNS Rushing Passing Returns * SCORE BY PERIODS	9 49/46.0 49/42.0 84/858 18/10 43 20 21 2	68.3 6 54/49.1 54/42.0 80/654 30/11 37 16 20 1 Q4 OT PTS	OPPONENTS * PUNTING Wishnowsky TEAM OPPONENTS * PUNT RETURNS Aiyuk Sanu Benjamin TEAM OPPONENTS	$ \begin{array}{c ccccccccccccccccccccccccccccccccccc$
Completion Pct. Had Intercepted PUNTS/AVERAGE NET PUNTING AVG. PENALTIES/YARDS FUMBLES/BALL LOST TOUCHDOWNS Rushing Passing Returns * SCORE BY PERIODS TEAM	9 49/46.0 49/42.0 84/858 18/10 43 20 21 2 21 2 373 119 87	68.3 6 54/49.1 54/42.0 80/654 30/11 37 16 20 1 Q4 OT PTS 75 6 360	OPPONENTS * PUNTING Wishnowsky TEAM OPPONENTS * PUNT RETURNS Aiyuk Sanu Benjamin TEAM OPPONENTS * KICKOFF RETURNS	No. Yds Avg Net TB In Lg B
Completion Pct. Had Intercepted PUNTS/AVERAGE NET PUNTING AVG. PENALTIES/YARDS FUMBLES/BALL LOST TOUCHDOWNS Rushing Passing Returns * SCORE BY PERIODS TEAM OPPONENTS	9 49/46.0 49/42.0 84/858 18/10 43 20 21 2 20 1	68.3 6 54/49.1 54/42.0 80/654 30/11 37 16 20 1 Q4 OT PTS 75 6 360 91 3 314	OPPONENTS * PUNTING Wishnowsky TEAM OPPONENTS * PUNT RETURNS Aiyuk Sanu Benjamin TEAM OPPONENTS * KICKOFF RETURNS Cannon LG	No. Yds Avg Net TB In Lg B
Completion Pct. Had Intercepted PUNTS/AVERAGE NET PUNTING AVG. PENALTIES/YARDS FUMBLES/BALL LOST TOUCHDOWNS Rushing Passing Returns * SCORE BY PERIODS TEAM OPPONENTS * SCORING TD-1	9 49/46.0 49/42.0 84/858 18/10 43 20 21 2 2 21 2 21 873 119 87 64 87 69 Ru-Pa-Rt K-PAT	68.3 6 54/49.1 54/42.0 80/654 30/11 37 16 20 1 Q4 OT PTS 75 6 360 91 3 314 FG S PTS	OPPONENTS * PUNTING Wishnowsky TEAM OPPONENTS * PUNT RETURNS Aiyuk Sanu Benjamin TEAM OPPONENTS * KICKOFF RETURNS Cannon LG Cannon TM	No. Yds Avg Net TB In Lg E
Completion Pct. Had Intercepted PUNTS/AVERAGE NET PUNTING AVG. PENALTIES/YARDS FUMBLES/BALL LOST TOUCHDOWNS Rushing Passing Returns * SCORE BY PERIODS TEAM OPPONENTS * SCORING TD-1 Gould 0	9 49/46.0 49/42.0 84/858 18/10 43 20 21 2 Q1 Q2 Q3 73 119 87 64 87 69 RU-Pa-Rt K-PAT 0 0 0 32/33	$\begin{array}{c} 68.3 \\ 6 \\ 54/49.1 \\ 54/42.0 \\ 80/654 \\ 30/11 \\ 37 \\ 16 \\ 20 \\ 1 \\ \hline \textbf{Q4} \textbf{OT} \textbf{PTS} \\ 75 6 360 \\ 91 3 314 \\ \hline \textbf{FG} \textbf{S} \textbf{PTS} \\ 14/17 0 74 \\ \end{array}$	OPPONENTS * PUNTING Wishnowsky TEAM OPPONENTS * PUNT RETURNS Aiyuk Sanu Benjamin TEAM OPPONENTS * KICKOFF RETURNS Cannon LG Cannon TM Hasty	No. Yds Avg Net TB In Lg E
Completion Pct. Had Intercepted PUNTS/AVERAGE NET PUNTING AVG. PENALTIES/YARDS FUMBLES/BALL LOST TOUCHDOWNS Rushing Passing Returns * SCORE BY PERIODS TEAM OPPONENTS * SCORING TD-I Gould 0 Samuel 12	9 49/46.0 49/42.0 84/858 18/10 43 20 21 2 21 2 21 84 73 119 87 64 87 69 84 84 87 69 84 88 88 88 88 88 88 88 88 88 88 88 88	68.3 6 54/49.1 54/42.0 80/654 30/11 37 16 20 1 Q4 OT PTS 75 6 360 91 3 314 FG S PTS 14/17 0 74 0 72	OPPONENTS * PUNTING Wishnowsky TEAM OPPONENTS * PUNT RETURNS Aiyuk Sanu Benjamin TEAM OPPONENTS * KICKOFF RETURNS Cannon LG Cannon TM Hasty Thomas	No. Yds Avg Net TB In Lg B
Completion Pct. Had Intercepted PUNTS/AVERAGE NET PUNTING AVG. PENALTIES/YARDS FUMBLES/BALL LOST TOUCHDOWNS Rushing Passing Returns * SCORE BY PERIODS TEAM OPPONENTS * SCORING TD-1 Gould 0 Samuel 12 Kittle 6	9 49/46.0 49/42.0 84/858 18/10 43 20 21 2 20 73 119 87 64 87 69 80-Pa-Rt K-PAT 0 0 0 32/33 7 5 0 0 6 0	$\begin{array}{c ccccccccccccccccccccccccccccccccccc$	OPPONENTS * PUNTING Wishnowsky TEAM OPPONENTS * PUNT RETURNS Aiyuk Sanu Benjamin TEAM OPPONENTS * KICKOFF RETURNS Cannon LG Cannon TM Hasty Thomas Samuel	No. Yds Avg Net TB In Lg B 49 2252 46.0 42.0 5 18 67 0 49 2252 46.0 42.0 5 18 67 0 54 2649 49.1 42.0 5 18 67 0 Ret FC Yds Avg Long TD 25 10 174 7.0 27 0 1 0 22 12.0 13 0 28 13 220 7.9 27 0 16 14 9 15.5 23 0 16 328 20.5 68 0 16 328 20.5 68 0 16 9 16.5 24 0 4 70 17.5 19 0
Completion Pct. Had Intercepted PUNTS/AVERAGE NET PUNTING AVG. PENALTIES/YARDS FUMBLES/BALL LOST TOUCHDOWNS Rushing Passing Returns * SCORE BY PERIODS TEAM OPPONENTS * SCORING TD-1 Gould 0 Samuel 12 Kittle 6 Mitchell 5	9 49/46.0 49/42.0 84/858 18/10 43 20 21 2 20 21 64 87 69 80 80 80 80 80 80 80 80 80 80 80 80 80	68.3 6 54/49.1 54/42.0 80/654 30/11 37 16 20 1 PM OT PTS 75 6 360 91 3 314 FG 8 PTS 14/17 0 74 0 72 0 36 0 30	OPPONENTS * PUNTING Wishnowsky TEAM OPPONENTS * PUNT RETURNS Aiyuk Sanu Benjamin TEAM OPPONENTS * KICKOFF RETURNS Cannon LG Cannon TM Hasty Thomas Samuel Benjamin	No. Yds Avg Net TB In Lg B
Completion Pct. Had Intercepted PUNTS/AVERAGE NET PUNTING AVG. PENALTIES/YARDS FUMBLES/BALL LOST TOUCHDOWNS Rushing Passing Returns * SCORE BY PERIODS TEAM OPPONENTS * SCORING TD-1 Gould 0 Samuel 12 Kittle 6 Mitchell 5 Aiyuk 4	9 49/46.0 49/42.0 84/858 18/10 43 20 21 2 2 21 2 21 873 119 87 64 87 69 RU-PA-RL K-PAT 0 0 0 32/33 7 5 0 0 6 0 5 0 0 0 4 0	68.3 6 54/49.1 54/42.0 80/654 30/11 37 16 20 1 Q4 OT PTS 75 6 360 91 3 314 FG S PTS 14/17 0 74 0 72 0 36 0 36 0 36 0 36	OPPONENTS * PUNTING Wishnowsky TEAM OPPONENTS * PUNT RETURNS Aiyuk Sanu Benjamin TEAM OPPONENTS * KICKOFF RETURNS Cannon LG Cannon TM Hasty Thomas Samuel Benjamin TEAM	No. Yds Avg Net TB In Lg B
Completion Pct. Had Intercepted PUNTS/AVERAGE NET PUNTING AVG. PENALTIES/YARDS FUMBLES/BALL LOST TOUCHDOWNS Rushing Passing Returns * SCORE BY PERIODS TEAM OPPONENTS * SCORING TD-I Gould 0 Samuel 12 Kittle 6 Mitchell 5 Ajyuk 4 Slye TM 0	9 49/46.0 49/42.0 84/858 18/10 43 20 21 2 2 2 2 2 2 2 3 73 119 87 64 87 69 80-Pa-Rt K-PAT 0 0 0 32/33 7 5 0 0 6 0 5 0 0 0 4 0 0 0 2/4	68.3 6 54/49.1 54/42.0 80/654 30/11 37 16 20 1 Q4 OT PTS 75 6 360 91 3 314 FG 8 PTS 14/17 0 74 0 72 0 36 0 30 0 26 7/ 8 0 23	OPPONENTS * PUNTING Wishnowsky TEAM OPPONENTS * PUNT RETURNS Aiyuk Sanu Benjamin TEAM OPPONENTS * KICKOFF RETURNS Cannon LG Cannon TM Hasty Thomas Samuel Benjamin TEAM OPPONENTS	No. Yds
Completion Pct. Had Intercepted PUNTS/AVERAGE NET PUNTING AVG. PENALTIES/YARDS FUMBLES/BALL LOST TOUCHDOWNS Rushing Passing Returns * SCORE BY PERIODS TEAM OPPONENTS * SCORING TD-I Gould 0 Samuel 12 Kittle 6 Mitchell 5 Aiyuk 4 Slye TM 0 Garoppolo 3	9 49/46.0 49/42.0 84/858 18/10 43 20 21 2 2 21 64 87 69 80-Pa-Rt K-PAT 0 0 0 32/33 7 5 0 0 6 0 5 0 0 4 0 0 0 0 2/4 3 0 0	68.3 6 54/49.1 54/42.0 80/654 30/11 37 16 20 1 Q4 OT PTS 75 6 360 91 3 314 FG S PTS 14/17 0 74 0 72 0 36 0 30 0 26 7/ 8 0 23 7/ 8 0 23	OPPONENTS * PUNTING Wishnowsky TEAM OPPONENTS * PUNT RETURNS Aiyuk Sanu Benjamin TEAM OPPONENTS * KICKOFF RETURNS Cannon LG Cannon TM Hasty Thomas Samuel Benjamin TEAM OPPONENTS * FIELD GOALS	No. Yds Avg Net TB In Lg B 49 2252 46.0 42.0 5 18 67 0 49 2252 46.0 42.0 5 18 67 0 Ret FC VMs Avg Long TD 25 10 174 7.0 27 0 0 2 3 24 12.0 13 0 0 22 22 0 22 0
Completion Pct. Had Intercepted PUNTS/AVERAGE NET PUNTING AVG. PENALTIES/YARDS FUMBLES/BALL LOST TOUCHDOWNS Rushing Passing Returns * SCORE BY PERIODS TEAM OPPONENTS * SCORING TD-1 Gould 0 Samuel 12 Kittle 6 Mitchell 5 Aiyuk 4 Slye TM 0 Garoppolo 3 Jennings 3	9 49/46.0 49/42.0 84/858 18/10 43 20 21 2 20 73 119 87 64 87 69 80-Pa-Rt K-PAT 0 0 0 32/33 7 5 0 0 6 0 5 0 0 0 4 0 0 0 0 2/4 3 0 0 0 3 0	68.3 6 54/49.1 54/42.0 80/654 30/11 37 16 20 1 Q4 OT PTS 75 6 360 91 3 314 FG 8 PTS 14/17 0 74 0 72 0 36 0 36 0 30 7/ 8 0 23 0 18 0 18	OPPONENTS * PUNTING Wishnowsky TEAM OPPONENTS * PUNT RETURNS Aiyuk Sanu Benjamin TEAM OPPONENTS * KICKOFF RETURNS Cannon LG Cannon TM Hasty Thomas Samuel Benjamin TEAM OPPONENTS * FIELD GOALS Gould	No. Yds
Completion Pct. Had Intercepted PUNTS/AVERAGE NET PUNTING AVG. PENALTIES/YARDS FUMBLES/BALL LOST TOUCHDOWNS Rushing Passing Returns * SCORE BY PERIODS TEAM OPPONENTS * SCORING TD-1 Gould 0 Samuel 12 Kittle 6 Mitchell 5 Aiyuk 4 Slye TM 0 Garoppolo 3 Jennings 3 Juszczyk 2	9 49/46.0 49/42.0 84/858 18/10 43 20 21 2 20 21 73 119 87 64 87 69 RU-PA-RT K-PAT 0 0 0 32/33 7 5 0 0 6 0 5 0 0 0 4 0 0 0 0 2/4 3 0 0 0 3 0 1 1 0	68.3 6 54/49.1 54/42.0 80/654 30/11 37 16 20 1 75 6 360 91 3 314 FG 8 PTS 14/17 0 74 0 72 0 36 0 36 7/ 8 0 23 7/ 8 0 23 7/ 8 0 23 7/ 8 0 18 0 18 0 18	OPPONENTS * PUNTING Wishnowsky TEAM OPPONENTS * PUNT RETURNS Aiyuk Sanu Benjamin TEAM OPPONENTS * KICKOFF RETURNS Cannon LG Cannon TM Hasty Thomas Samuel Benjamin TEAM OPPONENTS * FIELD GOALS Gould Slye TM	No. Yds
Completion Pct. Had Intercepted PUNTS/AVERAGE NET PUNTING AVG. PENALTIES/YARDS FUMBLES/BALL LOST TOUCHDOWNS Rushing Passing Returns * SCORE BY PERIODS TEAM OPPONENTS * SCORING TD-1 Gould 0 Samuel 12 Kittle 6 Mitchell 5 Aiyuk 4 Slye TM 0 Garoppolo 3 Jennings 3 Juszczyk 2 Lance 1	9 49/46.0 49/42.0 84/858 18/10 43 20 21 2 2 2 2 2 2 2 3 119 87 64 87 69 80-Pa-Rt K-PAT 0 0 0 32/33 7 5 0 0 6 0 5 0 0 0 4 0 0 0 2/4 3 0 0 0 3 0 1 1 0 1 0 0	68.3 6 54/49.1 54/42.0 80/654 30/11 37 16 20 1 PTS 75 6 360 91 3 314 FG 8 PTS 14/17 0 74 0 72 0 36 0 36 0 36 7/ 8 0 23 0 18 0 18 0 18 0 18	OPPONENTS * PUNTING Wishnowsky TEAM OPPONENTS * PUNT RETURNS Aiyuk Sanu Benjamin TEAM OPPONENTS * KICKOFF RETURNS Cannon LG Cannon TM Hasty Thomas Samuel Benjamin TEAM OPPONENTS * FIELD GOALS GOULd Slye TM Wishnowsky	No. Yds
Completion Pct. Had Intercepted PUNTS/AVERAGE NET PUNTING AVG. PENALTIES/YARDS FUMBLES/BALL LOST TOUCHDOWNS Rushing Passing Returns * SCORE BY PERIODS TEAM OPPONENTS * SCORING TD-1 Gould 0 Samuel 12 Kittle 6 Mitchell 5 Aiyuk 4 Slye TM 0 Garoppolo 3 Jennings 3 Jenzeczyk 2 Lance 1 Dwelley 1	9 49/46.0 49/42.0 84/858 18/10 43 20 21 2 2 2 2 2 2 2 2 2 2 3 73 119 87 64 87 69 80-Pa-Rt K-PAT 0 0 0 0 0 0 0 0 0 0 0 0 0 0 0 0 0 0 0	68.3 6 54/49.1 54/42.0 80/654 30/11 37 16 20 1 PTS 75 6 3314 FG 8 PTS 14/17 0 74 0 72 0 36 0 30 0 26 7/ 8 0 23 7/ 8 0 23 7/ 8 0 28 0 18 0 18 0 18 0 18 0 18 0 18	OPPONENTS * PUNTING Wishnowsky TEAM OPPONENTS * PUNT RETURNS Aiyuk Sanu Benjamin TEAM OPPONENTS * KICKOFF RETURNS Cannon LG Cannon TM Hasty Thomas Samuel Benjamin TEAM OPPONENTS * FIELD GOALS Gould Slye TM Wishnowsky TEAM	No. Yds
Completion Pct. Had Intercepted PUNTS/AVERAGE NET PUNTING AVG. PENALTIES/YARDS FUMBLES/BALL LOST TOUCHDOWNS Rushing Passing Returns * SCORE BY PERIODS TEAM OPPONENTS * SCORING TD-I Gould 0 Samuel 12 Kittle 6 Mitchell 5 Aiyuk 4 Slye TM 0 Garoppolo 3 Jennings 3 Juszczyk 2 Lance 1 Dwelley 1 Greenlaw 1	9 49/46.0 49/42.0 84/858 18/10 43 20 21 2 2 21 2 21 873 119 87 64 87 69 8U-PA-Rt K-PAT 0 0 0 32/33 7 5 0 0 6 0 5 0 0 0 4 0 0 0 0 2/4 3 0 0 0 3 0 1 1 0 0 0 1	68.3 6 54/49.1 54/42.0 80/654 30/11 37 16 20 1 Q4 OT PTS 75 6 360 91 3 314 FG S PTS 14/17 0 74 0 72 0 36 0 30 0 26 7/ 8 0 23 7/ 8 0 23 0 18 0 18 0 18 0 18 0 18 0 18 0 18 0 18	OPPONENTS * PUNTING Wishnowsky TEAM OPPONENTS * PUNT RETURNS Aiyuk Sanu Benjamin TEAM OPPONENTS * KICKOFF RETURNS Cannon LG Cannon TM Hasty Thomas Samuel Benjamin TEAM OPPONENTS * FIELD GOALS GOULD Slye TM Wishnowsky TEAM OPPONENTS	No. Yds
Completion Pct. Had Intercepted PUNTS/AVERAGE NET PUNTING AVG. PENALTIES/YARDS FUMBLES/BALL LOST TOUCHDOWNS Rushing Passing Returns * SCORE BY PERIODS TEAM OPPONENTS * SCORING TD-1 Gould 0 Samuel 12 Kittle 6 Mitchell 5 Aiyuk 4 Slye TM 0 Garoppolo 3 Jennings 3 Juszczyk 2 Lance 1 Dwelley 1 Greenlaw 1 Hasty 1	9 49/46.0 49/42.0 84/858 18/10 43 20 21 2 20 21 2 20 64 87 69 80-Pa-Rt K-PAT 0 0 0 32/33 7 5 0 0 6 0 5 0 0 0 4 0 0 0 0 2/ 4 3 0 0 0 3 0 1 1 0 0 0 1 1 0 0 0 1 0	68.3 6 54/49.1 54/42.0 80/654 30/11 37 16 20 1 PTS 75 6 360 91 3 314 FG 8 PTS 14/17 0 74 0 72 0 36 0 36 0 30 77 8 0 23 7/ 8 0 23 0 18 0 12 0 8 0 12 0 8 0 16 0 6	OPPONENTS * PUNTING Wishnowsky TEAM OPPONENTS * PUNT RETURNS Aiyuk Sanu Benjamin TEAM OPPONENTS * KICKOFF RETURNS Cannon LG Cannon TM Hasty Thomas Samuel Benjamin TEAM OPPONENTS * FIELD GOALS Gould Slye TM Wishnowsky TEAM OPPONENTS GOULd: (40G,52N,52	No. Yds
Completion Pct. Had Intercepted PUNTS/AVERAGE NET PUNTING AVG. PENALTIES/YARDS FUMBLES/BALL LOST TOUCHDOWNS Rushing Passing Returns * SCORE BY PERIODS TEAM OPPONENTS * SCORING TD-1 Gould 0 Samuel 12 Kittle 6 Mitchell 5 Aiyuk 4 Slye TM 0 Garoppolo 3 Jennings 3 Juszczyk 2 Lance 1 Dwelley 1 Greenlaw 1 Hasty 1 Sermon 1	9 49/46.0 49/42.0 84/858 18/10 43 20 21 2 20 21 73 119 87 64 87 69 RU-PA-RT K-PAT 0 0 0 32/33 7 5 0 0 0 6 0 5 0 0 0 4 0 0 0 0 2/4 3 0 0 0 3 0 1 1 0 0 1 0 0 1 0 0 1 0 0 1 0 0	68.3 6 54/49.1 54/42.0 80/654 30/11 37 16 20 1 PTS 75 6 360 91 3 314 FG 8 PTS 14/17 0 74 0 72 0 36 0 30 0 26 7/ 8 0 23 0 18 0 18 0 18 0 18 0 18 0 18 0 18 0 6 0 6 0 6	OPPONENTS * PUNTING Wishnowsky TEAM OPPONENTS * PUNT RETURNS Aiyuk Sanu Benjamin TEAM OPPONENTS * KICKOFF RETURNS Cannon LG Cannon TM Hasty Thomas Samuel Benjamin TEAM OPPONENTS * FIELD GOALS Gould Slye TM Wishnowsky TEAM OPPONENTS Gould: (40G,52N,52(20G,48G,45G)(46G,	No. Yds
Completion Pct. Had Intercepted PUNTS/AVERAGE NET PUNTING AVG. PENALTIES/YARDS FUMBLES/BALL LOST TOUCHDOWNS Rushing Passing Returns * SCORE BY PERIODS TEAM OPPONENTS * SCORING TD-1 Gould 0 Samuel 12 Kittle 6 Mitchell 5 Aiyuk 4 Slye TM 0 Garoppolo 3 Jennings 3 Jennings 3 Jennings 3 Juszczyk 2 Lance 1 Dwelley 1 Greenlaw 1 Hasty 1 Sermon 1 Sherfield 1	9 49/46.0 49/42.0 84/858 18/10 43 20 21 2 2 2 2 2 2 2 2 3 73 119 87 64 87 69 80-Pa-Rt K-PAT 0 0 0 32/33 7 5 0 0 6 0 5 0 0 0 4 0 0 0 0 2/ 4 3 0 0 0 3 0 1 1 0 1 0 0 0 1 0 0 0 1 1 0 0 0 1 0 0 1 0	68.3 6 54/49.1 54/42.0 80/654 30/11 37 16 20 1 Q4 OT PTS 75 6 360 91 3 314 FG 8 PTS 14/17 0 74 0 72 0 36 0 30 0 26 7/ 8 0 23 0 18 0 18 0 18 0 18 0 18 0 18 0 18 0 18	OPPONENTS * PUNTING Wishnowsky TEAM OPPONENTS * PUNT RETURNS Aiyuk Sanu Benjamin TEAM OPPONENTS * KICKOFF RETURNS Cannon LG Cannon TM Hasty Thomas Samuel Benjamin TEAM OPPONENTS * FIELD GOALS GOULD Slye TM Wishnowsky TEAM OPPONENTS GOULD Slye TM GOULD GO	No. Yds
Completion Pct. Had Intercepted PUNTS/AVERAGE NET PUNTING AVG. PENALTIES/YARDS FUMBLES/BALL LOST TOUCHDOWNS Rushing Passing Returns * SCORE BY PERIODS TEAM OPPONENTS * SCORING TD-1 Gould 0 Samuel 12 Kittle 6 Mitchell 5 Aiyuk 4 Slye TM 0 Garoppolo 3 Jennings 3 Juszczyk 2 Lance 1 Dwelley 1 Greenlaw 1 Hasty 1 Sermon 1 Sherfield 1 Ward 1	9 49/46.0 49/42.0 84/858 18/10 43 20 21 2 2 21 2 21 873 119 87 69 80-Pa-Rt K-PAT 0 0 0 32/33 7 5 0 0 6 0 5 0 0 0 4 0 0 0 0 2/4 3 0 0 0 3 0 1 1 0 0 0 0 1 1 0 0 0 1 0 0 0 1 0 0 0 1	68.3 6 54/49.1 54/42.0 80/654 30/11 37 16 20 1 Q4 OT PTS 75 6 360 91 3 36 77 8 0 74 0 72 0 36 77 8 0 23 77 8 0 23 77 8 0 18 0 18 0 18 0 18 0 18 0 18 0 18 0	OPPONENTS * PUNTING Wishnowsky TEAM OPPONENTS * PUNT RETURNS Aiyuk Sanu Benjamin TEAM OPPONENTS * KICKOFF RETURNS Cannon LG Cannon TM Hasty Thomas Samuel Benjamin TEAM OPPONENTS * FIELD GOALS Gould Slye TM Wishnowsky TEAM OPPONENTS Gould: (40G,52N,52(20G,48G,45G)(46G,(30G) Wishnowsky: ()()()()	No. Yds
Completion Pct. Had Intercepted PUNTS/AVERAGE NET PUNTING AVG. PENALTIES/YARDS FUMBLES/BALL LOST TOUCHDOWNS Rushing Passing Returns * SCORE BY PERIODS TEAM OPPONENTS * SCORING TD-1 Gould 0 Samuel 12 Kittle 6 Mitchell 5 Aiyuk 4 Slye TM 0 Garoppolo 3 Jennings 3 Juszczyk 2 Lance 1 Dwelley 1 Greenlaw 1 Hasty 1 Sermon 1 Sherfield 1 Ward 1 Je. Wilson 1	9 49/46.0 49/42.0 84/858 18/10 43 20 21 2 2 21 2 21 3 119 87 64 87 69 80-Pa-Rt K-PAT 0 0 0 32/33 7 5 0 0 6 0 5 0 0 0 4 0 0 0 0 2/4 3 0 0 0 3 0 1 1 0 0 0 1 1 0 0 0 1 0 0 0 1 1 0 0 0 0 1 1 0 0 0 0 1 1 0 0	68.3 6 54/49.1 54/42.0 80/654 30/11 37 16 20 1 Q4 OT PTS 75 6 360 91 3 314 FG S PTS 14/17 0 74 0 72 0 36 0 30 0 26 7/ 8 0 23 7/ 8 0 23 0 18 0 18 0 18 0 18 0 18 0 18 0 18 0 18	OPPONENTS * PUNTING Wishnowsky TEAM OPPONENTS * PUNT RETURNS Aiyuk Sanu Benjamin TEAM OPPONENTS * KICKOFF RETURNS Cannon LG Cannon TM Hasty Thomas Samuel Benjamin TEAM OPPONENTS * FIELD GOALS Gould Slye TM Wishnowsky TEAM OPPONENTS Gould: (40G,52N,52(20G,48G,45G)(46G,(30G)) Wishnowsky: ()()() TM: (40G,52N,52G)(No. Yds
Completion Pct. Had Intercepted PUNTS/AVERAGE NET PUNTING AVG. PENALTIES/YARDS FUMBLES/BALL LOST TOUCHDOWNS Rushing Passing Returns * SCORE BY PERIODS TEAM OPPONENTS * SCORING TD-1 Gould 0 Samuel 12 Kittle 6 Mitchell 5 Aiyuk 4 Slye TM 0 Garoppolo 3 Jennings 3 Juszczyk 2 Lance 1 Dwelley 1 Greenlaw 1 Hasty 1 Sermon 1 Sherfield 1 Serming 1 Sherfield 1 Ward 1 Je. Wilson 1 Wishnowsky 0	9 49/46.0 49/42.0 84/858 18/10 43 20 21 2 2 21 2 21 64 87 69 80-82-85 K-PAT 0 0 0 32/33 7 5 0 0 0 6 0 5 0 0 0 4 0 0 0 0 0 2/ 4 3 0 0 0 3 0 1 1 0 0 0 1 0 0 0 1 0 0 0 0 1 1 0 0 0 0 0 1 1 0 0 0 0 0 0 1 1 0 0 0 0 1 1 0 0 0 0 0 0 1 1 0 0 0 0 0 1 1 0 0 0 0 1 1 0 0 0 0 0 0 1 1 0 0 0 0 0 1 1 0 0 0 0 0 1 1 0 0 0 0 0 1 1 0 0 0 0 0 1 1 0 0 0 0 0 1 1 0 0 0 0 0 1 1 2	68.3 64.49.1 54/49.1 54/49.1 80/654 30/11 37 16 20 1 PTS 75 6 360 91 0 340 FG 8 PTS 14/17 0 74 0 72 0 36 0 36 0 36 0 36 7/ 8 0 23 0 18 0 12 0 8 0 12 0 8 0 16 0 6 0 6 0 6 0 6 0 6	OPPONENTS * PUNTING Wishnowsky TEAM OPPONENTS * PUNT RETURNS Aiyuk Sanu Benjamin TEAM OPPONENTS * KICKOFF RETURNS Cannon LG Cannon TM Hasty Thomas Samuel Benjamin TEAM OPPONENTS * FIELD GOALS Gould Slye TM Wishnowsky TEAM OPPONENTS Gould: (40G,52N,52(20G,48G,45G)(46G,(30G) Wishnowsky: ()()() TM: (40G,52N,52G)(48G,52G,22G,32G)(248G,52G,22G,22G,32G)(248G,52G,22G,22G,32G)(248G,52G,22G,32G)(248G,52G,22G,32G)(248G,52G,22G,32G)(248G,52G,22G,32G)(248G,52G,22G,32G)(248G,52G,22G,22G,32G)(248G,52G,22G,22G,32G)(248G,52G,22G,22G,22G,22G,22G,22G,22G,22G,22	No. Yds
Completion Pct. Had Intercepted PUNTS/AVERAGE NET PUNTING AVG. PENALTIES/YARDS FUMBLES/BALL LOST TOUCHDOWNS Rushing Passing Returns * SCORE BY PERIODS TEAM OPPONENTS * SCORING TD-1 Gould 0 Samuel 12 Kittle 66 Mitchell 5 Aiyuk 4 Slye TM 0 Garoppolo 3 Jennings 3 Juszczyk 2 Lance 1 Dwelley 1 Greenlaw 1 Hasty 1 Sermon 1 Sherfield 1 Ward 1 Je. Wilson 1 Wishnowsky 0 TEAM 1	9 49/46.0 49/42.0 84/858 18/10 43 20 21 2 20 21 73 119 87 64 87 69 RU-PA-RT K-PAT 0 0 0 32/33 7 5 0 0 0 6 0 5 0 0 0 4 0 0 0 0 2/4 3 0 0 0 3 0 1 1 0 0 0 0 1 1 0 0 0 0 1 1 0 0 0 0 1 1 0 0 0 0 0 1 1 0 0 0 0 0 1 1 0 0 0 0 0 1 1 0 0 0 0 0 1 1 0 0 0 0 0 1 20 21 2 35/39	68.3 6 54/49.1 54/42.0 80/654 30/11 37 16 20 1 PTS 75 6 360 91 3 314 FG 8 PTS 14/17 0 74 0 72 0 36 0 30 0 26 7/ 8 0 23 0 18 0 18 0 18 0 18 0 12 0 8 0 6 0 6 0 6 0 6 0 6 0 6 0 6 0 6	OPPONENTS * PUNTING Wishnowsky TEAM OPPONENTS * PUNT RETURNS Aiyuk Sanu Benjamin TEAM OPPONENTS * KICKOFF RETURNS Cannon LG Cannon TM Hasty Thomas Samuel Benjamin TEAM OPPONENTS * FIELD GOALS Gould Slye TM Wishnowsky TEAM OPPONENTS Gould: (40G,52N,52G)(20G,48G,45G)(46G,(30G) Wishnowsky: ()()() TM: (40G,52N,52G)(242N)(50G)(33G,24G,	No. Yds Avg Net TB In Lg B
Completion Pct. Had Intercepted PUNTS/AVERAGE NET PUNTING AVG. PENALTIES/YARDS FUMBLES/BALL LOST TOUCHDOWNS Rushing Passing Returns * SCORE BY PERIODS TEAM OPPONENTS * SCORING TD-1 Gould 0 Samuel 12 Kittle 6 Mitchell 5 Aiyuk 4 Slye TM 0 Garoppolo 3 Jennings 3 Jennings 3 Jennings 3 Juszczyk 2 Lance 1 Dwelley 1 Greenlaw 1 Hasty 1 Sermon 1 Sherfield 1 Ward 1 Je. Wilson 1 Wishnowsky 0 TEAM 43 OPPONENTS 37 TEAM	9 49/46.0 49/42.0 84/858 18/10 43 20 21 2 2 2 2 2 2 2 2 2 3 73 119 87 64 87 69 80-Pa-Rt K-PAT 0 0 0 32/33 7 5 0 0 6 0 5 0 0 0 4 0 0 0 0 2/ 4 3 0 0 0 3 0 1 1 0 0 0 1 1 0 0 0 1 0 0 0 1 1 0 0 0 0 1 1 0 0 0 0 1 1 0 0 0 0 1 1 0 0 0 0 1 1 0 0 0 0 1 20 21 2 35/39 16 20 1 30/32	68.3 6 54/49.1 54/42.0 80/654 30/11 37 16 20 1 PTS 75 6 360 91 3 314 FG S PTS 14/17 0 74 0 72 0 36 0 30 0 26 7/ 8 0 23 7/ 8 0 23 0 18 0 18 0 18 0 18 0 18 0 16 0 6 0 6 0 6 0 6 0 6 0 6 0 6 0 6 0 6 0	OPPONENTS * PUNTING Wishnowsky TEAM OPPONENTS * PUNT RETURNS Aiyuk Sanu Benjamin TEAM OPPONENTS * KICKOFF RETURNS Cannon LG Cannon TM Hasty Thomas Samuel Benjamin TEAM OPPONENTS * FIELD GOALS Gould Slye TM Wishnowsky TEAM OPPONENTS Gould: (40G,52N,52G)(20G,48G,45G)(46G,(30G) Wishnowsky: ()()() TM: (40G,52N,52G)(24SG,52G,22G,32G)(24SN)(50G)(33G,24G,0PP: (51N,49G)(45G,27G)	No. Yds
Completion Pct. Had Intercepted PUNTS/AVERAGE NET PUNTING AVG. PENALTIES/YARDS FUMBLES/BALL LOST TOUCHDOWNS Rushing Passing Returns * SCORE BY PERIODS TEAM OPPONENTS * SCORING TD-1 Gould 0 Samuel 12 Kittle 6 Mitchell 5 Aiyuk 4 Slye TM 0 Garoppolo 3 Jennings 3 Juszczyk 2 Lance 1 Dwelley 1 Greenlaw 1 Hasty 1 Greenlaw 1 Hasty 1 Sermon 1 Sherfield 1 Ward 1 Je. Wilson 1 Wishnowsky 0 TEAM 37 2-Pt Conv: Aiyuk, 1	9 49/46.0 49/42.0 84/858 18/10 43 20 21 2 2 21 2 21 373 119 87 64 87 69 8U-PA-Rt K-PAT 0 0 0 32/33 7 5 0 0 6 0 5 0 0 0 4 0 0 0 0 2/4 3 0 0 0 3 0 1 1 0 0 0 1 1 0 0 0 1 0 0 0 1 1 0 0 0 1 0 0 0 1 1 0 0 0 1 0 0 0 1 1 0 0 0 1 0 0 0 1/2 20 21 2 35/39 Lance, TM 2-3,	68.3 6 54/49.1 54/49.0 80/654 30/11 37 16 20 1 Q4	OPPONENTS * PUNTING Wishnowsky TEAM OPPONENTS * PUNT RETURNS Aiyuk Sanu Benjamin TEAM OPPONENTS * KICKOFF RETURNS Cannon LG Cannon TM Hasty Thomas Samuel Benjamin TEAM OPPONENTS * FIELD GOALS Gould Slye TM Wishnowsky TEAM OPPONENTS Gould: (40G,52N,52G,02G,48G,45G)(46G,030G) Wishnowsky: ()()() TM: (40G,52N,52G)(48G,52G,22G,32G)(242N)(50G)(33G,244G,0PP: (51N,49G)(45G,042G)(39G,40G,25G)	No. Yds
Completion Pct. Had Intercepted PUNTS/AVERAGE NET PUNTING AVG. PENALTIES/YARDS FUMBLES/BALL LOST TOUCHDOWNS Rushing Passing Returns * SCORE BY PERIODS TEAM OPPONENTS * SCORING TD-I Gould 0 Samuel 12 Kittle 6 Mitchell 5 Aiyuk 4 Slye TM 0 Garoppolo 3 Jennings 3 Juszczyk 2 Lance 1 Dwelley 1 Greenlaw 1 Hasty 1 Sermon 1 Sherfield 1 Sherfield 1 Ward 1 Je. Wilson 1 Wishnowsky 0 TEAM 43 OPPONENTS 3 2-Pt Conv: Aiyuk, 1 SACKS: Bosa 15, Key	9 49/46.0 49/42.0 84/858 18/10 43 20 21 2 2 21 2 21 2 22 64 87 69 80 0 32/33 7 5 0 0 6 0 0 32/33 0 0 0 0 2/4 3 0 0 0 0 2/4 3 0 0 0 0 2/4 3 0 0 0 0 0 1 1 0 0 0 0 1 1 0 0 0 0 1 1 0 0 0 0	68.3 6 54/49.1 54/42.0 80/654 30/11 37 16 20 1 Q4 OT PTS 75 6 360 91 3 314 FG S PTS 14/17 0 74 0 72 0 36 0 30 0 26 7/ 8 0 23 0 18 0 18 0 18 0 12 0 8 0 0 6 0 6 0 6 0 6 0 6 0 6 0 6 0 6 0 6 0	OPPONENTS * PUNTING Wishnowsky TEAM OPPONENTS * PUNT RETURNS Aiyuk Sanu Benjamin TEAM OPPONENTS * KICKOFF RETURNS Cannon LG Cannon TM Hasty Thomas Samuel Benjamin TEAM OPPONENTS * FIELD GOALS Gould Slye TM Wishnowsky TEAM OPPONENTS Gould: (40G,52N,52G)(20G,48G,45G)(46G,(30G) Wishnowsky: ()()() TM: (40G,52N,52G)(24SG,52G,22G,32G)(24SN)(50G)(33G,24G,0PP: (51N,49G)(45G,27G)	No. Yds
Completion Pct. Had Intercepted PUNTS/AVERAGE NET PUNTING AVG. PENALTIES/YARDS FUMBLES/BALL LOST TOUCHDOWNS Rushing Passing Returns * SCORE BY PERIODS TEAM OPPONENTS * SCORING TD-1 Gould 0 Samuel 12 Kittle 6 Mitchell 5 Aiyuk 4 Slye TM 0 Garoppolo 3 Jennings 3 Juszczyk 2 Lance 1 Dwelley 1 Greenlaw 1 Hasty 1 Sermon 1 Sherfield 1 Ward 1 Je. Wilson 1 Wishnowsky 0 TEAM 43: OPPONENTS 3 C-Pt Conv: Aiyuk, 1 SACKS: Bosa 15, Key Ebukam 2.5, Street	9 49/46.0 49/42.0 84/858 18/10 43 20 21 2 20 73 119 87 64 87 69 80 64 87 69 80 60 0 32/33 7 50 0 0 0 0 2/4 3 0 0 0 0 2/4 3 0 0 0 0 2/4 3 0 0 0 0 1 1 0 0 0 0 1 1 0 0 0 0 1 1 0 0 0 0	68.3 6 54/49.1 54/42.0 80/654 30/11 37 16 20 1 Q4 OT PTS 75 6 360 91 3 314 FG S PTS 14/17 0 74 0 72 0 36 0 30 0 26 7/ 8 0 23 0 18 0 12 0 8 0 16 0 6 0 6 0 6 0 6 0 6 0 6 0 6 0 6 0 6 0	OPPONENTS * PUNTING Wishnowsky TEAM OPPONENTS Aiyuk Sanu Benjamin TEAM OPPONENTS * KICKOFF RETURNS Cannon LG Cannon TM Hasty Thomas Samuel Benjamin TEAM OPPONENTS * FIELD GOALS Gould Slye TM Wishnowsky TEAM OPPONENTS Gould: (40G,52N,52(20G,48G,45G)(46G,(30G) Wishnowsky: ()(()() TM: (40G,52N,52G)(48G,52G,22G,32G)(242N)(50G)(33G,24G,OPP: (51N,49G)(45G,28G,46N,41G)(48G,228G,46N,41G)(48G,228G,46N,41G)(48G,228G,46N,41G)(48G,228G,28G,46N,41G)(48G,228G,28G,46N,41G)(48G,228G,28G,46N,41G)(48G,228G,28G,46N,41G)(48G,228G,28G,46N,41G)(48G,228G,28G,46N,41G)(48G,228G,28G,46N,41G)(48G,228G,28G,46N,41G)(48G,228G,28G,46N,41G)(48G,228G,28G,46N,41G)(48G,228G,28G,46N,41G)(48G,228G,28G,46N,41G)(48G,228G,28G,46N,41G)(48G,228G,28G,46N,41G)(48G,28G,46N,41G)(48G,28G,46N,41G)(48G,46N,46N,46G,46N,46N,46M,46M,46M,46M,46M,46M,46M,46M,46M,46M	No. Yds
Completion Pct. Had Intercepted PUNTS/AVERAGE NET PUNTING AVG. PENALTIES/YARDS FUMBLES/BALL LOST TOUCHDOWNS Rushing Passing Returns * SCORE BY PERIODS TEAM OPPONENTS * SCORING TD-1 Gould 0 Samuel 12 Kittle 6 Mitchell 5 Aiyuk 4 Slye TM 0 Garoppolo 3 Jennings 3 Jennings 3 Jennings 3 Jennings 1 Jennings 1 Jennings 1 Sherfield 1 Ward 1 Je. Wilson 1 Sherfield 1 Wishnowsky 0 TEAM 43: OPPONENTS 37: SACKS: Bosa 15, Ket Ebukam 2.5, Street M. Harris 1, D. Jon	9 49/46.0 49/42.0 84/858 18/10 43 20 21 2 20 21 73 119 87 64 87 69 RU-PA-Rt K-PAT 0 0 0 32/33 7 5 0 0 6 0 5 0 0 0 4 0 0 0 0 2/4 3 0 0 0 3 0 1 1 0 0 0 0 1 1 0 0 0 1 0 0 0 1 1 0 0 0 0 1 1 0 0 0 0 1 1 0 0 0 0 1 1 0 0 20 21 2 35/39 16 20 1 30/32 Lance, TM 2-3, y 5, Armstead 12, Al-Shaair 1, K. Will: these 1, K. Will:	68.3 6 54/49.1 54/42.0 80/654 30/11 37 16 20 1 Q4 OT PTS 75 6 360 91 3 314 FG S PTS 14/17 0 74 0 72 0 36 0 30 0 26 7/ 8 0 23 0 18 0 18 0 18 0 18 0 12 0 8 0 6 0 6 0 6 0 6 0 6 0 6 0 6 0 6 0 6 0 6	OPPONENTS * PUNTING Wishnowsky TEAM OPPONENTS * PUNT RETURNS Aiyuk Sanu Benjamin TEAM OPPONENTS * KICKOFF RETURNS Cannon LG Cannon TM Hasty Thomas Samuel Benjamin TEAM OPPONENTS * FIELD GOALS Gould Slye TM Wishnowsky TEAM OPPONENTS Gould: (40G,52N,52G)(26,48G,45G)(46G,(30G) Wishnowsky: ()()() TM: (40G,52N,52G)(242N)(50G)(33G,24G,0PP: (51N,49G)(45G,22G,32G)(242N)(50G)(33G,24G,0PP: (51N,49G)(45G,23G,46G,41G)(48G,22G,23G,40G,25G)(28G,46N,41G)(48G,2	No. Yds
Completion Pct. Had Intercepted PUNTS/AVERAGE NET PUNTING AVG. PENALTIES/YARDS FUMBLES/BALL LOST TOUCHDOWNS Rushing Passing Returns * SCORE BY PERIODS TEAM OPPONENTS * SCORING TD-1 Gould 0 Samuel 12 Kittle 6 Mitchell 5 Aiyuk 4 Slye TM 0 Garoppolo 3 Jennings 3 Jennings 3 Jennings 3 Jennings 1 Jennings 1 Jennings 1 Jense 1 Dwelley 1 Greenlaw 1 Hasty 1 Greenlaw 1 Hasty 1 Sermon 1 Sherfield 1 Ward 1 Je. Wilson 1 Wishnowsky 0 TEAM 43: OPPONENTS 37: 2-Pt Conv: Aiyuk, 1 SACKS: Bosa 15, Key Ebukam 2.5, Street M. Harris 1, D. Joi FUM/LOST: Garoppole	9 49/46.0 49/42.0 84/858 18/10 43 20 21 2 21 2 21 2 21 873 119 87 64 87 69 80-Pa-Rt K-PAT 0 0 0 32/33 7 5 0 0 6 0 5 0 0 0 4 0 0 0 0 2/4 3 0 0 0 1 0 0 0 1 1 0 0 0 1 0 0 0 1 1 0 0 0 0 1 1 0 0 0 0 1 1 0 0 0 0 1 1 0 0 0 0 1 1 0 0 0 0 1 20 21 2 35/39 16 20 1 30/32 Lance, TM 2-3, y 5, Armstead 12, Al-Shaair 13, K. Willio 7/3, Kittle 2	68.3 6 54/49.1 54/42.0 80/654 30/11 37 16 20 1 Q4 OT PTS 75 6 360 91 3 314 FG S PTS 14/17 0 74 0 72 0 36 0 30 0 26 7/ 8 0 23 0 18 0 18 0 12 0 8 0 6 0 6 0 6 0 6 0 6 0 6 0 6 0 6 0 6 0 6	OPPONENTS * PUNTING Wishnowsky TEAM OPPONENTS * PUNT RETURNS Aiyuk Sanu Benjamin TEAM OPPONENTS * KICKOFF RETURNS Cannon LG Cannon TM Hasty Thomas Samuel Benjamin TEAM OPPONENTS * FIELD GOALS Gould Slye TM Wishnowsky TEAM OPPONENTS Gould: (40G,52N,52G)(2G,48G,45G)(46G,(30G) Wishnowsky: ()()() TM: (40G,52N,52G)(48G,52G,22G,32G)(242N)(50G)(33G,24G,0P): (51N,49G)(45G,28G,46N,41G)(48G,22G,28G,46N,41G)(48G,22G,28G,46N,41G)(48G,22G,28G,46N,41G)(48G,22G,28G,46N,41G)(48G,22G,24G,27G,27G,27G,27G,27G,27G,27G,27G,27G,27	No. Yds

 Cmp
 Yds
 Cmp%
 Yds/Att
 TD

 252
 3172
 67.4
 8.48
 18
 TD% Int Int% Long Sack/Lost Rating * PASSING Att Cmp Garoppolo 374 4.8 8 2.1 83 24/ 159 100.7 25 354 52.1 7.38 3 2.1 76t 88.4 Lance 48 6.3 1 3/ 39.6 Samuel 1 0 0 0.0 0.00 0 0.0 0 0.0 ---0/ 423 277 3526 65.5 8.34 21 5.0 9 2.1 83 27/ 166 99.1 TEAM OPPONENTS 308 3264 68.3 7.24 6 98.4 451 20 4.4 1.3 91 36/ 279





REGULAR SEASON: THE LAST TIME THE TENNESSEE TITANS ...

GAMES WON

WON BY SCORING IN THE LAST TWO MINUTES OF REGULATION

By Titans—Sam Sloman 37-yard FG (0:00 remaining) at Houston, 1/3/21 (W)

By Opponents—Stephen Hauschka 46-yard field goal (0:00 remaining), at Buffalo, 10/7/18 (L)

WON OVERTIME GAME

By Titans—Tennessee 34, at Indianapolis 31, 10/31/21 (W)

By Opponents—at N.Y. Jets 27, Tennessee 24, 10/3/21 (L)

WON BY 20 OR MORE POINTS

By Titans—at Tennessee 20, Jacksonville 0, 12/12/21 (W)

By Opponents—Tennessee 13, at New England 36, 11/28/21 (L)

WON BY SHUTOUT

By Titans—at Tennessee 20, Jacksonville 0, 12/12/21 (W)

By Opponents—at Denver 16, Tennessee 0, 10/13/19 (L)

TEAM SCORING

SCORED 50 POINTS

By Titans—Never in Titans era (since 1999)

By Oilers—Houston 58, vs. Cleveland 14, 12/9/90 (W)

By Opponents—at Houston 57, Tennessee 14, 10/1/17 (L)

SCORED 40 POINTS

By Titans—at Houston 38, Tennessee 41, 1/3/21 (W)

By Opponents—Tennessee 14, at Green Bay 40, 12/27/20 (L)

SCORED 20 POINTS IN A QUARTER

By Titans—21 points in second quarter, at L.A. Rams, 11/7/21 (W)

By Opponents—21 points in second quarter, at Seattle, 9/19/21 (W)

SCORED 30 POINTS IN A HALF

By Titans—35 points in first half, at Indianapolis, 11/29/20 (W)

By Opponents—38 points in first half, vs. Cleveland, 12/6/20 (L)

SCORED TOUCHDOWNS ON OFFENSE, DEFENSE AND SPECIAL TEAMS

By Titans—One rushing, two interception returns, two punt returns, vs. Jacksonville, 12/30/12 (W)

By Opponents—Four passing, one interception return, two punt returns, at Oakland, 9/29/02 (L)

SCORED A TOUCHDOWN ON FIRST OFFENSIVE POSSESSION

By Titans—D'Onta Foreman 5-yard run, vs. Jacksonville, 12/12/21 (W)

By Opponents—Kendrick Bourne 4-yard reception, at New England, 11/28/21 (L)

TEAM YARDAGE TOTALS

500 TOTAL NET YARDS

By Titans—at Seattle (532 yards), 9/19/21 (W)

By Opponents—vs. Kansas City (530 yards), 11/10/19 (W)

400 TOTAL NET YARDS

By Titans—vs. Houston (420 yards), 11/21/21 (L)

By Opponents—vs. Buffalo (417 yards), 10/18/21 (W)

TEAM DEFENSE

HELD OPPONENT WITHOUT A TOUCHDOWN

By Titans—at Tennessee 20, Jacksonville 0, 12/12/21 (W)

By Opponents—at Denver 16, Tennessee 0, 10/13/19 (L)

HELD OPPONENT TO 200 OR FEWER NET YARDS OF OFFENSE

By Titans—at Pittsburgh (168 yards), 12/19/21 (L)

By Opponents—at L.A. Rams (194 net yards), 11/7/21 (W)

HELD OPPONENT TO 50 OR FEWER YARDS RUSHING

By Titans—at Pittsburgh (35 yards), 12/19/21

By Opponents—at Denver (39 yards), 10/13/19 (L)

HELD OPPONENT TO 100 OR FEWER NET YARDS PASSING

By Titans—at Miami (78 net yards), 10/8/17 (L)
By Opponents—at New England (85 net yards), 11/28/21 (L)

SEVEN OR MORE SACKS BY TEAM

By Titans—at Arizona (8 sacks), 12/10/17 (L)
By Opponents—at N.Y. Jets (7 sacks), 10/3/21

SIX OR MORE SACKS BY TEAM

By Titans—at Arizona (8 sacks), 12/10/17 (L)

By Opponents—at N.Y. Jets (7 sacks), 10/3/21 (L)

FIVE OR MORE SACKS BY TEAM

By Titans—at L.A. Rams (5 sacks), 11/7/21 (W) **By Opponents**—at N.Y. Jets (7 sacks), 10/3/21

FORCED FIVE OR MORE OPPONENT TURNOVERS

By Titans—vs. N.Y. Jets (4 interceptions, 1 fumble), 12/17/12 (W)

By Opponents—vs. Houston (4 interceptions, 1 fumble), 11/21/21 (L)

FORCED FOUR OR MORE OPPONENT TURNOVERS

By Titans—vs. Jacksonville (4 interceptions, 0 fumbles), 12/12/21 (W)

By Opponents—at Pittsburgh (1 interception, 3 fumbles), 12/19/21 (L)

SPECIAL TEAMS

KICKOFF RETURNED FOR TOUCHDOWN

By Titans—A.J. Brown (42 yards) at Indianapolis, 11/29/20 (W)

By Opponents—Jakeem Grant (102 yards) at Miami, 9/9/18 (L)

OPENING KICKOFF RETURNED FOR TOUCHDOWN

By Titans—Derrick Mason (101 yards) at Cincinnati, 11/18/01 (W)

By Opponents—Josh Huff (107 yards) at Philadelphia, 11/23/14 (L)

PUNT RETURNED FOR TOUCHDOWN

By Titans—Darius Reynaud (twice—69 yards and 81 yards) vs. Jacksonville, 12/30/12 (W)

By Opponents—Jakeem Grant (74 yards) at Miami, 10/9/16 (W)

FIELD GOAL BLOCKED

By Titans—DaQuan Jones at Jacksonville (Aldrick Rosas), 12/13/20 (W)

By Opponents—Justin Reid, vs. Houston (Stephen Gostkowski), 10/18/20 (W)

FIELD GOAL BLOCKED, RETURNED FOR TD

By Titans—Tye Smith (63 yards) at Indianapolis (Adam Vinatieri's FG blocked by Dane Cruikshank), 12/1/19 (W)

By Opponents—Rob Morris (68 yards) at Indianapolis (Gary Anderson's FG blocked by Montae Reagor), 12/5/04 (L)

PUNT BLOCKED

By Titans—Tim Shaw vs. Pittsburgh (Drew Butler), 10/11/12 (W)

By Opponents—E.J. Speed, vs. Indianapolis (Trevor Daniel), 11/12/20 (L)

PUNT BLOCKED AND RETURNED FOR TD

By Titans—Jason McCourty vs. Indianapolis (Pat McAfee's punt blocked by Patrick Bailey and recovered in end zone by McCourty), 10/30/11 (W)

By Opponents—T.J. Carrie (6 yards), vs. Indianapolis (Trevor Daniel's punt blocked by E.J. Speed), 11/12/20 (L)

FIVE FIELD GOALS

By Titans—Stephen Gostkowski (6) at Minnesota, 9/27/20 (W)

By Opponents—Nick Folk (5), at New England, 11/28/21 (L)

FOUR FIELD GOALS

By Titans—Randy Bullock at Seattle, 9/19/21 (W)

By Opponents—Chris Boswell, at Pittsburgh, 12/19/21 (L)

THREE FIELD GOALS

By Titans—Randy Bullock (3) vs. New Orleans, 11/14/21 (W)

By Opponents—Chris Boswell (4), at Pittsburgh, 12/19/21 (L)



REGULAR SEASON: THE LAST TIME THE TENNESSEE TITANS ...

SUCCESSFUL ONSIDE KICK

By Titans—Rob Bironas kicks and Daimion Stafford recovers, vs. Arizona, 12/15/13 (L)

By Opponents—Connar Barth kicks and Adrian Amos recovers, at Chicago, 11/27/16 (W)

MISSED PAT

By Titans—Randy Bullock, at New England, 11/28/21 (L)

By Opponents— Ka'imi Fairbairn, vs. Houston, 11/21/21 (L)

TWO-POINT CONVERSIONS

TWO-POINT CONVERSION MADE

By Titans—MyCole Pruitt (pass from Ryan Tannehill) at N.Y. Jets, 10/3/21 (L)

By Opponents—Josh Allen (pass from Dawson Knox), vs. Buffalo, 10/18/21 (W)

TWO-POINT CONVERSION FAILED

By Titans—vs. Cleveland (run failed), 12/6/20 (L)

By Opponents—vs. New Orleans (pass failed), 11/14/21 (W)

INDIVIDUAL OFFENSIVE PERFORMANCES

INDIVIDUAL WITH 200 SCRIMMAGE YARDS

By Titans—Derrick Henry (237 yards) at Seattle, 9/19/21 (W)

By Opponents—Todd Gurley (276 yards), vs. Los Angeles Rams, 12/24/17 (L)

RUSHING TOUCHDOWN AND RECEIVING TOUCHDOWN

By Titans—Derrick Henry (1 rushing, 1 receiving) at Carolina, 11/3/19 (L)

By Opponents—Nyheim Hines (1 rushing, 1 receiving), vs. Indianapolis, 11/12/20 (L)

RUSHING TOUCHDOWN AND PASSING TOUCHDOWN

By Titans—Ryan Tannehill (1 passing, 1 rushing) vs. New Orleans, 11/14/21 (W)

By Opponents—Trevor Lawrence (1 passing, 1 rushing), at Jacksonville, 10/10/21 (W)

INDIVIDUAL RUSHING

200 YARDS RUSHING

By Titans—Derrick Henry (250 yards) at Houston, 1/3/21 (W)

By Opponents—Le'Veon Bell (204 yards) vs. Pittsburgh, 11/17/14 (L)

150 YARDS RUSHING

By Titans—Derrick Henry (157 yards) at N.Y. Jets, 10/3/21 (L)

By Opponents—Dalvin Cook (181 yards), at Minnesota, 9/27/20 (W)

100 YARDS RUSHING

By Titans—D'Onta Foreman (108), at Pittsburgh, 12/19/21 (L)

By Opponents—James Robinson (149 yards), at Jacksonville, 10/10/21 (W)

CONSECUTIVE 100-YARD RUSHING GAMES

By Titans— Derrick Henry at Seattle (182 yards), 9/19/21 (W); vs. Indianapolis, 9/26/21 (W); at N.Y. Jets, 10/3/21 (L); at Jacksonville, 10/10/21 (W); vs. Buffalo, 10/18/21 (W)

30 OR MORE CARRIES

By Titans—Derrick Henry (33 att) at N.Y. Jets, 10/3/21 (L)

By Opponents—Melvin Gordon (32 carries) at San Diego, 11/6/16 (L)

RUSHING PLAY OF 80 OR MORE YARDS

By Titans—Derrick Henry (94 yards) vs. Houston, 10/18/20 (W)

By Opponents—Lamar Miller (97 yards), at Houston, 11/26/18 (L)

RUSHING PLAY OF 50 OR MORE YARDS

By Titans—Dontrell Hilliard (68 yards) at New England, 11/28/21 (L)

By Opponents—James Robinson (58 yards), at Jacksonville, 10/10/21 (W)

THREE TOUCHDOWNS RUSHING

By Titans—Derrick Henry (3) vs. Buffalo, 10/18/21 (W)

By Opponents—Corey Dillon (4) at Cincinnati, 12/4/97 (L)

TWO TOUCHDOWNS RUSHING

By Titans—Derrick Henry (3) vs. Buffalo, 10/18/21 (W)

By Opponents—Tyrod Taylor (2), vs. Houston, 11/21/21 (L)

INDIVIDUAL PASSING

400 YARDS PASSING

By Titans—Ryan Fitzpatrick (402 yards) vs. Arizona, 12/15/13 (L)

By Opponents—Patrick Mahomes (446 yards), vs. Kansas City, 11/10/19 (W)

300 YARDS PASSING

By Titans—Ryan Tannehill (323 yards) vs. Houston, 11/21/21 (L)

By Opponents—Mac Jones (310 yards), at New England, 11/28/21 (L)

CONSECUTIVE 300-YARD PASSING GAMES

By Titans—Matt Hasselbeck vs. Baltimore (358 yards), 9/18/11 (W), vs. Denver (311 yards), 9/25/11 (W)

FIVE TOUCHDOWN PASSES

By Titans—Steve McNair vs. Jacksonville, 12/26/99 (W)

By Opponents—Blake Bortles vs. Jacksonville, 12/6/15 (W)

FOUR TOUCHDOWN PASSES

By Titans—Ryan Tannehill vs. Houston, 10/18/20 (W)

By Opponents—Kyler Murray, vs. Arizona, 9/12/21 (L)

50 OR MORE PASS ATTEMPTS

By Titans—Ryan Tannehill (52 att) vs. Houston, 11/21/21 (L)

By Opponents—Carson Wentz (51 att), at Indianapolis, 10/31/21 (W)

40 OR MORE PASS ATTEMPTS

By Titans—Ryan Tannehill (52 att) vs. Houston, 11/21/21 (L)

By Opponents—Trevor Lawrence (40 att), vs. Jacksonville, 12/12/21 (W)

30 OR MORE COMPLETIONS

By Titans—Ryan Tannehill (35 comp) vs. Houston, 11/21/21 (L)

By Opponents—Matthew Stafford (31 comp), at L.A. Rams, 11/7/21 (W)

NO SACKS ALLOWED

By Titans—vs. Buffalo, 10/18/21 (W)

By Opponents-vs. Houston, 11/21/21 (L)

COMPLETION OF 80 OR MORE YARDS

By Titans—Ryan Tannehill (91 yards) at Oakland, 12/8/19 (W)

By Opponents—Jared Goff (80 yards), vs. Los Angeles Rams, 12/24/17 (L)

COMPLETION OF 50 OR MORE YARDS

By Titans—Ryan Tannehill (50 yards) vs. New Orleans, 11/14/21 (W)

By Opponents—Trevor Lawrence (58 yards), at Jacksonville, 10/10/21 (W)

INDIVIDUAL RECEIVING

200 YARDS RECEIVING

By Titans—Kenny Britt (225 yards) vs. Philadelphia, 10/24/10 (W)

By Opponents—DeAndre Hopkins (238 yards) at Houston, 11/30/14 (L)

150 YARDS RECEIVING

By Titans—A.J. Brown (155 yards) at Indianapolis, 10/31/21 (W)

By Opponents—Tyler Lockett (178 yards), at Seattle, 9/19/21 (W)

100 YARDS RECEIVING

By Titans—Nick Wesbrook-Ikhine (107 yards) vs. Houston, 11/21/21 (L)

By Opponents—Corey Davis (111 yards), at N.Y. Jets, 10/3/21 (L)

CONSECUTIVE 100-YARD RECEIVING GAMES

By Titans—A.J. Brown vs. Kansas City (133 yards), 10/24/21 (W), at Indianapolis (155 yards), 10/31/21 (W)

10 OR MORE RECEPTIONS

By Titans—A.J. Brown (10 rec.) at Indianapolis, 10/31/21 (W)

By Opponents—Cooper Kupp (11 rec.), at L.A. Rams, 11/7/21 (W)

REGULAR SEASON: THE LAST TIME THE TENNESSEE TITANS ...

RECEPTION OF 80 OR MORE YARDS

TennesseeTitans.com/Media

By Titans—A.J. Brown (91 yards) at Oakland,

By Opponents—Todd Gurley (80 yards), vs. Los Angeles Rams, 12/24/17 (L)

RECEPTION OF 50 OR MORE YARDS

By Titans-Marcus Johnson (50 yards) vs. New Orleans, 11/14/21 (W)

By Opponents-Laviska Shenault Jr. (58 yards), at Jacksonville, 10/10/21 (W)

THREE TOUCHDOWN RECEPTIONS

By Titans-Kenny Britt vs. Philadelphia, 10/24/10 (W)

By Opponents—Dayante Adams, at Green Bay. 12/27/20 (L)

TWO TOUCHDOWN RECEPTIONS

By Titans-A.J. Brown vs. Houston, 10/18/20

By Opponents-Kendrick Bourne, at New England, 11/28/21 (L)

COMBINED OFFENSIVE PERFORMANCES BY **TEAMMATES**

100-YARD RUSHER AND 100-YARD RECEIVER **IN A GAME**

By Titans—Derrick Henry (182 rush.) and Julio Jones (128 rec.) at Seattle, 9/19/21 (W)

By Opponents-AJ Dillon (124 rush.) and Davante Adams (142 rec.), at Green Bay, 12/27/20 (L)

By One Player (Opponent)—Todd Gurley (118 rush. and 158 receiving), vs. Los Angeles Rams, 12/24/17 (L)

100-YARD RUSHER, 100-YARD RECEIVER AND 300-YARD PASSER IN A GAME

By Titans-Derrick Henry (182 rush.), Julio Jones (128 rec.) and Ryan Tannehill (347 pass.) at Seattle, 9/19/21 (W)

By Opponents-Todd Gurley (118 rush. and 158 rec.) and Jared Goff (301 pass.), vs. Los Angeles Rams, 12/24/17 (L)

300-YARD PASSER AND 100-YARD RECEIVER IN

By Titans- Ryan Tannehill (323 pass.) and Nick Westbrook-Ikhine (107 rec.) vs. Houston, 11/21/21 (L)

By Opponents—Russell Wilson (343 pass.), Tyler Lockett (178 rec.), at Seattle, 9/19/21 (W)

100-YARD RUSHER AND 300-YARD PASSER IN A GAME

By Titans-Derrick Henry (182 rush.) and Rvan Tannehill (347 pass.) at Seattle, 9/19/21 (W)

By Opponents— Gardner Minshew II (339 pass.) and James Robinson (102 rush.), vs. Jacksonville, 9/20/20 (W)

TWO 100-YARD RUSHERS IN A GAME

By Titans-Dontrell Hilliard (131 yards) and D'Onta Foreman (109), at New England, 11/28/21 (L)

By Opponents—Arian Foster (115 vards) and Ben Tate (104 yards) vs. Houston, 10/23/11 (L)

TWO 100-YARD RECEIVERS IN A GAME

By Titans-Justin Hunter (109 yards) and Kendall Wright (103 yards) at Oakland, 11/24/13

By Opponents—Zach Ertz (112 rec.) and Alshon Jeffery (105 rec.), vs. Philadelphia, 9/30/18 (W)

INDIVIDUAL DEFENSE

INTERCEPTION RETURNED FOR TOUCHDOWN

By Titans- Kevin Byard (24 yards) at L.A. Rams, 11/7/21 (W)

By Opponents—Trumaine Johnson (31 yards), vs. New York Jets, 12/2/18 (W)

FUMBLE RETURNED FOR TOUCHDOWN

By Titans-Kevin Byard (30 yards) at Jacksonville, 10/10/21 (W)

By Opponents—Yannick Ngakoue (67 yards) vs. Jacksonville, 12/31/17 (W)

SAFETY SCORED

By Titans—Browns quarterback Baker Mayfield sacked in end zone by Cameron Wake, at Cleveland, 9/8/19 (W)

By Opponents-Ryan Tannehill sacked in end zone by Romeo Okwara vs. Detroit, 12/20/20

THREE INTERCEPTIONS

By Titans-Kevin Byard (3) at Cleveland, 10/22/17 (W)

By Opponents-Glover Quin (3) at Houston, 11/28/10 (L)

TWO INTERCEPTIONS

By Titans-Malcolm Butler (2) vs. Buffalo, 10/13/20 (W)

By Opponents-Desmond King (2), vs. Houston, 11/21/21 (L)

THREE SACKS

By Titans—Jeffery Simmons (3.0) at L.A. Rams, 11/7/21 (W)

By Opponents—Chandler Jones (5.0), vs. Arizona, 9/12/21 (L)

POSTSEASON: THE LAST TIME THE TENNESSEE TITANS ...

GAMES WON (PLAYOFFS)

WON BY SCORING IN THE LAST TWO MINUTES OF REGULATION

By Titans—Gary Anderson 46-yard field goal with 0:29 remaining, at Baltimore, 1/3/04 (W)

By Opponents-Matt Stover 43-yard field goal with 0:53 remaining, vs. Baltimore, 1/10/09 (L)

WON OVERTIME GAME

By Titans-Tennessee 34, vs. Pittsburgh 31,

By Opponents—at Buffalo 41, Houston 38,

WON BY 20 OR MORE POINTS

By Titans/Oilers—Never Happened

By Opponents—at New England 35, Tennessee 14, 1/13/18 (L)

WON BY SHUTOUT

By Titans/Oilers—Never Happened

By Opponents—Never Happened

TEAM SCORING (PLAYOFFS)

SCORED 50 POINTS

By Titans/Oilers—Never Happened

By Opponents—at Oakland 56. Houston 7. 12/21/69 (L)

SCORED 40 POINTS

By Titans/Oilers—Never Happened

By Opponents—at Oakland 41, Tennessee 24, 1/19/03 (L)

SCORED 20 POINTS IN A QUARTER

By Titans—Never in Titans era (since 1999)

By Oilers-21 points in second quarter, at Buffalo, 1/3/93 (L)

By Opponents-21 points in second quarter, at New England, 1/13/18 (L)

SCORED 30 POINTS IN A HALF

By Titans/Oilers—Never Happened

By Opponents-35 points in second half, at Buffalo, 1/3/93 (L)

SCORED TOUCHDOWNS ON OFFENSE, DEFENSE AND SPECIAL TEAMS

By Titans/Oilers—Never Happened

By Opponents—Never Happened

SCORED A TOUCHDOWN ON FIRST OFFENSIVE **POSSESSION**

By Titans—Anthony Firkser 12-yard pass from Ryan Tannehill, at New England, 1/4/20 (W)

By Opponents—Bethel Johnson 41-yard pass from Tom Brady, at New England, 1/10/04 (L)

TEAM YARDAGE TOTALS (PLAYOFFS)

500 TOTAL NET YARDS

By Titans/Oilers—Never Happened

By Opponents—at Baltimore (530 yards), 1/11/20 (W)

400 TOTAL NET YARDS

By Titans-vs. Pittsburgh (430 yards), 1/11/03

By Opponents—vs Baltimore (401 yards), 1/10/21 (L)

POSTSEASON: THE LAST TIME THE TENNESSEE TITANS ...

TEAM DEFENSE (PLAYOFFS)

HELD OPPONENT WITHOUT A TOUCHDOWN

TennesseeTitans.com/Media

By Titans—Never in Titans era (since 1999)

By Oilers-Houston 10, at San Diego 3, 12/24/61 (W)

By Opponents—at San Diego 17, Tennessee 6, 1/6/08 (L)

HELD OPPONENT TO 200 OR FEWER NET YARDS OF OFFENSE

By Titans—vs. Baltimore (134 net yards), 1/7/01

By Opponents-vs. Buffalo (194 net yards), 1/8/00 (W)

HELD OPPONENT TO 50 OR FEWER YARDS **RUSHING**

By Titans-vs. Baltimore (50 yards), 1/10/09 (L) By Opponents-vs. Kansas City (39 yards), 1/16/94 (L)

HELD OPPONENT TO 100 OR FEWER NET YARDS PASSING

By Titans-vs. Buffalo (97 net yards), 1/8/00 (W)

By Opponents—at Baltimore (83 net yards), 1/11/20 (W)

SEVEN OR MORE SACKS BY TEAM

By Titans/Oilers—Never Happened

By Opponents—at New England (8 sacks), 1/13/18 (L)

SPECIAL TEAMS (PLAYOFFS)

KICKOFF RETURNED FOR TOUCHDOWN

By Titans-Derrick Mason (80 yards) at Jacksonville, 1/23/00 (W)

By Opponents—Never Happened

RETURNED OPENING KICKOFF FOR TOUCHDOWN

By Titans/Oilers—Never Happened

By Opponents—Never Happened

PUNT RETURNED FOR TOUCHDOWN

By Titans/Oilers—Never Happened

By Opponents—Never Happened

FIELD GOAL BLOCKED

By Titans/Oilers—Never Happened

By Opponents-Richard Seymour at New England (Gary Anderson), 1/10/04 (L)

FIELD GOAL BLOCKED, RETURNED FOR TD

By Titans/Oilers—Never Happened

By Opponents—Anthony Mitchell (90 yards) vs. Baltimore (Al Del Greco's FG blocked by Keith Washington), 1/7/01 (L)

PUNT BLOCKED

By Titans-Chris Coleman vs. Baltimore (Kyle Richardson, twice), 1/7/01 (L)

By Opponents-Jerry Olsavsky vs. Pittsburgh (Greg Montgomery), 12/31/89 (L)

PUNT BLOCKED AND RETURNED FOR TD

By Titans/Oilers—Never Happened

By Opponents—Never Happened

FIVE FIELD GOALS

By Titans/Oilers—Never Happened

By Opponents—Never Happened

FOUR FIELD GOALS

By Titans—Al Del Greco at Indianapolis, 1/16/00 (W)

By Opponents-Gary Anderson (OT) vs. Pittsburgh, 12/31/89 (L)

THREE FIELD GOALS

By Titans-Al Del Greco (4) at Indianapolis, 1/16/00 (W)

By Opponents-Jeff Reed vs. Pittsburgh, 1/11/03 (W)

MISSED PAT (KICK)

By Titans/Oilers—Never Happened

By Opponents—David Treadwell (Wide Left) at Denver, 1/4/92 (L)

TWO-POINT CONVERSIONS (PLAYOFFS)

TWO-POINT CONVERSION MADE

By Titans/Oilers—Never Happened

By Opponents-Plaxico Burress (pass from Hines Ward) vs. Pittsburgh, 1/11/03 (W)

TWO-POINT CONVERSION FAILED

By Titans—at New England (run failed), 1/4/20

By Opponents—at Baltimore (pass failed), 1/11/20 (W)

INDIVIDUAL OFFENSIVE PERFORMANCES (PLAYOFFS)

INDIVIDUAL WITH 200 SCRIMMAGE YARDS

By Titans-Derrick Henry (202 yards) at Baltimore, 1/11/20 (W)

By Opponents—Never Happened

RUSHING TOUCHDOWN AND RECEIVING **TOUCHDOWN**

By Titans—Never in Titans era (since 1999)

By Oilers—Allen Pinkett at Cleveland, 12/24/88 (W)

By Opponents—James White at New England, 1/13/18 (L)

RUSHING TOUCHDOWN AND PASSING TOUCHDOWN

By Titans—Ryan Tannehill at Baltimore, 1/11/20 (W)

By Opponents-Patrick Mahomes at Kansas City, 1/19/20 (L)

INDIVIDUAL RUSHING (PLAYOFFS)

200 YARDS RUSHING

By Titans/Oilers—Never Happened

By Opponents—Never Happened

150 YARDS RUSHING

By Titans-Derrick Henry (195 yards) at Baltimore, 1/11/20 (W)

By Opponents—Paul Lowe (165 yards) vs. Los Angeles Chargers, 1/1/61 (W)

100 YARDS RUSHING

By Titans-Derrick Henry (195 yards) at Baltimore, 1/11/20 (W)

By Opponents—Lamar Jackson (136 yards), vs. Baltimore, 1/10/21 (L)

CONSECUTIVE 100-YARD RUSHING GAMES

By Titans—Derrick Henry at New England (182 yards), 1/4/20 (W), at Baltimore (195 yards), 1/11/20 (W)

30 OR MORE CARRIES

By Titans-Derrick Henry (30) at Baltimore, 1/11/20 (W)

By Opponents—Never Happened

RUSHING PLAY OF 80 OR MORE YARDS

By Titans/Oilers—Never Happened

By Opponents—Never Happened

RUSHING PLAY OF 50 OR MORE YARDS

By Titans-Derrick Henry (66 yards) at Baltimore, 1/11/20 (W)

By Opponents—Never Happened

THREE TOUCHDOWNS RUSHING

By Titans/Oilers—Never Happened

By Opponents—Never Happened

TWO TOUCHDOWNS RUSHING

By Titans-Steve McNair at Oakland, 1/19/03

By Opponents—Antowain Smith vs. Buffalo, 1/8/00 (W)

INDIVIDUAL PASSING (PLAYOFFS)

400 YARDS PASSING

By Titans/Oilers—Never Happened

By Opponents—Kurt Warner (414 yards) vs. St. Louis, 1/30/00 (L)

300 YARDS PASSING

By Titans-Steve McNair (338 yards) vs. Pittsburgh, 1/11/03 (W)

By Opponents-Lamar Jackson (365 yards), at Baltimore, 1/11/20 (W)

CONSECUTIVE 300-YARD PASSING GAMES Playoffs:

By Titans/Oilers—Never Happened

CHERN

POSTSEASON: THE LAST TIME THE TENNESSEE TITANS ...

FIVE TOUCHDOWN PASSES

TennesseeTitans.com/Media

By Titans/Oilers—Never Happened

By Opponents—Daryle Lamonica (6) at Oakland, 12/21/69 (L)

FOUR TOUCHDOWN PASSES

By Titans—Never in Titans era (since 1999)

By Oilers—Warren Moon at Buffalo, 1/3/93 (L)

By Opponents—Frank Reich at Buffalo, 1/3/93 (L)

50 OR MORE PASS ATTEMPTS

By Titans—Never in Titans era (since 1999)

By Oilers—Warren Moon (50 att) at Buffalo, 1/3/93 (L)

By Opponents—Lamar Jackson (59 att), at Baltimore, 1/11/20 (W)

40 OR MORE PASS ATTEMPTS

By Titans—Kerry Collins (42 att) vs. Baltimore, 1/10/09 (L)

By Opponents—Lamar Jackson (59 att), at Baltimore, 1/11/20 (W)

30 OR MORE COMPLETIONS

By Titans—Never in Titans era (since 1999)

By Oilers— Warren Moon (32 comp) vs. Kansas City, 1/16/94 (L)

By Opponents—Lamar Jackson (31 comp), at Baltimore, 1/11/20 (W)

NO SACKS ALLOWED

By Titans—at Baltimore, 1/3/04 (W)

By Opponents—at New England, 1/4/20 (W)

COMPLETION OF 80 OR MORE YARDS

By Titans/Oilers—Never Happened

By Opponents—Never Happened

COMPLETION OF 50 OR MORE YARDS

By Titans—Never in Titans era (since 1999)

By Oilers— Dan Pastorini (71 yards) at New England, 12/31/78 (L)

By Opponents—Patrick Mahomes (60 yards), at Kansas City, 1/19/20 (L)

INDIVIDUAL RECEIVING (PLAYOFFS)

200 YARDS RECEIVING

By Titans/Oilers—Never Happened

By Opponents—Never Happened

150 YARDS RECEIVING

By Titans/Oilers—Never Happened

By Opponents—Isaac Bruce (162 yards) vs. St. Louis, 1/30/00 (L)

100 YARDS RECEIVING

By Titans—Justin Gage (135 yards) vs. Baltimore, 1/10/09 (L)

By Opponents—Marquise Brown (109 yards), vs. Baltimore, 1/10/21 (L)

CONSECUTIVE 100-YARD RECEIVING GAMES

By Titans—Never in Titans era (since 1999)

By Oilers—Ernest Givins at Denver (111 yards), 1/4/92 (L), at Buffalo (117 yards), 1/3/93 (L)

10 OR MORE RECEPTIONS

By Titans—Justin Gage (11 rec.) vs. Baltimore, 1/10/09 (L)

By Opponents—Danny Amendola (11 rec.) at New England, 1/13/18 (L)

RECEPTION OF 80 OR MORE YARDS

By Titans/Oilers—Never Happened

By Opponents—Never Happened

RECEPTION OF 50 OR MORE YARDS

By Titans—Never in Titans era (since 1999)

By Oilers— Ken Burrough (71 yards) at New England, 12/31/78 (L)

By Opponents—Sammy Watkins (60 yards), at Kansas City, 1/19/20 (L)

THREE TOUCHDOWN RECEPTIONS

By Titans/Oilers—Never Happened

By Opponents—Andre Reed at Buffalo, 1/3/93 (L)

TWO TOUCHDOWN RECEPTIONS

By Titans/Oilers—Corey Davis at New England, 1/13/18 (L)

By Opponents—Tyreek Hill, at Kansas City, 1/19/20 (L)

COMBINED OFFENSIVE PERFORMANCES BY TEAMMATES (PLAYOFFS)

100-YARD RUSHER AND 100-YARD RECEIVER IN A GAME

By Titans/Oilers—Never Happened

By Opponents—Lamar Jackson (136 rush.) and Marquise Brown (109 rec.), vs. Baltimore, 1/10/21 (L)

100-YARD RUSHER, 100-YARD RECEIVER AND 300-YARD PASSER IN A GAME

By Titans/Oilers—Never Happened

By Opponents—Lamar Jackson (143 rush.), Lamar Jackson (365 pass.) and Marquis Brown (126 rec.), at Baltimore, 1/11/20 (W)

300-YARD PASSER AND 100-YARD RECEIVER IN A GAME

By Titans—Steve McNair (338 pass.) and Frank Wycheck (123 rec.) vs. Pittsburgh, 1/11/03 (W)

By Opponents—Lamar Jackson (365 pass.) and Marquis Brown (126 rec.), at Baltimore, 1/11/20 (W)

100-YARD RUSHER AND 300-YARD PASSER IN A GAME

By Titans/Oilers—Never Happened

By Opponents—Lamar Jackson (143 rush. and 365 pass.), at Baltimore, 1/11/20 (W)

TWO 100-YARD RUSHERS IN A GAME

By Titans/Oilers—Never Happened

By Opponents—Hewritt Dixon (144 yards) and Pete Banaszak (116 yards) at Oakland, 12/31/67 (L)

TWO 100-YARD RECEIVERS IN A GAME

By Titans—Never in Titans era (since 1999)

By Oilers—Mike Barber (112 yards) and Ken Burrough (103 yards) at Miami, 12/24/78 (W)

By Opponents—Chris Chambers (121 yards) and Vincent Jackson (114 yards) at San Diego, 1/6/08 (L)

INDIVIDUAL DEFENSE (PLAYOFFS)

INTERCEPTION RETURNED FOR TOUCHDOWN

By Titans—Logan Ryan (9 yards) at New England, 1/4/20 (W)

By Opponents—Will Demps (56 yards), at Baltimore, 1/3/04 (W)

FUMBLE RETURNED FOR TOUCHDOWN

By Titans/Oilers—Never Happened

By Opponents—Never Happened

SAFETY SCORED

By Titans—Josh Evans and Jason Fisk (sacked Mark Brunell), at Jacksonville, 1/23/00 (W)

By Opponents— Dan Pastorini ran out of the End Zone, at Miami, 12/24/78 (W)

THREE INTERCEPTIONS

By Titans—Never in Titans era (since 1999)

By Oilers—Vernon Perry (4*) at San Diego, 12/29/79 (W)

By Opponents—Never Happened

TWO INTERCEPTIONS

By Titans—Never in Titans era (since 1999)

By Oilers—Bubba McDowell vs. N.Y. Jets, 12/29/91 (W)

By Opponents—Johnny Robinson vs. Dallas Texans, 12/23/62 (L)

THREE SACKS

By Titans—Never in Titans era (since 1999)

By Oilers—Andy Dorris vs. Denver, 12/23/79 (W)

By Opponents—Willie McGinest at New England, 1/10/04 (L)



LAST TIME IN A SEASON THE TITANS ...

TEAM OFFENSE

Ranked 1st in Overall Offense — 1990

Ranked 1st in Rushing Offense — 1967 (AFL)

Ranked 1st in Passing Offense — 1992

TEAM DEFENSE

Ranked 1st in Overall Defense — 2000

Ranked 1st in Rushing Defense — 2003

Ranked 1st in Passing Defense — 2000

GAMES WON (REGULAR SEASON)

10 Wins — 2020 (11-5)

11 Wins — 2020 (11-5)

12 Wins — 2008 (13-3) **13 Wins** — 2008 (13-3)

ADVANCED IN PLAYOFFS

Wild Card Round — 2020

Divisional Round — 2019

Conference Championship — 2019

Super Bowl — 1999

RUSHING

1,000 Yards — Derrick Henry (2,027), 2020

1,500 Yards — Derrick Henry (2,027), 2020

2,000 Yards — **Derrick Henry** (2,027), 2020

300 Attempts — Derrick Henry (378), 2020 **400 Attempts** — Eddie George (403), 2000

10 Touchdowns — Derrick Henry (10), 2021

15 Touchdowns — Derrick Henry (17), 2020

PASSING

3,000 Yards — Ryan Tannehill (3,118), 2021

3,500 Yards — Ryan Tannehill (3,819), 2020

4,000 Yards — Warren Moon (4,690), 1991

400 Attempts — Ryan Tannehill (452), 2021

500 Attempts — Matt Hasselbeck (518), 2011

600 Attempts — Warren Moon (655), 1991

20 Touchdowns — Ryan Tannehill (33), 2020

30 Touchdowns — Ryan Tannehill (33), 2020

90.0 Passer Rating — Ryan Tannehill (106.5), 2020

100.0 Passer Rating — Ryan Tannehill (106.5), 2020

RECEIVING

80 Receptions — Delanie Walker (94), 2015

90 Receptions — Delanie Walker (94), 2015

100 Receptions — Haywood Jeffires (100), 1991

1,000 Yards — **A.J. Brown** (1,075), 2020

1,500 Yards — Charlie Hennigan (1,546), 1964

10 Touchdowns — A.J. Brown (11), 2020

15 Touchdowns — Bill Groman (17), 1961

SCORING

100 Points — Derrick Henry (104), Stephen Gostkowski (100), 2020

110 Points — Ryan Succop (136), 2017

120 Points — Ryan Succop (136), 2017

130 Points — Ryan Succop (136), 2017

30 Field Goals — Ryan Succop (35), 2017

35 Field Goals — Ryan Succop (35), 2017

10 Touchdowns — Derrick Henry (10), 2021

15 Touchdowns — Derrick Henry (17), 2020

DEFENSE

7 Interceptions — Kevin Byard (8), 2017

8 Interceptions — Kevin Byard (8), 2017

9 Interceptions — Mike Reinfeldt (12), 1979

10 Interceptions — Mike Reinfeldt (12), 1979

10 Sacks — Harold Landry III (11), 2021

12 Sacks — Jason Babin (12.5), 2010 **14 Sacks** — Jevon Kearse (14.5), 1999

150 Tackles — Wesley Woodyard (172), 2017

175 Tackles — Keith Bulluck (180), 2002

200 Tackles — Gregg Bingham (212), 1980

TITANS RECORDS AT A GLANCE

Team record holders in major statistical categories

SCORING

Points (Game) — 30 by Billy Cannon (5 TDs) at N.Y. Titans, 12/10/61

Points (Season) — 136 by Al Del Greco, 1998; by Ryan Succop, 2017

Points (Career) — 1,060 by Al Del Greco, 1991-00

Touchdowns (Game) — 5 by Billy Cannon at N.Y. Titans, 12/10/61

Touchdowns (Season) — 19 by Earl Campbell, 1979

Touchdowns (Career) — 74 by Eddie George, 1996-03

Field Goals (Game) — 8 by Rob Bironas at Hou., 10/21/07 Field Goals (Season) — 36 by Al Del Greco, 1998

Field Goals (Career) — 246 by Al Del Greco, 1991-00

RUSHING

Rushing Yards (Game) — 250 by Derrick Henry at Hou., 1/3/21

Rushing Yards (Season) — 2,027 by Derrick Henry, 2020

Rushing Yards (Career) — 10,009 by Eddie George, 1996-03

Rushing Touchdowns (Game) — 4 by Earl Campbell vs. Mia., 11/20/78;

Lorenzo White vs. Cle., 12/9/90; Derrick Henry vs. Jax, 12/6/18

Rushing Touchdowns (Season) — 19 by Earl Campbell, 1979

Rushing Touchdowns (Career) — 73 by Earl Campbell, 1978-84

PASSING

Passing Yards (Game) — 527 by Warren Moon at K.C., 12/16/90

Passing Yards (Season) — 4,690 by Warren Moon, 1991

Passing Yards (Career) — 33,685 by Warren Moon, 1984-93

Passing Touchdowns (Game) — 7 by George Blanda vs. N.Y. Titans,

11/19/61

Passing Touchdowns (Season) — 36 by George Blanda, 1961

Passing Touchdowns (Career) — 196 by Warren Moon, 1984-93

Passer Rating (Game) — 158.3 by Chris Chandler at Cin., 9/24/95

Passer Rating (Season) — 117.5 by Ryan Tannehill, 2019

Passer Rating (Career) — 90.5 by Marcus Mariota, 2015-19

RECEIVING

Receptions (Game) — 13 (three times, last by Drew Bennett at Oak., (12/19/04)

Receptions (Season) — 101 by Charlie Hennigan, 1964

Receptions (Career) — 542 by Ernest Givins, 1986-94

Receiving Yards (Game) — 272 by Charlie Hennigan at Bos., 10/13/61

Receiving Yards (Season) — 1,746 by Charlie Hennigan, 1961

Receiving Yards (Career) — 7,935 by Ernest Givins, 1986-94 Receiving Touchdowns (Game) — 3 (17 times, last by Kenny Britt vs.

Phi., 10/24/10)

Receiving Touchdowns (Season) — 17 by Bill Groman, 1961

Receiving Touchdowns (Career) — 51 by Charlie Hennigan, 1960-66

PUNTING

Punts (Game) — 11 (twice by Rich Camarillo, last at Pit., 12/3/95)

Punts (Season) — 96 by Rich Camarillo, 1994

Punts (Career) — 910 by Brett Kern, 2009-21

PUNT RETURNS

Punt Return Yards (Game) — 160 by Darius Reynaud vs. Jax., 12/30/12 Punt Return Average (Season) — 15.4 by Billy Johnson, 1977

Punt Return Average (Career) — 13.2 by Billy Johnson, 1974-80

KICKOFF RETURNS

Kickoff Return Yards (Game) — 240 by Bobby Jancik at Oak.,

Kickoff Return Average (Season) — 31.7 by Darius Jennings, 2018 Kickoff Return Average (Career) — 26.5 by Bobby Jancik, 1962-67

INTERCEPTIONS

Interceptions (Game) — 3 (nine times, last by Kevin Byard at Cle., 10/22/17)

Interceptions (Season) — 12 by Freddy Glick, 1963; by Mike Reinfeldt, 1979

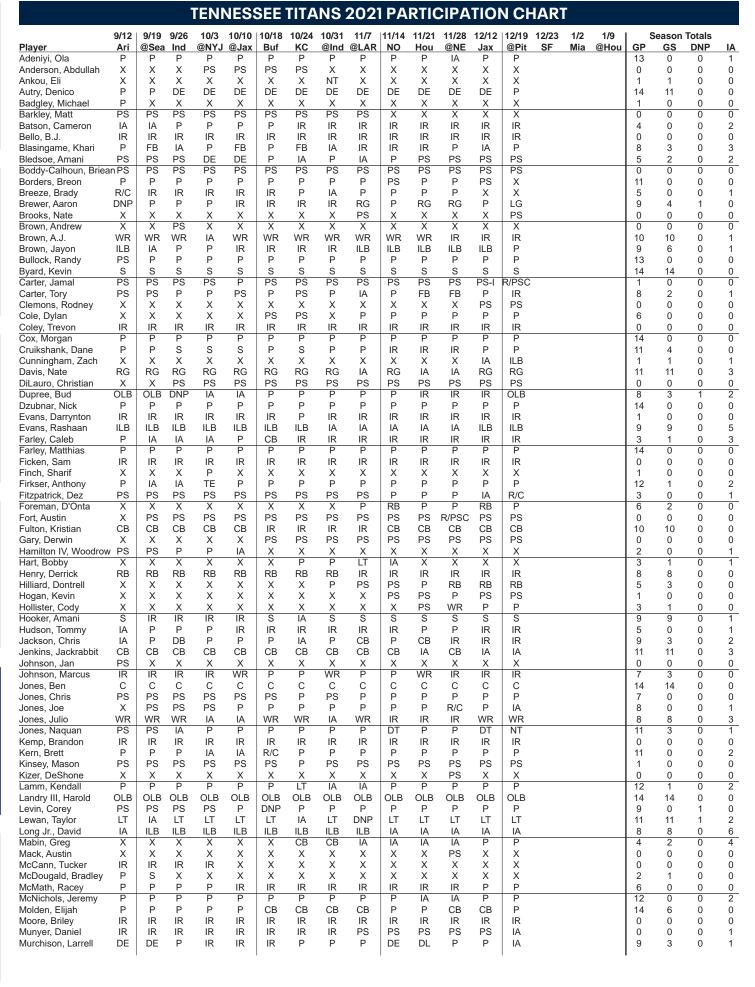
Interceptions (Career) — 45 by Jim Norton, 1960-68

Sacks (Game) — 4 (five times, last by William Fuller vs. Pit., 11/28/93) Sacks (Season) — 17 by Elvin Bethea, 1973

Sacks (Career) — 105 by Elvin Bethea, 1968-83

SACKS

📆 TennesseeTitans.com/Media



DILLON RADUNZ, fourth-round choice WR DEZ FITZPATRICK, sixth-

VACCARO

TENNESSEE TITANS 2021 PARTICIPATION CHART																					
	9/12	9/19	9/26	10/3	10/10	10/18	10/24	10/31	11/7	11/14	11/21	11/28			12/23	1/2	1/9	_		Totals	
Player Murroy limmy	Ari X	@Sea X	Ind X	@NYJ X	@Jax X	Buf PS	KC PS	<u>@ina</u> X	@LAR X	NO X	Hou X	@NE X	Jax X	@Pit	SF	Mia	@Hou	GP	GS 0	DNP 0	IA 0
Murray, Jimmy Peko, Kyle	X	X	X	X	X	PS	PS PS	PS	PS	P	P	NT	P	DT				5	2	0	0
Peterson, Adrian	X	X	X	X	X	X	X	X	RB	P	RB	X	Х	X				3	2	0	0
Pruitt, MyCole	ΤĒ	P	P	ΤĒ	P	P	P	ΤĒ	TE	TE	TE	P	P	TE				14	7	0	0
Quessenberry, David	RT	RT	RT	RT	RT	RT	RT	RT	RT	RT	RT	RT	RT	RT				14	14	0	0
Radunz, Dillon	IA	P	IA	IA	P	P	P	P	P	IA	P	P	IA	P				9	0	0	5
Reid. Caraun	X	X	X	X	P	PS	PS	PS	X	X	X	X	X	X				1	0	0	0
Reynolds, Josh	ΙÀ	P	ΙA	P	P	IA	P	Р	ΙÂ	X	X	X	X	X				5	0	0	4
Rice, Monty	P	P	P	P	P	IA	ΙA	ILB	P	ILB	ILB	ILB	IR	IR				10	4	0	2
Roberson, Derick	P	İΑ	İΑ	iR	iR	IR	IR	IR	IR	IR	P	P	P	P				5	0	0	2
Rogers, Chester	P	P	P	P	P	WR	IA	P	P	P	P	P	P	P				13	1	0	1
Roos, Jordan	PS	PS	PS	PS	PS	PS	PS	PS	PS	PS	PS	PS	PS	PS				0	0	0	0
Rowland, Chris	Х	X	Х	X	X	X	X	X	X	PS	PS	X	X	X				ő	0	0	0
Rush, Anthony	P	P	X	X	X	X	X	X	X	X	X	X	X	X				2	0	0	0
Saffold III, Rodger	ĹĠ	LG	LG	LG	LG	LG	LG	LG	LG	LG	LG	LG	LG	IA				13	13	0	1
Sambrailo, Ty	P	LT	P	P	IA	X	X	X	X	X	X	X	X	X				4	1	0	1
Santoso, Ryan	X	PS	X	X	X	X	X	X	X	X	X	X	X	X				0	0	0	0
Sargent, Mekhi	Р	Р	Р	IA	IA	IA	X	PS	X	Х	X	X	X	X				3	0	0	3
Scott, Niles	X	X	X	X	X	X	X	X	PS	PS	PS	X	X	X				0	0	0	0
Simon, John	X	X	X	X	Р	IA	IA	IA	X	X	X	Р	X	X				2	0	0	3
Simmons, Jeffery	DT	DT	DT	DT	DT	DT	DT	DT	DT	DT	DT	DT	DT	DT				14	14	0	0
Skipper, Tuzar	X	X	X	X	X	X	X	X	X	X	X	X	PS	PS				0	0	0	0
Skrine, Buster	X	X	X	X	X	X	X	X	X	X	X	Р	CB	CB				3	2	0	0
Smith, Rodney	X	X	X	X	X	X	X	X	X	X	X	PS	X	X				0	0	0	0
Strong, Kevin	X	X	X	X	X	X	X	X	X	X	X	Р	Р	P				3	0	0	0
Swaim, Geoff	TE	TE	TE	TE	TE	TE	TE	TE	TE	TE	IA	TE	TE	TE				13	13	0	1
Tannehill, Ryan	QB	QB	QB	QB	QB	QB	QB	QB	QB	QB	QB	QB	QB	QB				14	14	0	0
Tart, Teair	NT	NT	NT	NT	NT	NT	NT	IA	NT	IA	DT	IA	IA	IA				9	9	0	5
Tate, Golden	X	X	X	X	X	X	X	X	X	X	X	PS	PS	PS				0	0	0	0
Townsend, Johnny	Х	Х	Х	Р	Р	P	Х	Х	Х	X	Х	Х	Х	X				3	0	0	0
Weaver, Rashad	IA	Р	Р	IR	IR	IR	IR	IR	IR	IR	IR	IR	IR	IR				2	0	0	1
Westbrook-Ikhine, Nic		Р	WR	WR	IA	P	Р	Р	Р	WR	Р	WR	WR	WR				13	6	0	1
Wilkins, Jordan	X	X	X	X	X	X	X	X	X	X	X	X	PS	PS				0	0	0	0
Williamson, Avery	X	X	X	X	X	DNP	Р	Ρ	X	X	X	X	X	X				2	0	1	0
Woodside, Logan	DNP	DNP	DNP	DNP	DNP	DNP	Р	Р	Р	DNP	DNP	R/C	Р	DNP				4	0	9	0

Starters indicated by position (QB, RB, ILB, etc.); P = played but did not start; DNP = active but did not play; IA = inactive for game; PS = practice squad; PS-I = practice squad injured; P/SUS = practice squad/suspended; X = not on roster; IR = injured reserve; SUS = reserve/suspended; NFI = non-football illness; PUP = physically unable to perform; R/O = reserve/opt-out; R/C = reserve/COVID-19; R/PSC=reserve/practice squad COVID-19

TENNESSEE TITANS 2021 TRANSACTIONS

January 2	Activated P BRETT KERN from reserve/COVID-19; activated K SAM SLOMAN from the practice squad to the active roster standard	March 16	Terminated vested veterans CB ADOREE' JACKSON and T DENNIS KELLY			
	elevation; activated OLB BROOKS REED from the practice squad to the active roster COVID-19 replacement	March 17	Traded T ISAIAH WILSON and a 2022 seventh-round selection to the Miami Dolphins for their 2021 seventh-round selection; signed free			
January 3	Placed DT TEAIR TART on reserve/COVID-19		agent TE ANTHONY FIRKSER			
January 6	Released WR RASHARD DAVIS from the practice squad; signed WR MARCUS JOHNSON to the practice squad; restored OLB TUZAR SKIPPER to the practice from practice squad injured	March 19	Signed unrestricted free agents DL DENICO AUTRY, LS MORGAN COX, OLB BUD DUPREE and T KENDALL LAMM; signed free agent CB JANORIS JENKINS			
January 7	Activated K STEPHEN GOSTKOWSKI from reserve/COVID-19; placed G/C AARON BREWER on reserve/COVID-19	March 22	Signed unrestricted free agents CB KEVIN JOHNSON and T TY SAMBRAILO			
January 11	Signed T PAUL ADAMS, WR RASHARD DAVIS, TE PARKER HESSE, WR CODY HOLLISTER, TE TOMMY HUDSON, LB JAN JOHNSON, T BRANDON KEMP, QB DeSHONE KIZER, K TUCKER McCANN, C	March 23	Signed unrestricted free agents LB JAYON BROWN, WR JOSH REYNOLDS and TE GEOFF SWAIM; signed free agent OLB OLA ADENIYI			
	DANIEL MUNYER, OLB NATE ORCHARD, LS MATT ORZECH, WR	March 30	Signed unrestricted free agent S MATTHIAS FARLEY			
	CHESTER ROGERS and OLB TUZAR SKIPPER to future contracts	April 7	Hired JIM SCHWARTZ as senior defensive assistant			
January 13	Signed TE JARED PINKNEY to a future contract	April 23	Signed free agents LB B.J. BELLO, DT WOODROW HAMILTON IV,			
January 14	Signed LB DAVIN BELLAMY and DT DAYLON MACK to future contracts		DT BRUCE HECTOR and CB CHRIS JONES			
January 15	Offensive coordinator ARTHUR SMITH is named head coach of the Atlanta Falcons	April 29	Claimed OL ELIJAH NKANSAH off waivers from the Indianapolis Colts; drafted CB CALEB FARLEY (first round, 22nd overall)			
January 18	Activated G/C AARON BREWER and DT TEAIR TART from reserve/ COVID-19	April 30	Drafted OL DILLON RADUNZ (second round, 53rd overall), LB MONTY RICE (third round, 92nd overall) and CB ELIJAH MOLDEN (third round, 100th overall)			
January 21	Signed WR MASON KINSEY to a future contract	May 1	Drafted WR DEZ FITZPATRICK (fourth round, 109th overall), OLB			
January 29	Elevated SHANE BOWEN to defensive coordinator, TODD DOWNING to offensive coordinator, RYAN CROW to outside linebackers coach, MATT EDWARDS to assistant special teams coach, ZAK KUHR to	,	RASHAD WEAVER (fourth round, 135th overall), WR RACEY McMATH (sixth round, 205th overall), S BRADY BREEZE (sixth round, 215th overall)			
	inside linebackers assistant and LUKE STECKEL to tight ends coach;	May 4	Signed free agent WR FRED BROWN			
February 1	hired KENECHI UDEZE as defensive line assistant Signed DB MAURICE SMITH to a future contract	May 6	Waived CB KAREEM ORR; signed free agents RB BRIAN HILL, CB GREG MABIN and LB JUSTIN MARCH-LILLARD			
February 11	Hired ERIK FRAZIER as offensive skill assistant and JASON HOUGHTALING as offensive line assistant	May 10	Terminated vested veteran OLB NATE ORCHARD; waived TE PARKER HESSE and LS MATT ORZECH			
February 25	Terminated vested veterans WR ADAM HUMPHRIES and CB CHRIS	May 11	Signed free agent CB QUENTON MEEKS			
	MILTON; waived CB BREON BORDERS; signed free agent DT JULLIAN TAYLOR	May 14	Signed the following undrafted free agents: G/C COLE BANWART, FB TORY CARTER. TE MILLER FORRISTALL. K BLAKE HAUBEIL. OL			
March 1	Signed free agent CB BREON BORDERS		CHANDON HERRING, DT NAQUAN JONES, TE BRILEY MOORE,			
March 9	Signed free agent WR MARCUS JOHNSON		OLB JUSTUS REED, RB MEKHI SARGENT and P JAMES SMITH;			
March 10	Terminated vested veterans CB MALCOLM BUTLER and S KENNY		signed first-round choice CB CALEB FARLEY, second-round choice T			

August 20

August 23

August 24

TennesseeTitans.com/Media

TENNESSEE TITANS

	round choice WR RACEY McMATH and sixth-round choice S BRADY BREEZE	
May 17	Waived WR RASHARD DAVIS; waived non-football injury LB DAVIN BELLAMY; signed free agent WR KALIJA LIPSCOMB	١,
May 26	Signed free agent T CHRISTIAN DILAURO	
June 3	Waived DT DAYLON MACK; waived DT JULLIAN TAYLOR with injury waiver; signed free agents DT TREVON COLEY and DT ABRY JONES	
June 4	Waived injured T ANTHONY McKINNEY ; placed CB KEVIN JOHNSON on reserve/retired; signed free agent G ADAM COON	
June 8	Waived T ANTHONY McKINNEY from reserve/injured with an injury settlement	ľ
June 9	Traded a second-round pick in the 2022 NFL Draft and a conditional fourth-round pick in the 2023 NFL Draft to the Atlanta Falcons for WR JULIO JONES and a sixth-round draft pick in the 2023 NFL Draft	
June 10	Signed fourth-round choice OLB RASHAD WEAVER	١.
June 17	Waived OLB JUSTUS REED; signed free agent CB KEVIN PETERSON	
July 23	Signed third-round choice CB ELIJAH MOLDEN	
July 24	Signed third-round choice LB MONTY RICE; placed DT ABRY JONES on reserve/retired; placed G/C AARON BREWER and CB CALEB FARLEY on non-football injury; placed OLB BUD DUPREE, RB JEREMY McNICHOLS and T TY SAMBRAILO on physically unable to perform	,
July 25	Waived OLB TUZAR SKIPPER; signed free agent OLB JOHN SIMON	
July 26	Waived DT BRUCE HECTOR; signed free agents DT KYLE PEKO and DT ANTHONY RUSH	١.
July 28	Placed CB CHRIS JONES on reserve/COVID-19; signed free agent CB BRIEAN BODDY-CALHOUN	
July 29	Placed OLB BUD DUPREE on reserve/COVID-19	
July 30	Waived injured OL ELIJAH NKANSAH; signed free agents C PATRICK MORRIS and C SPENCER PULLEY	
July 31	Activated OLB BUD DUPREE from reserve/COVID-19; placed T BRANDON KEMP on injured reserve; waived CB QUENTON MEEKS; signed free agent TE LUKE STOCKER	
August 1	Waived K BLAKE HAUBEIL; claimed K SAM FICKEN off waivers from the N.Y. Jets; placed TE BRILEY MOORE on injured reserve	
August 2	Moved RB JEREMY McNICHOLS and T TY SAMBRAILO from physically unable to perform to the active roster; moved CB CALEB FARLEY from non-football injury to the active roster	
August 3	Waived OL ELIJAH NKANSAH from reserve/injured with an injury settlement	
August 5	Terminated vested veteran QB DeSHONE KIZER; placed CB GREG MABIN and C SPENCER PULLEY on injured reserve; signed free agents QB MATT BARKLEY, TE DONNIE ERNSBERGER, T BRENT QVALE and G ROSS REYNOLDS	;
August 6	Moved OLB BUD DUPREE from physically unable to perform to the active roster; waived C PATRICK MORRIS; activated CB CHRIS JONES from reserve/COVID-19	:
August 7	Placed WR CODY HOLLISTER on injured reserve; signed free agent G JORDAN ROOS	
August 10	Waived injured TE DONNIE ERNSBERGER; terminated vested veterans CB GREG MABIN and C SPENCER PULLEY from reserve/ injured with injury settlements	
August 11	Signed free agent TE GABE HOLMES	ľ
August 12	Waived injured G ADAM COON; waived WR KALIJA LIPSCOMB; signed free agents S REGGIE FLOYD and S TEDRIC THOMPSON	
August 14	Waived TE DONNIE ERNSBERGER from reserve/injured with an injury settlement	
August 15	Terminated vested veteran TE GABE HOLMES; placed LB B.J. BELLO on injured reserve; signed free agent TE DEON YELDER	
August 16	Waived S REGGIE FLOYD, P JAMES SMITH and TE DEON YELDER; waived injured DB MAURICE SMITH; placed CB KEVIN PETERSON on injured reserve; signed free agents S CLAYTON GEATHERS and S BRADLEY McDOUGALD	
August 17	Signed free agent LB NICK DZUBNAR; waived T PAUL ADAMS; placed DT TREVON COLEY and S TEDRIC THOMPSON on injured reserve; waived WR CODY HOLLISTER from reserve/injured with an injury settlement	:
August 18	Signed free agent S JAMAL CARTER	
August 19	Placed T BRENT QVALE on injured reserve; signed free agent T PAUL ADAMS	1

Waived G ADAM COON from reserve/injured with an injury settlement;

terminated vested veteran S TEDRIC THOMPSON from reserve/

Placed DT ANTHONY RUSH on reserve/COVID-19; waived injured

T PAUL ADAMS, K TUCKER McCANN and G ROSS REYNOLDS;

claimed DL FREEDOM AKINMOLADUN off waivers from the Cincinnati

Placed LB NICK DZUBNAR and RB JEREMY McNICHOLS on

reserve/COVID-19; terminated vested veteran CB KEVIN PETERSON

injured with an injury settlement

from injured reserve

202	1 TRAN	ISACTIONS
Aug	gust 25	Placed OLB HAROLD LANDRY III on reserve/COVID-19; claimed OL DERWIN GRAY off waivers from the Jacksonville Jaguars; waived DB MAURICE SMITH from reserve/injured with an injury settlement
Aug	gust 26	Placed LB JUSTIN MARCH-LILLARD, TE GEOFF SWAIM and QB RYAN TANNEHILL on reserve/COVID-19; moved G/C AARON BREWER from non-football injury to the active roster; signed free agents DB NATE BROOKS, RB JAVIAN HAWKINS and LB CASSH MALUIA; placed DT KYLE PEKO on injured reserve
Aug	gust 27	Activated DT ANTHONY RUSH from reserve/COVID-19
Aug	gust 28	Placed WR RACEY McMATH on reserve/COVID-19; waived T PAUL ADAMS from reserve/injured with an injury settlement
Aug	gust 29	Terminated vested veterans S CLAYTON GEATHERS and OLB JOHN SIMON; waived DL FREEDOM AKINMOLADUN, DB NATE BROOKS and LB CASSH MALUIA; placed RB BRIAN HILL on injured reserve; placed C BEN JONES on reserve/COVID-19
Aug	gust 30	Placed G NATE DAVIS on reserve/COVID-19; waived injured OL CHANDON HERRING ; waived G ROSS REYNOLDS from reserve/injured with an injury settlement; terminated vested veteran T BRENT QVALE from reserve/injured with an injury settlement
Aug	gust 31	Terminated vested veterans CB BRIEAN BODDY-CALHOUN, S JAMAL CARTER and DL WOODROW HAMILTON IV; waived G/C COLE BANWART, WR FRED BROWN, FB TORY CARTER, T CHRISTIAN DILAURO, WR DEZ FITZPATRICK, TE MILLER FORRISTALL, OL DERWIN GRAY, RB JAVIAN HAWKINS, LB JAN JOHNSON, DT NAQUAN JONES, WR MASON KINSEY, TE JARED PINKNEY, OLB WYATT RAY and G JORDAN ROOS
Sep	otember 1	Terminated vested veteran QB MATT BARKLEY; claimed C/G COREY LEVIN off waivers from the N.Y. Jets; signed CB BRIEAN BODDY-CALHOUN, S JAMAL CARTER, FB TORY CARTER, T CHRISTIAN DILAURO, WR DEZ FITZPATRICK, TE MILLER FORRISTALL, OL DERWIN GRAY, DL WOODROW HAMILTON IV, LB JAN JOHNSON, DT NAQUAN JONES, WR MASON KINSEY and G JORDAN ROOS to the practice squad; placed G/C COLE BANWART on reserve/COVID-19
Sep	otember 2	Terminated vested veteran TE LUKE STOCKER; placed RB DARRYNTON EVANS, WR MARCUS JOHNSON and C DANIEL MUNYER on injured reserve; signed QB MATT BARKLEY and DE AMANI BLEDSOE to the practice squad; terminated vested veteran RB BRIAN HILL from reserve/injured with an injury settlement; activated LB NICK DZUBNAR from reserve/COVID-19
Sep	otember 3	Placed S BRADY BREEZE on injured reserve; activated OLB HAROLD LANDRY III and WR RACEY McMATH from reserve/COVID-19; released TE MILLER FORRISTALL from the practice squad; signed TE MYCOLE PRUITT to the practice squad

Page 112

September 3	Placed S BRADY BREEZE on injured reserve; activated OLB HAROLD						
	LANDRY III and WR RACEY McMATH from reserve/COVID-19;						
	released TE MILLER FORRISTALL from the practice squad; signed TE						
	MYCOLE PRUITT to the practice squad						

Activated RB JEREMY McNICHOLS and QB RYAN TANNEHILL from September 4 reserve/COVID-19: terminated vested veteran DT KYLE PEKO from reserve/injured with an injury settlement

Waived CB CHRIS JONES and C/G COREY LEVIN; activated LB September 6 JUSTIN MARCH-LILLARD and TE GEOFF SWAIM from reserve/ COVID-19; terminated vested veteran LB JUSTIN MARCH-LILLARD

Terminated vested veteran S BRADLEY McDOUGALD; placed S September 7 BRADY BREEZE on reserve/COVID-19; waived OL CHANDON HERRING from reserve/injured with an injury settlement; released OL **DERWIN GRAY** from the practice squad

Activated G NATE DAVIS and C BEN JONES from reserve/COVID-19; September 8 signed CB CHRIS JONES, C/G COREY LEVIN and S BRADLEY McDOUGALD to the practice squad

Activated G/C COLE BANWART from reserve/COVID-19; waived G/C September 9 **COLE BANWART**

September 10 Released T CHRISTIAN DILAURO from the practice squad; signed K MICHAEL BADGLEY to the practice squad

September 11 Placed K SAM FICKEN on injured reserve; signed K MICHAEL BADGLEY from the practice squad to the active roster; activated S BRADLEY McDOUGALD and TE MYCOLE PRUITT from the practice squad to the active roster standard elevation; signed K RANDY **BULLOCK** to the practice squad

Waived K MICHAEL BADGLEY and TE TOMMY HUDSON; signed S September 13 BRADLEY McDOUGALD and TE MYCOLE PRUITT from the practice squad to the active roster; released LB JAN JOHNSON from the practice squad; signed T CHRISTIAN DILAURO and LB JOE JONES to the practice squad

September 14 Signed TE AUSTIN FORT to the practice squad

Placed S AMANI HOOKER on injured reserve; signed K RANDY September 15 BULLOCK from the practice squad to the active roster: signed TE TOMMY HUDSON to the practice squad

Activated S BRADY BREEZE from reserve/COVID-19 returning him September 16 back to injured reserve

September 17 Released T CHRISTIAN DILAURO from the practice squad; signed K RYAN SANTOSO to the practice squad

Activated TE TOMMY HUDSON from the practice squad to the active September 18 roster standard elevation

Released K RYAN SANTOSO from the practice squad; signed T September 20 CHRISTIAN DILAURO to the practice squad

🗑 TennesseeTitans.com/Media

waived OLB JOHN SIMON; placed FB KHART BLASINGAME of injured reserve; activated G/C AARON BREWER and LB JAYON BROWN from reserve/injured, designated for return; signed RB D'ONTA FOREMAN from the practice squad to the active roster; signed LB DYLAN COLE and C DANIEL MUNYER to the practice squad; activated LB DYLAN COLE and CB CHRIS JONES from the practice squad to the active roster standard elevation.

squad to the active roster standard elevation

A.J. BROWN and CB CHRIS JACKSON to return to practice

TENNESSEE TITANS 2021 TRANSACTIONS

	TENNESSEE TITANS 2	2021 TRAN	NSACTIONS
September 21	Terminated vested veteran S BRADLEY McDOUGALD; waived DT ANTHONY RUSH	November 9	Waived CB BREON BORDERS and WR JOSH REYNOLDS; released CB NATE BROOKS from the practice squad
September 22 September 24	Signed DT NAQUAN JONES from the practice squad to the active roster; signed DL ANDREW BROWN to the practice squad Signed TE TOMMY HUDSON from the practice squad to the active roster	November 10	Designated CB KRISTIAN FULTON to return to practice; signed CB CHRIS JONES from the practice squad to the active roster; practice squad QB MATT BARKLEY signed to the Carolina Panthers active roster; signed QB KEVIN HOGAN and WR CHRIS ROWLAND to the
September 25	Activated FB TORY CARTER and DT WOODROW HAMILTON IV from the practice squad to the active roster standard elevation	November 11	practice squad Signed CB BREON BORDERS to the practice squad
September 28	Placed OLB DERICK ROBERSON and OLB RASHAD WEAVER on injured reserve; released DL ANDREW BROWN from the practice squad; signed OLB SHARIF FINCH to the practice squad	November 13	Placed DB DANE CRUIKSHANK and WR JULIO JONES on injured reserve; activated CB KRISTIAN FULTON from reserve/injured, designated for return; signed WR DEZ FITZPATRICK from the practice squad to the active roster; activated LB DYLAN COLE and DT KYLE
September 29	Designated S BRADY BREEZE and WR MARCUS JOHNSON to return to practice; signed DE ABDULLAH ANDERSON to the practice	November 15	PEKO from the practice squad to the active roster standard elevation Waived DE AMANI BLEDSOE and T BOBBY HART
September 30	squad Signed free agent P JOHNNY TOWNSEND	November 16	Activated OLB DERICK ROBERSON from reserve/injured, designated
October 1	Placed DL LARRELL MURCHISON on injured reserve; signed DL WOODROW HAMILTON IV and OLB SHARIF FINCH from the practice squad to the active roster	November 17	for return; signed LB DYLAN COLE from the practice squad to the active roster; signed WR CODY HOLLISTER to the practice squad Signed DT KYLE PEKO from the practice squad to the active roster;
October 2	Activated DE AMANI BLEDSOE and FB TORY CARTER from the practice squad to the active roster standard elevation		signed DE AMANI BLEDSOE and T BOBBY HART to the practice squad; designated TE TOMMY HUDSON to return to practice
October 5	Signed OLB JOHN SIMON and DT CARAUN REID to the practice squad; waived K TUCKER McCANN from injured reserve	November 19 November 20	Practice squad T BOBBY HART signed to the Buffalo Bills active roster Placed OLB BUD DUPREE on injured reserve; activated TE TOMMY
October 6 October 8	Designated RB DARRYNTON EVANS to return to practice Placed G/C AARON BREWER, LB JAYON BROWN, TE TOMMY		HUDSON from reserve/injured, designated for return; activated CB BREON BORDERS and RB DONTRELL HILLIARD from the practice
October 8	HUDSON and WR RACEY McMATH on injured reserve; signed DE	N 00	squad to the active roster standard elevation
	AMANI BLEDSOE, LB JOE JONES and C/G COREY LEVIN from the	November 22 November 23	Placed LB JOE JONES on reserve/COVID-19 Waived RB ADRIAN PETERSON; placed CB CHRIS JACKSON and
October 9	practice squad to the active roster Waived OLB SHARIF FINCH; signed OLB JOHN SIMON from the practice squad to the active roster; Activated WR MARCUS JOHNSON from reserve/injured, designated for return; activated S JAMAL CARTER and DT CARAUN REID from the practice squad to the active roster standard elevation	November 25	WR MARCUS JOHNSON on injured reserve; signed RB DONTRELL HILLIARD from the practice squad to the active roster; signed free agents OLB JOHN SIMON and CB BUSTER SKRINE; released WR CHRIS ROWLAND and NT NILES SCOTT from the practice squad; signed WR AUSTIN MACK, RB RODNEY SMITH, DE KEVIN STRONG and WR GOLDEN TATE to the practice squad; designated FB KHARI
October 12	Terminated vested veteran DT WOODROW HAMILTON IV; placed T TY SAMBRAILO on reserve/retired; placed P BRETT KERN on		BLASINGAME to return to practice
	reserve/COVID-19; signed T DERWIN GRAY and C JIMMY MURRAY to the practice squad	November 24 November 26	Placed QB LOGAN WOODSIDE on reserve/COVID-19 Placed TE AUSTIN FORT on practice squad reserve/COVID-19; signed QB DeSHONE KIZER to the practice squad
October 13	Signed LB AVERY WILLIAMSON from the Denver Broncos practice squad; signed LB DYLAN COLE and DT KYLE PEKO to the practice squad; designated S AMANI HOOKER to return to practice	November 27	Placed WR A.J. BROWN on injured reserve; activated FB KHARI BLASINGAME from reserve/injured, designated for return; activated QB KEVIN HOGAN and DE KEVIN STRONG from the practice
October 18	Placed CB KRISTIAN FULTON on injured reserve; activated S AMANI HOOKER from reserve/injured, designated for return; activated FB TORY CARTER from the practice squad to the active roster COVID-19 replacement		squad to the active roster standard elevation; activated CB BREON BORDERS and WR CODY HOLLISTER from the practice squad to the active roster COVID-19 replacement
October 19	Placed WR CAMERON BATSON and CB CALEB FARLEY on injured reserve; waived P JOHNNY TOWNSEND; activated S BRADY BREEZE from reserve/injured, designated for return	November 29	Activated LB JOE JONES from reserve/COVID-19; placed S KEVIN BYARD on reserve/COVID-19; released QB DeSHONE KIZER from the practice squad
October 20	Signed T BOBBY HART from the Buffalo Bills practice squad; signed CB GREG MABIN from the Arizona Cardinals practice squad; designated DL LARRELL MURCHISON and C DANIEL MUNYER to	November 30 December 4	Placed LB MONTY RICE on injured reserve; released WR AUSTIN MACK from the practice squad Activated QB LOGAN WOODSIDE from reserve/COVID-19
	return to practice	December 6	Waived OLB JOHN SIMON; designated DB DANE CRUIKSHANK,
October 22 October 23	Activated P BRETT KERN from reserve/COVID-19 Waived RB MEKHI SARGENT; activated RB DARRYNTON EVANS and DL LARRELL MURCHISON from reserve/injured, designated for		WR JULIO JONES and WR RACEY McMATH to return to practice; signed OLB TUZAR SKIPPER to the practice squad; activated TE AUSTIN FORT from practice squad reserve/COVID-19
	return; activated CB CHRIS JONES and WR MASON KINSEY from the	December 7 December 8	Activated S KEVIN BYARD from reserve/COVID-19 Released RB RODNEY SMITH from the practice squad; placed S
October 26	practice squad to the active roster standard elevation Released DE ABDULLAH ANDERSON, LB DYLAN COLE and C JIMMY MURRAY from the practice squad; signed DT ELI ANKOU and		JAMAL CARTER on practice squad/injured; signed DB RODNEY CLEMONS and RB JORDAN WILKINS to the practice squad
October 27	RB MEKHI SARGENT to the practice squad Designated C/G AARON BREWER, LB JAYON BROWN and OLB DERICK ROBERSON to return to practice; signed RB DONTRELL	December 9 December 11	Claimed LB ZACH CUNNINGHAM off waivers from the Houston Texans Waived S BRADY BREEZE; placed TE TOMMY HUDSON on injured
0.1.00	HILLIARD to the practice squad		reserve; activated DB DANE CRUIKSHANK , WR JULIO JONES and WR RACEY McMATH from reserve/injured, designated for return;
October 29 October 30	Placed RB DARRYNTON EVANS on injured reserve Signed FB TORY CARTER from the practice squad to the active roster;		activated WR CODY HOLLISTER and DE KEVIN STRONG from the
October 30	activated DT ELI ANKOU and RB DONTRELL HILLIARD from the practice squad to the active roster; activated by the practice squad to the active roster standard elevation	December 13	practice squad to the active roster standard elevation Placed S JAMAL CARTER on practice squad reserve/COVID-19
November 1	Placed RB DERRICK HENRY on injured reserve; activated C DANIEL	December 14	Placed WR DEZ FITZPATRICK on reserve/COVID-19
November 2	MUNYER from reserve/injured, designated for return Terminated vested veteran LB AVERY WILLIAMSON; released DT	December 15	Designated OLB BUD DUPREE to return to practice; practice squad CB BREON BORDERS signed to the Arizona Cardinals active roster; signed CB NATE BROOKS to the practice squad
	ELI ANKOU, DT CARAUN REID and RB MEKHI SARGENT from the practice squad; signed CB NATE BROOKS, RB D'ONTA FOREMAN, RB ADRIAN PETERSON and NT NILES SCOTT to the practice squad	December 18	Placed FB TORY CARTER on injured reserve; activated OLB BUD DUPREE from reserve/injured, designated for return; activated WR
November 4	Waived C DANIEL MUNYER		CODY HOLLISTER and C DANIEL MUNYER from the practice squad to the active roster standard elevation; activated DE KEVIN STRONG
November 5	Signed RB ADRIAN PETERSON from the practice squad to the active roster	December 20	from the practice squad to the active roster COVID-19 replacement Placed CB ELIJAH MOLDEN on reserve/COVID-19; designated WR
November 6	Waived OLB JOHN SIMON; placed FB KHARI BLASINGAME on	December 20	A.J. BROWN and CB CHRIS JACKSON to return to practice

TENNESSEE TITANS UNOFFICIAL DEPTH CHART

OFFENSE

WR	2	Julio Jones	<u>81</u>	Racey McMath		
TE	87	Geoff Swaim	86	Anthony Firkser		
LT	77	Taylor Lewan	71	Kendall Lamm		
LG	76	Rodger Saffold III	62	Aaron Brewer		
С	60	Ben Jones	61	Corey Levin	62	Aaron Brewer
RG	64	Nate Davis	<u>75</u>	Dillon Radunz		
RT	72	David Quessenberry	71	Kendall Lamm		
WR	15	Nick Westbrook-Ikhine	80	Chester Rogers		
TE	85	MyCole Pruitt				
QB	17	Ryan Tannehill	5	Logan Woodside		
RB	7	D'Onta Foreman	28	Jeremy McNichols	40	Dontrell Hilliard
					45	Khari Blasingame (FB)

DEFENSE

DE	96	Denico Autry	91	Larrell Murchison		
NT	93	Teair Tart	90	Naquan Jones		
DT	98	Jeffery Simmons	95	Kyle Peko		
OLB	48	Bud Dupree	92	Ola Adeniyi	42	Joe Jones
ILB	51	David Long Jr.	55	Jayon Brown	49	Nick Dzubnar
ILB	54	Rashaan Evans	41	Zach Cunningham	53	Dylan Cole
OLB	58	Harold Landry III	50	Derick Roberson		
СВ	20	Jackrabbit Jenkins	38	Buster Skrine		
S	31	Kevin Byard	21	Matthias Farley		
S	37	Amani Hooker	29	Dane Cruikshank		
СВ	26	Kristian Fulton	30	Greg Mabin	23	Chris Jones

SPECIAL TEAMS

K	14	Randy Bullock	6	Brett Kern		
KO	14	Randy Bullock	6	Brett Kern		
Р	6	Brett Kern	14	Randy Bullock		
Н	6	Brett Kern	5	Logan Woodside		
PR	80	Chester Rogers	37	Amani Hooker		
KOR	40	Dontrell Hilliard	80	Chester Rogers	28	Jeremy McNichols
LS	46	Morgan Cox	60	Ben Jones		

Rookies are underlined As of Dec. 20, 2021

TITANS PRONUNCIATION GUIDE

OLA ADENIYI (OH-la ah-DAY-nee); Randy BULLOCK (BULL-luck); Kevin BYARD (BY-urd); Dane CRUIKSHANK (CROOK-shank); Nick DZUBNAR (duh-ZOOB-nar); MATTHIAS Farley (ma-THIGH-us); Anthony FIRKSER (FERK-sir); D'ONTA Foreman (dee-AHN-tay); Taylor LEWAN (leh-WAHN); David QUESSENBERRY (KWESS-en-berry); Dillon RADUNZ (RAY-dinz); Derick ROBERSON (ROW-ber-son); Buster SKRINE (Screen); Ryan TANNEHILL (TAN-uh-hill); TEAIR Tart (tee-AIR); Nick Westbrook-IKHINE (uh-KEEN-uh)

	TENNESSEE TITA	ANS RO	OSTER BY EXPERI	ENCE_			
	6TH YEAR		3RD YEAR		1ST YEAR		
	Kevin Byard	S	Khari Blasingame	FB	Tommy Hudson (IR)	TE	
	Matthias Farley	S	A.J. Brown (IR)	WR	Brandon Kemp (IR)	Τ	
	Derrick Henry (IR)	RB	Nate Davis	OL			
6	MyCole Pruitt	TE	Sam Ficken (IR)	K	ROOKIE DRAFT PICI	KS	
			Amani Hooker	S	Caleb Farley (IR)	CB	
	5TH YEAR		Chris Jones	CB	Dez Fitzpatrick (R/COVID)	WR	
	Jayon Brown	ILB	Corey Levin	C/G	Racey McMath	WR	
R	Dylan Cole		5 -		` ` /	CB	
3	Trevon Coley (IR)	DT	Kyle Peko		Dillon Radunz	OL	
	O .		David Quessenberry		Monty Rice (IR)	LB	
	()				Rashad Weaver (IR)	OLB	
	**-		Jeffery Simmons	DT			
3	Greg Mabin				ROOKIE FREE AGEN	<u>TS</u>	
	Chester Rogers	WR	2ND YEAR		Tory Carter (IR)	FB	
3			Aaron Brewer		Naquan Jones	DT	
			, ,		Briley Moore (IR)	TE	
			Kristian Fulton				
-	` ,	WR	Chris Jackson (IR)		As of Dec. 20, 2021		
	` ,						
			1				
	—						
_B	,						
3	D'Onta Foreman		Logan Woodside	QB			
	Dontrell Hilliard	RB					
Ē	Harold Landry III	OLB					
	7 3 3 3 3 5 5 5 5 5 5 5 5 5 5 5 5 5 5 5	Kevin Byard Matthias Farley Derrick Henry (IR) MyCole Pruitt 5TH YEAR Jayon Brown Dylan Cole Trevon Coley (IR) Zach Cunningham Marcus Johnson (IR) Joe Jones Greg Mabin Chester Rogers 4TH YEAR Ola Adeniyi Cameron Batson (IR) B.J. Bello (IR) Dane Cruikshank Rashaan Evans Anthony Firkser D'Onta Foreman Dontrell Hilliard	Kevin Byard S Matthias Farley S Derrick Henry (IR) RB MyCole Pruitt TE	Kevin Byard S Khari Blasingame Matthias Farley S A.J. Brown (IR) Derrick Henry (IR) RB Nate Davis MyCole Pruitt TE Sam Ficken (IR) Amani Hooker Chris Jones Corey Levin Dylan Cole ILB David Long Jr. Trevon Coley (IR) DT Kyle Peko Zach Cunningham ILB David Quessenberry Marcus Johnson (IR) WR Derick Roberson Joe Jones LB Jeffery Simmons Greg Mabin CB Chester Rogers WR Aaron Brewer Darrynton Evans (IR) Kristian Fulton Cameron Batson (IR) WR Chris Jackson (IR) B.J. Bello (IR) ILB Jeremy McNichols Larrell Murchison Rashaan Evans LB Teair Tart Nick Westbrook-Ikhine D'Onta Foreman RB Logan Woodside	Kevin Byard S Khari Blasingame FB Matthias Farley S A.J. Brown (IR) WR Derrick Henry (IR) RB Nate Davis OL MyCole Pruitt TE Sam Ficken (IR) K Amani Hooker S Chris Jones CB Jayon Brown ILB Corey Levin C/G Dylan Cole ILB David Long Jr. LB Trevon Coley (IR) DT Kyle Peko DT Zach Cunningham ILB David Quessenberry OL Marcus Johnson (IR) WR Derick Roberson OLB Joe Jones LB Jeffery Simmons DT Greg Mabin CB Chester Rogers WR 2ND YEAR Aaron Brewer G/C Darrynton Evans (IR) CB Cameron Batson (IR) WR Chris Jackson (IR) DB B.J. Bello (IR) ILB Jeremy McNichols RB Dane Cruikshank DB Larrell Murchison DL Rashaan Evans LB Teair Tart DT RB Anthony Firkser TE Nick Westbrook-Ikhine WR D'Onta Foreman RB Dontrell Hilliard RB	STYEAR Kevin Byard S	

		TENNES
ROUND 1	_	
Player	Pos.	Year
Caleb Farley (IR)	CB	2021
Jeffery Simmons	DT	2019
Rashaan Evans	LB	2018
Bud Dupree	OLB	2015 (Pit)
Taylor Lewan	Т	2014
Ryan Tannehill	QB	2012 (Mia)
Julio Jones	WR	2011 (Atl)
ROUND 2		
Player	Pos.	Year
Dillon Radunz	T	2021
Kristian Fulton	CB	2020
A.J. Brown (IR)	WR	2019
Harold Landry III	OLB	2018
Zach Cunningham	ILB	2017 (Hou)
Derrick Henry (IR)	RB	2016 ` ′
Jackrabbit Jenkins	CB	2012 (StL)
Rodger Saffold III	G	2010 (StL)
ROUND 3		
Player	Pos.	Year
Elijah Molden (R/COVID)	CB	2021
Monty Rice (IR)	ILB	2021
Darrynton Evans (IR)	RB	2020
Nate Davis	OL	2019
D'Onta Foreman	RB	2017 (Hou)
Kevin Byard	S	2016
ROUND 4		
Player	Pos.	Year
Dez Fitzpatrick (R/COVID) WR	2021
Rashad Weaver (IR)	OLB	2021
Amani Hooker	S	2019
Ben Jones	С	2012 (Hou)

Dane Cruikshank Jayon Brown Jeremy McNichols MyCole Pruitt Randy Bullock Buster Skrine	DB LB RB TE K CB	2018 2017 2017 (TB) 2015 (Min) 2012 (Hou) 2011 (Cle)
ROUND 6		
Player	Pos.	Year
David Long Jr.	LB	2019
David Quessenberry	OL	2013 (Hou)
ROUND 7		
Player	Pos.	Year
Racey McMath	WR	2021
Chris Jackson (IR)	DB	2020
Logan Woodside ´	QB	2018 (Cin)
Geoff Swaim	TE	2015 (Dal)

=	SSEE TITANS RO	STER	BY DRAFT	ROUND		
	ROUND 5			UNDRAFTED		
_	Player	Pos.	Year	Player	Pos.	Year
	Larrell Murchison	DL	2020	Tory Carter (IR)	FB	2021
	Dane Cruikshank	DB	2018	Naquan Jones	DT	2021
	Jayon Brown	LB	2017	Briley Moore (IR)	TE	2021
	Jeremy McNichols	RB	2017 (TB)	Aaron Brewer	G/C	2020
	MyCole Pruitt	TE	2015 (Min)	Tommy Hudson (IR)	TE	2020
	Randy Bullock	K	2012 (Hou)	Brandon Kemp (IR)	T	2020
	Buster Skrine	CB	2011 (Cle)	Teair Tart	DT	2020
				Nick Westbrook-Ikhine	WR	2020
	ROUND 6			Khari Blasingame	FB	2019 (Min)
	Player	Pos.	Year	Derick Roberson	OLB	2019
	David Long Jr.	LB	2019	Ola Adeniyi	OLB	2018 (Pit)
	David Quessenberry	OL	2013 (Hou)	Cameron Batson (IR)	WR	2018
				Dontrell Hilliard	RB	2018 (Cle)
	ROUND 7			Chris Jones	CB	2018 (Det)
	Player	Pos.	Year	B.J. Bello (IR)	ILB	2017 (Cle)
	Racey McMath	WR	2021	Dylan Cole	ILB	2017 (Hou)
	Chris Jackson (IR)	DB	2020	Anthony Firkser	TE	2017 (NYJ)
	Logan Woodside	QB	2018 (Cin)	Joe Jones	LB	2017 (Dal)
	Geoff Swaim	TE	2015 (Dal)	Corey Levin	C/G	2017
			, ,	Greg Mabin	CB	2017 (TB)
				Trevon Coley (IR)	DT	2016 (Baĺ)
				Matthias Farley	S	2016 (Ari)
				Sam Ficken (IR)	K	2016 (Jax)
				Marcus Johnson (IR)	WR	2016 (Phi)
				Kyle Peko	DT	2016 (Den)
				Chester Rogers	WR	2016 (Ind)
				Nick Dzubnar	ILB	2015 (SD)
				Kendall Lamm	Т	2015 (Hou)
				Denico Autry	DL	2014 (Oak)
				Morgan Cox	LS	2010 (Bal)
-				Brett Kern	P	2008 (Den)
					•	2000 (2011)
				1		

As of Dec. 20, 2021

TennesseeTitans.com/Media

		HOV	V THE TE	NNESSEE TITANS WEI	RE BUILT	•
YEAR	DRA	AFTEES (14)	FRE	EE AGENTS (32)	TRA	ADES/WAIVERS (5)
2021	OL WR	Dillon Radunz (2) Racey McMath (6a)	DL LS OLB CB T OLB S CB DT TE K LB CB RB LB RB DT CB	Denico Autry (UFA-IND) Morgan Cox (UFA-BAL) Bud Dupree (UFA-PIT) Jackrabbit Jenkins (FA) Kendall Lamm (UFA-CLE) Ola Adeniyi (FA) Matthias Farley (UFA-NYJ) Chris Jones (FA) Naquan Jones (FA) MyCole Pruitt (FA) Randy Bullock (FA) Joe Jones (FA) Greg Mabin (FA) D'Onta Foreman (FA) Dylan Cole (FA) Dontrell Hilliard (FA) Kyle Peko (FA) Buster Skrine (FA)	WR C/G LB	Julio Jones (T-ATL) Corey Levin (W-NYJ) Zach Cunningham (W-HOU)
2020	CB DL	Kristian Fulton (2) Larrell Murchison (5)	LB G/C DT WR TE RB	Nick Dzubnar (UFA-LAC) Aaron Brewer (FA) Teair Tart (FA) Nick Westbrook-Ikhine (FA) Geoff Swaim (FA) Jeremy McNichols (FA) Chester Rogers (FA)		
2019	DT G S LB	Jeffery Simmons (1) Nate Davis (3) Amani Hooker (4) David Long Jr. (6)	G QB OLB FB	Rodger Saffold III (UFA-LAR) Logan Woodside (FA) Derick Roberson (FA) Khari Blasingame (FA)	QB	Ryan Tannehill (T-MIA)
2018	LB OLB DB	Rashaan Evans (1) Harold Landry III (2) Dane Cruikshank (5)	TE OL	Anthony Firkser (FA) David Quessenberry (FA)		
2017	LB	Jayon Brown (5)				
2016	S	Kevin Byard (3)	С	Ben Jones (UFA-HOU)		
2014	Т	Taylor Lewan (1)				
2009					Р	Brett Kern (W-DEN)

Reserve/Injured: WR Cameron Batson (FA-2018), LB B.J. Bello (FA-2021), WR A.J. Brown (D2-2019), DT Trevon Coley (FA-2021), OLB Bud Dupree (FA-2021), RB Darrynton Evans (D3-2020), CB Caleb Farley (D1-2021), K Sam Ficken (W-2021), RB Derrick Henry (D2-2016), TE Tommy Hudson (FA-2020), CB Chris Jackson (D7-2020), WR Marcus Johnson (FA-2020), T Brandon Kemp (FA-2020), TE Briley Moore (FA-2021), LB Monty Rice (D3-2021), OLB Rashad Weaver (D4b-2021)

Reserve/COVID-19: WR Dez Fitzpatrick (D4-2021), CB Elijah Molden (D3-2021)

As of Dec. 20, 2021

		TEN	NNES	SEE T	ITANS PO	OSIT	ONAL ROSTER	- OFFENSE	
QUAF	RTERBACKS (2)								
17	Tannehill, Ryan	QB	6-4	217	7/27/88	10	Texas A&M	Big Spring, Texas	T (MIA)-'19
5	Woodside, Logan	QB	6-1	213	1/27/95	2	Toledo	Frankfort, Ky.	FÀ-'19
	NING BACKS (4)								
45	Blasingame, Khari	FB	6-0	233	7/1/96	3	Vanderbilt	New Market, Ala.	FA-'19
7	Foreman, D'Onta	RB	6-1	236	4/24/96	4	Texas	Texas City, Texas	FA-'21
40	Hilliard, Dontrell	RB	5-11	202	2/26/95	4	Tulane	Baton Rouge, La.	FA-'21
28	McNichols, Jeremy	RB	5-9	205	12/26/95	2	Boise State	Santa Margarita, Calif.	FA-'20
WIDE	RECEIVERS (4)								
2	Jones, Julio	WR	6-3	220	2/8/89	11	Alabama	Foley, Ala.	T (ATL)-'21
81	McMath, Racey	WR	6-3	217	6/14/99	R	Louisiana State	New Orleans, La.	D6a-'21
80	Rogers, Chester	WR	6-0	184	1/12/94	5	Grambling State	Huntsville, Ala.	FA-'20
15	Westbrook-Ikhine, Nick	WR	6-2	211	3/21/97	2	Indiana	Lake Mary, Fla.	FA-'20
	T ENDS (3)								
86	Firkser, Anthony	TE	6-2	246	2/19/95	4	Harvard	Manalapan, N.J.	FA-'18
85	Pruitt, MyCole	TE	6-2	245	3/24/92	6	Southern Illinois	South Bend, Ind.	FA-'18
87	Swaim, Geoff	TE	6-4	260	9/16/93	7	Texas	Chico, Calif.	FA-'20
CENT	TERS (2)								
60	Jones, Ben	С	6-3	308	7/2/89	10	Georgia	Brent, Ala.	UFA (HOU)-'16
61	Levin, Corey	C/G	6-4	307	8/12/94	3	Chattanooga	Dacula, Ga.	FA-'21
GUAF	RDS (4)								
62	Brewer, Aaron	G/C	6-1	295	10/28/97	2	Texas State	Dallas, Texas	FA-'20
64	Davis. Nate	G	6-3	316	9/23/96	3	Charlotte	Ashburn, Va.	D3-'19
75	Radunz, Dillon	OL	6-6	301	3/28/98	R	North Dakota State	Becker, Minn.	D2-'21
76	Saffold III, Rodger	G	6-5	325	6/6/88	12	Indiana	Bedford, Ohio	UFA (LAR)-'19
	•								, ,
TACK	(LES (3)								
71	Lamm, Kendall	Т	6-5	310	6/5/92	7	Appalachian State	Matthews, N.C.	UFA (CLE)-'21
77	Lewan, Taylor	Т	6-7	309	7/22/91	8	Michigan	Cave Creek, Ariz.	D1-'14
72	Quessenberry, David	OL	6-5	310	8/24/90	3	San Jose State	La Jolla, Calif.	FA-'18
LONG	S SNAPPER (1)								
46	Cox, Morgan	LS	6-4	233	4/26/86	12	Tennessee	Collierville, Tenn.	UFA (BAL)-'21
40	Oux, Morgan	LO	U -4	233	4/20/00	12	10111103300	Contervine, Territ.	01-A (DAL)-21
PLAC	CEKICKERS (1)								
14	Bullock, Randy	K	5-9	210	12/16/89	10	Texas A&M	Klein, Texas	FA-'21
	•								

As of Dec. 20, 2021

TennesseeTitans.com/Media

Page 118

W (DEN)-'09

Grand Island, N.Y.

TennesseeTitans.com/Media

		TEN	NESS	SEE TI	TANS PO	OSIT	ONAL ROSTER -	DEFENSE	
DEFE	NSIVE LINEMEN (6)								
96 90	Autry, Denico Jones, Naquan	DL DT	6-5 6-3	285 313	7/15/90 2/5/98	8 R	Mississippi State Michigan State	Albemarle, N.C. Evanston, III.	UFA (IND)-'21 FA-'21
91 95 98	Murchison, Larrell Peko, Kyle Simmons, Jeffery	DL DT DL	6-2 6-1 6-4	297 305 305	4/24/97 7/23/93 7/28/97	2 3 3	North Carolina State Oregon State Mississippi State	Elizabethtown, N.C. La Habra, Calif. Macon, Miss.	D5-'20 FA-'21 D1-'19
93	Tart, Teair	DT	6-2	304	2/28/97	2	Florida International	Philadelphia, Pa.	FA-'20
LINE	BACKERS (11)								
92 55 53	Adeniyi, Ola Brown, Jayon Cole, Dylan	OLB LB LB	6-1 6-0 6-0	248 226 237	9/12/97 2/26/95 5/19/94	4 5 5	Toledo UCLA Missouri State	Fort Bend County, Texas Long Beach, Calif. Springfield, Mo.	FA-'21 D5-'17 FA-'21
41 48	Cunningham, Zach Dupree, Bud	LB OLB	6-3 6-4	238 269	12/12/94 2/12/93	5 7	Vanderbilt Kentucky	Pinson, Ala. Irwinton, Ga.	W (HOU)-'21 UFA (PIT)-'21
49 54	Dzubnar, Nick Evans, Rashaan	LB LB	6-1 6-2	240 232	8/15/91 11/8/95	7	Cal Poly - San Luis Obispo Alabama	Auburn, Ala.	UFA (LAC)-'20 D1-'18
42 58 51	Jones, Joe Landry III, Harold Long Jr., David	LB OLB LB	6-0 6-2 5-11	240 252 227	2/21/94 6/5/96 10/12/96	5 4 3	Northwestern Boston College West Virginia	Plano, III. Spring Lake, N.C. Cincinnati, Ohio	FA-'21 D2-'18 D6-'19
50	Roberson, Derick	OLB	6-3	250	11/15/95	3	Sam Houston State	San Antonio, Texas	FA-'19
	NERBACKS (5)								
26 20 23 30 38	Fulton, Kristian Jenkins, Jackrabbit Jones, Chris Mabin, Greg Skrine, Buster	CB CB CB CB	5-11 5-10 6-0 6-2 5-9	197 190 200 200 187	9/3/98 10/29/88 8/13/95 6/25/94 4/26/89	2 10 3 5 11	Louisiana State North Alabama Nebraska Iowa Chattanooga	New Orleans, La. Pahokee, Fla. Jacksonville, Fla. Fort Lauderdale, Fla. Woodstock, Ga.	D2-'20 FA-'21 FA-'21 FA-'21 FA-'21
	ETIES (4)								
31 29 21 37	Byard, Kevin Cruikshank, Dane Farley, Matthias Hooker, Amani	S DB S	5-11 6-1 5-11 5-11	212 209 209 210	8/17/93 4/27/95 7/15/92 6/14/98	6 4 6 3	Middle Tennessee State Arizona Notre Dame Iowa	Lithonia, Ga. Chino Hills, Calif. Charlotte, N.C. Minneapolis, Minn.	D3-'16 D5-'18 UFA (NYJ)-'21 D4-'19
01	Hooker, Amani	5	J-11	210	0/1-/00	J	10114	wiii ii capolis, wiii ii .	D-7- 10

As of Dec. 20, 2021

Kern, Brett

6-2

214

2/17/86

14

Toledo

PUNTERS (1)

	TENNESSEE TITANS ALPHABETICAL ROSTER											
). N	IAME	POS.	HT.	WT.	BIRTHDATE	EXP.	COLLEGE	HOMETOWN	ACQUIRED			
2 /	Adeniyi, Ola	OLB	6-1	248	9/12/97	4	Toledo	Fort Bend County, Texas	FA-'21			
	Autry, Denico	DL	6-5	285	7/15/90	8	Mississippi State	Albemarle, N.C.	UFA (IND)-'21			
	Blasingame, Khari	FB G/C	6-0 6-1	233 295	7/1/96	3 2	Vanderbilt Texas State	New Market, Ala. Dallas. Texas	FA-'19 FA-'20			
	Brewer, Aaron Brown, Jayon	LB	6-0	295	10/28/97 2/26/95	5	UCLA	Long Beach, Calif.	D5-'17			
	Bullock, Randy	K	5-9	210	12/16/89	10	Texas A&M	Klein, Texas	FA-'21			
	Byard, Kevin	S	5-11	212	8/17/93	6	Middle Tennessee State	Lithonia, Ga.	D3-'16			
	Cole, Dylan	LB	6-0	237	5/19/94	5	Missouri State	Springfield, Mo.	FA-'21			
	Cox, Morgan	LS	6-4	233	4/26/86	12	Tennessee	Collierville, Tenn.	UFA (BAL)-'21			
	Cruikshank, Dane	DB	6-1	209	4/27/95	4	Arizona	Chino Hills, Calif.	D5-'18			
	Cunningham, Zach	LB	6-3	238	12/12/94	5	Vanderbilt	Pinson, Ala.	W (HOU)-'21			
	Davis, Nate Dupree, Bud	G OLB	6-3 6-4	316 269	9/23/96 2/12/93	3 7	Charlotte Kentucky	Ashburn, Va. Irwinton, Ga.	D3-'19 UFA (PIT)-'21			
	Dzubnar, Nick	LB	6-1	240	8/15/91	7	Cal Poly - San Luis Obispo	Mission Viejo, Calif.	UFA (LAC)-'20			
	Evans, Rashaan	LB	6-2	232	11/8/95	4	Alabama	Auburn, Ala.	D1-'18			
	arley, Matthias	S	5-11	209	7/15/92	6	Notre Dame	Charlotte, N.C.	UFA (NYJ)-'21			
F	irkser, Anthony	TE	6-2	246	2/19/95	4	Harvard	Manalapan, N.J.	FA-'18			
	Foreman, D'Onta	RB	6-1	236	4/24/96	4	Texas	Texas City, Texas	FA-'21			
	ulton, Kristian	CB	5-11	197	9/3/98	2	Louisiana State	New Orleans, La.	D2-'20			
	Hilliard, Dontrell	RB	5-11	202	2/26/95	4	Tulane	Baton Rouge, La.	FA-'21			
	looker, Amani lenkins, Jackrabbit	S CB	5-11 5-10	210 190	6/14/98 10/29/88	3 10	Iowa North Alabama	Minneapolis, Minn. Pahokee, Fla.	D4-'19 FA-'21			
	ones, Ben	СВ	6-3	308	7/2/89	10	Georgia	Brent, Ala.	UFA (HOU)-'16			
	lones, Chris	CB	6-0	200	8/13/95	3	Nebraska	Jacksonville, Fla.	FA-'21			
	lones, Joe	LB	6-0	240	2/21/94	5	Northwestern	Plano, III.	FA-'21			
J	lones, Julio	WR	6-3	220	2/8/89	11	Alabama	Foley, Ala.	T (ATL)-'21			
	lones, Naquan	DT	6-3	313	2/5/98	R	Michigan State	Evanston, III.	FA-'21			
	Kern, Brett	P	6-2	214	2/17/86	14	Toledo	Grand Island, N.Y.	W (DEN)-'09			
	.amm, Kendall	T	6-5	310	6/5/92	7	Appalachian State	Matthews, N.C.	UFA (CLE)-'21			
	andry III, Harold	OLB	6-2	252	6/5/96	4	Boston College	Spring Lake, N.C.	D2-'18			
	.evin, Corey .ewan, Taylor	C/G T	6-4 6-7	307 309	8/12/94 7/22/91	3 8	Chattanooga Michigan	Dacula, Ga. Cave Creek, Ariz.	FA-'21 D1-'14			
	.ewan, rayior .ong Jr., David	I LB	6-7 5-11	309 227	10/12/96	3	West Virginia	Cave Creek, Ariz. Cincinnati, Ohio	D1-14 D6-'19			
	Mabin, Greg	CB	6-2	200	6/25/94	5	lowa	Fort Lauderdale, Fla.	FA-'21			
	AcMath, Racey	WR	6-3	217	6/14/99	R	Louisiana State	New Orleans, La.	D6a-'21			
	AcNichols, Jeremy	RB	5-9	205	12/26/95	2	Boise State	Santa Margarita, Calif.	FA-'20			
Λ	/lurchison, Larrell	DL	6-2	297	4/24/97	2	North Carolina State	Elizabethtown, N.C.	D5-'20			
	Peko, Kyle	DT	6-1	305	7/23/93	3	Oregon State	La Habra, Calif.	FA-'21			
	Pruitt, MyCole	TE	6-2	245	3/24/92	6	Southern Illinois	South Bend, Ind.	FA-'18			
	Quessenberry, David Radunz, Dillon	OL OL	6-5 6-6	310 301	8/24/90	3	San Jose State	La Jolla, Calif.	FA-'18 D2-'21			
	Radunz, Dillon Roberson, Derick	OLB	6-8	250	3/28/98 11/15/95	R 3	North Dakota State Sam Houston State	Becker, Minn. San Antonio, Texas	D2-21 FA-'19			
	Rogers, Chester	WR	6-0	250 184	1/12/94	ა 5	Grambling State	Huntsville, Ala.	FA-19 FA-'20			
	Saffold III, Rodger	G	6-5	325	6/6/88	12	Indiana	Bedford, Ohio	UFA (LAR)-'19			
	Simmons, Jeffery	DT	6-4	305	7/28/97	3	Mississippi State	Macon, Miss.	D1-'19			
	Skrine, Buster	СВ	5-9	187	4/26/89	11	Chattanooga	Woodstock, Ga.	FA-'21			
	Swaim, Geoff	TE	6-4	260	9/16/93	7	Texas	Chico, Calif.	FA-'20			
	annehill, Ryan	QB	6-4	217	7/27/88	10	Texas A&M	Big Spring, Texas	T (MIA)-'19			
	art, Teair	DT	6-2	304	2/28/97	2	Florida International	Philadelphia, Pa.	FA-'20			
	Vestbrook-Ikhine, Nick	WR	6-2	211	3/21/97	2	Indiana	Lake Mary, Fla.	FA-'20			
	Voodside, Logan	QB	6-1	213	1/27/95	2	Toledo	Frankfort, Ky.	FA-'19			
	ICE SQUAD (16): Bledsoe, Amani	DE	6-4	280	2/6/98	2	Oklahoma	Lawrence, Kan.	FA-'21			
	Boddy-Calhoun, Briean	CB	5-9	193	1/21/93	4	Minnesota	Wilmington, Del.	FA-'21			
	Brooks, Nate	DB	6-0	192	9/5/96	1	North Texas	Whitehouse, Texas	FA-'21			
	Clemons, Rodney	S	6-0	205	12/28/96	1	Southern Methodist	Katy, Texas	FA-'21			
	DiLauro, Christian	T	6-6	300	11/11/94	1	Illinois	Uniontown, Ohio	FA-'21			
	ort, Austin	TE	6-4	244	5/14/95	3	Wyoming	Gillette, Wyo.	FA-'21			
	Gray, Derwin	OL	6-4	320	5/10/95	2	Maryland	Washington, D.C.	FA-'21			
	logan, Kevin lollister, Cody	QB WR	6-3 6-4	218 216	10/20/92 11/18/93	4 3	Stanford Arkansas	McLean, Va. Bend. Ore.	FA-'21 FA-'19			
	Kinsey, Mason	WR	5-10	198	8/29/98	ა 1	Berry College	Demorest, Ga.	FA-19 FA-'21			
	Munyer, Daniel	C	6-1	305	3/4/92	4	Colorado	Harbor City, Calif.	FA-'19			
	Roos, Jordan	Ğ	6-3	302	7/6/93	3	Purdue	Celina, Texas	FA-'21			
S	Skipper, Tuzar	OLB	6-3	246	6/5/95	2	Toledo	Norwich, Conn.	FA-'20			
	Strong, Kevin	DE	6-4	295	8/5/96	3	Texas-San Antonio	Cleveland, Texas	FA-'21			
	ate, Golden	WR	5-11	191	8/2/88	12	Notre Dame	Hendersonville, Tenn.	FA-'21			
	Vilkins, Jordan	RB	6-1	212	7/18/94	4	Mississippi	Cordova, Tenn.	FA-'21			
	VE/COVID-19 (2): Fitzpatrick, Dez	WR	6-2	208	12/17/97	R	Louisville	Farmington Hills, Mich.	D4a-'21			
	Molden, Eliiah	CB	5-10	192	1/30/99	R	Washington	West Linn, Ore.	D3b-'21			
	VE/INJURED (16):		5.5		20,00	• •		, 0.0.				
	Batson, Cameron * (10/19)	WR	5-8	175	12/20/95	4	Texas Tech	Oklahoma City, Okla.	FA-'18			
Е	Bello, B.J. (8/15)	LB	6-3	229	10/31/94	4	Illinois State	New Lenox, III.	FA-'21			
	Brown, A.J. * (11/27)	WR	6-1	226	6/30/97	3	Mississippi	Starkville, Miss.	D2-'19			
	Carter, Tory * (12/18)	FB	6-0	229	3/16/99	R	Louisiana State	Valdosta, Ga.	FA-'21			
	Coley, Trevon (8/17)	DT	6-1	300	7/13/94	5	Florida Atlantic	Miramar, Fla.	FA-'21			
	Evans, Darrynton (10/29) Farley, Caleb * (10/19)	RB CB	5-10 6-2	203 197	7/9/98 11/2/98	2 R	Appalachian State Virginia Tech	Oak Hill, Fla. Maiden, N.C.	D3-'20 D1-'21			
	Ficken, Sam * (9/11)	K	6-2 6-1	197	12/14/92	3	Penn State	Valparaiso, Ind.	W (NYJ)-'21			
	Henry, Derrick * (11/1)	RB	6-3	247	1/4/94	6	Alabama	Yulee, Fla.	D2c-'16			
	Hudson, Tommy (12/11)	TE	6-3	255	2/22/97	1	Arizona State	San Jose, Calif.	FA-'20			
	ackson, Chris * (11/23)	DB	5-10	193	4/13/98	2	Marshall	Tallahassee, Fla.	D7b-'20			
J	ohnson, Marcus (11/23)	WR	6-1	207	8/5/94	4	Texas	Clear Springs, Texas	FA-'20			
k	(emp, Brandon (7/31)	T	6-6	317	1/18/97	1	Valdosta State	Atlanta, Ga.	FA-'20			
	Moore, Briley (8/1)	TE	6-4	240	1/13/98	R	Kansas State	Blue Springs, Mo.	FA-'21			
	Rice, Monty * (11/30)	LB	6-0	233	1/8/99	R	Georgia	Huntsville, Ala.	D3a-'21			
	Veaver, Rashad * (9/28)	OLB	6-4	259	11/10/97	R	Pittsburgh	Fort Lauderdale, Fla.	D4b-'21			
	ICE SQUAD RESERVE/CO	VID 40 (1)										

As of Dec. 20, 2021

Active Roster Count: 51

🕡 TennesseeTitans.com/Media

HEAD COACH: MIKE VRABEL

ASSISTANT COACHES: SHANE BOWEN (defensive coordinator), TODD DOWNING (offensive coordinator), CRAIG AUKERMAN (special teams), BRIAN BELL (strength and conditioning assistant), SCOTT BOOKER (safeties), KEITH CARTER (offensive line), RYAN CROW (outside linebackers), TONY DEWS (running backs), MATT EDWARDS (assistant special teams), ERIK FRAZIER (offensive skill assistant), MONDRAY GEE (strength and conditioning assistant), JIM HASLETT (inside linebackers), JASON HOUGHTALING (offensive line assistant), ZAK KUHR (inside linebackers assistant), ANTHONY MIDGET (secondary), ROB MOORE (wide receivers), PAT O'HARA (quarterbacks), FRANK PIRAINO (strength and conditioning), JIM SCHWARTZ (senior defensive assistant), LUKE STECKEL (tight ends), JOHN STREICHER (coordinator of football development), MIKE SULLIVAN (assistant offensive line), KENECHI UDEZE (defensive line assistant), TERRELL WILLIAMS (defensive line)

() - date placed on IR

* - Eligible to Return From Reserve/Injured;

🗑 TennesseeTitans.com/Media

	TENNESSEE TITANS NUMERICAL ROSTER												
NO.	NAME	POS.	HT.	WT.	AGE	EXP.	COLLEGE	HOMETOWN	ACQUIRED				
2	Julio Jones	WR	6-3	220	32	11	Alabama	Foley, Ala.	T (ATL)-'21				
5	Logan Woodside Brett Kern	QB P	6-1	213	26 35	2	Toledo	Frankfort, Ky.	FA-'19				
6 7	D'Onta Foreman	RB	6-2 6-1	214 236	35 25	14 4	Toledo Texas	Grand Island, N.Y. Texas City, Texas	W (DEN)-'09 FA-'21				
14	Randy Bullock	K	5-9	210	32	10	Texas A&M	Klein, Texas	FA-'21				
15 17	Nick Westbrook-Ikhine Ryan Tannehill	WR QB	6-2 6-4	211 217	24 33	2 10	Indiana Texas A&M	Lake Mary, Fla. Big Spring, Texas	FA-'20 T (MIA)-'19				
20	Jackrabbit Jenkins	CB	5-10	190	33	10	North Alabama	Pahokee, Fla.	FA-'21				
21	Matthias Farley	S	5-11	209	29	6	Notre Dame	Charlotte, N.C.	UFA (NYJ)-'21				
23 26	Chris Jones Kristian Fulton	CB CB	6-0 5-11	200 197	26 23	2	Nebraska Louisiana State	Jacksonville, Fla. New Orleans, La.	FA-'21 D2-'20				
28	Jeremy McNichols	RB	5-11	205	25 25	2	Boise State	Santa Margarita, Calif.	FA-'20				
29	Dane Cruikshank	DB	6-1	209	26	4	Arizona	Chino Hills, Calif.	D5-'18				
30 31	Greg Mabin Kevin Byard	CB S	6-2 5-11	200 212	27 28	5 6	lowa Middle Tennessee State	Fort Lauderdale, Fla. Lithonia. Ga.	FA-'21 D3-'16				
37	Amani Hooker	S	5-11	210	23	3	lowa	Minneapolis, Minn.	D4-'19				
38	Buster Skrine	CB	5-9	187	32	11	Chattanooga	Woodstock, Ga.	FA-'21				
40	Dontrell Hilliard	RB LB	5-11 6-3	202 238	26 27	4 5	Tulane Vanderbilt	Baton Rouge, La.	FA-'21				
41 42	Zach Cunningham Joe Jones	LB	6-0	236 240	27 27	5 5	Northwestern	Pinson, Ala. Plano, III.	W (HOU)-'21 FA-'21				
45	Khari Blasingame	FB	6-0	233	25	3	Vanderbilt	New Market, Ala.	FA-'19				
46	Morgan Cox Bud Dupree	LS OLB	6-4 6-4	233 269	35 28	12 7	Tennessee	Collierville, Tenn.	UFA (BAL)-'21				
48 49	Nick Dzubnar	LB	6-4	240	30	7	Kentucky Cal Poly - San Luis Obispo	Irwinton, Ga. Mission Viejo, Calif.	UFA (PIT)-'21 UFA (LAC)-'20				
50	Derick Roberson	OLB	6-3	250	26	3	Sam Houston State	San Antonio, Texas	FA-'19 ´				
51	David Long Jr.	LB	5-11	227	25	3	West Virginia	Cincinnati, Ohio	D6-'19				
53 54	Dylan Cole Rashaan Evans	LB LB	6-0 6-2	237 232	27 26	5 4	Missouri State Alabama	Springfield, Mo. Auburn, Ala.	FA-'21 D1-'18				
55	Jayon Brown	LB	6-0	226	26	5	UCLA	Long Beach, Calif.	D5-'17				
58	Harold Landry III	OLB	6-2	252	25	4	Boston College	Spring Lake, N.C.	D2-'18				
60 61	Ben Jones Corey Levin	C C/G	6-3 6-4	308 307	32 27	10 3	Georgia Chattanooga	Brent, Ala. Dacula, Ga.	UFA (HOU)-'16 FA-'21				
62	Aaron Brewer	G/C	6-4 6-1	295	24	2	Texas State	Dallas, Texas	FA-21 FA-'20				
64	Nate Davis	G	6-3	316	25	3	Charlotte	Ashburn, Va.	D3-'19				
71	Kendall Lamm	T	6-5	310	29	7	Appalachian State	Matthews, N.C.	UFA (CLE)-'21				
72 75	David Quessenberry Dillon Radunz	OL OL	6-5 6-6	305 301	31 23	3 R	San Jose State North Dakota State	La Jolla, Calif. Becker, Minn.	FA-'18 D2-'21				
76	Rodger Saffold III	G	6-5	325	33	12	Indiana	Bedford, Ohio	UFA (LAR)-'19				
77	Taylor Lewan	T	6-7	309	30	8	Michigan	Cave Creek, Ariz.	D1-'14				
80 81	Chester Rogers Racey McMath	WR WR	6-0 6-3	184 217	27 22	5 R	Grambling State Louisiana State	Huntsville, Ala. New Orleans, La.	FA-'20 D6a-'21				
85	MyCole Pruitt	TE	6-2	245	29	6	Southern Illinois	South Bend, Ind.	FA-'21				
86	Anthony Firkser	TE	6-2	246	26	4	Harvard	Manalapan, N.J.	FA-'18				
87 90	Geoff Swaim Naguan Jones	TE DT	6-4 6-3	260 313	28 23	7 R	Texas	Chico, Calif. Evanston, III.	FA-'20 FA-'21				
91	Larrell Murchison	DL	6-2	297	24	2	Michigan State North Carolina State	Elizabethtown, N.C.	D5-'20				
92	Ola Adeniyi	OLB	6-1	248	24	4	Toledo	Fort Bend County, Texas	FA-'21				
93	Teair Tart	DT	6-2	304	24	2	Florida International	Philadelphia, Pa.	FA-'20				
95 96	Kyle Peko Denico Autry	DT DL	6-1 6-5	305 285	28 31	3 8	Oregon State Mississippi State	La Habra, Calif. Albemarle, N.C.	FA-'21 UFA (IND)-'21				
98	Jeffery Simmons	DT	6-4	305	24	3	Mississippi State	Macon, Miss.	D1-'19				
	CTICE SQUAD (16): Kevin Hogan	OB	0.0	040	00		Observational	Malaan Ma	FA 104				
8 12	Mason Kinsey	QB WR	6-3 5-10	218 198	29 23	4 1	Stanford Berry College	McLean, Va. Demorest, Ga.	FA-'21 FA-'21				
16	Cody Hollister	WR	6-4	216	28	3	Arkansas	Bend, Ore.	FA-'19				
19	Golden Tate	WR	5-11	191	33	12	Notre Dame	Hendersonville, Tenn.	FA-'21				
33 36	Jordan Wilkins Briean Boddy-Calhoun	RB CB	6-1 5-9	212 193	27 28	4	Mississippi Minnesota	Cordova, Tenn. Wilmington, Del.	FA-'21 FA-'21				
39	Nate Brooks	DB	6-0	192	25	1	North Texas	Whitehouse, Texas	FA-'21				
47	Rodney Clemons	S	6-0	205	24	1	Southern Methodist	Katy, Texas	FA-'21				
52 59	Daniel Munyer Tuzar Skipper	C OLB	6-1 6-3	305 246	29 26	4 2	Colorado Toledo	Harbor City, Calif. Norwich, Conn.	FA-'19 FA-'20				
66	Derwin Gray	OLB	6-4	320	26	2	Maryland	Washington, D.C.	FA-20 FA-'21				
69	Christian DiLauro	T	6-6	300	27	1	Illinois	Uniontown, Ohio	FA-'21				
70 84	Jordan Roos Austin Fort	G TE	6-3 6-4	302	28 26	3	Purdue Wyoming	Celina, Texas	FA-'21 FA-'21				
84 94	Austin Fort Amani Bledsoe	DE	6-4 6-4	244 280	23	2	vvyoming Oklahoma	Gillette, Wyo. Lawrence, Kan.	FA-21 FA-'21				
97	Kevin Strong	DE	6-4	295	25	3	Texas-San Antonio	Cleveland, Texas	FA-'21				
	ERVE/COVID-19 (2):	W/D	6.0	200	24	Б	Louisvilla	Formington Hills 441-4	D40 124				
10 24	Dez Fitzpatrick Elijah Molden	WR CB	6-2 5-10	208 192	24 22	R R	Louisville Washington	Farmington Hills, Mich. West Linn, Ore.	D4a-'21 D3b-'21				
	ERVÉ/INJURED (16):						G	·					
3	Caleb Farley * (10/19)	СВ	6-2	197	23	R	Virginia Tech	Maiden, N.C.	D1-'21				
4 11	Sam Ficken * (9/11) A.J. Brown * (11/27)	K WR	6-1 6-1	192 226	29 24	3	Penn State Mississippi	Valparaiso, Ind. Starkville, Miss.	W (NYJ)-'21 D2-'19				
13	Cameron Batson * (10/19)		5-8	175	25	4	Texas Tech	Oklahoma City, Okla.	FA-'18				
22	Derrick Henry * (11/1)	RB	6-3	247	27	6	Alabama	Yulee, Fla.	D2c-'16				
32	Darrynton Evans (10/29) Chris Jackson * (11/23)	RB DB	5-10 5-10	203 193	23 23	2	Appalachian State Marshall	Oak Hill, Fla. Tallahassee, Fla.	D3-'20 D7b-'20				
35 44	Tory Carter * (12/18)	FB	5-10 6-0	229	23 22	Z R	Marsnall Louisiana State	Valdosta, Ga.	FA-'21				
49	Briley Moore (8/1)	TE	6-4	240	23	R	Kansas State	Blue Springs, Mo.	FA-'21				
53	B.J. Bello (8/15)	LB	6-3	229	27	4	Illinois State	New Lenox, III.	FA-'21				
56 66	Monty Rice * (11/30) Brandon Kemp (7/31)	LB T	6-0 6-6	233 317	22 24	R 1	Georgia Valdosta State	Huntsville, Ala. Atlanta, Ga.	D3a-'21 FA-'20				
88	Marcus Johnson (11/23)	WR	6-1	207	27	5	Texas	Clear Springs, Texas	FA-'20				
89	Tommy Hudson (12/11)	TE	6-3	255	24	1	Arizona State	San Jose, Calif.	FA-'20				
97 99	Trevon Coley (8/17) Rashad Weaver * (9/28)	DT OLB	6-1 6-4	300 259	27 24	5 R	Florida Atlantic	Miramar, Fla. Fort Lauderdale, Fla.	FA-'21 D4b-'21				
	Rashad Weaver ^ (9/28) CTICE SQUAD RESERVE/IN			∠59	24	ĸ	Pittsburgh	FUIT Lauderdale, Fla.	∪4p-∠1				
25	Jamal Carter * (12/8)	S (1)	6-1	215	27	4	Miami (Fla.)	Naranja, Fla.	FA-'21				
A c4:	e Roster Count: 51	An of Dee	2024	* Figure	lo to Detro-	From Dr.	erve/Injured; () - date place	nd on IP					
ACTIVE	Noster Count. 91	As of Dec. 2	LU, ZUZ I	- Eligib	ic to itetuffi	i ioiii Nes	erve/Injured; () - date place	on IIX					

HEAD COACH: MIKE VRABEL

ASSISTANT COACHES: SHANE BOWEN (defensive coordinator), TODD DOWNING (offensive coordinator), CRAIG AUKERMAN (special teams), BRIAN BELL (strength and conditioning assistant), SCOTT BOOKER (safeties), KEITH CARTER (offensive line), RYAN CROW (outside linebackers), TONY DEWS (running backs), MATT EDWARDS (assistant special teams), ERIK FRAZIER (offensive skill assistant), MONDRAY GEE (strength and conditioning assistant), JIM HASLETT (inside linebackers), JASON HOUGHTALING (offensive line assistant), ZAK KUHR (inside linebackers) assistant), ANTHONY MIDGET (secondary), ROB MOORE (wide receivers), PAT O'HARA (quarterbacks), FRANK PIRAINO (strength and conditioning), JIM SCHWARTZ (senior defensive assistant), LUKE STECKEL (tight ends), JOHN STREICHER (coordinator of football development), MIKE SULLIVAN (assistant offensive line), KENECHI UDEZE (defensive line assistant), TERRELL WILLIAMS (defensive line)



MIKE VRABEL TRANSCRIPT

HEAD COACH MIKE VRABEL PRESS CONFERENCE TRANSCRIPT Monday, December 20, 2021

(on the short week and where the team's focus is at)

With all of that being said, when you lose late in the year, that is kind of what happens. You have to be playing your best football late in the year. We have a short week. We are starting today. The coaches and everybody get going to get these guys back mentally and physically. This will be a huge week to try and improve mentally. We won't be able to do much physically. You have to prepare to win a game against a great opponent and a great challenge who have won five of their last six games.

(on wide receiver Nick Westbrook-Ikhine being short of the first down at the end of the game against the Steelers)

Obviously, we have to get to the sticks. We can go back and try to make sure that everybody is in the position and the ball is coming out and the protection is good and the run depth. We came up a little bit short.

(on how much time is spent focusing on the Steelers game with such a short week of preparation)

I think it is fine line about how much time that you spend. You are going to have to continue to make corrections and be able to do those things that are important to make, sure – but then you have to really focus on personnel and a new opponent. Someone that we don't have a lot of familiarity with. A lot of challenges, a lot of great players and good scheme.

(on 49ers defensive lineman Nick Bosa and the challenges he presents)

The front, obviously all those defensive guys – Nick (Bosa) is talented and plays extremely hard. He has great balance. Quickness. He is very good against the run and against the pass. (Arik) Armstead has great length inside, unique. (D.J.) Jones has been really coming on as an interior player. It is a very attacking and penetrating front which we will have to try to be able to handle.

(on linebacker Zach Cunningham and his performance in his first game with the team) Just for having a few days of practice, I think it was a good start. We will continue to try to work with Zach (Cunningham) and obviously focus on improving mentally. That will be what everyone will try to work on this week.

(on losing three games in the same kind of fashion and if that takes a hit on the team's confidence)

Really it is just turning the ball over, unless you guys see something different. There are always things we can correct but really a lot of these things come down to our ability to take care of the football and finding ways to create turnovers. That is where, defensively, we have to go. I love the mindset of going out there and playing defense wherever we have to, even if it is on our side of the field. They did that. We got the one turnover there, but unfortunately we got the one penalty that came along with it. To me, it comes down to taking care of the football, and not to be captain obvious but that is really what it is. Trying to make sure that we are creating turnovers defensively and looking for opportunities to tip the football and catch it and hammer it out. Unfortunately, that is what Amani (Hooker) did and it was an excellent play, you guys see us practice it all the time, we just had an unfortunate penalty.

(on if there is anything else they can do in practice to try and get more turnovers)

Understand that it is everybody's responsibility. Get as many guys near the ball and around the pile as we possibly can. Taking care of it using fundamentals. Then when it is loose, and we are in zone coverage, that we know everybody is taught to vice tackle. There is a guy coming inside and a guy coming outside. Understanding, not reaching the ball at the goal line on those things if it is not fourth down. All those fundamentals that we preach and practice. It is everybody's responsibility to take care of the football for the guy who has it whether that is the quarterback in the pocket, the runner who is running with it or the receiver. Everybody's job is to try and protect that guy and protect the football.

(on some of the playcalls in long-yardage situations)

I think we can always go back and look at – we also ran it and picked up first downs on secondand-nine, we have thrown it. We missed some opportunities throwing the football. The playcalls are always the easiest thing to second guess. I am a big component of making sure the guys understand what is being called, that we get it in there quickly, that everybody understands what the details are. I believe that. I believe we have had success throwing it on different downs. We have had success running it. We just have to continue to take care of the football. First of all, try and stay out of those first-and-20s and long-yardage situations. Felt good on some of those. The one third down, you get them in some coverage looks and get them moving around and maybe you maybe make a guy miss and pick up a first down as opposed to trying to throw it into a bunch of coverage or whatever it may be. There are a lot of different things that we are going to try to do to continue to move the football and score. We have to score touchdowns in the red zone, and we have to take care of the football.

(on the penalty on defensive tackle Jeffery Simmons)

Everything that we have coached our guys and understanding from the NFL is it is the defender's responsibility to avoid contact below the knees and above the shoulders when the quarterback is in the pocket, whether you are stumbling or whether they are blocking you. We tell them you have to try and swipe. Nobody is playing harder for us than (Jeffery Simmons) on each and every down. He knows that. He just has to avoid making contact with his helmet or his shoulder below the knee. Try to just swipe at the guy's ankle. That is what the rules are, we know what it is and that is kind of where we are at.

(on wide receiver A.J. Brown and if he has a chance to play on Thursday)

We will see where everybody is today. These guys are filing in here today. Hopefully the guys that weren't able to play can help us this week in some capacity and the guys that are eligible to return from IR, we can make a decision on them.

(on how the team has been able to have success on short weeks)

Just trying to get these guys to prepare. We have to focus on today. We can't really worry a whole lot about yesterday. I hope that would have been the case if we won, but unfortunately, we lost. We have to focus on today which is going to be first and second down. It is going to be like a Wednesday. I think it is important that we do something to break a sweat. Guys played extremely hard for us, and guys played a lot of snaps like they always do, but try to break some sort of sweat. Not running around but just in the weight room, try to get some sort of

conditioning or cardio in where they break a sweat. Then get into a meeting and lock in. Then we can have a walkthrough.

(on wide receiver Golden Tate being able to help the offense with his blocking) Well, I hope they all can help us in that regard.

(on if there is a chance Golden Tate plays in Thursday's game)

What we tell them is that everybody that will be in that meeting today, should be expected to play in the football game.

(on managing wide receiver Julio Jones after having to be taken out of the game against the Steelers)

Just trying to be conscious of where he is conditioning level-wise and where we need him. Going forward, we will evaluate where he is and see how he can help us on Thursday.



GAME-BY-GAME STATISTICS

					_ 20)21 TEN	NESSE	E TITAN	IS GAM	E-BY-G	AME OF	FENSE						
												E E)	
	Ari	©	2	NYJ		BUF	()	N N	LAR	9	HOU		JAX	~	ш	_	НООН	Totals
	2 /	19 @	9	@	0	<u> </u>	Š	0	8			@	2 7.	© 6	3 SF	Μ M	8	Ď
	ot 1	7 A	ot 2	3	7 2	18	1 24	33	٧ /	, 4	7 21	7 28	7		0 23	7	6 (7
	Sept 12	Sept	Sept 26	Oct	Oct	Oct	Oct	Oct	Nov	Nov	Nov	Nov	Dec 12	Dec	Dec	Jan	Jan	2021
Points	13	33	25	24	37	34	27	34	28	23	13	13	20	13				337
1st Qtr	0	3	7	3	7	0	14	0	0	3	0	0	7	10				54
2nd Qtr	6	6	7	6	17	17	13	14	21	10	0	13	3	3				136
3rd Qtr	7	7	0	0	7	7	0	7	0	7	6	0	7	0				55
4th Qtr	0	14	11	15	6	10	0	10	7	3	7	0	3	0				86
Overtime	0	3	0	0	0	0	0	3	0	0	0	0	0	0				6
TDs (Ru-P-Ret)	1-1-0	3-0-0	0-3-0	1-1-0	3-1-1	4-0-0	1-2-0	0-3-1	2-1-1	1-1-0	0-1-1	1-1-0	2-0-0	1-0-0				20-15-4
PATs (M/A)	1-2	3-3	2-2	1-1	4-5	4-4	3-3	4-4	4-4	2-2	1-2	1-2	2-2	1-1				33-37
2PT Convs (M/A)	0-0	0-0	1-1	1-1	0-0	0-0	0-0	0-0	0-0	0-0	0-0	0-0	0-0	0-0				2-2
FGs (M/A)	0-1	4-5	1-1	3-4	1-1	2-2	2-2	2-2	0-0	3-3	0-0	0-1	2-3	2-2				22-27
Safeties	0	0	0	0	0	0	0	0	0	0	0	0	0	0				0
First Downs	17	33	24	30	23	16	24	18	16	17	26	18	22	22				306
Rushing	5 12	11 16	10 11	10 17	12 10	6 9	9 13	6 10	4 9	4 10	7 19	11 6	8 10	14 8				117 160
Passing	0	6	3	3	10	1	2	10	3	3	0	1	4	0				29
Penalty 3rd Down Conv (M/A)	5-14	6-14	6-12	5-19	5-11	4-10	8-12	8-17	4-12	3-12	6-15	5-11	6-15	8-18				79-192
3rd Down Conv Pct	35.71%	42.86%	50.00%	26.32%	45.45%	40.00%	66.67%	47.06%	33.33%	25.00%	40.00%	45.45%	40.00%	44.44%				41.15%
4th Down Conv (M/A)	1-3	0-1	1-1	2-3	1-1	1-1	0-0	2-2	2-2	0-0	2-4	1-3	0-0	1-2				14-23
4th Down Conv Pct	33.33%	0	100.00%	66.67%	100%	100.00%	0.00%	100.00%	100.00%	0.00%	50.00%	33.33%	0.00%	50.00%				60.87%
Red Zone Conv (M/A)	2-2	2-6	3-5	2-5	4-5	3-3	2-4	2-2	3-3	2-5	2-3	1-2	2-3	1-4				31-52
Red Zone Conv Pct	100%	33.33%	60.00%	40.00%	80.00%	100.00%	50.00%	100.00%	100.00%	40.00%	66.67%	50.00%	66.67%	25.00%				59.62%
Goal to Go Conv (M/A)	1-1	2-3	2-2	2-2	3-3	1-1	2-2	0-0	3-3	2-3	1-1	1-2	2-2	1-2				23-27
Goal to Go Conv Pct	100%	66.67%	100.00%	100.00%	100%	100.00%	100.00%	0.00%	100.00%	66.67%	100.00%	50.00%	100.00%	50.00%				85.19%
Total Net Yards	248	532	368	430	368	362	369	340	194	264	420	355	263	318				4831
Total Off. Plays	64	83	65	93	61	51	64	68	56	58	79	62	69	78				951
Avg. Gain Per Play	3.9	6.4	5.7	4.6	6.0	7.1	5.8	5.0	3.5	4.6	5.3	5.7	3.8	4.1				5.1
Net Yards Rushing	86	212	180	177	184	146	103	93	69	66	103	270	102	201				1992
Total Rushing Plays	22	40	37	37	36	22	35	31	26	29	25	39	34	42				455
Avg. Gain Per Rush	3.9	5.3	4.9	4.8	5.1	6.6	2.9	3.0	2.7	2.3	4.1	6.9	3.0	4.8				4.4
Net Yards Passing	162	320	188	253	184	216	266	247	125	198	317	85	161	117				2839
Times Sacked	6	3	1	7	3	0	1	3	3	2	2	2	4	4				41
Yards Lost on Sacks	56	27	9	45	13	0	9	18	18	15	6	8	30	36				290
Gross Yards Passing	218	347	197	298	197	216	275	265	143	213	323	93	191	153				3129
Pass Attempts	36 22	40 27	27	49	22	29	28	34 23	27	27	52	21	31 20	32 23				455 301
Pass Completions			18	30	14 63.64%	18	22		19 70.37%	19	35	11	64.52%	71.88%				66.15%
Completion Pct	61.11% 3.9	67.50% 7.4	66.67% 6.7	61.22%	7.4	62.07% 7.4	78.57% 9.2	67.65% 6.7	4.2	70.37% 6.8	67.31% 5.9	52.38% 3.7	4.6	3.3				5.7
Avg. Gain Per Pass Interceptions	1	0	2	4.5 0	0	1	1	2	1	0.8	4	1	0	1				14
Fumbles / Fum. Lost	2-2	1-1	1-1	1-0	0-0	0-0	0-0	1-0	0-0	1-0	4-1	5-3	1-0	5-3				22-11
Penalties	7	5	4	8	7	7	6	11	4	8	5	5	2	7				86
PenaltyYards	57	45	24	98	44	91	31	161	19	49	52	50	15	68				804
Punts	3	2	1	5	4	2	2	4	5	5	2	2	5	3				45
Gross Punting Average	50.3	47.0	42.0	37.6	42.5	53.5	47.0	47.0	43.4	41.0	40.0	47.5	38.4	47.7				43.7
Touchbacks	0	0	0	0	1	0	0	0	0	0	0	0	0	0				1
Inside20	0	1	0	1	1	0	2	2	3	1	1	0	2	0				14
Punts Blocked	0	0	0	0	0	0	0	0	0	0	0	0	0	0				0
Net Punting Average	42.3	47.0	42.0	31.2	37.5	50.5	47.0	40.3	42.0	40.2	35.0	36.0	38.4	34.7				39.4
Punt Returns	0	3	3	3	0	1	0	2	1	1	4	0	3	2				23
Punt Return Yards	0	32	44	44	0	0	0	21	11	9	20	0	13	48				242
Punt Return Avg.	0.0	10.7	14.7	14.7	0.0	0.0	0.0	10.5	11.0	9.0	5.0	0.0	4.3	24.0				10.5
Fair Catches	1	1	1	3	2	1	1	0	1	3	2	1	1	1				19
Kickoff Returns	1	6	2	0	0	7	1	0	2	3	5	4	1	2				34
Kickoff Return Yards	14	100	31	0	0	132	17	0	50	54	88	88	25	40				639
Kickoff Return Avg.	14.0	16.7	15.5	0.0	0.0	18.9	17.0	0.0	25.0	18.0	17.6	22.0	25.0	20.0				18.8
Time of Possession	26:39	42:33	34:06	40:42	31:30	27:10	36:21	34:59	27:39	31:27	30:22	31:02	36:57	39:08				32:48
Turnover Ratio	-2	-1	-3	+1	+2	0	+2	+1	+1	+1	-5	-4	+4	-4				-7

					20	21 TFN	NESSE	F TITAN	IS GAM	F-BY-G	AME DE	FENSE						
							NEGOL											
	Ari	(e)	Q N	Σ×		ᄔ		<u>N</u>	LAR	0	HOU	쀨	JAX		li.	_	НОО	<u>s</u>
	2 A	19 @	26 II	8	(9)	BUF	δ	(9)	8	8		@	7,	@	SF	ΜĀ	8	Totals
	± 1			က	6	48	24	34	۷,	4	, 21	/ 28	12	19	23	N	o	<u>-</u>
	Sept 12	Sept	Sept	Oct	AX	Oct	Oct	Oct	Š	Nov	Š	Š	Dec	Dec	Dec	Jan	Jan	2021
Points	38	30	16	27	19	31	3	31	16	21	22	36	0	19			,	309
1st Qtr	10	3	0	0	6	3	0	14	3	0	3	7	0	0				49
2nd Qtr	14	21	10	7	7	17	0	3	0	6	9	9	0	3				106
3rd Qtr	14	0	3	3	0	11	3	7	3	6	7	10	0	7				74
4th Qtr	0	6	3	14	6	0	0	7	10	9	3	10	0	9				77
Overtime	0	0	0	3	0	0	0	0	0	0	0	0	0	0				3
TDs (Ru-P-Ret)	1-4-0	2-2-0	1-0-0	1-2-0	2-1-0	0-3-0	0-0-0	1-3-0	0-1-0	1-2-0	2-0-0	1-2-0	0-0-0	1-0-0				13-20-0
PATs (M/A)	5-5	3-4	1-1	3-3	1-2	2-2	0-0	4-4	1-1	0-2	1-2	3-3	0-0	1-1				25-30
2PT Convs (M/A)	0-0	0-0	0-0	0-0 2-2	0-1	1-1	0-0	0-0	0-0	0-1	0-0	0-0	0-0	0-0				1-3
FGs (M/A)	1-2 0	1-1 0	3-4 0	0	0-1 0	3-3 0	1-2 0	1-1 0	3-3 0	1-1 0	3-3 0	5-6 0	0-0 0	4-5 0				28-34 0
Safeties First Downs	22	17	19	16	24	28	22	24	22	22	15	23	9	12				275
Rushing	7	5	7	4	9	3	4	9	5	5	8	6	0	2				74
Passing	13	10	8	11	12	22	16	10	16	14	5	15	9	7				168
Penalty	2	2	4	1	3	3	2	5	1	3	2	2	0	3				33
3rd Down Conv (M/A)	7-13	4-12	3-12	6-14	3-10	7-13	4-11	7-16	4-15	5-12	6-17	4-10	5-13	2-11				67-179
3rd Down Conv Pct	53.85%	33.33%	25.00%	42.86%	30.00%	53.85%	36.36%	43.75%	26.67%	41.67%	35.29%	40.00%	38.46%	18.18%				37.43%
4th Down Conv (M/A)	0-0	0-0	2-2	0-0	1-3	0-1	2-3	2-3	2-3	0-0	1-1	0-0	1-2	0-0				11-18
4th Down Conv Pct	0.00%	0	100.00%	0.00%	33.33%	0.00%	66.67%	66.67%	66.67%	0.00%	100.00%	0.00%	50.00%	0.00%				61.11%
Red Zone Conv (M/A)	4-5	2-3	1-3	2-4	3-5	2-5	0-3	4-5	1-3	3-4	2-4	2-5	0-0	1-3				27-52
Red Zone Conv Pct	80.00%	66.67%	33.33%	50.00%	60.00%	40.00%	0.00%	80.00%	33.33%	75.00%	50.00%	40.00%	0.00%	33.33%				51.92%
Goal to Go Conv (M/A)	2-3	2-2	0-2	2-3	3-5	1-2	0-0	4-4	1-2	0-1	2-3	1-2	0-0	1-1				19-30
Goal to Go Conv Pct	66.67%	100%	0	66.67%	60.00%	50.00%	0.00%	100.00%	50.00%	0.00%	66.67%	50.00%	0.00%	100.00%		_		63.33%
Total Net Yards	416 67	397 52	265	355 60	454 66	417 73	334 68	307 72	347 74	373 61	190 62	394 58	192 51	168				4609
Total Off. Plays Avg. Gain Per Play	6.2	7.6	57 4.6	5.9	6.9	5.7	4.9	4.3	4.7	6.1	3.1	6.8	3.8	45 3.7				866 5.3
Net Yards Rushing	136	7.0	87	66	198	82	77	83	94	86	83	105	8	35				1217
Total Rushing Plays	33	18	18	25	31	23	13	20	21	21	38	24	8	17				310
Avg. Gain Per Rush	4.1	4.3	4.8	2.6	6.4	3.6	5.9	4.2	4.5	4.1	2.2	4.4	1.0	2.1				3.9
Net Yards Passing	280	320	178	289	256	335	257	224	253	287	107	289	184	133				3392
Times Sacked	2	3	2	1	2	3	4	1	5	4	0	2	3	3				35
Yards Lost on Sacks	9	23	16	8	17	18	31	7	41	22	0	21	37	15				265
Gross Yards Passing	289	343	194	297	273	353	288	231	294	309	107	310	221	148				3657
Pass Attempts	32	31	37	34	33	47	51	51	48	36	24	32	40	25				521
Pass Completions	21	22	19	21	23	35	31	27	31	21	14	23	24	16				328
Completion Pct	65.63%	70.97%	51.35%	61.76%	69.70%	74.47%	60.78%	52.94%	64.58%	58.33%	58.33%	71.88%	60.00%	64.00%				62.96%
Avg. Gain Per Pass	8.2	9.4	4.6	8.3	7.3	6.7	4.7	4.3	4.8	7.2	4.5	8.5	4.3	4.8				6.1
Interceptions	1	0	0	1	1	1	1	2	2	0	0	0	4	0		_		13
Fumbles / Fum. Lost	1-0 8	0-0 10	1-0 4	3-0	1-1 4	1-0 8	3-2 9	2-1 9	0-0 12	1-1 9	1-0	0-0	0-0 9	0-0 5				14-5 104
Penalties PenaltyYards	8 59	100	66	6 65	33	60	9 77	75	12 115	65	7 50	35	9 79	30				909
Punts	3	6	4	6	2	2	2	4	4	5	7	1	5	5				56
Gross Punting Average	48.0	51.7	49.3	46.2	40.0	46.5	46.5	45.5	49.8	40.4	43.9	48.0	45.0	39.8				45.6
Touchbacks	1	2	0	0	0	0	0	0	1	1	0	0	0	0				5
Inside20	2	2	1	2	0	0	1	2	0	1	5	1	3	1				21
Punts Blocked	0	0	0	0	0	0	0	0	0	0	0	0	0	0				0
Net Punting Average	41.3	39.7	38.3	38.8	40.0	46.5	46.5	40.3	42.0	34.6	41.0	48.0	42.4	30.2				39.5
Punt Returns	2	0	0	2	0	2	0	2	1	1	1	2	0	3				16
Punt Return Yards	24	0	0	32	0	6	0	27	7	4	10	23	0	39				172
Punt Return Avg.	12.0	0	0	16.0	0.p	3.0	0.0	13.5	7.0	4.0	10.0	11.5	0.0	13.0				10.8
Fair Catches	0	1	0	2	3	0	0	1	2	1	0	0	4	0				14
Kickoff Returns	1	3	2	4	4	3	0	3	2	6	1	3	1	2				35
Kickoff Return Yards	22	30	33	81	85	77	0	76	34	127	17	84	16	38				720
Kickoff Return Avg.	22.0	10	16.5	20.3	21.3	25.7	0.0	25.3	17.0	21.2	17.0	28.0	16.0	19.0				20.6
Time of Possession	33:21	22:42	25:54	29:03	28:30	32:50	23:39	30:58	32:21	28:33	29:38	28:58	23:03	20:52				27:12

			2021	TENNESSEE TIT	ANS GAME-BY-GA	ME INDIVIDUAL	LEADERS		
Date	Орр	PASSING YDS.	RUSHING YDS.	RUSHING ATT.	RECEPTIONS	RECEIVING YDS.	TOTAL TACKLES	SACKS	INTERCEPTIONS
Sep 12	Ari	R. Tannehill (212)	D. Henry (58)	D. Henry (17)	A. Brown, C. Rogers (4)	C. Rogers (62)	J. Jenkins (8)	H. Landry, J. Simmons (1)	K. Byard (1)
Sep 19	@ Sea	R. Tannehill (347)	D. Henry (182)	D. Henry (35)	D. Henry, J. Jones (6)	J. Jones (128)	H. Landry III (7)	D. Autry (1.5)	None
Sep 26	Ind	R. Tannehill (197)	D. Henry (113)	D. Henry (28)	N. Westbrook-Ikhine (4)	N. Westbrook-lkhine (53)	D. Long Jr., R. Evans (8)	O. Adeniyi (1.5)	None
Oct 3	@ NYJ	R. Tannehill (298)	D. Henry (157)	D. Henry (33)	J. McNichols (8)	J. McNichols (74)	H. Landry III (7)	H. Landry III (1)	K. Fulton (1)
Oct 10	@ Jax	R. Tannehill (197)	D. Henry (130)	D. Henry (29)	M. Johnson, A. Brown, A. Firkser (3)	M. Johnson (52)	D. Long Jr. (12)	H. Landry III (2)	K. Byard (1)
Oct 18	Buf	R. Tannehill (216)	D. Henry (143)	D. Henry (20)	A. Brown (7)	A. Brown (91)	D. Long Jr. (14)	H. Landry III (2)	K. Byard (1)
Oct 24	кс	R. Tannehill (270)	D. Henry (86)	D. Henry (29)	A. Brown (8)	A. Brown (133)	D. Cruikshank, D. Long Jr., E. Molden (8)	D. Autry (2)	R. Evans (1)
Oct 31	@ Ind	R. Tannehill (265)	D. Henry (68)	D. Henry (28)	A. Brown (10)	A. Brown (155)	D. Long (9)	H. Landry III (1)	K. Byard, E. Molden (1)
Nov 7	@ LAR	R. Tannehill (143)	D. Foreman (29)	A. Peterson (10)	A. Brown (5)	A. Brown (42)	A. Hooker (12)	J. Simmons (3)	D. Long Jr., K. Byard (1)
Nov 14	NO	R. Tannehill (213)	D. Foreman (30)	D. Foreman (11)	M. Johnson (5)	M. Johnson (100)	J. Brown, M. Rice (10)	J. Simmons (2)	None
Nov 21	Hou	R. Tannehill (323)	A. Peterson (40)	A. Peterson (9)	D. Hilliard (8)	N. Westbrook-Ikhine (107)	J. Brown (14)	None	None
Nov 28	@ NE	R. Tannehill (93)	D. Hilliard (131)	D. Foreman (19)	N. Westbrook-Ikhine, C. Hollister (2)	N. Westbrook-Ikhine (25)	K. Byard (12)	K. Byard (1)	None
Dec 12	Jax	R. Tannehill (191)	D. Foreman (47)	D. Foreman (13)	A. Firkser, J. Jones (4)	G. Swaim (45)	R. Evans (6)	D. Roberson, H. Landry, D. Autry (1)	R. Evans, B. Skrine, K. Fulton, J. Brown (1)
Dec 19	@ Pit	R. Tannehill (153)	D. Foreman (108)	D. Foreman (22)	N. Westbrook-Ikhine, C. Rogers, D. Hilliard (4)	N. Westbrook-lkhine (32)	Z. Cunningham (6)	N. Jones, B. Dupree, D. Autry (1)	None
Dec 23	SF								
Jan 2	Mia								
Jan 9	@ Hou								

			2	021 OPPONENTS	GAME-BY-GAME	INDIVIDUAL LEA	ADERS		
Date	Орр	PASSING YDS.	RUSHING YDS.	RUSHING ATT.	RECEPTIONS	RECEIVING YDS.	TOTAL TACKLES	SACKS	INTERCEPTIONS
Sep 12	Ari	K. Murray (289)	C. Edmonds (63)	J. Conner (16)	D. Hopkins (6)	D. Hopkins (83)	I. Simmons (9)	C. Jones (5)	I. Simmons (1)
Sep 19	@ Sea	R. Wilson (343)	C. Carson (31)	C. Carson (13)	T. Lockett (8)	T. Lockett (178)	B. Wagner (20)	B. Wagner, A. Woods, A. Robinson (1)	None
Sep 26	Ind	C. Wentz (194)	J. Taylor (64)	J. Taylor (10)	M. Pittman (6)	M. Pittman (68)	J. Blackmon (11)	B. Okereke (1)	K. Moore, D. Leonard (1)
Oct 3	@ NYJ	Z. Wilson (297)	Mi. Carter (38)	Mi. Carter (13)	J. Crowder (7)	C. Davis (111)	C. Mosley (13)	Q. Williams (2)	None
Oct 10	@ Jax	T. Lawrence (273)	J. Robinson (149)	J. Robinson (18)	D. Arnold, J. Agnew (6)	D. Arnold (64)	J. Allen, D. Hamilton (7)	D. Smoot (1.5)	None
Oct 18	Buf	J. Allen (353)	D, Singletary (27)	J. Allen (9)	S. Diggs (9)	E. Sanders (91)	T. Edmunds (10)	None	J. Poyer (1)
Oct 24	KC	P. Mahomes (206)	P. Mahomes (35)	P. Mahomes (6)	T. Kelce (7)	B. Pringle (73)	N. Bolton (15)	B. Niemann (1)	W. Gay (1)
Oct 31	@ Ind	C. Wentz (231)	J. Taylor (70)	J. Taylor (16)	M. Pittman (10)	M. Pittman (86)	B. Okereke (12)	D. Buckner, T. Lewis, K. Turay (1)	K. Moore, T. Lewis (1)
Nov 7	@ LAR	M. Stafford (294)	D. Henderson (55)	D. Henderson (11)	С. Кирр (11)	R. Woods (98)	J. Fuller (7)	L. Floyd, A. Donald (1)	J. Ramsey (1)
Nov 14	NO	T. Siemian (298)	M. Ingram II (47)	M. Ingram II (14)	A. Trautman (5)	D. Harris (84)	M. Lattimore, D. Davis (6)	M. Davenport (2)	None
Nov 21	Hou	T. Taylor (107)	R. Burkhead (40)	R. Burkhead (18)	C. Conley (4)	C. Conley (37)	K. Grugier-Hill (12)	R. Blacklock, J. Martin (1)	D. King (2)
Nov 28	@ NE	M. Jones (310)	R. Stevenson (46)	D. Harris (11)	J. Meyers, K. Bourne (5)	J. Meyers (98)	J. Bentley (10)	J. Bentley, M. Judon (1)	J. Jackson (1)
Dec 12	Jax	T. Lawrence (221)	J. Robinson (4)	J. Robinson (6)	M. Jones (6)	M. Jones (70)	D. Wilson, M. Jack (10)	D. Wilson, R. Robertson- Harris, D. Smoot, J. Ward (1)	None
Dec 19	@ Pit	B. Roethlisberger (148)	N. Harris (18)	N. Harris (12)	D. Johnson (5)	D. Johnson (38)	M. Fitzpatrick (14)	T. Watt (1.5)	J. Schobert (1)
Dec 23	SF								
Jan 2	Mia								
Jan 9	@ Hou								

				2	021 TENNES	SSEE TITAN	S GAME-BY-GA	ME START	ERS			
BOLD de	enotes rooki	е				OF	FENSE					
Date	Орр	WR/TE	LT	LG	С	RG	RT	TE	RB/FB/WR/TE	QB	WR	RB
Sep 12	Ari	J. Jones (WR)	T. Lewan	R. Saffold	B. Jones	N. Davis	D. Quessenberry	G. Swaim	M. Pruitt (TE)	R. Tannehill	A. Brown	D. Henry
Sep 19	@ Sea	J. Jones (WR)	T. Sambrailo	R. Saffold	B. Jones	N. Davis	D. Quessenberry	G. Swaim	K. Blasingame (FB)	R. Tannehill	A. Brown	D. Henry
Sep 26	Ind	J. Jones (WR)	T. Lewan	R. Saffold	B. Jones	N. Davis	D. Quessenberry	G. Swaim	N. Westbrook-Ikhine (WR)	R. Tannehill	A. Brown	D. Henry
Oct 3	@ NYJ	A. Firkser (TE)	T. Lewan	R. Saffold	B. Jones	N. Davis	D. Quessenberry	G. Swaim	M. Pruitt (TE)	R. Tannehill	N. Westbrook-Ikhine	D. Henry
Oct 10	@ Jax	M. Johnson (WR)	T. Lewan	R. Saffold	B. Jones	N. Davis	D. Quessenberry	G. Swaim	K. Blasingame (FB)	R. Tannehill	A. Brown	D. Henry
Oct 18	Buf	J. Jones (WR)	T. Lewan	R. Saffold	B. Jones	N. Davis	D. Quessenberry	G. Swaim	C. Rogers (WR)	R. Tannehill	A. Brown	D. Henry
Oct 24	KC	J. Jones (WR)	K. Lamm	R. Saffold	B. Jones	N. Davis	D. Quessenberry	G. Swaim	K. Blasingame (FB)	R. Tannehill	A. Brown	D. Henry
Oct 31	@ Ind	M. Johnson (WR)	T. Lewan	R. Saffold	B. Jones	N. Davis	D. Quessenberry	G. Swaim	M. Pruitt (TE)	R. Tannehill	A. Brown	D. Henry
Nov 7	@ LAR	J. Jones (WR)	B. Hart	R. Saffold	B. Jones	A. Brewer	D. Quessenberry	G. Swaim	M. Pruitt (TE)	R. Tannehill	A. Brown	A. Peterson
Nov 14	NO	N. Westbrook-Ikhine (WR)	T. Lewan	R. Saffold	B. Jones	N. Davis	D. Quessenberry	G. Swaim	M. Pruitt (TE)	R. Tannehill	A. Brown	D. Foreman
Nov 21	Hou	M. Johnson (WR)	T. Lewan	R. Saffold	B. Jones	A. Brewer	D. Quessenberry	M. Pruitt	T. Carter (FB)	R. Tannehill	A. Brown	A. Peterson
Nov 28	@ NE	N. Westbrook-Ikhine (WR)	T. Lewan	R. Saffold	B. Jones	A. Brewer	D. Quessenberry	G. Swaim	T. Carter (FB)	R. Tannehill	C. Hollister	D. Hilliard
Dec 12	Jax	J. Jones (WR)	T. Lewan	R. Saffold	B. Jones	N. Davis	D. Quessenberry	G. Swaim	D. Foreman (RB)	R. Tannehill	N. Westbrook-Ikhine	D. Hilliard
Dec 19	@ Pit	J. Jones (WR)	T. Lewan	A. Brewer	B. Jones	N. Davis	D. Quessenberry	G. Swaim	M. Pruitt (TE)	R. Tannehill	N. Westbrook-Ikhine	D. Hilliard
Dec 23	SF											
Jan 2	Mia											
Jan 9	@ Hou											

BOLD de	enotes rookie)				DEFE	NSE					
Date	Орр	DE	NT/DT	DT	OLB	ILB	ILB	DE/OLB/DB	СВ	СВ	S	S
Sep 12	Ari	L. Murchinson	T. Tart (NT)	J. Simmons	H. Landry III	J. Brown	R. Evans	B. Dupree (OLB)	K. Fulton	J. Jenkins	A. Hooker	K. Byard
Sep 19	@ Sea	L. Murchinson	T. Tart (NT)	J. Simmons	H. Landry III	D. Long Jr.	R. Evans	B. Dupree (OLB)	K. Fulton	J. Jenkins	B. McDougald	K. Byard
Sep 26	Ind	D. Autry	T. Tart (NT)	J. Simmons	H. Landry III	D. Long Jr.	R. Evans	C. Jackson (DB)	K. Fulton	J. Jenkins	D. Cruikshank	K. Byard
Oct 3	@ NYJ	D. Autry	T. Tart (NT)	J. Simmons	H. Landry III	D. Long Jr.	R. Evans	A. Bledsoe (DE)	K. Fulton	J. Jenkins	D. Cruikshank	K. Byard
Oct 10	@ Jax	D. Autry	T. Tart (NT)	J. Simmons	H. Landry III	D. Long Jr.	R. Evans	A. Bledsoe (DE)	K. Fulton	J. Jenkins	D. Cruikshank	K. Byard
Oct 18	Buf	D. Autry	T. Tart (NT)	J. Simmons	H. Landry III	D. Long Jr.	R. Evans	E. Molden (DB)	C. Farley	J. Jenkins	A. Hooker	K. Byard
Oct 24	KC	D. Autry	T. Tart (NT)	J. Simmons	H. Landry III	D. Long Jr.	R. Evans	E. Molden (DB)	G. Mabin	J. Jenkins	D. Cruikshank	K. Byard
Oct 31	@ Ind	D. Autry	E. Ankou (NT)	J. Simmons	H. Landry III	D. Long Jr.	M. Rice	E. Molden (DB)	G. Mabin	J. Jenkins	A. Hooker	K. Byard
Nov 7	@ LAR	D. Autry	T. Tart (NT)	J. Simmons	H. Landry III	D. Long Jr.	J. Brown	E. Molden (DB)	C. Jackson	J. Jenkins	A. Hooker	K. Byard
Nov 14	NO	D. Autry	N. Jones (DT)	J. Simmons	H. Landry III	J. Brown	M. Rice	L. Murchison (DE)	K. Fulton	J. Jenkins	A. Hooker	K. Byard
Nov 21	Hou	D. Autry	T. Tart (NT)	J. Simmons	H. Landry III	J. Brown	M. Rice	L. Murchison (DE)	K. Fulton	C. Jackson	A. Hooker	K. Byard
Nov 28	@ NE	D. Autry	K. Peko (DT)	J. Simmons	H. Landry III	J. Brown	M. Rice	E. Molden (DB)	K. Fulton	J. Jenkins	A. Hooker	K. Byard
Dec 12	Jax	D. Autry	N. Jones (DT)	J. Simmons	H. Landry III	J. Brown	R. Evans	E. Molden (DB)	K. Fulton	B. Skrine	A. Hooker	K. Byard
Dec 19	@ Pit	K. Peko	N. Jones (DT)	J. Simmons	H. Landry III	Z. Cunningham	R. Evans	B. Dupree (OLB)	K. Fulton	B. Skrine	A. Hooker	K. Byard
Dec 23	SF											
Jan 2	Mia											

@ Hou

Jan 9

2021 TENNESSEE TITANS INDIVIDUAL GAME-BY-GAME PASSING STATISTICS

							R'	YAN TA	NNEHIL	L							
											PASSING	i					
Date		Opp	W-L	GP/GS	Att	Cmp	Pct	Yds	Yd/Att	TD	TD%	Int	Int%	Lg	Sk	Yds	Rat
Sep 12		Ari	L	S	35	21	60.0	212	6.1	1	2.9	1	2.9	39	6	56	74.9
Sep 19	@	Sea	W	S	40	27	67.5	347	8.7	0	0.0	0	0.0	51	3	27	94.5
Sep 26		Ind	W	S	27	18	66.7	197	7.3	3	11.1	2	7.4	26	1	9	94.2
Oct 3	@	NYJ	L	S	49	30	61.2	298	6.1	1	2.0	0	0.0	27	7	45	85.2
Oct 10	@	Jax	W	S	22	14	63.6	197	9.0	1	4.5	0	0.0	26	3	13	107.6
Oct 18		Buf	W	S	29	18	62.1	216	7.4	0	0.0	1	3.4	48	0	0	70.5
Oct 24		KC	W	S	27	21	77.8	270	10.0	1	3.7	1	3.7	46	1	9	105.2
Oct 31	@	Ind	W	S	33	23	69.7	265	8.0	3	9.1	2	6.1	57t	3	18	98.7
Nov 7	@	LAR	W	S	27	19	70.4	143	5.3	1	3.7	1	3.7	16	3	18	79.7
Nov 14		NO	W	S	27	19	70.4	213	7.9	1	3.7	0	0.0	50	2	15	105.9
Nov 21		Hou	L	S	52	35	67.3	323	6.2	1	1.9	4	7.7	46	2	6	58.4
Nov 28	@	NE	L	S	21	11	52.4	93	4.4	1	4.8	1	4.8	24	2	8	60.2
Dec 12		Jax	W	S	31	20	64.5	191	6.2	0	0.0	0	0.0	24	4	30	81.5
Dec 19	@	Pit	L	S	32	23	71.9	153	4.8	0	0.0	1	3.1	18	4	36	68.9
2021 Tota	ıls		9-5	14 / 14	452	299	66.2	3,118	6.9	14	3.1	14	3.1	57t	41	290	83.4

							LO	GAN W	OODSIE	ÞΕ							
											PASSING	ì					
Date		Opp	W-L	GP/GS	Att	Cmp	Pct	Yds	Yd/Att	TD	TD%	Int	Int%	Lg	Sk	Yds	Rat
Sep 12		Ari	L	DNP	0	0	-	0	-	0	-	0	-	0	0	0	-
Sep 19	@	Sea	W	DNP	0	0	-	0	-	0	-	0	-	0	0	0	-
Sep 26		Ind	W	DNP	0	0	-	0	-	0	-	0	-	0	0	0	-
Oct 3	@	NYJ	L	DNP	0	0	-	0	-	0	-	0	-	0	0	0	-
Oct 10	@	Jax	W	DNP	0	0	-	0	-	0	-	0	-	0	0	0	-
Oct 18		Buf	W	DNP	0	0	-	0	-	0	-	0	-	0	0	0	-
Oct 24		KC	W	р	0	0	-	0	-	0	-	0	-	0	0	0	-
Oct 31	@	Ind	W	р	0	0	-	0	-	0	-	0	-	0	0	0	-
Nov 7	@	LAR	W	р	0	0	-	0	-	0	-	0	-	0	0	0	-
Nov 14		NO	W	DNP	0	0	-	0	-	0	-	0	-	0	0	0	-
Nov 21		Hou	L	DNP	0	0	-	0	-	0	-	0	-	0	0	0	-
Nov 28	@	NE	L	R/C	0	0	-	0	-	0	-	0	-	0	0	0	-
Dec 12		Jax	W	р	0	0	-	0	-	0	-	0	-	0	0	0	-
Dec 19	@	Pit	L	DNP	0	0	-	0	-	0	-	0	-	0	0	0	-
2021 Tota	ıls		9-5	4 / 0	0	0	-	-	-	0	-	0	-	0	0	0	-

Other passers: Matthias Farley (1 for 6 yards vs. Ari 9/12), Derrick Henry (1 for 5 yards and a touchdown vs. KC 10/24)

2021 TENNESSEE TITANS INDIVIDUAL GAME-BY-GAME RUSHING STATISTICS

		K	HAF	RIB	LAS	SINGAN	IE (RB/	FB)						DARR	YNT	ON EV	ANS (R	B)		
								RUSHING	3									RUSHING	3	
Date		Орр	G	P/0	SS	Att	Yds	Avg	Lg	TD	Date		Opp	GP/	GS	Att	Yds	Avg	Lg	TD
Sep 12		Ari		р		0	0	-	0	0	Sep 12		Ari							
Sep 19	@	Sea		S		0	0	-	0	0	Sep 19	@	Sea							
Sep 26		Ind		IA		0	0	-	0	0	Sep 26		Ind	Place	ed o	n Injure	ed Res	erve Lis	st on S	Sept. 2
Oct 3	@	NYJ		р		0	0	-	0	0	Oct 3	@	NYJ				202	1.		
Oct 10	@	Jax		S		0	0	-	0	0	Oct 10	@	Jax							
Oct 18		Buf		р		0	0	-	0	0	Oct 18		Buf							
Oct 24		KC		S		0	0	-	0	0	Oct 24		KC	р		2	7	3.5	5	0
Oct 31	@	Ind		IA		0	0	-	0	0	Oct 31	@	Ind							
Nov 7	@	LAR	DI	200	d c	n Iniur	ad Ras	serve Li	et on N	01/ 6	Nov 7	@	LAR							
Nov 14		NO	٠.	ace	uu	iii iiijuii			St OII IN	OV. 0,	Nov 14		NO	Place	ad o	o Injure	d Res	erve Lis	et on C)ct 20
Nov 21		Hou					202	1.			Nov 21		Hou	1 lace	o Oi	iiijuie			31 011 0	/CL 23
Nov 28	@	NE		р		3	6	2.0	3	0	Nov 28	@	NE				202	1.		
Dec 12		Jax		IA		0	0	-	0	0	Dec 12		Jax							
Dec 19	@	Pit		р		0	0	-	0	0	Dec 19	@	Pit							
2021 Total	s		8	1	3	3	6	2.0	3	0	2021 Tot	als		1 /	0	2	7	3.5	5	10
	D'ONTA FOREMAN (RB)													DONT	REL	L HILLI	ARD (F	(B)		

			D'ONTA F	OREM	AN (RB)						DONTREL	L HILL	IARD (R	(B)		
					F	RUSHING	3								RUSHING	}	
Date		Opp	GP/GS	Att	Yds	Avg	Lg	TD	Date		Opp	GP/GS	Att	Yds	Avg	Lg	TD
Sep 12		Ari							Sep 12		Ari						
Sep 19	@	Sea							Sep 19	@	Sea						
Sep 26		Ind							Sep 26		Ind	Signed t	o the F	Practice	Same	d on O	ct 27
Oct 3	@	NYJ	Signed	to the	Titans	active	roster t	from	Oct 3	@	NYJ	Oigilea t	o uic i	202		2 011 01	ot. 21,
Oct 10	@	Jax	prac	ctice so	quad or	Nov.	6, 2021	١.	Oct 10	@	Jax			202	١.		
Oct 18		Buf			•				Oct 18		Buf						
Oct 24		KC							Oct 24		KC						
Oct 31	@	Ind							Oct 31	@	Ind	р	0	0	-	0	0
Nov 7	@	LAR	р	5	29	5.8	11	0	Nov 7	@	LAR	PS	0	0	-	0	0
Nov 14		NO	S	11	30	2.7	6	0	Nov 14		NO	PS	0	0	-	0	0
Nov 21		Hou	р	7	25	3.6	9	0	Nov 21		Hou	р	7	35	5.0	16	0
Nov 28	@	NE	р	19	109	5.7	30	0	Nov 28	@	NE	S	12	131	10.9	68t	1
Dec 12		Jax	S	13	47	3.6	8	1	Dec 12		Jax	S	6	13	2.2	4	0
Dec 19	@	Pit	р	22	108	4.9	20	0	Dec 19	@	Pit	S	9	49	5.4	15	0
2021 Tota	ıls		6 / 2	77	348	4.5	30	1	2021 Tota	als		5 / 3	34	228	6.7	68t	1

			DERRIC	K HENR	Y (RB)							JEREMY N	ICNICH	IOLS (R	B)		
					F	RUSHING	}							F	RUSHING	ì	
Date		Opp	GP/GS	Att	Yds	Avg	Lg	TD	Date		Орр	GP/GS	Att	Yds	Avg	Lg	TD
Sep 12		Ari	S	17	58	3.4	19	0	Sep 12		Ari	р	2	9	4.5	8	0
Sep 19	@	Sea	S	35	182	5.2	60t	3	Sep 19	@	Sea	р	1	3	3.0	3	0
Sep 26		Ind	S	28	113	4.0	19	0	Sep 26		Ind	р	2	6	3.0	5	0
Oct 3	@	NYJ	S	33	157	4.8	22	1	Oct 3	@	NYJ	р	1	11	11.0	11	0
Oct 10	@	Jax	S	29	130	4.5	15	3	Oct 10	@	Jax	р	1	9	9.0	9	0
Oct 18		Buf	S	20	143	7.2	76t	3	Oct 18		Buf	р	0	0	-	0	0
Oct 24		KC	S	29	86	3.0	11	0	Oct 24		KC	р	0	0	-	0	0
Oct 31	@	Ind	S	28	68	2.4	9	0	Oct 31	@	Ind	р	0	0	-	0	0
Nov 7	@	LAR		-					Nov 7	@	LAR	р	7	24	3.4	14	0
Nov 14		NO							Nov 14		NO	р	4	7	1.8	4	0
Nov 21		Hou	Placed o	n Injur	ed Res	erve Li	st on N	Nov. 1,	Nov 21		Hou	IA	0	0	-	0	0
Nov 28	@	NE			202	1.			Nov 28	@	NE	IA	0	0	-	0	0
Dec 12		Jax							Dec 12		Jax	р	8	16	2.0	12	0
Dec 19	@	Pit							Dec 19	@	Pit	р	6	26	4.3	9	0
2021 Total	ls		8 / 8	219	937	4.3	76t	10	2021 Tota	als		12 / 0	32	111	3.5	14	0

			ADR	lΑ	ΝP	ETERS	ON (RE	3)						MEKHIS	SARGE	NT (RB))		
								RUSHING								F	RUSHING	;	
Date		Opp	GP	/ (SS	Att	Yds	Avg	Lg	TD	Date		Opp	GP/GS	Att	Yds	Avg	Lg	TD
Sep 12		Ari									Sep 12		Ari	р	1	2	2.0	2	0
Sep 19	@	Sea									Sep 19	@	Sea	р	0	0	-	0	0
Sep 26		Ind									Sep 26		Ind	р	1	2	2.0	2	0
Oct 3	@	NYJ	S	igi	ned	I to the	Titans	active ro	oste	r from	Oct 3	@	NYJ	IA	0	0	-	0	0
Oct 10	@	Jax		ŗ	orac	ctice so	uad or	n Nov. 5.	202	21.	Oct 10	@	Jax	IA	0	0	-	0	0
Oct 18		Buf									Oct 18		Buf	IA	0	0	-	0	0
Oct 24		KC									Oct 24		KC	Waived	by the	e Titans	on Oc	t. 23, 2	2021.
Oct 31	@	Ind									Oct 31	@	Ind	PS	0	0	0.0	0	0
Nov 7	@	LAR		S		10	21	2.1	6	1	Nov 7	@	LAR						
Nov 14		NO		р		8	21	2.6	6	0	Nov 14		NO						
Nov 21		Hou		S		9	40	4.4	16	0	Nov 21		Hou	Maire	ملد برما لم	a Titani	Ni-		0004
Nov 28	@	NE									Nov 28	@	NE	waive	u by tri	e Titans	S ON INC)V. Z, Z	2021.
Dec 12		Jax	W	ai	ved	by the	Titans	on Nov.	. 23	2021.	Dec 12		Jax						
Dec 19	@	Pit									Dec 19	@	Pit						
2021 Total:	s		3	1	2	27	82	3.0	16	1	2021 Tot	als		0 0	0	Totals	0.0	0	1

			RYAN TA	NNEHI	LL (QB))						LOGAN V	VOODS	IDE (Q	3)		
						RUSHING	;								RUSHING	;	
Date		Opp	GP / GS	Att	Yds	Avg	Lg	TD	Date		Opp	GP / GS	Att	Yds	Avg	Lg	TD
Sep 12		Ari	S	2	17	8.5	16	1	Sep 12		Ari	DNP	0	0	-	0	0
Sep 19	@	Sea	S	4	27	6.8	19	0	Sep 19	@	Sea	DNP	0	0	-	0	0
Sep 26		Ind	S	5	56	11.2	28	0	Sep 26		Ind	DNP	0	0	-	0	0
Oct 3	@	NYJ	S	3	9	3.0	7	0	Oct 3	@	NYJ	DNP	0	0	-	0	0
Oct 10	@	Jax	S	3	21	7.0	8	0	Oct 10	@	Jax	DNP	0	0	-	0	0
Oct 18		Buf	S	2	3	1.5	4t	1	Oct 18		Buf	DNP	0	0	-	0	0
Oct 24		KC	S	2	6	3.0	4	1	Oct 24		KC	р	1	-1	-1.0	-1	0
Oct 31	@	Ind	S	2	26	13.0	13	0	Oct 31	@	Ind	р	1	-1	-1.0	-1	0
Nov 7	@	LAR	S	2	3	1.5	2	1	Nov 7	@	LAR	р	1	-1	-1.0	-1	0
Nov 14		NO	S	5	1	0.2	2	1	Nov 14		NO	DNP	0	0	-	0	0
Nov 21		Hou	S	2	3	1.5	3	0	Nov 21		Hou	DNP	0	0	-	0	0
Nov 28	@	NE	S	5	24	4.8	11	0	Nov 28	@	NE	R/C	0	0	-	0	0
Dec 12		Jax	S	4	29	7.3	17	1	Dec 12		Jax	р	3	-3	-1.0	-1	0
Dec 19	@	Pit	S	5	18	3.6	11	1	Dec 19	@	Pit	DNP	0	0	-	0	0
2021 Tota	ls		14 / 14	46	243	5.3	28	7	2021 Tota	als		4 / 0	6	-6	-1.0	-1	0

		(CAMERON	BATSC	N (WR	2)					Kŀ	HARI BLAS	SINGA	ME (RB	/FB)		
					R	ECEIVIN	G								RECEIVI	NG	
Date		Opp	GP/GS	No	Yds	Avg	Lg	TD	Date		Opp	GP / GS	No	Yds	Avg	Lg	TD
Sep 12		Ari	IA	0	0	-	0	0	Sep 12		Ari	р	0	0	-	0	0
Sep 19	@	Sea	IA	0	0	-	0	0	Sep 19	@	Sea	S	0	0	-	0	0
Sep 26		Ind	р	1	13	13.0	13	0	Sep 26		Ind	IA	0	0	-	0	0
Oct 3	@	NYJ	р	1	2	2	2t	1	Oct 3	@	NYJ	р	0	0	-	0	0
Oct 10	@	Jax	р	0	0	-	0	0	Oct 10	@	Jax	S	0	0	-	0	0
Oct 18		Buf	р	0	0	-	0	0	Oct 18		Buf	р	0	0	-	0	0
Oct 24		KC		•					Oct 24		KC	S	0	0	-	0	0
Oct 31	@	Ind							Oct 31	@	Ind	IA	0	0	-	0	0
Nov 7	@	LAR							Nov 7	@	LAR	Placed o	n Iniu	rod Do	convo l	ict on	Nov 6
Nov 14		NO	Placed of	on Injury	Rese	rve List	t on Oct.	. 19,	Nov 14		NO	riaceu	ni iriju			_151 011	NOV. O,
Nov 21		Hou			202	1.			Nov 21		Hou			20	21.		
Nov 28	@	NE							Nov 28	@	NE	р	0	0	-	0	0
Dec 12		Jax							Dec 12		Jax	IA	0	0	-	0	0
Dec 19	@	Pit							Dec 19	@	Pit	р	0	0	-	0	0
2021 Totals			4 / 0	2	15	7.5	13	1	2021 Totals			8 / 3	0	0	-	0	0

			A.J. B	ROWN	l (WR)							DARRYNT	ON EVA	NS (RE	3)		
					ı	RECEIVII	NG							R	ECEIVIN	G	
Date		Opp	GP/GS	No	Yds	Avg	Lg	TD	Date		Opp	GP/GS	No	Yds	Avg	Lg	TD
Sep 12		Ari	S	4	49	12.3	19	1	Sep 12		Ari						
Sep 19	@	Sea	S	3	43	14.3	15	0	Sep 19	@	Sea						
Sep 26		Ind	S	0	0	-	0	0	Sep 26		Ind	Placed o	n Injure	d Res	erve Lis	st on S	ept. 2,
Oct 3	@	NYJ	IA	0	0	-	0	0	Oct 3	@	NYJ			202	1.		
Oct 10	@	Jax	S	3	38	12.7	22	0	Oct 10	@	Jax						
Oct 18		Buf	S	7	91	13.0	22	0	Oct 18		Buf						
Oct 24		KC	S	8	133	16.6	46	1	Oct 24		KC	р	2	11	5.5	6	0
Oct 31	@	Ind	S	10	155	15.5	57t	1	Oct 31	@	Ind	•	,				
Nov 7	@	LAR	S	5	42	8.4	16	0	Nov 7	@	LAR						
Nov 14		NO	S	1	16	16.0	16	0	Nov 14		NO	Placed or	n Injurc	d Pos	orvo Lie	et on O	ct 20
Nov 21		Hou	S	5	48	9.6	11	0	Nov 21		Hou	r laceu oi	ii iiijuie			St OII C	ot. 29,
Nov 28	@	NE	Placed	on Ini	urod P	ocorvo	List or	Nov	Nov 28	@	NE			202	1.		
Dec 12		Jax	riaceu	OIT III			LIST OI	I INOV.	Dec 12		Jax						
Dec 19	@	Pit			27, 2	.021			Dec 19	@	Pit						
2021 Totals			10 / 10	46	615	13.4	57t	3	2021 Totals			1 / 0	2	11	5.5	6	0

			ANTHONY	' FIRKS	SER (TE)						DEZ FITZ	PATRIC	CK (WR))		
					R	ECEIVIN	G							R	ECEIVIN	G	
Date		Opp	GP/GS	No	Yds	Avg	Lg	TD	Date		Opp	GP/GS	No	Yds	Avg	Lg	TD
Sep 12		Ari	р	3	19	6.3	11	0	Sep 12		Ari	PS	0	0	-	0	0
Sep 19	@	Sea	IA	0	0	-	0	0	Sep 19	@	Sea	PS	0	0	-	0	0
Sep 26		Ind	IA	0	0	-	0	0	Sep 26		Ind	PS	0	0	-	0	0
Oct 3	@	NYJ	S	3	23	7.7	10	0	Oct 3	@	NYJ	PS	0	0	-	0	0
Oct 10	@	Jax	р	3	33	11.0	14	0	Oct 10	@	Jax	PS	0	0	-	0	0
Oct 18		Buf	р	1	11	11.0	11	0	Oct 18		Buf	PS	0	0	-	0	0
Oct 24		KC	р	1	9	9.0	9	0	Oct 24		KC	PS	0	0	-	0	0
Oct 31	@	Ind	р	1	8	8.0	8	0	Oct 31	@	Ind	PS	0	0	-	0	0
Nov 7	@	LAR	р	1	7	7.0	7	0	Nov 7	@	LAR	PS	0	0	-	0	0
Nov 14		NO	р	1	2	2.0	2	0	Nov 14		NO	р	1	0	0	0	0
Nov 21		Hou	р	5	26	5.2	7	0	Nov 21		Hou	р	3	35	11.7	18t	1
Nov 28	@	NE	р	1	7	7.0	7	0	Nov 28	@	NE	р	1	14	14.0	14	0
Dec 12		Jax	р	4	34	8.5	11	0	Dec 12		Jax	IA	0	0	-	0	0
Dec 19	@	Pit	р	2	19	9.5	11	0	Dec 19	@	Pit	R/C	0	0	-	0	0
2021 Totals	;		12 / 1	26	198	7.6	14	0	2021 Totals			3 / 0	5	49	9.8	18t	1

			D'ONTA F	OREM	AN (RB))						DERRICH	(HENR	Y (RB)			
					R	ECEIVIN	G							R	ECEIVIN	G	
Date		Opp	GP/GS	No	Yds	Avg	Lg	TD	Date		Opp	GP/GS	No	Yds	Avg	Lg	TD
Sep 12		Ari							Sep 12		Ari	S	3	19	6.3	8	0
Sep 19	@	Sea							Sep 19	@	Sea	S	6	55	9.2	15	0
Sep 26		Ind							Sep 26		Ind	S	3	31	10.3	14	0
Oct 3	@	NYJ	Signed	to the	Titans	active	roster f	from	Oct 3	@	NYJ	S	2	20	10.0	16	0
Oct 10	@	Jax	prac	ctice so	uad or	Nov. 5	5, 2021		Oct 10	@	Jax	S	0	0	-	0	0
Oct 18		Buf	·						Oct 18		Buf	S	2	13	6.5	9	0
Oct 24		KC							Oct 24		KC	S	2	16	8.0	13	0
Oct 31	@	Ind							Oct 31	@	Ind	S	0	0	-	0	0
Nov 7	@	LAR	р	0	0	-	0	0	Nov 7	@	LAR		-				
Nov 14		NO	S	2	48	24	39	0	Nov 14		NO						
Nov 21		Hou	р	1	15	15	15	0	Nov 21		Hou	Placed o	n Injur	ed Res	erve Li	st on N	lov. 1,
Nov 28	@	NE	р	1	3	3.0	3	0	Nov 28	@	NE			202	1.		
Dec 12		Jax	S	2	15	7.5	11	0	Dec 12		Jax						
Dec 19	@	Pit	р	2	27	13.5	18	0	Dec 19	@	Pit						
2021 Totals	•		6 / 2	8	108	13.5	39	0	2021 Totals			8 / 8	18	154	8.6	16	0

		202	1 TENNE	SSEE	TITA	NS IND	IVIDU	AL (SAME-BY	-G/	AME	RECEIVI	NG S	TATIS	TICS		
	DONTRELL HILLIARD (RB) RECEIVING ate Opp GP / GS No Yds Avg Lg											CODY HO	LLISTE	ER (WR))		
					RI	CEIVING	;							R	ECEIVIN	G	
Date		Opp	GP/GS	No	Yds	Avg	Lg	TD	Date		Opp	GP/GS	No	Yds	Avg	Lg	TD
Sep 12		Ari							Sep 12		Ari						
Sep 19	@	Sea							Sep 19	@	Sea						
Sep 26		Ind	Signed t	o tha E	ractico	Sauad	on Oct	27	Sep 26		Ind						
Oct 3	@	NYJ	Signedit	o the r		•	OH OCI	. 21,	Oct 3	@	NYJ						
Oct 10	@	Jax			2021				Oct 10	@	Jax	Signed t	to Titar	ns Prac	tice Sq	uad on	Nov.
Oct 18		Buf							Oct 18		Buf			16, 20	21.		
Oct 24		KC							Oct 24		KC			,			
Oct 31	@	Ind	р	0	0	-	0	0	Oct 31	@	Ind						
Nov 7	@	LAR	PS	0	0	-	0	0	Nov 7	@	LAR						
Nov 14		NO	PS	0	0	-	0	0	Nov 14		NO						
Nov 21		Hou	р	8	47	5.9	10	0	Nov 21		Hou	PS	0	0	-	0	0
Nov 28	@	NE	S	1	2	2.0	2	0	Nov 28	@	NE	S	2	22	11.0	14	0
Dec 12		Jax	S	0	0	-	0	0	Dec 12		Jax	р	1	6	6.0	6	0
Dec 19	@	Pit	S	4	10	2.5	5	0	Dec 19	@	Pit	р	1	5	5	5	0
2021 Totals			5 / 3	13	59	4.5	10	0	2021 Totals			3 / 1	4	33	8.3	14	0
			Į.	•					•				•				

			TOMMY	HUDSO	ON (TE)							MARCUS J	OHNS	ON (WR	2)		
					R	ECEIVIN	G							R	ECEIVIN	G	
Date		Opp	GP/GS	No	Yds	Avg	Lg	TD	Date		Орр	GP/GS	No	Yds	Avg	Lg	TD
Sep 12		Ari	IA	0	0	-	0	0	Sep 12		Ari						
Sep 19	@	Sea	р	1	14	14.0	14	0	Sep 19	@	Sea	Placed o	n Injure	ed Res	erve Lis	st on S	Sept. 2,
Sep 26		Ind	р	1	3	3.0	3	0	Sep 26		Ind			202	1.		
Oct 3	@	NYJ	р	1	14	14.0	14	0	Oct 3	@	NYJ						
Oct 10	@	Jax		•					Oct 10	@	Jax	S	3	52	17.3	22	0
Oct 18		Buf							Oct 18		Buf	р	0	0	-	0	0
Oct 24		KC	Placed of	on Injur	ed Res	serve Li	ist on (Oct. 8,	Oct 24		KC	р	0	0	-	0	0
Oct 31	@	Ind			202	1.			Oct 31	@	Ind	S	1	8	8.0	8	0
Nov 7	@	LAR							Nov 7	@	LAR	р	0	0	-	0	0
Nov 14		NO							Nov 14		NO	р	5	100	20.0	50	0
Nov 21		Hou	р	0	0	-	0	0	Nov 21		Hou	S	0	0	-	0	0
Nov 28	@	NE	р	0	0	-	0	0	Nov 28	@	NE	Placed	on Iniu	rod Do	convo I	ict on	Nov
Dec 12		Jax	Placed	on Inju	ired Re	serve l	_ist on	Dec.	Dec 12		Jax	riaceu	on mju			151 011	NOV.
Dec 19	@	Pit		-	11, 20	21.			Dec 19	@	Pit			23, 20	121.		
2021 Totals			5 / 0	3	31	10.3	14	0	2021 Totals			7 / 3	9	160	17.8	50	0

			J	JUI	LIO .	JONES	(WR)							RACEY I	MCMAT	H (WR)			
							R	ECEIVIN	IG							R	ECEIVIN	G	
Date		Opp	GI	Р/	GS	No	Yds	Avg	Lg	TD	Date		Opp	GP / GS	No	Yds	Avg	Lg	TD
Sep 12		Ari		S		3	29	9.7	10	0	Sep 12		Ari	р	0	0	-	0	0
Sep 19	@	Sea		S		6	128	21.3	51	0	Sep 19	@	Sea	р	0	0	-	0	0
Sep 26		Ind		S		3	47	15.7	25	0	Sep 26		Ind	р	0	0	-	0	0
Oct 3	@	NYJ		ΙA		0	0	-	0	0	Oct 3	@	NYJ	р	0	0	-	0	0
Oct 10	@	Jax		ΙA		0	0	-	0	0	Oct 10	@	Jax		•				
Oct 18		Buf		S		3	59	19.7	48	0	Oct 18		Buf						
Oct 24		KC		S		2	38	19.0	20	0	Oct 24		KC						
Oct 31	@	Ind		IΑ		0	0	-	0	0	Oct 31	@	Ind	Placed	on Injui	ed Res	erve Li	ist on (Oct. 8
Nov 7	@	LAR		S		4	35	8.8	13	0	Nov 7	@	LAR		•	202	1.		
Nov 14		NO		N -			l D -		:-4	N. 1	Nov 14		NO						
Nov 21		Hou	1	ıa	cea	on mju		serve l	LISUON	NOV.	Nov 21		Hou						
Nov 28	@	NE					13, 20)21			Nov 28	@	NE						
Dec 12		Jax		S		4	33	8.3	16	0	Dec 12		Jax	р	1	9	9.0	9	0
Dec 19	@	Pit		S		0	0	-	0	0	Dec 19	@	Pit	p	1	-1	-1	-1	0
2021 Totals			8	1	8	25	369	14.8	51	0	2021 Totals			6 / 0	2	8	4.0	9	0

		J	JEREMY M	CNICH	OLS (RI	В)						ADRIAN P	ETERS	ON (RE	3)		
					R	ECEIVIN	G							R	ECEIVIN	G	
Date		Opp	GP/GS	No	Yds	Avg	Lg	TD	Date		Opp	GP/GS	No	Yds	Avg	Lg	TD
Sep 12		Ari	р	3	24	8.0	9	0	Sep 12		Ari						
Sep 19	@	Sea	р	3	26	8.7	12	0	Sep 19	@	Sea						
Sep 26		Ind	р	1	10	10.0	10t	1	Sep 26		Ind						
Oct 3	@	NYJ	р	8	74	9.3	27	0	Oct 3	@	NYJ	9					
Oct 10	@	Jax	р	2	26	13.0	25	0	Oct 10	@	Jax	practice squad on Nov. 5, 2021.					
Oct 18		Buf	р	0	0	-	0	0	Oct 18		Buf	practice squad on Nov. 5, 2021.					
Oct 24		KC	р	1	10	10.0	10	0	Oct 24		KC						
Oct 31	@	Ind	р	3	33	11.0	13	0	Oct 31	@	Ind						
Nov 7	@	LAR	р	3	11	3.7	9	0	Nov 7	@	LAR	S	1	5	5.0	5	0
Nov 14		NO	р	1	1	1.0	1	0	Nov 14		NO	р	1	-1	-1.0	-1	0
Nov 21		Hou	IA	0	0	-	0	0	Nov 21		Hou	S	2	4	2.0	5	0
Nov 28	@	NE	IA	0	0	-	0	0	Nov 28	@	NE						
Dec 12		Jax	р	0	0	-	0	0	Dec 12		Jax	Waived	by the	Titans	on No	v. 23, 2	2021.
Dec 19	@	Pit	р	3	25	8.3	11	0	Dec 19	@	Pit						
2021 Totals			12 / 0	28	240	8.6	27	1	2021 Totals			3 / 2	4	8	2.0	5	0

		202	1 TENNE	SSEE	TITA	NS IN	DIVID	UAL (GAME-BY	-G/	AME	RECEIVI	NG S	TATIS'	TICS		
			MYCOLE	E PRUIT	TT (TE)							JOSH RE	YNOLD	S (WR)			
					R	ECEIVIN	G							R	ECEIVIN	G	
Date		Opp	GP/GS	No	Yds	Avg	Lg	TD	Date		Opp	GP/GS	No	Yds	Avg	Lg	TD
Sep 12		Ari	S	0	0	-	0	0	Sep 12		Ari	IA	0	0	-	0	0
Sep 19	@	Sea	р	3	43	14.3	22	0	Sep 19	@	Sea	р	0	0	-	0	0
Sep 26		Ind	р	1	7	7.0	7	0	Sep 26		Ind	IA	0	0	-	0	0
Oct 3	@	NYJ	S	1	14	14.0	14	0	Oct 3	@	NYJ	р	6	59	9.8	12	0
Oct 10	@	Jax	р	1	14	14.0	14t	1	Oct 10	@	Jax	р	1	8	8.0	8	0
Oct 18		Buf	р	0	0	-	0	0	Oct 18		Buf	IA	0	0	-	0	0
Oct 24		KC	р	2	27	13.5	22	1	Oct 24		KC	р	3	23	7.7	11	0
Oct 31	@	Ind	S	2	22	11.0	14	0	Oct 31	@	Ind	р	0	0	-	0	0
Nov 7	@	LAR	S	0	0	-	0	0	Nov 7	@	LAR	IA	0	0	-	0	0
Nov 14		NO	S	1	2	2.0	2t	1	Nov 14		NO						
Nov 21		Hou	S	0	0	-	0	0	Nov 21		Hou						
Nov 28	@	NE	р	1	10	10.0	10	0	Nov 28	@	NE	Waived	by the	e Titans	s on No	v. 9, 2	021.
Dec 12		Jax	р	1	5	5.0	5	0	Dec 12		Jax		-				
Dec 19	@	Pit	S	1	1	1	1	0	Dec 19	@	Pit						
2021 Totals	3		14 / 7	14	145	10.4	22	3	2021 Totals			5 / 0	10	90	9.0	12	0

			CHESTER	ROGE	RS (WR	1)						MEKHI S	ARGEN	IT (RB)			
					R	ECEIVIN	G							R	ECEIVIN	G	
Date		Opp	GP/GS	No	Yds	Avg	Lg	TD	Date		Opp	GP / GS	No	Yds	Avg	Lg	TD
Sep 12		Ari	р	4	62	15.5	39	0	Sep 12		Ari	р	0	0	-	0	0
Sep 19	@	Sea	р	2	22	11.0	12	0	Sep 19	@	Sea	р	0	0	-	0	0
Sep 26		Ind	р	1	6	6.0	6t	1	Sep 26		Ind	р	0	0	-	0	0
Oct 3	@	NYJ	р	5	63	12.6	20	0	Oct 3	@	NYJ	IA	0	0	-	0	0
Oct 10	@	Jax	р	1	26	26.0	26	0	Oct 10	@	Jax	IA	0	0	-	0	0
Oct 18		Buf	S	1	7	7.0	7	0	Oct 18		Buf	IA	0	0	-	0	0
Oct 24		KC	IA	0	0	-	0	0	Oct 24		KC	Waive	d by th	e Titans	on Oct.	23, 20	21.
Oct 31	@	Ind	р	0	0	-	0	0	Oct 31	@	Ind	PS	0	0	-	0	0
Nov 7	@	LAR	р	0	0	-	0	0	Nov 7	@	LAR		•				
Nov 14		NO	р	1	9	9.0	9	0	Nov 14		NO						
Nov 21		Hou	р	4	41	10.3	12	0	Nov 21		Hou	Waive	d by the	Titono	on No		024
Nov 28	@	NE	р	1	2	2.0	2	0	Nov 28	@	NE	vvaive	a by the	e mans	S OII INC	v. z, z	021.
Dec 12		Jax	р	1	13	13.0	13	0	Dec 12		Jax						
Dec 19	@	Pit	р	4	30	7.5	13	0	Dec 19	@	Pit						
2021 Totals			13 / 1	25	281	11.2	39	1	2021 Totals			3 / 0	0	0	0.0	0	0

			GEOFF	SWAIN	I (TE)						NIC	K WESTBF	ROOK-I	KHINE	(WR)		
					R	ECEIVIN	G							R	ECEIVIN	G	
Date		Opp	GP/GS	No	Yds	Avg	Lg	TD	Date		Opp	GP/GS	No	Yds	Avg	Lg	TD
Sep 12		Ari	S	0	0	-	0	0	Sep 12		Ari	р	1	10	10.0	10	0
Sep 19	@	Sea	S	2	10	5.0	5	0	Sep 19	@	Sea	р	1	6	6.0	6	0
Sep 26		Ind	S	3	27	9.0	26	0	Sep 26		Ind	S	4	53	13.3	18t	1
Oct 3	@	NYJ	S	0	0	-	0	0	Oct 3	@	NYJ	S	3	29	9.7	18	0
Oct 10	@	Jax	S	0	0	-	0	0	Oct 10	@	Jax	IA	0	0	-	0	0
Oct 18		Buf	S	1	8	8.0	8	0	Oct 18		Buf	р	3	27	9.0	14	0
Oct 24		KC	S	1	8	8.0	8	0	Oct 24		KC	р	0	0	-	0	0
Oct 31	@	Ind	S	4	23	5.8	7	1	Oct 31	@	Ind	р	2	16	8.0	11	1
Nov 7	@	LAR	S	4	29	7.3	11	1	Nov 7	@	LAR	р	1	14	14.0	14	0
Nov 14		NO	S	4	26	6.5	16	0	Nov 14		NO	S	1	10	10.0	10	0
Nov 21		Hou	IA	0	0	-	0	0	Nov 21		Hou	р	7	107	15.3	46	0
Nov 28	@	NE	S	1	8	8.0	8	0	Nov 28	@	NE	S	2	25	12.5	24	1
Dec 12		Jax	S	3	45	15.0	24	0	Dec 12		Jax	S	3	31	10.3	15	0
Dec 19	@	Pit	S	1	5	5	5	0	Dec 19	@	Pit	S	4	32	8	12	0
2021 Totals			13 / 13	24	189	7.9	26	2	2021 Totals			13 / 6	32	360	11.3	46	3

Other receivers: Amani Hooker (1 for 6 yards vs. Ari, 9/12)

2021 TENNESSEE TITANS INDIVIDUAL GAME-BY-GAME PUNTING

						BR	ETT K	ERN						
									PUNTING	i				
Date		Орр	GP / GS	No.	Yds	Avg	Ret	Yds	R Avg	ТВ	In	Lg	Blk	Net
Sep 12		Ari	р	3	151	50.3	2	24	12.0	0	0	59	0	42.3
Sep 19	@	Sea	р	2	94	47.0	0	0	-	0	1	53	0	47.0
Sep 26		Ind	р	1	42	42.0	0	0	-	0	0	42	0	42.0
Oct 3	@	NYJ	IA	0	0	-	0	0	-	0	0	0	0	-
Oct 10	@	Jax	IA	0	0	-	0	0	-	0	0	0	0	-
Oct 18		Buf	R/C	0	0	-	0	0	-	0	0	0	0	-
Oct 24		KC	р	2	94	47.0	0	0	-	0	2	49	0	47.0
Oct 31	@	Ind	р	4	188	47	2	27	13.5	0	2	52	0	40.25
Nov 7	@	LAR	р	5	217	43.4	1	7	7.0	0	3	57	0	42.0
Nov 14		NO	р	5	205	41	1	4	4	0	1	46	0	40.2
Nov 21		Hou	р	2	80	40.0	1	10	10.0	0	1	53	0	35.0
Nov 28	@	NE	р	2	95	47.5	2	23	11.5	0	0	48	0	36.0
Dec 12		Jax	р	5	192	38.4	0	0	-	0	2	46	0	38.4
Dec 19	@	Pit	р	3	143	47.7	3	39	13.0	0	0	54	0	34.7
2021 Tot	als		11 / 0	34	1,501	44.1	12	134	11.2	0	12	59	0	40.2

						JOHN	NOT Y	/NSEN	D					
									PUNTING					
Date		Орр	GP/GS	No.	Yds	Avg	Ret	Yds	R Avg	ТВ	In	Lg	Blk	Net
Sep 12		Ari												
Sep 19	@	Sea			Signed	to the	Titans	active	roster o	n Sep	t. 30, 2	2021.		
Sep 26		Ind												
Oct 3	@	NYJ	р	5	188	37.6	2	32	16.0	0	1	63	0	31.2
Oct 10	@	Jax	р	4	170	42.5	0	0	-	1	1	45	0	37.5
Oct 18		Buf	р	2	107	53.5	2	6	3.0	0	0	63	0	50.5
Oct 24		KC												
Oct 31	@	Ind												
Nov 7	@	LAR												
Nov 14		NO			,	Maired	l by the	Titon	on Oo	. 10 1	2021			
Nov 21		Hou			'	valved	by the	Hilani	s on Oct	19, 2	2021.			
Nov 28	@	NE												
Dec 12		Jax												
Dec 19	@	Pit												
2021 Tota	als		3 / 0	11	465	42.3	4	38	9.5	1	2	63	0	37.0

Other Punters: none

2021 INDIVIDUAL GAME-BY-GAME PUNT AND KICKOFF RETURNS

						(CAMER	ON BAT	SON						
							PUNT R	ETURNS				KICK	OFF RET	URNS	
Date		Орр	GP/	GS	No	FC	Yds	Avg	Lg	TD	No	Yds	Avg	Lg	TD
Sep 12		Ari	IA		0	0	0.0	-	0	0	0	0	-	0	0
Sep 19	@	Sea	IA		0	0	0.0	-	0	0	0	0	-	0	0
Sep 26		Ind	р		0	0	0.0	-	0	0	0	0	-	0	0
Oct 3	@	NYJ	р		0	0	0.0	-	0	0	0	0	-	0	0
Oct 10	@	Jax	р		0	0	0.0	-	0	0	0	0	-	0	0
Oct 18		Buf	р		0	0	0.0	-	0	0	5	80	16.0	20	0
Oct 24		KC													
Oct 31	@	Ind													
Nov 7	@	LAR													
Nov 14		NO				Dlacor	d on Ini	ured R	ocorvo	Listor	Oct '	10 202	1		
Nov 21		Hou				Flace	a OII IIIj	uieu K	eserve	LISTOI	ı Oct.	19, 202	. 1 .		
Nov 28	@	NE													
Dec 12		Jax													
Dec 19	@	Pit													
2021 Totals			4 /	0	0	0	0.0	-	0	0	5	80	16.0	20	0

					D	ONTRE	LL HIL	LIARD						
						PUNT R	ETURNS	;			KICK	OFF RET	JRNS	
Date		Орр	GP / GS	No	FC	Yds	Avg	Lg	TD	No	Yds	Avg	Lg	TD
Sep 12		Ari		-										
Sep 19	@	Sea												
Sep 26		Ind												
Oct 3	@	NYJ			Signe	ed to th	e Prac	tice Sq	uad on	Oct. 2	7, 202	1.		
Oct 10	@	Jax			_			-						
Oct 18		Buf												
Oct 24		KC												
Oct 31	@	Ind	р	0	0	0	-	0	0	0	0	-	0	0
Nov 7	@	LAR	PS	0	0	0	-	0	0	0	0	-	0	0
Nov 14		NO	PS	0	0	0	-	0	0	0	0	-	0	0
Nov 21		Hou	р	0	0	0	-	0	0	3	65	21.7	26	0
Nov 28	@	NE	S	0	0	0	-	0	0	2	42	21.0	22	0
Dec 12		Jax	S	0	0	0	-	0	0	0	0	-	0	0
Dec 19	@	Pit	S	0	0	0	-	0	0	0	0	-	0	0
2021 Totals			5 / 3	0	0	0	_	0	0	5	107	21.4	26	0

					(CHESTE	ER ROG	ERS						
						PUNT R	ETURNS				KICK	OFF RET	JRNS	
Date		Орр	GP / GS	No	FC	Yds	Avg	Lg	TD	No	Yds	Avg	Lg	TD
Sep 12		Ari	р	0	1	0	-	0	0	1	14	14.0	14	0
Sep 19	@	Sea	р	3	1	32	10.7	13	0	6	100	16.7	19	0
Sep 26		Ind	р	3	1	44	14.7	18	0	0	0	-	0	0
Oct 3	@	NYJ	р	3	3	44	14.7	22	0	0	0	-	0	0
Oct 10	@	Jax	р	0	2	0	-	0	0	0	0	-	0	0
Oct 18		Buf	S	1	1	0	0	0	0	0	0	-	0	0
Oct 24		KC	IA	0	0	0	-	0	0	0	0	-	0	0
Oct 31	@	Ind	р	2	0	21	10.5	19	0	0	0	-	0	0
Nov 7	@	LAR	р	1	1	11	11	11	0	0	0	-	0	0
Nov 14		NO	р	1	3	9	9	9	0	0	0	-	0	0
Nov 21		Hou	р	4	2	20	5	16	0	0	0	-	0	0
Nov 28	@	NE	р	0	1	0	-	0	0	2	46	23.0	30	0
Dec 12		Jax	р	3	1	13	4.3	10	0	1	25	25.0	25	0
Dec 19	@	Pit	р	2	1	48	24	55	0	2	40	20	21	0
2021 Totals			13 / 1	23	18	242	10.5	55	0	12	225	18.8	30	0

Other returners: Jeremy McNichols (2 KR for 31 yards vs. Ind 9/26), Marcus Johnson (2 KR for 52 yards vs. Buf 10/18),
Mason Kinsey (1 FC on punt return vs. KC 10/24), Darrynton Evans (1 KR for 17 yards vs. KC 10/24),
Marcus Johnson (2 KR for 50 yards at LAR 11/7), M. Johnson (3 KR for 54 yards vs. NO 11/14)

							OL/	ADE	NIYI (C	LB)									
				TA	CKLES						INT	ERCEP	TIONS			FUI	MBLES		
Date		Орр	GP / GS	Tot	Solo	Asst	Sk	Yds	QBP	TFL	No	Yds	Lg	TD	PD	FF	FR	Yds	SpT
Sep 12		Ari	р	0	0	0	0.0	0.0	0	0	0	0	0	0	0	0	0	0	2
Sep 19	@	Sea	р	1	1	0	1.0	12.0	1	1	0	0	0	0	0	0	0	0	2
Sep 26		Ind	р	4	2	2	2	11.0	3	1	0	0	0	0	0	0	0	0	0
Oct 3	@	NYJ	р	1	1	0	0.0	0.0	1	0	0	0	0	0	0	0	0	0	1
Oct 10	@	Jax	р	0	0	0	0.0	0.0	7	0	0	0	0	0	0	0	0	0	1
Oct 18		Buf	р	1	1	0	0.0	0.0	0	0	0	0	0	0	0	0	0	0	1
Oct 24		KC	р	0	0	0	0.0	0.0	3	0	0	0	0	0	0	0	0	0	0
Oct 31	@	Ind	р	0	0	0	0.0	0.0	1	0	0	0	0	0	0	0	0	0	1
Nov 7	@	LAR	р	1	1	0	0.0	0.0	0	0	0	0	0	0	0	0	0	0	1
Nov 14		NO	р	2	1	1	0.0	0.0	2	0	0	0	0	0	1	0	0	0	0
Nov 21		Hou	р	0	0	0	0.0	0.0	0	0	0	0	0	0	0	0	0	0	0
Nov 28	@	NE	IA	0	0	0	0.0	0.0	0	0	0	0	0	0	0	0	0	0	0
Dec 12		Jax	р	1	1	0	0.0	0.0	2	0	0	0	0	0	0	0	0	0	0
Dec 19	@	Pit	р	0	0	0	0.0	0.0	0	0	0	0	0	0	0	0	0	0	0
2021 Totals			13 / 0	11	8	3	2.5	23.0	20	2	0	0	0	0	1	0	0	0	9

							El	I ANK	OU (D	L)									
				TA	CKLES						INT	ERCEP	TIONS			FUI	MBLES	·	
Date		Орр	GP/GS	Tot	Solo	Asst	Sk	Yds	QBP	TFL	No	Yds	Lg	TD	PD	FF	FR	Yds	SpT
Sep 12		Ari																	
Sep 19	@	Sea																	
Sep 26		Ind																	
Oct 3	@	NYJ				Sign	ed to	the T	itans I	Practi	ce So	quad o	on Oc	t. 26,	2021	١.			
Oct 10	@	Jax																	
Oct 18		Buf																	
Oct 24		KC																	
Oct 31	@	Ind	S	3	0	3	0.0	0.0	0	0	0	0	0	0	0	0	0	0	0
Nov 7	@	LAR																	
Nov 14		NO																	
Nov 21		Hou					۱۸/	aivad	by the	Tita	nc or	Nov	2 20	121					
Nov 28	@	NE					vv	aiveu	Dy till	; IIIa	115 01	i ivov.	2, 20	121.					
Dec 12		Jax																	
Dec 19	@	Pit																	
2021 Totals			1 / 1	3	0	3	0.0	0.0	0	0	0	0	0	0	0	0	0	0	0

							DEN	ICO A	UTRY	(DL)									
				TA	CKLES						INT	ERCEP	TIONS			FUI	MBLES	3	
Date		Opp	GP / GS	Tot	Solo	Asst	Sk	Yds	QBP	TFL	No	Yds	Lg	TD	PD	FF	FR	Yds	SpT
Sep 12		Ari	р	1	1	0	0.0	0.0	0	0	0	0	0	0	0	0	0	0	0
Sep 19	@	Sea	р	3	2	1	1.5	7.5	4	1	0	0	0	0	0	0	0	0	0
Sep 26		Ind	S	0	0	0	0	0.0	4	0	0	0	0	0	0	0	0	0	0
Oct 3	@	NYJ	S	3	3	0	0.0	0.0	0	2	0	0	0	0	0	0	0	0	0
Oct 10	@	Jax	S	1	1	0	0.0	0.0	2	0	0	0	0	0	0	0	0	0	0
Oct 18		Buf	S	0	0	0	0.0	0.0	4	0	0	0	0	0	1	0	0	0	0
Oct 24		KC	S	3	3	0	2.0	18.0	7	2	0	0	0	0	0	0	0	0	0
Oct 31	@	Ind	S	3	1	2	0.0	0.0	4	0	0	0	0	0	0	0	0	0	0
Nov 7	@	LAR	S	3	2	1	1.5	12.0	5	1	0	0	0	0	2	0	0	0	0
Nov 14		NO	S	1	0	1	0.0	0.0	1	0	0	0	0	0	1	0	0	0	0
Nov 21		Hou	S	1	1	0	0.0	0.0	0	0	0	0	0	0	1	0	0	0	0
Nov 28	@	NE	S	0	0	0	0.0	0.0	2	0	0	0	0	0	0	0	0	0	0
Dec 12		Jax	S	2	2	0	1.0	9.0	4	1	0	0	0	0	0	0	0	0	0
Dec 19	@	Pit	р	2	1	1	1.0	1.0	1	1	0	0	0	0	0	0	0	0	0
2021 Totals	;		14 / 11	23	17	6	7.0	47.5	38	8	0	0	0	0	5	0	0	0	0

							AMA	NI BLE	DSOE	(DE)									
				TA	CKLES						INT	ERCEP	TIONS			FUI	IBLES		
Date		Opp	GP/GS	Tot	Solo	Asst	Sk	Yds	QBP	TFL	No	Yds	Lg	TD	PD	FF	FR	Yds	SpT
Sep 12		Ari	PS	0	0	0	0.0	0.0	0	0	0	0	0	0	0	0	0	0	0
Sep 19	@	Sea	PS	0	0	0	0.0	0.0	0	0	0	0	0	0	0	0	0	0	0
Sep 26		Ind	PS	0	0	0	0.0	0.0	0	0	0	0	0	0	0	0	0	0	0
Oct 3	@	NYJ	S	1	1	0	0.0	0.0	0	0	0	0	0	0	0	0	0	0	0
Oct 10	@	Jax	S	0	0	0	0.0	0.0	0	0	0	0	0	0	0	0	0	0	0
Oct 18		Buf	р	0	0	0	0.0	0.0	1	0	0	0	0	0	1	0	0	0	0
Oct 24		KC	IA	0	0	0	0.0	0.0	0	0	0	0	0	0	0	0	0	0	0
Oct 31	@	Ind	р	0	0	0	0.0	0.0	0	0	0	0	0	0	0	0	0	0	0
Nov 7	@	LAR	IA	0	0	0	0.0	0.0	0	0	0	0	0	0	0	0	0	0	0
Nov 14		NO	р	0	0	0	0.0	0.0	0	0	0	0	0	0	0	0	0	0	0
Nov 21		Hou	PS	0	0	0	0.0	0.0	0	0	0	0	0	0	0	0	0	0	0
Nov 28	@	NE	PS	0	0	0	0.0	0.0	0	0	0	0	0	0	0	0	0	0	0
Dec 12		Jax	PS	0	0	0	0.0	0.0	0	0	0	0	0	0	0	0	0	0	0
Dec 19	@	Pit	PS	0	0	0	0.0	0.0	0	0	0	0	0	0	0	0	0	0	0
2021 Totals			5 / 2	1	1	0	0.0	0.0	1	0	0	0	0	0	1	0	0	0	0

							BREC	N BOI	RDERS	S (CB)								
				TA	CKLES						INT	ERCEP	TIONS			FUI	/BLES		
Date		Opp	GP / GS	Tot	Solo	Asst	Sk	Yds	QBP	TFL	No	Yds	Lg	TD	PD	FF	FR	Yds	SpT
Sep 12		Ari	р	0	0	0	0.0	0.0	0	0	0	0	0	0	0	0	0	0	0
Sep 19	@	Sea	р	0	0	0	0.0	0.0	0	0	0	0	0	0	0	0	0	0	0
Sep 26		Ind	р	0	0	0	0.0	0.0	0	0	0	0	0	0	1	0	0	0	0
Oct 3	@	NYJ	р	2	2	0	0.0	0.0	0	0	0	0	0	0	0	0	0	0	0
Oct 10	@	Jax	р	0	0	0	0.0	0.0	0	0	0	0	0	0	0	0	0	0	1
Oct 18		Buf	р	1	1	0	0.0	0.0	0	0	0	0	0	0	1	0	0	0	0
Oct 24		KC	р	0	0	0	0.0	0.0	0	0	0	0	0	0	0	0	0	0	0
Oct 31	@	Ind	р	1	0	1	0.0	0.0	0	0	0	0	0	0	0	0	0	0	0
Nov 7	@	LAR	р	0	0	0	0.0	0.0	0	0	0	0	0	0	0	0	0	0	0
Nov 14		NO	PS	0	0	0	0.0	0.0	0	0	0	0	0	0	0	0	0	0	0
Nov 21		Hou	PS	0	0	0	0.0	0.0	0	0	0	0	0	0	0	0	0	0	0
Nov 28	@	NE	р	0	0	0	0.0	0.0	0	0	0	0	0	0	0	0	0	0	0
Dec 12		Jax	PS	0	0	0	0.0	0.0	0	0	0	0	0	0	0	0	0	0	0
Dec 19	@	Pit	,			Sig	ned to	the Ariz	ona Ca	rdinals	practio	e squa	d on De	ec. 22,	2021.				
2021 Totals			11 / 0	4	3	1	0.0	0.0	0	0	0	0	0	0	2	0	0	0	1

Sep 12								B.B.	ADV B	REEZ	E (S)									
Date					TA	CKLES		BR/	ADY B	KEEZ	- (S)	INT	ERCEP	TIONS			FUI	MBLES		
Sep 19				GP/GS				Sk	Yds	QBP	TFL					PD			Yds	SpT
Sep 26		_																		
Decision Property	@																			
Oct 10		0					Plac	ced or	n the I	njure	d Res	erve	List o	n Sep	t. 3, 2	2021.				
Control Cont																				
CC24		۳																		
0Cd 31				n	0	0	0	0.0	0.0	0	0	0	0	0	0	0	0	0	0	0
Nov-74 Quarter Quart		@																	0	0
Nov-14 NO																			0	0
Nov.24		Ŭ																	0	0
Nov. 28				-															0	0
Decis Sep Pi		@																	0	0
Date Property Serve Date Property Serve Date Property Serve Date Property Serve Date Property Serve Date Property Serve Date Property Serve Date Property Serve Date Property Serve Date Property Serve Date Property Serve Date Property Serve Date Property Serve Date Property Serve Date Property Serve Date Property Serve Date Property Serve Date Property Serve Date Date Property Serve Date			Jax	•				147		l 4l	T:4-		D	44 0	004					
Date		@						VV	aived	by the	litai	ns on	Dec.	11, 2	021.					
TACKLES TACKLES	2021 Totals			5 / 0	0	0	0	0.0	0.0	0	0	0	0	0	0	0	0	0	0	0
Table								JAY	ON BF	ROWN	(LB)									
Sep 12					TA							INT	ERCEP	TIONS			FUI			
Sep 19																			Yds	SpT
Sep 26																			0	0
Det 10		@																	0	0
Date Date		_										-					_		0	0
Date Buf Nov Placed on the Injured Reserve List on Oct. 8, 2021. Date September Placed on the Injured Reserve List on Oct. 8, 2021. Date Oct. Arr September			р	1	1	0	0.0	0.0	0	0	0	0	0	0	0	0	0	0	0	
Colition Colition		@																		
Doct 1							Pla	ced c	n the	Injure	ed Re	serve	List	on Oc	t. 8, 2	2021.				
Nov 7		0								•					,					
Nov 14					l -	-		0.0	0.0				•		•	_	١ ,			
Nov 21		@														-			0	0
Nov.28																				
Decision Pit		0																	0	0
Decision Picture Pic		w																		
TACKLES State St		0																	0	0
TACKLES TACKLES		w	FIL																0	0
TACKLES TACKLES TO Solo Asst Sk Yds GBP TFL No Yds Lg TD PD FF FR Sep 12 Ari S 2 2 0 0.0 0.0 0 0 1 12 12 0 1 0 0 0 0 0 0 0 0												ı								
Date					TΔ	CKLFS		KE	VIN B	YARD	(S)	INT	ERCFP	TIONS			FU	MBLFS		
Sep 19	Date		Орр	GP/GS				Sk	Yds	QBP	TFL					PD			Yds	SpT
Sep 26	Sep 12		Ari	S	2	2	0	0.0	0.0	0	0	1	12	12	0	1	0	0	0	0
Det 9	Sep 19	@	Sea	S	3	2	1	0.0	0.0	0	0	0	0	0	0	0	0	0	0	0
Det	Sep 26		Ind	S	5	4	1	0.0	0.0	0	0	0	0	0	0	2	0	0	0	0
Date Opp GP / GS Tot Solo Asst Sk Yds Opp TACKLES Sep 19 @ Sea PS O O O O O O O O O	Oct 3	@	NYJ	S	6	3	3	0.0	0.0	0	0	0	0	0	0	1	0	0	0	0
Oct 24	Oct 10	@	Jax	S	11	8	3	0.0	0.0	0	0	1	0	0	0	2	0	1	30t	0
Decision Question Decision Question Decision Question Oct 18		Buf	S	2	1	1	0.0	0.0	0	0	1	16	16	0	1	0	0	0	0	
Nov 7	Oct 24		KC	S	4	4	0	0.0	0.0	0	0	0	0	0	0	0	1	0	0	0
Nov 144 NO S 5 2 3 0.0 0.0 0 0 0 0 0 0 1 0 0 0 0 0 0 0 0 0	Oct 31	@	Ind	S	4	4	0	0.0	0.0	0	0	1	14	14	0	3	0	0	0	0
Nov 21 Hou S 12 9 3 1.0 11.0 2 1 0 0 0 0 0 0 0 0 0 0 0 0 0 0 0 0 0	Nov 7	@	LAR	S	3	0	3	0.0	0.0	0	0	1	24	24t	1	1	0	0	0	0
Nev 28	Nov 14		NO	S	5	2	3	0.0	0.0	0	0	0	0	0	0	1	0	0	0	0
Dec 12	Nov 21		Hou	S	7	3	4	0.0	0.0	0	0	0	0	0	0	0	0	0	0	0
Dec 19	Nov 28	@	NE	S	12	9	3	1.0	11.0	2	1	0	0	0	0	0	0	0	0	0
Date Opp GP / GS Tot Solo Asst Sk Yds QBP TFL No Yds Lg TD PD FF FR FR FF FF FF FF F	Dec 12		Jax	S	5	2	3	0.0	0.0	0	0	0	0	0	0	1	0	0	0	0
Date Opp GP / GS Tot Solo Asst Sk Yds QBP TFL No Yds Lg TD PD FF FR FR FR FR FR FR F	Dec 19	@	Pit	S				0.0			0		0		0	0		0	0	0
Nate	2021 Totals			14 / 14	73	47	26	1.0	11.0	2	1	5	66	24t	1	13	1	1	30t	0
Date Opp GP / GS Tot Solo Asst Sk Yds QBP TFL No Yds Lg TD PD FF FR								JAM	AL CA	RTER	(DB)									
Sep 12	Data		Onn	CD / CS				er.	Vde	OPP	TEI		-			PD.	-	-	 Yds	SpT
Sep 19																			0	3p 1
Sep 26		0																	0	0
Oct 3		w.																	0	0
Oct 10		@																	0	0
Det 18																			0	0
Det 24		٣																	0	0
Oct 31																			0	0
Nov 7		0																	0	0
Nov 14 NO PS 0 0 0 0 0.0 0.0 0 0 0 0 0 0 0 0 0 0 0																			0	0
Nov 21 Hou PS 0 0 0 0 0.0 0.0 0 0 0 0 0 0 0 0 0 0 0		w.																	0	0
Nov 28																			0	0
Dec 12		0																	0	0
Dec 19		w.																	0	0
TACKLES TACKLES		@																	0	0
TACKLES Solution Sep 12 Ari Solution Sep 12 Ari Sep 12 Ari Sep 13 Sep 14 Sep 15 Sep 15 Sep 15 Sep 16																			0	0
TACKLES Solution Sep 12 Ari Solution Sep 12 Ari Sep 12 Ari Sep 13 Sep 14 Sep 15 Sep 15 Sep 15 Sep 16										OLE	(I D)									
Order Opp Op					TA	CKLES		DΥ	LAN C	OLE (EB)	INT	ERCEP	TIONS			FUI	MBLES		
Sep 19 @ Sea Sep 26				GP / GS				Sk	Yds	QBP	TFL					PD			Yds	SpT
Sep 26																				
Oct 3 @ NYJ Oct 10 @ Jax Oct 18 Buf Oct 24 KC Oct 31 @ Ind Nov 7 @ LAR		@																		
Oct 10 @ Jax Oct 18 Buf Oct 24 KC Oct 31 @ Ind Nov 7 @ LAR p 0 0 0 0.0 0.0 0 0 0 0 0 0 0 0 0 Nov 14 NO p 0 0 0 0.0 0.0 0 0 0 0 0 0 0 0 0 0																				
Oct 10 @ Jax Oct 18 Buf Oct 24 KC Oct 31 @ Ind Nov 7 @ LAR p 0 0 0 0.0 0.0 0 0 0 0 0 0 0 0 0 Nov 14 NO p 0 0 0 0.0 0.0 0 0 0 0 0 0 0 0 0 0			NYJ				Sia	ned to	the T	Titane	pract	ice so	haur	n No	v 6	2021				
Oct 24 KC Oct 31 @ Ind Nov 7 @ LAR p 0 0 0 0.0 0.0 0 0 0 0 0 0 0 0 0 Nov 14 NO p 0 0 0 0.0 0.0 0 0 0 0 0 0 0 0 0		@					Jigi	10	I		pract	30	quuu (J NC	· • · · · · · · · · · · · · · · · · · ·	_021.	•			
Oct 31 @ Ind Nov 7 @ LAR p 0 0 0.0 0.0 0																				
Nov 7 @ LAR																				
Nov 14 NO p 0 0 0 0.0 0.0 0 0 0 0 0 0 0 0	Oct 31	@	Ind																	
Nov 14 NO p 0 0 0 0.0 0.0 0 0 0 0 0 0 0 0	Nov 7	@	LAR	р	0	0	0	0.0	0.0	0	0	0	0	0	0	0	0	0	0	0
			NO		0	0	0	0.0	0.0	0	0	0	0	0	0	0	0	0	0	2
NOV ZI HOU P 4 2 2 0.0 0.0 1 1 0 0 0 0 0 0 0	Nov 21		Hou	p	4	2	2	0.0	0.0	1	1	0	0	0	0	0	0	0	0	1
Nov 28 @ NE		@																	0	2
Dec 12 Jax p 0 0 0 0.0 0.0 0 0 0 0 0 0 0 0																			0	0
Dec 19 @ Pit p 0 0 0 0.0 0.0 0 0 0 0 0 0 0 0	Dec 19	@	Pit		0	0	0	0.0	0.0	0	0	0	0	0	0	0	0	0	0	2

						D	ANE	CRUIF	SHAN	IK (DE	3)								
				TA	CKLES						INT	ERCEP	TIONS	i		FUI	MBLES	·	
Date		Opp	GP / GS	Tot	Solo	Asst	Sk	Yds	QBP	TFL	No	Yds	Lg	TD	PD	FF	FR	Yds	SpT
Sep 12		Ari	р	0	0	0	0.0	0.0	0	0	0	0	0	0	0	0	0	0	0
Sep 19	@	Sea	р	3	2	1	0.0	0.0	0	0	0	0	0	0	0	0	0	0	0
Sep 26		Ind	S	6	4	2	0.0	0.0	1	0	0	0	0	0	1	0	0	0	0
Oct 3	@	NYJ	S	4	3	1	0.0	0.0	0	0	0	0	0	0	0	0	0	0	1
Oct 10	@	Jax	S	7	6	1	0.0	0.0	0	0	0	0	0	0	0	0	0	0	0
Oct 18		Buf	р	0	0	0	0.0	0.0	0	0	0	0	0	0	0	0	0	0	0
Oct 24		KC	S	8	7	1	0.0	0.0	0	0	0	0	0	0	0	0	0	0	0
Oct 31	@	Ind	р	2	1	1	0.0	0.0	0	0	0	0	0	0	0	0	0	0	0
Nov 7	@	LAR	р	0	0	0	0.0	0.0	0	0	0	0	0	0	0	0	0	0	1
Nov 14		NO																	Ī
Nov 21		Hou				Pla	aced	on Inj	ured F	Reser	ve Li	st on I	Nov.	13, 2	021.				
Nov 28	@	NE																	
Dec 12		Jax	р	0	0	0	0.0	0.0	0	0	0	0	0	0	0	0	0	0	1
Dec 19	@	Pit	р	0	0	0	0.0	0.0	0	0	0	0	0	0	0	0	0	0	1
2021 Totals	S		11 / 4	30	23	7	0.0	0.0	1	0	0	0	0	0	1	0	0	0	4

								Z	ACH	CUNN	NGH/	M (LE	3)								
						TAG	CKLES						INT	ERCEP	TIONS	3		FUI	UBLES	3	
Date		Орр	G	P/0	38	Tot	Solo	Asst	Sk	Yds	QBP	TFL	No	Yds	Lg	TD	PD	FF	FR	Yds	SpT
Sep 12		Ari																			
Sep 19	@	Sea																			
Sep 26		Ind																			
Oct 3	@	NYJ																			
Oct 10	@	Jax																			
Oct 18		Buf				Clair	and by	, tha .	Tonn	essee	Titon	o fron	n tha	Наша	ton T	ovon	on F	٠. ١	202	4	
Oct 24		KC				Ciaiii	ieu b	y u ie	I CIIII	essee	Han	5 1101	ii uie	1 10us	lon i	Схан	SUIL	Jec. 8	, 202	. 1 .	
Oct 31	@	Ind																			
Nov 7	@	LAR																			
Nov 14		NO																			
Nov 21		Hou																			
Nov 28	@	NE																			
Dec 12		Jax		IΑ		0	0	0	0.0	0.0	0	0	0	0	0	0	0	0	0	0	0
Dec 19	@	Pit		S		6	4	2	0.0	0.0	0	0	0	0	0	0	0	0	0	0	0
2021 Totals			1	1	1	6	4	2	0.0	0.0	0	0	0	0	0	0	0	0	0	0	0

							BUD	DUP!	REE (C	DLB)									
				TA	CKLES						INT	ERCEP	TIONS			FUI	MBLES	·	
Date		Opp	GP / GS	Tot	Solo	Asst	Sk	Yds	QBP	TFL	No	Yds	Lg	TD	PD	FF	FR	Yds	SpT
Sep 12		Ari	S	1	1	0	0.0	0.0	1	0	0	0	0	0	0	0	0	0	0
Sep 19	@	Sea	S	1	1	0	0.0	0.0	2	0	0	0	0	0	0	0	0	0	0
Sep 26		Ind	DNP	0	0	0	0.0	0.0	0	0	0	0	0	0	0	0	0	0	0
Oct 3	@	NYJ	IA	0	0	0	0.0	0.0	0	0	0	0	0	0	0	0	0	0	0
Oct 10	@	Jax	IA	0	0	0	0.0	0.0	0	0	0	0	0	0	0	0	0	0	0
Oct 18		Buf	р	2	2	0	0.0	0.0	1	0	0	0	0	0	1	0	0	0	0
Oct 24		KC	р	1	1	0	1.0	5.0	2	0	0	0	0	0	0	1	0	0	0
Oct 31	@	Ind	р	2	1	1	0.0	0.0	1	0	0	0	0	0	0	0	0	0	0
Nov 7	@	LAR	р	0	0	0	0.0	0.0	1	0	0	0	0	0	0	0	0	0	0
Nov 14		NO	р	0	0	0	0.0	0.0	0	0	0	0	0	0	0	0	0	0	0
Nov 21		Hou																	
Nov 28	@	NE				Pla	aced	on Inj	ured F	Reser	ve Li	st on I	Nov.	20, 20	021.				
Dec 12		Jax																	
Dec 19	@	Pit	S	2	1	1	1.0	9.0	2	1	0	0	0	0	0	0	0	0	0
2021 Totals			8 / 3	9	7	2	2.0	14.0	10	1	0	0	0	0	1	1	0	0	0

							NIC	(DZU	BNAR	(LB)									
				TA	CKLES						INT	ERCEP	TIONS			FUI	MBLES		
Date		Орр	GP / GS	Tot	Solo	Asst	Sk	Yds	QBP	TFL	No	Yds	Lg	TD	PD	FF	FR	Yds	SpT
Sep 12		Ari	р	1	0	1	0.0	0.0	0	0	0	0	0	0	0	0	0	0	0
Sep 19	@	Sea	р	0	0	0	0.0	0.0	0	0	0	0	0	0	0	0	0	0	1
Sep 26		Ind	р	0	0	0	0.0	0.0	0	0	0	0	0	0	0	0	0	0	1
Oct 3	@	NYJ	р	0	0	0	0.0	0.0	0	0	0	0	0	0	0	0	0	0	1
Oct 10	@	Jax	р	0	0	0	0.0	0.0	0	0	0	0	0	0	0	0	0	0	0
Oct 18		Buf	р	0	0	0	0.0	0.0	0	0	0	0	0	0	0	0	0	0	1
Oct 24		KC	р	1	1	0	0.0	0.0	0	0	0	0	0	0	0	0	0	0	0
Oct 31	@	Ind	р	0	0	0	0.0	0.0	0	0	0	0	0	0	0	0	0	0	3
Nov 7	@	LAR	р	1	0	1	0.0	0.0	0	0	0	0	0	0	0	0	0	0	0
Nov 14		NO	р	0	0	0	0.0	0.0	0	0	0	0	0	0	0	0	0	0	1
Nov 21		Hou	р	0	0	0	0.0	0.0	0	0	0	0	0	0	0	0	0	0	0
Nov 28	@	NE	р	0	0	0	0.0	0.0	0	0	0	0	0	0	0	0	0	0	1
Dec 12		Jax	р	0	0	0	0.0	0.0	0	0	0	0	0	0	0	0	0	0	0
Dec 19	@	Pit	р	1	0	1	0.0	0.0	0	0	0	0	0	0	0	0	0	0	1
2021 Totals			14 / 0	4	1	3	0.0	0.0	0	0	0	0	0	0	0	0	0	0	10

							RASH	IAAN	EVANS	(LB))								
				TA	CKLES						INT	ERCEP	TIONS			FUI	MBLES		
Date		Орр	GP / GS	Tot	Solo	Asst	Sk	Yds	QBP	TFL	No	Yds	Lg	TD	PD	FF	FR	Yds	SpT
Sep 12		Ari	S	6	6	0	0.0	0.0	0	0	0	0	0	0	0	0	0	0	0
Sep 19	@	Sea	S	4	1	3	0.0	0.0	0	0	0	0	0	0	0	0	0	0	0
Sep 26		Ind	S	8	4	4	0.0	0.0	0	1	0	0	0	0	0	0	0	0	0
Oct 3	@	NYJ	S	6	6	0	0.0	0.0	0	0	0	0	0	0	0	0	0	0	0
Oct 10	@	Jax	S	1	0	1	0.0	0.0	0	0	0	0	0	0	0	0	0	0	0
Oct 18		Buf	S	8	4	4	0.0	0.0	1	0	0	0	0	0	0	0	0	0	0
Oct 24		KC	S	4	3	1	0.0	0.0	0	0	1	0	0	0	1	0	1	0	0
Oct 31	@	Ind	IA	0	0	0	0.0	0.0	0	0	0	0	0	0	0	0	0	0	0
Nov 7	@	LAR	IA	0	0	0	0.0	0.0	0	0	0	0	0	0	0	0	0	0	0
Nov 14		NO	IA	0	0	0	0.0	0.0	0	0	0	0	0	0	0	0	0	0	0
Nov 21		Hou	IA	0	0	0	0.0	0.0	0	0	0	0	0	0	0	0	0	0	0
Nov 28	@	NE	IA	0	0	0	0.0	0.0	0	0	0	0	0	0	0	0	0	0	0
Dec 12		Jax	S	6	1	5	0.0	0.0	0	1	1	1	1	0	1	0	0	0	0
Dec 19	@	Pit	S	5	3	2	0.0	0.0	0	0	0	0	0	0	0	0	0	0	0
2021 Totals			9 / 9	48	28	20	0.0	0.0	1	2	2	1	1	0	2	0	1	0	0

2021 TENNESSEE TITANS INDIVIDUAL GAME-BY-GAME DEFENSIVE STATISTICS CALEB FARLEY (CB) FUMBLES... TACKLES ... INTERCEPTIONS. Date Орр GP / GS Tot Solo Asst Sk Vde ORP TFL Nο Vde TD ΡD FF FR Vde SpT Sep 12 Ari 0 0 0 0.0 0.0 0 0 0 0 0 0 0 0 0 0 0 IA Sea 0 Sep 19 @ 0 0 0 0.0 0.0 0 0 0 0 0 0 0 0 0 0 . Sep 26 0.0 Oct 3 @ NYJ IA 0 0 0 0.0 0.0 0 0 0 0 0 0 0 0 0 0 0 Oct 10 @ .lax 2 2 0 0.0 0.0 0 n n ٥ n n n ٥ n n Oct 18 Buf 0 0.0 0.0 0 0 0 Ω 0 Oct 24 KC Oct 31 @ Ind Nov 7 IΔR Nov 14 NO Placed on Injured Reserve List on Oct. 19, 2021. Nov 21 Hou Nov 28 NE @ Dec 12 Jax Dec 19 Pit 2021 Totals MATTHIAS FARLEY (S) TACKLES ... INTERCEPTIONS . . FUMBLES... No GP/GS PD Date Tot Solo Yds Yds TD SpT Opp Asst Lg Yds Sep 12 0 Ari Sep 19 @ Sea ٥ 0.0 0.0 0 O Sep 26 Ind p 0 0 0 0.0 0.0 0 0 0 0 0 0 0 0 0 0 1 Oct 3 @ NYJ 0 0 0 0.0 0.0 0 0 0 0 0 0 0 0 0 0 Oct 10 0 0 0 0 @ Jax 0 0.0 0.0 0 0 0 0 0 0 0 0 0 р Oct 18 Oct 24 KC 3 0.0 0.0 0 0 0 0 0 0 0 0 Oct 31 ര Ind Λ Λ Λ 0.0 0.0 0 0 Λ Λ ٥ Λ Λ Λ Λ Λ Λ Nov 7 @ LAR р 0 0 0 0.0 0.0 0 0 0 0 0 0 0 0 0 0 0 Nov 14 NO D 0 0 0 0.0 0.0 0 0 0 0 0 Nov 21 0 Hou 0 0.0 0.0 0 0 0 0 0 р Nov 28 @ NE 0.0 Dec 12 Jax 1 0 0.0 0.0 0 0 0 0 0 0 0 0 0 0 0 Dec 19 @ Pit ٥ Ω 0.0 0.0 0 Ω n ٥ n Ω 0 n 2021 Totals 14 / 0 4 0.0 0.0 0 0 0 0 0 0 9 SHARIF FINCH (OLB) TACKLES ... INTERCEPTIONS . . . FUMBLES Date Орр GP / GS Tot Solo Asst Sk Yds QBP TFL No Yds Lg TD PD FF FR Sep 12 Ari @ Sea Signed to the Practice Squad on Sept. 28, 2021 Sep 19 Sep 26 Ind Oct 3 @ NYJ p 0 0 0 0.0 0.0 0 0 0 0 0 0 0 0 0 0 Oct 10 @ Jax Oct 18 Ruf Oct 24 KC Oct 31 @ Ind Nov 7 LAR Waived by the Titans on Oct. 9, 2021. Nov 14 NO Nov 21 Hou @ NE Nov 28 Dec 12 Jax Dec 19 @ Pit 2021 Totals 1 / 0 0 0 0 0.0 0.0 0 0 0 0 0 0 0 KRISTIAN FULTON (CB) TACKLES. INTERCEPTIONS. FUMBLES... Date GP/GS Solo Asst Yds QBP PD Yds SpT Opp Tot No Lg Sep 12 0.0 0.0 0 0 Sea Sep 19 @ s 0 0.0 0.0 0 0 0 0 0 0 Sep 26 Ind S 4 2 0.0 0.0 0 0 0 0 0 0 1 0 0 0 0 Oct 3 @ NY.I S 3 3 0 0.0 0.0 0 0 13 13 n 1 Ω 0 n 0 Oct 10 Jax S 5 0 0 0 0 @ 0.0 0.0 0 0 0 0 0 Oct 18 Buf Oct 24 KC Placed on Injured Reserve on Oct. 18, 2021. @ Oct 31 Ind Nov 7 @ LAR Nov 14 NO S 0.0 0.0 Λ Λ Λ Λ Nov 21 Hou S 3 2 0.0 0.0 0 0 0 0 0 0 0 0 0 0 0 @ Nov 28 NE S 4 3 0.0 0.0 0 0 0 0 0 0 1 0 0 0 0 Dec 12 0.0 0.0 0 2 0 0 0 Jax S 0 1 0 0 0 0 @ Dec 19 0.0 0.0 2021 Totals 10 / 10 32 24 0.0 0.0 0 0 WOODROW HAMILTON IV (DT) TACKLES. INTERCEPTIONS. FUMBLES. Date Opp GP/GS Solo Asst TFL No PD FR Tot Yds Yds TD Yds SpT Lg Sep 12 PS 0.0 0.0 0 0 0 0 Sep 19 @ Sea PS 0 O ٥ 0.0 0.0 0 0 ٥ ٥ ٥ 0 0 ٥ Sep 26 Ind р 0 0 0 0.0 0.0 0 0 0 0 0 0 0 0 0 0 0 Oct 3 @ NYJ 0 0 0 0.0 0.0 0 0 0 0 0 0 0 0 0 0 0 Oct 10 Jax IA 0 0 0 0.0 0.0 0 0 0 0 @ 0 0 0 0 0 0 Oct 18 Buf Oct 24 KC Oct 31

Waived by the Titans on Oct. 12, 2021.

0 0

0 0 0 0 0 0 0

Nov 7

Nov 14

Nov 21

Nov 28 Dec 12

2021 Totals

@ LAR

@

NO

Hou @ NE

2 / 0 0

0 0

0.0 0.0

0

							AMA	NI HO	OKER	(DB)									
				TA	CKLES						INT	ERCEP	TIONS	3		FUI	MBLES	i	
Date		Opp	GP / GS	Tot	Solo	Asst	Sk	Yds	QBP	TFL	No	Yds	Lg	TD	PD	FF	FR	Yds	SpT
Sep 12		Ari	S	6	6	0	0.0	0.0	0	0	0	0	0	0	0	0	0	0	0
Sep 19	@	Sea																	
Sep 26		Ind				DI	2004	an Ini	urad [20001	I i	st on	Cont	15 0	0024				
Oct 3	@	NYJ					aceu	OH HIJ	urea r	resei	ve Li	St OII	sepi.	15, 2	.021				
Oct 10	@	Jax																	
Oct 18		Buf	S	9	6	3	0.0	0.0	0	0	0	0	0	0	0	1	0	0	0
Oct 24		KC	IA	0	0	0	0.0	0.0	0	0	0	0	0	0	0	0	0	0	0
Oct 31	@	Ind	S	4	2	2	0.0	0.0	0	0	0	0	0	0	1	0	0	0	0
Nov 7	@	LAR	S	12	8	4	0.0	0.0	0	0	0	0	0	0	0	0	0	0	0
Nov 14		NO	S	4	2	2	0.0	0.0	0	0	0	0	0	0	0	0	0	0	0
Nov 21		Hou	S	4	1	3	0.0	0.0	0	0	0	0	0	0	0	0	0	0	0
Nov 28	@	NE	S	5	3	2	0.0	0.0	0	0	0	0	0	0	0	0	0	0	0
Dec 12		Jax	S	2	2	0	0.0	0.0	0	0	0	0	0	0	1	0	0	0	0
Dec 19	@	Pit	S	2	1	1	0.0	0.0	0	0	0	0	0	0	0	0	0	0	0
2021 Totals			9 / 9	48	31	17	0.0	0.0	0	0	0	0	0	0	2	1	0	0	0

							CHR	IS JAC	KSON	(DB)									
				TA	CKLES						INT	ERCEP	TIONS			FUI	MBLES	3	
Date		Opp	GP / GS	Tot	Solo	Asst	Sk	Yds	QBP	TFL	No	Yds	Lg	TD	PD	FF	FR	Yds	SpT
Sep 12		Ari	IA	0	0	0	0.0	0.0	0	0	0	0	0	0	0	0	0	0	0
Sep 19	@	Sea	р	6	5	1	0.0	0.0	0	0	0	0	0	0	0	0	0	0	0
Sep 26		Ind	S	2	2	0	0.0	0.0	0	0	0	0	0	0	0	0	0	0	0
Oct 3	@	NYJ	р	2	2	0	0.0	0.0	0	0	0	0	0	0	0	0	0	0	0
Oct 10	@	Jax	р	1	1	0	0.0	0.0	1	1	0	0	0	0	1	0	0	0	0
Oct 18		Buf	р	5	5	0	0.0	0.0	0	0	0	0	0	0	1	0	0	0	0
Oct 24		KC	IA	0	0	0	0.0	0.0	0	0	0	0	0	0	0	0	0	0	0
Oct 31	@	Ind	р	3	2	1	0.0	0.0	1	0	0	0	0	0	1	0	0	0	0
Nov 7	@	LAR	S	7	5	2	0.0	0.0	0	0	0	0	0	0	1	0	0	0	0
Nov 14		NO	р	2	2	0	0.0	0.0	0	0	0	0	0	0	0	0	0	0	0
Nov 21		Hou	S	3	3	0	0.0	0.0	0	0	0	0	0	0	0	0	0	0	0
Nov 28	@	NE		•												•			
Dec 12	ŭ	Jax				Pla	aced	on Ini	ured F	Reser	ve Li	st on I	Nov.	23. 20	021.				
								,						- , —					

9 / 3 31 27 4 0.0 0.0 2 1 0 0 0 0 4 0 0 0 0

						JA	CKR/	ABBIT	JENK	NS (C	CB)								
				TA	CKLES						INT	ERCEP	TIONS			FUI	MBLES		
Date		Opp	GP/GS	Tot	Solo	Asst	Sk	Yds	QBP	TFL	No	Yds	Lg	TD	PD	FF	FR	Yds	SpT
Sep 12		Ari	S	8	8	0	0.0	0.0	0	0	0	0	0	0	0	0	0	0	0
Sep 19	@	Sea	S	6	4	2	0.0	0.0	0	0	0	0	0	0	1	0	0	0	0
Sep 26		Ind	S	4	2	2	0.0	0.0	0	0	0	0	0	0	1	0	0	0	0
Oct 3	@	NYJ	S	3	3	0	0.0	0.0	0	0	0	0	0	0	0	1	0	0	0
Oct 10	@	Jax	S	3	2	1	0.0	0.0	0	0	0	0	0	0	0	0	0	0	0
Oct 18		Buf	S	3	3	0	0.0	0.0	0	0	0	0	0	0	0	0	0	0	0
Oct 24		KC	S	3	3	0	0.0	0.0	0	0	0	0	0	0	0	0	0	0	0
Oct 31	@	Ind	S	4	3	1	0.0	0.0	0	0	0	0	0	0	0	0	0	0	0
Nov 7	@	LAR	S	5	1	4	0.0	0.0	0	0	0	0	0	0	1	0	0	0	0
Nov 14		NO	S	4	2	2	0.0	0.0	0	0	0	0	0	0	1	0	0	0	0
Nov 21		Hou	IA	0	0	0	0.0	0.0	0	0	0	0	0	0	0	0	0	0	0
Nov 28	@	NE	S	4	2	2	0.0	0.0	0	0	0	0	0	0	0	0	0	0	0
Dec 12		Jax	IA	0	0	0	0.0	0.0	0	0	0	0	0	0	0	0	0	0	0
Dec 19	@	Pit	IA	0	0	0	0.0	0.0	0	0	0	0	0	0	0	0	0	0	0
2021 Total	lc		11 / 11	47	22	1.1	0.0	0.0	Λ	^	•	Λ	Λ.	Λ	4	-1	^	Λ	^

							CHI	RIS JO	NES (CB)									
				TA	CKLES						INT	ERCEP	TIONS			FUI	MBLES	3	
Date		Opp	GP / GS	Tot	Solo	Asst	Sk	Yds	QBP	TFL	No	Yds	Lg	TD	PD	FF	FR	Yds	SpT
Sep 12		Ari	PS	0	0	0	0.0	0.0	0	0	0	0	0	0	0	0	0	0	0
Sep 19	@	Sea	PS	0	0	0	0.0	0.0	0	0	0	0	0	0	0	0	0	0	0
Sep 26		Ind	PS	0	0	0	0.0	0.0	0	0	0	0	0	0	0	0	0	0	0
Oct 3	@	NYJ	PS	0	0	0	0.0	0.0	0	0	0	0	0	0	0	0	0	0	0
Oct 10	@	Jax	PS	0	0	0	0.0	0.0	0	0	0	0	0	0	0	0	0	0	0
Oct 18		Buf	PS	0	0	0	0.0	0.0	0	0	0	0	0	0	0	0	0	0	0
Oct 24		KC	р	1	1	0	0.0	0.0	0	0	0	0	0	0	0	0	0	0	0
Oct 31	@	Ind	PS	0	0	0	0.0	0.0	0	0	0	0	0	0	0	0	0	0	0
Nov 7	@	LAR	р	1	1	0	0.0	0.0	0	0	0	0	0	0	0	0	0	0	0
Nov 14		NO	р	0	0	0	0.0	0.0	0	0	0	0	0	0	0	0	0	0	1
Nov 21		Hou	р	1	1	0	0.0	0.0	0	0	0	0	0	0	1	0	0	0	0
Nov 28	@	NE	р	1	1	0	0.0	0.0	0	0	0	0	0	0	0	0	0	0	0
Dec 12		Jax	Р	2	1	1	0.0	0.0	0	0	0	0	0	0	0	0	0	0	0
Dec 19	@	Pit	p	0	0	0	0.0	0.0	0	0	0	0	0	0	0	0	0	0	0
2021 Totals			7 / 0	6	5	1	0.0	0.0	0	0	0	0	0	0	1	0	0	0	1

							JC	DE JOI	NES (L	.B)									
				TA	CKLES						INT	ERCEP	TIONS			FUI	MBLES	·	
Date		Орр	GP / GS	Tot	Solo	Asst	Sk	Yds	QBP	TFL	No	Yds	Lg	TD	PD	FF	FR	Yds	SpT
Sep 12		Ari					Si	gned l	y the	Titar	ns on	Sept.	14, 2	2021					
Sep 19	@	Sea	PS	0	0	0	0.0	0.0	0	0	0	0	0	0	0	0	0	0	0
Sep 26		Ind	PS	0	0	0	0.0	0.0	0	0	0	0	0	0	0	0	0	0	0
Oct 3	@	NYJ	PS	0	0	0	0.0	0.0	0	0	0	0	0	0	0	0	0	0	0
Oct 10	@	Jax	р	0	0	0	0.0	0.0	1	0	0	0	0	0	0	0	0	0	3
Oct 18		Buf	р	0	0	0	0.0	0.0	0	0	0	0	0	0	0	0	0	0	0
Oct 24		KC	р	0	0	0	0.0	0.0	0	0	0	0	0	0	0	0	0	0	0
Oct 31	@	Ind	р	0	0	0	0.0	0.0	0	0	0	0	0	0	0	0	0	0	2
Nov 7	@	LAR	р	0	0	0	0.0	0.0	0	0	0	0	0	0	0	0	0	0	0
Nov 14		NO	р	0	0	0	0.0	0.0	1	0	0	0	0	0	0	0	0	0	0
Nov 21		Hou	р	0	0	0	0.0	0.0	0	0	0	0	0	0	0	0	0	0	0
Nov 28	@	NE	R/C	0	0	0	0.0	0.0	0	0	0	0	0	0	0	0	0	0	0
Dec 12		Jax	р	0	0	0	0.0	0.0	0	0	0	0	0	0	0	0	0	0	0
Dec 19	@	Pit	IA	0	0	0	0.0	0.0	0	0	0	0	0	0	0	0	0	0	0
2021 Totals			8 / 0	0	0	0	0.0	0.0	2	0	0	0	0	0	0	0	0	0	5

							NAQ	UAN J	ONES	(DT)									
				TA	CKLES						INT	ERCEP	TIONS			FUI	MBLES	·	
Date		Opp	GP / GS	Tot	Solo	Asst	Sk	Yds	QBP	TFL	No	Yds	Lg	TD	PD	FF	FR	Yds	SpT
Sep 12		Ari	PS	0	0	0	0.0	0.0	0	0	0	0	0	0	0	0	0	0	0
Sep 19	@	Sea	PS	0	0	0	0.0	0.0	0	0	0	0	0	0	0	0	0	0	0
Sep 26		Ind	IA	0	0	0	0.0	0.0	0	0	0	0	0	0	0	0	0	0	0
Oct 3	@	NYJ	р	0	0	0	0.0	0.0	0	0	0	0	0	0	0	0	0	0	0
Oct 10	@	Jax	р	0	0	0	0.0	0.0	0	0	0	0	0	0	0	0	0	0	0
Oct 18		Buf	р	3	3	0	0.0	0.0	0	0	0	0	0	0	0	0	0	0	0
Oct 24		KC	р	3	0	3	0.0	0.0	0	0	0	0	0	0	0	0	0	0	0
Oct 31	@	Ind	р	3	3	0	0.0	0.0	0	0	0	0	0	0	0	0	0	0	0
Nov 7	@	LAR	р	2	1	1	0.0	0.0	0	0	0	0	0	0	0	0	0	0	0
Nov 14		NO	S	1	1	0	1.0	7.0	1	1	0	0	0	0	0	0	0	0	0
Nov 21		Hou	р	3	2	1	0.0	0.0	0	1	0	0	0	0	0	0	0	0	0
Nov 28	@	NE	р	1	0	1	0.5	5.0	1	0	0	0	0	0	0	0	0	0	0
Dec 12		Jax	S	2	0	2	0.0	0.0	0	0	0	0	0	0	0	0	0	0	0
Dec 19	@	Pit	S	4	3	1	1.0	5.0	1	2	0	0	0	0	0	0	0	0	0
2021 Totals	s		11 / 3	22	13	9	2.5	17.0	3	4	0	0	0	0	0	0	0	0	0

						H	AROL	D LAN	IDRY I	II (OL	В)								
				TA	CKLES						INT	ERCEP	TIONS			FUI	MBLES		
Date		Opp	GP / GS	Tot	Solo	Asst	Sk	Yds	QBP	TFL	No	Yds	Lg	TD	PD	FF	FR	Yds	SpT
Sep 12		Ari	S	3	3	0	1.0	2.0	5	1	0	0	0	0	0	0	0	0	0
Sep 19	@	Sea	S	7	4	3	0.0	0.0	1	0	0	0	0	0	0	0	0	0	0
Sep 26		Ind	S	4	1	3	0.5	5.0	12	0	0	0	0	0	0	0	0	0	0
Oct 3	@	NYJ	S	7	5	2	1.0	8.0	5	3	0	0	0	0	0	0	0	0	0
Oct 10	@	Jax	S	7	6	1	2.0	17.0	3	2	0	0	0	0	0	0	0	0	0
Oct 18		Buf	S	8	5	3	2.0	11.0	2	1	0	0	0	0	0	0	0	0	0
Oct 24		KC	S	1	1	0	1.0	8.0	3	1	0	0	0	0	0	0	0	0	0
Oct 31	@	Ind	S	5	4	1	1.0	7.0	4	1	0	0	0	0	0	1	0	0	0
Nov 7	@	LAR	S	5	3	2	0.5	3.0	4	0	0	0	0	0	0	0	0	0	0
Nov 14		NO	S	5	4	1	1.0	3.0	1	1	0	0	0	0	0	0	0	0	0
Nov 21		Hou	S	5	5	0	0.0	0.0	1	2	0	0	0	0	0	0	0	0	0
Nov 28	@	NE	S	3	2	1	0.0	0.0	0	0	0	0	0	0	0	0	0	0	0
Dec 12		Jax	S	3	2	1	1.0	8.0	2	1	0	0	0	0	0	0	0	0	0
Dec 19	@	Pit	S	2	2	0	0.0	0.0	1	0	0	0	0	0	0	0	0	0	0
2021 Totals			14 / 14	65	47	18	11.0	72.0	44	13	0	0	0	0	0	1	0	0	0

							DAV	D LO	NG JR.	(LB)									
				TA	CKLES						INT	ERCEP	TIONS			FUI	MBLES	3	
Date		Орр	GP / GS	Tot	Solo	Asst	Sk	Yds	QBP	TFL	No	Yds	Lg	TD	PD	FF	FR	Yds	SpT
Sep 12		Ari	IA	0	0	0	0.0	0.0	0	0	0	0	0	0	0	0	0	0	0
Sep 19	@	Sea	S	6	2	4	0.0	0.0	0	1	0	0	0	0	0	0	0	0	0
Sep 26		Ind	S	8	5	3	0.0	0.0	2	1	0	0	0	0	0	0	0	0	0
Oct 3	@	NYJ	S	3	2	1	0.0	0.0	0	0	0	0	0	0	0	0	0	0	0
Oct 10	@	Jax	S	12	10	2	0.0	0.0	0	1	0	0	0	0	0	0	0	0	0
Oct 18		Buf	S	14	9	5	0.0	0.0	0	0	0	0	0	0	0	0	0	0	0
Oct 24		KC	S	8	6	2	0.0	0.0	0	1	0	0	0	0	2	0	0	0	0
Oct 31	@	Ind	S	9	6	3	0.0	0.0	2	0	0	0	0	0	1	0	0	0	0
Nov 7	@	LAR	S	6	2	4	0.0	0.0	2	0	1	6	6	0	2	0	0	0	0
Nov 14		NO	IA	0	0	0	0.0	0.0	0	0	0	0	0	0	0	0	0	0	0
Nov 21		Hou	IA	0	0	0	0.0	0.0	0	0	0	0	0	0	0	0	0	0	0
Nov 28	@	NE	IA	0	0	0	0.0	0.0	0	0	0	0	0	0	0	0	0	0	0
Dec 12		Jax	IA	0	0	0	0.0	0.0	0	0	0	0	0	0	0	0	0	0	0
Dec 19	@	Pit	IA	0	0	0	0.0	0.0	0	0	0	0	0	0	0	0	0	0	0
2021 Totals	3		8 / 8	66	42	24	0.0	0.0	6	4	1	6	6	0	5	0	0	0	0

							GR	EG M	ABIN (DB)									
				TA	CKLES						INT	ERCEP	TIONS	3		FUI	MBLES		
Date		Opp	GP / GS	Tot	Solo	Asst	Sk	Yds	QBP	TFL	No	Yds	Lg	TD	PD	FF	FR	Yds	SpT
Sep 12		Ari																	
Sep 19	@	Sea																	
Sep 26		Ind				Ci a	nad t	o tha	Titono	ootis	10 ro	ster or	Oot	20 1	2021				
Oct 3	@	NYJ				Sig	neu t	o ine	Hilani	aciiv	/6 103	ster or	ı Oct	. 20, 2	2021.				
Oct 10	@	Jax																	
Oct 18		Buf																	
Oct 24		KC	S	3	3	0	0.0	0.0	0	0	0	0	0	0	0	0	0	0	0
Oct 31	@	Ind	S	5	4	1	0.0	0.0	0	0	0	0	0	0	0	0	0	0	0
Nov 7	@	LAR	IA	0	0	0	0.0	0.0	0	0	0	0	0	0	0	0	0	0	0
Nov 14		NO	IA	0	0	0	0.0	0.0	0	0	0	0	0	0	0	0	0	0	0
Nov 21		Hou	IA	0	0	0	0.0	0.0	0	0	0	0	0	0	0	0	0	0	0
Nov 28	@	NE	IA	0	0	0	0.0	0.0	0	0	0	0	0	0	0	0	0	0	0
Dec 12		Jax	р	2	2	0	0.0	0.0	0	0	0	0	0	0	0	0	0	0	0
Dec 19	@	Pit	n	0	0	Λ	0.0	0.0	Λ	Ο	0	Ω	Ω	Ο	1	0	Ω	0	0

						BF	RADLE	EY MC	DOUG	ALD	(S)								
				TA	CKLES						INT	ERCEP	TIONS			FUI	MBLES	3	
Date		Opp	GP / GS	Tot	Solo	Asst	Sk	Yds	QBP	TFL	No	Yds	Lg	TD	PD	FF	FR	Yds	SpT
Sep 12		Ari	р	1	1	0	0.0	0.0	0	0	0	0	0	0	0	0	0	0	0
Sep 19	@	Sea	S	2	2	0	0.0	0.0	0	0	0	0	0	0	0	0	0	0	0
Sep 26		Ind									•					•			
Oct 3	@	NYJ																	
Oct 10	@	Jax																	
Oct 18		Buf																	
Oct 24																			
OCI 24		KC																	
Oct 31	@	KC Ind					10/	nivod.	hv tha	Titos	00 ON	Cont	24 (2021					
	@						Wa	aived	by the	Titaı	ns on	Sept.	21, 2	2021					
Oct 31 Nov 7		Ind					Wa	aived	by the	: Titaı	ns on	Sept.	21, 2	2021					
Oct 31		Ind LAR					Wa	aived	by the	: Titai	ns on	Sept.	21, 2	2021					
Oct 31 Nov 7 Nov 14		Ind LAR NO					Wa	aived	by the	: Titai	ns on	Sept.	21, 2	2021					
Oct 31 Nov 7 Nov 14 Nov 21	@	Ind LAR NO Hou					Wa	aived	by the	: Titai	ns on	Sept.	21, 2	2021					
Oct 31 Nov 7 Nov 14 Nov 21 Nov 28	@	Ind LAR NO Hou NE					Wa	aived	by the	: Titai	ns on	Sept.	. 21, 2	2021					

Date							ELIJ/	ан мо	LDEN	(CB)									
ate					CKLES						INT	ERCEP					IBLES		
		Opp	GP/GS	Tot 2	Solo 2	Asst	Sk	Yds 0.0	QBP 0	TFL 0	No	Yds	Lg	TD	PD	FF	FR	Yds 0	S _I
ep 12 ep 19	@	Ari Sea	p p	2	0	0	0.0	0.0	0	0	0	0	0	0	0	0	0	0	(
ep 13 ep 26	<u>@</u>	Ind	p	1	1	0	0.0	0.0	0	0	0	0	0	0	0	0	0	0	
ct 3	@	NYJ	р	0	0	0	0.0	0.0	0	0	0	0	0	0	0	0	0	0	(
oct 10	@	Jax	p	3	3	0	0.0	0.0	0	0	0	0	0	0	0	1	0	0	(
Oct 18		Buf	s	8	6	2	0.0	0.0	0	1	0	0	0	0	0	0	0	0	
Oct 24		KC	S	8	6	2	0.0	0.0	0	0	0	0	0	0	0	0	0	0	(
Oct 31	@	Ind	S	2	2	0	0.0	0.0	0	0	1	2	2t	1	2	0	0	0	(
Nov 7	@	LAR	S	8	6	2	0.0	0.0	0	0	0	0	0	0	0	0	0	0	-
Nov 14		NO	р	4	1	3	0.0	0.0	1	0	0	0	0	0	0	0	0	0	
Nov 21		Hou	p	6	3	3	0.0	0.0	2	0	0	0	0	0	1	0	0	0	(
Nov 28	@	NE	S	0	0	0	0.0	0.0	0	0	0	0	0	0	0	0	0	0	(
Dec 12		Jax	S	5	2	3	0.0	0.0	0	0	0	0	0	0	0	0	0	0	(
Dec 19	@	Pit	р	4	3	1	0.0	0.0	3	1	0	0	0	0	0	0	0	0	(
2021 Totals			14 / 6	53	35	18	0.0	0.0	6	2	1	2	2t	1	3	1	0	0	2
ı						LA	RREL	L MUI	RCHIS	ON (E	DL)								
					CKLES						INT	ERCEP					MBLES		
ep 12		Opp Ari	GP/GS S	Tot 1	Solo 0	Asst 1	Sk	7ds 0.0	QBP 0	TFL 0	No	Yds 0	Lg 0	TD	PD 0	FF 0	FR 0	Yds 0	S _I
	@	Sea	S	1	1	0	0.0	0.0	0	1	0	0	0	0	0	0	0	0	(
Sep 19	w	Ind	р	1	1	0	0.0	0.0	0	0	0	0	0	0	0	0	0	0	(
Sep 26	@		Р	. '		U	0.0	0.0	U	U	U	U	U	U	U	U	U	U	,
Oct 3	@	NYJ					loood	l on In	iurad	Door	ruo I	iot on	Oct	1 20	21				
Oct 10	w					۲	iace0	OUTIN	jured	17626	ive L	າວເ ປກ	OCI.	1, 20	۷1.				
Oct 18				0	0	0	0.0	0.0	0	0		0	0	0	0	0	0	0	
	24																		
	Signed by the Titans on Oct. 5, 2021. Signed by the Titans Oct. 5, 2021. Signed by the Titans Oct. 5, 2021. Signed by the Titans Oct. 5, 2021. Signed by the Titans Oct. 5, 2021. Signed by the Titans Oct. 5, 2021. Signed by the Titans Oct. 5, 2021. Signed by the Titans Oct. 5, 2021. Signed by the Titans Oct.																		
	V1																		
	31																		
	V14																		
	TACKLES FUMBLES FUMBLES																		
2021 Totals	Buf 4 KC P 0 0 0 0 0.0 0.0 0 0 0 0 0 0 0 0 0 0 0																		
Det 24	AD! FO																		
Nov 14 NO S 0 0 0 0 0 0 0 0 0 0 0 0 0 0 0 0 0 0		Sı																	
	N 28																		
Nov 28																			
Nov 14 NO S 0 0 0 0 0 0 0 0 0 0 0 0 0 0 0 0 0 0																			
Nov 21																			
Nov 21																			
Dec 12	(
TACKLES																			
Signed to the Titans Practice Squad on Oct. 13, 2021. Signed to the Titans Practic																			
	Signed to the Titans Practice Squad on Oct. 13, 2021. Signed to the Titans Practic																		
	W 28																		
	V7																		
	31																		
	Signed by the Titans Signed by Signed by Signed by Signed by Signed by Signed by Signed by Signed by Signed by Signed Signed by Signed S																		
	Comparison																		
Detail Question																			
	@ LAR NO Hou Pit VITALS @ Pit VITALS Opp Ari @ Sea Ind @ NYJ @ Jax Buf KC @ Ind @ LAR NO Hou @ NE Jax @ Pit VITALS Opp Ari Opp Ari @ Sea Sea Ind @ Sea Ind Wo Hou @ NE Jax Wo Pit VITALS		4	2	-				•	•		·			U	0	0	-	
Dec 19	0	0	-																
2021 Totals	W.	0::::	5 / 2	TAG	CKLES		CAF			(DT)	INTI		TIONS		- PP	FUN	MBLES		(
2021 Totals Date	<u>w</u>		5 / 2	TAG	CKLES		CAF			(DT)	INTI		TIONS		PD	FUN	MBLES		(
Date Sep 12		Ari	5 / 2	TAG	CKLES		CAF	Yds	QBP	(DT)	INTI No	Yds	TIONS Lg	TD	PD	FUN	MBLES		(
Date Sep 12 Sep 19	Tackles																		
Date Sep 12 Sep 19 Sep 26	@	Ari Sea Ind	5 / 2	TAG	CKLES		CAF	Yds	QBP	(DT)	INTI No	Yds	TIONS Lg	TD	PD	FUN	MBLES		(
Date Sep 12 Sep 19 Sep 26 Oct 3	@	Ari Sea Ind NYJ	5 / 2 GP/GS	TAC Tot	CKLES Solo	 Asst	CAF Sk	Yds igned	QBP	(DT) TFL e Tita	INTI No	Yds Oct.	TIONS Lg 5, 20	т <u>р</u> 21.		FUN	MBLES FR	Yds	S
Date Sep 12 Sep 19 Sep 26 Oct 3 Oct 10	@	Ari Sea Ind NYJ Jax	5 / 2 GP/GS	TAC Tot	Solo	 Asst	Sk S	Yds igned 0.0	QBP by the	(DT) TFL e Tita	INTI No ns on	Yds Oct.	TIONS Lg 5, 20	TD 21.	0	FUN FF	MBLES FR	Yds	S
Date Sep 12 Sep 19 Sep 26 Oct 3 Oct 10 Oct 18	@	Ari Sea Ind NYJ Jax Buf	S / 2 GP/GS P PS	TAC Tot	Solo 0 0	 Asst	Sk S 0.0 0.0 0.0	Yds igned 0.0 0.0	QBP by the	(DT) TFL e Tita	INTI No ns on	Yds Oct. 0 0	5, 20	21.	0	FUN FF	MBLES FR 0 0	7ds 0 0	Sı
Date Sep 12 Sep 19 Sep 26 Oct 3 Oct 10 Oct 18 Oct 24	@ @ @	Ari Sea Ind NYJ Jax Buf KC	GP/GS PPS PS	TA0 Tot	O O O	Asst	Sk S 0.0 0.0 0.0 0.0	Yds igned 0.0 0.0 0.0	QBP by the	TFL O O O	INTI No ns on	Yds Oct. 0 0 0	5, 20	21.	0 0 0	FUN FF 0 0 0 0 0	MBLES FR 0 0	7ds 0 0 0	Sp
Date Sep 12 Sep 19 Sep 26 Oct 3 Oct 10 Oct 18 Oct 24 Oct 31	@ @ @	Ari Sea Ind NYJ Jax Buf KC Ind	GP/GS PPS PS	TA0 Tot	O O O	Asst	Sk S 0.0 0.0 0.0 0.0	Yds igned 0.0 0.0 0.0	QBP by the	TFL O O O	INTI No ns on	Yds Oct. 0 0 0	5, 20	21.	0 0 0	FUN FF 0 0 0 0 0	MBLES FR 0 0	7ds 0 0 0	Sp
Date Sep 12 Sep 19 Sep 26 Oct 3 Oct 10 Oct 18 Oct 24 Oct 31 Nov 7	@ @ @	Ari Sea Ind NYJ Jax Buf KC Ind LAR	GP/GS PPS PS	TA0 Tot	O O O	Asst	Sk S 0.0 0.0 0.0 0.0	Yds igned 0.0 0.0 0.0	QBP by the	TFL O O O	INTI No ns on	Yds Oct. 0 0 0	5, 20	21.	0 0 0	FUN FF 0 0 0 0 0	MBLES FR 0 0	7ds 0 0 0	Sp
2021 Totals	@ @ @	Ari Sea Ind NYJ Jax Buf KC Ind	GP/GS PPS PS	TA0 Tot	O O O	Asst	Sk S 0.0 0.0 0.0 0.0	Yds igned 0.0 0.0 0.0 0.0	Dy the	DT) TFL O O O O	INTI No	Yds Oct. 0 0 0 0	5, 20 0 0 0	21. 0 0 0	0 0 0	FUN FF 0 0 0 0 0	MBLES FR 0 0	7ds 0 0 0	Sp
Date Sep 12 Sep 19 Sep 26 Oct 3 Oct 10 Oct 18 Oct 24 Oct 34 Nov 7 Nov 14 Nov 21	@ @ @	Ari Sea Ind NYJ Jax Buf KC Ind LAR NO Hou	GP/GS PPS PS	TA0 Tot	O O O	Asst	Sk S 0.0 0.0 0.0 0.0	Yds igned 0.0 0.0 0.0	Dy the	DT) TFL O O O O	INTI No	Yds Oct. 0 0 0 0	5, 20 0 0 0	21. 0 0 0	0 0 0	FUN FF 0 0 0 0 0	MBLES FR 0 0	7ds 0 0 0	Sp
Date Date Sep 12 Sep 12 Sep 26 Oct 3 Oct 10 Oct 18 Oct 24 Oct 31 Nov 7 Nov 14 Nov 28	@ @ @ @ @	Ari Sea Ind NYJ Jax Buf KC Ind LAR NO Hou NE	GP/GS PPS PS	TA0 Tot	O O O	Asst	Sk S 0.0 0.0 0.0 0.0	Yds igned 0.0 0.0 0.0 0.0	Dy the	DT) TFL O O O O	INTI No	Yds Oct. 0 0 0 0	5, 20 0 0 0	21. 0 0 0	0 0 0	FUN FF 0 0 0 0 0	MBLES FR 0 0	7ds 0 0 0	Sp
Date Date Sep 12 Sep 19 Sep 26 Sep 3 Dot 10 Dot 18 Dot 24 Dot 24 Dot 31 Nov 7 Nov 14 Nov 21 Nov 28 Doc 12	@ @ @ @	Ari Sea Ind NYJ Jax Buf KC Ind LAR NO Hou NE Jax	GP/GS PPS PS	TA0 Tot	O O O	Asst	Sk S 0.0 0.0 0.0 0.0	Yds igned 0.0 0.0 0.0 0.0	Dy the	DT) TFL O O O O	INTI No	Yds Oct. 0 0 0 0	5, 20 0 0 0	21. 0 0 0	0 0 0	FUN FF 0 0 0 0 0	MBLES FR 0 0	7ds 0 0 0	Sp
Date Sep 12 Sep 19 Sep 26 Oct 10 Oct 18 Oct 24 Oct 31 Nov 7 Nov 14 Nov 21	@ @ @ @ @	Ari Sea Ind NYJ Jax Buf KC Ind LAR NO Hou NE	GP/GS PPS PS	TA0 Tot	O O O	Asst	Sk S 0.0 0.0 0.0 0.0	Yds igned 0.0 0.0 0.0 0.0	Dy the	DT) TFL O O O O	INTI No	Yds Oct. 0 0 0 0	5, 20 0 0 0	21. 0 0 0	0 0 0	FUN FF 0 0 0 0 0	MBLES FR 0 0	7ds 0 0 0	Sp
Date Sep 12 Sep 19 Sep 26 Oct 3 Oct 10 Oct 18 Oct 24 Oct 31 Nov 7 Nov 14 Nov 21 Nov 21 Occ 19 Occ 19 Occ 19	@ @ @ @	Ari Sea Ind NYJ Jax Buf KC Ind LAR NO Hou NE Jax	GP/GS GP/GS P PS PS PS	TA0 Tot 0 0 0 0	O O O O O	 Asst	Sk S 0.0 0.0 0.0 0.0 W	Yds igned 0.0 0.0 0.0 0.0 0.0	Depth of the part	TFL O O O O O	INTI No Ins on	9 Oct. 0 0 0 0 0 0 0 0 0 0 0 0 0 0 0 0 0 0 0	5, 20 0 0 0 0	21. 0 0 0 0	0 0 0 0	FUN FF 0 0 0 0 0 0	0 0 0 0	0 0 0 0	Sp
Date Sep 12 Sep 19 Sep 26 Sep 26 Set 3 Set 3 Set 3 Set 3 Set 3 Set 4 Set 24 Set 3 Set 24 Set 3 Set 24 Set 3 Set 24 Set 3 Set 24 Set 3 Set 24 S	@ @ @ @	Ari Sea Ind NYJ Jax Buf KC Ind LAR NO Hou NE Jax	GP/GS GP/GS P PS PS PS	TA0	O O O O O	0 0 0 0	Sk S 0.0 0.0 0.0 0.0 W	Yds igned 0.0 0.0 0.0 0.0 aived	Depth of the part	TFL O O O O O	INTII No ns on 0 0 0 0 0	9 Oct. 0 0 0 0 0 0 0 0 0 0 0 0 0 0 0 0 0 0 0	5, 20 0 0 0 0	TD 21.	0 0 0 0	FUN FF 0 0 0 0 0 0 0	0 0 0 0	0 0 0 0	Si
Date Dept 12 Dept 12 Dept 19 Dept 26 Det 3 Det 10 Det 18 Det 24 Det 31 Det 10 Det 24 Det 31 Det 10 Det 24 Det 24 Det 21 Det 25 Det 19 D	@ @ @ @	Ari Sea Ind NYJ Jax Buf KC Ind LAR NO Hou NE Jax Pit	5 / 2 GP/GS PPS PS PS GP/GS	TACE O O O O TACE Tot	O O O CCKLES Solo	Asst 0 0 0 0 0 Asst	Sk S 0.0 0.0 0.0 0.0 0.0 W	Yds 0.0 0.0 0.0 0.0 0.0 0.0 0.0 Varieties	Depth of the state	TFL O O O LB)	INTI No	Yds Oct. 0 0 0 0 0 0 0 0 0 0 0 0 0 0 0 0 0 0	5, 20 0 0 0 2, 20 trions Lg	TD 221. 0 0 0 0 0 0 0 0 0 0 0 0 0 0 0 0 0 0 0	0 0 0 0	FUN FF	MBLES FR 0 0 0 0 0 MBLES	0 0 0 0	S
Date Sep 12 Sep 19 Sep 26 Oct 3 Oct 18 Oct 24 Oct 31 Nov 7 Nov 14 Nov 21 Nov 28 Oct 12 Oct 19	@ @ @ @	Ari Sea Ind NYJ Jax Buf KC Ind LAR NO Hou NE Jax Pit	5 / 2 GP/GS PS PS PS PS PS PS	TAM O O O O TAM Tot 2	O O O CCKLES Solo 1	0 0 0 0 0	Sk S 0.0 0.0 0.0 0.0 W	Yds 0.0 0.0 0.0 0.0 0.0 0.0 Tyds	QBP by the 1 0 0 0 by the 1 1 QBP 0	TFL O O O THE TITAL O O O THE TITAL THE THE THE THE THE THE THE TH	INTINO O O O O O INTINO O	Yds 0 Oct. 0 0 0 0 0 0 0 0 0 0 0 0 0 0 0 0 0 0 0	5, 20 0 0 0 2, 20 THONS Lg	0 0 0 0 0 0 0 0 0 0 0 0 0 0 0 0 0 0 0	0 0 0 0	FUN 0 0 0 0 0 0 FUN FFF 0	0 0 0 0 MBLES	0 0 0 0 0	Si
2021 Totals Date Sep 12 Sep 19 Sep 26 Oct 3 Oct 10 Oct 18 Oct 24 Oct 31 Nov 7 Nov 14 Nov 21 Nov 22 Oct 19	@ @ @ @	Ari Sea Ind NYJ Jax Buf KC Ind LAR NO Hou NE Jax Pit	5 / 2 GP/GS PPS PS PS PS PS PS	O	0 0 0 0 0	0 0 0 0 0 0	Sk S 0.0 0.0 0.0 0.0 W W 0.0 MC Sk 0.0 0.0 0.0	7ds 0.0 0.0 0.0 0.0 0.0 0.0 1 daived	Depth of the state	(DT) TFL 0 0 0 0 0 1 LB) TFL 0 0	INTI No O O O O INTI No O O O O O O O O O O O O O	Yds Oct. O 0 O 0 O 0 O 0 O 0 O 0 O 0 O	TIONS Lg 5, 20 0 0 0 2, 20 TIONS Lg	TD 21. 0 0 0 0 0 0 0 0 0 0 0 0 0 0 0 0 0 0 0	0 0 0 0	FUN	0 0 0 0 0 0 0 0 0 0 0 0 0 0 0 0 0 0 0	0 0 0 0 0 0 0	Si
Date Date Dep 12 Sep 19 Sep 26 Det 3 Det 10 Det 18 Det 24 Det 31 Nov 21 Nov 21 Nov 21 Nov 21 Dec 19 Dec 19 Dec 19 Dec 19 Dec 19 Dec 19 Dec 19 Dec 19 Dec 19 Dec 19 Dec 19 Dec 19 Dec 19 Dec 19 Dec 19 Dec 19 Dec 19 Dec 19		Ari Sea Ind NYJ Jax Buf KC Ind LAR NO Hou NE Jax Pit	GP/GS PPS PS PS PS PS PS PS PS	O	0 0 0 0 0	0 0 0 0 0 0 Asst 1 0	Sk S 0.0 0.0 0.0 0.0 W	0.0 0.0 0.0 0.0 0.0 0.0 0.0 0.0 0.0 0.0	98P by the 1 0 0 0 0 by the 1 1 1 1 1 1 1 1 1 1 1 1 1 1 1 1 1 1 1	(DT) TFL 0 0 0 0 THAT 0 0 0 TFL 0 0 0 0 0 0	INTI No	Yds	5, 20 0 0 0 0 0 0 TIONS Lg 0 0 0 0 0 0 0 0 0 0 0 0 0 0 0 0 0 0	21. 0 0 0 0 0 0 0 0 0 0 0 0 0 0 0 0 0 0	0 0 0 0	FUN 0 0 0 0 0 0 0 0 0 0 0 0 0 0 0 0 0 0 0	MBLESS FR	0 0 0 0 0 0 0	Sp
Date Sep 12 Sep 12 Sep 26 Oct 3 Oct 10 Oct 18 Oct 17 Oct 18 Oct 24 Oct 31 Oct 24 Oct 31 Oct 24 Oct 31 Oct 24 Oct 31 Oct 25 Oct 25 Oct 26 Oct 26 Oct 27 Oct 31 Oct 27 Oct 31 Oct 30 Oct 3		Ari Sea Ind NYJ Jax Buf KC Ind LAR NO Hou NE Jax Pit	5 / 2 GP/GS PS PS PS PS PS PS PS PS	TACT Tot 0 0 0 0 0 0 0 0 0 0 0 0 0 0 0 0 0 0 0	0 0 0 0 0 0	0 0 0 0 0 0 0 0	Sk S 0.0 0.0 0.0 0.0 W W 0.0 Sk 0.0 0.0 0.0 0.0 0.0 0.0 0.0 0.0 0.0 0.	Vds igned 0.0 0.0 0.0 0.0 0.0 0.0 0.0 0.0 0.0 0.	QBP	(DT) TFL 0 0 0 0 1 TFL 0 0 0 0 0 0 0 0 0 0 0 0 0 0 0 0 0 0	No O O O O O O O O O	Yds	5, 20 0 0 0 0 7 TIONS Lg 0 0 0 0 0 0 0 0 0 0 0 0 0 0 0 0	21. 0 0 0 0 0 0 0 0 0 0 0 0 0 0 0 0 0 0	0 0 0 0	FUN	0 0 0 0 0 0 0 0 0 0 0 0 0 0 0 0 0 0 0	0 0 0 0 0 0 0	
Date Sep 12 Sep 19 Sep 26 Oct 3 Oct 10 Oct 18 Oct 24 Oct 31 Nov 14 Nov 14 Nov 21 Nov 12 Dec 19 Date Sep 12 Sep 19 Oct 10 Oct 10 Oct 10 Oct 10 Oct 10 Oct 10 Oct 10 Oct 10 Oct 10 Oct 10 Oct 10		Ari Sea Ind NYJ Jax Buf KC Ind LAR NO Hou NE Jax Pit	5 / 2 GP/GS PS PS PS PS PS PS PS PS PS PS PS PS P	O	0 0 0 0 0 0	0 0 0 0 0 0 0 0	Sk S 0.0 0.0 0.0 0.0 W W 0.0 0.0 0.0 0.0 0.0	Yds igned 0.0 0.0 0.0 0.0 0.0 aived NTY F Yds 0.0 0.0 0.0 0.0 0.0 0.0 0.0 0.0	9BP by the 1 0 0 0 0 0 0 0 0 0 0 0 0 0 0 0 0 0 0	(DT) TFL 0 0 0 0 0 0 TFL 0 0 0 0 0 0 0 0 0 0 0 0 0 0 0 0 0 0	INTT No O O O O O O O O O	Yds	5, 20 0 0 0 0 1 1 1 1 1 1 1 1 1	0 0 0 0 0 0 0 0 0	0 0 0 0 0	FUN 0 0 0 0 FUN FF 0 0 0 0 0 0 0 0 0 0 0 0 0 0 0 0 0 0	## DELESS FR	0 0 0 0 0 0 0	Si
Date Deep 12 Deep 19 Deep 26 Deep 26 Deep 26 Deep 26 Deep 27 Deep 27 Deep 27 Deep 28 Deep 28 Deep 29 D		Ari Sea Ind NYJ Jax Buf KC Ind LAR NO Hou NE Jax Pit	GP/GS PPS PS PS PS PS II	TACT Tot 0 0 0 0 0 0 0 0 0 0 0 0 0 0 0 0 0 0 0	0 0 0 0 0 0 0	0 0 0 0 0 0 0 0 0	Sk S 0.0 0.0 0.0 0.0 W W Sk 0.0 0.0 0.0 0.0 0.0 0.0 0.0 0.0 0.0 0.	Vds igned 0.0 0.0 0.0 0.0 0.0 0.0 0.0 0.0 0.0 0.	QBP	(DT) TFL 0 0 0 0 1 TFL 0 0 0 0 0 0 0 0 0 0 0 0 0 0 0 0 0 0	INTT No	Yds	5, 20 0 0 0 0 7 TIONS Lg 0 0 0 0 0 0 0 0 0 0 0 0 0 0 0 0	21. 0 0 0 0 0 0 0 0 0 0 0 0 0 0 0 0 0 0	0 0 0 0	FUN	0 0 0 0 0 0 0 0 0 0 0 0 0 0 0 0 0 0 0	0 0 0 0 0 0 0	Si
Date Sep 12 Sep 12 Sep 26 Oct 3 Oct 10 Oct 18 Oct 17 Oct 18 Oct 24 Oct 31 Oct 24 Oct 31 Oct 24 Oct 31 Oct 24 Oct 31 Oct 25 Oct 25 Oct 26 Oct 26 Oct 27 Oct 31 Oct 27 Oct 31 Oct 30 Oct 3		Ari Sea Ind NYJ Jax Buf KC Ind LAR NO Hou NE Jax Pit	5 / 2 GP/GS PS PS PS PS PS PS PS PS PS PS PS PS P	O	0 0 0 0 0 0	0 0 0 0 0 0 0 0	Sk S 0.0 0.0 0.0 0.0 W W 0.0 0.0 0.0 0.0 0.0	Yds igned 0.0 0.0 0.0 0.0 0.0 aived NTY F Yds 0.0 0.0 0.0 0.0 0.0 0.0 0.0 0.0	9BP by the 1 0 0 0 0 0 0 0 0 0 0 0 0 0 0 0 0 0 0	(DT) TFL 0 0 0 0 0 0 TFL 0 0 0 0 0 0 0 0 0 0 0 0 0 0 0 0 0 0	INTT No O O O O O O O O O	Yds	5, 20 0 0 0 0 1 1 1 1 1 1 1 1 1	0 0 0 0 0 0 0 0 0	0 0 0 0 0	FUN 0 0 0 0 FUN FF 0 0 0 0 0 0 0 0 0 0 0 0 0 0 0 0 0 0	## DELESS FR	0 0 0 0 0 0	S
Date Sep 12 Sep 19 Sep 26 Oct 3 Oct 10 Oct 18 Oct 24 Oct 31 Nov 7 Nov 14 Nov 21 Nov 22 Oce 19 Doct 10 Oct 10		Ari Sea Ind Ind NYJ Jax Buf KC Ind LAR NO Hou NE Jax Pit	GP/GS PPS PS PS PS PS II	TAC Tot 0 0 0 0 0 0 0 0 0 0 0 0	0 0 0 0 0 0 0	0 0 0 0 0 0 0 0 0	Sk S 0.0 0.0 0.0 0.0 W W Sk 0.0 0.0 0.0 0.0 0.0 0.0 0.0 0.0 0.0 0.	Yds 0.0 0.0 0.0 0.0 0.0 0.0 0.0 0.0 0.0 0	QBP	(DT) TFL 0 0 0 0 0 TFL 0 0 0 0 0 0 0 0 0 0 0 0 0 0 0 0 0 0	INTT No	Yds	5, 20 0 0 0 0 0 TIONS Lg 0 0 0 0 0 0 0 0 0 0 0 0 0 0 0 0	0 0 0 0 0 0 0 0 0 0 0 0 0 0 0 0 0 0 0	0 0 0 0 0	FUN FF 0 0 0 0 0 0 0 0 0 0 0 0 0 0 0 0 0 0	## DELESS FR	0 0 0 0 0 0 0	s
Date Date Sep 12 Sep 19 Sep 26 Oct 3 Oct 10 Oct 18 Oct 24 Oct 31 Nov 21 Nov 21 Nov 21 Sep 26 Oct 19 Oct 19 Oct 19 Oct 19 Oct 19 Oct 19 Oct 19 Oct 19 Oct 19 Oct 19 Oct 19 Oct 10 Oct 10 Oct 10 Oct 10 Oct 10 Oct 10 Oct 10 Oct 10 Oct 10 Oct 13 Oct 10 Oct 13 Oct 10 Oct 18 Oct 10 Oct 18 Oct 10 Oct 18 Oct 10 Oct 18 Oct 10 Oct 18 Oct 10 Oct 18 Oct 10 Oct 18 Oct 10 Oct 18 Oct 10 Oct 18		Ari Sea Ind NYJ Jax Buf KC Ind LAR NO Hou NE Jax Pit Opp Ari Sea Ind NYJ Jax Buf KC KC	GP/GS PPS PS PS PS PS II / 0	TAC Tot 0 0 0 0 0 0 0 0 0 0 0 0	0 0 0 0 0 0 0	0 0 0 0 0 0 0 0	CARS Sk S 0.0 0.0 0.0 0.0 0.0 0.0 0.0 0.0 0.0 0	Yds 0.0 0.0 0.0 0.0 0.0 0.0 0.0 0.0 0.0 0	9BP by the 1 0 0 0 0 0 0 0 0 0 0 0 0 0 0 0 0 0 0	(DT) TFL 0 0 0 0 0 LB) TFL 0 0 0 0 0 0 0 0 0	NTI No O O O O O O O O O	7ds 0 Oct. 0 0 0 0 0 0 0 0 0 0 0 0 0 0 0 0 0 0 0	5, 20 0 0 0 2, 20 THONS Lg 0 0 0 0 0 0 0 0 0 0 0 0 0	21. 0 0 0 0 0 0 0 0 0 0 0 0 0 0 0 0 0 0	0 0 0 0	FUN FF 0 0 0 0 0 0 0 0 0 0 0 0 0 0 0 0 0 0	O	0 0 0 0 0 0	S
2021 Totals Date Sep 12 Sep 19 Sep 26 Oct 3 Oct 10 Oct 18 Oct 24 Oct 31 Nov 7 Nov 14 Nov 21 Nov 22 Oct 19 2021 Totals Date Sep 12 Sep 19 Sep 26 Oct 3 Oct 10 Oct 18 Oct 24 Oct 3 Oct 10 Oct 18 Oct 3 Oct 3 Oct 3 Oct 3 Oct 10 Oct 18 Oct 3 Oct 10 Oct 18 Oct 3		Ari Sea Ind NYJ Jax Buf KC Ind LAR NO Hou NE Jax Pit Opp Ari Sea Ind NYJ Jax Buf KC Ind Ind Ind Ind Ind Ind Ind Ind Ind Ind	5 / 2 GP/GS P PS PS PS PS PS PS IA IA S	O	0 0 0 0 0 0 0 0 0 0 0 0 0 0 0 0 0 0 0	0 0 0 0 0 0 0 0 0 0 0 0 0 0 0 0 0 0 0	CAB Sk S 0.0 0.0 0.0 0.0 0.0 0.0 0.0 0.0 0.0 0.0	Yds 0.0 0.0 0.0 0.0 0.0 0.0 0.0 0.0 0.0 0	QBP	(DT) TFL 0 0 0 0 0 1 TFL 0 0 0 0 0 0 0 0 0 0 0 0 0	NTI No	Yds	TIONS Lg 5, 20 0 0 0 0 7 TIONS Lg 0 0 0 0 0 0 0 0 0 0 0 0 0 0 0 0 0	0 0 0 0 0 0 0 0 0 0 0 0 0 0 0 0 0 0 0	0 0 0 0 0	FUN	0 0 0 0 0 0 0 0 0 0 0 0 0 0 0 0 0 0 0	0 0 0 0 0 0 0 0 0 0 0 0 0 0 0 0 0 0 0	Si
Date Sep 12 Sep 19 Sep 26 Sep 19 Sep 26 Sep 27 Sep 26 Sep 27 Sep 27 Sep 28 Sep 28 Sep 28 Sep 28 Sep 28 Sep 28 Sep 28 Sep 28 Sep 28 Sep 29 Sep 19 Sep 26 Sep 26 Sep 26 Sep 27 Sep 27 Sep 28 Sep 28 Sep 28 Sep 29 Sep		Ari Sea Ind NYJ Jax Buf KC Ind LAR NO Hou NE Jax Pit Opp Ari Sea Ind NYJ Jax LAR NO	GP/GS PPS PS	TAC Tot 0 0 0 0 0 0 0 0 0 0 0 0 0 0 0 0 0 0 0	0 0 0 0 0 0 0	0 0 0 0 0 0 0	CAR Sk S 0.0 0.0 0.0 0.0 0.0 0.0 0.0 0.0 0.0 0.	Yds 0.0 0.0 0.0 0.0 0.0 0.0 0.0 0.0 0.0 0	9BP by the 1 0 0 0 0 0 0 0 0 0 0 0 0 0 0 0 0 0 0	TFL	INTII No	Vds 0 Oct. 0 0 0 0 0 0 0 0 0 0 0 0 0 0 0 0 0 0 0	TIONS Lg 0 0 0 7 TIONS Lg 0 0 0 0 0 0 0 0 0 0 0 0 0 0 0 0 0 0 0	0 0 0 0 0 0 0 0 0 0 0 0 0 0 0 0 0 0 0	0 0 0 0 0	FUN FF 0 0 0 0 0 0 0 0 0 0 0 0 0 0 0 0 0 0	## O O O O O O O O O O O O O O O O O O	0 0 0 0 0 0 0 0 0 0 0 0 0 0 0 0 0 0 0	
Date Sep 12 Sep 19 Sep 26 Oct 10 Oct 10 Oct 18 Oct 24 Oct 31 Oct 24 Oct 31 Oct 24 Oct 32 Oct 10 Oct 18 Oct 24 Oct 31 Oct 24 Oct 31 Oct 24 Oct 27 Oct 19 Oct 19 Oct 10 Oct		Ari Sea Ind NYJ Jax Buf KC Ind LAR NO NE Jax Pit Opp Ari Sea Ind NYJ Jax Buf KC Ind LAR NO Hou	5 / 2 GP/GS PPS PS	TAC 0 0 0 0 0 0 TAC 2 0 0 0 0 0 7 0	0 0 0 0 0 0 0 0	0 0 0 0 0 0 0 0 0 0 0 0 0 0 0 0 0 0 0	CAR Sk S 0.0 0.0 0.0 0.0 0.0 0.0 0.0 0.0 0.0 0.0	Yds 0.0 0.0 0.0 0.0 0.0 0.0 0.0 0.0 0.0 0	QBP	(DT) TFL 0 0 0 0 0 ETITAL 0 0 0 0 0 0 0 0 0 0 0 0 0 0 0	INTI No	Yds 0 Oct. 0 0 0 0 0 0 0 0 0 0 0 0 0 0 0 0 0 0 0	TIONS Lg 5, 20 0 0 0 TIONS Lg 0 0 0 0 0 0 0 0 0 0 0 0 0	TD 21. 0 0 0 0 0 0 0 0 0 0 0 0 0 0 0 0 0 0	0 0 0 0 0	FUN	0 0 0 0 0 0 0 0 0 0 0 0 0 0 0 0 0 0 0	0 0 0 0 0 0 0 0 0 0 0 0 0 0 0 0 0 0 0	
021 Totals Date Depth		Ari Sea Ind NYJ Jax Buf KC Ind LAR NO Hou NE Jax Pit Opp Ari Sea Ind NYJ Jax Buf KC Ind LAR NO NE LAR NO NE LAR NO NE LAR NO NE NO NE NO NE NO NE NO NE	5 / 2 GP/GS PPS PS	TAC O O TAC Tot TAC Tot Tot TAC Tot Tot Tot Tot Tot Tot Tot To	0 0 0 0 0 0 0 0 0 0 0 0 0 0 0 0 0 0 0	0 0 0 0 0 0 0 0 0 0 0 0 0 0 0 0 0 0 0	CAR Sk S 0.0 0.0 0.0 0.0 0.0 0.0 0.0 0.0 0.0 0.0	Yds igned 0.0 0.0 0.0 0.0 0.0 0.0 0.0 0.0 0.0 0.	QBP by the 1 0 0 0 0 0 0 0 0 0 0 0 0 0 0 0 0 0 0	(DT) TFL 0 0 0 0 0 1 TFL 0 0 0 0 0 0 0 0 0 0 0 0 0 0 0 0 0 0 0	INTI No	Vds 0 Oct. 0 0 0 0 0 0 0 0 0 0 0 0 0 0 0 0 0 0 0	TIONS Lg 0 0 0 0 2, 20 0 0 0 0 0 0 0 0 0 0 0 0 0 0 0 0 0 0	0 0 0 0 0 0 0 0 0 0 0 0 0 0 0 0 0 0 0	0 0 0 0 0 0 0 0 0 0 0 0 0 0	FUN	MBLES FR	0 0 0 0 0 0 0 0 0 0 0 0 0 0 0 0 0 0 0	
021 Totals pate lep 12 lep 19 lep 26 lot 3 lot 10 lot 10 lov 21 lov 24 lov 21 lov 28 loce 19 021 Totals pate lep 12 loce 19 lot 3 lot 10 lot 10 lot 21 lot 24 lot 21 lot 24 lot 21 lot 25 lot 19 lot 10 lot 26 lot 10 lot 26 lot 3 lot 10 lot 10 lot 3 lot 10 lot 3 lot 10 lot 3 lot 10 lot 14 lot 21 lot 24 lot 3 lot 10 lot 18 lot 24 lot 31 lot 7 lot 14 lot 21 lot 14 lot 21 lot 14 lot 21 lot 21 lot 21 lot 21 lot 24 lot 21 lo		Ari Sea Ind NYJ Jax Buf KC Ind LAR NO NE Jax Pit Opp Ari Sea Ind NYJ Jax Buf KC Ind LAR NO Hou	5 / 2 GP/GS PPS PS	TAC O O TAC Tot TAC Tot Tot TAC Tot Tot Tot Tot Tot Tot Tot To	0 0 0 0 0 0 0 0 0 0 0 0 0 0 0 0 0 0 0	0 0 0 0 0 0 0 0 0 0 0 0 0 0 0 0 0 0 0	CAR Sk S 0.0 0.0 0.0 0.0 0.0 0.0 0.0 0.0 0.0 0.0	Yds 0.0 0.0 0.0 0.0 0.0 0.0 0.0 0.0 0.0 0	QBP by the 1 0 0 0 0 0 0 0 0 0 0 0 0 0 0 0 0 0 0	(DT) TFL 0 0 0 0 0 1 TFL 0 0 0 0 0 0 0 0 0 0 0 0 0 0 0 0 0 0 0	INTI No	Vds 0 Oct. 0 0 0 0 0 0 0 0 0 0 0 0 0 0 0 0 0 0 0	TIONS Lg 0 0 0 0 2, 20 0 0 0 0 0 0 0 0 0 0 0 0 0 0 0 0 0 0	0 0 0 0 0 0 0 0 0 0 0 0 0 0 0 0 0 0 0	0 0 0 0 0 0 0 0 0 0 0 0 0 0	FUN	MBLES FR	0 0 0 0 0 0 0 0 0 0 0 0 0 0 0 0 0 0 0	

2021 TENNESSEE TITANS INDIVIDUAL GAME-BY-GAME DEFENSIVE STATISTICS

				TAC	CKLES		ERICK	ROB	ERSO	N (OL		RCEP	TIONS			FUI	MBLES		
Date		Орр	GP/GS	Tot	Solo	Asst	Sk	Yds	QBP	TFL	No	Yds	Lg	TD	PD	FF	FR	Yds	SpT
Sep 12 Sep 19	@	Ari Sea	p IA	3	2	1	0.0	0.0	0	0	0	0	0	0	0	0	0	0	0
Sep 26	_	Ind	IA	0	0	0	0.0	0.0	0	0	0	0	0	0	0	0	0	0	0
Oct 3 Oct 10	@	NYJ Jax																	
Oct 18	Ŭ	Buf								_									
Oct 24 Oct 31	@	KC Ind				P	Placed	on In	jured	Rese	erved	on Se	ept. 2	8, 20	21.				
Nov 7	@	LAR																	
Nov 14		NO	_		_	0	0.0	0.0	0	•		_							
Nov 21 Nov 28	@	Hou NE	p p	0	0	0	0.0	0.0 5.0	0	0	0	0	0	0	0	0	0	0	0
Dec 12	_	Jax	p	3	1	2	1.0	20.0	2	1	0	0	0	0	0	0	0	0	1
Dec 19 2021 Totals	@	Pit	p 5 / 0	0 10	<u>0</u>	0 4	0.0 1.5	0.0 25.0	0 4	0 3	0	0	0	0	0	0	0	0	0 1
2021 10tais			3 / 0	10	· ·	7					U	U	U	U	U	U	U	U	
				TΛ	CKLES		ANTI	HONY	RUSH	(DT)	INTE	RCEP	TIONS			EU	MBLES		
Date		Орр	GP/GS	Tot	Solo	Asst	Sk	Yds	QBP	TFL	No	Yds	Lg	TD	PD	FF	FR	Yds	SpT
Sep 12		Ari	р	0	0	0	0.0	0.0	0	0	0	0	0	0	0	0	0	0	0
Sep 19 Sep 26	@	Sea Ind	р	0	0	0	0.0	0.0	0	0	0	0	0	0	0	0	0	0	0
Oct 3	@	NYJ																	
Oct 10 Oct 18	@	Jax Buf																	
Oct 24		KC																	
Oct 31	@	Ind					Wa	ived b	y the	Titar	s on S	Sept.	21, 2	021.					
Nov 7 Nov 14	@	LAR NO																	
Nov 21		Hou																	
Nov 28 Dec 12	@	NE Jax																	
Dec 12	@	Pit																	
2021 Totals			2 / 0	0	0	0	0.0	0.0	0	0	0	0	0	0	0	0	0	0	0
						J	IEFFE	RY SII	MON	S (DT									
Date		Орр	GP/GS	TA(Solo	 Asst	Sk	Yds	QBP	TFL	INTE No	RCEP Yds		TD	PD	FUI FF	MBLES FR	Yds	SpT
Sep 12		Ari	S S	5	5	0	1.0	7.0	2	1	0	0	Lg 0	0	0	0	0	0	0
Sep 19	@	Sea	S	1	0	1	0.5	3.5	4	0	0	0	0	0	0	0	0	0	0
Sep 26 Oct 3	@	Ind NYJ	S S	3	2 4	1	0.0	0.0	2	0	0	0	0	0	1	0	0	0	0
Oct 10	@	Jax	S	3	3	0	0.0	0.0	3	1	0	0	0	0	1	0	0	0	0
Oct 18		Buf KC	S S	5	3	2	1.0	7.0	7	1	0	0	0	0	0	0	0	0	0
0-104																^			
Oct 24 Oct 31	@			2	1	0	0.0	0.0	4 6		0	0	0	0	0	0	0	0	0
Oct 24 Oct 31 Nov 7	@	Ind LAR	S S	1 6	1	0 3	0.0 3.0	0.0	6 10	0	0	0	0 0	0 0	0 0	0 0	0 0	0	0 0
Oct 31 Nov 7 Nov 14		Ind LAR NO	\$ \$ \$	1 6 4	1 3 4	0 3 0	0.0 3.0 2.0	0.0 26.0 12.0	6 10 3	0 3 2	0 0	0 0 0	0 0	0 0 0	0 0 1	0 0	0 0	0 0 0	0 0 0
Oct 31 Nov 7		Ind LAR	S S	1 6	1	0 3	0.0 3.0	0.0 26.0	6 10	0	0	0	0	0	0	0	0	0	0
Oct 31 Nov 7 Nov 14 Nov 21 Nov 28 Dec 12	@	Ind LAR NO Hou NE Jax	S S S S S	1 6 4 5 6 3	1 3 4 4 4 3	0 3 0 1 2	0.0 3.0 2.0 0.0 0.0	0.0 26.0 12.0 0.0 0.0	6 10 3 0 0 3	0 3 2 1 0	0 0 0 0 0	0 0 0 0 0	0 0 0 0 0	0 0 0 0 0	0 0 1 1 0	0 0 0 0 0	0 0 0 0 0	0 0 0 0 0	0 0 0 0 0
Oct 31 Nov 7 Nov 14 Nov 21 Nov 28 Dec 12 Dec 19	@	Ind LAR NO Hou NE	\$ \$ \$ \$	1 6 4 5 6	1 3 4 4 4	0 3 0 1 2	0.0 3.0 2.0 0.0 0.0	0.0 26.0 12.0 0.0 0.0 0.0 0.0	6 10 3 0	0 3 2 1 0	0 0 0 0	0 0 0 0	0 0 0 0	0 0 0 0	0 0 1 1 0 1	0 0 0 0	0 0 0 0	0 0 0 0	0 0 0 0 0 0
Oct 31 Nov 7 Nov 14 Nov 21 Nov 28 Dec 12	@	Ind LAR NO Hou NE Jax	888888	1 6 4 5 6 3 2	1 3 4 4 4 3 1	0 3 0 1 2 0	0.0 3.0 2.0 0.0 0.0 0.0 0.0 7.5	0.0 26.0 12.0 0.0 0.0 0.0 0.0 55.5	6 10 3 0 0 3 1 48	0 3 2 1 0 1 0	0 0 0 0 0	0 0 0 0 0 0	0 0 0 0 0 0	0 0 0 0 0 0	0 0 1 1 0	0 0 0 0 0	0 0 0 0 0 0	0 0 0 0 0 0	0 0 0 0 0
Oct 31 Nov 7 Nov 14 Nov 21 Nov 28 Dec 12 Dec 19	@	Ind LAR NO Hou NE Jax	888888	1 6 4 5 6 3 2 50	1 3 4 4 4 3 1 38	0 3 0 1 2 0 1	0.0 3.0 2.0 0.0 0.0 0.0 0.0 7.5	0.0 26.0 12.0 0.0 0.0 0.0 0.0	6 10 3 0 0 3 1 48	0 3 2 1 0 1 0	0 0 0 0 0 0	0 0 0 0 0 0 0	0 0 0 0 0 0	0 0 0 0 0 0	0 0 1 1 0 1	0 0 0 0 0 0	0 0 0 0 0 0	0 0 0 0 0 0	0 0 0 0 0 0
Oct 31 Nov 7 Nov 14 Nov 21 Nov 28 Dec 12 Dec 19 2021 Totals	@	Ind LAR NO Hou NE Jax Pit	888888	1 6 4 5 6 3 2 50	1 3 4 4 4 3 1	0 3 0 1 2 0 1	0.0 3.0 2.0 0.0 0.0 0.0 0.0 7.5	0.0 26.0 12.0 0.0 0.0 0.0 0.0 55.5	6 10 3 0 0 3 1 48	0 3 2 1 0 1 0	0 0 0 0 0 0	0 0 0 0 0 0	0 0 0 0 0 0	0 0 0 0 0 0	0 0 1 1 0 1	0 0 0 0 0 0	0 0 0 0 0 0	0 0 0 0 0 0	0 0 0 0 0 0
Oct 31 Nov 7 Nov 14 Nov 21 Nov 28 Dec 12 Dec 19 2021 Totals Date Sep 12	@	Ind LAR NO Hou NE Jax Pit Opp	S S S S S S	1 6 4 5 6 3 2 50	1 3 4 4 4 3 1 38	0 3 0 1 2 0 1 12	0.0 3.0 2.0 0.0 0.0 0.0 7.5 JOH	0.0 26.0 12.0 0.0 0.0 0.0 55.5	6 10 3 0 0 3 1 48 ON (C	0 3 2 1 0 1 0 11	0 0 0 0 0 0 0 0 0	0 0 0 0 0 0 0 0	0 0 0 0 0 0 0	0 0 0 0 0 0 0	0 0 1 1 0 1	0 0 0 0 0 0	0 0 0 0 0 0	0 0 0 0 0 0 0	0 0 0 0 0 0
Oct 31 Nov 7 Nov 14 Nov 21 Nov 28 Dec 12 Dec 19 2021 Totals Date Sep 12 Sep 19 Sep 26	@	Ind LAR NO Hou NE Jax Pit	S S S S S S	1 6 4 5 6 3 2 50	1 3 4 4 4 3 1 38	0 3 0 1 2 0 1 12	0.0 3.0 2.0 0.0 0.0 0.0 7.5 JOH	0.0 26.0 12.0 0.0 0.0 0.0 55.5	6 10 3 0 0 3 1 48 ON (C	0 3 2 1 0 1 0 11	0 0 0 0 0 0 0 0 0	0 0 0 0 0 0 0 0	0 0 0 0 0 0 0	0 0 0 0 0 0 0	0 0 1 1 0 1	0 0 0 0 0 0	0 0 0 0 0 0	0 0 0 0 0 0 0	0 0 0 0 0 0
Oct 31 Nov 7 Nov 14 Nov 21 Nov 28 Dec 12 Dec 19 2021 Totals Date Sep 12 Sep 19 Sep 26 Oct 3	@ @ @ @	Ind LAR NO Hou NE Jax Pit Opp Ari Sea Ind NYJ	S S S S S S GP/GS	1 6 4 5 6 3 2 50 Tot	1 3 4 4 4 3 1 38 CKLES Solo	0 3 0 1 2 0 1 1 12	0.0 3.0 2.0 0.0 0.0 0.0 7.5 JOH	0.0 26.0 12.0 0.0 0.0 0.0 55.5 IN SIM	6 10 3 0 0 3 1 48 ON (O	0 3 2 1 0 1 0 1 1 1 1 LB) TFL	0 0 0 0 0 0 0 0	0 0 0 0 0 0 0 0	0 0 0 0 0 0 0 TIONS Lg	0 0 0 0 0 0 0 0	0 0 1 1 0 1 1 6	0 0 0 0 0 0 0 0	0 0 0 0 0 0 0 0	0 0 0 0 0 0 0 0	0 0 0 0 0 0 0 0
Oct 31 Nov 7 Nov 14 Nov 21 Nov 28 Dec 12 Dec 19 2021 Totals Date Sep 12 Sep 19 Sep 26 Oct 3 Oct 10	@ @ @	Ind LAR NO NE Jax Pit Opp Ari Sea Ind NYJ Jax	S S S S S S	1 6 4 5 6 3 2 50	1 3 4 4 4 3 1 38	0 3 0 1 2 0 1 12	0.0 3.0 2.0 0.0 0.0 0.0 7.5 JOH Sk	0.0 26.0 12.0 0.0 0.0 0.0 55.5 N SIM Yds	6 10 3 0 0 3 1 48 ON (C	0 3 2 1 0 1 0 1 1 0 TFL E Tita	0 0 0 0 0 0 0 0 0	0 0 0 0 0 0 0	0 0 0 0 0 0 0	0 0 0 0 0 0 0	0 0 1 1 0 1	0 0 0 0 0 0	0 0 0 0 0 0	0 0 0 0 0 0 0 0 0 0 Yds	0 0 0 0 0 0 0 0
Oct 31 Nov 7 Nov 14 Nov 21 Nov 28 Dec 12 Dec 19 2021 Totals Date Sep 12 Sep 12 Sep 19 Sep 26 Oct 3 Oct 10 Oct 18 Oct 24	@ @ @ @ @ @	Ind LAR NO NE Jax Pit Opp Ari Sea Ind NYJ Jax Buf KC	S S S S S S S S S S S S S S S S S S S	1 6 4 5 6 3 2 50 TAC Tot	1 3 4 4 4 3 1 38 CKLES Solo	0 3 0 1 2 0 1 12 Asst	0.0 3.0 2.0 0.0 0.0 0.0 7.5 JOH Sk	0.0 26.0 12.0 0.0 0.0 0.0 55.5 IN SIM Yds	6 10 3 0 0 3 1 48 ON (O QBP by the	0 3 2 1 0 1 0 11 0 11 LB)	0 0 0 0 0 0 0 0 INTE No	0 0 0 0 0 0 0 0 0 0 0 0 0 0 0 0 0 0 0	0 0 0 0 0 0 0 0 0 0 0 0	0 0 0 0 0 0 0 0 0 0 TD	0 0 1 1 1 0 1 1 6	0 0 0 0 0 0 0 0 0 0 0 0 0 0	0 0 0 0 0 0 0 0 0 0 0 0 0 0	0 0 0 0 0 0 0 0 0 0 0 0 0	0 0 0 0 0 0 0 0 0 0
Oct 31 Nov 7 Nov 14 Nov 21 Nov 28 Dec 12 Dec 19 2021 Totals Date Sep 12 Sep 12 Sep 19 Sep 26 Oct 3 Oct 10 Oct 18 Oct 24 Oct 31	@ @ @ @ @ @ @	Ind LAR NO NE Jax Pit Opp Ari Sea Ind NYJ Jax Buf KC Ind	S S S S S S S S S S S S S S S S S S S	1 6 4 5 6 3 2 50 Tot	1 3 4 4 4 3 1 38 CKLES Solo	0 3 0 1 2 0 1 12 Asst	0.0 3.0 2.0 0.0 0.0 0.0 7.5 JOH Sk	0.0 26.0 12.0 0.0 0.0 0.0 55.5 N SIM Yds	6 10 3 0 0 3 1 48 ON (O QBP	0 3 2 1 0 1 1 0 TFL B) TFL 0 0 0	0 0 0 0 0 0 0 0 INTE No	0 0 0 0 0 0 0 0 0 0 0 0 O 0 0 0 0 0 0 0	0 0 0 0 0 0 0 0 TIONS Lg	0 0 0 0 0 0 0 0 0 TD	0 0 1 1 0 1 1 6	0 0 0 0 0 0 0 0 FUI FF	0 0 0 0 0 0 0 0 0 0 MBLES FR	0 0 0 0 0 0 0 0 0 Yds	0 0 0 0 0 0 0 0 0 SpT
Oct 31 Nov 7 Nov 14 Nov 21 Nov 28 Dec 12 Dec 19 2021 Totals Date Sep 12 Sep 19 Sep 26 Oct 3 Oct 10 Oct 18 Oct 24 Oct 31 Nov 7 Nov 14	@ @ @ @ @ @	Ind LAR NO NE Jax Pit Opp Ari Sea Ind NYJ Jax KC Ind LAR NO	S S S S S S S S S S S S S S S S S S S	1 6 4 5 6 3 2 50 TAC Tot	1 3 4 4 4 3 1 38 CKLES Solo	0 3 0 1 2 0 1 12 Asst	0.0 3.0 2.0 0.0 0.0 0.0 7.5 Sk	0.0 26.0 12.0 0.0 0.0 0.0 55.5 IN SIM Yds	6 10 3 0 0 3 1 48 ON (O	0 3 2 1 0 1 0 11 1 ULB) TFL	0 0 0 0 0 0 0 0 INTE No	0 0 0 0 0 0 0 0 0 0 0 0 0 0 0 0 0 0 0	0 0 0 0 0 0 0 0 0 0 0 0 0 0 0 0 0	0 0 0 0 0 0 0 0 0 0 0 0 0 0	0 0 1 1 1 0 1 1 6	0 0 0 0 0 0 0 0 0 0 0 0 0 0	0 0 0 0 0 0 0 0 0 0 0 0 0 0	0 0 0 0 0 0 0 0 0 0 0 0 0	0 0 0 0 0 0 0 0 0 0
Oct 31 Nov 7 Nov 14 Nov 21 Nov 28 Dec 12 Dec 19 2021 Totals Date Sep 12 Sep 12 Sep 19 Sep 26 Oct 3 Oct 10 Oct 18 Oct 24 Oct 31 Nov 7 Nov 14 Nov 21		Ind LAR NO NE Jax Pit Opp Ari Sea Ind NYJ Jax Buf KC Ind LAR NO Hou	S S S S S S S S S S S S S S S S S S S	1 6 4 5 6 3 2 50 TATot	1 3 4 4 4 3 1 38 Solo	0 3 0 1 2 0 1 12 12 Asst	0.0 3.0 2.0 0.0 0.0 0.0 7.5 Sk	0.0 26.0 12.0 0.0 0.0 0.0 0.0 55.5 N SIM Yds 0.0 0.0 0.0 0.0 0.0 0.0 0.0 0.0 0.0 0.	6 10 3 0 0 3 1 48 ON (O QBP by the	0 3 2 1 0 1 1 0 11 11 LB) TFL 0 0 0 0 0 0 0 0 0 0 0 0 0 0 0 0 0 0 0	0 0 0 0 0 0 0 0 0 0 0 0 0 0 0 0 0 0 0	0 0 0 0 0 0 0 0 0 0 0 0 0 0 0 0 0 0 0	0 0 0 0 0 0 0 0 0 0 0 0 0 0 0 0 0 0 0	0 0 0 0 0 0 0 0 0 0 TD	0 0 1 1 1 0 1 1 1 6	0 0 0 0 0 0 0 0 0 0 0 0 0 0 0 0 0 0 0	0 0 0 0 0 0 0 0 0 0 0 0 0 0 0 0 0 0 0	0 0 0 0 0 0 0 0 0 7 4 5 7	0 0 0 0 0 0 0 0 0 0
Oct 31 Nov 7 Nov 14 Nov 21 Nov 28 Dec 12 Dec 19 2021 Totals Date Sep 12 Sep 19 Sep 26 Oct 3 Oct 10 Oct 18 Oct 24 Oct 31 Nov 7 Nov 14	@ @ @ @ @ @ @	Ind LAR NO NE Jax Pit Opp Ari Sea Ind NYJ Jax KC Ind LAR NO	S S S S S S S S S S S S S S S S S S S	1 6 4 5 6 3 2 50 TAC Tot	1 3 4 4 4 3 1 38 CKLES Solo	0 3 0 1 2 0 1 12 Asst	0.0 3.0 0.0 0.0 0.0 7.5 Sk SS 0.0 0.0 0.0 0.0 0.0 0.0 0.0 0.0	0.0 26.0 0.0 0.0 0.0 0.0 55.5 N SIM Yds 0.0 0.0 0.0 0.0 aived	6 10 3 0 0 0 3 1 48 ON (O QBP by the	0 3 2 1 0 1 1 0 11 1 1 1 1 1 1 1 1 1 1 0	0 0 0 0 0 0 0 0 0 0 0 0 0 0 0 0 0 0 0	0 0 0 0 0 0 0 0 0 0 0 0 0 0 0 0 0 0 0	0 0 0 0 0 0 0 0 0 0 0 0 0 0 0 0 0 0 0	0 0 0 0 0 0 0 0 0 0 0 0 0 0 0 0 0 0 0	0 0 1 1 1 0 1 1 6	0 0 0 0 0 0 0 0 0 0 0 0 0 0	0 0 0 0 0 0 0 0 0 0 0 0 0 0	0 0 0 0 0 0 0 0 0 0 0 0 0	0 0 0 0 0 0 0 0 0 0
Oct 31 Nov 7 Nov 14 Nov 21 Nov 28 Dec 12 Dec 19 2021 Totals Date Sep 12 Sep 12 Sep 19 Sep 26 Oct 3 Oct 10 Oct 18 Oct 24 Oct 31 Nov 7 Nov 14 Nov 21 Nov 28 Dec 12 Dec 19		Ind LAR NO NE Jax Pit Opp Ari Sea Ind NYJ Jax Buf KC Ind LAR NO NE Hou NE	S S S S S S S S S S S S S S S S S S S	1 6 4 5 6 3 2 2 50 Tot 3 0 0 0 0 3	1 3 4 4 4 3 1 38 Solo	0 3 0 1 2 0 1 1 12 Asst	0.0 3.0 2.0 0.0 0.0 0.0 7.5 Sk 0.0 0.0 0.0 0.0 W	0.0 26.0 12.0 0.0 0.0 0.0 0.0 55.5 N SIM Yds 0.0 0.0 0.0 0.0 0.0 0.0 0.0 0.0 0.0 0	6 10 3 0 0 0 3 1 48 ON (O QBP 0 0 0 0 0 0 3 1 0 0 0 0 0 0 0 0 0 0 0 0	0 3 2 1 0 1 1 0 11 0 11 1 1 0 11 0 11 0	0 0 0 0 0 0 0 0 0 0 0 0 0 0 0 0 0 0 0	0 0 0 0 0 0 0 0 0 0 0 0 0 0 0 0 0 0 0	0 0 0 0 0 0 0 0 0 0 0 0 0 0 0 0 0 0 0	0 0 0 0 0 0 0 0 0 0 0 0 0 0 0 0 0 0 0	0 0 1 1 1 0 1 1 1 6	0 0 0 0 0 0 0 0 0 0 0 0 0 0 0 0 0	0 0 0 0 0 0 0 0 0 0 0 0 0 0 0 0 0	0 0 0 0 0 0 0 0 0 0 0 0 0 0 0 0	0 0 0 0 0 0 0 0 0 0 0 0 0 0 0
Oct 31 Nov 7 Nov 14 Nov 21 Nov 28 Dec 12 Dec 19 2021 Totals Date Sep 12 Sep 19 Sep 26 Oct 3 Oct 10 Oct 18 Oct 24 Oct 31 Nov 7 Nov 14 Nov 21 Nov 28 Dec 12		Ind LAR NO HOU NE Jax Pit Opp Ari Sea Ind NYJ Jax Buf KC Ind HOU HOU HOU NE Jax	S S S S S S S S S S S S S S S S S S S	1 6 4 5 6 3 2 50 TATot	1 3 4 4 4 3 1 38 Solo	0 3 0 1 2 0 1 12 12 Asst	0.0 3.0 0.0 0.0 0.0 7.5 Sk SS 0.0 0.0 0.0 0.0 0.0 0.0 0.0 0.0	0.0 26.0 0.0 0.0 0.0 0.0 55.5 N SIM Yds 0.0 0.0 0.0 0.0 aived	6 10 3 0 0 0 3 1 48 ON (O QBP by the	0 3 2 1 0 1 1 0 11 1 1 1 1 1 1 1 1 1 1 0	0 0 0 0 0 0 0 0 0 0 0 0 0 0 0 0 0 0 0	0 0 0 0 0 0 0 0 0 0 0 0 0 0 0 0 0 0 0	0 0 0 0 0 0 0 0 0 0 0 0 0 0 0 0 0 0 0	0 0 0 0 0 0 0 0 0 0 0 0 0 0 0 0 0 0 0	0 0 1 1 1 0 1 1 1 6	0 0 0 0 0 0 0 0 0 0 0 0 0 0 0 0 0 0 0	0 0 0 0 0 0 0 0 0 0 0 0 0 0 0 0 0 0 0	0 0 0 0 0 0 0 0 0 7 4 5 7	0 0 0 0 0 0 0 0 0 0
Oct 31 Nov 7 Nov 14 Nov 21 Nov 28 Dec 12 Dec 19 2021 Totals Date Sep 12 Sep 12 Sep 19 Sep 26 Oct 3 Oct 10 Oct 18 Oct 24 Oct 31 Nov 7 Nov 14 Nov 21 Nov 28 Dec 12 Dec 19		Ind LAR NO HOU NE Jax Pit Opp Ari Sea Ind NYJ Jax Buf KC Ind HOU HOU HOU NE Jax	S S S S S S S S S S S S S S S S S S S	1 6 4 5 6 3 2 50 TAC Tot 3 0 0 0 0 3	1 3 4 4 4 4 3 1 1 38 Solo 0 0 0 0 2	0 3 0 1 2 0 1 1 1 1 1 1 2 0 0 1 1 2 0 0 0 1 1 1 1	0.0 3.0 2.0 0.0 0.0 0.0 7.5 Sk S 0.0 0.0 0.0 0.0 W 0.0	0.0 26.0 12.0 0.0 0.0 0.0 0.0 55.5 N SIM Yds 0.0 0.0 0.0 0.0 0.0 0.0 0.0 0.0 0.0 0	6 10 3 0 0 3 1 48 ON (O QBP by the 0 0 0 by the	0 3 2 1 0 1 0 11 0 11 TFL 0 0 0 0 0 Tita 0 Tita 0 0 Tita 0 0 0 Tita	0 0 0 0 0 0 0 0 0 0 0 0 0 0 0 0 0 0 0	0 0 0 0 0 0 0 0 0 0 0 0 0 0 0 0 0 0 0	0 0 0 0 0 0 0 0 0 0 0 0 0 0 0 0 0 0 0	0 0 0 0 0 0 0 0 0 0 0 0 0 0 0 0 0 0 0	0 0 1 1 1 0 1 1 1 6	0 0 0 0 0 0 0 0 0 0 0 0 0 0 0 0 0 0 0	0 0 0 0 0 0 0 0 0 0 0 0 0 0 0 0 0 0 0	0 0 0 0 0 0 0 0 0 0 0 0 0 0 0 0 0 0 0	0 0 0 0 0 0 0 0 0 0 0 0 0 0 0
Oct 31 Nov 7 Nov 14 Nov 21 Nov 28 Dec 12 Dec 19 2021 Totals Date Sep 12 Sep 12 Sep 19 Sep 26 Oct 3 Oct 10 Oct 18 Oct 24 Oct 31 Nov 7 Nov 14 Nov 21 Nov 28 Dec 12 Dec 19 2021 Totals		Ind LAR NO Hou NE Jax Pit Opp Ari Sea Ind NYJ Jax KC Ind LAR NO Hou NE Jax Pit	S S S S S S S S S S S S S S S S S S S	1 6 4 5 6 3 2 2 50 TAC Tot 3 0 0 0 0 3	1 3 4 4 4 3 1 38 Solo 0 0 0 0 2	0 3 0 1 2 0 1 1 12 Asst	0.0 3.0 2.0 0.0 0.0 0.0 0.0 7.5 Sk 0.0 0.0 0.0 W 0.0 W 0.0 BUST	0.0 26.0 12.0 0.0 0.0 0.0 0.0 55.5 IN SIM Yds Gigned 0.0 0.0 0.0 0.0 0.0 0.0 0.0 0.0 aived 0.0	6 10 3 0 0 3 1 48 ON (CO QBP by the 0 0 by the 0 KRINE	0 3 2 1 0 1 1 0 11 TFL 0 0 0 0 Tita 0 Tita 0 (CB)	0 0 0 0 0 0 0 0 0 0 0 0 0 0 0 0 0 0 0	0 0 0 0 0 0 0 0 0 0 0 0 0 0 0 0 0 0 0	0 0 0 0 0 0 0 0 0 0 0 0 0 0 0 0 0 0 0	0 0 0 0 0 0 0 0 0 0 0 0 0 0 0 0 0 0 0	0 0 1 1 1 0 1 1 1 6	0 0 0 0 0 0 0 0 0 0 0 0 0 0 0 0 0 0 0	0 0 0 0 0 0 0 0 0 0 0 0 0 0 0 0 0 0 0	0 0 0 0 0 0 0 0 0 0 0 0 0 0 0 0 0 0 0	0
Oct 31 Nov 7 Nov 14 Nov 21 Nov 28 Dec 12 Dec 19 2021 Totals Date Sep 12 Sep 19 Sep 26 Oct 3 Oct 10 Oct 18 Oct 24 Oct 31 Nov 21 Nov 21 Nov 21 Nov 21 Dec 19 2021 Totals		Ind LAR NO NO Hou NE Jax Pit Opp Ari KC Ind NO Hou NE Jax Pit Opp Ari	S S S S S S S S S S S S S S S S S S S	1 6 4 5 6 3 2 50 TAC Tot 3 0 0 0 0 3	1 3 4 4 4 3 1 38 Solo 0 0 0 0 2	0 3 0 1 2 0 1 1 1 1 1 1 2 0 0 1 1 2 0 0 0 1 1 1 1	0.0 3.0 2.0 0.0 0.0 0.0 7.5 Sk S 0.0 0.0 0.0 0.0 W 0.0	0.0 26.0 12.0 0.0 0.0 0.0 0.0 0.0 55.5 IN SIM Yds citigned 0.0 0.0 0.0 0.0 0.0 0.0 aived 0.0	6 10 3 0 0 3 1 48 ON (O QBP by the 0 0 0 by the	0 3 2 1 0 1 1 0 11 TFL 0 0 0 0 Tita 0 Tita 0 (CB)	0 0 0 0 0 0 0 0 0 0 0 0 0 0 0 0 0 0 0	0 0 0 0 0 0 0 0 0 0 0 0 0 0 0 0 0 0 0	0 0 0 0 0 0 0 0 0 0 0 0 0 0 0 0 0 0 0	0 0 0 0 0 0 0 0 0 0 0 0 0 0 0 0 0 0 0	0 0 1 1 1 0 1 1 1 6	0 0 0 0 0 0 0 0 0 0 0 0 0 0 0 0 0 0 0	0 0 0 0 0 0 0 0 0 0 0 0 0 0 0 0 0 0 0	0 0 0 0 0 0 0 0 0 0 0 0 0 0 0 0 0 0 0	0 0 0 0 0 0 0 0 0 0 0 0
Oct 31 Nov 7 Nov 14 Nov 21 Nov 28 Dec 12 Dec 19 2021 Totals Date Sep 12 Sep 19 Sep 26 Oct 3 Oct 10 Oct 18 Oct 24 Oct 31 Nov 7 Nov 14 Nov 21 Nov 28 Dec 19 2021 Totals		Ind LAR NO NE Jax Pit Opp Ari Sea	S S S S S S S S S S S S S S S S S S S	1 6 4 5 6 3 2 2 50 TAC Tot 3 0 0 0 0 3	1 3 4 4 4 3 1 38 Solo 0 0 0 0 2	0 3 0 1 2 0 1 1 12 Asst	0.0 3.0 2.0 0.0 0.0 0.0 0.0 7.5 Sk 0.0 0.0 0.0 W 0.0 W 0.0 BUST	0.0 26.0 12.0 0.0 0.0 0.0 0.0 55.5 IN SIM Yds Gigned 0.0 0.0 0.0 0.0 0.0 0.0 0.0 0.0 aived 0.0	6 10 3 0 0 3 1 48 ON (CO QBP by the 0 0 by the 0 KRINE	0 3 2 1 0 1 1 0 11 TFL 0 0 0 0 Tita 0 Tita 0 (CB)	0 0 0 0 0 0 0 0 0 0 0 0 0 0 0 0 0 0 0	0 0 0 0 0 0 0 0 0 0 0 0 0 0 0 0 0 0 0	0 0 0 0 0 0 0 0 0 0 0 0 0 0 0 0 0 0 0	0 0 0 0 0 0 0 0 0 0 0 0 0 0 0 0 0 0 0	0 0 1 1 1 0 1 1 1 6	0 0 0 0 0 0 0 0 0 0 0 0 0 0 0 0 0 0 0	0 0 0 0 0 0 0 0 0 0 0 0 0 0 0 0 0 0 0	0 0 0 0 0 0 0 0 0 0 0 0 0 0 0 0 0 0 0	0
Oct 31 Nov 7 Nov 14 Nov 21 Nov 28 Dec 12 Dec 19 2021 Totals Date Sep 12 Sep 19 Sep 26 Oct 3 Oct 10 Oct 18 Oct 24 Oct 31 Nov 21 Nov 21 Nov 21 Nov 21 Dec 19 2021 Totals		Ind LAR NO NO Hou NE Jax Pit Opp Ari KC Ind NO Hou NE Jax Pit Opp Ari	S S S S S S S S S S S S S S S S S S S	1 6 4 5 6 3 2 2 50 TAC Tot 3 0 0 0 0 3	1 3 4 4 4 3 1 38 Solo 0 0 0 0 2	0 3 0 1 2 0 1 1 12 Asst	0.0 3.0 2.0 0.0 0.0 0.0 0.0 7.5 Sk 0.0 0.0 0.0 W 0.0 W 0.0 BUST	0.0 26.0 12.0 0.0 0.0 0.0 0.0 55.5 IN SIM Yds Gigned 0.0 0.0 0.0 0.0 0.0 0.0 0.0 0.0 aived 0.0	6 10 3 0 0 3 1 48 ON (CO QBP by the 0 0 by the 0 KRINE	0 3 2 1 0 1 1 0 11 TFL 0 0 0 0 Tita 0 Tita 0 (CB)	0 0 0 0 0 0 0 0 0 0 0 0 0 0 0 0 0 0 0	0 0 0 0 0 0 0 0 0 0 0 0 0 0 0 0 0 0 0	0 0 0 0 0 0 0 0 0 0 0 0 0 0 0 0 0 0 0	0 0 0 0 0 0 0 0 0 0 0 0 0 0 0 0 0 0 0	0 0 1 1 1 0 1 1 1 6	0 0 0 0 0 0 0 0 0 0 0 0 0 0 0 0 0 0 0	0 0 0 0 0 0 0 0 0 0 0 0 0 0 0 0 0 0 0	0 0 0 0 0 0 0 0 0 0 0 0 0 0 0 0 0 0 0	0
Oct 31 Nov 7 Nov 14 Nov 21 Nov 28 Dec 12 Dec 19 2021 Totals Date Sep 12 Sep 19 Sep 26 Oct 3 Oct 10 Oct 18 Nov 21 Nov 21 Nov 21 Nov 21 Nov 21 Sep 19 2021 Totals Date Sep 12 Dec 19 Cot 30 Oct 30		Ind LAR NO NE Jax Pit Opp Ari Sea Ind NYJ Jax Pit	S S S S S S S S S S S S S S S S S S S	1 6 4 5 6 3 2 2 50 TAC Tot 3 0 0 0 0 3	1 3 4 4 4 3 1 38 Solo 0 0 0 0 2	0 3 0 1 2 0 1 1 12 Asst	0.0 3.0 2.0 0.0 0.0 0.0 0.0 7.5 Sk 0.0 0.0 0.0 W 0.0 U 0.0 U 0.0 BUST	0.0 26.0 12.0 0.0 0.0 0.0 0.0 55.5 IN SIM Yds 0.0 0.0 0.0 0.0 0.0 0.0 0.0 dived 0.0 TER SI Yds	6 10 3 0 0 3 1 48 ON (C QBP by the 0 0 by the 0 KRINE	0 3 2 1 0 1 1 0 0 1 1 1 1 1 1 1 1 1 1 1 1 1	0 0 0 0 0 0 0 0 0 0 0 0 0 0 0 0 0 0 0	0 0 0 0 0 0 0 0 0 0 0 0 0 0 0 0 0 0 0	0 0 0 0 0 0 0 0 0 0 0 0 0 0 0 0 0 0 0	0 0 0 0 0 0 0 0 0 0 0 0 0 0 0 0 0 0 0	0 0 1 1 1 0 1 1 1 6 8 PD	0 0 0 0 0 0 0 0 0 0 0 0 0 0 0 0 0 0 0	0 0 0 0 0 0 0 0 0 0 0 0 0 0 0 0 0 0 0	0 0 0 0 0 0 0 0 0 0 0 0 0 0 0 0 0 0 0	0
Oct 31 Nov 7 Nov 14 Nov 21 Nov 28 Dec 12 Dec 19 2021 Totals Date Sep 12 Sep 19 Sep 26 Oct 3 Oct 10 Oct 18 Nov 28 Nov 21 Nov 24 Nov 21 Dec 19 2021 Totals		Ind LAR NO NE Jax Pit Opp Ari Sea Ind NYJ Jax Buf NO Opp Ari LAR NO Hou NE Jax Pit	S S S S S S S S S S S S S S S S S S S	1 6 4 5 6 3 2 2 50 TAC Tot 3 0 0 0 0 3	1 3 4 4 4 3 1 38 Solo 0 0 0 0 2	0 3 0 1 2 0 1 1 12 Asst	0.0 3.0 2.0 0.0 0.0 0.0 0.0 7.5 Sk 0.0 0.0 0.0 W 0.0 U 0.0 U 0.0 BUST	0.0 26.0 12.0 0.0 0.0 0.0 0.0 55.5 IN SIM Yds Gigned 0.0 0.0 0.0 0.0 0.0 0.0 0.0 0.0 aived 0.0	6 10 3 0 0 3 1 48 ON (C QBP by the 0 0 by the 0 KRINE	0 3 2 1 0 1 1 0 0 1 1 1 1 1 1 1 1 1 1 1 1 1	0 0 0 0 0 0 0 0 0 0 0 0 0 0 0 0 0 0 0	0 0 0 0 0 0 0 0 0 0 0 0 0 0 0 0 0 0 0	0 0 0 0 0 0 0 0 0 0 0 0 0 0 0 0 0 0 0	0 0 0 0 0 0 0 0 0 0 0 0 0 0 0 0 0 0 0	0 0 1 1 1 0 1 1 1 6 8 PD	0 0 0 0 0 0 0 0 0 0 0 0 0 0 0 0 0 0 0	0 0 0 0 0 0 0 0 0 0 0 0 0 0 0 0 0 0 0	0 0 0 0 0 0 0 0 0 0 0 0 0 0 0 0 0 0 0	0
Oct 31 Nov 7 Nov 14 Nov 21 Nov 28 Dec 12 Dec 19 2021 Totals Date Sep 12 Sep 19 Sep 26 Oct 3 Oct 10 Oct 18 Oct 24 Oct 31 Nov 28 Dec 12 Dec 19 2021 Totals		Ind LAR NO NO Hou NE Jax Pit Opp Ari Sea Ind NYJ Jax Pit Opp Ari Sea Ind NYJ Jax Pit Opp Ari Sea Ind NO Hou NE NE NE NO Hou NE Jax Pit	S S S S S S S S S S S S S S S S S S S	1 6 4 5 6 3 2 2 50 TAC Tot 3 0 0 0 0 3	1 3 4 4 4 3 1 38 Solo 0 0 0 0 2	0 3 0 1 2 0 1 1 12 Asst	0.0 3.0 2.0 0.0 0.0 0.0 0.0 7.5 Sk 0.0 0.0 0.0 W 0.0 U 0.0 U 0.0 BUST	0.0 26.0 12.0 0.0 0.0 0.0 0.0 55.5 IN SIM Yds 0.0 0.0 0.0 0.0 0.0 0.0 0.0 dived 0.0 TER SI Yds	6 10 3 0 0 3 1 48 ON (C QBP by the 0 0 by the 0 KRINE	0 3 2 1 0 1 1 0 0 1 1 1 1 1 1 1 1 1 1 1 1 1	0 0 0 0 0 0 0 0 0 0 0 0 0 0 0 0 0 0 0	0 0 0 0 0 0 0 0 0 0 0 0 0 0 0 0 0 0 0	0 0 0 0 0 0 0 0 0 0 0 0 0 0 0 0 0 0 0	0 0 0 0 0 0 0 0 0 0 0 0 0 0 0 0 0 0 0	0 0 1 1 1 0 1 1 1 6 8 PD	0 0 0 0 0 0 0 0 0 0 0 0 0 0 0 0 0 0 0	0 0 0 0 0 0 0 0 0 0 0 0 0 0 0 0 0 0 0	0 0 0 0 0 0 0 0 0 0 0 0 0 0 0 0 0 0 0	0
Oct 31 Nov 7 Nov 14 Nov 21 Nov 28 Dec 12 Dec 19 2021 Totals Date Sep 12 Sep 19 Sep 26 Oct 3 Oct 10 Oct 18 Nov 21 Nov 28 Dec 19 2021 Totals Date Cot 24 Dec 19 2021 Totals		Ind LAR NO NE Jax Pit Opp Ari Sea Ind NYJ Jax Pit Opp Ari Sea Ind NYJ Jax Pit	S S S S S S S S S S S S S S S S S S S	1 6 4 5 6 3 2 2 50 TAC Tot 3 0 0 0 0 3	1 3 4 4 4 3 1 38 Solo 0 0 0 0 2	0 3 0 1 2 0 1 1 12 Asst	0.0 3.0 2.0 0.0 0.0 0.0 0.0 7.5 Sk 0.0 0.0 0.0 W 0.0 U 0.0 U 0.0 BUST	0.0 26.0 12.0 0.0 0.0 0.0 0.0 55.5 IN SIM Yds 0.0 0.0 0.0 0.0 0.0 0.0 dived 0.0 1ER SI Yds	6 10 3 0 0 3 1 48 ON (C QBP by the 0 0 by the 0 KRINE	0 3 2 1 0 1 1 0 0 1 1 1 1 1 1 1 1 1 1 1 1 1	0 0 0 0 0 0 0 0 0 0 0 0 0 0 0 0 0 0 0	0 0 0 0 0 0 0 0 0 0 0 0 0 0 0 0 0 0 0	0 0 0 0 0 0 0 0 0 0 0 0 0 0 0 0 0 0 0	0 0 0 0 0 0 0 0 0 0 0 0 0 0 0 0 0 0 0	0 0 1 1 1 0 1 1 1 6 8 PD	0 0 0 0 0 0 0 0 0 0 0 0 0 0 0 0 0 0 0	0 0 0 0 0 0 0 0 0 0 0 0 0 0 0 0 0 0 0	0 0 0 0 0 0 0 0 0 0 0 0 0 0 0 0 0 0 0	0
Oct 31 Nov 7 Nov 14 Nov 21 Nov 28 Dec 12 Dec 19 2021 Totals Date Sep 12 Sep 19 Sep 26 Oct 3 Oct 10 Oct 18 Oct 24 Oct 31 Nov 27 Nov 28 Dec 12 Dec 19 2021 Totals		Ind LAR NO NE Jax Pit Opp Ari Sea Ind NYJ Jax Buf KC Ind LAR NO Opp Ari Sea Ind NYJ Jax Buf KC Ind LAR NO	S S S S S S S S S S S S S S S S S S S	1 6 4 5 6 3 2 2 50 TAC Tot 3 0 0 0 0 3	1 3 4 4 4 3 1 38 Solo 0 0 0 0 2	0 3 0 1 2 0 1 1 12 Asst	0.0 3.0 2.0 0.0 0.0 0.0 0.0 7.5 Sk 0.0 0.0 0.0 W 0.0 U 0.0 U 0.0 BUST	0.0 26.0 12.0 0.0 0.0 0.0 0.0 55.5 IN SIM Yds 0.0 0.0 0.0 0.0 0.0 0.0 dived 0.0 1ER SI Yds	6 10 3 0 0 3 1 48 ON (C QBP by the 0 0 by the 0 KRINE	0 3 2 1 0 1 1 0 0 1 1 1 1 1 1 1 1 1 1 1 1 1	0 0 0 0 0 0 0 0 0 0 0 0 0 0 0 0 0 0 0	0 0 0 0 0 0 0 0 0 0 0 0 0 0 0 0 0 0 0	0 0 0 0 0 0 0 0 0 0 0 0 0 0 0 0 0 0 0	0 0 0 0 0 0 0 0 0 0 0 0 0 0 0 0 0 0 0	0 0 1 1 1 0 1 1 1 6 8 PD	0 0 0 0 0 0 0 0 0 0 0 0 0 0 0 0 0 0 0	0 0 0 0 0 0 0 0 0 0 0 0 0 0 0 0 0 0 0	0 0 0 0 0 0 0 0 0 0 0 0 0 0 0 0 0 0 0	0
Oct 31 Nov 7 Nov 14 Nov 21 Nov 28 Dec 12 Dec 19 2021 Totals Date Sep 12 Sep 19 Sep 26 Oct 3 Oct 10 Oct 18 Oct 24 Oct 31 Nov 21 Nov 28 Dec 12 Dec 19 2021 Totals Date Sep 10 Sep 26 Oct 31 Nov 7 Nov 14 Nov 21 Nov 21 Nov 28 Dec 12 Dec 19 Cot 10 Oct 18 Oct 24 Oct 31 Nov 7 Nov 14 Nov 21 Nov 28 Dec 12 Dec 19 Cot 30 Cot 10 Oct 18 Oct 24 Oct 31 Nov 7 Nov 14 Nov 21 Nov 14 Nov 21 Nov 14 Nov 21 Nov 14 Nov 21 Nov 14 Nov 21 Nov 14 Nov 21 Nov 21 Nov 22		Ind LAR NO NE Jax Pit Opp Ari Sea Ind NV Jax Pit Opp Ari Sea Ind NY Jax Pit	S S S S S S S S S S S S S S S S S S S	1 6 4 5 6 3 2 50 TAM Tot 3 0 0 0 0 TAM Tot 2 2	1 3 4 4 4 3 1 38 Solo 0 0 0 0 2 2 4 4 CKLES Solo 0 2 2 2 2 2 2 2 2 2 2 2 2 2 2 2 2 2 2	0 3 0 1 2 0 1 1 1 1 1 1 2 Asst Si	0.0 3.0 2.0 0.0 0.0 0.0 0.0 7.5 Sk 0.0 0.0 W 0.0 W 0.0 BUS Sk	0.0 26.0 12.0 0.0 0.0 0.0 0.0 55.5 IN SIM Yds 0.0 0.0 0.0 0.0 0.0 0.0 dived 0.0 TER SI Yds to Tita	6 10 3 0 0 3 1 48 ON (C QBP by the 0 0 0 by the 0 KRINE QBP	0 3 2 1 0 1 1 0 0 1 1 1 1 1 1 1 1 1 1 1 1 1	0 0 0 0 0 0 0 0 0 0 0 0 0 0 0 0 0 0 0	0 0 0 0 0 0 0 0 0 0 0 0 0 0 0 0 0 0 0	0 0 0 0 0 0 0 0 0 0 0 0 0 0 0 0 0 0 0	0 0 0 0 0 0 0 0 0 0 0 0 0 0 0 0 0 0 0	0 0 1 1 1 0 1 1 1 6 8 PD	0 0 0 0 0 0 0 0 0 0 0 0 0 0 0 0 0 0 0	0 0 0 0 0 0 0 0 0 0 0 0 0 0 0 0 0 0 0	0 0 0 0 0 0 0 0 0 0 0 0 0 0 0 0 0 0 0	0 0 0 0 0 0 0 0 0 0 0 0 0 0 0 0 0 0 0
Oct 31 Nov 7 Nov 14 Nov 21 Nov 28 Dec 12 Dec 19 2021 Totals Date Sep 12 Sep 19 Sep 26 Oct 3 Oct 10 Oct 18 Oct 24 Oct 31 Nov 28 Dec 12 Dec 19 2021 Totals		Ind LAR NO NE Jax Pit Opp Ari Sea Ind NYJ Jax Buf KC Ind NYJ Jax Buf KC Ind NYJ Jax Pit	S S S S S S S S S S S S S S S S S S S	1 6 4 5 6 3 2 50 50 TAM Tot	1 3 4 4 4 3 1 38 Solo 0 0 0 0 2 4 4 CKLES Solo 0 0 0 0 0 0 0 0 0 0 0 0 0 0 0 0 0 0	0 3 0 1 2 0 1 1 1 12 Asst 1 0 0 0 1	0.0 3.0 0.0 0.0 0.0 0.0 0.0 7.5 sk 0.0 0.0 0.0 W 0.0 0.0 EUS Sk	0.0 26.0 12.0 0.0 0.0 0.0 0.0 55.5 Vds vds 0.0 0.0 0.0 0.0 0.0 0.0 0.0 0.0 0.0 cityed 0.0 fER Si Yds to Tita	6 10 3 0 0 3 1 48 ON (C QBP by the 0 0 0 by the 0 KRINE QBP	0 3 2 1 0 1 1 0 0 1 1 1 1 1 1 1 1 1 1 1 1 1	0 0 0 0 0 0 0 0 0 0 0 0 0 0 0 0 0 0 0	0 0 0 0 0 0 0 0 0 0 0 0 0 0 0 0 0 0 0	0 0 0 0 0 0 0 0 0 0 0 0 0 0 0 0 0 0 0	0 0 0 0 0 0 0 0 0 0 0 0 0 0 0 0 0 0 0	0 0 1 1 1 0 1 1 1 6 PD	0 0 0 0 0 0 0 0 0 0 0 0 0 0 0 0 0 0 0	0 0 0 0 0 0 0 0 0 0 0 0 0 0 0 0 0 0 0	0 0 0 0 0 0 0 0 0 0 0 0 0 0 0 0 0 0 0	0 0 0 0 0 0 0 0 0 0 0 0 0 0 0 0 0 0 0
Oct 31 Nov 7 Nov 14 Nov 21 Nov 28 Dec 12 Dec 19 2021 Totals Date Sep 12 Sep 19 Sep 26 Oct 3 Oct 10 Oct 18 Oct 24 Oct 31 Nov 21 Nov 28 Dec 19 2021 Totals Date Sep 10 Sep 26 Oct 30 Oct 10 Oct 18 Oct 24 Oct 31 Nov 7 Nov 14 Nov 21 Nov 28 Dec 12 Dec 19 Cot 10 Oct 18 Oct 24 Oct 31 Nov 7 Nov 14 Nov 21 Nov 28 Dec 12 Dec 19 Date Sep 10 Sep 10 Sep 10 Sep 10 Sep 10 Sep 10 Sep 10 Sep 10 Sep 10 Sep 10 Nov 11 Nov 11 Nov 11 Nov 11 Nov 11 Nov 11 Nov 12 Nov 21 Nov 28		Ind LAR NO NE Jax Pit Opp Ari Sea Ind NV Jax Pit Opp Ari Sea Ind NY Jax Pit	S S S S S S S S S S S S S S S S S S S	1 6 4 5 6 3 2 50 TAM Tot 3 0 0 0 0 TAM Tot 2 2	1 3 4 4 4 3 1 38 Solo 0 0 0 0 2 2 4 4 CKLES Solo 0 2 2 2 2 2 2 2 2 2 2 2 2 2 2 2 2 2 2	0 3 0 1 2 0 1 1 1 1 1 1 2 Asst Si	0.0 3.0 2.0 0.0 0.0 0.0 0.0 7.5 Sk 0.0 0.0 W 0.0 W 0.0 BUS Sk	0.0 26.0 12.0 0.0 0.0 0.0 0.0 55.5 IN SIM Yds 0.0 0.0 0.0 0.0 0.0 0.0 dived 0.0 TER SI Yds to Tita	6 10 3 0 0 3 1 48 ON (C QBP by the 0 0 0 by the 0 KRINE QBP	0 3 2 1 0 1 1 0 0 1 1 1 1 1 1 1 1 1 1 1 1 1	0 0 0 0 0 0 0 0 0 0 0 0 0 0 0 0 0 0 0	0 0 0 0 0 0 0 0 0 0 0 0 0 0 0 0 0 0 0	0 0 0 0 0 0 0 0 0 0 0 0 0 0 0 0 0 0 0	0 0 0 0 0 0 0 0 0 0 0 0 0 0 0 0 0 0 0	0 0 1 1 1 0 1 1 1 6 8 PD	0 0 0 0 0 0 0 0 0 0 0 0 0 0 0 0 0 0 0	0 0 0 0 0 0 0 0 0 0 0 0 0 0 0 0 0 0 0	0 0 0 0 0 0 0 0 0 0 0 0 0 0 0 0 0 0 0	0 0 0 0 0 0 0 0 0 0 0 0 0 0 0 0 0 0 0

2021 TENNESSEE TITANS INDIVIDUAL GAME-BY-GAME DEFENSIVE STATISTICS

							KEV	IN STE	ONG	(DE)									
				TA	CKLES		IVE V	110	CONC	(DL)	INT	ERCEP	TIONS			FUI	MBLES		
Date		Орр	GP/GS	Tot		Asst	Sk	Yds	QBP	TFL	No	Yds	Lg	TD	PD	FF.	FR	Yds	SpT
Sep 12		Ari																	
Sep 19	@	Sea																	
Sep 26		Ind																	
Oct 3	@	NYJ																	
Oct 10	@	Jax																	
Oct 18		Buf				Signe	ed to	the Ti	tans F	racti	ce So	quad c	n No	v. 23	202	1.			
Oct 24		KC				•													
Oct 31	@	Ind																	
Nov 7	@	LAR																	
Nov 14		NO																	
Nov 21		Hou																	
Nov 28	@	NE	р	0	0	0	0.0	0.0	0	0	0	0	0	0	0	0	0	0	0
Dec 12		Jax	р	0	0	0	0.0	0.0	0	0	0	0	0	0	0	0	0	0	0
Dec 19	@	Pit	р	2	1	1	0.0	0.0	0	0	0	0	0	0	0	0	0	0	0
2021 Totals	3		3 / 0	2	1	1	0.0	0.0	0	0	0	0	0	0	0	0	0	0	0
							TE	AIR T	ART (I	OT)									
				TA	CKLES						INT	ERCEP	TIONS	i		FUI	MBLES		
Date		Орр	GP/GS	Tot	Solo	Asst	Sk	Yds	QBP	TFL	No	Yds	Lg	TD	PD	FF	FR	Yds	SpT
Sep 12		Ari	S	2	1	1	0.0	0.0	0	0	0	0	0	0	0	0	0	0	0
Sep 19	@	Sea	S	2	0	2	0.0	0.0	0	0	0	0	0	0	0	0	0	0	0
		Ind	S	1	0	1	0.0	0.0	1	0	0	0	0	0	0	0	0	0	0

									All I	ARI (L	,,,									
					TAC	KLES						INT	ERCEP	TIONS			FUN	/BLES		
Date		Opp	GP/C	3S	Tot	Solo	Asst	Sk	Yds	QBP	TFL	No	Yds	Lg	TD	PD	FF	FR	Yds	Sp1
Sep 12		Ari	S		2	1	1	0.0	0.0	0	0	0	0	0	0	0	0	0	0	0
Sep 19	@	Sea	S		2	0	2	0.0	0.0	0	0	0	0	0	0	0	0	0	0	0
Sep 26		Ind	S		1	0	1	0.0	0.0	1	0	0	0	0	0	0	0	0	0	0
Oct 3	@	NYJ	S		2	2	0	0.0	0.0	0	1	0	0	0	0	0	0	0	0	0
Oct 10	@	Jax	S		0	0	0	0.0	0.0	0	0	0	0	0	0	0	0	0	0	0
Oct 18		Buf	S		1	1	0	0.0	0.0	1	0	0	0	0	0	0	0	0	0	0
Oct 24		KC	S		2	2	0	0.0	0.0	0	0	0	0	0	0	0	0	0	0	0
Oct 31	@	Ind	IA		0	0	0	0.0	0.0	0	0	0	0	0	0	0	0	0	0	0
Nov 7	@	LAR	S		2	1	1	0.0	0.0	0	0	0	0	0	0	0	0	0	0	0
Nov 14		NO	IA		0	0	0	0.0	0.0	0	0	0	0	0	0	0	0	0	0	0
Nov 21		Hou	S		3	3	0	0.0	0.0	1	1	0	0	0	0	0	0	0	0	0
Nov 28	@	NE	IA		0	0	0	0.0	0.0	0	0	0	0	0	0	0	0	0	0	0
Dec 12		Jax	IA		0	0	0	0.0	0.0	0	0	0	0	0	0	0	0	0	0	0
Dec 19	@	Pit	IA		0	0	0	0.0	0.0	0	0	0	0	0	0	0	0	0	0	0
2021 Totals	s		9 /	9	15	10	5	0.0	0.0	3	2	0	0	0	0	0	0	0	0	0

						F	RASHA	AD WE	AVER	(OLE	3)								
				TA	CKLES						INT	ERCEP	TIONS			FUN	/BLES		
Date		Орр	GP/GS	Tot	Solo	Asst	Sk	Yds	QBP	TFL	No	Yds	Lg	TD	PD	FF	FR	Yds	SpT
Sep 12		Ari	IA	0	0	0	0.0	0.0	0	0	0	0	0	0	0	0	0	0	0
Sep 19	@	Sea	р	0	0	0	0.0	0.0	0	0	0	0	0	0	0	0	0	0	0
Sep 26		Ind	р	2	0	2	0.0	0.0	0	0	0	0	0	0	0	0	0	0	0
Oct 3	@	NYJ																	
Oct 10	@	Jax																	
Oct 18		Buf																	
Oct 24		KC																	
Oct 31	@	Ind																	
Nov 7	@	LAR				P	laced	on Ir	jured	Rese	erved	on Se	pt. 2	8, 202	21.				
Nov 14		NO							-										
Nov 21		Hou																	
Nov 28	@	NE																	
Dec 12		Jax																	
Dec 19	@	Pit																	
2021 Totals		,	2 / 0	2	0	2	0.0	0.0	0	0	0	0	0	0	0	0	0	0	0

						Α	VERY	WILL	IAMSO	N (LE	3)								
				TA	CKLES						INT	ERCEP	TIONS			FUI	MBLES		
Date		Орр	GP/GS	Tot	Solo	Asst	Sk	Yds	QBP	TFL	No	Yds	Lg	TD	PD	FF	FR	Yds	SpT
Sep 12		Ari																	
Sep 19	@	Sea																	
Sep 26		Ind				Sig	ned to	o the	Titans	activ	e ros	ter or	Oct.	13, 2	2021.				
Oct 3	@	NYJ																	
Oct 10	@	Jax																	
Oct 18		Buf	DNP	0	0	0	0.0	0.0	0	0	0	0	0	0	0	0	0	0	0
Oct 24		KC	р	0	0	0	0.0	0.0	0	0	0	0	0	0	0	0	0	0	0
Oct 31	@	Ind	р	0	0	0	0.0	0.0	0	0	0	0	0	0	0	0	0	0	0
Nov 7	@	LAR	,												,				
Nov 14		NO																	
Nov 21		Hou					۱۸/	oivod	by the	Tito	na ar	Nov.	2 20	124					
Nov 28	@	NE					VV	aiveu	ру ин	e IIIa	115 01	i ivov.	2, 20	121.					
Dec 12		Jax																	
Dec 19	@	Pit																	
2021 Totals			2 / 0	0	0	0	0.0	0.0	0	0	0	0	0	0	0	0	0	0	0

Other Tackles: A.J. Brown (2 tackles vs. Ari 9/12), Racey McMath (1 tackle @ Sea 9/19, 1 tackle vs. Ind 9/26), Nick Westbrook-Ikhine (1 tackle @ Sea 9/19), David Quessenberry (2 tackles vs. Ind 9/26), Julio Jones (1 tackle vs. Ind 9/26), Ryan Tannehill (1 tackle vs. Ind 9/26), Johnny Townsend (1 tackle at NYJ 10/3), Khari Blasingame (1 tackle vs. Buf 10/18), Nick Westbrook-Ikhine (1 tackle vs. Buf 10/18), Geoff Swaim (1 tackle vs. Buf 10/18), Dillon Radunz (1 tackle vs. KC 10/24), Nate Davis (1 tackle @ Ind 10/31), A.J. Brown (1 tackle @ Lat 11/7), Tory Carter (1 tackle vs. Hou 11/21) Dontrell Hilliard (2 tackles vs. Hou 11/21), Dez Fitzpatrick (1 tackle vs. Hou 11/21), Ryan Tannehill (1 tackle vs. Hou 11/21), Morgan Cox (1 tackle @ NE 11/28), Geoff Swaim (2 tackles @ NE 11/28), MyCole Pruitt (1 tackle @ NE 11/28), Racey McMath (1 tackles @ Pit 12/19), Julio Jones (1 tackle @ Pit, 12/19), Dontrell Hilliard (1 tackles @ Pit, 12/19), Ryan Tannehill (1 tackles @ Pit, 12/19), Dontrell Hilliard (1 tackles @ Pit, 12/19), Ryan Tannehill (1 tackles @ Pit, 12/19)

2021 TENNESSEE TITANS GAME-BY-GAME FIELD GOALS AND SCORING BY QUARTER

							TITA	NS						OPPO	NENTS
Date	Орр	1ST	2ND	3RD	4TH	ОТ	TOTAL	TITANS FIELD GOALS	1ST	2ND	3RD	4TH	ОТ	TOTAL	OPPONENTS FG
Sep 12	Ari	0	6	7	0	0	13	M. Badgley 46WL	10	14	14	0	0	38	M. Prater (34), 43WL
Sep 19	@ Sea	3	6	7	14	3	33	R. Bullock (33), (30), (24), 44WR, (36)	3	21	0	6	0	30	J. Myers (31)
Sep 26	Ind	7	7	0	11	0	25	R. Bullock (32)	0	10	3	3	0	16	R. Blankenship (43), (28), (24), 51WR
Oct 3	@ NYJ	3	6	0	15	0	24	R. Bullock (44), (46), (36), 49WL	0	7	3	14	3	27	M. Ammendola (27), (22)
Oct 10	@ Jax	7	17	7	6	0	37	R. Bullock (34)	6	7	0	6	0	19	M. Wright 53CR
Oct 18	Buf	0	17	7	10	0	34	R. Bullock (43), (38)	3	17	11	0	0	31	T. Bass (24), (28), (52)
Oct 24	KC	14	13	0	0	0	27	R. Bullock (34), (51)	0	0	3	0	0	3	H. Butker (42), 57WR
Oct 31	@ Ind	0	14	7	10	3	34	R. Bullock (46), (44)	14	3	7	7	0	31	M. Badgley (34)
Nov 7	@ LAR	0	21	0	7	0	28	None	3	0	3	10	0	16	M. Gay (34), (22), (54)
Nov 14	NO	3	10	7	3	0	23	R. Bullock (28), (36), (36)	0	6	6	9	0	21	B. Johnson (20)
Nov 21	Hou	0	0	6	7	0	13	None	3	9	7	3	0	22	K. Fairbairn (43), (24), (37)
Nov 28	@ NE	0	13	0	0	0	13	R. Bullock 44RU	7	9	10	10	0	36	N. Folk (22), (37), 53WR, (28), (52)
Dec 12	Jax	7	3	7	3	0	20	R. Bullock 47WR (44), (29)	0	0	0	0	0	0	None
Dec 19	@ Pit	10	3	0	0	0	13	R. Bullock (26), (32)	0	3	7	9	0	19	C. Boswell (36), 56SH (28), (46), (48)
Dec 23	SF														
Jan 2	Mia														
Jan 9	@ Hou														
2021 Totals		54	136	55	86	6	337		49	106	74	77	3	309	

Team		s @ Titans, Sept. 12, 2021	Canalia - I	T
Cardinals	Qtr	Time Play Description (Drive Plays-Yards, Time) 9:22 M.Prater 34 yd. Field Goal (8-45, 4:05)	Cardinals 3	Titans (
Cardinals	1	8:11 D.Hopkins 5 yd. pass from K.Murray (M.Prater kick) (3-1, 0:19)	10	(
Cardinals	2	10:59 D.Hopkins 17 yd. pass from K.Murray (M.Prater kick) (9-70, 4:32)	17	(
Titans	2	6:50 R.Tannehill 1 vd. run (kick failed. wl) (11-75. 4:09)	17	6
Cardinals	3	1:44 K.Murray 2 yd. run (M.Prater kick) (12-75, 5:06)	24	10
Fitans Cardinals	3	12:55 A.Brown 13 yd. pass from R.Tannehill (M.Badgley kick) (2-32, 0:47)	24 31	13 13
Cardinals	3	10:40 C.Kirk 26 vd. pass from K.Murray (M.Prater kick) (6-75, 2:15) 3:06 C.Kirk 11 vd. pass from K.Murray (M.Prater kick) (4-33, 2:12)	38	13
		Seahawks, Sept. 19, 2021	Titane	Soobourk
Feam Seahawks	1	Time Play Description (Drive Plays-Yards, Time) 9:25 J.Myers 31 yd. Field Goal (5-57, 1:58)	Titans 0	Seahawks
Titans	1	2:45 R.Bullock 33 yd. Field Goal (13-70, 6:40)	3	3
Titans	2	8:18 R.Bullock 30 yd. Field Goal (7-68, 4:29)	6	3
Seahawks	2	6:34 T.Lockett 63 yd. pass from R.Wilson (J.Myers kick) (3-83, 1:44)	6	10
Seahawks	2	5:20 C.Carson 2 yd. run (J.Myers kick) (2-6, 0:28)	6	17
Titans	2	1:05 R.Bullock 24 yd. Field Goal (8-63, 4:15)	9	17
Seahawks	2	0:17 C.Carson 1 yd. run (J.Myers kick) (7-75, 0:48)	9	24
Γitans	3	10:37 D.Henry 9 yd. run (R.Bullock kick) (8-80, 4:23)	16	24
Seahawks	4	13:06 F.Swain 68 yd. pass from R.Wilson (kick failed, hru) (3-66, 1:54)	16	30
Γitans	4	12:17 D.Henry 60 yd. run (R.Bullock kick) (2-75, 0:49)	23	30
Γitans	5	0:29 D.Henry 1 yd. run (R.Bullock kick) (12-68, 3:44)	30	30
Titans		4:45 R.Bullock 36 yd. Field Goal (5-21, 2:34)	33	30
Game 3: Co Feam		Titans, Sept. 26, 2021 Time Play Description (Drive Plays-Yards, Time)	Colts	Titans
Γitans	1 2	6:34 C.Rogers 6 vd. pass from R.Tannehill (R.Bullock kick) (11-71, 5:34)	0	3
Colts	2	10:19 N.Hines 9 vd. run (R.Blankenship kick) (9-53. 4:52)	7	7
Fitans	2	5:56 N.Westbrook-Ikhine 18 yd. pass from R.Tannehill (R.Bullock kick) (8-75, 4:23)	7	14
Colts Colts	3	0:00 R.Blankenship 43 vd. Field Goal (4-22, 0:49) 6:26 R.Blankenship 28 vd. Field Goal (17-66, 8:34)	10 13	14 14
Fitans	4	12:56 J.McNichols 10 yd. pass from R.Tannehill (D.Henry run) (5-59, 2:24)	13	22
Colts	4	10:20 R.Blankenship 24 yd. Field Goal (7-70, 2:36)	16	22
Titans	4	2:58 R.Bullock 32 vd. Field Goal (14-67. 7:22)	16	25
		Jets, Oct. 3, 2021	Titono	lot
Feam Fitans	Qtr 1	Time Play Description (Drive Plays-Yards, Time) 7:06 R.Bullock 44 vd. Field Goal (12-31. 6:10)	Titans 3	Jets (
ritans Fitans	2	12:53 R.Bullock 46 yd. Field Goal (11-56, 6:10)	6	(
Titans	2	10:29 R.Bullock 36 yd. Field Goal (5-14, 1:46)	9	(
Jets	2	4:49 Mi.Carter 2 yd. run (M.Ammendola kick) (11-75, 5:40)	9	-
ets	3	0:19 M.Ammendola 27 yd. Field Goal (8-78, 3:17)	9	10
Γitans	4	13:14 D.Henry 1 yd. run (R.Tannehill-M.Pruitt pass) (6-75, 2:05)	17	10
lets	4	11:30 J.Crowder 3 vd. pass from Z.Wilson (M.Ammendola kick) (4-77, 1:44)	17	17
Jets	4	9:06 C.Davis 53 yd. pass from Z.Wilson (M.Ammendola kick) (1-53, 0:10)	17	24
Fitans Jets	5	0:16 C.Batson 2 vd. pass from R.Tannehill (R.Bullock kick) (11-74, 1:53) 4:31 M. Ammendola 22 yd. Field Goal (13-71, 5:29	24 24	2 ² 2 ⁷
3ame 5: Tit		Jaguars, Oct. 10, 2021		
	Qtr	Time Play Description (Drive Plays-Yards, Time)	Titans	Jaguars
Team			-	
Γitans	1	14:00 K.Bvard 30 vd. fumble return (R.Bullock kick)	7	(
Titans Jaguars	1 2	11:21 J.Robinson 1 yd. run (kick failed, hru) (5-75, 2:39)	7	(
itans aguars itans		11:21 J.Robinson 1 yd. run (kick failed, hru) (5-75, 2:39) 14:56 D.Henry 1 yd. run (R.Bullock kick) (11-79, 4:50)	7 14	(
Fitans laquars Fitans laquars	2	11:21 J.Robinson 1 yd. run (kick failed, hru) (5-75, 2:39) 14:56 D.Henry 1 yd. run (R.Bullock kick) (11-79, 4:50) 9:55 J.Hollister 1 yd. pass from T.Lawrence (M.Wright kick) (9-70, 5:01)	7 14 14	6 13
itans aquars itans aquars itans	2	11:21 J.Robinson 1 vd. run (kick failed, hru) (5-75, 2:39) 14:56 D.Henry 1 vd. run (R.Bullock kick) (11-79, 4:50) 9:55 J.Hollister 1 vd. pass from T.Lawrence (M.Wright kick) (9-70, 5:01) 5:49 M.Pruitt 14 vd. pass from R.Tannehill (R.Bullock kick) (8-75, 4:06)	7 14 14 21	1: 1:
itans aquars itans aquars itans itans	2 2 2 2 3	11:21 J.Robinson 1 yd. run (kick failed, hru) (5-75, 2:39) 14:56 D.Henry 1 yd. run (R.Bullock kick) (11-79, 4:50) 9:55 J.Hollister 1 yd. pass from T.Lawrence (M.Wright kick) (9-70, 5:01)	7 14 14	1: 1: 1:
itans aquars itans aquars itans itans itans aquars	2 2 2 2 3 4	11:21 J.Robinson 1 yd. run (kick failed, hru) (5-75, 2:39) 14:56 D.Henry 1 yd. run (R.Bullock kick) (11-79, 4:50) 9:55 J.Hollister 1 yd. pass from T.Lawrence (M.Wright kick) (9-70, 5:01) 5:49 M.Pruitt 14 yd. pass from R.Tannehill (R.Bullock kick) (8-75, 4:06) 0:31 R.Bullock 34 yd. Field Goal (7-41, 1:51) 9:48 D.Henry 9 yd. run (R.Bullock kick) (11-75, 5:12) 13:50 T.Lawrence 4 yd. run (pass failed) (10-80, 4:46)	7 14 14 21 24 31 31	1; 1; 1; 1; 1;
Titans aquars Titans aquars Titans Titans Titans Titans Titans Titans	2 2 2 2 3 4 4	11:21 J.Robinson 1 vd. run (kick failed, hru) (5-75, 2:39) 14:56 D.Henry 1 vd. run (R.Bullock kick) (11-79, 4:50) 9:55 J.Hollister 1 vd. pass from T.Lawrence (M.Wright kick) (9-70, 5:01) 5:49 M.Pruitt 14 vd. pass from R.Tannehill (R.Bullock kick) (8-75, 4:06) 0:31 R.Bullock 34 vd. Field Goal (7-41, 1:51) 9:48 D.Henry 9 vd. run (R.Bullock kick) (11-75, 5:12) 13:50 T.Lawrence 4 vd. run (pass failed) (10-80, 4:46) 1:54 D.Henry 10 vd. run (kick failed, wr) (5-39, 2:02)	7 14 14 21 24 31	6 11 13 13 13 14
itans aquars itans aquars itans itans itans itans itans aquars itans aquars itans	2 2 2 3 4 4	11:21 J.Robinson 1 yd. run (kick failed, hru) (5-75, 2:39) 14:56 D.Henry 1 yd. run (R.Bullock kick) (11-79, 4:50) 9:55 J.Hollister 1 yd. pass from T.Lawrence (M.Wright kick) (9-70, 5:01) 5:49 M.Pruitt 14 yd. pass from R.Tannehill (R.Bullock kick) (8-75, 4:06) 0:31 R.Bullock 34 yd. Field Goal (7-41, 1:51) 9:48 D.Henry 9 yd. run (R.Bullock kick) (11-75, 5:12) 13:50 T.Lawrence 4 yd. run (pass failed) (10-80, 4:46)	7 14 14 21 24 31 31	1: 1: 1: 1: 1: 1:
itans aquars itans aquars itans itans itans itans itans aquars itans aquars itans itans	2 2 2 2 3 4 4 4 Ulls @ T	11:21 J.Robinson 1 vd. run (kick failed, hru) (5-75, 2:39) 14:56 D.Henry 1 vd. run (R.Bullock kick) (11-79, 4:50) 9:55 J.Hollister 1 vd. pass from T.Lawrence (M.Wright kick) (9-70, 5:01) 5:49 M.Pruitt 14 vd. pass from R.Tannehill (R.Bullock kick) (8-75, 4:06) 0:31 R.Bullock 34 vd. Field Goal (7-41, 1:51) 9:48 D.Henry 9 vd. run (R.Bullock kick) (11-75, 5:12) 13:50 T.Lawrence 4 vd. run (pass failed) (10-80, 4:46) 1:54 D.Henry 10 vd. run (kick failed, wr) (5-39, 2:02) itans, Oct. 18, 2021	7 14 14 21 24 31 31 37	1: 1: 1: 1: 1: 1 ⁰ Titan:
Fitans Jaquars Fitans Jaquars Fitans Fitans Fitans Fitans Jaquars Fitans Jaquars Fitans Jame 6: Bill Feam Jills Jills	2 2 2 2 3 4 4 4 Uls @ T	11:21 J.Robinson 1 vd. run (kick failed, hru) (5-75, 2:39) 14:56 D.Henry 1 vd. run (R.Bullock kick) (11-79, 4:50) 9:55 J.Hollister 1 vd. pass from T.Lawrence (M.Wright kick) (9-70, 5:01) 5:49 M.Pruitt 14 vd. pass from R.Tannehill (R.Bullock kick) (8-75, 4:06) 0:31 R.Bullock 34 vd. Field Goal (7-41, 1:51) 9:48 D.Henry 9 vd. run (R.Bullock kick) (11-75, 5:12) 13:50 T.Lawrence 4 vd. run (pass failed) (10-80, 4:46) 1:54 D.Henry 10 vd. run (kick failed, wr) (5-39, 2:02) itans, Oct. 18, 2021 Time Play Description (Drive Plays-Yards, Time) 6:07 T.Bass 24 vd. Field Goal (13-74, 6:19) 11:36 T.Bass 28 vd. Field Goal (10-38, 4:27)	7 14 14 21 24 31 31 37	1: 1: 1: 1: 1: 1: 1: 1: Titan:
itans aquars itans aquars itans aquars itans itans itans aquars itans aquars itans aguars itans Bame 6: Bil eam Bills itans	2 2 2 2 3 4 4 4 Wills @ 1 Qtr	11:21 J.Robinson 1 vd. run (kick failed, hru) (5-75, 2:39) 14:56 D.Henry 1 vd. run (R.Bullock kick) (11-79, 4:50) 9:55 J.Hollister 1 vd. pass from T.Lawrence (M.Wright kick) (9-70, 5:01) 5:49 M.Pruitt 14 vd. pass from R.Tannehill (R.Bullock kick) (8-75, 4:06) 0:31 R.Bullock 34 vd. Field Goal (7-41, 1:51) 9:48 D.Henry 9 vd. run (R.Bullock kick) (11-75, 5:12) 13:50 T.Lawrence 4 vd. run (pass failed) (10-80, 4:46) 1:54 D.Henry 10 vd. run (kick failed, wr) (5-39, 2:02) itans, Oct. 18, 2021 Time Play Description (Drive Plays-Yards, Time) 6:07 T.Bass 24 vd. Field Goal (13-74, 6:19) 11:36 T.Bass 28 vd. Field Goal (10-38, 4:27) 11:20 D.Henry 76 vd. run (R.Bullock kick) (1-76, 0:16)	7 14 14 21 24 31 31 37 Bills	1: 1: 1: 1: 1: 1: Titan
itans aquars itans aquars itans aquars itans itans itans itans aquars itans aquars itans amm 6: Bil eam bills itlans itlans	2 2 2 3 4 4 4 Uls @ T Qtr 1 2 2	11:21 J.Robinson 1 vd. run (kick failed, hru) (5-75, 2:39) 14:56 D.Henry 1 vd. run (R.Bullock kick) (11-79, 4:50) 9:55 J.Hollister 1 vd. pass from T.Lawrence (M.Wright kick) (9-70, 5:01) 5:49 M.Pruitt 14 vd. pass from R.Tannehill (R.Bullock kick) (8-75, 4:06) 0:31 R.Bullock 34 vd. Field Goal (7-41, 1:51) 9:48 D.Henry 9 vd. run (R.Bullock kick) (11-75, 5:12) 13:50 T.Lawrence 4 vd. run (pass failed) (10-80, 4:46) 1:54 D.Henry 10 vd. run (kick failed, wr) (5-39, 2:02) itans, Oct. 18, 2021 Time Play Description (Drive Plays-Yards, Time) 6:07 T.Bass 24 vd. Field Goal (13-74, 6:19) 11:36 T.Bass 28 vd. Field Goal (10-38, 4:27) 11:20 D.Henry 76 vd. run (R.Bullock kick) (1-76, 0:16) 7:54 S.Diqas 14 vd. pass from J.Allen (T.Bass kick) (7-72, 3:26)	7 14 14 21 24 31 31 37 Bills 3 6	1. 1. 1. 1. 1. 1. Titan
itans aquars itans aquars itans aquars itans itans itans itans itans itans itans itians	2 2 2 2 3 4 4 4 Wills @ 1 Qtr	11:21 J.Robinson 1 vd. run (kick failed, hru) (5-75, 2:39) 14:56 D.Henry 1 vd. run (R.Bullock kick) (11-79, 4:50) 9:55 J.Hollister 1 vd. pass from T.Lawrence (M.Wright kick) (9-70, 5:01) 5:49 M.Pruitt 14 vd. pass from R.Tannehill (R.Bullock kick) (8-75, 4:06) 0:31 R.Bullock 34 vd. Field Goal (7-41, 1:51) 9:48 D.Henry 9 vd. run (R.Bullock kick) (11-75, 5:12) 13:50 T.Lawrence 4 vd. run (pass failed) (10-80, 4:46) 1:54 D.Henry 10 vd. run (kick failed, wr) (5-39, 2:02) itans, Oct. 18, 2021 Time Play Description (Drive Plays-Yards, Time) 6:07 T.Bass 24 vd. Field Goal (13-74, 6:19) 11:36 T.Bass 28 vd. Field Goal (10-38, 4:27) 11:20 D.Henry 76 vd. run (R.Bullock kick) (1-76, 0:16) 7:54 S.Diqas 14 vd. pass from J.Allen (T.Bass kick) (7-72, 3:26) 5:04 R.Bullock 43 vd. Field Goal (7-54, 2:50)	7 14 14 21 24 31 31 37 Bills 3 6 6 6	1: 1: 1: 1: 1: Titan
itans aquars itans aquars itans	2 2 2 3 4 4 4 HIS @ T Qtr 1 2 2 2 2 2	11:21 J.Robinson 1 vd. run (kick failed, hru) (5-75, 2:39) 14:56 D.Henry 1 vd. run (R.Bullock kick) (11-79, 4:50) 9:55 J.Hollister 1 vd. pass from T.Lawrence (M.Wright kick) (9-70, 5:01) 5:49 M.Pruitt 14 vd. pass from R.Tannehill (R.Bullock kick) (8-75, 4:06) 0:31 R.Bullock 34 vd. Field Goal (7-41, 1:51) 9:48 D.Henry 9 vd. run (R.Bullock kick) (11-75, 5:12) 13:50 T.Lawrence 4 vd. run (pass failed) (10-80, 4:46) 1:54 D.Henry 10 vd. run (kick failed, wr) (5-39, 2:02) itans, Oct. 18, 2021 Time Play Description (Drive Plays-Yards, Time) 6:07 T.Bass 24 vd. Field Goal (13-74, 6:19) 11:36 T.Bass 28 vd. Field Goal (10-38, 4:27) 11:20 D.Henry 76 vd. run (R.Bullock kick) (1-76, 0:16) 7:54 S.Diqas 14 vd. pass from J.Allen (T.Bass kick) (7-72, 3:26) 5:04 R.Bullock 43 vd. Field Goal (7-54, 2:50) 4:23 R.Tannehill 4 vd. run (R.Bullock kick) (2-11, 0:31)	7 14 14 21 24 31 37 Bills 3 6 6 13 13	1 1 1 1 1 1 Titan
citans aquars citans aquars citans citians	2 2 2 3 4 4 4 WIIS @ 7 Qtr 1 2 2 2 2 2 2	11:21 J.Robinson 1 vd. run (kick failed, hru) (5-75, 2:39) 14:56 D.Henry 1 vd. run (R.Bullock kick) (11-79, 4:50) 9:55 J.Hollister 1 vd. pass from T.Lawrence (M.Wright kick) (9-70, 5:01) 5:49 M.Pruitt 14 vd. pass from R.Tannehill (R.Bullock kick) (8-75, 4:06) 0:31 R.Bullock 34 vd. Field Goal (7-41, 1:51) 9:48 D.Henry 9 vd. run (R.Bullock kick) (11-75, 5:12) 13:50 T.Lawrence 4 vd. run (pass failed) (10-80, 4:46) 1:54 D.Henry 10 vd. run (kick failed, wr) (5-39, 2:02) itans, Oct. 18, 2021 Time Play Description (Drive Plays-Yards, Time) 6:07 T.Bass 24 vd. Field Goal (13-74, 6:19) 11:36 T.Bass 28 vd. Field Goal (10-38, 4:27) 11:20 D.Henry 76 vd. run (R.Bullock kick) (1-76, 0:16) 7:54 S.Diqas 14 vd. pass from J.Allen (T.Bass kick) (7-72, 3:26) 5:04 R.Bullock 43 vd. Field Goal (7-54, 2:50) 4:23 R.Tannehill 4 vd. run (R.Bullock kick) (2-11, 0:31) 0:40 C.Beasley 29 vd. pass from J.Allen (T.Bass kick) (10-75, 3:43)	7 14 14 21 24 31 31 37 Bills 3 6 6 13 13 13	1. 1. 1. 1. 1. 1. Titan
itans aquars itans aquars aquars itans	2 2 2 3 4 4 4 WIIS @ 7 Qtr 1 2 2 2 2 2 2 2	11:21 J.Robinson 1 vd. run (kick failed, hru) (5-75, 2:39) 14:56 D.Henry 1 vd. run (R.Bullock kick) (11-79, 4:50) 9:55 J.Hollister 1 vd. pass from R.Tannehill (R.Bullock kick) (9-70, 5:01) 5:49 M.Pruitt 14 vd. pass from R.Tannehill (R.Bullock kick) (8-75, 4:06) 0:31 R.Bullock 34 vd. Field Goal (7-41, 1:51) 9:48 D.Henry 9 vd. run (R.Bullock kick) (11-75, 5:12) 13:50 T.Lawrence 4 vd. run (pass failed) (10-80, 4:46) 1:54 D.Henry 10 vd. run (kick failed, wr) (5-39, 2:02) itans, Oct. 18, 2021 Time Play Description (Drive Plays-Yards, Time) 6:07 T.Bass 24 vd. Field Goal (13-74, 6:19) 11:36 T.Bass 28 vd. Field Goal (10-38, 4:27) 11:20 D.Henry 76 vd. run (R.Bullock kick) (1-76, 0:16) 7:54 S.Diqas 14 vd. pass from J.Allen (T.Bass kick) (7-72, 3:26) 5:04 R.Bullock 43 vd. Field Goal (7-54, 2:50) 4:23 R.Tannehill 4 vd. run (R.Bullock kick) (2-11, 0:31) 0:40 C.Beasley 29 vd. pass from J.Allen (T.Bass kick) (10-75, 3:43) 10:49 T.Bass 52 vd. Field Goal (9-48, 4:11)	7 14 14 21 24 31 37 Bills 3 6 6 13 13 13 20 23	Titan: 1: 1: 1: 1: 1: 1: 1: 1: 1:
itans aquars itans aquars itans aquars itans	2 2 2 3 4 4 4 IIIs @ 7 Qtr 1 2 2 2 2 2 2 3	11:21 J.Robinson 1 vd. run (kick failed, hru) (5-75, 2:39) 14:56 D.Henry 1 vd. run (R.Bullock kick) (11-79, 4:50) 9:55 J.Hollister 1 vd. pass from T.Lawrence (M.Wright kick) (9-70, 5:01) 5:49 M.Pruitt 14 vd. pass from R.Tannehill (R.Bullock kick) (8-75, 4:06) 0:31 R.Bullock 34 vd. Field Goal (7-41, 1:51) 9:48 D.Henry 9 vd. run (R.Bullock kick) (11-75, 5:12) 13:50 T.Lawrence 4 vd. run (pass failed) (10-80, 4:46) 1:54 D.Henry 10 vd. run (kick failed, wr) (5-39, 2:02) itans, Oct. 18, 2021 Time Play Description (Drive Plays-Yards, Time) 6:07 T.Bass 24 vd. Field Goal (13-74, 6:19) 11:36 T.Bass 28 vd. Field Goal (10-38, 4:27) 11:20 D.Henry 76 vd. run (R.Bullock kick) (1-76, 0:16) 7:54 S.Diqas 14 vd. pass from J.Allen (T.Bass kick) (7-72, 3:26) 5:04 R.Bullock 43 vd. Field Goal (7-54, 2:50) 4:23 R.Tannehill 4 vd. run (R.Bullock kick) (2-11, 0:31) 0:40 C.Beasley 29 vd. pass from J.Allen (T.Bass kick) (10-75, 3:43) 10:49 T.Bass 52 vd. Field Goal (9-48, 4:11) 4:23 D.Henry 3 vd. run (R.Bullock kick) (12-67, 6:26)	7 14 14 21 24 31 31 37 Bills 3 6 6 13 13 13 20 23 23	1: 1: 1: 1: 1: 1: Titan 1: 1: 1: 1: 1: 2:
citans aquars citans aquars citans	2 2 2 2 3 4 4 4 Catron 1 2 2 2 2 2 2 2 2 3 3 3 4 4	11:21 J.Robinson 1 vd. run (kick failed, hru) (5-75, 2:39) 14:56 D.Henry 1 vd. run (R.Bullock kick) (11-79, 4:50) 9:55 J.Hollister 1 vd. pass from T.Lawrence (M.Wright kick) (9-70, 5:01) 5:49 M.Pruitt 14 vd. pass from R.Tannehill (R.Bullock kick) (8-75, 4:06) 0:31 R.Bullock 34 vd. Field Goal (7-41, 1:51) 9:48 D.Henry 9 vd. run (R.Bullock kick) (11-75. 5:12) 13:50 T.Lawrence 4 vd. run (pass failed) (10-80, 4:46) 1:54 D.Henry 10 vd. run (kick failed, wr) (5-39, 2:02) itans, Oct. 18, 2021 Time Play Description (Drive Plays-Yards, Time) 6:07 T.Bass 24 vd. Field Goal (13-74, 6:19) 11:36 T.Bass 28 vd. Field Goal (10-38, 4:27) 11:20 D.Henry 76 vd. run (R.Bullock kick) (1-76, 0:16) 7:54 S.Diqgs 14 vd. pass from J.Allen (T.Bass kick) (7-72, 3:26) 5:04 R.Bullock 43 vd. Field Goal (7-54, 2:50) 4:23 R.Tannehill 4 vd. run (R.Bullock kick) (2-11. 0:31) 0:40 C.Beaslev 29 vd. pass from J.Allen (T.Bass kick) (10-75, 3:43) 10:49 T.Bass 52 vd. Field Goal (9-48, 4:11) 4:23 D.Henry 3 vd. run (R.Bullock kick) (12-67, 6:26) 0:27 T.Sweeney 1 vd. pass from J.Allen (D.Knox-J.Allen pass) (9-75, 3:56) 9:45 R.Bullock 38 vd. Field Goal (9-45, 5:42)	7 14 21 24 31 31 37 Bills 3 6 6 13 13 13 20 23 23 23 31 31	1 1 1 1 1 1 Titan 1 1 1 1 1 2 2
citans aquars citans aquars citans aquars citans	2 2 2 2 3 4 4 4 Qtr 1 2 2 2 2 2 2 2 2 2 2 3 3 3 3 4 4 4	11:21 J.Robinson 1 vd. run (kick failed, hru) (5-75, 2:39) 14:56 D.Henry 1 vd. run (R.Bullock kick) (11-79, 4:50) 9:55 J.Hollister 1 vd. pass from T.Lawrence (M.Wright kick) (9-70, 5:01) 5:49 M.Pruitt 14 vd. pass from R.Tannehill (R.Bullock kick) (8-75, 4:06) 0:31 R.Bullock 34 vd. Field Goal (7-41, 1:51) 9:48 D.Henry 9 vd. run (R.Bullock kick) (11-75, 5:12) 13:50 T.Lawrence 4 vd. run (pass failed) (10-80, 4:46) 1:54 D.Henry 10 vd. run (kick failed, wr) (5-39, 2:02) itans, Oct. 18, 2021 Time Play Description (Drive Plays-Yards, Time) 6:07 T.Bass 24 vd. Field Goal (13-74, 6:19) 11:36 T.Bass 28 vd. Field Goal (10-38, 4:27) 11:20 D.Henry 76 vd. run (R.Bullock kick) (1-76, 0:16) 7:54 S.Diqas 14 vd. pass from J.Allen (T.Bass kick) (7-72, 3:26) 5:04 R.Bullock 43 vd. Field Goal (7-54, 2:50) 4:23 R.Tannehill 4 vd. run (R.Bullock kick) (2-11, 0:31) 0:40 C.Beaslev 29 vd. pass from J.Allen (T.Bass kick) (10-75, 3:43) 10:49 T.Bass 52 vd. Field Goal (9-48, 4:11) 4:23 D.Henry 3 vd. run (R.Bullock kick) (12-67, 6:26) 0:27 T.Sweeney 1 vd. pass from J.Allen (D.Knox-J.Allen pass) (9-75, 3:56) 9:45 R.Bullock 38 vd. Field Goal (9-45, 5:42) 3:05 D.Henry 13 vd. run (R.Bullock kick) (8-70, 4:56)	7 14 14 21 24 31 37 Bills 3 6 6 6 13 13 13 20 23 23 31	1 1 1 1 1 1 Titan 1 1 1 1 1 2 2
citans aquars citans aquars citans ci	2 2 2 3 4 4 7 2 11IS @ T 1 2 2 2 2 2 2 3 3 3 4 4 4 4 whiefs ©	11:21 J.Robinson 1 vd. run (kick failed, hru) (5-75, 2:39) 14:56 D.Henry 1 vd. run (R.Bullock kick) (11-79, 4:50) 9:55 J.Hollister 1 vd. pass from T.Lawrence (M.Wright kick) (9-70, 5:01) 5:49 M.Pruitt 14 vd. pass from R.Tannehill (R.Bullock kick) (8-75, 4:06) 0:31 R.Bullock 34 vd. Field Goal (7-41, 1:51) 9:48 D.Henry 9 vd. run (R.Bullock kick) (11-75. 5:12) 13:50 T.Lawrence 4 vd. run (pass failed) (10-80, 4:46) 1:54 D.Henry 10 vd. run (kick failed, wr) (5-39, 2:02) itans, Oct. 18, 2021 Time Play Description (Drive Plays-Yards, Time) 6:07 T.Bass 24 vd. Field Goal (13-74, 6:19) 11:36 T.Bass 28 vd. Field Goal (10-38, 4:27) 11:20 D.Henry 76 vd. run (R.Bullock kick) (1-76, 0:16) 7:54 S.Diqgs 14 vd. pass from J.Allen (T.Bass kick) (7-72, 3:26) 5:04 R.Bullock 43 vd. Field Goal (7-54, 2:50) 4:23 R.Tannehill 4 vd. run (R.Bullock kick) (2-11. 0:31) 0:40 C.Beaslev 29 vd. pass from J.Allen (T.Bass kick) (10-75, 3:43) 10:49 T.Bass 52 vd. Field Goal (9-48, 4:11) 4:23 D.Henry 3 vd. run (R.Bullock kick) (12-67, 6:26) 0:27 T.Sweeney 1 vd. pass from J.Allen (D.Knox-J.Allen pass) (9-75, 3:56) 9:45 R.Bullock 38 vd. Field Goal (9-45, 5:42)	7 14 21 24 31 31 37 Bills 3 6 6 13 13 13 20 23 23 23 31 31	1: 1: 1: 1: 1: 1: Titan 1: 1: 1: 2: 2: 2: 3:
citans aquars citans aquars citans ci	2 2 2 3 4 4 7 2 11IS @ T 1 2 2 2 2 2 2 3 3 3 4 4 4 4 whiefs ©	11:21 J.Robinson 1 vd. run (kick failed, hru) (5-75, 2:39) 14:56 D.Henry 1 vd. run (R.Bullock kick) (11-79, 4:50) 9:55 J.Hollister 1 vd. pass from T.Lawrence (M.Wright kick) (9-70, 5:01) 5:49 M.Pruitt 14 vd. pass from R.Tannehill (R.Bullock kick) (8-75, 4:06) 0:31 R.Bullock 34 vd. Field Goal (7-41, 1:51) 9:48 D.Henry 9 vd. run (R.Bullock kick) (11-75, 5:12) 13:50 T.Lawrence 4 vd. run (pass failed) (10-80, 4:46) 1:54 D.Henry 10 vd. run (kick failed, wr) (5-39, 2:02) itans, Oct. 18, 2021 Time Play Description (Drive Plays-Yards, Time) 6:07 T.Bass 24 vd. Field Goal (13-74, 6:19) 11:36 T.Bass 28 vd. Field Goal (10-38, 4:27) 11:20 D.Henry 76 vd. run (R.Bullock kick) (1-76, 0:16) 7:54 S.Diqus 14 vd. pass from J.Allen (T.Bass kick) (7-72, 3:26) 5:04 R.Bullock 43 vd. Field Goal (7-54, 2:50) 4:23 R.Tannehill 4 vd. run (R.Bullock kick) (2-11, 0:31) 0:40 C.Beaslev 29 vd. pass from J.Allen (T.Bass kick) (10-75, 3:43) 10:49 T.Bass 52 vd. Field Goal (9-48, 4:11) 4:23 D.Henry 3 vd. run (R.Bullock kick) (12-67, 6:26) 0:27 T.Sweeney 1 vd. pass from J.Allen (D.Knox-J.Allen pass) (9-75, 3:56) 9:45 R.Bullock 38 vd. Field Goal (9-45, 5:42) 3:05 D.Henry 13 vd. run (R.Bullock kick) (8-70, 4:56)	7 14 14 21 24 31 31 37 Bills 3 6 6 13 13 13 20 23 23 23 31 31 31	1: 1: 1: 1: 1: Titan
itans aquars itans aquars itans aquars itans itans itans aquars itans aquars itans aquars itans aquars itans itans aquars itans aduars itans allis all	2 2 2 3 4 4 4 1 2 2 2 2 2 2 2 2 3 3 3 4 4 4 4 4 4 4 4 4	11:21 J.Robinson 1 vd. run (kick failed, hru) (5-75, 2:39) 14:56 D.Henry 1 vd. run (R.Bullock kick) (11-79, 4:50) 9:55 J.Hollister 1 vd. pass from T.Lawrence (M.Wright kick) (9-70, 5:01) 5:49 M.Pruitt 14 vd. pass from R.Tannehill (R.Bullock kick) (8-75, 4:06) 0:31 R.Bullock 34 vd. Field Goal (7-41, 1:51) 9:48 D.Henry 9 vd. run (R.Bullock kick) (11-75, 5:12) 13:50 T.Lawrence 4 vd. run (pass failed) (10-80, 4:46) 1:54 D.Henry 10 vd. run (kick failed, wr) (5-39, 2:02) itans, Oct. 18, 2021 Time Play Description (Drive Plays-Yards, Time) 6:07 T.Bass 24 vd. Field Goal (13-74, 6:19) 11:36 T.Bass 28 vd. Field Goal (10-38, 4:27) 11:20 D.Henry 76 vd. run (R.Bullock kick) (1-76, 0:16) 7:54 S.Diqas 14 vd. pass from J.Allen (T.Bass kick) (7-72, 3:26) 5:04 R.Bullock 43 vd. Field Goal (7-54, 2:50) 4:23 R.Tannehill 4 vd. run (R.Bullock kick) (2-11, 0:31) 0:40 C.Beaslev 29 vd. pass from J.Allen (T.Bass kick) (10-75, 3:43) 10:49 T.Bass 52 vd. Field Goal (9-48, 4:11) 4:23 D.Henry 3 vd. run (R.Bullock kick) (12-67, 6:26) 0:27 T.Sweeney 1 vd. pass from J.Allen (D.Knox-J.Allen pass) (9-75, 3:56) 9:45 R.Bullock 38 vd. Field Goal (9-45, 5:42) 3:05 D.Henry 13 vd. run (R.Bullock kick) (8-70, 4:56) Titans, Oct. 24, 2021 Time Play Description (Drive Plays-Yards, Time) 10:50 M.Pruitt 5 vd. pass from D.Henry (R.Bullock kick) (8-75, 4:10) 0:42 A.Brown 24 vd. pass from D.Henry (R.Bullock kick) (9-97, 5:34)	7 14 14 21 24 31 31 37 Bills 3 6 6 13 13 13 20 23 23 31 31 31 Chiefs 0 0	Titan:
Fitans Jaquars Fitans Jaquars Fitans Fitans Fitans Fitans Jaquars Fitans Jaquars Fitans Jaquars Fitans Jaguars Fitans Jaguars Fitans Jallis Ja	2 2 2 3 4 4 4 1 1 2 2 2 2 2 3 3 3 4 4 4 tilefs @ T	11:21 J.Robinson 1 vd. run (kick failed, hru) (5-75, 2:39) 14:56 D.Henry 1 vd. run (R.Bullock kick) (11-79, 4:50) 9:55 J.Hollister 1 vd. pass from T.Lawrence (M.Wright kick) (9-70, 5:01) 5:49 M.Pruitt 14 vd. pass from R.Tannehill (R.Bullock kick) (8-75, 4:06) 0:31 R.Bullock 34 vd. Field Goal (7-41, 1:51) 9:48 D.Henry 9 vd. run (R.Bullock kick) (11-75, 5:12) 13:50 T.Lawrence 4 vd. run (pass failed) (10-80, 4:46) 1:54 D.Henry 10 vd. run (kick failed, wr) (5-39, 2:02) itans, Oct. 18, 2021 Time Play Description (Drive Plays-Yards, Time) 6:07 T.Bass 24 vd. Field Goal (13-74, 6:19) 11:36 T.Bass 28 vd. Field Goal (10-38, 4:27) 11:20 D.Henry 76 vd. run (R.Bullock kick) (1-76, 0:16) 7:54 S.Diqus 14 vd. pass from J.Allen (T.Bass kick) (7-72, 3:26) 5:04 R.Bullock 43 vd. Field Goal (7-54, 2:50) 4:23 R.Tannehill 4 vd. run (R.Bullock kick) (2-11, 0:31) 0:40 C.Beaslev 29 vd. pass from J.Allen (T.Bass kick) (10-75, 3:43) 10:49 T.Bass 52 vd. Field Goal (9-48, 4:11) 4:23 D.Henry 3 vd. run (R.Bullock kick) (12-67, 6:26) 0:27 T.Sweeney 1 vd. pass from J.Allen (D.Knox-J.Allen pass) (9-75, 3:56) 9:45 R.Bullock 38 vd. Field Goal (9-45, 5:42) 3:05 D.Henry 13 vd. run (R.Bullock kick) (8-70, 4:56) Titans, Oct. 24, 2021 Time Play Description (Drive Plays-Yards, Time) 10:50 M.Pruitt 5 vd. pass from D.Henry (R.Bullock kick) (9-97, 5:34) 8:07 R.Bullock 34 vd. Field Goal (12-60, 6:39)	7 14 14 21 24 31 37 Bills 3 6 6 13 13 13 20 23 23 31 31 31 Chiefs 0 0	Titan:
Fitans Jaquars Fitans Jaquars Fitans Fitans Fitans Fitans Jaquars Fitans Jaquars Fitans Jaquars Fitans Jaquars Fitans Jaquars Fitans Jalls Jills Fitans Fitans Jills Fitans Fitans Jills Fitans Fitans Fitans Fitans Fitans Fitans Fitans Fitans	2 2 2 3 4 4 4 1 2 2 2 2 2 2 2 2 3 3 3 4 4 4 4 4 4 4 4 4	11:21 J.Robinson 1 vd. run (kick failed, hru) (5-75, 2:39) 14:56 D.Henry 1 vd. run (R.Bullock kick) (11-79, 4:50) 9:55 J.Hollister 1 vd. pass from T.Lawrence (M.Wright kick) (9-70, 5:01) 5:49 M.Pruitt 14 vd. pass from R.Tannehill (R.Bullock kick) (8-75, 4:06) 0:31 R.Bullock 34 vd. Field Goal (7-41, 1:51) 9:48 D.Henry 9 vd. run (R.Bullock kick) (11-75, 5:12) 13:50 T.Lawrence 4 vd. run (pass failed) (10-80, 4:46) 1:54 D.Henry 10 vd. run (kick failed, wr) (5-39, 2:02) itans, Oct. 18, 2021 Time Play Description (Drive Plays-Yards, Time) 6:07 T.Bass 24 vd. Field Goal (13-74, 6:19) 11:36 T.Bass 28 vd. Field Goal (10-38, 4:27) 11:20 D.Henry 76 vd. run (R.Bullock kick) (1-76, 0:16) 7:54 S.Diqas 14 vd. pass from J.Allen (T.Bass kick) (7-72, 3:26) 5:04 R.Bullock 43 vd. Field Goal (7-54, 2:50) 4:23 R.Tannehill 4 vd. run (R.Bullock kick) (2-11, 0:31) 0:40 C.Beaslev 29 vd. pass from J.Allen (T.Bass kick) (10-75, 3:43) 10:49 T.Bass 52 vd. Field Goal (9-48, 4:11) 4:23 D.Henry 3 vd. run (R.Bullock kick) (12-67, 6:26) 0:27 T.Sweeney 1 vd. pass from J.Allen (D.Knox-J.Allen pass) (9-75, 3:56) 9:45 R.Bullock 38 vd. Field Goal (9-45, 5:42) 3:05 D.Henry 13 vd. run (R.Bullock kick) (8-70, 4:56) Titans, Oct. 24, 2021 Time Play Description (Drive Plays-Yards, Time) 10:50 M.Pruitt 5 vd. pass from D.Henry (R.Bullock kick) (8-75, 4:10) 0:42 A.Brown 24 vd. pass from D.Henry (R.Bullock kick) (9-97, 5:34)	7 14 14 21 24 31 31 37 Bills 3 6 6 13 13 13 20 23 23 31 31 31 Chiefs 0 0	Titan:

			2021 TENNESSEE TITANS GAME-BY-GAME SCORING		
Game 8: Team			Oct. 31, 2021 Play Description (Drive Plays-Yards, Time)	Titans	Colt
Colts	1		M.Pittman 2 yd. pass from C.Wentz (M.Badgley kick) (14-82, 6:19)	0	0011
olts	1		M.Pittman 7 yd. pass from C.Wentz (M.Badgley kick) (1-7, 0:05)	0	1-
itans	2	12:07	G.Swaim 6 yd. pass from R.Tannehill (R.Bullock kick) (11-60, 5:48)	7	1-
itans	2		A.Brown 57 vd. pass from R.Tannehill (R.Bullock kick) (1-57. 0:11)	14	1
olts	2		M.Badgley 34 yd. Field Goal (13-59, 4:13)	14	1
itans	3		N.Westbrook-Ikhine 5 yd. pass from R.Tannehill (R.Bullock kick) (14-75, 7:18)	21	1
olts	4		J.Doyle 5 yd. pass from C.Wentz (M.Badgley kick) (4-57, 2:21)	21	2
itans itans	4		R.Bullock 46 yd. Field Goal (10-47, 5:06) E.Molden 2 yd. interception return (R.Bullock kick)	24 31	2
colts	4		J. Tavlor 1 vd. run (M. Badalev kick) (5-75, 1:04)	31	3
itans	5		R. Bullock 44 yd. Field Goal (4-5, 1:45)	34	3
			Nov. 7, 2021	Titono	Ram
eam	1		Play Description (Drive Plays-Yards, Time) M. Cay 24 yd. Fiold Cool (10.40, 4).47	Titans 0	Kalli
lams itans	2		M.Gay 34 vd. Field Goal (10-49, 4:47) G.Swaim 2 yd. pass from R.Tannehill (R.Bullock kick) (1-2, 0:04)	7	
itans	2		K.Byard 24 yd. interception return (R.Bullock kick)	14	
itans	2		R.Tannehill 1 yd. run (R.Bullock kick) (14-64, 7:39)	21	
ams	3		M.Gay 22 yd. Field Goal (11-84, 4:15)	21	
ams	4		M.Gay 54 yd. Field Goal (11-35, 5:39)	21	
itans	4		A.Peterson 1 yd. run (R.Bullock kick) (7-59, 3:39)	28	
ams	4		S.Michel 3 yd. pass from M.Stafford (M.Gay kick) (14-75, 2:36)	28	1
			is, Nov. 14, 2021	0.1.4	
eam itans	Qtr		Play Description (Drive Plays-Yards, Time) R.Bullock 28 yd. Field Goal (8-70, 3:38)	Saints 0	Titan
Saints	2		T.Smith 11 vd. pass from T.Siemian (kick failed, wl) (6-75, 2:53)	6	
itans	2		R.Bullock 36 yd. Field Goal (10-59, 5:15)	6	
itans	2		R.Tannehill 1 yd. run (R.Bullock kick) (8-56, 3:23)	6	1
itans	3		M.Pruitt 2 yd. pass from R.Tannehill (R.Bullock kick) (5-19, 2:51)	6	2
aints	3		M.Ingram 13 yd. run (kick failed, wl) (11-87, 5:11)	12	2
itans	4		R.Bullock 36 yd. Field Goal (11-55, 6:23)	12	2
aints	4		B.Johnson 20 vd. Field Goal (8-67, 4:28)	15	2
Saints	4	1:16	M.Callaway 15 yd. pass from T.Siemian (pass failed) (7-71, 2:18)	21	2
Game 11: Feam			ns, Nov. 21, 2021 Play Description (Drive Plays-Yards, Time)	Texans	Titan
Texans	1		K.Fairbairn 43 yd. Field Goal (14-62, 6:58)	3	
exans	2		K.Fairbairn 24 yd. Field Goal (4-0, 1:25)	6	
exans	2		T.Taylor 7 yd. run (kick failed, wl) (9-76, 4:39)	12	
exans	3	7:00	T.Taylor 5 yd. run (K.Fairbairn kick) (3-5, 0:36)	19	
itans	3		D.Fitzpatrick 18 yd. pass from R.Tannehill (kick failed, wl) (13-78, 4:36)	19	
itans	4		A.Firkser fumble recovery in end zone (R.Bullock kick) (6-36. 2:15)	19	1
Texans			K.Fairbairn 37 yd. Field Goal (44, 0:16)	22	1
eame 12:			ots, Nov. 28, 2021 Play Description (Drive Plays-Yards, Time)	Titans	Patriot
atriots	1	7:37	K.Bourne 4 yd. pass from M.Jones (N.Folk kick) (9-37, 4:46)	0	
itans	2	14:28	N.Westbrook-Ikhine 1 yd. pass from R.Tannehill (kick failed, hru) (14-74, 8:09)	6	
atriots	2		N.Folk 22 vd. Field Goal (8-75, 4:38)	6	1
atriots	2		N.Folk 37 vd. Field Goal (6-47, 2:57)	6	1
atriots	2		N.Folk 44 yd. Field Goal (6-42, 0:53)	6	1
itans	3		D.Hilliard 68 yd. run (R.Bullock kick) (3-75, 0:21)	13	1
atriots	3		N.Folk 28 yd. Field Goal (8-39, 3:47)	13 13	1
atriots	4		K.Bourne 41 yd. pass from M.Jones (N.Folk kick) (4-56, 1:43) N.Folk 52 yd. Field Goal (10-46, 5:50)	13	2
atriots atriots	4		D.Harris 14 yd. run (N.Folk kick) (2-21, 0:48)	13	2
			ans, Dec. 12, 2021		
eam	Qtr		Play Description (Drive Plays-Yards, Time)	Jaguars	Titan
itans	2		D.Foreman 5 yd. run (R.Bullock kick) (10-74, 4:57)	0	1
	3		R.Bullock 44 yd. Field Goal (15-62, 8:04) R.Tannehill 5 yd. run (R.Bullock kick) (11-69, 5:10)	0 0	1 1
	4		R.Bullock 29 yd. Field Goal (4-3, 1:12)	0	2
itans			ers, Dec. 17, 2021		
itans itans Same 14:			Play Description (Drive Plays-Yards, Time)	Titans	Steele
itans itans Same 14: eam			P. Tannohill 1 vd. run (P. Pullock kick) (4.25, 2.20)	7	
itans itans Same 14: eam itans		7:41	R.Tannehill 1 yd. run (R.Bullock kick) (6-25, 2:29) R.Bullock 26 yd. Field Goal (11-45, 4-54)	7 10	
itans itans Game 14: eam itans itans		7:41 1:13	R.Bullock 26 yd. Field Goal (11-45, 4:54)	10	
itans itans fame 14: feam itans itans iteelers	Qtr 1	7:41 1:13 10:35	R.Bullock 26 vd. Field Goal (11-45, 4:54) C.Boswell 36 vd. Field Goal (5-18. 2:11)	10 10	
itans itans Game 14: Geam itans itans itans iteelers itans	1 1 2	7:41 1:13 10:35 0:18	R.Bullock 26 vd. Field Goal (11-45, 4:54) C.Boswell 36 vd. Field Goal (5-18. 2:11) R.Bullock 32 vd. Field Goal (19-64,10:17)	10 10 13	
itans itans itans itans itans itans itans itans itaelers itans iteelers	Qtr 1 1 2 2	7:41 1:13 10:35 0:18 3:08	R.Bullock 26 vd. Field Goal (11-45, 4:54) C.Boswell 36 vd. Field Goal (5-18. 2:11) R.Bullock 32 vd. Field Goal (19-64,10:17) B.Roethlisberger 1 vd. run (C.Boswell kick) (8-63, 3:59)	10 10 13 13	1
Fitans Fitans Fitans Fitans Fitans Fitans Fitans Fitans Fitans Fitans Fiteelers Fitans Fiteelers Fiteelers Fiteelers Fiteelers	Qtr 1 1 2 2	7:41 1:13 10:35 0:18 3:08 13:24	R.Bullock 26 vd. Field Goal (11-45, 4:54) C.Boswell 36 vd. Field Goal (5-18. 2:11) R.Bullock 32 vd. Field Goal (19-64,10:17)	10 10 13	

TITANS-CARDINALS: GAME SUMMARY



Week 1: Titans 13, Cardinals 38 Sunday, Sept. 12, 2021 • 12:00 p.m. CT • Nissan Stadium



In Week 1 of the 2021 season, the Titans hosted Arizona for the third-ever matchup between the two clubs at Nissan Stadium. Tennessee fell 38-13 to the Cardinals in the team's home opener.

Arizona built a 10-point lead in the first quarter and never relinquished the advantage. First, Cardinals K **Matt Prater** converted a 34-yard field goal for a 3-0 lead. On the ensuing Tennessee possession, QB **Ryan Tannehill** was strip-sacked by Cardinals OLB **Chandler Jones** and the ball was recovered by Cardinals DL **Corey Peters** and returned to the Titans' one-yard line. Cardinals QB **Kyler Murray** eventually tossed a five-yard touchdown pass to Cardinals WR **DeAndre Hopkins**, as Arizona went ahead, 10-0

In the second quarter, Murray connected with Hopkins for a 17-yard touchdown as the Cardinals extended the lead, 17-0. However, the Titans responded and got on the board with an 11-play, 75-yard scoring drive. Tannehill connected with WR A.J. Brown and TE Anthony Firkser for first-down receptions, and also tossed a 39-yard pass to WR Chester Rogers on a flea flicker playcall to move the sticks. Ultimately, Tannehill ran the ball into the end zone for a one-yard touchdown, but the extra point attempt failed, 17-6.

Before the first half concluded, Arizona found the end zone on a 12-play scoring drive that saw Murray toss first-down passes to Cardinals WRs **Rondale Moore** and **Christian Kirk**. The drive culminated in Murray running in a two-yard touchdown as Arizona took a 24-6 lead into halftime.

Tennessee opened up the second half by capitalizing on a turnover. S **Kevin Byard** intercepted Murray and returned the ball 12 yards to give the Titans possession at the Arizona 32-yard line. Tannehill tossed a 19-yard pass to Brown, which was followed by a 13-yard touchdown to Brown, as Tennessee cut the lead, 24-13.

Arizona replied on their following possession with a six-play scoring drive that included first-down catches by Moore and Hopkins. Ultimately, Murray connected with

Kirk for a 26-yard strike and a 31-13 Arizona advantage. Later in the third quarter, Tannehill was strip sacked by Jones and the ball was recovered by Cardinals LB **Markus Golden**. Arizona capitalized on the turnover as Murray linked up with Kirk for an 11-yard touchdown to make it 38-13. The Titans were unable to mount a comeback in their home opener and fell to the Cardinals by a score of 38-13 in their first loss of 2021.

-	^	п	I A	G

Arizona	10	14	14	0	38	
Tennesse	e 0	6	7	0	13	
TEAM	SCORING PL	.AY				TIME
Cardinals	M.Prater 34 y	d. Field 0	Goal			1-9:22
Cardinals	D.Hopkins 5 y	d. pass f	rom K.Mu	rray (M.P	rater kick)	1-8:11
Cardinals	D.Hopkins 17	yd. pass	from K.M	urray (M.	Prater kick)	2-10:59
Titans	R.Tannehill 1	yd. run (ł	kick failed,	wl)		2-6:50
Cardinals	K.Murray 2 yo	l. run (M.	Prater kick	k)		2-1:44
Titans	A.Brown 13 y	d. pass fr	om R.Tan	nehill (M.	Badgley kick)	3-12:55
Cardinals	C.Kirk 26 yd.	pass fron	n K.Murra	y (M.Prat	er kick)	3-10:40
Cardinals	C.Kirk 11 yd.	pass fron	ո K.Murray	y (M.Prate	er kick)	3-3:06

Missed FGs: M. Badgley 46WL, M. Prater 43WL

Attendance: 67,216 Time of Game: 3:12

Weather: 78°, Sunny, Wind SSW 6 mph

Referee: Jerome Boger



TEAM STATISTICS

	Cardinals	Titans
TOTAL FIRST DOWNS	22	17
THIRD DOWN EFFICIENCY	7-13-53.8%	5-14-35.7%
FOURTH DOWN EFFICIENCY	0-0-0.0%	1-3-33.3%
TOTAL NET YARDS	416	248
Plays - Avg.	67-6.2	64-3.9
NET YARDS RUSHING	136	86
Rushes - Avg.	33-4.1	22-3.9
NET YARDS PASSING	280	162
Sacks - Yards Lost	2-9	6-56
PASS ATT-COMP-INT	32-21-1	36-22-1
PUNTS - Avg.	3-48.0	3-50.3
Net Punting Average	41.3	42.3
PUNT RETURNS - Yards	2-24	0-0
KICKOFF RETURNS - Yards	1-22	1-14
INTERCEPTIONS - Yards	13	1-12
PENALTIES Number and Yards	8-59	7-57
FUMBLES Number and Lost	1-0	2-2
TOUCHDOWNS	5	2
EXTRA POINTS Made-Attempts	5-5	1-2
RED ZONE EFFICIENCY	4-5-80%	2-2-100%
GOAL TO GO EFFICIENCY	2-3-67%	1-1-100%
SAFETIES	0	0
GIVEAWAYS	1	3
TAKEAWAYS	3	1
TIME OF POSSESSION	33:21	26:39

CARDIN	ALS STARTE	RS			TITA	NS :	STARTERS			
OFFENS	SE .	DEFE	NSE		OFF	ENS	E	DEFE	NSE	
WR 10	D.Hopkins	DT	94	Z.Allen	WR	2	J.Jones	DT	98	J.Simmons
LT 74	D.Humphries	NT	90	R.Lawrence	LT	77	T.Lewan	NT	93	T.Tart
LG 67	J.Pugh	DE	99	J.Watt	LG	76	R.Saffold	DE	91	L.Murchison
C 61	R.Hudson	LB	58	J.Hicks	С	60	B.Jones	LB	55	J.Brown
RG 79	J.Jones	ILB	25	Z.Collins	RG	64	N.Davis	LB	54	R.Evans
RT 68	K.Beachum	ILB	9	I.Simmons	RT	72	D.Quessenberry	OLB	58	H.Landry
TE 87	M.Williams	OLB	55	C.Jones	TE	87	G.Swaim	OLB	48	B.Dupree
TE 86	D.Harris	CB	7	B.Murphy	TE	85	M.Pruitt	CB	26	K.Fulton
WR 4	R.Moore	CB	20	M.Wilson	WR	11	A.Brown	CB	20	J.Jenkins
QB 1	K.Murray	S	34	J.Thompson	QB	17	R.Tannehill	S	37	A.Hooker
RB 2	C.Edmonds	S	3	B.Baker	RB	22	D.Henry	S	31	K.Byard

CARDINALS INDIVIDUAL STATISTICS

Rushing		Att	Yds	Avg		Lg	TD
C.Edmonds		12	63	5.3		16	0
J.Conner		16	53	3.3		8	0
K.Murray		5	20	4.0		8	1
Total		33	136	4.1		16	1
Passing	Att	Cmp	Yds	TD	Lg	IN	Rt
K.Murray	32	21	289	4	38	1	121.0
Total	32	21	289	4	38	1	121.0
Receiving		No	Yds	Avg		Lg	TD
D.Hopkins		6	83	13.8		38	2
C.Kirk		5	70	14.0		26	2
R.Moore		4	68	17.0		29	0
C.Edmonds		4	43	10.8		36	0
A.Green		2	25	12.5		21	0
Total		21	289	13.8		38	4
Interceptions		No	Yds	Avg		Lg	TD
I.Simmons		1	-3	-3.0		-3	0
Total		1	-3	-3.0		-3	0

Leading Tacklers (Press Box Totals)

I. Simmons 9-7-2; B. Baker 8-5-3; C. Jones 6-6-0

Sacks: C. Jones 5; M. Dogbe 1 FF: C. Jones 2 FR: C. Peters 1; M. Golden 1

TITANS INDIVIDUAL STATISTICS

IIIAN	S IIVI	וועונ	טע	AL 3	IAIIS	HIC	3	
Rushing		Att	١	/ds	Avg		Lg	TD
D.Henry		17		58	3.4		19	0
R.Tannehill		2		17	8.5		16	1
J.McNichols		2		9	4.5		8	0
M.Sargent		1		2	2.0		2	0
Total		22		86	3.9		19	1
Passing	Att	Cm	р	Yds	TD	Lg	IN	Rt
R.Tannehill	35	2	21	212	1	39	1	74.9
M.Farley	1		1	6	0	6	0	91.7
Total	36	2	22	218	1	39	1	75.9
Danaisia a		NI-			A			TD
Receiving		No	1	/ds	Avg		Lg	<u>TD</u>
C.Rogers		4		62	15.5		39	0
A.Brown		4		49	12.3		19	1
J.Jones		3		29	9.7		10	0
J.McNichols		3		24	8.0		9	0
D.Henry		3		19	6.3		8	0
A.Firkser		3		19	6.3		11	0
N.Westbrook-I	khine	1		10	10.0		10	0
A.Hooker		1		6	6.0		6	0
Total		22	:	218	9.9		39	1
Interceptions		No	,	/ds	Avg		Lg	TD
K.Byard		1		12	12.0		12	0
Total		1		12	12.0		12	Ö

Leading Tacklers (Press Box Totals)

J. Jenkins 8-8-0; R. Evans 6-6-0; A. Hooker 6-5-1;

J. Brown 6-5-1

Sacks: J. Simmons 1; H. Landry 1

FF: None FR: None

TITANS-SEAHAWKS: GAME SUMMARY



Week 2: Titans 33, Seahawks 30 (OT) Sunday, Sept. 19, 2021 • 1:25 p.m. PT • Lumen Field

SCORING



In Week Two of the 2021 season, the Titans traveled to Seattle to face the Seahawks and won in overtime by a score of 33-30. Tennessee overcame a double-digit deficit to tie the contest with under a minute to play to force an additional stanza of football. RB Derrick Henry rushed for 182 yards and scored three touchdowns while K Randy Bullock, in his Titans debut, made the game-winning field goal in overtime.

In the first quarter, both Tennessee and Seattle converted one field goal apiece to make it a 3-3 game. In the second quarter, the Titans tacked on another field goal on a seven-play scoring drive that saw QB Ryan Tannehill connect with WR Julio Jones for a 51-yard pass. Tennessee took a 6-3 lead as Bullock converted a 30-yard attempt. However, Seattle then scored on back-to-back possessions. First, Seahawks QB Russell Wilson connected with Seahawks WR Tyler Lockett for a 63-yard touchdown. On the following Titans drive, Tannehill was strip-sacked by Seahawks DE Alton Robinson and the ball was recovered by Seahawks DE Kerry Hyder Jr. at the Tennessee six-yard line. Seattle capitalized on the turnover as ultimately Seahawks RB Chris Carson ran in a two-yard touchdown to make it a 17-6 game.

Later in the second quarter, Tannehill orchestrated a 63-yard scoring drive with first-down receptions by Henry and Jones. The possession culminated in a 24-yard field goal by Bullock, as the Titans cut the lead 17-9. Seattle took the field with just over a minute left in the half, and promptly moved down the field for a 75-yard scoring drive as Carson scored his second touchdown of the day on a one-yard run. Seattle took a 24-9 advantage into halftime.

The Titans began the second half with possession of the ball and swiftly scored a touchdown. Tannehill connected with WR A.J. Brown and TE MyCole Pruitt for a pair of 15-yard passes, with the drive culminating in a nine-yard touchdown run by Henry, 24-16.

Seattle began the fourth quarter with a touchdown as Wilson threw a 68-yard score to Seahawks WR Freddie Swain. However, the extra point attempt was no good, as Seattle increased the lead 30-16. Tennessee responded with a two-play scoring drive of their own, as Henry took the handoff and raced 60 yards for his second score of the day to make it 30-23.

Later in the fourth quarter with the Titans trailing by seven points, Tennessee engineered a 12-play scoring drive. With under a minute remaining in regulation, Henry scored his third touchdown of the day, a game-tying one-yard rush to make it 30-30 and force overtime.

Tennessee punted on their first possession in overtime, pinning the Seahawks at their

own 13-yard line. After Wilson threw two incomplete passes, OLB Ola Adeniyi sacked Wilson for a loss of 12 to make it fourth down. Beginning the drive at the Seattle 39-yard line, Henry tallied four consecutive rushes for 21 yards. Then, on fourth down, Bullock converted a game-winning 36-yard field goal to give the Titans a 33-30 walk-off victory in Seattle.

	1	2	3	4	OT	Final	
Tennessee	3	6	7	14	3	33	
Seattle	3	21	0	6	0	30	
TEAM	SCORING PI	AV				TIME	
IEAW	SCORING PI	_AT				I IIVIE	
Seahawks	J.Myers 31 ye	d. Field G	oal			1-9:25	
Titans	R.Bullock 33	yd. Field (Goal			1-2:45	
Titans	R.Bullock 30	yd. Field (Goal			2-8:18	
Seahawks	T.Lockett 63	/d. pass fi	om R.Wi	ilson (J.My	ers kick)	2-6:34	
Soobowke	C Carcon 2 V	d run / LN	Avore kie	ام)	•	2 5:20	

litans	R.Bullock 33 yd. Fleid Goal	1-2:45
Titans	R.Bullock 30 yd. Field Goal	2-8:18
Seahawks	T.Lockett 63 yd. pass from R.Wilson (J.Myers kick)	2-6:34
Seahawks	C.Carson 2 yd. run (J.Myers kick)	2-5:20
Titans	R.Bullock 24 yd. Field Goal	2-1:05
Seahawks	C.Carson 1 yd. run (J.Myers kick)	2-0:17
Titans	D.Henry 9 yd. run (R.Bullock kick)	3-10:37
Seahawks	F.Swain 68 yd. pass from R.Wilson (kick failed, hru)	4-13:06
Titans	D.Henry 60 yd. run (R.Bullock kick)	4-12:17
Titans	D.Henry 1 yd. run (R.Bullock kick)	4-0:29
Titans	R.Bullock 36 yd. Field Goal	5-4:45

Missed FGs: R. Bullock 44WR

Attendance: 68.585 Time of Game: 3:27

Weather: 61°, Cloudy, Wind S 12 mph

Referee: John Hussey



TEAM STATISTICS

	Titans	Seahawks
TOTAL FIRST DOWNS	33	17
THIRD DOWN EFFICIENCY	6-14-42.9%	4-12-33.3%
FOURTH DOWN EFFICIENCY	0-1-0.0%	0-0-0.0%
TOTAL NET YARDS	532	397
Plays - Avg.	83-6.4	52-7.6
NET YARDS RUSHING	212	77
Rushes - Avg.	40-5.3	18-4.3
NET YARDS PASSING	320	320
Sacks - Yards Lost	3-27	3-23
PASS ATT-COMP-INT	40-27-0	31-22-0
PUNTS - Avg.	2-47.0	6-51.7
Net Punting Average	47.0	39.7
PUNT RETURNS - Yards	3-32	0-0
KICKOFF RETURNS - Yards	6-100	3-30
INTERCEPTIONS - Yards	0-0	0-0
PENALTIES Number and Yards	5-45	10-100
FUMBLES Number and Lost	1-1	0-0
TOUCHDOWNS	3	4
EXTRA POINTS Made-Attempts	3-3	3-4
RED ZONE EFFICIENCY	2-6-33%	2-3-67%
GOAL TO GO EFFICIENCY	2-3-67%	2-2-100%
SAFETIES	0	0
GIVEAWAYS	1	0
TAKEAWAYS	0	1
TIME OF POSSESSION	42:33	22:42

TITA	TITANS STARTERS							SEAHAWKS STARTERS					
OFF	FENS	E	DEFE	INSE		OFF	ENS	E	DEFE	NSE			
WR	2	J.Jones	DE	91	L.Murchison	WR	14	D.Metcalf	EDG	E10	B.Mayowa		
TE	87	G.Swaim	NT	93	T.Tart	LT	76	D.Brown	DE	51	K.Hyder		
LT	70	T.Sambrailo	DT	98	J.Simmons	LG	68	D.Lewis	NT	97	P.Ford		
LG	76	R.Saffold	OLB	48	B.Dupree	С	61	K.Fuller	DT	99	A.Woods		
C	60	B.Jones	ILB	51	D.Long	RG	66	G.Jackson	OLB	94	R.Green		
RG	64	N.Davis	ILB	54	R.Evans	RT	72	B.Shell	MLB	54	B.Wagner		
RT	72	D.Quessenberry	OLB	58	H.Landry	TE	81	G.Everett	OLB	56	J.Brooks		
FB	41	K.Blasingame	CB	20	J.Jenkins	WR	16	T.Lockett	LCB	2	D.Reed		
WR	11	A.Brown	S	31	K.Byard	QB	3	R.Wilson	RCB	21	T.Flowers		
QB	17	R.Tannehill	S	30	B.McDougald	FB	89	W.Dissly	SS	33	J.Adams		
RB	22	D.Henry	СВ	26	K.Fulton	RB	32	C.Carson	FS	6	Q.Diggs		

TITANS	S IN	DIVID	UAL S	TATIS	TIC	S	
Rushing		Att	Yds	Ava		Lq	TD
D.Henry		35	182	5.2		60	3
R Tannehill		4	27	6.8		19	0
J McNichols		1	3	3.0		3	0
Total		40	212	5.3		60	3
Passing	Att	Cmp	Yds	TD	Lg	IN	Rt
R.Tannehill	40	27	347	0	51	0	94.5
Total	40	27	347	0	51	0	94.5
Receiving		No	Yds	Avg		Lg	TD
J.Jones		6	128	21.3		51	0
D.Henry		6	55	9.2		15	0
A.Brown		3	43	14.3		15	0
M.Pruitt		3	43	14.3		22	0
J.McNichols		3	26	8.7		12	0
C.Rogers		2	22	11.0		12	0
G.Swaim		2	10	5.0		5	0
T.Hudson		1	14	14.0		14	0
N.Westbrook-Ik	thine	e 1	6	6.0		6	0
Total		27	347	12.9		51	0
Interceptions		No	Yds	Avg		Lg	TD
None							

H.Landry 7-4-3; C. Jackson 6-5-1; J. Jenkins 6-4-2 Sacks: D. Autry 1.5; O. Adeniyi 1; J. Simmons 0.5 FF: None

Leading Tacklers (Press Box Totals)

FR: None

SEAHAWKS INDIVIDUAL STATISTICS

Rushing		Att	Yds	Avg		Lg	TD
C.Carson		13	31	2.4		8	2
A.Collins		1	25	25.0		25	0
R.Wilson		3	16	5.3		12	0
F.Swain		1	5	5.0		5	0
Total		18	77	4.3		25	2
Passing	Att	Cmp	Yds	TD	Lg	IN	Rt
R.Wilson	31	22	343	2	68	0	128.8
Total	31	22	343	2	68	0	128.8
Receiving		No	Yds	Avg		Lg	TD
T.Lockett		8	178	22.3		63	1
D.Metcalf		6	53	8.8		16	0
F.Swain		5	95	19.0		68	1
T.Homer		2	14	7.0		11	0
G.Everett		1	3	3.0		3	0
Total		22	343	15.6		68	2
Interceptions None		No	Yds	Avg		Lg	TD

Leading Tacklers (Press Box Totals) B. Wagner 20-16-4; Q. Diggs 10-5-5-; D. Reed 9-5-

Sacks: A. Robinson 1; B. Wagner 1; A. Woods 1 FF: A. Robinson 1 FR: K. Hyder 1

TITANS-COLTS: GAME SUMMARY



Week 3: Titans 25, Colts 16 Sunday, Sept. 26, 2021 • 12:00 p.m. CT • Nissan Stadium



In Week 3 of the 2021 season, the Titans hosted the Colts for a divisional matchup at home. Tennessee won by a score of 25-16.

The Titans got on the board in the first quarter with an 11-play, 71-yard scoring drive. QB **Ryan Tannehill** ran for a 17-yard first down, connected with WR **Julio Jones** for a 15-yard reception on fourth down, and RB **Derrick Henry** added a 19-yard carry to move the chains. The drive culminated in Tannehill hitting WR **Chester Rogers** for a six-yard score and an early 7-0 Titans lead.

Later in the first quarter, Tannehill was intercepted by Colts LB **Darius Leonard** who returned the ball four yards to the Indianapolis 47-yard line. Indianapolis capitalized on the turnover as Colts RB **Nyheim Hines** ran in a nine-yard score, 7-7.

On the ensuing Titans possession, Jones contributed two catches for 32 yards, and Henry added three carries for 20 yards, moving the sticks and allowing Tannehill to toss an 18-yard touchdown pass to WR **Nick Westbrook-Ikhine**. The Titans pulled ahead, 14-7. Later in the second quarter, the Titans committed a second turnover as Tannehill was intercepted by Colts CB **Kenny Moore II** who returned the ball 32 yards. Indianapolis capitalized on the interception and tacked on a 43-yard field goal to make it a 14-10 game heading into halftime.

In the third quarter, Indianapolis drove into the red zone but the Titans defense held the Colts to a 28-yard field goal to make it a 14-13 game.

Leading by one point in the fourth quarter, the Titans constructed a five-play, 59-yard scoring drive that culminated in Tannehill throwing a 10-yard touchdown pass to RB **Jeremy McNichols** on third-and-goal. Head Coach **Mike Vrabel** elected to go for two to make it a two-score game, and the attempt was successful as Henry barreled into the end zone for a 22-13 advantage. On the ensuing Indianapolis possession, Colts QB **Carson Wentz** connected with Colts WR **Zach Pascal** for a 27-yard gain, and Hines for a 36-yard pass, to put Indianapolis in field goal range. Colts K **Rodrigo Blankenship** converted a 24-yard field goal to bring it back to a one-score game, 22-16.

The Titans took over and strung together a 14-play, 67-yard scoring drive that elapsed over seven minutes. Henry accounted for 27 all-purpose yards, and Westbrook-Ikhine and TE **MyCole Pruitt** contributed first-down receptions. Ultimately, K **Randy Bullock** successfully made a 32-yard field goal to make it 25-16, and Tennessee preserved the score to seal a division win at home.

SCORING

	1		3	4	Finai
Indianapolis	0	10	3	3	16
Tennessee	7	7	0	11	25

ı	ILAM	SCORING PLAY	IIME
	Titans	C.Rogers 6 yd. pass from R.Tannehill (R.Bullock kick)	1-6:34
ı	Colts	N.Hines 9 yd. run (R.Blankenship kick)	2-10:19
ı	Titans	N.Westbrook-Ikhine 18 yd. pass from R.Tannehill (R.Bullock kick)	2-5:56
ı	Colts	R.Blankenship 43 yd. Field Goal	2-0:00
ı	Colts	R.Blankenship 28 yd. Field Goal	3-6:26
ı	Titans	J.McNichols 10 yd. pass from R.Tannehill (D.Henry run)	4-12:56
ı	Colts	R.Blankenship 24 yd. Field Goal	4-10:20
	Titans	R.Bullock 32 yd. Field Goal	4-2:58

Missed FGs: R. Blankenship 51WR

Attendance: 67,914 Time of Game: 3:01

Weather: 72°, Sunny, Wind SW 2 mph

Referee: Bill Vinovich



TEAM STATISTICS

	Colts	Titans
TOTAL FIRST DOWNS	19	24
THIRD DOWN EFFICIENCY	3-12-25.0%	6-12-50.0%
FOURTH DOWN EFFICIENCY	2-2-100.0%	1-1-100.0%
TOTAL NET YARDS	265	368
Plays - Avg.	57-4.6	65-5.7
NET YARDS RUSHING	87	180
Rushes - Avg.	18-4.8	37-4.9
NET YARDS PASSING	178	188
Sacks - Yards Lost	2-16	1-9
PASS ATT-COMP-INT	37-19-0	27-18-2
PUNTS - Avg.	4-49.3	1-42.0
Net Punting Average	38.3	42.0
PUNT RETURNS - Yards	0-0	3-44
KICKOFF RETURNS - Yards	2-33	2-31
INTERCEPTIONS - Yards	2-36	0-0
PENALTIES Number and Yards	4-66	4-24
FUMBLES Number and Lost	1-0	1-1
TOUCHDOWNS	1	3
EXTRA POINTS Made-Attempts	1-1	3-3
RED ZONE EFFICIENCY	1-3-33%	3-5-60%
GOAL TO GO EFFICIENCY	0-2-0%	2-2-100%
SAFETIES	0	0
GIVEAWAYS	0	3
TAKEAWAYS	3	0
TIME OF POSSESSION	25:54	34:06

COLTS STARTERS TITANS STARTERS										
OFFENSE	DEFEN	SE	OFFENS	OFFENSE						
WR 1 P.Campbell	DE 5	1 K.Paye	WR 2	J.Jones	DE	96	D.Autry			
TE 84 J.Doyle	NT 9	0 G.Stewart	TE 87	G.Swaim	NT	93	T.Tart			
LT 79 E.Fisher	DT 9	9 D.Buckner	LT 77	T.Lewan	DT	98	J.Simmons			
LG 56 Q.Nelson	DE 9	7 A.Muhammad	LG 76	R.Saffold	DB	35	C.Jackson			
C 78 R.Kelly	WLB 5	3 D.Leonard	C 60	B.Jones	ILB	51	D.Long			
RG 64 M.Glowinski	MLB 5	8 B.Okereke	RG 64	N.Davis	ILB	54	R.Evans			
RT 73 J.Davenport	CB 2	7 X.Rhodes	RT 72	D.Quessenberry	OLB	58	H.Landry			
WR 14 Z.Pascal	CB 2	6 R.Ya-Sin	WR 11	A.Brown	CB	20	J.Jenkins			
WR 11 M.Pittman	FS 3	2 J.Blackmon	QB 17	R.Tannehill	S	31	K.Byard			
QB 2 C.Wentz	SS 3	7 K.Willis	RB 22	D.Henry	CB	26	K.Fulton			
RB 28 J.Taylor	CB 2	3 K.Moore	WR 15	N.Westbrook-Ikhine	S	29	D.Cruikshank			

COLTS	INDIVIDUAL	. STATISTICS
-------	------------	--------------

Rushing		Att	Yds	Avg		Lg	TD
J.Taylor		10	64	6.4		23	0
N.Hines		6	25	4.2		9	1
M.Pittman		1	5	5.0		5	0
A.Dulin		1	-7	-7.0		-7	0
Total		18	87	4.8		23	1
Passing	Att	Cmp	Yds	TD	Lg	IN	Rt
C.Wentz	37	19	194	0	36	0	66.7
Total	37	19	194	0	36	0	66.7
B			V I.				
Receiving		No_	Yds	Avg		Lg	TD
M.Pittman		6	68	11.3		18	0
N.Hines		5	54	10.8		36	0
Z.Pascal		2	31	15.5		27	0
M.Alie-Cox		2	14	7.0		11	0
P.Campbell		2	9	4.5		5	0
J.Doyle		1	10	10.0		10	0
J.Taylor		1	8	8.0		8	0
Total		19	194	10.2		36	0
Interceptions		No	Yds	Avg		Lg	TD
K.Moore		1	32	32.0		32	0
D.Leonard		1	4	4.0		4	0

Leading Tacklers (Press Box Totals)

J. Blackmon 11-11-0; B. Okereke 8-6-2; K. Moore 7-7-0

32 0

18.0

Sacks: B. Okereke 1 FF: R. Ya-Sin 1 FR: R. Ya-Sin 1

Total

TITANS INDIVIDUAL STATISTICS

Rushing	Att	Yds	Avg	Lg	TD
D.Henry	28	113	4.0	19	0
R.Tannehill	5	56	11.2	28	0
J.McNichols	2	6	3.0	5	0
A.Brown	1	3	3.0	3	0
M.Sargent	1	2	2.0	2	0
Total	37	180	4.9	28	0

Passing	Att	Cmp	Yds	TD	Lg	IN	Rt
R.Tannehill	27	18	197	3	26	2	94.2
Total	27	18	197	3	26	2	94.2

Receiving	No	Yds	Avg	Lg	TD
N.Westbrook-Ikhine	4	53	13.3	18	1
J.Jones	3	47	15.7	25	0
D.Henry	3	31	10.3	14	0
G.Swaim	3	27	9.0	26	0
C.Batson	1	13	13.0	13	0
J.McNichols	1	10	10.0	10	1
M.Pruitt	1	7	7.0	7	0
C.Rogers	1	6	6.0	6	1
T.Hudson	1	3	3.0	3	0
Total	18	197	10.9	26	3

Interceptions No Yds Avg Lg TD

Leading Tacklers (Press Box Totals)

D. Long 8-5-3; R. Evans 8-4-4; D. Cruikshank 6-4-2

Sacks: O. Adeniyi 1.5; H. Landry 0.5

FF: None FR: None

TITANS-JETS: GAME SUMMARY



Week 4: Titans 24, Jets 27 (OT) Sunday, Oct. 3, 2021 • 1:00 p.m. ET • MetLife Stadium



In Week 4 of the 2021 season, the Titans traveled to New York to face the Jets and lost in overtime by a score of 27-24.

Tennessee got on the board first and scored three consecutive field goals on the offense's first three possessions. K Randy Bullock converted a 44-yard kick, a 46-yard try, and then after CB Kristian Fulton intercepted Jets QB Zach Wilson to give the Titans the ball at the Jets' 32-yard line, Tennessee capitalized on the turnover and Bullock added a 36-yard field goal for a 9-0 Titans lead.

The Jets got on the board in the second quarter with an 11-play scoring drive that included two receptions for 43 yards by Jets WR Corey Davis. The drive culminated in a two-yard rushing score by Jets RB **Michael Carter** to make it a 9-7 contest.

In the third quarter, New York took the lead on a 78-yard scoring drive that included a 54-yard pass from Wilson to Jets WR **Keelan Cole**. Ultimately, Jets K **Matt Ammendola** converted a 27-yard field goal to make it 10-9, Jets. However, the Titans responded on their ensuing possession and took the lead back. QB **Ryan Tannehill** orchestrated a 75-yard scoring drive that featured RB **Derrick Henry** rushing for 50 yards and one touchdown on four carries. Tennessee elected to go for two, and the attempt was successful as Tannehill connected with TE **MyCole Pruitt** in the end zone for a 17-10 Titans advantage. However, New York knotted the score on their following possession. A defensive pass interference call gave the Jets a first down at the Tennessee 34-yard line, and Wilson went on to toss a three-yard touchdown to Jets WR **Jamison Crowder** to make it a 17-17 contest. Later in the fourth quarter, the Jets took the lead as Wilson threw a 53-yard touchdown pass to Davis. New York went ahead 24-17 with under 10 minutes remaining in regulation.

The score was tied again in the fourth quarter as Tannehill engineered an 11-play scoring drive that saw first-down receptions by RB Jeremy McNichols, WR Josh Reynolds and TE Anthony Firkser, before Tannehill connected with WR Cameron Batson in the end zone for a two-yard score with 19 seconds remaining in regulation. The extra point attempt was successful, and the Titans and Jets headed to overtime tied at 24.

New York opened the overtime stanza with possession of the ball and successfully converted a 22-yard field goal to take the lead 27-24. Despite Tennessee driving into Jets territory on the team's ensuing possession, Bullock's 49-yard field goal try was unsuccessful and the Titans fell to the Jets in overtime.


,	SCORING							
`		1	2	3	4	ОТ	Final	
	Tennessee	3	6	0	15	0	24	
L I	New York Jets	0	7	3	14	3	27	

TEAM	SCORING PLAY	TIME
Titans	R.Bullock 44 yd. Field Goal	1-7:06
Titans	R.Bullock 46 yd. Field Goal	2-12:53
Titans	R.Bullock 36 yd. Field Goal	2-10:29
Jets	Mi.Carter 2 yd. run (M.Ammendola kick)	2-4:49
Jets	M.Ammendola 27 yd. Field Goal	3-0:19
Titans	D.Henry 1 yd. run (R.Tannehill-M.Pruitt pass)	4-13:14
Jets	J.Crowder 3 yd. pass from Z.Wilson (M.Ammendola kick)	4-11:30
Jets	C.Davis 53 yd. pass from Z.Wilson (M.Ammendola kick)	4-9:06
Titans	C.Batson 2 yd. pass from R.Tannehill (R.Bullock kick)	4-0:16
Jets	M. Ammendola 22 yd. Field Goal	5-4:31

Missed FGs: R. Bullock 49WL Attendance: 70,232 Time of Game: 3:48

Weather: 78°, Mostly Sunny, Wind SSW 10 mph

Referee: Adrian Hill



TEAM STATISTICS

	Titans	<u>Jets</u>
TOTAL FIRST DOWNS	30	16
THIRD DOWN EFFICIENCY	5-19-26.3%	6-14-42.9%
FOURTH DOWN EFFICIENCY	2-3-66.7%	0-0-0.0%
TOTAL NET YARDS	430	355
Plays - Avg.	93-4.6	60-5.9
NET YARDS RUSHING	177	66
Rushes - Avg.	37-4.8	25-2.6
NET YARDS PASSING	253	289
Sacks - Yards Lost	7-45	1-8
PASS ATT-COMP-INT	49-30-0	34-21-1
PUNTS - Avg.	5-37.6	6-46.2
Net Punting Average	31.2	38.8
PUNT RETURNS - Yards	3-44	2-32
KICKOFF RETURNS - Yards	0-0	4-81
INTERCEPTIONS - Yards	1-13	0-0
PENALTIES Number and Yards	8-98	6-65
FUMBLES Number and Lost	1-0	3-0
TOUCHDOWNS	2	3
EXTRA POINTS Made-Attempts	2-2	3-3
RED ZONE EFFICIENCY	2-5-40%	2-4-50%
GOAL TO GO EFFICIENCY	2-2-100%	2-3-67%
SAFETIES	0	0
GIVEAWAYS	0	1
TAKEAWAYS	1	0
TIME OF POSSESSION	40:42	29:03

TITANS	STARTERS				JET:	S ST	ARTERS			
OFFEN	SE	DEFE	NSE		OFF	ENS	E	DEFE	NSE	
TE 86	A.Firkser	DL	96	D.Autry	WR	84	C.Davis	DL	91	J.Franklin-Myers
TE 85	M.Pruitt	NT	93	T.Tart	TE	86	R.Griffin	DL	95	Q.Williams
LT 77	T.Lewan	DT	98	J.Simmons	LT	76	G.Fant	DL	94	F.Fatukasi
LG 76	R.Saffold	DE	94	A.Bledsoe	LG	75	A.Vera-Tucker	DL	47	B.Huff
C 60	B.Jones	ILB	51	D.Long	С	60	C.McGovern	LB	57	C.Mosley
RG 64	N.Davis	ILB	54	R.Evans	RG	62	G.Van Roten	LB	56	Qu.Williams
RT 72	D.Quessenberry	OLB	58	H.Landry	RT	78	M.Moses	LB	44	J.Sherwood
TE 87	G.Swaim	CB	20	J.Jenkins	WR	88	K.Cole	CB	37	B.Hall
WR 15	N.Westbrook-Ikhine	CB	26	K.Fulton	TE	85	T.Wesco	CB	26	B.Echols
QB 17	R.Tannehill	S	29	D.Cruikshank	QB	2	Z.Wilson	S	33	A.Colbert
RB 22	D.Henry	S	31	K.Byard	RB	32	Mi.Carter	S	39	J.Wilson

TITANS INDIVIDUAL STATISTICS

Rushing		Att	Yds	Avg		Lg	TD
D.Henry		33	157	4.8		22	1
J.McNichols		1	11	11.0		11	0
R.Tannehill		3	9	3.0		7	0
Total		37	177	4.8		22	1
Passing	Att	Cmp		TD	Lg	IN	Rt
R.Tannehill	49	30	298	1	27	0	85.2
Total	49	30	298	1	27	0	85.2
Receiving		No	Yds	Avg		Lg	TD
J.McNichols		8	74	9.3		27	0
J.Reynolds		6	59	9.8		12	0
C.Rogers		5	63	12.6		20	0
N.Westbrook-Ik	thine	3	29	9.7		18	0
A.Firkser		3	23	7.7		10	0
D.Henry		2	20	10.0		16	0
T.Hudson		1	14	14.0		14	0
M.Pruitt		1	14	14.0		14	0
C.Batson		1	2	2.0		2	1
Total		30	298	9.9		27	1
Interceptions		No	Yds	Avg		Lg	TD
K. Fulton		1	13	13.0		13	0
Total		1	13	13.0		13	0

Leading Tacklers (Press Box Totals)

H.Landry 7-5-2; R. Evans 6-6-0; K. Byard 6-3-3

Sacks: H. Landry 1 FF: J. Jenkins 1 FR: None

JETS INDIVIDUAL STATISTICS

Rushing	- 1	Att	Yds	Avg		Lg	TD
Mi.Carter		13	38	2.9		13	1
B.Berrios		2	15	7.5		9	0
T.Coleman		4	14	3.5		8	0
T.Johnson		3	1	0.3		2	0
Z.Wilson		3	-2	-0.7		2	0
Total		25	66	2.6		13	1
Passing	Att	Cmp	Yds	TD	Lg	IN	Rt
Z.Wilson	34	21	297	2	54	1	97.3
Total	34	21	297	2	54	1	97.3
Receiving		Νο	Yds	Δνα		lα	TD

Receiving	No	Yds	Avg	Lg	TD
J.Crowder	7	61	8.7	29	1
C.Davis	4	111	27.8	53	1
K.Cole	3	92	30.7	54	0
T.Coleman	2	17	8.5	9	0
T.Johnson	2	12	6.0	6	0
R.Griffin	1	8	8.0	8	0
B.Berrios	1	0	0.0	0	0
Mi.Carter	1	-4	-4.0	-4	0
Total	21	297	14.1	54	2

Interceptions
None

Leading Tacklers (Press Box Totals)

C. Mosley 13-10-3; Qu. Williams 12-10-2; J. Guidry 10-9-1

No Yds Avg

Sacks: Q. Williams 2; B. Huff 1.5; J. Franklin-Myers 1; C. Mosley 1; Qu. Williams 1; B. Hall 0.5 FF: None FR: None

TITANS-JAGUARS: GAME SUMMARY



Week 5: Titans 37, Jaguars 19 Sunday, Oct. 10, 2021 • 1:00 p.m. ET • TIAA Bank Field



In Week 5 of the 2021 season, the Titans traveled to Jacksonville to face the Jaguars and won by a score of 37-19.

On Jacksonville's opening possession, Jaguars TE **Dan Arnold** caught a pass from Jaguars QB **Trevor Lawrence**, but CB **Elijah Molden** forced a fumble that was recovered by S **Kevin Byard**. Byard returned the ball for a 30-yard touchdown and an early 7-0 Titans lead. The Jacksonville offense took the field and replied with a touchdown of their own, as Jaguars RB **James Robinson** broke free for a 58-yard gain to flip field position. Ultimately, Robinson ran in a one-yard touchdown, but the extra point attempt was unsuccessful, 7-6.

Tennessee increased the lead in the second quarter, as an 11-play, 79-yard scoring drive was capped off with a one-yard touchdown plunge by RB **Derrick Henry** for a 14-6 Titans lead. However, Jacksonville responded on their ensuing possession with a 70-yard scoring drive that included a 25-yard reception by Jaguars WR **Marvin Jones Jr.** and a 22-yard catch by Jaguars WR **Tavon Austin.** The drive concluded with Lawrence tossing a one-yard touchdown pass to Jaguars TE **Jacob Hollister** to make it 14-13. The Titans came right back on their next possession with another score. WR **Marcus Johnson** caught a 22-yard pass, WR **Cameron Batson** took a direct snap for 11 yards and a first down, and then Tannehill connected with TE **MyCole Pruitt** for a 14-yard touchdown to make it a 21-13 Titans lead.

Later in the second quarter, K **Randy Bullock** tacked on a 34-yard field goal as Tennessee took a 24-13 advantage into halftime.

Tennessee began the second half with another score by Henry, who accounted for seven carries for 42 yards and one touchdown on the drive to make it a 31-13 game.

In the fourth quarter, Jacksonville cut Tennessee's lead as Lawrence led the Jaguars on a 10-play, 80-yard drive that included two first-down rushes by Robinson. Lawrence eventually ran in a four-yard touchdown, but the two-point conversion attempt failed, 31-19. On Jacksonville's next offensive series, facing a first down at the Tennessee five-yard line, the Titans defense produced a goal line stand. Lawrence threw two incomplete passes and rushed for a gain of four to produce a fourth down at the one-yard line. Jaguars RB **Carlos Hyde** took the handoff, but DT **Teair Tart** provided penetration and forced Hyde back where he was tackled by DB **Chris Jackson** for a loss of three.

Later in the fourth quarter, the Titans took over on downs at the Jacksonville 39-yard line. Henry rushed four consecutive times for 29 yards, before running in his third touchdown of the day on a 10-yard score. The extra point attempt failed, but Tennessee sealed a 37-19 divisional road win.

			J		ГШаі
Tennessee	7	17	7	6	37
Jacksonville	6	7	0	6	19

TEAM	SCORING PLAY	TIME
Titans	K.Byard 30 yd. fumble return (R.Bullock kick)	1-14:00
Jaguars	J.Robinson 1 yd. run (kick failed, hru)	1-11:21
Titans	D.Henry 1 yd. run (R.Bullock kick)	2-14:56
Jaguars	J.Hollister 1 yd. pass from T.Lawrence (M.Wright kick)	2-9:55
Titans	M.Pruitt 14 yd. pass from R.Tannehill (R.Bullock kick)	2-5:49
Titans	R.Bullock 34 yd. Field Goal	2-0:31
Titans	D.Henry 9 yd. run (R.Bullock kick)	3-9:48
Jaguars	T.Lawrence 4 yd. run (pass failed)	4-13:50
Titans	D.Henry 10 yd. run (kick failed, wr)	4-1:54

Missed FGs: M. Wright 53CR Attendance: 58,282 Time of Game: 3:07

Weather: 78°, Partly Cloudy, Wind NE 13 mph

Referee: Alex Kemp



TEAM STATISTICS

	Titans	Jaguars
TOTAL FIRST DOWNS	23	24
THIRD DOWN EFFICIENCY	5-11-45.5%	3-10-30.0%
FOURTH DOWN EFFICIENCY	1-1-100.0%	1-3-33.3%
TOTAL NET YARDS	368	454
Plays - Avg.	61-6.0	66-6.9
NET YARDS RUSHING	184	198
Rushes - Avg.	36-5.1	31-6.4
NET YARDS PASSING	184	256
Sacks - Yards Lost	3-13	2-17
PASS ATT-COMP-INT	22-14-0	33-23-1
PUNTS - Avg	4-42.5	2-40.0
Net Punting Average	37.5	40.0
PUNT RETURNS - Yards	0-0	0-0
KICKOFF RETURNS - Yards	0-0	4-85
INTERCEPTIONS - Yards	1-0	0-0
PENALTIES Number and Yards	7-44	4-33
FUMBLES Number and Lost	0-0	1-1
TOUCHDOWNS	5	3
EXTRA POINTS Made-Attempts	4-5	1-3
RED ZONE EFFICIENCY	4-5-80%	3-5-60%
GOAL TO GO EFFICIENCY	3-3-100%	3-5-60%
SAFETIES	0	0
GIVEAWAYS	0	2
TAKEAWAYS	2	0
TIME OF POSSESSION	31:30	28:30

TITANS STARTERS				JAG	UAF	S STARTERS	3		
OFFENSE	DEFE	NSE		OFF	ENS	E	DEFE	NSE	
WR 11 A.Brown	DL	96	D.Autry	WR	10	L.Shenault	DT	90	M.Brown
LT 77 T.Lewan	NT	93	T.Tart	LT	74	C.Robinson	NT	52	D.Hamilton
LG 76 R.Saffold	DT	98	J.Simmons	LG	68	A.Norwell	DE	96	A. Gotsis
C 60 B.Jones	DE	94	A. Bledsoe	С	65	B.Linder	OLB	41	J.Allen
RG 64 N.Davis	ILB	54	R.Evans	RG	78	B.Bartch	MIKE	54	D.Wilson
RT 72 D.Quessenberr	y OLB	58	H.Landry	RT	75	J.Taylor	WILL	44	M.Jack
WR 88 M.Johnson	LB	51	D.Long	TE	84	C.Manhertz	OLB	45	K.Chaisson
TE 87 G.Swaim	CB	20	J.Jenkins	WR	11	M.Jones	CB	26	S.Griffin
QB 17 R.Tannehill	S	31	K.Byard	TE	86	J.Hollister	FS	2	R.Jenkins
FB 41 K.Blasingam	eS :	29	D.Cruikshank	QB	16	T.Lawrence	SS	42	A.Wingard
RB 22 D.Henry	CB	26	K.Fulton	RB	25	J.Robinson	CB	27	C.Claybrooks

TITANS INDIVIDUAL STATISTICS

Rushing	Att	Yds	Avg	Lg	TD
D.Henry	29	130	4.5	15	3
R.Tannehill	3	21	7.0	8	C
C.Batson	2	15	7.5	11	C
C.Rogers	1	9	9.0	9	C
J.McNichols	1	9	9.0	9	C
Total	36	184	5.1	15	3
Passing	Att Cm	p Yds	TD	Lg IN	Rt
R.Tannehill	22 1	14 197	1	26 0	107.6
Total	22 1	14 197	1	26 0	107.6
Receiving	No	Yds	Avg	Lg	TD
M.Johnson	3	52	17.3	22	C
A.Brown	3	38	12.7	22	C
A.Firkser	_				
	3	33	11.0	14	C
J.McNichols	2	33 26	11.0 13.0	14 25	C
J.McNichols C.Rogers					
	2	26	13.0	25	C
C.Rogers	2	26 26	13.0 26.0	25 26	C
C.Rogers M.Pruitt	2 1 1	26 26 14	13.0 26.0 14.0	25 26 14	0 0 1
C.Rogers M.Pruitt J.Reynolds	2 1 1 1	26 26 14 8	13.0 26.0 14.0 8.0	25 26 14 8	0 0 1 0

Leading Tacklers (Press Box Totals)

D. Long 12-10-2; K. Byard 10-8-2; H. Landry 7-6-1; D. Cruikshank 7-6-1

0.0

0

Sacks: H. Landry 2 FF: E. Molden 1 FR: K. Byard 1

Total

JAGUARS INDIVIDUAL STATISTICS

Rushing		Att	Yds	Avg		Lg	TD
J.Robinson		18	149	8.3		58	1
T.Lawrence		7	28	4.0		8	1
C.Hyde		5	13	2.6		7	0
J.Agnew		1	8	8.0		8	0
Total		31	198	6.4		58	2
Passing	Att	Cmp	Yds	TD	Lg	IN	Rt
T.Lawrence	33	23		1	58	1	92.1
Total	33	23	273	1	58	1	92.1
Receiving		No	Yds	Avg		Lg	<u>TD</u>
D.Arnold		6	64	10.7		18	0
J.Agnew		6	41	6.8		8	0
T.Austin		5	54	10.8		22	0
L.Shenault		1	58	58.0		58	0
M.Jones		1	25	25.0		25	0
D.Ogunbowale		1	19	19.0		19	0
L.Farrell		1	13	13.0		13	0
J.Hollister		1	1	1.0		1	1
J.Robinson		1	-2	-2.0		-2	0
Total		23	273	11.9		58	1
Interceptions		No	Yds	Avg		Lg	TD
None							

Leading Tacklers (Press Box Totals)

J. Allen 7-5-2; D. Hamilton 7-5-2; K. Chaisson 6-3-3

Sacks: D. Smoot 1.5; K. Chaisson 1; J. Allen 0.5

FF: None FR: None

TITANS-BILLS: GAME SUMMARY



Week 6: Titans 34, Bills 31 Monday, Oct. 18, 2021 • 7:15 p.m. CT • Nissan Stadium



In Week 6 of the 2021 season, the Titans hosted the Bills for a Monday Night Football contest and won by a score of 34-31. RB **Derrick Henry** totaled three touchdowns as the Titans offense put up 362 total yards and 146 rushing yards against a Buffalo defense that was ranked first overall (251.8 yards allowed per game) and third against the run (78.4) entering the contest.

Buffalo built a 6-0 lead with a field goal in each of the first two quarters. The matchup featured seven lead changes, and in the second quarter, Tennessee took the lead on a one-play scoring drive as Henry broke free for a 76-yard touchdown, 7-6 Titans. On the ensuing Buffalo possession, Bills QB **Josh Allen** led his team on a 72-yard scoring drive that resulted in a 14-yard touchdown pass from Allen to Bills WR **Stefon Diggs**, 13-7 Buffalo. On the Titans following possession, QB **Ryan Tannehill** connected with WR **Julio Jones** for a 43-yard pass to move the sticks before K **Randy Bullock** converted a 43-yard field goal. 13-10, Buffalo. On the Bills' first play of their next drive, Allen was intercepted by S **Kevin Byard** who returned the ball to the Buffalo 11-yard line. Henry rushed the ball seven yards before Tannehill took it into the end zone on a four-yard rushing score, and the Titans took the lead, 17-13.

Before the end of the first half, Buffalo tacked on another touchdown on a 10-play scor-

Before the end of the first half, Buffalo tacked on another touchdown on a 10-play scoring drive. Diggs added two catches for 29 yards, as Allen ultimately connected with Bills WR Cole Beasley for a 29-yard touchdown on third-and-12. Buffalo took a 20-17 advantage into halftime.

The Bills opened up the second half with a 52-yard field goal to make it a 23-17 contest. However, Tennessee took the lead back on their next drive with a 12-play scoring possession. Henry rushed five times for 29 yards and one three-yard rushing touchdown as the Titans retook the lead, 24-23. Next, Buffalo recorded the sixth lead change of the game with a 75-yard scoring drive that culminated in a one-yard touchdown pass by Allen to Bills TE **Tommy Sweeney**. 31-24, Bills.

In the fourth quarter, with help from a 20-yard reception by WR **A.J. Brown**, the Titans moved into field goal range and Bullock converted a 38-yard kick to make it 31-27, Bills. Later in the fourth quarter, the Titans took the lead and didn't relinquish it as Henry tallied his third rushing score of the day. A 13-yard touchdown put the Titans ahead, 34-31. Despite Buffalo

driving into the red zone with under a minute to play, the Tennessee defense halted their opponent with a late-game stand and a fourth-and-one stop to deny Buffalo a first down inside the Titans five-yard line. Tennessee won at home by a final score of 34-31.

SCORING						
	1	2	3	4	Final	
Buffalo	3	17	11	0	31	
Tennessee	0	17	7	10	34	
TEAM :	SCORING PL	.AY				TIME
Bills	T.Bass 24 yd.	Field Go	oal			1-6:07
Bills	T.Bass 28 yd.	Field Go	oal			2-11:36
Titans I	D.Henry 76 yo	d. run (R	Bullock k	ck)		2-11:20
Bills	S.Diggs 14 yo	2-7:54				
Titans I	R.Bullock 43	2-5:04				
Titans I	R.Tannehill 4	2-4:23				
Bills	C.Beasley 29	2-0:40				
Bills	T.Bass 52 yd.	3-10:49				
Titans I	D.Henry 3 yd.	3-4:23				
Bills	T.Sweeney 1	pass) 3-0:27				
Titans I	R.Bullock 38	/d. Field	Goal	•		4-9:45
Titans I	D.Henry 13 yo	d. run (R	Bullock k	ck)		4-3:05

Missed FGs: None Attendance: 69,419 Time of Game: 3:08

Weather: 65°, Clear, Wind N 0 mph

Referee: Clete Blakeman



TEAM STATISTICS

	Bills	Titans
TOTAL FIRST DOWNS	28	16
THIRD DOWN EFFICIENCY	7-13-53.8%	4-10-40.0%
FOURTH DOWN EFFICIENCY	0-1-0.0%	1-1-100.0%
TOTAL NET YARDS	417	362
Plays - Avg.	73-5.7	51-7.1
NET YARDS RUSHING	82	146
Rushes - Avg.	23-3.6	22-6.6
NET YARDS PASSING	335	216
Sacks - Yards Lost	3-18	0-0
PASS ATT-COMP-INT	47-35-1	29-18-1
PUNTS - Avg	2-46.5	2-53.5
Net Punting Average	46.5	50.5
PUNT RETURNS - Yards	2-6	1-0
KICKOFF RETURNS - Yards	3-77	7-132
INTERCEPTIONS - Yards	1-17	1-16
PENALTIES Number and Yards	8-60	7-91
FUMBLES Number and Lost	1-0	0-0
TOUCHDOWNS	3	4
EXTRA POINTS Made-Attempts	3-3	4-4
RED ZONE EFFICIENCY	2-5-40%	3-3-100%
GOAL TO GO EFFICIENCY	1-2-50%	1-1-100%
SAFETIES	0	0
GIVEAWAYS	1	1
TAKEAWAYS	1	1
TIME OF POSSESSION	32:50	27:10

BILLS STARTERS			TITANS	TITANS STARTERS				
OFFENSE	DEFENSI		OFFEN	SE	DEFE	NSE		
WR 14 S.Diggs	LDE 50	G.Rousseau	WR 80	C.Rogers	DL	96	D.Autry	
TE 88 D.Knox	DT 91	E.Oliver	TE 87	G.Swaim	NT	93	T.Tart	
LT 73 D.Dawkins	DT 98	S.Lotulelei	WR 11	A.Brown	DT	98	J.Simmons	
LG 76 J.Feliciano	RDE 55	J.Hughes	LT 77	T.Lewan	ILB	54	R.Evans	
C 60 M.Morse	MLB 49	T.Edmunds	LG 76	R.Saffold	OLB	58	H.Landry	
RG 75 D.Williams	LB 58	M.Milano	C 60	B.Jones	ILB	51	D.Long	
RT 79 S.Brown	NCB 24	T.Johnson	RG 64	N.Davis	CB	20	J.Jenkins	
WR 11 C.Beasley	CB 27	T.White	RT 72	D.Quessenberr	y S	31	K.Byard	
WR 1 E.Sanders	CB 39	L.Wallace	WR 2	J.Jones	СВ	3	C.Farley	
QB 17 J.Allen	S 21	J.Poyer	QB 17	R.Tannehill	CB	24	E.Molden	
RB 26 D.Singletary	S 23	M.Hyde	RB 22	D.Henry	S	37	A.Hooker	

BILLS	IND	IVIDU	AL ST	ATIS	TIC	S	
Rushing		Att	Yds	Avg		Lg	TD
D.Singletary		5	27	5.4		14	0
J.Allen		9	26	2.9		7	0
Z.Moss		8	24	3.0		7	0
I.McKenzie		1	5	5.0		5	0
Total		23	82	3.6		14	0
Passing	Att	Cmp	Yds	TD	Lg	IN	Rt
J.Allen	47	35	353	3	31	1	107.8
Total	47	35	353	3	31	1	107.8
Receiving		No	Yds	Avg		Lg	TD
S.Diggs		9	89	9.9		17	1
C.Beasley		7	88	12.6		29	1
E.Sanders		5	91	18.2		31	0
D.Singletary		5	16	3.2		6	0
D.Knox		3	25	8.3		11	0
G.Davis		2	25	12.5		20	0
Z.Moss		2	15	7.5		12	0
I.McKenzie		1	3	3.0		3	0
T.Sweeney		1	1	1.0		1	1
Total		35	353	10.1		31	3
Interceptions		No	Yds	Avg		Lq	TD
J. Poyer		1	17	17.0		17	
Total		1	17	17.0		17	0
		•	• • •			•••	,

Leading Tacklers (Press Box Totals)

T. Edmunds 10-8-2; T. Johnson 6-4-2; J. Poyer

Sacks: None FF: None FR: None

TITANS INDIVIDUAL STATISTICS

		•						
Rushing		Att		ds	Avg		Lg	TD
D.Henry		20	1	43	7.2		76	3
R.Tannehill		2		3	1.5		4	1
Total		22	1	46	6.6		76	4
Passing	Att	Cm	р	Yds	TD	Lg	IN	Rt
R.Tannehill	29	1	18	216	0	48	1	70.5
Total	29	1	18	216	0	48	1	70.5
Receiving		No	Υ	ds	Avg		Lg	TD
A.Brown		7		91	13.0		22	0
J.Jones		3		59	19.7		48	0
N.Westbrook-II	khine	3		27	9.0		14	0
D.Henry		2		13	6.5		9	0
A.Firkser		1		11	11.0		11	0
G.Swaim		1		8	8.0		8	0
C.Rogers		1		7	7.0		7	0
Total		18	2	16	12.0		48	0
Interceptions		No	Υ	ds	Avg		Lg	TD
K. Byard		1		16	16.0		16	0
Total		1		16	16.0		16	0

Leading Tacklers (Press Box Totals)

D. Long 14-9-5; A. Hooker 9-6-3; E. Molden 8-6-2

Sacks: H. Landry 2; J. Simmons 1

FF: A. Hooker 1 FR: None

TITANS-CHIEFS: GAME SUMMARY



Week 7: Titans 27, Chiefs 3 Sunday, Oct. 24, 2021 • 12:00 p.m. CT • Nissan Stadium



In Week 7 of the 2021 season, the Titans hosted the Chiefs and won by a score of 27-3. Tennessee's defense limited Kansas City to 334 total yards, including just 67 yards in the first half, and tallied four sacks and three takeaways in the victory. Offensively, the Titans converted eight-of-12 third down chances (66.7 percent) and possessed the ball for 36 minutes and 21 seconds.

Tennessee put together two touchdown drives in the first quarter to take an early 14-0 lead. On the opening drive, WRs **A.J. Brown** and **Julio Jones** caught first-down passes, and RB **Derrick Henry** added 20 total yards, before Henry took the direct snap and threw a five-yard touchdown pass to TE **MyCole Pruitt**. On the ensuing Kansas City possession, OLB **Bud Dupree** sacked Chiefs QB **Patrick Mahomes** on third down to force Kansas City to punt. Beginning the possession at their own three-yard line, Tennessee constructed a 97-yard scoring drive that included a 46-yard pass from QB **Ryan Tannehill** to Brown. Ultimately, Tannehill threw a 24-yard touchdown pass to Brown for a 14-0 Titans advantage.

In the second quarter, Tennessee extended the lead to 27-0 after scoring 13 points. The Titans took six minutes and 39 seconds off the clock with their first scoring drive that resulted in a 34-yard field goal by K Randy Bullock. On the first play of the following Chiefs possession, Mahomes' pass was broken up by LB David Long Jr. and intercepted by LB Rashaan Evans to give Tennessee possession at the Kansas City 46-yard line. Tennessee capitalized on the turnover with an eight-play scoring drive that included an 11-yard first-down rush by Henry and a 20-yard first-down catch by Jones. The possession was capped off with a two-yard rushing touchdown by Tannehill to make it 24-0, Titans.

On the Chiefs following possession, with under two minutes remaining in the half, Mahomes scrambled up the middle for 13 yards but S **Kevin Byard** flew in and forced him to fumble the football. S **Matthias Farley** recovered the ball to give the Titans pos-

session at the Tennessee 49-yard line. Bullock then converted a 51-yard field goal to give the Titans a 27-0 advantage heading into halftime.

In the third quarter, Kansas City put up their lone score of the day on a 51-yard drive that resulted in Chiefs K **Harrison Butker** converting a 42-yard field goal. The Tennessee defense did not allow Kansas City to score another point, as the Titans sealed their third consecutive victory with a 27-3 home win over the Chiefs.

	1	2	3	4	Final	
Kansas City	0	0	3	0	3	
Tennessee	14	13	0	0	27	

TEAM	SCORING PLAY	TIME	
Titans	M.Pruitt 5 yd. pass from D.Henry (R.Bullock kick)	1-10:50	
Titans	A.Brown 24 yd. pass from R.Tannehill (R.Bullock kick)	1-0:42	
Titans	R.Bullock 34 yd. Field Goal	2-8:07	
Titans	R.Tannehill 2 yd. run (R.Bullock kick)	2-2:48	
Titans	R.Bullock 51 yd. Field Goal	2-0:03	
Chiefs	H.Butker 42 yd. Field Goal	3-11:00	

Missed FGs: H. Butker 57WR Attendance: 69,484 Time of Game: 2:58

Weather: 70°, Cloudy, Wind N 12 mph

Referee: Brad Allen



TEAM STATISTICS

	Chiefs	Titans
TOTAL FIRST DOWNS	22	24
THIRD DOWN EFFICIENCY	4-11-36.4% 8	3-12-66.7%
FOURTH DOWN EFFICIENCY	2-3-66.7%	0-0-0.0%
TOTAL NET YARDS	334	369
Plays - Avg.	68-4.9	64-5.8
NET YARDS RUSHING	77	103
Rushes - Avg.	13-5.9	35-2.9
NET YARDS PASSING	257	266
Sacks - Yards Lost	4-31	1-9
PASS ATT-COMP-INT	51-31-1	28-22-1
PUNTS - Avg	2-46.5	2-47.0
Net Punting Average	46.5	47.0
PUNT RETURNS - Yards	0-0	0-0
KICKOFF RETURNS - Yards	0-0	1-17
INTERCEPTIONS - Yards	1-1	1-0
PENALTIES Number and Yards	9-77	6-31
FUMBLES Number and Lost	3-2	0-0
TOUCHDOWNS	0	3
EXTRA POINTS Made-Attempts	0-0	3-3
RED ZONE EFFICIENCY	0-3-0%	2-4-50%
GOAL TO GO EFFICIENCY	0-0-0%	2-2-100%
SAFETIES	0	0
GIVEAWAYS	4	1
TAKEAWAYS	1	4
TIME OF POSSESSION	23:39	36:21

CHIEFS STARTERS				TITANS STARTERS					
OFFENSE	DEFENS	SE	OFF	OFFENSE			DEFENSE		
WR 17 M.Hardman	LB 50) W.Gay	WR	2	J.Jones	DE	96	D.Autry	
WR 10 T.Hill	LDT 90) J.Reed	LT	71	K.Lamm	NT	93	T.Tart	
TE 87 T.Kelce	DT 95	C.Jones	LG	76	R.Saffold	DT	98	J.Simmons	
LT 57 O.Brown	RDT 91	D.Nnadi	С	60	B.Jones	ILB	54	R.Evans	
LG 62 J.Thuney	RDE 55	F.Clark	RG	64	N.Davis	OLB	58	H.Landry	
C 52 C.Humphrey	LB 54	N. Bolton	RT	72	D.Quessenberry	ILB	51	D.Long	
RG 65 T.Smith	LB 56	B.Niemann	TE	87	G.Swaim	CB	20	J.Jenkins	
RT 75 M.Remmers	RCB 38	B L.Sneed	WR	11	A.Brown	S	31	K.Byard	
WR 19 J.Gordon	LCB 27	R.Fenton	QB	17	R.Tannehill	CB	24	E.Molden	
QB 15 P.Mahomes	S 22	2 J.Thornhill	FB	41	K.Blasingame	CB	30	G.Mabin	
RB 31 Da.Williams	S 32	2 T.Mathieu	RB	22	D.Henry	S	29	D.Cruikshank	

CHIEFS	INDIVIDUAL	STATISTICS
--------	------------	-------------------

OTHE		51115	07 (L O	.,			
Rushing		Att	Yds	Avg		Lg	TD
P.Mahomes		6		5.8		13	0
Da.Williams		5	20	4.0		11	0
T.Hill		1	18	18.0		18	0
C.Henne		1	4	4.0		4	0
Total		13	77	5.9		18	0
_							_
Passing	Att	Cmp		TD	Lg	IN	Rt
P.Mahomes	35	20		0	25	1	62.3
C.Henne	16	11	82	0	17	0	80.7
Total	51	31	288	0	25	1	68.1
Receiving		No	Yds	Avg		Lg	TD
T.Kelce		7	65	9.3		24	0
T.Hill		6	49	8.2		17	0
B.Pringle		5	73	14.6		25	0
M.Hardman		4	28	7.0		9	0
Da.Williams		3	30	10.0		14	0
J.McKinnon		2	17	8.5		9	0
M.Kemp		1	8	8.0		8	0
D.Robinson		1	7	7.0		7	0
D.Gore		1	7	7.0		7	0
N.Gray		1	4	4.0		4	0
Total		31	288	9.3		25	0
Interceptions		No	Yds	Avg		Lg	TD
W. Gay		1	1	1.0		1	0
Total		1	1	1.0		1	Ŏ

Leading Tacklers (Press Box Totals)

N. Bolton 15-9-6; J. Thornhill 9-7-2; L. Sneed 7-5-2 **Sacks:** B. Niemann 1

FF: None FR: None

TITANS INDIVIDUAL STATISTICS

D.Henry		29	86	3.0		11	0
D.Evans		2	7	3.5		5	0
R.Tannehill		2	6	3.0		4	1
M.Johnson		1	5	5.0		5	0
L.Woodside		1	-1	-1.0		-1	0
Total		35	103	2.9		11	1
Passing	Att	Cmp	Yds	TD	Lg	IN	Rt
R.Tannehill	27	21	270	1	46	1	105.2
D.Henry	1	1	5	1	5	0	127.1
Total	28	22	275	2	46	1	116.5
Receiving		No	Yds	Avg		Lg	TD
A.Brown		8	133	16.6		46	1
J.Reynolds		3	23	7.7		11	0
J.Jones		2	38	19.0		20	0
M.Pruitt		2	27	13.5		22	1
D.Henry		2	16	8.0		13	0
D.Evans		2	11	5.5		6	0
J.McNichols		1	10	10.0		10	0
A.Firkser		1	9	9.0		9	0
G.Swaim		1	8	8.0		8	0
Total		22	275	12.5		46	2
Interceptions		No	Yds	Avg		Lg	TD
R. Evans		1	0	0.0		0	0
Total		1	0	0.0		0	0

Leading Tacklers (Press Box Totals)

D. Cruikshank 8-7-1; D. Long 8-6-2; E. Molden 8-6-2

Sacks: D. Autry 2; B. Dupree 1; H. Landry 1 FF: K. Byard 1; M. Farley 1; B. Dupree 1 FR: R. Evans 1; M. Farley 1

TITANS-COLTS: GAME SUMMARY



Week 8: Titans 34, Colts 31 (OT) Sunday, Oct. 31, 2021 • 1:00 p.m. ET • Lucas Oil Stadium



In Week 8 of the 2021 season, the Titans traveled to Indianapolis and beat the Colts in overtime by a score of 34-31. It marked Tennessee's fourth consecutive win, and a season sweep of Indianapolis for the third time since the formation of the AFC South in 2002.

Tennessee fell behind 14-0 in the first quarter. Colts QB Carson Wentz led his team on an 82-yard scoring drive that included a 37-yard reception by Colts RB Jonathan Taylor, as the drive culminated in a two-yard touchdown pass by Wentz to Colts WR Michael Pittman Jr. On the ensuing Titans possession, QB Ryan Tannehill was intercepted by Colts CB Kenny Moore II, who returned the ball 32 yards to the Tennessee seven-yard line. Wentz connected with Pittman Jr. again for a seven-yard touchdown and an early 14-0 Indianapolis lead.

After forcing a fourth-down stop, the Titans took over on downs at their own 40-yard line and constructed an 11-play scoring drive to get on the board. Tannehill contributed a 13-yard rush for a first down before connecting with TE **Geoff Swaim** for a six-yard touchdown to make it 14-7. Later in the first quarter with the Titans driving, Tannehill was intercepted by Colts DE **Tyquan Lewis**. However, Lewis fumbled on the return and the ball was recovered by TE **Anthony Firkser** to give the Titans possession. Tennessee capitalized as Tannehill quickly hit WR **A.J. Brown** for a 57-yard touchdown to knot the score, 14-14.

Indianapolis tacked on a 34-yard field goal before the end of the second quarter to take a 17-14 lead into halftime.

Tennessee opened up the second half with a 75-yard scoring drive. Brown caught four passes for 41 yards and three first downs to move the sticks, before Tannehill threw a five-yard touchdown pass to WR **Nick Westbrook-Ikhine**. Tennessee went ahead, 21-17. Later in the third quarter, Indianapolis took the lead back. With chain-moving help from a 41-yard defensive pass interference call, Wentz connected with Colts TE **Jack Doyle** for a five-yard score, 24-21 Indianapolis.

In the fourth quarter, Tennessee tied the game 24-24 as K **Randy Bullock** made a 46-yard field goal.

With a tie game and under two minutes left in regulation, P Brett Kern punted the ball and pinned Indianapolis at their own eight-yard line. On the first play of the drive, Wentz was pressured in the end zone by OLB Bud Dupree, and threw a pick six to CB Elijah Molden. The Titans took a 31-24 lead with a minute and a half remaining. However, Indianapolis moved down the field quickly with help from a defensive pass interference call that advanced the ball

42 yards. Ultimately, Taylor ran into the end zone on a one-yard rush to tie the game 31-31 and force overtime.

Indianapolis won the coin toss but both teams punted on their first possession. On the Colts' second drive, Wentz was intercepted by S **Kevin Byard** who returned the ball 14 yards to the Indianapolis 32-yard line. Tennessee advanced the ball to the 27-yard line, as Bullock converted a 44-yard game-winning field goal to give the Titans a 34-31 win in overtime.

SCORING							
		1	2	3	4	OT	Final
Tennesse	е	0	14	7	10	3	34
Indianapo	lis 1	4	3	7	7	0	31
TEAM	SCORIN	G PL	AY				TIME
Colts	M.Pittma	n 2 yo	d. pass fr	om C.We	entz (M.Ba	adgley kick) 1-8:41
Colts	M.Pittma	n 7 yo	d. pass fr	om C.We	entz (M.Ba	adgley kick	1-7:44
Titans	6 yd	pass fro	() 2-12:07				
Titans	A.Brown	57 yc	l. pass fr	om R.Tar	nehill (R.I	Bullock kic	k) 2-4:13
Colts	M.Badgle	ey 34	yd. Field	Goal			2-0:00
Titans	N.Westbro	ok-lkh	ine 5 yd. p	ass from	R.Tannehill	(R.Bullock k	ick) 3-7:42
Colts	J.Doyle 5	yd. p	oass fron	n C.Went	z (M.Badg	ley kick)	3-1:21
Titans	R.Bullock	46 y	d. Field	Goal			4-11:15
Titans	E.Molder	n 2 yď	. interce	otion retu	ırn (R.Bulle	ock kick)	4-1:26
Colts	J.Taylor 1	1 yd. i	run (M.B	adgley ki	ck)	-	4-0:22
Titans	R.Bullock	k 44 y	d. Field (Goal	•		5-4:03

Missed FGs: None Attendance: 59,175 Time of Game: 3:33

Weather: 56°, Sunny, Wind WSW 5 mph

Referee: Carl Cheffers



TEAM STATISTICS

	Titans	Colts
TOTAL FIRST DOWNS	18	24
THIRD DOWN EFFICIENCY	8-17-47.1%	7-16-43.8%
FOURTH DOWN EFFICIENCY	2-2-100.0%	2-3-66.7%
TOTAL NET YARDS	340	307
Plays - Avg.	68-5.0	72-4.3
NET YARDS RUSHING	93	83
Rushes - Avg.	31-3.0	20-4.2
NET YARDS PASSING	247	224
Sacks - Yards Lost	3-18	1-7
PASS ATT-COMP-INT	34-23-2	51-27-2
PUNTS - Avg.	4-47.0	4-45.5
Net Punting Average	40.3	40.3
PUNT RETURNS - Yards	2-21	2-27
KICKOFF RETURNS - Yards	0-0	3-76
INTERCEPTIONS - Yards	2-16	2-40
PENALTIES Number and Yards	11-161	9-75
FUMBLES Number and Lost	1-0	2-1
TOUCHDOWNS	4	4
EXTRA POINTS Made-Attempts	4-4	4-4
RED ZONE EFFICIENCY	2-2-100%	4-5-80%
GOAL TO GO EFFICIENCY	0-0-0%	4-4-100%
SAFETIES	0	0
GIVEAWAYS	2	3
TAKEAWAYS	3	2
TIME OF POSSESSION	34:59	30:58

TITANS	STARTERS				COL	TS S	STARTERS			
OFFENS	SE .	DEFE	ENSE		OFF	ENS	E	DEFE	NSE	:
WR 88	M.Johnson	DE	96	D.Autry	WR	11	M.Pittman	DE	51	K.Paye
LT 77	T.Lewan	NT	95	E.Ankou	TE	84	J.Doyle	DT	99	D.Buckner
LG 76	R.Saffold	DT	98	J.Simmons	LT	79	E.Fisher	NT	90	G.Stewart
C 60	B.Jones	ILB	51	D.Long	LG	56	Q.Nelson	DE	97	A.Muhammad
RG 64	N.Davis	ILB	56	M.Rice	С	78	R.Kelly	WLB	53	D.Leonard
RT 72	D.Quessenberr	y OLB	58	H.Landry	RG	62	C.Reed	MLB	58	B.Okereke
TE 85	M.Pruitt	CB	20	J.Jenkins	RT	72	B.Smith	CB	23	K.Moore
TE 87	G.Swaim	S	31	K.Byard	WR	14	Z.Pascal	CB	27	X.Rhodes
WR 11	A.Brown	S	37	A.Hooker	WR	13	T.Hilton	CB	26	R.Ya-Sin
QB 17	R.Tannehill	CB	30	G.Mabin	QB	2	C.Wentz	FS	42	A.Sendejo
RB 22	D.Henry	CB	24	E.Molden	RB	28	J.Taylor	SS	37	K.Willis

Rushing

J.Taylor

Interceptions

K.Moore

T.Lewis

Total

TITAN	S INI	DIVID	UAL S	TATIS	TIC	S	
Rushing		Att	Yds	Avg		Lq	TD
D.Henry		28	68	2.4		9	0
R.Tannehill		2	26	13.0		13	0
L.Woodside		1	-1	-1.0		-1	0
Total		31	93	3.0		13	0
Passing	Att	Cmp	Yds	TD	Lg	IN	Rt
R.Tannehill	33	23	265	3	57	2	98.7
A.Brown	1	0	0	0	0	0	39.6
Total	34	23	265	3	57	2	95.8
Receiving		No	Yds	Avg		Lq	TD
A.Brown		10	155	15.5		57	1
G.Swaim		4	23	5.8		7	1
J.McNichols		3	33	11.0		13	0
M.Pruitt		2	22	11.0		14	0
N.Westbrook-II	khine	2	16	8.0		11	1
M.Johnson		1	8	8.0		8	0
A.Firkser		1	8	8.0		8	0
Total		23	265	11.5		57	3
Interceptions		No	Yds	Avg		Lq	TD
K.Byard		1	14	14.0		14	0
E.Molden		i	2	2.0		2	1
Total		2	16	8.0		14	1
			-	,		-	-

Leading Tacklers (Press Box Totals) D. Long 9-6-3: M. Rice 7-5-2: H. Landry 5-4-1

D. Long 9-6-3; M. Rice 7-5-2; H. Landry 5-4-1; G. Mabin 5-4-1

Sacks: H. Landry 1 FF: H. Landry 1 FR: None

C.Wentz		3	11	3.7		6	0
N.Hines		1	2	2.0		2	0
Total		20	83	4.2		12	1
Passing	Att	Cmp	Yds	TD	Lg	IN	Rt
C.Wentz	51	27	231	3	38	2	68.3
Total	51	27	231	3	38	2	68.3
Receiving		No	Yds	Avg		Lq	TD
M.Pittman		10	86	8.6		38	2
Z.Pascal		5	43	8.6		11	0
N.Hines		4	22	5.5		9	0
J.Taylor		3	52	17.3		37	0
T.Hilton		2	16	8.0		10	0
J.Doyle		2	12	6.0		7	1
K.Granson		1	0	0.0		0	0
Total		27	231	8.6		38	3

COLTS INDIVIDUAL STATISTICS

16

Yds

70

Avg

44

Leading Tacklers (Press Box Totals)

B. Okereke 12-10-2; K. Moore 9-7-2; A. Sendejo 8-6-2

Yds

32

40 20.0

8 80

Ava

32.0

TD

0

0

8

32 0

Sacks: D. Buckner 1; T. Lewis 1; K. Turay 1
FF: A. Sendejo 1
FR: None

TITANS-RAMS: GAME SUMMARY



Week 9: Titans 28, Rams 16 Sunday, Nov. 7, 2021 • 5:20 p.m. PT • SoFi Stadium



In Week 9 of the 2021 season, the Titans traveled to Los Angeles for a Sunday Night Football matchup against the Rams and won by a score of 28-16. The win marked the team's fifth consecutive victory as Tennessee tallied five sacks and two takeaways in the

Los Angeles got on the board first in the opening stanza as QB Ryan Tannehill's pass was intercepted by Rams CB Jalen Ramsey to give Los Angeles possession at their own 35-yard line. Rams QB Matthew Stafford threw a first-down pass to Rams WR Cooper Kupp, and added a first down rush on the ground, before Rams K Matt Gay converted a 34-yard field goal for an early 3-0 lead.

Tennessee scored 21 points in the second quarter and never relinquished the lead. First, with Los Angeles backed up inside their own 10-yard line, Stafford was pressured in the end zone by DT Jeffery Simmons and subsequently threw an interception to LB David Long Jr. who returned the ball to the Rams two-yard line. Tannehill swiftly threw a two-yard touchdown pass to TE Geoff Swaim for a 7-3 lead. Then, on the first play of the ensuing Rams possession, Stafford threw a 24-yard pick six to S Kevin Byard to make it 14-3, Titans.

Later in the second quarter, the Titans constructed a 14-play scoring drive that saw first-down catches by WRs Julio Jones and Nick Westbrook-Ikhine, and a first-down scramble by Tannehill. Ultimately, Tannehill ran into the end zone for a one-yard touchdown on first-and-goal to increase the lead, 21-3.

In the third quarter, Los Angeles had a first down at the Tennessee four-yard line, but the Titans surrendered only a 22-yard field goal to make it 21-6. Later, OLB Harold Landry III and DE Denico Autry combined to deliver a third-down sack of Stafford to force Los Angeles to settle for a 54-yard field goal, 21-9.

In the fourth quarter, Tennessee extended the lead with a seven-play, 59-yard scoring drive that resulted in RB Adrian Peterson finding the end zone for a one-yard rushing score. The Titans took a 28-7 lead with three minutes remaining in regulation. The

Rams then scored their lone touchdown of the day, as a 14-play scoring drive resulted in a three-yard touchdown pass from Stafford to Rams RB Sony Michel. However, Tennessee preserved their lead and sealed a primetime road victory by a score of 28-

	1		<u> </u>	4	rınaı
Tennessee	0	21	0	7	28
Los Angeles	3	0	3	10	16

5

Missed FGs: None Attendance: 71.785 Time of Game: 3:08

Weather: 59°, Cloudy, Wind WSW 6 mph

Referee: Brad Rogers



TEAM STATISTICS

	Titans	Rams
TOTAL FIRST DOWNS	16	22
THIRD DOWN EFFICIENCY	4-12-33.3%	4-15-26.7%
FOURTH DOWN EFFICIENCY	2-2-100.0%	2-3-66.7%
TOTAL NET YARDS	194	347
Plays - Avg.	56-3.5	74-4.7
NET YARDS RUSHING	69	94
Rushes - Avg.	26-2.7	21-4.5
NET YARDS PASSING	125	253
Sacks - Yards Lost	3-18	5-41
PASS ATT-COMP-INT	27-19-1	48-31-2
PUNTS - Avg.	5-43.4	4-49.8
Net Punting Average	42.0	42.0
PUNT RETURNS - Yards	1-11	1-7
KICKOFF RETURNS - Yards	2-50	2-34
INTERCEPTIONS - Yards	2-30	1-6
PENALTIES Number and Yards	4-19	12-115
FUMBLES Number and Lost	0-0	0-0
TOUCHDOWNS	4	1
EXTRA POINTS Made-Attempts	4-4	1-1
RED ZONE EFFICIENCY	3-3-100%	1-3-33%
GOAL TO GO EFFICIENCY	3-3-100%	1-2-50%
SAFETIES	0	0
GIVEAWAYS	1	2
TAKEAWAYS	2	1
TIME OF POSSESSION	27:39	32:21

TITANS	STARTERS				RAN	IS S	TARTERS			
OFFENS	E	DEFE	NSE		OFF	ENS	E	DEFE	NSE	
WR 2	J.Jones	DE	96	D.Autry	WR	10	C.Kupp	DE	94	A.Robinson
TE 85	M.Pruitt	NT	93	T.Tart	WR	12	V.Jefferson	NT	91	G.Gaines
LT 68	B.Hart	DT	98	J.Simmons	LT	77	A.Whitworth	DT	99	A.Donald
LG 76	R.Saffold	ILB	55	J.Brown	LG	73	D.Edwards	OLB	52	T.Lewis
C 60	B.Jones	ILB	51	D.Long	С	55	B.Allen	OLB	54	L.Floyd
RG 62	A.Brewer	OLB	58	H.Landry	RG	63	A.Corbett	ILB	51	T.Reeder
RT 72	D.Quessenberr	уСВ	20	J.Jenkins	RT	79	R.Havenstein	ILB	50	E.Jones
TE 87	G.Swaim	CB	24	E.Molden	TE	89	T.Higbee	LCB	31	R.Rochell
WR 11	A.Brown	CB	35	C.Jackson	WR	2	R.Woods	RCB	5	J.Ramsey
QB 17	R.Tannehill	S	31	K.Byard	QB	9	M.Stafford	SS	4	J.Fuller
RB 8	A.Peterson	S	37	A.Hooker	RB	27	D.Henderson	FS	24	T.Rapp

TITANS INDIVIDUAL STATISTICS

Rushing		Att	Yds	Avg	Lg	TD
D.Foreman		5	29	5.8	<u></u>	0
J.McNichols		7	24	3.4	14	
A.Peterson		10	21	2.1	6	-
R.Tannehill		2	3	1.5	2	
L.Woodside		1	-1	-1.0	-1	0
M.Johnson		1	-7	-7.0	-7	
Total		26	69	2.7	14	-
iotai		20	03	2.1	17	_
Passing	Att	Cmp	Yds	TD	Lg IN	Rt
R.Tannehill	27	19	143	1	16 1	79.7
Total	27	19	143	1	16 1	79.7
Receiving		No	Yds	Avg	Lg	TD
A.Brown		5	42	8.4	16	0
J.Jones		4	35	8.8	13	0
G.Swaim		4	29	7.3	11	1
J.McNichols		3	11	3.7	9	0
N.Westbrook-I	khine	1	14	14.0	14	0
A.Firkser		1	7	7.0	7	0
A.Peterson		1	5	5.0	5	0
Total		19	143	7.5	16	1
Interceptions		No	Yds	Avg	Lg	TD
K.Byard		1	24	24.0	24	1
D.Long		1	6	6.0	6	0
Total		2	30	15.0	24	1

Leading Tacklers (Press Box Totals)

A. Hooker 12-8-4; E. Molden 8-6-2; J. Brown 7-7-0

Sacks: J. Simmons 3; D. Autry 1.5; H. Landry 0.5 FF: None

FR: None

RAMS INDIVIDUAL STATISTICS

Rushing	At	t '	Yds	Avg		Lg	TD
D.Henderson	1	1	55	5.0		14	0
S.Michel	7	7	20	2.9		8	0
M.Stafford	2	2	13	6.5		12	0
R.Woods		l	6	6.0		6	0
Total	2	I	94	4.5		14	0
Passing	Att C	mp	Yds	TD	Lg	IN	Rt
M.Stafford	48	31	294	1	26	2	71.0
Total	48	31	294	1	26	2	71.0
Receiving	No)	Yds	Avg		Lg	TD
C.Kupp	11	I	95	8.6		17	0
R.Woods	7	7	98	14.0		22	0
T.Higbee		5	51	10.2		26	0
V.Jefferson	3	3	41	13.7		20	0
D.Henderson	3	3	3	1.0		2	0
S.Michel	2	2	6	3.0		3	1
Total	3′	l	294	9.5		26	1
Interceptions	No		Yds	Avg		Lg	TD
J.Ramsey	•	•	6	6.0		6	0
Total	•	I	6	6.0		6	0

Leading Tacklers (Press Box Totals)

J. Fuller 7-3-4; A. Robinson 6-5-1; L. Floyd 5-3-2

Sacks: A. Donald 1; L. Floyd 1; G. Gaines 0.5; O. Okoronkwo 0.5 FF: None

FR: None

TITANS-SAINTS: GAME SUMMARY



Week 10: Titans 23, Saints 21 Sunday, Nov. 14, 2021 • 12:00 p.m. CT • Nissan Stadium



In Week 10 of the 2021 season, the Titans hosted the Saints and won by a score of 23-21. This marked Tennessee's sixth consecutive win, as they became the second team in NFL history to win five straight contests with each of the wins coming at the expense of a participant in the previous year's postseason.

The Titans got on the board in the first quarter with a 70-yard scoring drive that included a 50-yard pass from QB **Ryan Tannehill** to WR **Marcus Johnson**. K **Randy Bullock** converted a 28-yard field goal to give Tennessee an early 3-0 lead.

In the second quarter, New Orleans strung together a 75-yard scoring drive that incorporated a 46-yard pass from Saints QB **Trevor Siemian** to Saints WR **Deonte Harris** to move the chains. Ultimately, Siemian threw an 11-yard touchdown to Saints WR **Tre'Quan Smith**, but the extra point attempt failed as New Orleans took a 6-3 lead. On the ensuing Tennessee possession, Tannehill completed first-down-converting passes to TE **Geoff Swaim** and Johnson to extend the drive, before Bullock tied the score at 6-6 with a 36-yard field goal.

Later in the second quarter, Tennessee pulled ahead with a 56-yard scoring possession. WR **A.J. Brown** contributed a first-down catch and a first-down carry, which then allowed Tannehill to rush for a one-yard score. The Titans went ahead 13-6.

On New Orleans' opening kick return of the second half, LB **Dylan Cole** forced Harris to fumble the ball. FB **Tory Carter** recovered it to give Tennessee possession at the New Orleans 19-yard line. Johnson contributed a 10-yard catch, as Tannehill then connected with TE **MyCole Pruitt** for a two-yard touchdown. The Titans increased the lead, 20-6. Later in the third quarter, New Orleans scored their first of two touchdowns on the day as RB **Mark Ingram II** ran in a 13-yard score. However, Saints K **Brian Johnson** missed his second extra point of the day, as New Orleans made it a 20-12 contest.

In the fourth quarter, Tennessee tacked on another score on an 11-play possession that included a 39-yard screen pass from Tannehill to RB **D'Onta Foreman**. Bullock converted his third field goal of the day on a successful 36-yard kick, 23-12 Titans. On the following possesion, New Orleans responded with a field goal of their own. Siemian connected with Ingram for a 34-yard pass, as Johnson completed the drive with a 20-yard field goal to make it 23-15.

Later in the fourth quarter, New Orleans constructed a 71-play scoring drive that culmi-

nated in a 15-yard touchdown pass from Siemian to Saints WR **Marquez Callaway**. New Orleans attempted a two-point conversion, but a false start penalty forced the Saints to go for two from the seven-yard line. New Orleans' attempt was unsuccessful as LB **Jayon Brown** successfully defended the pass and Tennessee preserved a 23-21 victory.


SCORING						
	1	2	3	4	Final	
New Orleans	0	6	6	9	21	
Tennessee	3	10	7	3	23	

TEAM	SCORING PLAY	TIME	
Titans	R.Bullock 28 yd. Field Goal	1-0:52	
Saints	T.Smith 11 yd. pass from T.Siemian (kick failed, wl)	2-12:59	
Titans	R.Bullock 36 yd. Field Goal	2-7:44	
Titans	R.Tannehill 1 yd. run (R.Bullock kick)	2-1:38	
Titans	M.Pruitt 2 yd. pass from R.Tannehill (R.Bullock kick)	3-12:02	
Saints	M.Ingram 13 yd. run (kick failed, wl)	3-3:54	
Titans	R.Bullock 36 yd. Field Goal	4-10:01	
Saints	B.Johnson 20 yd. Field Goal	4-5:33	
Saints	M.Callaway 15 yd. pass from T.Siemian (pass failed)	4-1:16	

Missed FGs: None Attendance: 69,414 Time of Game: 3:02

Weather: 55°, Cloudy, Wind SW 12 mph

Referee: Jerome Boger



TEAM STATISTICS

	Saints	Titans
TOTAL FIRST DOWNS	22	17
THIRD DOWN EFFICIENCY	5-12-41.7% 3	3-12-25.0%
FOURTH DOWN EFFICIENCY	0-0-0.0%	0-0-0.0%
TOTAL NET YARDS	373	264
Plays - Avg.	61-6.1	58-4.6
NET YARDS RUSHING	86	66
Rushes - Avg.	21-4.1	29-2.3
NET YARDS PASSING	287	198
Sacks - Yards Lost	4-22	2-15
PASS ATT-COMP-INT	36-21-0	27-19-0
PUNTS - Avg.	5-40.4	5-41.0
Net Punting Average	34.6	40.2
PUNT RETURNS - Yards	1-4	1-9
KICKOFF RETURNS - Yards	6-127	3-54
INTERCEPTIONS - Yards	0-0	0-0
PENALTIES Number and Yards	9-65	8-49
FUMBLES Number and Lost	1-1	1-0
TOUCHDOWNS	3	2
EXTRA POINTS Made-Attempts	0-3	2-2
RED ZONE EFFICIENCY	3-4-75%	2-5-40%
GOAL TO GO EFFICIENCY	0-1-0%	2-3-67%
SAFETIES	0	0
GIVEAWAYS	1	0
TAKEAWAYS	0	1
TIME OF POSSESSION	28:33	31:27

SAINTS STAR			TITANS STARTERS						
OFFENSE	DEF	ENSE		OFF	ENS	E	DEFE	NSE	
WR 10 T.Sm	ith DE	92	M.Davenport	WR	11	A.Brown	DT	90	N.Jones
TE 82 A.Tra	utman DT	99	S.Tuttle	WR	15	N.Westbrook-Ikhine	DL	91	L.Murchison
LT 74 J.Hu	st DT	93	D.Onyemata	TE	85	M.Pruitt	DE	96	D.Autry
LG 76 C.Thi	ckmorton DE	94	C.Jordan	LT	77	T.Lewan	DT	98	J.Simmons
C 78 E.Mo	Coy LB	56	D.Davis	LG	76	R.Saffold	LB	55	J.Brown
RG 51 C.Ru	iz LB	55	K.Elliss	С	60	B.Jones	LB	56	M.Rice
RT 71 R.Ra	mczyk LB	20	P.Werner	RG	64	N.Davis	OLB	58	H.Landry
WR 1 M.Ca	llaway LCB	29	P.Adebo	RT	72	D.Quessenberry	CB	20	J.Jenkins
QB 15 T.Sie	mian SS	27	M.Jenkins	TE	87	G.Swaim	CB	26	K.Fulton
FB 40 A.Ar	nah FS	43	M.Williams	QB	17	R.Tannehill	S	31	K.Byard
RB 14 M.In	ram RCB	23	M.Lattimore	RB	7	D.Foreman	S	37	A.Hooker

CAINIT	~	DI) //D			T10		
SAINT	S IN	טועוט	UALS	SIAIIS	STIC	S	
Rushing		Att	Yds	Avg		Lg	TD
M.Ingram		14	47	3.4		13	1
T.Hill		3	23	7.7		10	0
D.Washington		2	8	4.0		4	0
D.Harris		1	6	6.0		6	0
T.Montgomery		1	2	2.0		2	0
Total		21	86	4.1		13	1
Passing	Att	Cmp	Yds	TD	Lg	IN	Rt
T.Siemian	34	19			46	0	104.8
T.Hill	2	2	2 11	0	8	0	89.6
Total	36	21	309	2	46	0	105.0
Receiving		No	Yds	Avg		Lg	TD
A.Trautman		5	32	6.4		8	0
M.Ingram		4	61	15.3		34	0
T.Smith		4	44	11.0		21	1
D.Harris		3	84	28.0		46	0
M.Callaway		2	37	18.5		22	1
J.Johnson		2	36	18.0		26	0
T.Hill		1	15	15.0		15	0
Total		21	309	14.7		46	2
Interceptions		No	Yds	Avg		Lg	TD

Leading Tacklers (Press Box Totals)

M. Lattimore 6-6-0; D. Davis 6-5-1; C. Jordan 5-5-0

Sacks: M. Davenport 2 FF: None

FR: None

None

TITANS INDIVIDUAL STATISTICS

Rushing	Att	Yds	Avg	Lg	TD
D.Foreman	11	30	2.7	6	0
A.Peterson	8	21	2.6	6	0
J.McNichols	4	7	1.8	4	0
A.Brown	1	7	7.0	7	0
R.Tannehill	5	1	0.2	2	1
Total	29	66	2.3	7	1

Passing	Att	Cmp	Yds	TD	Lg	IN	Rt
R.Tannehill	27	19	213	1	50	0	105.9
Total	27	19	213	1	50	0	105.9

Receiving	No	Yds	Avg	Lg	TD
M.Johnson	5	100	20.0	50	0
G.Swaim	4	26	6.5	16	0
D.Foreman	2	48	24.0	39	0
A.Brown	1	16	16.0	16	0
N.Westbrook-Ikhi	ne 1	10	10.0	10	0
C.Rogers	1	9	9.0	9	0
A.Firkser	1	2	2.0	2	0
M.Pruitt	1	2	2.0	2	1
J.McNichols	1	1	1.0	1	0
D.Fitzpatrick	1	0	0.0	0	0
A.Peterson	1	-1	-1.0	-1	0
Total	19	213	11.2	50	1

Leading Tacklers (Press Box Totals)

M. Rice 10-6-4; J. Brown 9-7-2; H. Landry 5-4-1

Yds Avg

Sacks: J. Simmons 2; N. Jones 1; H. Landry 1

FF: None FR: None

Interceptions

TITANS-TEXANS: GAME SUMMARY



Week 11: Titans 13, Texans 22 Sunday, Nov. 21, 2021 • 12:00 p.m. CT • Nissan Stadium



In Week 11 of the 2021 season, the Titans hosted the Texans for an AFC South Later in the fourth quarter. Houston tacked on a 37-yard field goal to increase the lead matchup. Despite limiting Houston's offense to just 190 yards, including 107 net passing yards, the Titans fell to the Texans at home by a score of 22-13.

Houston built a 12-0 lead in the first half of the game. In the first quarter, Texans QB Tyrod Taylor engineered a 14-play scoring drive that included receptions by five different Houston players. Ultimately, the drive culminated in a 43-yard field goal by Texans K Ka'imi Fairbairn for an early 3-0 lead. On the ensuing Tennessee possession, QB Ryan Tannehill was intercepted at the Houston 12-yard line by Texans LB Kamu Grugier-Hill, who returned the ball 82 yards to the Tennessee six-yard line. The Texans capitalized and tacked on a 24-yard field goal to double their lead, 6-0.

In the second quarter, Houston constructed a nine-play scoring drive that began at their own 24-yard line. Taylor guided the Texans into the red zone before he ran in a seven-yard touchdown. However, the extra point attempt failed, as Houston took a 12-0 lead.

In the third quarter, the Titans defense forced Houston to punt on their opening possession. However, WR Chester Rogers muffed the punt, and the Texans recovered the ball at the Tennessee five-yard line. Houston capitalized on the turnover as Taylor added his second rushing score of the day on a five-yard touchdown carry. The Texans extended the lead, 19-0.

The Titans got on the board later in the third quarter as Tannehill guided the Titans on a 13-play, 78-yard possession. WR A.J. Brown, WR Nick Westbrook-Ikhine, and RB Dontrell Hilliard all contributed first-down catches before Tannehill connected with WR Dez Fitzpatrick for an 18-yard touchdown strike. However, the extra point attempt was no good. 19-6 Texans

In the fourth quarter, with the Titans facing a first-and-goal at the Houston sevenyard line, Tannehill threw a four-yard pass to Hilliard who fumbled the ball. However, TE Anthony Firkser recovered it in the end zone for a score to make it 19-13, Houston.

to 22-13 and put the game out of reach for Tennessee. The Titans ran out of time to mount a comeback and fell to the Texans at home.

SCORING					
	1	2	3	4	Final
Houston	3	9	7	3	22
Tennessee	0	0	6	7	13

TEAM	SCORING PLAY	TIME
Texans	K.Fairbairn 43 yd. Field Goal	1-4:04
Texans	K.Fairbairn 24 yd. Field Goal	2-13:35
Texans	T.Taylor 7 yd. run (kick failed, wl)	2-7:43
Texans	T.Taylor 5 yd. run (K.Fairbairn kick)	3-7:00
Titans	D.Fitzpatrick 18 yd. pass from R.Tannehill (kick failed, wl)	3-2:24
Titans	A.Firkser fumble recovery in end zone (R.Bullock kick)	4-7:47
Texans	K.Fairbairn 37 yd. Field Goal	4-3:26

Missed FGs: None Attendance: 67,395 Time of Game: 3:06

Weather: 56°, Cloudy, Wind N 10 mph

Referee: Tony Corrente



TEAM STATISTICS

	Texans	Titans
TOTAL FIRST DOWNS	15	26
THIRD DOWN EFFICIENCY	6-17-35.3%	6-15-40.0%
FOURTH DOWN EFFICIENCY	1-1-100.0%	2-4-50.0%
TOTAL NET YARDS	190	420
Plays - Avg.	62-3.1	79-5.3
NET YARDS RUSHING	83	103
Rushes - Avg.	38-2.2	25-4.1
NET YARDS PASSING	107	317
Sacks - Yards Lost	0-0	2-6
PASS ATT-COMP-INT	24-14-0	52-35-4
PUNTS - Avg.	7-43.9	2-40.0
Net Punting Average	41.0	35.0
PUNT RETURNS - Yards	1-10	4-20
KICKOFF RETURNS - Yards	1-17	5-88
INTERCEPTIONS - Yards	4-129	0-0
PENALTIES Number and Yards	7-50	5-52
FUMBLES Number and Lost	1-0	4-1
TOUCHDOWNS	2	2
EXTRA POINTS Made-Attempts	1-2	1-2
RED ZONE EFFICIENCY	2-4-50%	2-3-67%
GOAL TO GO EFFICIENCY	2-3-67%	1-1-100%
SAFETIES	0	0
GIVEAWAYS	0	5
TAKEAWAYS	5	0
TIME OF POSSESSION	29:38	30:22

TEXANS STARTERS	TITANS STARTERS						
OFFENSE	DEFENS	E	OFFEN	SE	DEFE	ENSE	
WR 18 C.Conley	DL 55	D.Walker	WR 88	M.Johnson	DT	93	T.Tart
TE 85 P.Brown	DE 54	J.Martin	LT 77	T.Lewan	DL	91	L.Murchison
LT 72 G.Christian	DT 91	R.Lopez	LG 76	R.Saffold	DE	96	D.Autry
LG 71 T.Howard	DT 97	M.Collins	C 60	B.Jones	DT	98	J.Simmons
C 79 J.Morrissey	SLB 41	Z.Cunningham	RG 62	A.Brewer	LB	55	J.Brown
RG 64 J.McCray	LB 43	N.Hewitt	RT 72	D.Quessenber	y LB	56	M.Rice
RT 67 C.Heck	WLB 51	K.Grugier-Hill	TE 85	M.Pruitt	OLB	58	H.Landry
WR 13 B.Cooks	CB 25	D.King	WR 11	A.Brown	CB	26	K.Fulton
TE 9 B.Jordan	CB 39	T.Mitchell	QB 17	R.Tannehill	S	31	K.Byard
QB 5 T.Taylor	S 23	E.Murray	FB 44	T.Carter	S	37	A.Hooker
RB 31 D.Johnson	S 20	Ju.Reid	RB 8	A.Peterson	CB	35	C.Jackson

Rushing A.Peterson

D.Hilliard

TEXANS INDIVIDUAL STATISTICS									
Rushing		Att	Yds	Avg		Lg	TD		
R.Burkhead		18	40	2.2		9	0		
T.Taylor		6	28	4.7		7	2		
D.Johnson		13	18	1.4		5	0		
P.Lindsay		1	-3	-3.0		-3	0		
Total		38	83	2.2		9	2		
Passing	Att	Cmp	Yds	TD	Lq	IN	Rt		
T.Taylor	24	14			13	0			
Total	24	14		-	13	0			
Iotai	24	14	107	U	13	U	09.3		
Receiving	- 1	No	Yds	Avg		Lg	TD		
C.Conley		4	37	9.3		13	0		
D.Johnson		3	16	5.3		8	0		
B.Cooks		2	18	9.0		10	0		
P.Brown		2	10	5.0		8	0		
C.Moore		1	10	10.0		10	0		
N.Collins		1	9	9.0		9	0		
B.Jordan		1	7	7.0		7	0		
Total		14	107	7.6		13	0		
Interceptions		No	Yds	Ava		Lq	TD		
D.King		2	25	12.5		25	0		
K.Grugier-Hill		1	82	82.0		82	0		
T.Mitchell		1	22	22.0		22	0		
Total		4	129	32.3		82	Ö		
		_	_	_					

Leading Tacklers (Press Box Totals)

K. Grugier-Hill 12-6-6; Z. Cunningham 11-6-5; E. Murray 11-6-5

Sacks: R. Blacklock 1; J. Martin 1 FF: Z. Cunningham 1; J. Martin 1 FR: None

TITANS INDIVIDUAL STATISTICS

40

35

5.0

16 0

16

Lg TD

D.Foreman		7	25	3.6		9	0
R.Tannehill		2	3	1.5		3	0
Total		25	103	4.1		16	0
Passing	Att	Cmp	Yds	TD	Lg	IN	Rt
R.Tannehill	52	35	323	1	46	4	58.4
Total	52	35	323	1	46	4	58.4
Receiving		No	Yds	Avg		Lg	TD
D.Hilliard		8	47	5.9		10	0
N.Westbrook-II	khine	e 7	107	15.3		46	0
A.Brown		5	48	9.6		11	0
A.Firkser		5	26	5.2		7	0
C.Rogers		4	41	10.3		12	0
D.Fitzpatrick		3	35	11.7		18	1
A.Peterson		2	4	2.0		5	0
D.Foreman		1	15	15.0		15	0
Total		35	323	9.2		46	1

Leading Tacklers (Press Box Totals)

No

Yds Avg

J. Brown 14-6-8; M. Rice 7-3-4; K. Byard 7-3-4

Sacks: None FF: None FR: None

Interceptions

TITANS-PATRIOTS: GAME SUMMARY



Week 12: Titans 13, Patriots 36 Sunday, Nov. 28, 2021 • 1:00 p.m. ET • Gillette Stadium



In Week 12 of the 2021 season, the Titans traveled to New England to face the Patriots. Despite Tennessee racking up 270 rushing yards, marking the organization's 10th-highest rushing yardage total in franchise history, and the Titans defense limiting New England to two touchdowns on five total trips inside the red zone, Tennessee fell on the road to the Patriots by a score of 36-13.

New England got on the board in the first quarter on a nine-play scoring drive that began at the Titans' 37-yard line. Patriots QB **Mac Jones** connected with Patriots WR **Kendrick Bourne** for a four-yard touchdown and an early 7-0 lead.

In the second quarter, Tennessee constructed a 14-play scoring drive that included first-down receptions by TE **MyCole Pruitt**, WR **Cody Hollister**, and two first-down scrambles by QB **Ryan Tannehill**. Ultimately, Tannehill found WR **Nick Westbrook-lkhine** for a one-yard touchdown, but the extra point attempt was no good, 7-6 New England.

Later in the second quarter, Patriots K **Nick Folk** converted field goals of 22, 37, and 44 yards to make it a 16-6 game. However, Tennessee responded just before the end of the first half, as RB **Dontrell Hilliard** took a third-down handoff and raced 68 yards into the end zone for a touchdown. Tennessee cut the lead to 16-13 heading into halftime.

In the third quarter, New England tacked on 10 points to increase the lead. First, Folk converted a 28-yard field goal attempt for a 19-13 game. Next, Jones connected with Bourne for a 41-yard touchdown pass and his second score of the day to make it 26-13.

In the fourth quarter, the Patriots added another 10 points to put the game out of reach for Tennessee. Folk converted a 52-yard field goal to increase the lead to 29-13. Next, Tennessee turned the ball over on downs at their own 21-yard line with five and a half minutes remaining in regulation. Patriots RB **Damien Harris** rushed for seven yards, and then ran for a 14-yard touchdown, as New England sealed a 36-13 victory.

SCORING						
	1	2	3	4	Final	
Tennessee	0	13	0	0	13	
New England	7	9	10	10	36	

TEAM	SCORING PLAY	TIME	
Patriots	K.Bourne 4 yd. pass from M.Jones (N.Folk kick)	1-7:37	
Titans	N.Westbrook-Ikhine 1 yd. pass from R.Tannehill (kick failed, hru)	2-14:28	
Patriots	N.Folk 22 yd. Field Goal	2-9:50	
Patriots	N.Folk 37 yd. Field Goal	2-3:04	
Patriots	N.Folk 44 yd. Field Goal	2-0:58	
Titans	D.Hilliard 68 yd. run (R.Bullock kick)	2-0:37	
Patriots	N.Folk 28 yd. Field Goal	3-11:13	
Patriots	K.Bourne 41 yd. pass from M.Jones (N.Folk kick)	3-5:01	
Patriots	N.Folk 52 yd. Field Goal	4-6:09	
Patriots	D.Harris 14 yd. run (N.Folk kick)	4-4:38	

Missed FGs: R. Bullock 44RU; N. Folk 53WR

Attendance: 65,878 Time of Game: 2:57

Weather: 37°, Cloudy, Wind WSW 7 mph

Referee: Alex Kemp



TEAM STATISTICS

	Titans	Patriots
TOTAL FIRST DOWNS	18	23
THIRD DOWN EFFICIENCY	5-11-45.5% 4	I-10-40.0%
FOURTH DOWN EFFICIENCY	1-3-33.3%	0-0-0.0%
TOTAL NET YARDS	355	394
Plays - Avg.	62-5.7	58-6.8
NET YARDS RUSHING	270	105
Rushes - Avg.	39-6.9	24-4.4
NET YARDS PASSING	85	289
Sacks - Yards Lost	2-8	2-21
PASS ATT-COMP-INT	21-11-1	32-23-0
PUNTS - Avg.	2-47.5	1-48.0
Net Punting Average	36.0	48.0
PUNT RETURNS - Yards	0-0	2-23
KICKOFF RETURNS - Yards	4-88	3-84
INTERCEPTIONS - Yards	0-0	1-0
PENALTIES Number and Yards	5-50	4-35
FUMBLES Number and Lost	5-3	0-0
TOUCHDOWNS	2	3
EXTRA POINTS Made-Attempts	1-2	3-3
RED ZONE EFFICIENCY	1-2-50%	2-5-40%
GOAL TO GO EFFICIENCY	1-2-50%	1-2-50%
SAFETIES	0	0
GIVEAWAYS	4	0
TAKEAWAYS	0	4
TIME OF POSSESSION	31:02	28:58

TITANS ST	ARTERS				PATRIOTS STARTERS					
OFFENSE	I	DEFE	NSE		OFFENSE			DEFENSE		
TE 87 G	.Swaim I	DE	96	D.Autry	WR	16	J.Meyers	DL	92	D.Godchaux
LT 77 T.	Lewan I	DT	95	K.Peko	TE	81	J.Smith	LE	98	Ca. Davis
LG 76 R	.Saffold I	DT	98	J.Simmons	LT	76	I.Wynn	RE	93	L.Guy
C 60 B	.Jones (OLB	58	H.Landry	LG	67	T.Karras	LB	9	M.Judon
RG 62 A	.Brewer I	LB	55	J.Brown	С	60	D.Andrews	LB	54	D.Hightower
RT 72 D.	Quessenberry I	LB	56	M.Rice	RG	69	S.Mason	LB	8	J.Bentley
WR 15 N.	Westbrook-Ikhine	CB .	26	K.Fulton	RT	77	T.Brown	LB	53	K.Van Noy
WR 16 C	.Hollister (CB :	24	E.Molden	WR	15	N.Agholor	LCB	27	J.Jackson
QB 17 R	.Tannehill (CB .	20	J.Jenkins	WR	84	K.Bourne	RCB	2	J.Mills
FB 44 T.	Carter	S	31	K.Byard	QB	10	M.Jones	S	23	K.Dugger
RB 40 D	.Hilliard	S	37	A.Hooker	RB	37	D.Harris	S	32	D.McCourty

112 10 211111										
TITANS INDIVIDUAL STATISTICS										
Rushing		Att	Yds	Avg		Lg	TD			
D.Hilliard		12	131	10.9		68	1			
D.Foreman		19	109	5.7		30	0			
R.Tannehill		5	24	4.8		11	0			
K.Blasingame		3	6	2.0		3	0			
Total		39	270	6.9		68	1			
Passing	Att	Cmp	Yds	TD	Lg	IN	Rt			
R.Tannehill	21	11		1	24	1	60.2			
Total	21	11	93	1	24	1	60.2			
Receiving		No	Yds	Avg		Lg	TD			
N.Westbrook-Ikhi	ine	2	25	12.5		24	1			
C.Hollister		2	22	11.0		14	0			
D.Fitzpatrick		1	14	14.0		14	0			
M.Pruitt		1	10	10.0		10	0			
G.Swaim		1	8	8.0		8	0			
A.Firkser		1	7	7.0		7	0			
D.Foreman		1	3	3.0		3	0			
C.Rogers		1	2	2.0		2	0			
D.Hilliard		1	2	2.0		2	0			
Total		11	93	8.5		24	1			
Interceptions		No	Yds	Avg		Lg	TD			
None										
Leading Tackl	ers	(Press	s Box ⁻	Fotals	s)					

Leading Tacklers (Press Box Totals)

FR: None

K. Byard 12-9-3; J. Brown 8-5-3; J. Simmons 6-4-2

Sacks: K. Byard 1; N. Jones 0.5; D. Roberson 0.5 **FF:** None

PATRIOTS INDIVIDUAL STATISTICS

Rushing		4tt	Yds	Avg		Lg	TD
R.Stevenson		9	46	5.1		19	0
D.Harris		11	40	3.6		14	1
M.Jones		2	11	5.5		7	0
J.Smith		1	9	9.0		9	0
B.Hoyer		1	-1	-1.0		-1	0
Total		24	105	4.4		19	1
Passing	Att	Cmp	Yds	TD	Lg	IN	Rt
M.Jones	32	23	310	2	41	01	23.2
Total	32	23	310	2	41	01	23.2
Receiving	- 1	No	Yds	Avg		Lg	TD
J.Meyers		5	98	19.6		38	0
K.Bourne		5	61	12.2		41	2
B.Bolden		4	54	13.5		21	0
J.Smith		3	49	16.3		20	0
N.Agholor		3	20	6.7		10	0
H.Henry		2	16	8.0		9	0
D.Harris		1	12	12.0		12	0
Total		23	310	13.5		41	2

Interceptions	No	Yds	Avg	Lg	TD
J.Jackson	1	0	0.0	0	0
Total	1	0	0.0	0	0

Leading Tacklers (Press Box Totals)

J. Bentley 10-5-5; K. Dugger 8-5-3; D. Godchaux 7-6-1

Sacks: J. Bentley 1; M. Judon 1

FF: J. Bentley 2; D. Godchaux 1; K. Van Noy 1; J.

Jackson 1

FR: K. Dugger 1; J. Mills 1; J. Tavai 1

TITANS-JAGUARS: GAME SUMMARY



Week 14: Titans 20, Jaguars 0 Sunday, Dec. 12, 2021 • 12:00 p.m. CT • Nissan Stadium



In Week 14 of the 2021 season, the Titans hosted the Jaguars and recorded the 17th shutout in franchise history after securing a 20-0 victory. Tennessee's defense recorded four interceptions, limited Jacksonville to just nine first downs, and held their opponent to eight rushing yards. With the team's ninth win of 2021, the Titans secured a winning record for the sixth consecutive season.

Tennessee got on the board on their opening possession with a 10-play, 74-yard scoring drive. RB D'Onta Foreman, WR Cody Hollister and QB Ryan Tannehill all contributed first-down plays, as the possession culminated in a five-yard rushing score by Foreman. The Titans took an early 7-0 lead.

In the second quarter, Tennessee constructed a 15-play scoring drive. TE Anthony Firkser contributed two first-down receptions, WR Julio Jones added a 12-yard catch, and Foreman accounted for five carries for 22 yards to move the chains. Ultimately, K Randy Bullock converted a 44-yard field goal for a 10-0 Titans lead.

In the third stanza, Tennessee increased it's lead with an 11-play possession. TE Geoff Swaim contributed a 24-yard catch to move the Titans down the field before Tannehill ran into the end zone on a five-yard touchdown carry. Tennessee went ahead,

In the fourth quarter, with under four minutes remaining in regulation, Jaguars QB Trevor Lawrence's pass was intercepted by CB Buster Skrine and returned it 17 yards to the Jacksonville 14-yard line. Tennessee's offense took over in the red zone, and Bullock converted his second field goal of the day on a 29-yard kick. The Titans went ahead 20-0, and sealed a home shutout victory.

SCORING						
	1	2	3	4	Final	
Jacksonville	0	0	0	0	0	
Tennessee	7	3	7	3	20	

l	TEAM	SCORING PLAY	TIME
•	Titans	D.Foreman 5 yd. run (R.Bullock kick)	1-10:03
	Titans	R.Bullock 44 yd. Field Goal	2-3:10
7	Titans	R.Tannehill 5 yd. run (R.Bullock kick)	3-2:51
,	Titans	R.Bullock 29 yd. Field Goal	4-2:20

Missed FGs: R. Bullock 47WR Attendance: 67,808

Time of Game: 2:56

Weather: 44°, Sunny, Wind E 4 mph

Referee: Bill Vinovich



TEAM STATISTICS

	Jaguars	Titans
TOTAL FIRST DOWNS	9	22
THIRD DOWN EFFICIENCY	5-13-38.5% 6	6-15-40.0%
FOURTH DOWN EFFICIENCY	1-2-50.0%	0-0-0.0%
TOTAL NET YARDS	192	263
Plays - Avg.	51-3.8	69-3.8
NET YARDS RUSHING	8	102
Rushes - Avg.	8-1.0	34-3.0
NET YARDS PASSING	184	161
Sacks - Yards Lost	3-37	4-30
PASS ATT-COMP-INT	40-24-4	31-20-0
PUNTS - Avg.	5-45.0	5-38.4
Net Punting Average	42.4	38.4
PUNT RETURNS - Yards	0-0	3-13
KICKOFF RETURNS - Yards	1-16	1-25
INTERCEPTIONS - Yards	0-0	4-20
PENALTIES Number and Yards	9-79	2-15
FUMBLES Number and Lost	0-0	1-0
TOUCHDOWNS	0	2
EXTRA POINTS Made-Attempts	0-0	2-2
RED ZONE EFFICIENCY	0-0-0%	2-3-67%
GOAL TO GO EFFICIENCY	0-0-0%	2-2-100%
SAFETIES	0	0
GIVEAWAYS	4	0
TAKEAWAYS	0	4
TIME OF POSSESSION	23:03	36:57

JAGU	JAGUARS STARTERS						TITANS STARTERS					
OFFE	OFFENSE			DEFENSE			OFFENSE			DEFENSE		
WR 1	10	L.Shenault	DE	95	R.Robertson-Harris	WR	15	N.Westbrook-Ikhine	DE	96	D.Autry	
WR 7	7	T.Austin	DL	91	D.Smoot	TE	87	G.Swaim	DT	90	N.Jones	
TE 8	80	J.O'Shaughnessy	DT	90	M.Brown	LT	77	T.Lewan	DT	98	J.Simmons	
LT 7	74	C.Robinson	OLB	41	J.Allen	LG	76	R.Saffold	OLB	58	H.Landry	
LG 6	86	A.Norwell	ILB	54	D.Wilson	С	60	B.Jones	LB	55	J.Brown	
C 6	69	T.Shatley	ILB	44	M.Jack	RG	64	N.Davis	LB	54	R.Evans	
RG 7	78	B.Bartch	CB	26	S.Griffin	RT	72	D.Quessenberry	CB	26	K.Fulton	
RT 7	75	J.Taylor	CB	32	T.Campbell	WR	2	J.Jones	CB	24	E.Molden	
WR 1	11	M.Jones	S	2	R.Jenkins	QB	17	R.Tannehill	CB	38	B.Skrine	
QB 1	16	T.Lawrence	S	5	R.Ford	RB	7	D.Foreman	S	31	K.Byard	
RB 2	25	J.Robinson	S	42	A.Wingard	RB	40	D.Hilliard	S	37	A.Hooker	

Rushing J.Robinson C.Hyde T.Lawrence		6 1 1	Yds 4 2 2	0.7 2.0 2.0		Lg 5 2 2	0 0 0
Total		8	8	1.0		5	0
Passing	Att	Cmp		TD	Lg	IN	Rt
T.Lawrence	40	24		0	41		35.5
Total	40	24	221	0	41	4	35.5
Receiving M.Jones		No 6	Yds 70	Avg 11.7		Lg 31 41	TD
L.Treadwell L.Shenault		4 4	68 34	17.0 8.5		14	0
J.O'Shaughnes	ssy	4	21	5.3		7	0
T.Austin		3	17	5.7		7	0
D.Ogunbowale		2	5	2.5		3	0
C.Hyde		1	6	6.0		6	0
Total		24	221	9.2		41	0
Interceptions None		No	Yds	Avg		Lg	TD

Leading Tacklers (Press Box Totals)

FR: None

D. Wilson 10-6-4; M. Jack 10-6-4; A. Wingard

Sacks: D. Wilson 1; R. Robertson-Harris 1; D. Smoot 1; J. Ward 1 FF: None

TITANS INDIVIDUAL STATISTICS

Rushing		Att	Yds	Avg		Lg	TD
D.Foreman		13	47	3.6		8	1
R.Tannehill		4	29	7.3		17	1
J.McNichols		8	16	2.0		12	0
D.Hilliard		6	13	2.2		4	0
L.Woodside		3	-3	-1.0		-1	0
Total		34	102	3.0		17	2
Passing /	٩tt	Cmp	Yds	TD	Lg	IN	Rt
R.Tannehill	31	20	191	0	24	0	81.5
Total	31	20	191	0	24	0	81.5
Receiving		No	Yds	Avg		Lg	TD
A.Firkser		4	34	8.5		11	0
J.Jones		4	33	8.3		16	0
G.Swaim		3	45	15.0		24	0
N.Westbrook-lkh	nine		31	10.3		15	0
D.Foreman		2	15	7.5		11	0
C.Rogers		1	13	13.0		13	0
R.McMath		1	9	9.0		9	0
C.Hollister		1	6	6.0		6	0
M.Pruitt		1	5	5.0		5	0
Total		20	191	9.6		24	0
Interceptions		No	Yds	Avg		Lg	TD
B.Skrine		1	17	17.0		17	0
J.Brown		1	2	2.0		2	0
R.Evans		1	1	1.0		1	0
K.Fulton		1	0	0.0		0	0

Leading Tacklers (Press Box Totals)

R. Evans 6-1-5; K. Byard 5-2-3; E. Molden 5-2-3

Sacks: D. Autry 1; H. Landry 1; D. Roberson 1

FF: None FR: None

TITANS-STEELERS: GAME SUMMARY



Week 15: Titans 13, Steelers 19 Sunday, Dec. 19, 2021 • 1:00 p.m. ET • Heinz Field



In Week 15 of the 2021 season, the Titans traveled to Pittsburgh and lost by a score of 19-13. Despite limiting the Steelers' offense to just 168 total yards and 12 first downs, Tennessee was unable to win the contest.

Tennessee built a 10-0 first quarter lead with two scoring drives. First, WR Chester Rogers returned a punt 55 yards, and after an additional 10-yard penalty the Titans began with field possession at the Pittsburgh 25-yard line. RB Jeremy McNichols contributed an 11-yard catch as QB Ryan Tannehill ultimately ran in a one-yard touchdown for a 7-0 lead. On the next offensive series, Tennessee began the drive at their own 47-yard line. First-down contributions from WR Nick Westbrook-Ikhine, RB D'Onta Foreman, and from Tannehill allowed K Randy Bullock to convert a 26-yard field goal as the Titans took a 10-0 lead.

In the second quarter, Pittsburgh got on the board after capitalizing on a Titans turnover. Tannehill connected on a pass with TE **Anthony Firkser**, but Steelers CB **Arthur Maulet** forced a fumble and the ball was recovered by Steelers S **Minkah Fitzpatrick**. Pittsburgh took over at the Tennessee 36-yard line, and ultimately converted a 36-yard field goal to make it 10-3.

On the ensuing Titans possession, Tennessee constructed a season-high 19-play scoring drive that consumed over 10 minutes of clock. Foreman racked up 36 scrimmage yards, while WR **Cody Hollister**, McNichols, and Firkser all contributed first-down catches. The drive culminated in a 32-yard field goal, as Tennessee went ahead, 13-3.

Pittsburgh scored 16 points in the second half of the contest to pull ahead of the Titans. In the third quarter, Steelers QB **Ben Roethlisberger** engineered a 63-yard scoring drive. Facing a third-and-goal at the Tennessee one-yard line, Roethlisberger rushed the ball into the end zone to inch the score closer, 13-10 Tennessee. Later in the third quarter, Pittsburgh tied the score after capitalizing on another Titans turnover. WR **Racey McMath** caught a pass from Tannehill, but Steelers CB **Cameron Sutton** forced a fumble which was recovered by Steelers **CB Joe Haden**. Pittsburgh took possession of the ball at the Tennessee 41-yard line, as Steelers K **Chris Boswell** converted a 28-yard field goal to knot the score, 13-13.

On the ensuing Titans possession, Tannehill's pass was intercepted by Schobert and

returned 24 yards to the Tennessee 31-yard line. However, the Titans defense forced Pittsburgh to settle for a field goal, with help from a third-down sack by DL **Denico Autry**. The Steelers converted a 46-yard kick to take the lead, 16-13.

Later in the fourth quarter, trailing by three points, Tannehill fumbled the ball on the quarterback-center exchange and it was recovered by Steelers LB **T.J. Watt** at the Tennessee 35-yard line. Boswell connected on a 48-yard field goal to put Pittsburgh ahead, 19-13. Despite late-game efforts to mount a comeback, Tennessee was unable to do so and fell to the Steelers on the road.

SCORING						
	1	2	3	4	Final	
Tennessee	10	3	0	0	13	
Pittsburgh	0	3	7	9	19	

IEAW	SCORING PLAT	I IIVI 🗀
Titans	R.Tannehill 1 yd. run (R.Bullock kick)	1-7:41
Titans	R.Bullock 26 yd. Field Goal	1-1:13
Steelers	C.Boswell 36 yd. Field Goal	2-10:35
Titans	R.Bullock 32 yd. Field Goal	2-0:18
Steelers	B.Roethlisberger 1 yd. run (C.Boswell kick)	3-3:08
Steelers	C.Boswell 28 yd. Field Goal	4-13:24
Steelers	C.Boswell 46 yd. Field Goal	4-7:20
Steelers	C.Boswell 48 yd. Field Goal	4-4:29

Missed FGs: C. Boswell 56SH

Attendance: 59,521 Time of Game: 3:09

Weather: 34°, Cloudy, Wind N 10 mph

Referee: Brad Rogers



TEAM STATISTICS

	Titans	Steelers
TOTAL FIRST DOWNS	22	12
THIRD DOWN EFFICIENCY	8-18-44.4% 2	2-11-18.2%
FOURTH DOWN EFFICIENCY	1-2-50.0%	0-0-0.0%
TOTAL NET YARDS	318	168
Plays - Avg.	78-4.1	45-3.7
NET YARDS RUSHING	201	35
Rushes - Avg.	42-4.8	17-2.1
NET YARDS PASSING	117	133
Sacks - Yards Lost	4-36	3-15
PASS ATT-COMP-INT	32-23-1	25-16-0
PUNTS - Avg.	3-47.7	5-39.8
Net Punting Average	34.7	30.2
PUNT RETURNS - Yards	2-48	3-39
KICKOFF RETURNS - Yards	2-40	2-38
INTERCEPTIONS - Yards	0-0	1-23
PENALTIES Number and Yards	7-68	5-30
FUMBLES Number and Lost	5-3	0-0
TOUCHDOWNS	1	1
EXTRA POINTS Made-Attempts	1-1	1-1
RED ZONE EFFICIENCY	1-4-25%	1-3-33%
GOAL TO GO EFFICIENCY	1-2-50%	1-1-100%
SAFETIES	0	0
GIVEAWAYS	4	0
TAKEAWAYS	0	4
TIME OF POSSESSION	39:08	20:52

TITANS STARTERS STEELERS STARTERS										
OFFEN	NSE	DEFE	NSE		OFF	ENS	E	DEFE	NSE	
WR 2	J.Jones	DT	95	K.Peko	WR	18	D.Johnson	DT	97	C.Heyward
TE 8	5 M.Pruitt	NT	90	N.Jones	WR	11	C.Claypool	DE	95	C.Wormley
LT 7	7 T.Lewan	DT	98	J.Simmons	LT	65	D.Moore	NT	99	H.Mondeaux
LG 62	2 A.Brewer	OLB	58	H.Landry	LG	77	J.Leglue	LOLB	90	T.Watt
C 60	0 B.Jones	OLB	48	B.Dupree	С	53	K.Green	LILB	55	D.Bush
RG 6	4 N.Davis	ILB	54	R.Evans	RG	51	T.Turner	RILB	93	J.Schobert
RT 72	2 D.Quessenl	perry LB	41	Z.Cunningham	RT	76	C.Okorafor	ROLB	56	A.Highsmith
TE 87	7 G.Swaim	CB	26	K.Fulton	TE	81	Z.Gentry	LCB	23	J.Haden
WR 1	5 N.Westbrook-	lkhine CB	38	B.Skrine	TE	88	P.Freiermuth	RCB	20	C.Sutton
QB 1	7 R.Tanneh	ill S	31	K.Byard	QB	7	B.Roethlisberger	rSS	34	Te.Edmunds
RB 40	0 D.Hilliard	S	37	A.Hooker	RB	22	N.Harris	FS	39	M.Fitzpatrick

TITANS INDIVIDUAL STATISTICS	

Rushing

D.Foreman		22	108	4.9		20	U
D.Hilliard		9	49	5.4		15	0
J.McNichols		6	26	4.3		9	0
R.Tannehill		5	18	3.6		11	1
Total		42	201	4.8		20	1
Passing	Att	Cmp	Yds	TD	Lg	IN	Rt
R.Tannehill	32	23	153	0	18	1	68.9
Total	32	23	153	0	18	1	68.9
Receiving		No	Yds	Avg		Lg	TD
N.Westbrook-II	khine	e 4	32	8.0		12	0
C.Rogers		4	30	7.5		13	0
D.Hilliard		4	10	2.5		5	0
J.McNichols		3	25	8.3		11	0
D.Foreman		2	27	13.5		18	0
A.Firkser		2	19	9.5		11	0
G.Swaim		1	5	5.0		5	0
C.Hollister		1	5	5.0		5	0
M.Pruitt		1	1	1.0		1	0
R.McMath		1	-1	-1.0		-1	0
Total		23	153	6.7		18	0

No Yds Avg

Leading Tacklers (Press Box Totals)

Interceptions

Z. Cunningham 6-4-2; R. Evans 5-3-2

Sacks: N. Jones 1; B. Dupree 1; D. Autry 1 FF: None FR: None

STEELERS INDIVIDUAL STATISTICS

Rushing	Att	Yds	Avg	Lg	TD
N.Harris	12	18	1.5	7	0
D.Johnson	1	10	10.0	10	0
C.Claypool	1	7	7.0	7	0
B.Roethlisberger	3	0	0.0	1	1
Total	17	35	2.1	10	1

Passing	Att	Cmp	Yds	TD	Lg	IN	Rt
B.Roethlisberger	25	16	148	0	19	0	80.1
Total	25	16	148	0	19	0	80.1

Receiving	No	Yds	Avg	Lg	TD
D.Johnson	5	38	7.6	16	0
P.Freiermuth	4	37	9.3	14	0
J.Washington	3	36	12.0	19	0
N.Harris	2	8	4.0	5	0
Z.Gentry	1	17	17.0	17	0
R.McCloud	1	0	0.0	0	0
C.Claypool	0	12	0.0	12	0
Total	16	148	9.3	19	0
Interceptions	No	Yds	Avg	Lg	TD

Interceptions	No	Yds	Avg	Lg	TD
J.Schobert	1	23	23.0	23	0
Total	1	23	23.0	23	0

Leading Tacklers (Press Box Totals)

M. Fitzpatrick 14-12-2; Te. Edmunds 10-7-3; J. Schobert 7-4-3

Sacks: T. Watt 1.5; C. Wormley 1; D. Tuszka 1; C. Hevward 0.5

FF: A. Maulet 1; C. Sutton 1; D. Tuszka 1 FR: M. Fitzpatrick 1; T. Watt 1; J. Haden 1



MISCELLANEOUS STATISTICS

TENNESSEE TITANS RECORD WHEN																							
	20 W)21 L	20 W)20 L	20 W	19 L	20 W	18 L	20 W	17 L	20 W	16 L	20 W	15 L	20 W	14 L	20 W	13 L	20 W	12 L	10· W	YR.	TOTAL Pct.
Overall Record Home Away	9 5 4	5 2 3	11 5 6	5 3 2	9 4 5	7 4 3	9 6 3	7 2 5	9 6 3	7 2 5	9 5 4	7 3 4	3 1 2	13 7 6	2 1 1	14 7 7	7 3 4	9 5 4	6 4 2	10 4 6	74 40 34	84 39 45	0.468 0.506 0.430
By Month September October November December January	2 4 2 1 0	1 1 2 1 0	3 2 3 2 1	0 1 2 2 0	2 2 2 3 0	2 2 1 2 0	3 0 2 4 0	1 3 2 1 0	2 2 3 2 0	1 2 1 3 0	1 3 2 2 1	2 2 2 1 0	1 0 1 1 0	2 3 4 3 1	1 1 0 0	3 3 4 4 0	3 0 2 2 0	1 3 2 3 0	1 2 1 2 0	3 2 2 3 0	19 16 18 19 2	16 22 22 23 1	0.543 0.421 0.450 0.452 0.667
vs. AFC South East West North	6 4 1 1 0	4 1 2 0 1	8 5 1 1 1	4 1 0 0 3	7 3 0 3 1	5 3 1 1 0	5 3 2 0 0	7 3 2 1 1	8 5 0 0 3	4 1 1 1	6 2 1 2 1	6 4 0 2 0	1 1 0 0	11 5 4 1 1	2 1 0 1 0	10 5 1 0 4	6 2 1 2 1	6 4 0 2 0	5 1 3 0 1	7 5 1 1 0	54 27 9 10 8	64 32 12 9 11	0.458 0.458 0.429 0.526 0.421
vs. NFC South East North West	3 1 0 0 2	1 0 0 0 1	3 0 0 3 0	1 0 0 1 0	2 2 0 0 0	2 2 0 0 0	4 0 4 0 0	0 0 0 0	1 0 0 0 1	3 0 0 0 3	3 0 0 3 0	1 0 0 1 0	2 2 0 0	2 2 0 0 0	0 0 0 0	4 0 4 0 0	1 0 0 0 1	3 0 0 0 3	1 0 0 1 0	3 0 0 3 0	20 5 4 7 4	20 4 4 5 7	0.500 0.556 0.500 0.583 0.364
Playing Conditions On grass On synthetic grass Outdoors Indoors Day Night Temp. 85 or higher Temp. 32 or lower	6 3 9 0 7 2 0	3 2 5 0 5 0 0	8 3 9 2 9 2 0 0	4 1 5 0 3 2 0 1	6 3 7 2 9 0 0	7 0 7 0 6 1 1	7 2 9 0 7 2 1	4 3 5 2 5 2 1 0	8 1 9 0 8 1 1	6 1 6 1 6 1 1	8 1 8 1 8 1 1	5 2 5 2 7 0 1 0	2 1 2 1 3 0 0	9 4 11 2 12 1 0	2 0 2 0 2 0 0 0	11 3 14 0 12 2 0 1	6 1 6 1 7 0 0	7 2 7 2 8 1 0	5 1 6 0 4 2 0	8 2 7 3 10 0 1 1	58 16 67 7 64 10 3	64 20 72 12 74 10 5	0.475 0.444 0.482 0.368 0.464 0.500 0.375 0.333
In white jerseys In navy jerseys In light blue jerseys	3 4 2	3 2 0	7 3 1	1 2 2	4 3 2	5 1 1	5 3 1	4 2 1	2 6 1	4 1 2	3 4 2	6 1 0	1 2 0	6 6 1	2 0 0	13 1 0	5 0 2	3 2 4	2 - 4	6 - 4	34 25 15	51 18 15	0.400 0.581 0.500
Following a win Following a loss	6 3	3 1	6 4	4 1	4 4	4 3	6 3	3	5 4	3	3 6	5 1	0 2	3 10	0 1	2 12	2 4	4 5	1 5	4 5	33 36	35 44	0.485 0.450
Win coin toss Lose coin toss	4 5	2	9	3 2	6 3	3 4	4 5	0 7	4 5	4 3	6 3	5 2	2	5 8	2 0	10 4	4 3	3 6	3	7 3	37 37	42 42	0.468 0.468
Titans score on 1st drive Opp. scores on 1st drive Titans score first Opponent scores first	2 2 5 4	1 3 2 3	7 1 10 1	1 4 1 4	3 6 3 6	0 2 1 6	5 3 6 3	3 4 3 4	5 3 7 2	1 4 1 6	3 2 6 3	2 6 3 4	1 1 2 1	3 6 5 8	0 1 0 2	2 6 5 9	4 3 3 4	4 4 4 5	3 5 4 2	5 4 4 6	33 27 46 28	22 43 29 55	0.600 0.386 0.613 0.337
Lead after 1 quarter Tied after 1 quarter Trail after 1 quarter	5 1 3	2 0 3	7 2 2	1 0 4	2 5 2	1 3 3	7 0 2	2 0 5	5 3 1	0 2 5	6 1 2	1 0 6	2 0 1	2 3 8	0 1 1	5 1 8	2 1 4	4 1 4	2 2 2	0 2 8	38 16 20	18 12 54	0.679 0.571 0.270
Lead at half Tied at half Trail at half	6 0 3	2 0 3	8 1 2	1 0 4	5 3 1	1 0 6	4 2 3	0 0 7	6 1 2	1 1 5	7 0 2	1 0 6	2 0 1	2 1 10	2 0 0	5 1 8	2 2 3	4 1 4	6 0 0	2 0 8	48 9 17	19 4 61	0.716 0.692 0.218

	202 1 W	1 L	202 W	20 L	20 W	19 L	20 W	18 L	20 W	17 L	20 W	16 L	20 W	15 L	20 W	14 L	20 W	13 L	20 W	12 L	10 W	-YR. [·] L	TOTAL Pct.
Lead after 3 quarters Tied after 3 quarters	6 0	1 0	8 1	0 0	5 2	1 1	6 0	0	6 1	1 2	7 0	0	2	3 0	2 0	3 0	4 1	0 1	5 0	1	51 5	10 4	0.836 0.556
Trail after 3 quarters	3	4	2	5	2	5	3	7	2	4	2	7	1	10	0	11	2	8	1	9	18	70	0.205
Outcome 7 points or less Outcome 3 points or less		2	7 4	2	3 2	3 2	4 3	3 2	6 2	4 1	6 4	3 0	2 1	6 4	1 1	4 3	6 1	5 3	4 3	3 0	43 25	35 17	0.551 0.595
In Overtime	2	1	2	0	0	0	1	0	1	0	0	0	1	0	0	0	0	2	1	1	8	4	0.667
Score 20 or more points Allow 20 or fewer points	9 5	1 1	10 4	3 0	9 6	3 4	7 7	1 2	7 7	2 2	6 5	3 1	3 1	3 4	1 2	4 2	5 6	5 1	5 3	2 1	62 46	27 18	0.697 0.719
Outgain opponent Even yardage		3 0	7 0	1 0	4 0	4 0	6 0	1 0	5 0	1 0	5 0	3	3 0	4 0	1 0	3 0	5 1	4 0	3	4 0	44 1	28 0	0.611 0.000
Out-rush opponent Out-pass opponent	6	4	9 4	2	8 2	3	5 3	1 2	8	1	8 2	4	3 2	4 5	1	2 6	6 3	2 5	4	2	58 23	25 33	0.699 0.411
+ Turnover Margin	-	1	7	1	5	3	4	1	4	0	5	2	2	1	2	1	5	1	4	1	44	12	0.786
Even turnover margin - Turnover margin		0 4	3 1	1 3	3 1	0 4	5 0	0 6	4 1	3 4	2	1 4	0 1	5 7	0 0	3 10	2 0	1 7	1	3 6	21 9	17 55	0.553 0.141
Titans 300+ yards Titans –300 yards		4 1	10 1	2	7 2	4 3	6 3	3 4	5 4	4 3	7 2	6 1	3 0	3 10	1 1	9 5	6 1	5 4	3	6 4	54 20	46 38	0.540 0.345
Titans 30+ rushes Titans –30 rushes		3 2	10 1	1 4	5 4	0 7	6 3	1 6	6 3	0 7	5 4	1 6	2 1	1 12	1 1	1 13	5 2	2 7	3 3	0 10	49 25	10 74	0.831 0.253
Time of poss. 30:00 + Time of poss 30:00		4 1	7 4	0 5	1 8	2 5	6 3	2 5	6 3	1 6	7 2	4 3	3 0	6 7	1	4 10	6 1	4 5	2 4	2 8	46 28	29 55	0.613 0.337
Have 100-yard rusher		3	8	2	6	0	2	0	3	0	3	2	1	0	0	0	2	0	3	2	32	9	0.780
(D. Foreman) (D. Henry)		2	0 8	0 2	6	- 0	2	- 0	2	- 0	0	- 0	-	-	-	-		-	-	-	0 22	2 3	0.000 0.880
(D. Hilliard)		1	-	-	-	-	-	-	-	-	-	-	-	-	-	-	-	-	-	-	0	1	0.000
(C. Johnson)		-	-	-	-	-	-	-	-	-	-	-	-	-	-	-	2	0	3	2	5	2	0.714
(M. Mariota) (D. Murray		-	-	-	0	0	0	0	0 1	0	0 3	0 2	1 -	0	-	-	-	-	-	-	1 4	0 2	1.000 0.667
Have 100-yard receiver	4	1	8	3	4	1	3	1	0	1	4	1	2	2	0	4	4	2	1	1	30	17	0.638
(K. Britt)		-	-	-	-	-	-	-	-	-	-	-	-	-	-	-	0	0	0	1	0	1	0.000
(A. Brown) (C. Davis)	2	0	3 3	1 2	4 0	1 0	2	0	0	0	-	-	_	-	_	-	-	-	- -	-	9	2	0.818 0.714
(A. Firkser)	0	0	1	0	0	0	0	0	-	-	-	-	-	-	-	-	-	-	-	-	1	0	1.000
(D. Green-Beckham)		-	-	-	-	-	-	-	-	-	-	-	1	1	-	-	-	-	-	-	1	1	0.500
(J. Hunter) (M. Johnson)		0	-	-	-	-	-	-	-	-	-	-	0	0	0	0	1 -	1 -	-	-	1	1 0	0.500 1.000
(J. Jones)		0	-	-	-	-	-	-	-	-	-	-	-	-	-	-	-	-	-	-	1	0	1.000
(R. Matthews)		-	-	-	-	-	0	0	0	1	2	1	-	-	-	-	-	-	-	-	2	2	0.500
(K. Raymond) (T. Sharpe)		-	1	0	0 0	0 0	0	- 1	0	0	0	0	-	-	-	-	-	-	-	-	1 0	0 1	1.000 0.000
(T. Taylor)	-	-	_	-	-	-	1	0	0	0	-	-	-	-	-	-	-	-	-	-	1	0	1.000
(D. Walker)	-	-	-	-	0	0	0	0	0	0	1	0	0	1	0	2	0	0	-	-	1	3	0.250
(N. Washington) (N. Westbrook-Ikhine)		- 1	0	0	-	-	-	-	-	-	-	-	<u>-</u>	-	0	1	3	0	1	0	4 0	1 1	0.800 0.000
(K. Wright)	-	-	-	-	-	-	-	-	-	-	1	0	1	0	0	1	1	1	0	0	3	2	0.600
Have 300-yard passer		1	2	1	2	2	1	1	1	1	0	1	1	1	0	1	1	2	1	1	10	12	0.455
(R. Fitzpatrick) (J. Locker)		-	-	-	-	-	-	-	-	-	-	-] -	-	- 0	- 0	1 0	1 1	- 1	- 1	1	1 2	0.500 0.333
(M. Mariota)		-	-	-	0	1	1	1	1	1	0	1	1	1	-	-	-	-		-	3	5	0.333 0.375
(R. Tannehill)	1	1	2	1	2	1	-	-	-	-	-	-	-	-	-	-	-	-	-	-	5	3	0.625
(Z. Mettenberger)		-	-	-	-	-	-	-	-	- 1	-	- 1	0	0	0	1	-	- 1	-	-	0	1	0.000
Oppon. 100-yard rusher Oppon. 100-yard receiver		0	2 5	1 2	0 5	2	1 3	2	0 2	1 4	0 5	1 4	0 2	3 5	0 1	7 6	1 0	1 3	1 3	2 5	6 27	20 36	0.231 0.429
Oppon. 300-yard passer		1	4	2	5	0	2	1	2	2	5	2	2	1	1	3	0	1	1	1	24	14	0.632

2021 TENNESSEE TITANS SUPERLATIVES

TITANS

LONGEST RUN FROM SCRIMMAGE: 76t by Derrick Henry vs. Buffalo, 10/18

LONGEST PASS COMPLETION: 57t by Ryan Tannehill to A.J. Brown at Indianapolis, 10/31

LONGEST PUNT RETURN: 55 by Chester Rogers at Pittsburgh, 12/19 LONGEST KICKOFF RETURN: 31 by Marcus Johnson vs. Buffalo, 10/18 LONGEST INTERCEPTION RETURN: 24t by Kevin Byard at L.A. Rams, 11/7

LONGEST PUNT: 63 Twice, last by Johnny Townsend vs. Buffalo, 10/18

LONGEST FIELD GOAL: 51 by Randy Bullock vs. Kansas City, 10/24 MOST RUSHING ATTEMPTS: 35 by Derrick Henry at Seattle, 9/19

MOST YARDS RUSHING:

MOST YARDS RUSHING:

MOST PASSES ATTEMPTED:

MOST YARDS PASSING:

MOST PASSES CAUGHT:

MOST YARDS ON RECEPTIONS:

So by Defrick Henry at Seattle, 9/19

by Ryan Tannehill at Seattle, 9/19

by Ryan Tannehill at Seattle, 9/19

by A.J. Brown at Indianapolis, 10/31

by A.J. Brown at Indianapolis, 10/31

MOST TOUCHDOWN PASSES: 3 Twice, last by Ryan Tannehill at Indianapolis, 10/31

MOST INTERCEPTIONS THROWN: 4 by Ryan Tannehill vs. Houston, 11/21

MOST RUSHING TOUCHDOWNS: 3 Three times, last by Derrick Henry vs. Buffalo, 10/18

MOST TOUCHDOWN RECEPTIONS: 1 15 times, last by Nick Westbrook-Ikhine at New England, 11/28

OPPONENTS

LONGEST RUN FROM SCRIMMAGE: 58 by James Robinson at Jacksonville, 10/10

LONGEST PASS COMPLETION: 68t by Russell Wilson to Freddie Swain at Seattle, 9/19

LONGEST PUNT RETURN: 18 by Braxton Berrios at N.Y. Jets, 10/3

LONGEST KICKOFF RETURN: 37 by Gunner Olszewski at New England, 11/28 LONGEST INTERCEPTION RETURN: 82 by Kamu Grugier-Hill vs. Houston, 11/21

LONGEST PUNT:

66 by Michael Dickson at Seattle, 9/19

LONGEST FIELD GOAL:

54 by Matt Gay at L.A. Rams, 11/7

MOST RUSHING ATTEMPTS:

18 Twice, last by Rex Burkhead vs. Houston, 11/21

MOST YARDS RUSHING: 149 by James Robinson at Jacksonville, 10/10 MOST PASSES ATTEMPTED: 51 by Carson Wentz at Indianapolis, 10/31

MOST YARDS PASSING:

MOST PASSES CAUGHT:

MOST YARDS ON RECEPTIONS:

MOST TOUCHDOWN PASSES:

353 by Josh Allen vs. Buffalo, 10/18

by Cooper Kupp at L.A. Rams, 11/7

by Tyler Lockett at Seattle, 9/19

by Kyler Murray vs. Arizona, 9/12

MOST INTERCEPTIONS THROWN:
4 by Trevor Lawrence vs. Jacksonville, 12/12
MOST RUSHING TOUCHDOWNS:
2 Twice, last by Tyrod Taylor vs. Houston, 11/21

MOST TOUCHDOWN RECEPTIONS: 2 Three times, last by Kendrick Bourne at New England, 11/28

TITANS HIGHS AND LOWS

	<u>HIGH</u>		<u>LOW</u>	
POINTS:	37	at Jacksonville, 10/10	13	Four times, last at Pittsburgh, 12/19
FIRST DOWNS:	33	at Seattle, 9/19	16	Twice, last at L.A. Rams, 11/7
NET RUSHING YARDS:	270	at New England, 11/28	66	vs. New Orleans, 11/14
NET PASSING YARDS:	320	at Seattle, 9/19	85	at New England, 11/28
TOTAL OFFENSE:	532	at Seattle, 9/19	194	at L.A. Rams, 11/7
TOTAL PLAYS:	93	at N.Y. Jets, 10/3	51	vs. Buffalo, 10/18
RUSHING ATTEMPTS:	42	at Pittsburgh, 12/19	22	Twice, last vs. Buffalo, 10/18
PASSING ATTEMPTS:	52	vs. Houston, 11/21	21	at New England, 11/28
PASSES COMPLETED:	35	vs. Houston, 11/21	11	at New England, 11/28
PASSES HAD INT.:	4	vs. Houston, 11/21	0	Five times, last vs. Jacksonville, 12/12
FUMBLES LOST:	3	Twice, last at Pittsburgh, 12/19	0	Eight times, last vs. Jacksonville, 12/12
NUMBER OF PENALTIES:	11	at Indianapolis, 10/31	2	vs. Jacksonville, 12/12
YARDS PENALIZED:	161	at Indianapolis, 10/31	15	vs. Jacksonville, 12/12
TIME OF POSSESSION:	42:33	at Seattle, 9/19	26:39	vs. Arizona, 9/12

OPPONENTS HIGHS AND LOWS

	<u>HIGH</u>		LOW	
POINTS:	38	vs. Arizona, 9/12	0	vs. Jacksonville, 12/12
FIRST DOWNS:	28	vs. Buffalo, 10/18	9	vs. Jacksonville, 12/12
NET RUSHING YARDS:	198	at Jacksonville, 10/10	8	vs. Jacksonville, 12/12
NET PASSING YARDS:	335	vs. Buffalo, 10/18	107	vs. Houston, 11/21
TOTAL OFFENSE:	454	at Jacksonville, 10/10	168	at Pittsburgh, 12/19
TOTAL PLAYS:	74	at L.A. Rams, 11/7	45	at Pittsburgh, 12/19
RUSHING ATTEMPTS:	38	vs. Houston, 11/21	8	vs. Jacksonville, 12/12
PASSING ATTEMPTS:	51	Twice, last at Indianapolis, 10/31	24	vs. Houston, 11/21
PASSES COMPLETED:	35	vs. Buffalo, 10/18	14	vs. Houston, 11/21
PASSES HAD INT.:	4	vs. Jacksonville, 12/12	0	Six times, last at Pittsburgh, 12/19
FUMBLES LOST:	2	vs. Kansas City, 10/24	0	10 times, last at Pittsburgh, 12/19
NUMBER OF PENALTIES:	12	at L.A. Rams, 11/7	4	Three times, last at New England, 11/28
YARDS PENALIZED:	115	at L.A. Rams, 11/7	30	at Pittsburgh, 12/19
TIME OF POSSESSION:	33:21	vs. Arizona, 9/12	20:52	at Pittsburgh, 12/19

BIG PLAYS (30 OR MORE YARDS FROM SCRIMMAGE)

TITANS BIG PLAYS

1.	39	-yard pass from Ryan Tannehill to Chester Rogers vs. Arizona, 9/12
2.	51	-yard pass from Ryan Tannehill to Julio Jones at Seattle, 9/19
3.	60	-yard touchdown run by Derrick Henry at Seattle, 9/19
4.	76	-yard touchdown run by Derrick Henry vs. Buffalo, 10/18
5.	48	-yard pass from Ryan Tannehill to Julio Jones vs. Buffalo, 10/18
6.	46	-yard pass from Ryan Tannehill to A.J. Brown vs. Kansas City, 10/24
7.	57	-yard touchdown pass from Ryan Tannehill to A.J. Brown at Indianapolis, 10/31
8.	50	-yard pass from Ryan Tannehill to Marcus Johnson vs. New Orleans, 11/14
9.	39	-yard pass from Ryan Tannehill to D'Onta Foreman vs. New Orleans, 11/14

-yard pass from Ryan Tannehill to Nick Westbrook-Ikhine vs. Houston, 11/21

11. 68 -yard touchdown run by Dontrell Hilliard at New England, 11/28

12. 30 -yard run by D'Onta Foreman at New England, 11/28

OPPONENTS BIG PLAYS

10. 46

1.	38	-yard pass from Kyler Murray to DeAndre Hopkins vs. Arizona, 9/12
2.	36	-yard pass from Kyler Murray to Chase Edmonds vs. Arizona, 9/12
3.	51	-yard pass from Russell Wilson to Tyler Lockett at Seattle, 9/19
4.	63	-yard touchdown pass from Russell Wilson to Tyler Lockett at Seattle, 9/19
5.	68	-yard touchdown pass from Russell Wilson to Freddie Swain at Seattle, 9/19
6.	36	-yard pass from Carson Wentz to Nyheim Hines vs. Indianapolis, 9/26
7.	30	-yard pass from Zach Wilson to Corey Davis at N.Y. Jets, 10/3
8.	54	-yard pass from Zach Wilson to Keelan Cole at N.Y. Jets, 10/3
9.	53	-yard touchdown pass from Zach Wilson to Corey Davis at N.Y. Jets, 10/3
10.	58	-yard run by James Robinson at Jacksonville, 10/10
11.	58	-yard pass from Trevor Lawrence to Laviska Shenault Jr. at Jacksonville, 10/10
12.	31	-yard pass from Josh Allen to Emmanuel Sanders vs. Buffalo, 10/18
13.	37	-yard pass from Carson Wentz to Jonathan Taylor at Indianapolis, 10/31
14.	38	-yard pass from Carson Wentz to Michael Pittman Jr. at Indianapolis, 10/31
15.	46	-yard pass from Trevor Siemian to Deonte Harris vs. New Orleans, 11/14
16.	34	-yard pass from Trevor Siemian to Mark Ingram vs. New Orleans, 11/14
17.	38	-yard pass from Mac Jones to Jakobi Meyers at New England, 11/28
18.	41	-yard touchdown pass from Mac Jones to Kendrick Bourne at New England, 11/28
19.	31	-yard pass from Trevor Lawrence to Marvin Jones Jr. vs. Jacksonville, 12/12
20.	41	-yard pass from Trevor Lawrence to Laquon Treadwell vs. Jacksonville, 12/12

LONGEST 2021 SCORING DRIVES

Most Plays:
Titans
Opponent
19
at Pittsburgh, 12/19, 64 yards, 10:17, FG
vs. Indianapolis, 9/26, 66 yards, 8:34, FG

Most Yards:
Titans
97
vs. Kansas City, 10/24, 9 plays, 5:34, TD
Opponent
87
vs. New Orleans, 11/14, 11 plays, 5:11, TD

Most Time: Titans 10:17 at Pittsburgh, 12/19, 19 plays, 64 yards, FG Opponent 8:34 vs. Indianapolis, 9/26, 17 plays, 66 yards, FG

TURNOVER ANALYSIS

PLUS-MINUS TURNOVER RATIO

	Takeaways	Turnovers	Ratio
1 st Half	8	11	-3
1st quarter	1	6	-5
2 nd quarter	7	5	+2
2 nd Half	9	14	-5
3 rd quarter	4	7	-3
4 th quarter	5	7	-2
Overtime	1	0	+1
Totals	18	25	-7

GAME-BY-GAME TURNOVER RATIO

Date	Opponent	Takeaways	Turnovers	Ratio	Result
9/12	vs. Arizona	1	3	-2	L
9/19	at Seattle	0	1	-1	W
9/26	vs. Indianapolis	0	3	-3	W
10/3	at N.Y. Jets	1	0	+1	L
10/10	at Jacksonville	2	0	+2	W
10/18	vs. Buffalo	1	1	0	W
10/24	vs. Kansas City	3	1	+2	W
10/31	at Indianapolis	3	2	+1	W
11/7	at L.A. Rams	2	1	+1	W
11/14	vs. New Orleans	1	0	+1	W
11/21	vs. Houston	0	5	-5	L
11/28	at New England	0	4	-4	L
12/12	vs. Jacksonville	4	0	+4	W
12/19	at Pittsburgh	0	4	-4	L

FUMBLES

Player	Fumbles	Lost
Ryan Tannehill	9	4
Anthony Firkser	2	1
Chester Rogers	2	1
Khari Blasingame	1	1
Dontrell Hilliard	1	1
D'Onta Foreman	1	1
Racey McMath	1	1
Nick Westbrook-Ikhine	1	1
Aaron Brewer	1	0
Derrick Henry	1	0
Dontrell Hilliard	1	0
Chester Rogers	1	0
TOTALS	22	11
OPPONENTS	14	5

INACTIVE PLAYERS

Date	Opponent	Inactive Players
9/12	vs. Arizona	Batson, Hudson, Jackson, Long Jr., Radunz, Reynolds, Weaver
9/19	at Seattle	Batson, J. Brown, C. Farley, Firkser, Lewan, Roberson
9/26	vs. Indianapolis	Blasingame, C. Farley, Firkser, N. Jones, Radunz, Reynolds, Roberson
10/3	at N.Y. Jets	A. Brown, Dupree, C. Farley, Ju. Jones, Kern, Radunz, Sargent
10/10	at Jacksonville	Dupree, Hamilton IV, Ju. Jones, Kern, Sambrailo, Sargent, Westbrook-Ikhine
10/18	vs. Buffalo	Reynolds, Rice, Sargent, Simon
10/24	vs. Kansas City	Bledsoe, Hooker, Jackson, Lewan, Rice, Rogers, Simon
10/31	at Indianapolis	Blasingame, Breeze, R. Evans, Ju. Jones, Lamm, Simon, Tart
11/7	at L.A. Rams	Bledsoe, T. Carter, Davis, R. Evans, Mabin, Lamm, Reynolds
11/14	vs. New Orleans	R. Evans, Hart, Long Jr., Mabin, Radunz, Tart
11/21	vs. Houston	Davis, R. Evans, Jenkins, Long Jr., Mabin, McNichols, Swaim
11/28	at New England	Adeniyi, Davis, R. Evans, Long Jr., Mabin, McNichols, Tart
12/12	vs. Jacksonville	Blasingame, Cunningham, Fitzpatrick, Jenkins, Long Jr. Radunz, Tart
12/19	at Pittsburgh	Jenkins, Jo. Jones, Long Jr., Munyer, Murchison, Saffold III, Tart

DRIVE ENGINEERING

TITANS

		Drives			D	rives	Ended	d By .				Points	Points/	Drive
QB	Game	Started	TD	FG	FGA	PNT	DWN	TRN	SAF	GM	HLF	Yield	Drive	Eff.
Tannehill	9/12 ARI	12	2	0	1	3	2	3	0	1	0	13	1.1	16.7%
	9/19 at SEA	13	3	4	5	2	1	1	0	0	1	33	2.5	53.8%
	9/26 IND	9	3	1	1	1	0	3	0	1	0	25	2.8	44.4%
	10/3 at NYJ	13	2	3	4	5	1	0	0	0	1	24	1.8	38.5%
	10/10 at JAX	9	4	1	1	4	0	0	0	0	0	30	3.3	55.6%
	10/18 BUF	11	4	2	2	2	0	1	0	1	1	34	3.1	54.5%
	10/24 KC	8	3	2	2	2	0	1	0	0	0	28	3.5	62.5%
	10/31 at IND	12	3	2	2	4	0	2	0	0	1	27	2.3	41.7%
	11/7 at LAR	10	3	0	0	5	0	1	0	0	1	21	2.1	30.0%
	11/14 NO	11	2	3	3	5	0	0	0	1	0	23	2.1	45.5%
	11/21 HOU	12	2	0	0	2	2	4	0	1	1	13	1.1	16.7%
	11/28 at NE	10	2	0	1	2	1	3	0	0	1	13	1.3	20.0%
	12/12 JAX	10	2	2	3	5	0	0	0	0	0	20	2.0	40.0%
	12/19 at PIT	11	1	2	2	3	1	4	0	0	0	13	1.2	27.3%
	12/23 SF												-	-
	1/2 MIA												-	-
	1/9 at HOU												-	-
TA	NNEHILL TOTALS	151	36	22	27	45	8	23	0	5	7	317	2.1	38.4%
Woodside	10/24 KC	1	0	0	0	0	0	0	0	1	0	0	0.0	0.0%
	11/7 at LAR	1	0	0	0	0	0	0	0	1	0	0	0.0	0.0%
	12/12 JAX	1	0	0	0	0	0	0	0	1	0	0	0.0	0.0%
W	OODSIDE TOTALS	3	0	0	0	0	0	0	0	3	0	0	0.0	0.0%
Hogan	11/28 at NE	1	0	0	0	0	0	1	0	0	0	0	0.0	0.0%
	HOGAN TOTALS	1	0	0	0	0	0	1	0	0	0	0	0.0	0.0%
	TEAM TOTALS	155	36	22	27	45	8	24	0	8	7	317	2.0	37.4%

OPPONENTS

		Drives			D	rives	Ended	By.				Points	Points/	Drive
QB	Game	Started	TD	FG	FGA	PNT	DWN	TRN	SAF	GM	HLF	Yield	Drive	Eff.
Murray	9/12 ARI	12	5	1	2	3	0	1	0	0	1	38	3.2	50.0%
Wilson	9/19 at SEA	12	4	1	1	6	0	0	0	0	1	30	2.5	41.7%
Wentz	9/26 IND	9	1	3	4	4	0	0	0	0	0	16	1.8	44.4%
Wilson	10/3 at NYJ	13	3	2	2	6	0	1	0	0	1	27	2.1	38.5%
Lawrence	10/10 at JAX	11	3	0	1	2	2	2	0	0	1	19	1.7	27.3%
Allen	10/18 BUF	10	3	3	3	2	1	1	0	0	0	31	3.1	60.0%
Mahomes/Henne	10/24 KC	9	0	1	2	2	1	3	0	0	1	3	0.3	11.1%
Wentz	10/31 at IND	12	4	1	1	4	1	2	0	0	0	31	2.6	41.7%
Stafford	11/7 at LAR	11	1	3	3	4	1	2	0	0	0	16	1.5	36.4%
Siemian	11/14 NO	11	3	1	1	5	0	1	0	0	1	21	1.9	36.4%
Taylor	11/21 HOU	12	2	3	3	7	0	0	0	0	0	22	1.8	41.7%
Jones/Hoyer	11/28 at NE	11	3	5	6	1	0	0	0	1	0	36	3.3	72.7%
Lawrence	12/12 JAX	11	0	0	0	5	1	4	0	0	1	0	0.0	0.0%
Roethlisberger	12/19 at PIT	12	1	4	5	5	0	0	0	1	0	19	1.6	41.7%
	12/23 SF												-	-
	1/2 MIA												-	-
	1/9 at HOU						•				•		=	-
OPI	PONENTS TOTALS	156	33	28	34	56	7	17	0	2	7	309	2.0	39.1%

THIRD DOWN EFFICIENCY

TITANS

THIRD DOWN AND																							
		1	2		3		4		5		6	i	7		8		9		10-	٠	TOT	AL	
Game	Made	Att.	Made	Att.	Made	Att.	Made	Att.	Made	Att.	Made	Att.	Made	Att.	Made	Att.	Made	Att.	Made	Att.	Made	Att.	PCT.
9/12 ARI	2	3	0	0	1	1	0	0	0	1	1	1	0	0	0	1	0	1	1	6	5	14	35.7
9/19 at SEA	3	3	0	0	0	0	0	0	2	6	0	0	0	0	0	0	0	1	1	4	6	14	42.9
9/26 IND	1	1	1	1	1	1	1	2	0	1	1	1	0	1	0	0	0	2	1	2	6	12	50.0
10/3 at NYJ	1	2	0	1	0	1	1	2	2	2	0	2	0	1	0	1	0	0	1	7	5	19	26.3
10/10 at JAX	0	0	1	1	0	0	2	2	1	1	1	1	0	0	0	1	0	1	0	4	5	11	45.5
10/18 BUF	0	0	0	1	0	0	0	0	1	1	1	3	0	0	1	2	0	0	1	3	4	10	40.0
10/24 KC	3	4	1	2	1	1	1	1	0	0	0	1	1	1	0	0	1	1	0	1	8	12	66.7
10/31 at IND	3	3	0	1	3	3	1	1	0	0	0	1	0	1	1	1	0	0	0	6	8	17	47.1
11/7 at LAR	2	3	0	1	0	0	1	2	0	0	0	1	0	0	0	1	0	1	1	3	4	12	33.3
11/14 NO	2	2	1	1	0	0	0	1	0	1	0	1	0	0	0	2	0	0	0	4	3	12	25.0
11/21 HOU	0	1	1	2	0	1	2	3	1	1	0	1	0	0	0	1	2	2	0	3	6	15	40.0
11/28 at NE	2	2	0	0	1	3	2	4	0	1	0	0	0	0	0	0	0	0	0	1	5	11	45.5
12/12 JAX	1	1	0	0	2	2	0	0	1	3	0	2	1	1	0	2	1	1	0	3	6	15	40.0
12/19 at PIT	4	4	0	0	0	1	1	2	0	1	0	2	1	1	1	1	0	1	1	5	8	18	44.4
12/23 SF																							
1/2 MIA																							
1/9 at HOU	1		·						·												, and the second		
TOTALS	24	29	5	11	9	14	12	20	8	19	4	17	3	6	3	13	4	11	7	52	79	192	41.1

Titans third down and 1 - 4: 50 74 67.6
Titans third down and 5 - 9: 22 66 33.3
Titans third down and 10+: 7 52 13.5

OPPONENTS

									THI	RD [OWN	AND											
		1	2		3		4		5		6		7		8		9		10-	٠	TOT	AL	ÌII
Game	Made	Att.	Made	Att.	Made	Att.	Made	Att.	Made	Att.	Made	Att.	Made	Att.	Made	Att.	Made	Att.	Made	Att.	Made	Att.	PCT.
9/12 ARI	1	1	0	0	2	4	1	1	1	2	1	1	0	0	0	1	0	0	1	3	7	13	53.8
9/19 at SEA	1	1	0	2	0	0	0	2	0	0	1	1	1	1	0	2	0	0	1	3	4	12	33.3
9/26 IND	1	1	0	0	2	2	0	1	0	1	0	1	0	1	0	1	0	1	0	3	3	12	25.0
10/3 at NYJ	1	2	1	1	1	1	1	1	0	1	1	3	0	2	0	0	0	0	1	3	6	14	42.9
10/10 at JAX	1	3	0	0	1	1	0	0	0	1	0	0	1	1	0	2	0	0	0	2	3	10	30.0
10/18 BUF	1	1	0	0	0	1	2	2	2	2	1	3	0	0	0	0	0	0	1	4	7	13	53.8
10/24 KC	1	1	1	1	0	0	1	1	0	0	1	2	0	1	0	1	0	1	0	3	4	11	36.4
10/31 at IND	1	1	3	4	0	2	0	1	0	0	0	3	1	1	1	1	0	0	1	3	7	16	43.8
11/7 at LAR	2	2	0	0	0	1	0	4	0	1	1	2	0	0	0	0	0	0	1	5	4	15	26.7
11/14 NO	0	1	0	0	0	0	2	2	1	1	1	1	0	1	0	2	0	0	1	4	5	12	41.7
11/21 HOU	2	3	0	1	2	2	0	0	1	1	1	2	0	2	0	0	0	2	0	4	6	17	35.3
11/28 at NE	0	0	1	1	0	0	1	2	0	0	1	1	0	1	0	2	0	0	1	3	4	10	40.0
12/12 JAX	0	0	1	1	0	0	2	3	0	1	0	0	1	2	0	3	0	0	1	3	5	13	38.5
12/19 at PIT	2	2	0	0	0	0	0	1	0	1	0	1	0	1	0	1	0	1	0	3	2	11	18.2
12/23 SF																							i
1/2 MIA																							
1/9 at HOU																							
TOTAL	S 14	19	7	11	8	14	10	21	5	12	9	21	4	14	1	16	0	5	9	46	67	179	37.4

 Opponents third down and 1 - 4:
 Made
 Att.
 Pct.

 Opponents third down and 5 - 9:
 19
 65
 60.0

 Opponents third down and 5 - 9:
 19
 68
 27.9

 Opponents third down and 10+:
 9
 46
 19.6

l e			INSIDE THE	20 E		CIE	NC)								
Game		Results	Total Succ. / Att.	ТД	FG	FGA	Int	Fum	Dwn	Gm	HIf	Punt	Total Points	Scoring Eff.	TD Eff.
9/12 ARI		results	Outon / Att.					· um	D.W.I.	<u> </u>		- uni	1 011113	<u> </u>	
Titans: 6	7		2 / 2	2	0	0	0	0	0	0	0	0	13	100.0%	100.0%
Opponents: 3	7 7	7 7	5 / 5	4	1	1	0	0	0	0	0	0	31	100.0%	80.0%
9/19 at SEA															
Titans: 3	3 3	7 7 3	6 / 6	2	4	4	0	0	0	0	0	0	26	100.0%	33.3%
Opponents: 3	7 7		3 / 3	2	1	1	0	0	0	0	0	0	17	100.0%	66.7%
9/26 IND															
Titans: 7	7 Fum	8 3	4 / 5	3	1	1	0	1	0	0	0	0	25	80.0%	60.0%
Opponents: 7	3 3		3 / 3	1	2	2	0	0	0	0	0	0	13	100.0%	33.3%
10/3 at NYJ															
Titans: 3	3 3	8 7	5 / 5	2	3	3	0	0	0	0	0	0	24	100.0%	40.0%
Opponents: 7	3 7	3	4 / 4	2	2	2	0	0	0	0	0	0	20	100.0%	50.0%
10/10 at JAX															
Titans: 7		7 6	5 / 5	4	1	1	0	0	0	0	0	0	30	100.0%	80.0%
Opponents: 6	7 6 D	Own Int	3 / 5	3	0	0	1	0	1	0	0	0	19	60.0%	60.0%
10/18 BUF															
Titans: 7	7 7		3 / 3	3	0	0	0	0	0	0	0	0	21	100.0%	100.0%
Opponents: 3	3 7	8 Dwn	4 / 5	2	2	2	0	0	1	0	0	0	21	80.0%	40.0%
10/24 KC															
Titans: 7		Int	3 / 4	2	1	1	1	0	0	0	0	0	17	75.0%	50.0%
Opponents: 3	Dwn Fum		1 / 3	0	1	1	0	1	1	0	0	0	3	33.3%	0.0%
10/31 at IND															
Titans: 7	7		2 / 2	2	0	0	0	0	0	0	0	0	14	100.0%	100.0%
Opponents: 7	7 3	7 7	5 / 5	4	1	1	0	0	0	0	0	0	31	100.0%	80.0%
11/7 at LAR				_		_	_	_	_	_		_			
Titans: 7	7 7		3 / 3	3	0	0	0	0	0	0	0	0	21	100.0%	100.0%
Opponents: 3	3 7		3 / 3	1	2	2	0	0	0	0	0	0	13	100.0%	33.3%
11/14 NO		- 0									•			100.00/	40.00/
Titans: 3		7 3	5 / 5	2	3	3	0	0	0	0	0	0	23	100.0%	40.0%
Opponents: 6 11/21 HOU	6 3	6	4 / 4	3	1	1	0	0	0	0	0	0	21	100.0%	75.0%
	6 7		2 / 2	_	0	0	4	0	0	0	0	0	40	CC 70/	CC 70/
Titans: Int Opponents: 3	6 7 6 7	3	2 / 3 4 / 4	2	0 2	0 2	1 0	0 0	0 0	0	0	0	13 19	66.7% 100.0%	66.7% 50.0%
11/28 at NE	0 /	3	4 / 4				U	U	0	0	U	- 0	19	100.0%	30.0%
Titans: 6	Int		1 / 2	1	0	0	1	0	0	0	0	0	6	50.0%	50.0%
Opponents: 7		3 7	5 / 5	2	3	3	0	0	0	0	0	0	23	100.0%	40.0%
12/12 JAX	3 3	<u> </u>	37 3				-	- 0	- 0	- 0	- 0	-	23	100.070	40.070
Titans: 7	7 3		3 / 3	2	1	1	0	0	0	0	0	0	17	100.0%	66.7%
Opponents:	, 0		0 / 0	0	0	0	0	0	0	0	0	0	0	-	-
12/19 at PIT			3, 5												
Titans: 7	3 3 D	Own	3 / 4	1	2	2	0	0	1	0	0	0	13	75.0%	25.0%
Opponents: 3	7 3	•	3 / 3	1	2	2	0	0	0	0	0	0	13	100.0%	33.3%
12/23 SF	-		2. 3		_										70
Titans:			0 / 0	0	0	0	0	0	0	0	0	0	0	-	_
Opponents:			0 / 0	0	0	0	0	0	0	0	0	0	0	-	-
1/2 MIA							-	-							
Titans:			0 / 0	0	0	0	0	0	0	0	0	0	0	-	-
Opponents:			0 / 0	0	0	0	0	0	0	0	0	0	0	-	-
1/9 at HOU															
Titans:			0 / 0	0	0	0	0	0	0	0	0	0	0	-	-
Opponents:			0 / 0	0	0	0	0	0	0	0	0	0	0		
TOTALS															
Titans:			47 / 52	31	16	16	3	1	1	0	0	0	263	90.4%	59.6%
mans.															

Game	Results	Total Succ. / Att.	TD	FG	FGA	Int	Fum	Dwn	Gm	HIf	Punt	Total Points	Scoring Eff.	TD Eff.
9/12 ARI														
Titans: 6		1 / 1	1	0	0	0	0	0	0	0	0	6	100.0%	100.0
Opponents: 3	7 7	3 / 3	2	1	1	0	0	0	0	0	0	17	100.0%	66.79
9/19 at SEA Titans: 3	7 7	3 / 3	2	1	1	0	0	0	0	0	0	17	100.0%	66.79
Opponents: 7	7	2 / 2	2	0	0	0	0	0	0	0	0	14	100.0%	100.0
9/26 IND	·	2, 2	_								Ů		100.070	100.0
Titans: 7	8	2 / 2	2	0	0	0	0	0	0	0	0	15	100.0%	100.0
Opponents: 3	3	2 / 2	0	2	2	0	0	0	0	0	0	6	100.0%	0.09
10/3 at NYJ														
Titans: 8	7	2 / 2	2	0	0	0	0	0	0	0	0	15	100.0%	100.0
Opponents: 7	7 3	3 / 3	2	1	1	0	0	0	0	0	0	17	100.0%	66.7
10/10 at JAX														
Titans: 7	7 6	3 / 3	3	0	0	0	0	0	0	0	0	20	100.0%	100.0
Opponents: 6	7 6 Dwn Int	3 / 5	3	0	0	1	0	1	0	0	0	19	60.0%	60.0
10/18 BUF Titans: 7		4/4	4	0	0	0	0	0	0	0	0	7	100.0%	100.0
Opponents: 3	8	1 / 1 2 / 2	1	1	0 1	0	0	0	0	0	0	, 11	100.0%	50.0
10/24 KC	8	212		- 1	- 1	U	U	U	0	U	U	11	100.0%	30.0
Titans: 7	7	2 / 2	2	0	0	0	0	0	0	0	0	14	100.0%	100.0
Opponents:		0 / 0	0	0	0	0	0	0	0	0	0	0	-	-
10/31 at IND														
Titans:		0 / 0	0	0	0	0	0	0	0	0	0	0	-	-
Opponents: 7	7 7 7	4 / 4	4	0	0	0	0	0	0	0	0	28	100.0%	100.0
11/7 at LAR														
Titans: 7	7 7	3 / 3	3	0	0	0	0	0	0	0	0	21	100.0%	100.0
Opponents: 3	7	2 / 2	1	1	1	0	0	0	0	0	0	10	100.0%	50.0
11/14 NO		0.4.0							_			4-	400.00/	
Titans: 7	7 3	3 / 3	2	1	1	0	0	0	0	0	0	17	100.0%	66.7
Opponents: 3 11/21 HOU		1 / 1	0	1	1	0	0	0	0	0	0	3	100.0%	0.09
Titans: 7		1/1	1	0	0	0	0	0	0	0	0	7	100.0%	100.0
Opponents: 3	6 7	3 / 3	2	1	1	0	0	0	0	0	0	, 16	100.0%	66.7
11/28 at NE	0 1	0,0	_								Ů	10	100.070	
Titans: 6	Int	1 / 2	1	0	0	1	0	0	0	0	0	6	50.0%	50.0
Opponents: 7	3	2 / 2	1	1	1	0	0	0	0	0	0	10	100.0%	50.0
12/12 JAX														
Titans: 7	7	2 / 2	2	0	0	0	0	0	0	0	0	14	100.0%	100.0
Opponents:		0 / 0	0	0	0	0	0	0	0	0	0	0	-	-
12/19 at PIT														
Titans: 7	3	2 / 2	1	1	1	0	0	0	0	0	0	10	100.0%	50.0
Opponents: 7		1 / 1	1	0	0	0	0	0	0	0	0	7	100.0%	100.0
12/23 SF		0 / 0	_	0	0	^	0	0	0	^	0	0	_	_
Titans: Opponents:		0 / 0	0	0	0	0	0 0	0 0	0 0	0	0	0	-	-
1/2 MIA		0,0		J	J	J	J	J	J	J	J	J		
Titans:		0 / 0	0	0	0	0	0	0	0	0	0	0	-	_
Opponents:		0 / 0	0	0	0	0	0	0	0	0	0	0	-	-
1/9 at HOU								-						
Titans:		0 / 0	0	0	0	0	0	0	0	0	0	0	-	-
Opponents:		0 / 0	0	0	0	0	0	0	0	0	0	0	-	-
TOTALS														
Titans:		26 / 27	23	3	3	1	0	0	0	0	0	169	96.3%	85.2
Opponents:		28 / 30	19	9	9	1	0	1	0	0	0	158	93.3%	63.3

				T	ITANS TAK	EAWAYS	<u> </u>			
Game	Qtr	Scrim.	Player	Turnover	Caused by	Takeaway	at	Ret. Yds.	Results	Pts.
9/12 ARI	3	ARI 23	K. Murray	Interception		K. Byard	ARI 44	12	Touchdown	7
10/3 at NYJ	2	NYJ 27	Z. Wilson	Interception		K. Fulton	NYJ 45	13	Field Goal	3
10/10 at JAX	1	JAX 25	D. Arnold	Fumble	E. Molden	K. Byard	JAX 30	30	Touchdown	7
10/10 at JAX	4	TEN 6	T. Lawrence	Interception		K. Byard	TEN -5	0	Game	0
10/18 BUF	2	BUF 25	J. Allen	Interception	D. Autry	K. Byard	BUF 27	16	Touchdown	7
10/24 KC	2	KC 25	P. Mahomes	Interception	D. Long Jr.	R. Evans	KC 46	0	Touchdown	7
10/24 KC	2	KC 35	P. Mahomes	Fumble	K. Byard	M. Farley	TEN 48	1	Field Goal	3
10/24 KC	4	TEN 14	M. Hardman	Fumble	M. Farley	R. Evans	TEN 4	0	Game	0
10/31 at IND	2	TEN 45	T. Lewis	Fumble	,	A. Firkser	TEN 43	0	Touchdown	7
10/31 at IND	4	IND 8	C. Wentz	Interception		E. Molden	IND 2	2	Touchdown	7
10/31 at IND	5	IND 27	C. Wentz	Interception		K. Byard	IND 46	14	Field Goal	3
11/7 at LAR	2	LAR 10	M. Stafford	Interception	J. Simmons	D. Long Jr.	LAR 8	6	Touchdown	7
11/7 at LAR	2	LAR 21	M. Stafford	Interception		K. Byard	LAR 24	24	Touchdown	7
11/14 NO	3	TEN 35	D. Harris	Fumble	D. Cole	T. Carter	NO 19	0	Touchdown	7
12/12 JAX	3	JAX 45	T. Lawrence	Interception		R. Evans	TEN 43	1	Punt	0
12/12 JAX	3	TEN 36	T. Lawrence	Interception		J. Brown	TEN 31	2	Punt	0
12/12 JAX	4	JAX 31	T. Lawrence	Interception		K. Fulton	TEN 18	0	Punt	0
12/12 JAX	4	JAX 12	T. Lawrence	Interception		B. Skrine	JAX 31	17	Field Goal	3
Γakeaway Sea	son To	otals:								
				Ta	akeaways resulte	ed in				
	lo.	TD	FG	FG Att. Punt	Downs	Int. Fu	m. Saf.	Game	Half	Pts.
	18	9	4	4 3	0	0 (0	2	0	75
				7	TITANS GIV	EAWAYS				
Game	Qtr	Scrim.	Player	Turnover	Caused by	Takeaway	at	Ret. Yds.		Pts
9/12 ARI	1	TEN 19	R. Tannehill	Fumble	C. Jones	C. Peters	TEN 5	4	Touchdown	7
9/12 ARI	3	TEN 30	R. Tannehill	Interception	J. Watt	 Simmons 	50	-3	Punt	0
9/12 ARI	3	TEN 43	R. Tannehill	Fumble	C. Jones	M. Golden	TEN 33	0	Touchdown	7
9/19 at SEA	2	TFN 18	R Tannahill	Fumble	A Rohinson	K Hyder	TEN 6	Λ	Touchdown	7

					17 (140 OITE/ (11	,,,,				
Game	Qtr	Scrim.	Player	Turnover	Caused by	Takeaway	at	Ret. Yds.	Results	Pts.
9/12 ARI	1	TEN 19	R. Tannehill	Fumble	C. Jones	C. Peters	TEN 5	4	Touchdown	7
9/12 ARI	3	TEN 30	R. Tannehill	Interception	J. Watt	I. Simmons	50	-3	Punt	0
9/12 ARI	3	TEN 43	R. Tannehill	Fumble	C. Jones	M. Golden	TEN 33	0	Touchdown	7
9/19 at SEA	2	TEN 18	R. Tannehill	Fumble	A. Robinson	K. Hyder	TEN 6	0	Touchdown	7
9/26 IND	1	IND 45	R. Tannehill	Interception		D. Leonard	IND 43	4	Touchdown	7
9/26 IND	2	IND 26	R. Tannehill	Interception		K. Moore II	IND 21	32	Field Goal	3
9/26 IND	3	IND 19	N. Westbrook-Ikhine	Fumble	R. Ya-Sin	R. Ya-Sin	IND 5	13	Punt	0
10/18 BUF	1	TEN 42	R. Tannehill	Interception		J. Poyer	BUF 35	17	Field Goal	3
10/24 KC	3	KC 19	R. Tannehill	Interception		W. Gay	KC 19	1	Missed FG	0
10/31 at IND	1	TEN 28	R. Tannehill	Interception		K. Moore II	TEN 39	32	Touchdown	7
10/31 at IND	2	TEN 45	R. Tannehill	Interception		T. Lewis	IND 48	8	Fumble	0
11/7 at LAR	1	TEN 39	R. Tannehill	Interception		J. Ramsey	LAR 44	6	Field Goal	3
11/21 HOU	1	HOU 18	R. Tannehill	Interception		K. Grugier-Hill	HOU 12	82	Field Goal	3
11/21 HOU	3	TEN 35	C. Rogers	Fumble		T. Smith	TEN 5	0	Touchdown	7
11/21 HOU	4	HOU 25	R. Tannehill	Interception		D. King	HOU 1	0	Punt	0
11/21 HOU	4	TEN 26	R. Tannehill	Interception		D. King	TEN 40	25	Field Goal	3
11/21 HOU	4	HOU 47	R. Tannehill	Interception		T. Mitchell	HOU 30	22	Punt	0
11/28 at NE	2	NE 38	D. Hilliard	Fumble	D. Godchaux	K. Dugger	NE 32	0	Field Goal	3
11/28 at NE	3	TEN 24	D. Foreman	Fumble	J. Jackson	J. Mills	NE 37	0	Punt	0
11/28 at NE	4	NE 2	R. Tannehill	Interception	D. McCourty	J. Jackson	NE -9	0	Field Goal	3
11/28 at NE	4	NE 43	K. Blasingame	Fumble	K. Van Noy	J. Tavai	NE 42	0	Game	0
12/19 at PIT	2	TEN 20	A. Firkser	Fumble	A. Maulet	M. Fitzpatrick	TEN 36	-1	Field Goal	3
12/19 at PIT	3	TEN 42	R. McMath	Fumble	C. Sutton	J. Haden	TEN 41	0	Field Goal	3
12/19 at PIT	4	PIT 42	R. Tannehill	Interception	T. Charlton	J. Schobert	PIT 46	23	Field Goal	3
12/19 at PIT	4	TEN 36	R. Tannehill	Fumble		T. Watt	TEN 35	0	Field Goal	3

Giveaway Season Totals:

				Giv	eaways resu	ılted in					
No.	TD	FG	FG Att.	Punt	Downs	Int.	Fum.	Saf.	Game	Half	Pts.
25	6	11	12	5	0	0	1	0	1	0	75

FIRST DOWNS EARNED

Total first downs earned (parentheses indicates number earned on third or fourth down)

NAME	RUSHING	PASSING	RECEIVING	PENALTY	TOTAL
Ryan Tannehill	29 (19)	158 (51)			187 (70)
Derrick Henry	49 (12)	1	7		57 (12)
A.J. Brown	2 (1)		31 (10)		33 (11)
PENALTY				29 (11)	29 (11)
D'Onta Foreman	16 (5)		5		21 (5)
Nick Westbrook-Ikhine			17 (7)		17 (7)
Julio Jones			15 (5)		15 (5)
Jeremy McNichols	4		11 (6)		15 (6)
Dontrell Hilliard	9 (2)		5 (1)		14 (3)
Chester Rogers			11 (4)		11 (4)
Anthony Firkser			11 (6)		11 (6)
MyCole Pruitt			10 (1)		10 (1)
Geoff Swaim			10 (2)		10 (2)
Marcus Johnson	1		7 (3)		8 (3)
Josh Reynolds			6 (2)		6 (2)
Adrian Peterson	4 (1)				4 (1)
Dez Fitzpatrick			4 (1)		4 (1)
Cody Hollister			4 (1)		4 (1)
Cameron Batson	1		2		3 ()
Tommy Hudson			2 (1)		2 (1)
Darrynton Evans			1 (1)		1 (1)
Khari Blasingame	1				1 ()
Matthias Farley		1 (1)			1 (1)
Amani Hooker			1 (1)		1 (1)
Mekhi Sargent	1 (1)				1 (1)
TITANS TOTALS	117 (41)	160 (52)	160 (52)	29 (11)	466 (156)

Note: One first down awarded to both passer and receiver on passes resulting in first down.

				KICK	OFF AN					
		NI-		0	TITANS				0.4.4	0::-::1:
D4D015V		No.		Opp.	Ret.	Ret.			Out of	Onside
BADGLEY	No.	In EZ	ТВ	Ret.	Yds.	Avg.	FC	Squib	Bounds	Rec. / Att.
9/12 ARI	3	2	2	11	22	22.0	0	0	0	0 / 0
BADGLEY TOTALS	3	2	2	1	22	22.0	0	0	0	0 / 0
		No.		Opp.	Ret.	Ret.			Out of	Onside
BULLOCK	No.	In EZ	ТВ	Ret.	Yds.	Avg.	FC	Squib	Bounds	Rec. / Att.
9/19 at SEA	7	4	4	3	30	10.0	0	0	0	0 / 0
9/26 IND	5	3	3	2	33	16.5	0	0	0	0 / 0
10/3 at NYJ	7	5	3	4	81	20.3	0	0	0	0 / 0
10/10 at JAX	7	5	3	4	85	21.3	0	0	0	0/0
10/18 BUF	7	7	4	3	77	25.7	0	0	0	0 / 0
10/24 KC	6	6	6	0	0	-	0	0	0	0/0
10/31 at IND	7	7	4	3	76	25.3	0	0	0	0 / 0
11/7 at LAR	5	3	3	2	34	17.0	0	0	0	0/0
11/14 NO	6	2	0	6	127	21.2	0	1	0	0 / 0
11/21 HOU	3	2	2	1	17	17.0	0	0	0	0/0
11/28 at NE	3	2	0	3	84	28.0	0	0	0	0 / 0
12/12 JAX	5	5	4	1	16	16.0	0	0	0	0 / 0
12/19 at PIT	4	2	2	2	38	19.0	0	0	0	0 / 0
12/23 SF						-				1
1/2 MIA						-				1
1/9 at HOU						-				1
BULLOCK TOTALS	72	53	38	34	698	20.5	0	1	0	0 / 0
TEAM TOTALS	75	55	40	35	720	20.6	0	1	0	0 / 0

OPPONENTS

		No.		Titans	Ret.	Ret.			Out of	Onside
	No.	In EZ	ТВ	Ret.	Yds.	Avg.	FC	Squib	Bounds	Rec. / Att
9/12 ARI	7	6	6	1	14	14.0	0	0	0	0 / 0
9/19 at SEA	7	2	1	6	100	16.7	0	0	0	0 / 0
9/26 IND	4	2	2	2	31	15.5	0	0	0	0 / 0
10/3 at NYJ	6	6	6	0	0	-	0	0	0	0/0
10/10 at JAX	4	4	4	0	0	-	0	0	0	0 / 0
10/18 BUF	7	0	0	7	132	18.9	0	0	0	0 / 0
10/24 KC	2	2	1	1	17	17.0	0	0	0	0 / 0
10/31 at IND	5	5	5	0	0	-	0	0	0	0/0
11/7 at LAR	5	4	2	2	50	25.0	0	0	0	0 / 1
11/14 NO	5	1	1	3	54	18.0	0	0	0	0 / 1
11/21 HOU	6	1	1	5	88	17.6	0	0	0	0 / 0
11/28 at NE	9	6	5	4	88	22.0	0	0	0	0/0
12/12 JAX	1	0	0	1	25	25.0	0	0	0	0 / 0
12/19 at PIT	6	4	4	2	40	20.0	0	0	0	0 / 0
12/23 SF						-				1
1/2 MIA						-				1
1/9 at HOU						-				1
TOTALS	74	43	38	34	639	18.8	0	0	0	0 / 2

INSTANT REPLAY ANALYSIS

CHALLENGES BY TITANS

Game	Qtr	Time	Dwn	Dist	Play	Review Result	Explanation
9/12 ARI					(none)		
9/19 at SEA					(none)		
9/26 IND	3	1:15	1	10	P. Campbell 11-yard reception to IND 43	Reversed	P. Campbell did not secure the pass
10/3 at NYJ					(none)		
10/10 at JAX					(none)		
10/18 BUF					(none)		
10/24 KC	1	3:50	1	10	R. Tannehill incomplete pass to A.J. Brown	Reversed	R.Tannehill 46-yard pass to A.J. Brown to KC 40
10/31 at IND	3	4:03	3	12	R. Tannehill incomplete pass to A.J. Brown	Reversed	R. Tannehill 10-yard pass to A.J. Brown to TEN 21
11/7 at LAR					(none)		
11/14 NO					(none)		
11/21 HOU					(none)		
11/28 at NE	2	14:29	3	1	R. Tannehill pass to N. Westbrook-Ikhine for no gain	Reversed	R. Tannehill 1-yard touchdown pass to N. Westbrook-Ikhine
12/12 JAX					(none)		
12/19 at PIT					(none)		

Total challenges by Titans: 4 Calls reversed: 4

CHALLENGES BY OPPONENTS

Game	Qtr	Time	Dwn	Dist	Play	Review Result	Explanation
9/12 ARI					(none)		
9/19 at SEA					(none)		
9/26 IND					(none)		
10/3 at NYJ					(none)		
10/10 at JAX	3	11:07	2	2	R. Tannehill incomplete pass to G. Swaim	Upheld	R. Tannehill arm was moving forward; no fumble
10/18 BUF					(none)		
10/24 KC					(none)		
10/31 at IND					(none)		
11/7 at LAR					(none)		
11/14 NO					(none)		
11/21 HOU	2	13:43	3	6	T. Taylor incomplete pass to N. Collins in end zone	Upheld	N. Collins did not get two feet inbounds
11/21 HOU	3	9:59	3	2	R. Burkhead 1-yard rush to TEN 38	Upheld	R. Burkhead did not reach the line to gain
11/28 at NE					(none)		
12/12 JAX					(none)		
12/19 at PIT					(none)		

Total challenges by Opponents: 3 Calls reversed: 0

CHALLENGES BY REVIEW ASSISTANT

	TREVIEW NOOIS I WATER						
Game	Qtr	Time	Dwn	Dist	Play	Review Result	Explanation
9/12 ARI	1	8:36	2	11	C. Peters 5-yard fumble return for touchdown	Reversed	C. Peters 4-yard fumble return to TEN 1
9/19 at SEA	2	1:15	3	5	J. Jones 6-yard touchdown catch in back of end zone	Reversed	J. Jones did not get both feet inbounds
9/19 at SEA	4	:34	3	1	D. Henry 5-yard touchdown run	Reversed	D. Henry 4-yard run to SEA 1
9/26 IND					(none)		
10/3 at NYJ	5	9:56	2	10	K. Cole 10-yard catch to NYJ 35 for first down	Reversed	K. Cole 9-yard catch with no first down
10/10 at JAX	4	10:46	3	5	T. Lawrence 5-yard touchdown run	Reversed	T. Lawrence 4-yard run to TEN 1
10/18 BUF					(none)		
10/24 KC	4	8:24	4	18	P. Mahomes sacked, fumble recovered by D.Long	Reversed	P. Mahomes sacked by D. Autry, down by contact
10/31 at IND					(none)		
11/7 at LAR	3	8:25	3	4	M. Stafford 4-yard touchdown pass to T. Higbee	Reversed	T. Higbee stepped out of bounds (illegal touching)
11/14 NO					(none)		
11/21 HOU					(none)		
11/28 at NE					(none)		
12/12 JAX					(none)		
12/19 at PIT	3	1:49	3	1	D. Foreman 4-yard run; fumble recovered by C. Heyward	Reversed	D. Foreman 4-yard run for 1st down; down by contact
12/19 at PIT	4	:46	4	7	R. Tannehill 6-yard pass to N. Westbrook-Ikhine	Upheld	N. Westbrook short of the line to gain

Total reviews by Assistant: 9 Calls reversed: 8



LAST WEEK'S PLAY-BY-PLAY

National Football League Game Summary

NFL Copyright © 2021 by The National Football League. All rights reserved. This summary and play-by-play is for the express purpose of assisting media in their coverage of the game; any other use of this material is prohibited without the written permission of the National Football League.

Date: Sunday, 12/19/2021 **Tennessee Titans at Pittsburgh Steelers** Start Time: 1:02 PM EST

at Heinz Field, Pittsburgh, PA

———— Game Day Weather -

Game Weather: Cloudy

Temp: 34° F (1.1° C) Humidity: 63%, Wind: N 10 mph

Played Open Stadium on Turf: Grass

Outdoor Weather: Cloudy, Wind Chill: 26

- Officials

Referee: Rogers, Brad (126) Umpire: Paganelli, Carl (124) Down Judge: Payne, Kent (79)

Line Judge: Eaton, Thomas (87) Field Judge: Santi, Aaron (50) Side Judge: Pender, Dominique (114)

Back Judge: Steed, Greg (12) Replay Official: Brown, Kevin (0)

Lineups

Tennessee Titans							Pittsburg	gh Steelers		
	Offense			Defense			Offense			Defense
WR	2 J.Jones	DT	95	K.Peko	WR	18	D.Johnson	DT	97	C.Heyward
TE	85 M.Pruitt	NT	90	N.Jones	WR	11	C.Claypool	DE	95	C.Wormley
LT	77 T.Lewan	DT	98	J.Simmons	LT	65	D.Moore	NT	99	H.Mondeaux
LG	62 A.Brewer	OLB	58	H.Landry	LG	77	J.Leglue	LOLB	90	T.Watt
С	60 B.Jones	OLB	48	B.Dupree	С	53	K.Green	LILB	55	D.Bush
RG	64 N.Davis	ILB	54	R.Evans	RG	51	T.Turner	RILB	93	J.Schobert
RT	72 D.Quessenberry	LB	41	Z.Cunningham	RT	76	C.Okorafor	ROLB	56	A.Highsmith
TE	87 G.Swaim	СВ	26	K.Fulton	TE	81	Z.Gentry	LCB	23	J.Haden
WR	15 N.Westbrook-Ikhine	СВ	38	B.Skrine	TE	88	P.Freiermuth	RCB	20	C.Sutton
QB	17 R.Tannehill	S	31	K.Byard	QB	7	B.Roethlisberger	SS	34	Te.Edmunds
RB	40 D.Hilliard	S	37	A.Hooker	RB	22	N.Harris	FS	39	M.Fitzpatrick

Substitutions — Substitutions

P 6 B.Kern, RB 7 D.Foreman, K 14 R.Bullock, WR 16 C.Hollister, S 21 M.Farley, CB 23 C.Jones, CB 24 E.Molden, RB 28 J.McNichols, DB 29 D.Cruikshank, CB 30 G.Mabin, FB 45 K.Blasingame, LS 46 M.Cox, LB 49 N.Dzubnar, OLB 50 D.Roberson, LB 53 D.Cole, LB 55 J.Brown, G 61 C.Levin, T 71 K.Lamm, OL 75 D.Radunz, WR 80 C.Rogers, WR 81 R.McMath, TE 86 A.Firkser, OLB 92 O.Adeniyi, DL 96 D.Autry, DE 97 K.Strong

P 6 P.Harvin, K 9 C.Boswell, WR 13 J.Washington, WR 14 R.McCloud, WR 15 C.White, DB 21 T.Norwood, RB 24 B.Snell, CB 25 A.Witherspoon, LB 27 M.Allen, S 28 M.Killebrew, RB 29 K.Ballage, CB 31 J.Layne, CB 35 A.Maulet, LB 41 R.Spillane, CB 42 J.Pierre, FB 44 D.Watt, LS 46 C.Kuntz, OLB 48 D.Tuszka, ILB 54 U.Gilbert, OT 71 J.Haeg, OT 72 Z.Banner, DT 73 C.Davis, OL 79 R.Coward, DE 92 I.Loudermilk, DE 98 T.Charlton

	Did Not Play		Did Not Play
QB 5 L.Woodside		QB 2 M.Rudolph	
	Not Active —————		Not Active ————

CB 20 J.Jenkins, LB 42 Jo.Jones, LB 51 D.Long, C 52 D.Munyer, G 76 R.Saffold, DL 91 L.Murchison, DT 93 T.Tart

QB 3 D.Haskins, RB 26 A.McFarland, LB 45 B.Johnson, TE 87 K.Rader, DE 96 I.Buggs

Field Goals (made () & missed)									
R.Bullock			(26) (32)	C.Boswell	(36) 56SH (28) (46) (48)				
				1	2	3	4	ОТ	Tot
	_	-		10	•	•	•	•	

VISITOR: Tennessee Titans 10 3 0 0 0 13 HOME: Pittsburgh Steelers 0 3 7 9 0 19

Team	Qtr	Time	Play Description (Extra Point) (Drive Info)	Visitor	Home
Titans	1	7:41	R.Tannehill 1 yd. run (R.Bullock kick) (6-25, 2:29)	7	0
Titans	1	1:13	R.Bullock 26 yd. Field Goal (11-45, 4:54)	10	0
Steelers	2	10:35	C.Boswell 36 yd. Field Goal (5-18, 2:11)	10	3
Titans	2	0:18	R.Bullock 32 yd. Field Goal (19-64,10:17)	13	3
Steelers	3	3:08	B.Roethlisberger 1 yd. run (C.Boswell kick) (8-63, 3:59)	13	10
Steelers	4	13:24	C.Boswell 28 yd. Field Goal (7-31, 2:26)	13	13
Steelers	4	7:20	C.Boswell 46 yd. Field Goal (4-4, 1:56)	13	16
Steelers	4	4:29	C.Boswell 48 yd. Field Goal (4-5, 2:07)	13	19
Daid Attanda	nco. EO E2	1		Tie	2.00

Paid Attendance: 59,521 Time: 3:09

Final Individual Statistics

				Fi	nal	Ind	livid	ual	Sta	atistic	S						
	Ten	nesse	ee Tit	ans							Pitts	sburg	h Ste	elers			
RUSHING			ATT	YDS	AVG	LG	TD	RUSH	ING				ATT	YDS	AVG	LG	TD
D.Foreman			22	108	4.9	20	0	N.Harı	ris				12	18	1.5	7	0
D.Hilliard			9	49	5.4	15	0	D.Johr	nson				1	10	10.0	10	0
J.McNichols			6	26	4.3	9	0	C.Clay	loog				1	7	7.0	7	0
R.Tannehill			5	18	3.6	11	1	_	thlisbei	aer			3	0	0.0	1	1
Total			42	201	4.8	20	1	Total		J.			17	35	2.1	10	1
PASSING	ATT	СМР	YDS	SK/YD	TD L	G IN	RT	PASS	ING		ATT	СМР	YDS	SK/YD	TD I	G IN	RT
R.Tannehill	32	23	153	4/36	0 1	8 1	68.9	B.Roe	thlisbei	ger	25	16	148	3/15	0	19 0	80.1
Total	32	23	153	4/36	0 1	8 1	68.9	Total			25	16	148	3/15	0	19 0	80.1
PASS RECEIVING		TAR	REC	YDS	AVG	LG	TD	PASS	RECE	IVING		TAR	REC	YDS	AVG	LG	TD
N.Westbrook-Ikhine		7	4	32	8.0	12	0	D.Johr	nson			5	5	38	7.6	16	0
C.Rogers		4	4	30	7.5	13	0	P.Frei	ermuth			4	4	37	9.3	14	0
D.Hilliard		6	4	10	2.5	5	0	J.Wasl	hingtor	1		5	3	36	12.0	19	0
J.McNichols		3	3	25	8.3	11	0	N.Harı	-			5	2	8	4.0	5	0
D.Foreman		3	2	27	13.5	18	0	Z.Gen				1	1	17	17.0	17	0
A.Firkser		2	2	19	9.5	11	0	R.McC	,			3	1	0	0.0	0	0
G.Swaim		2	1	5	5.0	5	0	C.Clay				2	0	12	0.0	12	0
C.Hollister		2	1	5	5.0	5	0	C.Clay	pooi			2	O	12	0.0	12	O
M.Pruitt		1	1	1	1.0	1	0										
		-	-														
R.McMath		1	1	-1	-1.0	-1	0										
J.Jones		1	0	0	0.0	0	0	-				0.5	4.	4.40	0.0	40	
Total		32	23	153	6.7	18	0	Total				25	16	148	9.3	19	0
INTERCEPTIONS			NO	YDS	AVG	LG	TD	INTE		IONS			NO	YDS	AVG	LG	TD
			_				_	J.Scho	bert				1	23	23.0	23	0
Total			0	0	0	0	0	Total					1	23	23.0	23	0
PUNTING	NO	YDS	AVG	NET	ТВ	IN20	LG	PUNT	ING		NO	YDS	AVG	NET	ТВ	IN20	LG
B.Kern	3	143	47.7	34.7	0	0	54	P.Harv	/in		5	199	39.8	30.2	0	1	51
Total	3	143	47.7	34.7	0	0	54	Total			5	199	39.8	30.2	0	1	51
PUNT RETURNS		NO	YDS	AVG	FC	LG	TD	PUNT	RETU	RNS		NO	YDS	AVG	FC	LG	TD
C.Rogers		2	48	24.0	1	55	0	R.McC	loud			3	39	13.0	0	17	0
[OUT OF BOUNDS]		2	0	0.0	0	0	0										
Total		2	48	24.0	1	55	0	Total				3	39	13.0	0	17	0
KICKOFF RETURNS		NO	YDS	AVG	FC	LG	TD	KICK	OFF R	ETURNS		NO	YDS	AVG	FC	LG	TD
C.Rogers		2	40	20.0	0	21	0	R.McC	loud			2	38	19.0	0	20	0
[TOUCHBACK]		4	0	0.0	0	0	0	[TOUC	CHBACI	(]		2	0	0.0	0	0	0
Total		2	40	20.0	0	21	0	Total				2	38	19.0	0	20	0
Tennessee Ti	itans																
FUMBLES				FUM	LOST	. 0/	WN-REC	YDS	TD	FORCED	OPP	-REC	YDS	TD	OUT-	BDS	
R.Tannehill				2	! 1		0	-1	0	0		0	0	0		0	
C.Rogers				1	0)	1	0	0	0		0	0	0		0	
A.Firkser				1	1		0	0	0	0		0	0	0		0	
R.McMath				1	1		0	0	0	0		0	0	0		0	
A.Brewer				0) 0)	1		0	0		0	0	0		0	
Total				5			2		0	0		0	0	0		0	
Pittsburgh S	teelers																
FILISDURGII SI	.ceiei S	•		F1.55			4/NI DEC	VDC	TD	FORCES	000	DEC	VDC	TD	O.1.=	DDC	

OWN-REC YDS TD

FORCED

OPP-REC

YDS

-1

TD

FUM LOST

FUMBLES

A.Maulet

J.Pierre

C.Sutton

D.Tuszka

M.Fitzpatrick

OUT-BDS

Final Individual Statistics

J.Haden	0	0	C	0	0	0	1	0	0	0
T.Watt	0	0	C	0	0	0	1	0	0	0
Total	0	0	C	0	0	4	3	-1	0	0

Final Team Statistics

TOTAL FIRST DOWNS By Rushing 14	12 2 7 3
	7
By Passing 8	3
By Penalty 0	
THIRD DOWN EFFICIENCY 8-18-44.4%	2-11-18.2%
FOURTH DOWN EFFICIENCY 1-2-50.0%	0-0-0.0%
TOTAL NET YARDS 318	168
Total Offensive Plays (inc. times thrown passing) 78	45
Average gain per offensive play 4.1	3.7
NET YARDS RUSHING 201	35
Total Rushing Plays 42	17
Average gain per rushing play 4.8	2.1
Tackles for a loss-number and yards 0-0	2-8
NET YARDS PASSING	133
Times thrown - yards lost attempting to pass 4-36	3-15
Gross yards passing 153	148
PASS ATTEMPTS-COMPLETIONS-HAD INTERCEPTED 32-23-1	25-16-0
Avg gain per pass play (inc.# thrown passing) 3.3	4.8
KICKOFFS Number-In End Zone-Touchbacks 4-2-2	6-4-4
PUNTS Number and Average 3-47.7	5-39.8
Had Blocked 0	0
FGs - PATs Had Blocked 0-0	0-0
Net Punting Average 34.7	30.2
TOTAL RETURN YARDAGE (Not Including Kickoffs) 48	62
No. and Yards Punt Returns 2-48	3-39
No. and Yards Kickoff Returns 2-40	2-38
No. and Yards Interception Returns 0-0	1-23
PENALTIES Number and Yards 7-68	5-30
FUMBLES Number and Lost 5-3	0-0
TOUCHDOWNS 1	1
Rushing 1	1
Passing 0	0
EXTRA POINTS Made-Attempts 1-1	1-1
Kicking Made-Attempts 1-1	1-1
FIELD GOALS Made-Attempts 2-2	4-5
RED ZONE EFFICIENCY 1-4-25%	1-3-33%
GOAL TO GO EFFICIENCY 1-2-50%	1-1-100%
SAFETIES 0	0
FINAL SCORE 13	19
TIME OF POSSESSION 39:08	20:52

Ball Possession And Drive Chart

Tennessee Titans

#	Time Recd	Time Lost		How Ball Obtained	Drive Began	# Play	Yds Gain	Yds Pen	Net Yds	1st Down	Last Scrm	How Given Up
1	13:23	11:16	2:07	Punt	TEN 30	3	2	0	2	0	TEN 32	Punt
2	10:10	7:41	2:29	Punt	PIT 25	6	25	0	25	3	* PIT 1	Touchdown
3	6:07	1:13		Punt	TEN 47	11	40	5	45	3	* PIT 8	Field Goal
4	14:18	12:46		Punt	TEN 15	3	13	0	13	0	TEN 20	Fumble
5	10:35	0:18	10:17	Kickoff	TEN 22	19	79	-15	64	6	* PIT 14	Field Goal
6	15:00	11:26	3:34	Kickoff	TEN 25	5	24	0	24	1	TEN 49	Punt
7	10:10	7:07	3:03	Punt	TEN 20	5	0	0	0	1	TEN 20	Punt
8	3:08	0:50		Kickoff	TEN 25	6	16	0	16	1	TEN 42	Fumble
9	13:24	9:16		Kickoff	TEN 25	7	43	-10	33	2	PIT 42	Interception
10	7:20	6:36	0:44	Kickoff	TEN 25	2	10	0	10	1	TEN 36	Fumble
11	4:29	0:27	4:02	Kickoff	TEN 25	13	65	0	65	4	* PIT 16	Downs

(334) Average TEN 30

Pittsburgh St	eelers
---------------	--------

#	Time Recd	Time Lost		How Ball Obtained	Drive Began	# Play	Yds Gain	Yds Pen	Net Yds	1st Down	Last Scrm	How Given Up
1	15:00	13:23	1:37	Kickoff	PIT 25	4	18	0	18	1	PIT 43	Punt
2	11:16	10:10	1:06	Punt	PIT 35	3	4	0	4	0	PIT 39	Punt
3	7:41	6:07	1:34	Kickoff	PIT 25	3	-4	0	-4	0	PIT 21	Punt
4	1:13	14:18	1:55	Kickoff	PIT 28	4	22	-5	17	1	PIT 45	Punt
5	12:46	10:35	2:11	Fumble	TEN 36	5	23	-5	18	1	* TEN 18	Field Goal
6	0:18	0:00	0:18	Kickoff	PIT 22	4	40	0	40	2	TEN 38	Missed FG
7	11:26	10:10	1:16	Punt	PIT 23	3	-4	5	1	0	PIT 24	Punt
8	7:07	3:08	3:59	Punt	PIT 37	8	39	24	63	5	* TEN 1	Touchdown
9	0:50	13:24	2:26	Fumble	TEN 41	7	22	9	31	2	* TEN 10	Field Goal
10	9:16	7:20	1:56	Interception	TEN 31	4	4	0	4	0	TEN 27	Field Goal
11	6:36	4:29	2:07	Fumble	TEN 35	4	5	0	5	0	TEN 30	Field Goal
12	0:27	0:00	0:27	Downs	PIT 10	1	-1	0	-1	0	PIT 10	End of Game

(462) Average PIT 38

^{*} inside opponent's 20

Time of	Possession by Quarter	1st	2nd	3rd	4th	ОТ	Total
Visitor	Tennessee Titans	9:30	11:49	8:55	8:54		39:08
Home	Pittsburgh Steelers	5:30	3:11	6:05	6:06		20:52

Kickoff Drive No.-Start Average

Titans: 6 - TEN 24

Steelers: 4 - PIT 25

Final Defensive Statistics

Tennessee Titans			Re	egular	Defens	ive Pl	ays					S	pecial '	Team	ıs			Misc		
	TKL	AST	СОМВ	SK	/ YDS	TFL	Q	IN	PD	FF	FR	TKL	AST	FF	FR	BL	TKL	AST	FF	FR
Z.Cunningham	4	2	6	0	0	0	0	0	0	0	0	0	0	0	0	0	0	0	0	0
R.Evans	3	2	5	0	0	0	0	0	0	0	0	0	0	0	0	0	0	0	0	0
N.Jones	3	1	4	1	5	2	1	0	0	0	0	0	0	0	0	0	0	0	0	0
E.Molden	3	1	4	0	0	1	0	0	0	0	0	0	0	0	0	0	0	0	0	0
K.Byard	3	1	4	0	0	0	0	0	0	0	0	0	0	0	0	0	0	0	0	0
K.Fulton	3	0	3	0	0	0	0	0	0	0	0	0	0	0	0	0	0	0	0	0
B.Skrine	2	1	3	0	0	0	0	0	0	0	0	0	0	0	0	0	0	0	0	0
H.Landry	2	0	2	0	0	0	0	0	0	0	0	0	0	0	0	0	0	0	0	0
B.Dupree	1	1	2	1	9	1	1	0	0	0	0	0	0	0	0	0	0	0	0	0
J.Simmons	1	1	2	0	0	0	0	0	1	0	0	0	0	0	0	0	0	0	0	0
K.Strong	1	1	2	0	0	0	0	0	0	0	0	0	0	0	0	0	0	0	0	0
A.Hooker	1	1	2	0	0	0	0	0	0	0	0	0	0	0	0	0	0	0	0	0
D.Autry	1	0	1	1	1	1	1	0	0	0	0	0	0	0	0	0	0	0	0	0
K.Peko	1	0	1	0	0	0	0	0	0	0	0	0	0	0	0	0	0	0	0	0
N.Dzubnar	0	1	1	0	0	0	0	0	0	0	0	1	0	0	0	0	0	0	0	0
G.Mabin	0	0	0	0	0	0	0	0	1	0	0	0	0	0	0	0	0	0	0	0
D.Cole	0	0	0	0	0	0	0	0	0	0	0	2	0	0	0	0	0	0	0	0
D.Cruikshank	0	0	0	0	0	0	0	0	0	0	0	1	0	0	0	0	0	0	0	0
R.McMath	0	0	0	0	0	0	0	0	0	0	0	0	1	0	0	0	1	0	0	0
M.Farley	0	0	0	0	0	0	0	0	0	0	0	0	1	0	0	0	0	0	0	0
C.Rogers	0	0	0	0	0	0	0	0	0	0	0	0	0	0	1	0	0	0	0	0
J.Jones	0	0	0	0	0	0	0	0	0	0	0	0	0	0	0	0	1	0	0	0
D.Hilliard	0	0	0	0	0	0	0	0	0	0	0	0	0	0	0	0	0	1	0	0
R.Tannehill	0	0	0	0	0	0	0	0	0	0	0	0	0	0	0	0	0	1	0	0
A.Brewer	0	0	0	0	0	0	0	0	0	0	0	0	0	0	0	0	0	0	0	1
Total	29	13	42	3	15	5	3	0	2	0	0	4	2	0	1	0	2	2	0	1

TKL = Tackle AST = Assist COMB = Combined QH=QB Hit IN = Interception PD = Pass Defense FF = Forced Fumble FR = Fumble Recovery

Final Defensive Statistics

Pittsburgh Steelers			R	egular	Defens	ive Pla	ays				Special Teams							Misc			
	TKL	AST	СОМВ	SK	/ YDS	TFL	QН	IN	PD	FF	FR	TKL	AST	FF	FR	BL	TKL	AST	FF	FR	
M.Fitzpatrick	12	2	14	0	0	0	0	0	0	0	1	0	0	0	0	0	0	0	0	0	
Te.Edmunds	7	3	10	0	0	2	0	0	0	0	0	0	0	0	0	0	0	0	0	0	
J.Schobert	4	3	7	0	0	0	1	1	1	0	0	0	0	0	0	0	0	0	0	0	
C.Heyward	2	4	6	0.5	5	0	1	0	0	0	0	0	0	0	0	0	0	0	0	0	
A.Maulet	5	0	5	0	0	0	0	0	0	1	0	0	0	0	0	0	0	0	0	0	
T.Watt	4	1	5	1.5	15	1	3	0	0	0	1	0	0	0	0	0	0	0	0	0	
C.Wormley	4	1	5	1	8	1	1	0	0	0	0	0	0	0	0	0	0	0	0	0	
D.Bush	3	2	5	0	0	0	0	0	1	0	0	0	0	0	0	0	0	0	0	0	
A.Highsmith	4	0	4	0	0	0	1	0	0	0	0	0	0	0	0	0	0	0	0	0	
I.Loudermilk	4	0	4	0	0	0	0	0	0	0	0	0	0	0	0	0	0	0	0	0	
C.Sutton	2	1	3	0	0	0	0	0	0	1	0	0	0	0	0	0	0	0	0	0	
D.Tuszka	1	2	3	1	8	0	0	0	0	1	0	0	0	0	0	0	0	0	0	0	
R.Spillane	1	2	3	0	0	0	0	0	0	0	0	0	1	0	0	0	0	0	0	0	
J.Haden	2	0	2	0	0	0	0	0	0	0	1	0	0	0	0	0	0	0	0	0	
A.Witherspoon	2	0	2	0	0	0	0	0	0	0	0	0	0	0	0	0	0	0	0	0	
T.Charlton	0	2	2	0	0	0	0	0	1	0	0	0	0	0	0	0	0	0	0	0	
H.Mondeaux	0	2	2	0	0	0	0	0	0	0	0	0	0	0	0	0	0	0	0	0	
C.Davis	1	0	1	0	0	0	0	0	0	0	0	0	0	0	0	0	0	0	0	0	
M.Allen	1	0	1	0	0	0	0	0	0	0	0	0	0	0	0	0	0	0	0	0	
M.Killebrew	1	0	1	0	0	0	0	0	0	0	0	0	0	0	0	0	0	0	0	0	
T.Norwood	1	0	1	0	0	0	0	0	0	0	0	0	0	0	0	0	0	0	0	0	
J.Pierre	0	0	0	0	0	0	0	0	0	0	0	2	0	1	0	0	0	0	0	0	
U.Gilbert	0	0	0	0	0	0	0	0	0	0	0	1	0	0	0	0	0	0	0	0	
J.Layne	0	0	0	0	0	0	0	0	0	0	0	1	0	0	0	0	0	0	0	0	
B.Snell	0	0	0	0	0	0	0	0	0	0	0	1	0	0	0	0	0	0	0	0	
Total	61	25	86	4	36	4	7	1	3	3	3	5	1	1	0	0	0	0	0	0	

First Half Summary

PERIOD SCORES

TIME OF POSSESSION

		Scoring Flays	
		Scoring Plays —	
Steelers	0 3 = 3	Steelers	8:41
Titans	10 3 = 13	Titans	21:19

Team	Qtr	Time	Play Description (Extra Point) (Drive Info)	Visitor	Home
Titans	1	7:41	R.Tannehill 1 yd. run (R.Bullock kick) (6-25, 2:29)	7	0
Titans	1	1:13	R.Bullock 26 yd. Field Goal (11-45, 4:54)	10	0
Steelers	2	10:35	C.Boswell 36 yd. Field Goal (5-18, 2:11)	10	3
Titans	2	0:18	R.Bullock 32 yd. Field Goal (19-64,10:17)	13	3

	Tennessee Titans	Pittsburgh Steelers
TOTAL FIRST DOWNS	12	5
First Downs Rushing-Passing-by Penalty	5 - 7 - 0	1 - 4 - 0
THIRD DOWN EFFICIENCY	6-10-60.0%	0-5-0.0%
TOTAL NET YARDS	159	103
Total Offensive Plays	40	21
NET YARDS RUSHING	61	16
NET YARDS PASSING	98	87
Gross Yards Passing	116	92
Times thrown-yards lost attempting to pass	2-18	1-5
Pass Attempts-Completions-Had Intercepted	20 - 14 - 0	15 - 9 - 0
Punts-Number and Average	1 - 50.0	4 - 37.5
Penalties-Number and Yards	2 - 15	4 - 25
Fumbles-Number and Lost	1 - 1	0 - 0
Red Zone Efficiency	1-3-33%	0-1-0%
Average Drive Start	TEN 38	PIT 33

	Te	enness	ee Tita	ns			Pittsburgh Steelers										
RUSHING			ATT	YDS	AVC	3	LG	TD	RUSHING			ATT	YDS	AV	G	LG	TD
D.Foreman			9	29	3.2	2	8	0	D.Johnson			1	10	10.	.0	10	0
D.Hilliard			5	17	3.4	4	9	0	N.Harris			4	6	1.	.5	3	0
J.McNichols			2	12	6.0	0	9	0									
R.Tannehill			2	3	1.5	5	2	1									
Total			18	61	3.4	4	9	1	Total			5	16	3.	2	10	0
PASSING	ATT	СМР	YDS	SK/YD	TD	LG	IN	RT	PASSING	ATT	СМР	YDS	SK/YD	TD	LG	IN	RT
R.Tannehill	20	14	116	2/18	0	18	0	84.6	B.Roethlisberger	15	9	92	1/5	0	19	0	77.6
Total	20	14	116	2/18	0	18	0	84.6	Total	15	9	92	1/5	0	19	0	77.6
PASS RECEIVING		TAR	REC	YDS	AVG	3	LG	TD	PASS RECEIVING		TAR	REC	YDS	AV	G	LG	TD
J.McNichols		3	3	25	8.3	3	11	0	P.Freiermuth		3	3	32	10.	.7	14	0
D.Foreman		3	2	27	13.5	5	18	0	D.Johnson		3	3	26	8.	.7	16	0
A.Firkser		2	2	19	9.5	5	11	0	J.Washington		2	1	19	19.	.0	19	0
N.Westbrook-Ikhine		4	2	17	8.8	5	12	0	N.Harris		3	1	3	3.	.0	3	0
D.Hilliard		3	2	9	4.5	5	5	0	R.McCloud		3	1	0	0.	.0	0	0
C.Rogers		1	1	13	13.0	0	13	0	C.Claypool		1	0	12	0.	.0	12	0
C.Hollister		1	1	5	5.0	0	5	0									
M.Pruitt		1	1	1	1.0	0	1	0									
J.Jones		1	0	0	0.0	0	0	0									
G.Swaim		1	0	0	0.0	0	0	0									
Total		20	14	116	8.3	3	18	0	Total		15	9	92	10.	2	19	0

Tennessee Titans Regular Defensive Plays Special Teams Misc

First Half Summary

	TKL	AST	COMB	SK	/ YDS	TFL	Q	IN	PD	FF	FR	TKL	AST	FF	FR	BL	TKL	AST	FF	FR
R.Evans	3	0	3	0	0	0	0	0	0	0	0	0	0	0	0	0	0	0	0	0
K.Byard	2	0	2	0	0	0	0	0	0	0	0	0	0	0	0	0	0	0	0	0
N.Jones	2	0	2	1	5	1	1	0	0	0	0	0	0	0	0	0	0	0	0	0
H.Landry	2	0	2	0	0	0	0	0	0	0	0	0	0	0	0	0	0	0	0	0
Total	9	0	9	1	5	1	1	0	0	0	0	0	0	0	0	0	0	0	0	0

Pittsburgh Steelers			R	egular	Defens	ive Pl	ays					S	pecial '	Team	ıs			Misc		
	TKL	AST	СОМВ	SK	/ YDS	TFL	QН	IN	PD	FF	FR	TKL	AST	FF	FR	BL	TKL	AST	FF	FR
M.Fitzpatrick	8	0	8	0	0	0	0	0	0	0	1	0	0	0	0	0	0	0	0	0
C.Heyward	1	4	5	0.5	5	0	1	0	0	0	0	0	0	0	0	0	0	0	0	0
C.Wormley	3	1	4	1	8	1	1	0	0	0	0	0	0	0	0	0	0	0	0	0
A.Maulet	3	0	3	0	0	0	0	0	0	1	0	0	0	0	0	0	0	0	0	0
Total	15	5	20	1.5	13	1	2	0	0	1	1	0	0	0	0	0	0	0	0	0

First Quarter **Play By Play** 12/19/2021

TEN wins the coin toss and elects to defer. PIT elects to Receive, and TEN elects to defend the north goal.

R.Bullock kicks 65 yards from TEN 35 to end zone, Touchback.

Pittsburgh	Stoologg	at.	15.00

 tisbuigh steerers a	12.00	
1-10-PIT 25	(15:00) B.Roethlisberger pass short middle to D.Johnson to PIT 41 for 16 yards (R.Evans).	P1
<u>1-10-PIT 41</u>	(14:21) (Shotgun) N.Harris right guard to PIT 43 for 2 yards (B.Skrine).	
2-8-PIT 43	(13:40) (Shotgun) B.Roethlisberger pass incomplete short right to N.Harris.	
3-8-PIT 43	(13:38) (Shotgun) B.Roethlisberger pass incomplete deep right to C.Claypool (G.Mabin).	
4-8-PIT 43	(13:33) P.Harvin punts 27 yards to TEN 30, Center-C.Kuntz, out of bounds.	

Tennessee Titans at 13:23

1-10-TEN 30	(13:23) R.Tannehill sacked at TEN 22 for -8 yards (C.Wormley).
2-18-TEN 22	(12:39) D.Hilliard right tackle to TEN 25 for 3 yards (A.Maulet).
3-15-TEN 25	(11:59) (Shotgun) R.Tannehill pass short right to J.McNichols to TEN 32 for 7 yards (M.Fitzpatrick, C.Heyward).
4-8-TEN 32	(11:29) B.Kern punts 50 yards to PIT 18, Center-M.Cox. R.McCloud to PIT 35 for 17 yards (D.Cruikshank).

Pittsburgh Steelers at 11:16

1-10-PIT 35	(11:16) (Shotgun) B.Roethlisberger pass incomplete short middle to R.McCloud (J.Simmons).
2-10-PIT 35	(11:14) (Shotgun) B.Roethlisberger pass incomplete deep right to J.Washington. Coverage 38-B.Skrine
3-10-PIT 35	(11:06) (Shotgun) B.Roethlisberger pass short left to D.Johnson to PIT 39 for 4 yards (E.Molden).
4-6-PIT 39	(10:29) P.Harvin punts 51 yards to TEN 10, Center-C.Kuntz. C.Rogers to PIT 35 for 55 yards (U.Gilbert).
	PENALTY on PIT-J.Pierre, Illegal Block Above the Waist, 10 yards, enforced at PIT 35.

Tennessee Titans at 10:10

	R.Bullock extra point is GOOD, Center-M.Cox, Holder-B.Kern.	
<u>1-1-PIT 1</u>	(7:44) K.Lamm reported in as eligible. R.Tannehill right guard for 1 yard, TOUCHDOWN.	R3
3-8-PIT 12	(8:10) (Shotgun) R.Tannehill pass short right to J.McNichols to PIT 1 for 11 yards (M.Fitzpatrick). TEN-J.McNichols was injured during the play.	P2
2-8-PIT 12	(8:15) (Shotgun) R.Tannehill pass incomplete short middle to G.Swaim (D.Bush).	
<u>1-10-PIT 14</u>	(8:53) D.Hilliard up the middle to PIT 12 for 2 yards (A.Highsmith, H.Mondeaux).	
2-4-PIT 19	(9:31) R.Tannehill pass short left to D.Hilliard to PIT 14 for 5 yards (A.Maulet).	P1
1-10-PIT 25	(10:10) D.Foreman right tackle to PIT 19 for 6 yards (Te.Edmunds; C.Heyward).	

TEN 7 PIT 0, 6 plays, 25 yards, 2:29 drive, 7:19 elapsed

R.Bullock kicks 65 yards from TEN 35 to end zone, Touchback.

Pittsburgh Steelers at 7:41

1-10-PIT 25	(7:41) (Shotgun) N.Harris left guard to PIT 26 for 1 yard (N.Jones, B.Dupree)
2-9-PIT 26	(7:00) (Shotgun) B.Roethlisberger sacked at PIT 21 for -5 yards (N.Jones).
3-14-PIT 21	$\eqno(6:17)\ (Shotgun)\ B. Roethlisberger\ pass\ incomplete\ short\ middle\ to\ N. Harris.$
4-14-PIT 21	(6:14) P.Harvin punts 32 yards to TEN 47, Center-C.Kuntz, out of bounds.

Te

Ге	ennessee Titans at 6	6:07	
	1-10-TEN 47	(6:07) R.Tannehill pass short middle to N.Westbrook-Ikhine to PIT 41 for 12 yards (M.Fitzpatrick).	P4
	<u>1-10-PIT 41</u>	(5:44) (No Huddle) PENALTY on PIT-C. Heyward, Encroachment, 5 yards, enforced at PIT 41 - No Play.	
	1-5-PIT 36	(5:34) D.Hilliard right tackle to PIT 33 for 3 yards (C.Davis, D.Tuszka).	
	2-2-PIT 33	(5:11) (No Huddle) R.Tannehill pass short right to M.Pruitt pushed ob at PIT 32 for 1 yard (Te.Edmunds).	
	3-1-PIT 32	(4:40) (Shotgun) D.Foreman up the middle to PIT 24 for 8 yards (M.Fitzpatrick).	R5
	<u>1-10-PIT 24</u>	(4:02) (Shotgun) R.Tannehill pass incomplete short middle to D.Foreman. Pressure 35-A.Maulet	
	2-10-PIT 24	(3:57) (Shotgun) D.Hilliard left end pushed ob at PIT 15 for 9 yards (A.Witherspoon).	
	3-1-PIT 15	(3:27) (Shotgun) R.Tannehill right end to PIT 13 for 2 yards (M.Fitzpatrick, C.Heyward).	R6
	<u>1-10-PIT 13</u>	(2:41) (Shotgun) R.Tannehill pass incomplete short middle to D.Hilliard. Coverage 55-D.Bush	
	2-10-PIT 13	(2:37) D.Foreman right end to PIT 12 for 1 yard (I.Loudermilk).	
	3-9-PIT 12	(1:54) (Shotgun) R.Tannehill pass short left to D.Hilliard to PIT 8 for 4 yards (M.Allen).	
	4-5-PIT 8	(1:16) R.Bullock 26 yard field goal is GOOD, Center-M.Cox, Holder-B.Kern.	

TEN 10 PIT 0, 11 plays, 45 yards, 1 penalty, 4:54 drive, 13:47 elapsed

R.Bullock kicks 57 yards from TEN 35 to PIT 8. R.McCloud to PIT 28 for 20 yards (R.McMath; M.Farley).

 $1\text{-}10\text{-}PIT\ 28 \hspace{1cm} (1\text{:}06)\ D. Johnson\ right\ end\ to\ PIT\ 38\ for\ 10\ yards\ (K. Byard).$

1-10-PIT 38 (:36) (No Huddle, Shotgun) N.Harris up the middle to PIT 41 for 3 yards (K.Strong).

2-7-PIT 41 (:02) (Shotgun) B.Roethlisberger pass short right to D.Johnson ran ob at PIT 47 for 6 yards (R.Evans).

END OF QUARTER		Time	F	irst D	owns		Efficiencies		
	Score	Poss	R	P	\mathbf{X}	T	3 Down	4 Down	
Tennessee Titans	10	9:30	3	3	0	6	3/5	0/0	
Pittsburgh Steelers	0	5:30	1	1	0	2	0/3	0/0	

R2

Second Quarter **Play By Play** 12/19/2021

Pittsburgh	Steelers	continued
I Ittsburgii	Siccicis	commuca.

3-1-PIT 47	(15.00) PENALTY on PIT-T Turner Fo	alse Start, 5 yards, enforced at PIT 47 - No Play.	

- 3-6-PIT 42 (15:00) (Shotgun) B.Roethlisberger pass short left to N.Harris to PIT 45 for 3 yards (E.Molden; J.Simmons).
- 4-3-PIT 45 (14:25) P.Harvin punts 40 yards to TEN 15, Center-C.Kuntz, fair catch by C.Rogers.

Tennessee Titans at 14:18

- 1-10-TEN 15 (14:18) D.Foreman left end to TEN 17 for 2 yards (I.Loudermilk, T.Charlton).
- 2-8-TEN 17 (13:38) (Shotgun) D.Foreman left tackle to TEN 20 for 3 yards (C.Wormley, T.Charlton).
- 3-5-TEN 20 (12:54) (Shotgun) R.Tannehill pass short right to A.Firkser to TEN 28 for 8 yards (A.Maulet) [J.Schobert]. FUMBLES (A.Maulet), RECOVERED

by PIT-M.Fitzpatrick at TEN 35. M.Fitzpatrick to TEN 36 for -1 yards (J.Jones).

Pittsburgh Steelers at 12:46

1-10-TEN 36	(12:46) (Shotgun) B.Roethlisberger pass short middle to R.McCloud to TEN 42 for -6 yards. Lateral to C.Claypool to TEN 24 for 18 yards	P3
	(R.Evans).	

- 1-10-TEN 24 (12:17) (No Huddle) PENALTY on PIT-C.Okorafor, False Start, 5 yards, enforced at TEN 24 - No Play.
- 1-15-TEN 29 (11:58) (Shotgun) N.Harris right tackle to TEN 29 for no gain (Z.Cunningham).
- 2-15-TEN 29 (11:12) (Shotgun) B.Roethlisberger pass short right to P.Freiermuth to TEN 18 for 11 yards (K.Byard, A.Hooker).
- 3-4-TEN 18 (10:43) (Shotgun) B.Roethlisberger pass incomplete deep right to R.McCloud.
- 4-4-TEN 18 (10:39) C.Boswell 36 yard field goal is GOOD, Center-C.Kuntz, Holder-P.Harvin.

TEN 10 PIT 3, 5 plays, 18 yards, 2:11 drive, 4:25 elapsed

C.Boswell kicks 64 yards from PIT 35 to TEN 1. C.Rogers to TEN 22 for 21 yards (J.Layne).

Tennessee Titans at 10:35, (1st play from scrimmage 10:30)

1-10-TEN 22 (10:30) R.Tannehill pass incomplete deep right to N.Westbrook-Ikhino	1-10-TEN 22 ((10:30) R.Tannehill	pass incomplete deep	right to N.Westbrook-Ikhine
--	---------------	---------------------	----------------------	-----------------------------

- 2-10-TEN 22 (10:23) D.Foreman left tackle to TEN 28 for 6 yards (C.Sutton; Te.Edmunds).
- 3-4-TEN 28 (9:39) (Shotgun) R. Tannehill pass short middle to C. Hollister to TEN 33 for 5 yards (D. Bush). **P7**

P8

R10

R11

P12

P4

- 1-10-TEN 33 (8:55) D.Foreman right end to TEN 33 for no gain (C.Wormley; H.Mondeaux).
- 2-10-TEN 33 (8:16) (Shotgun) R.Tannehill pass short right to D.Foreman to PIT 49 for 18 yards (J.Schobert).
- 1-10-PIT 49 (7:37) J.McNichols left end to PIT 46 for 3 yards (A.Highsmith).
- 2-7-PIT 46 (6:54) K.Lamm reported in as eligible. R.Tannehill pass short middle to J.McNichols to PIT 39 for 7 yards (M.Killebrew). **P9**
- 1-10-PIT 39 (6:17) J.McNichols left guard to PIT 30 for 9 yards (M.Fitzpatrick).
- 2-1-PIT 30 (5:34) R.Tannehill pass incomplete deep right to N.Westbrook-Ikhine. Coverage by 25-Witherspoon, 39-M.Fitzpatrick.
- 3-1-PIT 30 (5:25) D.Foreman left tackle to PIT 29 for 1 yard (C.Heyward).
- (4:42) (Shotgun) R. Tannehill pass short right to D. Foreman to PIT 20 for 9 yards (D. Bush).
- 1-10-PIT 29
- 2-1-PIT 20 (4:02) D.Foreman right guard to PIT 18 for 2 yards (A.Witherspoon, J.Schobert).
- 1-10-PIT 18 (3:24) R.Tannehill pass incomplete deep left to G.Swaim.
 - PENALTY on TEN-T.Lewan, Offensive Holding, 10 yards, enforced at PIT 18 No Play.
- 1-20-PIT 28 (3:17) D.Hilliard right tackle to PIT 28 for no gain (T.Watt).
- 2-20-PIT 28 (2:38) (Shotgun) R.Tannehill pass short left to C.Rogers to PIT 15 for 13 yards (C.Wormley).

Two-Minute Warning

3-7-PIT 15	(2:00) (Shotgun) R.Tannehill pass short middle to A.Firkser to PIT 4 for 11 yards (M.F.	itzpatrick, D.Bush).
------------	---	----------------------

- 1-4-PIT 4 (1:18) (Shotgun) R.Tannehill pass incomplete short middle to J.Jones. Coverage by 25-A.Witherspoon.
- 2-4-PIT 4 (1:14) (Shotgun) PENALTY on TEN-A.Brewer, False Start, 5 yards, enforced at PIT 4 - No Play.
- 2-9-PIT 9 (1:14) (Shotgun) R. Tannehill pass short right to N. Westbrook-Ikhine to PIT 4 for 5 yards (M. Fitzpatrick).
- 3-4-PIT 4 (:32) (Shotgun) R.Tannehill sacked at PIT 14 for -10 yards (sack split by C.Heyward and T.Watt).

Timeout #1 by PIT at 00:21.

4-14-PIT 14 (:21) R.Bullock 32 yard field goal is GOOD, Center-M.Cox, Holder-B.Kern.

TEN 13 PIT 3, 19 plays, 64 yards, 10:17 drive, 14:42 elapsed

R.Bullock kicks 61 yards from TEN 35 to PIT 4. R.McCloud to PIT 22 for 18 yards (D.Cole).

Pittsburgh Steelers at 0:18, (1st play from scrimmage 0:12)

1 10 DIT 22	(:12) (Shotgun) B.Roethlisberger pass short middle to P.Freiermuth to PIT 36 for 14 yards (H.Landry).
1-10-PIT 22	(12) (Shotgun) D.Koethiisberger bass short initiale to P.Freiermun to P11 50 for 14 varus (H.Landry).

Timeout #2 by PIT at 00:08.

1-10-PIT 36 (:08) (Shotgun) B.Roethlisberger pass short middle to P.Freiermuth to PIT 43 for 7 yards (H.Landry).

Timeout #3 by PIT at 00:05.

Timeout #1 by TEN at 00:05.

2-3-PIT 43 (:05) (Shotgun) B.Roethlisberger pass deep right to J.Washington ran ob at TEN 38 for 19 yards.

1-10-TEN 38 (:01) C.Boswell 56 yard field goal is No Good, Short, Center-C.Kuntz, Holder-P.Harvin.

END OF QUARTER		Time	First Downs				Efficiencies	
	Score	Poss	R	P	\mathbf{X}	T	3 Down	4 Down
Tennessee Titans	13	11:49	2	4	0	6	3/5	0/0
Pittsburgh Steelers	3	3:11	0	3	0	3	0/2	0/0

P5

Play By Play Third Quarter 12/19/2021

TEN elects to Receive, and PIT elects to defend the South goal.

C.Boswell kicks 65 yards from PIT 35 to end zone, Touchback.

Tennessee	Titone	at 15:00

1	Tennessee Titans at	15:00	
	1-10-TEN 25	(15:00) D.Foreman left tackle to TEN 34 for 9 yards (C.Wormley, M.Fitzpatrick).	
	2-1-TEN 34	(14:21) D.Foreman left tackle to TEN 46 for 12 yards (J.Haden).	R13
	1-10-TEN 46	(13:41) D.Foreman left end to TEN 47 for 1 yard (C.Heyward).	
	2-9-TEN 47	(12:59) R.Tannehill pass short middle to D.Hilliard to TEN 43 for -4 yards (Te.Edmunds) [A.Highsmith].	
		Timeout #1 by PIT at 12:18.	
	3-13-TEN 43	(12:18) (Shotgun) J.McNichols up the middle to TEN 49 for 6 yards (M.Fitzpatrick).	
	4-7-TEN 49	(11:36) B.Kern punts 39 yards to PIT 12, Center-M.Cox. R.McCloud to PIT 23 for 11 yards (D.Cole).	
P	Pittsburgh Steelers a	at 11:26	
	1-10-PIT 23	(11:26) B.Roethlisberger sacked at PIT 14 for -9 yards (B.Dupree).	
	2-19-PIT 14	(10:55) (No Huddle, Shotgun) B.Roethlisberger pass deep right intended for C.Claypool INTERCEPTED by K.Byard at PIT 49. K.Byard to TEN 47 for -4 yards (C.Claypool). PENALTY on TEN-N.Jones, Defensive Offside, 5 yards, enforced at PIT 14 - No Play.	
	2-14-PIT 19	(10:47) (Shotgun) B.Roethlisberger pass incomplete short left to C.Claypool.	
	3-14-PIT 19	(10:45) (Shotgun) B.Roethlisberger pass short left to N.Harris to PIT 24 for 5 yards (K.Fulton).	
	4-9-PIT 24	(10:21) P.Harvin punts 49 yards to TEN 27, Center-C.Kuntz. C.Rogers to TEN 27 for no gain (J.Pierre). FUMBLES (J.Pierre), and recovers at TEN 20. C.Rogers to TEN 20 for no gain (J.Pierre).	
1	Cennessee Titans at		
	1-10-TEN 20	(10:10) D.Hilliard left end to TEN 23 for 3 yards (R.Spillane).	
	2-7-TEN 23	(9:36) D.Hilliard left end to TEN 33 for 10 yards (M.Fitzpatrick).	R14
	<u>1-10-TEN 33</u>	(8:54) R.Tannehill pass incomplete deep left to C.Hollister [T.Watt]. Coverage by 34-Te.Edmunds, 39-M.Fitzpatrick.	
	2-10-TEN 33	(8:45) (Shotgun) R.Tannehill pass short right to C.Rogers to TEN 30 for -3 yards (Te.Edmunds).	
	3-13-TEN 30	(8:01) (Shotgun) R.Tannehill sacked at TEN 20 for -10 yards (T.Watt).	
	4-23-TEN 20	(7:21) B.Kern punts 54 yards to PIT 26, Center-M.Cox. R.McCloud pushed ob at PIT 37 for 11 yards (N.Dzubnar).	
P	Pittsburgh Steelers a	at 7:07	
	1-10-PIT 37	(7:07) B.Roethlisberger pass incomplete deep right to D.Johnson (B.Skrine).	
	1-10-PIT 37	Penalty on PIT-T.Turner, Offensive Holding, offsetting, enforced at PIT 37 - No Play. Penalty on TEN-B.Skrine, Defensive Pass Interference, offsetting. (7:01) C.Claypool left end to PIT 44 for 7 yards (A.Hooker).	
	2-3-PIT 44	(6:33) (No Huddle, Shotgun) N.Harris up the middle to PIT 46 for 2 yards (J.Simmons, Z.Cunningham).	
	3-1-PIT 46	(6:06) B.Roethlisberger pass short left to P.Freiermuth to TEN 49 for 5 yards (Z.Cunningham). PIT-P.Freiermuth was injured during the play.	P6
		PENALTY on TEN-K.Fulton, Unnecessary Roughness, 15 yards, enforced at TEN 49.	X7
	1-10-TEN 34	(5:41) B.Roethlisberger pass short left to Z.Gentry to TEN 17 for 17 yards (Z.Cunningham).	P8

 $\underline{\text{1-10-TEN }17} \hspace{1cm} \text{(5:10) (No Huddle) N.Harris right end to TEN 10 for 7 yards (K.Byard)}.$

 $\hbox{2-3-TEN 10} \qquad \qquad \hbox{(4:30) (Shotgun) B.Roethlisberger pass incomplete short left to C.Claypool.}$

PENALTY on TEN-K.Fulton, Defensive Pass Interference, 9 yards, enforced at TEN 10 - No Play.

Timeout #1 by TEN at 04:26.

<u>1-1-TEN 1</u> (4:26) N.Harris left tackle to TEN 1 for no gain (K.Strong; R.Evans).

2-1-TEN 1 (3:46) B.Roethlisberger up the middle to TEN 1 for no gain (K.Peko).

3-1-TEN 1 (3:11) B.Roethlisberger up the middle for 1 yard, TOUCHDOWN.

C.Boswell extra point is GOOD, Center-C.Kuntz, Holder-P.Harvin.

TEN 13 PIT 10, 8 plays, 63 yards, 2 penalties, 3:59 drive, 11:52 elapsed

X9

R10

C.Boswell kicks 59 yards from PIT 35 to TEN 6. C.Rogers to TEN 25 for 19 yards (B.Snell, R.Spillane).

Tennessee Titans at 3:08, (1st play from scrimmage 3:04)

1-10-TEN 25	(3:04) D.Foreman left tackle to TEN 32 for 7 yards (Te.Edmunds).	
2-3-TEN 32	(2:27) (Shotgun) D.Foreman left guard to TEN 34 for 2 yards (A.Highsmith, J.Schobert).	
3-1-TEN 34	(1:49) D.Foreman right guard to TEN 38 for 4 yards (C.Heyward). FUMBLES (C.Heyward), RECOVERED by PIT-C.Heyward at TEN 38. The Replay Official reviewed the fumble ruling, and the play was REVERSED. D.Foreman right guard to TEN 38 for 4 yards (T.Watt).	R15
1-10-TEN 38	(1:25) J.McNichols left tackle to TEN 42 for 4 yards (A.Maulet).	
2-6-TEN 42	(1:02) R.Tannehill pass incomplete deep right to N.Westbrook-Ikhine. Pressure by 95-Wormley.	

3-6-TEN 42 (:57) (Shotgun) R.Tannehill pass short middle to R.McMath to TEN 45 for 3 yards (C.Sutton). FUMBLES (C.Sutton), RECOVERED by PIT-J.Haden at TEN 41. J.Haden to TEN 41 for no gain (R.McMath).

Pittsburgh Steelers at 0:50

1-10-TEN 41 (:50) N.Harris left end to TEN 39 for 2 yards (N.Dzubnar; R.Evans).

2-8-TEN 39 (:14) (Shotgun) B.Roethlisberger pass short right to J.Washington to TEN 27 for 12 yards (K.Byard; B.Skrine).

END OF QUARTER		Time			First Downs			Efficiencies		
	Score	Poss	R	P	X	T	3 Down	4 Down		
Tennessee Titans	13	8:55	3	0	0	3	1/4	0/0		
Pittsburgh Steelers	10	6:05	1	3	2	6	2/3	0/0		

P11

Play By Play	Fourth Quarter	2/19/2021
Pittsburgh Steelers co	ontinued.	
1-10-TEN 27	(15:00) (Shotgun) B.Roethlisberger pass incomplete short right to N.Harris.	
2-10-TEN 27	(14:57) (Shotgun) B.Roethlisberger pass short left to J.Washington to TEN 20 for 7 yards (A.Hooker). FUMBLES (A.Hooker), RECOVERED by TEN-Z.Cunningham at TEN 23. PENALTY on TEN-J.Simmons, Roughing the Passer, 14 yards, enforced at TEN 27 - No Play.	ру Х12
1-10-TEN 13	(14:47) (Shotgun) N.Harris up the middle to TEN 10 for 3 yards (E.Molden).	
2-7-TEN 10	(14:05) (Shotgun) PENALTY on PIT-D.Johnson, False Start, 5 yards, enforced at TEN 10 - No Play.	
2-12-TEN 15	(14:05) (Shotgun) B.Roethlisberger pass short left to J.Washington pushed ob at TEN 10 for 5 yards (K.Fulton).	
3-7-TEN 10	(13:32) (Shotgun) B.Roethlisberger pass incomplete short middle to J.Washington. Coverage 38-B.Skrine	
4-7-TEN 10	(13:27) C.Boswell 28 yard field goal is GOOD, Center-C.Kuntz, Holder-P.Harvin.	
.,	TEN 13 PIT 13, 7 plays, 31 yards, 1 penalty, 2:26 drive, 1:36 elapsed	
C Boswell kicks 65 v	vards from PIT 35 to end zone, Touchback.	
Tennessee Titans at		
1-10-TEN 25	(13:24) D.Hilliard left end pushed ob at TEN 40 for 15 yards (M.Fitzpatrick).	R16
1-10-TEN 40	(12:56) (No Huddle) R.Tannehill pass incomplete short right to G.Swaim.	Rio
1 10 1L1\ +0	PENALTY on TEN-N.Davis, Offensive Holding, 10 yards, enforced at TEN 40 - No Play.	
1-20-TEN 30	(12:51) (Shotgun) D.Hilliard right tackle to TEN 34 for 4 yards (J.Schobert, D.Bush).	
2-16-TEN 34	(12:05) (Shotgun) R. Tannehill pass short right to G. Swaim to TEN 39 for 5 yards (Te. Edmunds).	D17
3-11-TEN 39	(11:29) (Shotgun) R.Tannehill pass short middle to C.Rogers to PIT 49 for 12 yards (Te.Edmunds).	P17
1-10-PIT 49	(10:48) D.Foreman left tackle to PIT 44 for 5 yards (I.Loudermilk).	
2-5-PIT 44	(10:09) D.Foreman left guard to PIT 42 for 2 yards (I.Loudermilk, D.Tuszka).	
3-3-PIT 42	(9:24) (Shotgun) R.Tannehill pass short left intended for D.Hilliard INTERCEPTED by J.Schobert (T.Charlton) at PIT 46. J.Schobert to TEN 31 for 23 yards (D.Hilliard; R.Tannehill).	
Pittsburgh Steelers		
1-10-TEN 31	(9:16) (Shotgun) B.Roethlisberger pass short right to D.Johnson to TEN 23 for 8 yards (B.Skrine, Z.Cunningham).	
2-2-TEN 23	(8:50) (No Huddle, Shotgun) N.Harris up the middle to TEN 26 for -3 yards (N.Jones).	
3-5-TEN 26	(8:10) (Shotgun) B.Roethlisberger sacked at TEN 27 for -1 yards (D.Autry).	
4-6-TEN 27	(7:25) C.Boswell 46 yard field goal is GOOD, Center-C.Kuntz, Holder-P.Harvin.	
	TEN 13 PIT 16, 4 plays, 4 yards, 1:56 drive, 7:40 elapsed	
C.Boswell kicks 65 y	vards from PIT 35 to end zone, Touchback.	
Tennessee Titans at	7:20	
1-10-TEN 25	(7:20) (Shotgun) R.Tannehill left end to TEN 36 for 11 yards (D.Bush).	R18
<u>1-10-TEN 36</u>	(6:41) R.Tannehill FUMBLES (Aborted) at TEN 36, RECOVERED by PIT-T.Watt at TEN 35.	
Pittsburgh Steelers	at 6:36	
1-10-TEN 35	(6:36) N.Harris up the middle to TEN 29 for 6 yards (Z.Cunningham, N.Jones).	
2-4-TEN 29	(5:55) (Shotgun) N.Harris right tackle to TEN 34 for -5 yards (E.Molden).	
3-9-TEN 34	(5:10) (Shotgun) B.Roethlisberger pass short right to D.Johnson to TEN 30 for 4 yards (K.Fulton).	
4-5-TEN 30	(4:34) C.Boswell 48 yard field goal is GOOD, Center-C.Kuntz, Holder-P.Harvin.	
	TEN 13 PIT 19, 4 plays, 5 yards, 2:07 drive, 10:31 elapsed	
C.Boswell kicks 65 y	vards from PIT 35 to end zone, Touchback.	ı
Tennessee Titans at	4:29	
1-10-TEN 25	(4:29) D.Foreman left guard to TEN 45 for 20 yards (M.Fitzpatrick).	R19
1-10-TEN 45	(4:06) (No Huddle, Shotgun) D.Foreman right tackle to PIT 49 for 6 yards (J.Schobert, Te.Edmunds).	
2-4-PIT 49	(3:42) (No Huddle) D.Foreman left guard to PIT 42 for 7 yards (T.Watt). TEN-D.Foreman was injured during the play.	R20
1-10-PIT 42	(3:16) (Shotgun) J.McNichols up the middle to PIT 39 for 3 yards (A.Highsmith).	
2-7-PIT 39	(2:56) (No Huddle) J.McNichols right end to PIT 38 for 1 yard (A.Maulet).	
3-6-PIT 38	(2:28) (Shotgun) R.Tannehill pass short middle to D.Hilliard to PIT 33 for 5 yards (J.Schobert).	
	Timeout #2 by PIT at 02:12.	
4-1-PIT 33	(2:12) K.Lamm reported in as eligible. D.Foreman right tackle to PIT 32 for 1 yard (M.Fitzpatrick; R.Spillane). Official measurement.	R21
Two-Minute Warnin		1.21
1 10 DIT 22	(2.00) (Chatana) B. Tanankill and short left to N. Wasthard, Hiking to DIT 22 for 0 and (C. Cartana)	

(2:00) (Shotgun) R.Tannehill pass short left to N.Westbrook-Ikhine to PIT 23 for 9 yards (C.Sutton).

(1:38) (No Huddle, Shotgun) R.Tannehill scrambles up the middle to PIT 19 for 4 yards (J.Schobert; R.Spillane).

R22

<u>1-10-PIT 32</u>

2-1-PIT 23

1-10-PIT 19	(1:11) (Shotgun) D.Foreman right tackle to PIT 16 for 3 yards (Te.Edmunds). PIT-T.Watt was injured during the play.
	Timeout #3 by PIT at 00:59.
2-7-PIT 16	(:59) (Shotgun) R.Tannehill sacked at PIT 24 for -8 yards (D.Tuszka). FUMBLES (D.Tuszka), recovered by TEN-A.Brewer at PIT 24.
	Penalty on TEN-D.Quessenberry, Offensive Holding, declined.
3-15-PIT 24	(:53) (Shotgun) R.Tannehill pass short left to C.Rogers to PIT 16 for 8 yards (T.Norwood).
	Timeout #2 by TEN at 00:46.
4-7-PIT 16	(:46) (Shotgun) R.Tannehill pass short right to N.Westbrook-Ikhine to PIT 10 for 6 yards (J.Haden). Official measurement. The Replay Official reviewed the short of the line to gain ruling, and the play was Upheld. The ruling on the field stands.

Pittsburgh Steelers at 0:27

 $1\text{-}10\text{-}PIT\ 10 \hspace{1.5cm} \text{(:27) Z.Banner reported in as eligible. } B.Roethlisberger \ kneels \ to \ PIT\ 9 \ for\ -1 \ yards.$

END OF QUARTER		Time	First Downs				Efficiencies		
	Score	Poss	R	P	\mathbf{X}	T	3 Down	4 Down	
Tennessee Titans	13	8:54	6	1	0	7	1/4	1/2	
Pittsburgh Steelers	19	6:06	0	0	1	1	0/3	0/0	

Miscellaneous Statistics Report

Tennessee Titans vs Pittsburgh Steelers 12/19/2021 at Heinz Field

Ten Longest Plays for Tennessee Titans

Yards	Qtr	Play Start	Play Description
20	4	1-10-TEN 25	(4:29) D.Foreman left guard to TEN 45 for 20 yards (M.Fitzpatrick).
18	2	2-10-TEN 33	(8:16) (Shotgun) R.Tannehill pass short right to D.Foreman to PIT 49 for 18 yards (J.Schobert).
15	4	1-10-TEN 25	(13:24) D.Hilliard left end pushed ob at TEN 40 for 15 yards (M.Fitzpatrick).
13	2	2-20-PIT 28	(2:38) (Shotgun) R.Tannehill pass short left to C.Rogers to PIT 15 for 13 yards (C.Wormley).
12	1	1-10-TEN 47	(6:07) R.Tannehill pass short middle to N.Westbrook-Ikhine to PIT 41 for 12 yards (M.Fitzpatrick).
12	3	2-1-TEN 34	(14:21) D.Foreman left tackle to TEN 46 for 12 yards (J.Haden).
12	4	3-11-TEN 39	(11:29) (Shotgun) R.Tannehill pass short middle to C.Rogers to PIT 49 for 12 yards (Te.Edmunds).
11	1	3-8-PIT 12	(8:10) (Shotgun) R.Tannehill pass short right to J.McNichols to PIT 1 for 11 yards (M.Fitzpatrick). TEN-J.McNichols was injured during the play.
11	2	3-7-PIT 15	(2:00) (Shotgun) R.Tannehill pass short middle to A.Firkser to PIT 4 for 11 yards (M.Fitzpatrick, D.Bush).
11	4	1-10-TEN 25	(7:20) (Shotgun) R.Tannehill left end to TEN 36 for 11 yards (D.Bush).

Ten Longest Plays for Pittsburgh Steelers

Touchdown Scoring Information

Yards	Qtr	Play Start	Play Description
20	3	3-1-PIT 46	(6:06) B.Roethlisberger pass short left to P.Freiermuth to TEN 49 for 5 yards (Z.Cunningham). PIT-P.Freiermuth was injured
19	2	2-3-PIT 43	(:05) (Shotgun) B.Roethlisberger pass deep right to J.Washington ran ob at TEN 38 for 19 yards.
17	3	1-10-TEN 34	(5:41) B.Roethlisberger pass short left to Z.Gentry to TEN 17 for 17 yards (Z.Cunningham).
16	1	1-10-PIT 25	(15:00) B.Roethlisberger pass short middle to D.Johnson to PIT 41 for 16 yards (R.Evans).
14	2	1-10-PIT 22	(:12) (Shotgun) B.Roethlisberger pass short middle to P.Freiermuth to PIT 36 for 14 yards (H.Landry).
12	2	1-10-TEN 36	(12:46) (Shotgun) B.Roethlisberger pass short middle to R.McCloud to TEN 42 for -6 yards. Lateral to C.Claypool to TEN 24
12	3	2-8-TEN 39	(:14) (Shotgun) B.Roethlisberger pass short right to J.Washington to TEN 27 for 12 yards (K.Byard; B.Skrine).
11	2	2-15-TEN 29	(11:12) (Shotgun) B.Roethlisberger pass short right to P.Freiermuth to TEN 18 for 11 yards (K.Byard, A.Hooker).
10	1	1-10-PIT 28	(1:06) D.Johnson right end to PIT 38 for 10 yards (K.Byard).
8	4	1-10-TEN 31	(9:16) (Shotgun) B.Roethlisberger pass short right to D.Johnson to TEN 23 for 8 yards (B.Skrine, Z.Cunningham).

V121	ior Tennessee Hans					į.	Ü		U					
HOM	E Pittsburgh Steelers					1	0		0					
Play€	er Scoring Information													
Club	Player	TD	Rush	Rec KO	TD	Punt Int T				ХP	2Pt		Sfty	Points
			TD	TD		TD	T	D TD			Rush	Rec		
TEN	R.Bullock	0	0	0	0	0	0	0 0	2	1	0	0	0	7
TEN	R.Tannehill	0	1	0	0	0	0	0 0	0	0	0	0	0	6
PIT	C.Boswell	0	0	0	0	0	0	0 0	4	1	0	0	0	13
PIT	B.Roethlisberger	0	1	0	0	0	0	0 0	0	0	0	0	0	6

Offense

Defense Special Teams

Possession Detail	First H	alf	Second I	Half	Game		
	Visitor	Home	Visitor	Home	Visitor	Home	
Largest Lead	10	0	3	6	10	6	
Drives Leading	3	0	3	2	6	2	
Time of Possession Leading	16:43	0:00	8:55	2:34	25:38	2:34	
Largest Deficit	0	-10	-6	-3	-6	-10	
Drives Trailing	0	4	2	3	2	7	
Time of Possession Trailing	0:00	5:58	4:46	7:41	4:46	13:39	
Times Score Tied Up		0		1		1	
Lead Changes		1		1		2	

Playtime Percentage

Percent of playtime per player on offense, defense and special teams (Unofficial)

	Te	Percent of nnessee Tita		r player on	offens	se, defense and specia	-	<i>Inofficial)</i> sburgh Steel	lers		
		Offense	Defense	Special 1	Гeams			Offense	Defense	Special	Teams
D Quessenberry	G	80 100%		3	11%	C Okorafor	Т	49 100%		6	22%
N Davis	G	80 100%		3	11%	D Moore	Т	49 100%		6	22%
T Lewan	Т	80 100%		3	11%	B Roethlisberger	QB	49 100%			
R Tannehill	QB	80 100%				J Leglue	Т	49 100%			
A Brewer	С	80 100%				K Green	С	49 100%			
B Jones	С	80 100%				N Harris	RB	49 100%			
N Westbrook-Ikhine	WR	71 89%		5	19%	T Turner	G	49 100%			
G Swaim	TE	59 74%		12	44%	D Johnson	WR	48 98%			
C Hollister	WR	56 70%		10	37%	Z Gentry	TE	37 76%		10	37%
D Foreman	RB	31 39%				R McCloud	WR	33 67%		7	26%
D Hilliard	RB	29 36%		2		C Claypool	WR	31 63%			
C Rogers	WR	28 35%		12	44%	P Freiermuth	TE	22 45%		2	7%
M Pruitt	TE	27 34%		3	11%	J Washington	WR	17 35%			
J Jones	WR	27 34%				D Watt	FB	6 12%		18	67%
J McNichols	RB	23 29%		6	22%	M Fitzpatrick	SS	1 2%	80 100%	3	11%
R McMath	WR	22 28%		16	59%	Z Banner	T	1 2%		6	22%
A Firkser	TE	17 21%		6	22%	T Edmunds	SS		80 100%	3	11%
K Blasingame	FB T	5 6% 5 6%		17	63%	C Sutton	СВ		79 99%	3	11%
K Lamm B Skrine		5 6%	40 1009/	3	11%	C Heyward	DT		73 91%	7	26%
K Fulton	CB CB		49 100% 49 100%	11 2	41% 7%	T Watt	LB		67 84%	2	7%
K Byard	FS		49 100%	2	1 70	A Highsmith	LB		66 82%	3	11%
A Hooker	FS		46 94%	5	19%	J Schobert	LB		57 71%	3	11%
J Simmons	DT		44 90%	7	26%	C Wormley	DE		56 70%	8	30%
H Landry	LB		44 90%	•	2070	A Witherspoon	СВ		56 70%	2	7%
E Molden	СВ		43 88%			D Bush	LB		53 66%	3	11%
R Evans	LB		36 73%			A Maulet	СВ		44 55%	5	19%
Z Cunningham	LB		33 67%			R Spillane	LB		34 42%	16	59%
N Jones	DT		31 63%	6	22%	J Haden	СВ		27 34%	1	4%
D Autry	DE		29 59%	7	26%	I Loudermilk	DE		24 30%	2	7%
B Dupree	LB		29 59%			H Mondeaux	DE		21 26%		11%
J Brown	LB		16 33%			D Tuszka	LB		20 25%		41%
K Peko	DT		14 29%	10	37%	C Davis	DT		15 19%		4%
G Mabin	СВ		13 27%	3	11%	M Allen	LB		8 10%		67%
K Strong	DE		8 16%			T Norwood	FS		8 10%	10	37%
D Roberson	LB		5 10%	4	15%	T Charlton	DE		7 9%		
N Dzubnar	LB		1 2%	24	89%	M Killebrew	FS		5 6%		67%
O Adeniyi	LB			24	89%	B Snell	RB			18	67%
D Cole	LB			24	89%	U Gilbert	LB			18	67%
D Cruikshank	SS			22	81%		СВ			14	52%
M Farley	FS			16		J Pierre	СВ			14	52%
R Bullock	K			7		C Boswell	K			12	44%
M Cox	LS			6		C Kuntz	LS			11	41%
C Jones	СВ			6		P Harvin	Р			11	41%
B Kern	Р			6	22%	C White	WR			8	30%

C Levin	С	3	11%	R Coward	T	6	22%
D Radunz	Т	3	11%	K Ballage	RB	4	15%
				J Haeg	Т	4	15%

	STEELERS NUMERICAL	
No.	Name	Pos
2	Mason Rudolph	QB
3	Dwayne Haskins	QB
6	Pressley Harvin III	P
7	Ben Roethlisberger	QB
9	Chris Boswell	K
11	Chase Claypool	WR
13	James Washington	WR
14	Ray-Ray McCloud	WR
15	Cody White	WR
18	Diontae Johnson	WR
20	Cameron Sutton	СВ
21	Tre Norwood	DB
22	Najee Harris	RB
23	Joe Haden	СВ
24	Benny Snell Jr.	RB
25	Ahkello Witherspoon	СВ
26	Anthony McFarland Jr.	RB
27	Marcus Allen	LB
28	Miles Killebrew	S
29	Kalen Ballage	RB
31	Justin Layne	СВ
34	Terrell Edmunds	S
35	Arthur Maulet	СВ
39	Minkah Fitzpatrick	S
41	Robert Spillane	LB
42	James Pierre	СВ
44	Derek Watt	FB
45	Buddy Johnson	LB
46	Christian Kuntz	LS
48	Derrek Tuszka	OLI
51	Trai Turner	G
53	Kendrick Green	С
54	Ulysees Gilbert III	ILB
55	Devin Bush	LB
56	Alex Highsmith	LB
65	Dan Moore Jr.	OT
71	Joe Haeg	T
72	Zach Banner	OT
73	Carlos Davis	DT
76	Chukwuma Okorafor	OL
77	John Leglue	OL
81	Zach Gentry	TE
87	Kevin Rader	TE
88	Pat Freiermuth	TE
90	T.J. Watt	LB
92	Isaiahh Loudermilk	DE
93	Joe Schobert	LB
95	Chris Wormley	DL
96	Isaiah Buggs	DE
97	Cameron Heyward	DT
98	Taco Charlton	DE
99	Henry Mondeaux	DE



Pittsburgh Steelers vs. Tennessee Titans **December 19, 2021 • 1:00 pm - Heinz Field (68,400)**



WR	13	James Washington	14	Ray-Ray McCloud		
WR	18	Diontae Johnson	15	Cody White		
WR	11	Chase Claypool	15	Cody White		
LT	<u>65</u>	Dan Moore Jr.	71	Joe Haeg		
LG	67	B.J. Finney	77	John Leglue		
C	<u>53</u>	Kendrick Green	67	B.J. Finney	77	John Leglue
RG	51	Trai Turner	67	B.J. Finney		
RT	76	Chukwuma Okorafor	72	Zach Banner		
TE	88	Pat Freiermuth	81	Zach Gentry		
QB	7	Ben Roethlisberger	2	Mason Rudolph	3	Dwayne Haskins
RB	22	Najee Harris	24	Benny Snell Jr.	29	Kalen Ballage
					26	Anthony McFarland Jr.
FB	44	Derek Watt				

DT	97	Cameron Heyward	92	Isaiahh Loudermilk		
DE	95	Chris Wormley	57	Montravius Adams Sr.		
NT	99	Henry Mondeaux	96	Isaiah Buggs		
LOLB	90	T.J. Watt	98	Taco Charlton	48	Derrek Tuszka
LILB	55	Devin Bush	27	Marcus Allen	54	Ulysees Gilbert III
RILB	93	Joe Schobert	41	Robert Spillane	<u>45</u>	Buddy Johnson
ROLB	56	Alex Highsmith	98	Taco Charlton	48	Derrek Tuszka
LCB	23	Joe Haden	31	Justin Layne	25	Ahkello Witherspoon
RCB	20	Cameron Sutton	42	James Pierre	35	Arthur Maulet
SS	34	Terrell Edmunds	28	Miles Killebrew		
FS	39	Minkah Fitzpatrick	<u>21</u>	Tre Norwood		
1						

WR	15	Nick Westbrook-Ikhine	80	Chester Rogers		
WR	2	Julio Jones	81	Racey McMath	<u>10</u>	Dez Fitzpatrick
LT	77	Taylor Lewan	71	Kendall Lamm		
LG	76	Rodger Saffold III	62	Aaron Brewer		
c	60	Ben Jones	61	Corey Levin	62	Aaron Brewer
RG	64	Nate Davis	<u>75</u>	<u>Dillon Radunz</u>		
RT	72	David Quessenberry	71	Kendall Lamm		
TE	87	Geoff Swaim	86	Anthony Firkser		
TE	85	MyCole Pruitt				
QB	17	Ryan Tannehill	5	Logan Woodside		
RB	7	D'Onta Foreman	28	Jeremy McNichols	40	Dontrell Hilliard
FB			41	Khari Blasingame	<u>44</u>	Tory Carter

				IIIANO DEIENOE		
DE	96	Denico Autry	91	Larrell Murchison		
NT	93	Teair Tart	90	Naquan Jones		
DT	98	Jeffery Simmons	95	Kyle Peko		
OLB	58	Harold Landry III	42	Joe Jones		
OLB	92	Ola Adeniyi	50	Derick Roberson		
ILB	51	David Long Jr.	55	Jayon Brown	49	Nick Dzubnar
ILB	54	Rashaan Evans	33	Zach Cunningham	53	Dylan Cole
CB	20	Jackrabbit Jenkins	<u>24</u>	Elijah Molden	30	Greg Mabin
S	31	Kevin Byard	21	Matthias Farley		
S	37	Amani Hooker	29	Dane Cruikshank		
CB	26	Kristian Fulton	23	Chris Jones	38	Buster Skrine

TITANS SPECIALISTS

K	14	Randy Bullock	6	Brett Kern
ко	14	Randy Bullock	6	Brett Kern
Н	6	Brett Kern	5	Logan Woodside
Р	6	Brett Kern	14	Randy Bullock
LS	46	Morgan Cox	60	Ben Jones
PR	80	Chester Rogers	37	Amani Hooker
KOR	40	Dontrell Hilliard	80	Chester Rogers

28 Jeremy McNichols

STEELERS SPECIALISTS

1	_					
Н	<u>6</u>	Pressley Harvin III				
Р	6	Pressley Harvin III				
L	5 46	Christian Kuntz				
Р	R 14	Ray-Ray McCloud	18	Diontae Johnson	42	James Pierre
K	R 14	Ray-Ray McCloud	24	Benny Snell Jr.	42	James Pierre

All Rookies Underlined

9 Chris Boswell







Kalen Ballage bull-AHGE	Chukwuma Okorafor Chuck-WOO-muh oh-KOR-uh-for
Pat Freiermuth Friar-mooth	Ben Roethlisberger Roth-lis-ber-ger
Najee HarrisNAH-jee	Joe Schobert SHOW-bert
Miles Killebrew KILLA-brew	Robert Spillane Spuh-LANE
John LeglueLeg-LOU	Derrek Tuszka TUSS-kuh
Arthur Maulet mah-LETT	Ahkello Witherspoon uh-KELL-oh
Henry Mondeaux Mahn-doe	

Referee	Bradley Rogers (126
Jmpire	Carl Éaganelli (124
own Judge	Kent Payne (79
ine Judge	Thomas Eaton (87
ield Judge	Aaron Santi (50
ield Judge	Dominique Pender (114
Back Judge	Greg Steed (12
Replay Official	Kevin Stin
Replay Official	Kevin Brow
Replay Official	Bob Hubbe

TITANS PRONUNCIATION KEY

	MOIATION RET
Ola Adeniyi OH-la ah-DAY-nee	Taylor Lewanleh-WAHN
Randy Bullock BULL-luck	David Quessenberry KWESS-en-berry
Kevin Byard BY-urd	Dillon Radunz RAY-dinz
Dane Cruikshank CROOK-shank	Derick Roberson ROW-ber-son
Nick Dzubnar duh-ZOOB-nar	Buster Skrine Screen
Matthias Farley ma-THIGH-us	Ryan Tannehill TAN-uh-hill
Anthony Firkser FERK-sir	Teair Tart tee-AIR
D'Onta Foreman dee-AHN-tay	Nick Westbrook-Ikhine uh-KEEN-uh

Pos. No. Name Julio Jones WR Logan Woodside QB Р Brett Kern D'Onta Foreman RB Κ Randy Bullock Nick Westbrook-Ikhine WR Rvan Tannehill QΒ Jackrabbit Jenkins CB S Matthias Farley Chris Jones CB Elijah Molden CB Kristian Fulton CB Jeremy McNichols RB DB Dane Cruikshank Greg Mabin СВ Kevin Byard S Zach Cunningham LB Amani Hooker S Buster Skrine СВ RB Dontrell Hilliard FΒ Khari Blasingame LB Joe Jones Tory Carter FΒ Morgan Cox LS Nick Dzubnar LB Derick Roberson OLB David Long Jr. LB 53 Dylan Cole LB Rashaan Evans LB Jayon Brown LB Harold Landry III OLB Ben Jones С Corey Levin C/G Aaron Brewer G/C

Nate Davis

75

92

93

96

Kendall Lamm

Dillon Radunz

Rodger Saffold III

Chester Rogers

Racey McMath

MyCole Pruitt

Geoff Swaim

Ola Adeniyi

Teair Tart

Kyle Peko

Denico Autry

98 Jeffery Simmons

Anthony Firkser

Naguan Jones

Larrell Murchison

Taylor Lewan

David Quessenberry

G

Τ

OL

OL

G

Τ

WR

WR

ΤE

ΤE ΤE

DT

DL

OLB

DT DT

DL

DT

STEELERS ALPHABETICAL		2021 STEELERS ROSTER								
No. Name	Pos.	NO	NAME	POS	НТ	WT	AGE	EXP	COLLEGE	HOW ACQ
27 Allen, Marcus	LB	2	Mason Rudolph	QB	6-5	235	26	4	Oklahoma State	D3a '18
29 Ballage, Kalen	RB	3	Dwayne Haskins	QB	6-4	230	24	3	Ohio State	FA '21
72 Banner, Zach	OT	6	Pressley Harvin III	Р	6-0	255	23	R	Georgia Tech	D7b '21
9 Boswell, Chris	K	7	Ben Roethlisberger	QB	6-5	240	39	18	Miami (OH)	D1 '04
96 Buggs, Isaiah	DE	9	Chris Boswell	K	6-2	185	30	7	Rice	FA '15
55 Bush, Devin	LB	11	Chase Claypool	WR	6-4	238	23	2	Notre Dame	D2 '20
98 Charlton, Taco	DE	13	James Washington	WR	5-11	213	25	4	Oklahoma State	D2 '18
11 Claypool, Chase	WR	14	Ray-Ray McCloud	WR	5-9	190	25	4	Clemson	FA '20
73 Davis, Carlos	DT	15	Cody White	WR	6-3	215	23	1	Michigan State	FA '20
34 Edmunds, Terrell	S	18	Diontae Johnson	WR	5-10	183	25	3	Toledo	D3a '19
39 Fitzpatrick, Minkah	s	20	Cameron Sutton	CB	5-11	188	26	5	Tennessee	D3a '17
88 Freiermuth, Pat	TE	21	Tre Norwood	DB	6-0	194	22	R	Oklahoma	D7a '21
81 Gentry, Zach	TE	22	Najee Harris	RB	6-1	232	23	R	Alabama	D1 '21
54 Gilbert III, Ulysees	ILB	23	Joe Haden	CB	5-11	195	32	12	Florida	FA '17
53 Green, Kendrick	С	24	Benny Snell Jr.	RB	5-10	224	23	3	Kentucky	D4 '19
23 Haden, Joe	СВ	25	Ahkello Witherspoon	CB	6-2	195 <mark>26</mark>	26	26 5	Colorado	TR '21 (SEA)
71 Haeg, Joe	T	26	Anthony McFarland Jr.	RB	5-8	193	22	2	Maryland	D4a '20
22 Harris, Najee	RB	27	Marcus Allen	LB	6-2	215	25	2	Penn State	D5a '18
6 Harvin III, Pressley	P	28	Miles Killebrew	S	6-2	222	28	6	Southern Utah	D4 '16
3 Haskins, Dwayne	QB	29	Kalen Ballage	RB	6-2	231	25	4	Arizona State	FA '20
97 Heyward, Cameron	DT	31	Justin Layne	CB	6-2	192	23	3	Michigan State	D3b '19
56 Highsmith, Alex	LB	34	Terrell Edmunds	S	6-1	217	24	4	Virginia Tech	D1 '18
45 Johnson, Buddy	LB	35	Arthur Maulet	CB	5-10	190	28	5	Memphis	FA '21
18 Johnson, Diontae	WR	39	Minkah Fitzpatrick	S	6-1	207	25	4	Alabama	TR '19 (MIA)
28 Killebrew, Miles	S	41	Robert Spillane	LB	6-1	229	26	3	Western Michigan	FA '19
46 Kuntz, Christian	LS	42	James Pierre	СВ	6-2	185	25	2	Florida Atlantic	UDFA '20
31 Layne, Justin	CB	44	Derek Watt	FB	6-2	234	29	6	Wisconsin	UFA '20
77 Leglue, John	OL	45	Buddy Johnson	LB	6-2	240	22	R	Texas A&M	D4b '21
•	DE	46	Christian Kuntz	LS	6-1	228	27	1	Duquesne	FA '20
·	CB	48	Derrek Tuszka	OLB	6-5	246	25	2	North Dakota State	D7b '20
35 Maulet, Arthur		51	Trai Turner	G	6-3	315	28	8	Louisiana State	FA '21
14 McCloud, Ray-Ray	WR	53	Kendrick Green	C	6-4	315	22	R	Illinois	D3 '21
26 McFarland Jr., Anthony	RB	54	Ulysees Gilbert III	ILB	6-0	230	24	3	Akron	D6c '19
99 Mondeaux, Henry	DE	55	Devin Bush	LB	5-11	234	23	3	Michigan	D1 '19
65 Moore Jr., Dan	OT	56	Alex Highsmith	LB	6-4	242	24	2	Charlotte	D3 '20
21 Norwood, Tre	DB	65	Dan Moore Jr.	OT	6-5	315	23	R	Texas A&M	D4a '21
76 Okorafor, Chukwuma	OL	71	Joe Haeg	Т	6-6	298	28	6	North Dakota State	UFA '21
42 Pierre, James	CB	72	Zach Banner	OT	6-8	335	27	5	USC	FA '19
87 Rader, Kevin	TE	73	Carlos Davis	DT	6-2	320	25	2	Nebraska	D7 '20
7 Roethlisberger, Ben	QB	76	Chukwuma Okorafor	OL	6-6	320	24	4	Western Michigan	D3b '18
· ·		77	John Leglue	OL	6-7	310	25	1	Tulane	FA '20
	LB	81	Zach Gentry	TE	6-8	265	25	3	Michigan	D5 '19
· · · · · · · · · · · · · · · · · · ·		87	Kevin Rader	TE	6-4	250	26	1	Youngstown State	FA '19
41 Spillane, Robert	LB	88	Pat Freiermuth	TE	6-5	258	23	R	Penn State	D2 '21
20 Sutton, Cameron	СВ	90	T.J. Watt	LB	6-4	252	27	5	Wisconsin	D1 '17
51 Turner, Trai	G	92	Isaiahh Loudermilk	DE	6-7	240	24	R	Wisconsin	D5 '21
48 Tuszka, Derrek	OLB	93	Joe Schobert	LB	6-1	240	28	6	Wisconsin	TR '21 (JAX)
13 Washington, James	WR	95	Chris Wormley	DL	6-5	300	28	5	Michigan	TR '20 (BAL)
44 Watt, Derek	FB	96	Isaiah Buggs	DE	6-3	295	25	3	Alabama	D6b '19
90 Watt, T.J.	LB	97	Cameron Heyward	DT	6-5	295	32	11	Ohio State	D1 '11
15 White, Cody	WR	98	Taco Charlton	DE	6-6	270	27	5	Michigan	FA '21
25 Witherspoon, Ahkello	СВ	99	Henry Mondeaux	DE	6-4	280	26	2	Oregon	FA '19
95 Wormley, Chris	DL									
2 Rudolph, Mason 93 Schobert, Joe 24 Snell Jr., Benny 41 Spillane, Robert 20 Sutton, Cameron 51 Turner, Trai 48 Tuszka, Derrek 13 Washington, James 44 Watt, Derek 90 Watt, T.J. 15 White, Cody 25 Witherspoon, Ahkello	QB LB RB LB CB G OLB WR FB LB WR CB	77 81 87 88 90 92 93 95 96 97	John Leglue Zach Gentry Kevin Rader Pat Freiermuth T.J. Watt Isaiahh Loudermilk Joe Schobert Chris Wormley Isaiah Buggs Cameron Heyward Taco Charlton	OL TE TE LB DE LB DL DE DT DE	6-7 6-8 6-4 6-5 6-4 6-7 6-1 6-5 6-3 6-5 6-6	310 265 250 258 252 240 240 300 295 295 270	25 25 26 23 27 24 28 28 25 32 27	1 3 1 R 5 R 6 5 3 11	Tulane Michigan Youngstown State Penn State Wisconsin Wisconsin Wisconsin Michigan Alabama Ohio State Michigan	FA D: FA D: D: TF TF D: D: FA

HEAD COACH: Mike Tomlin **ASSISTANTS:**

John Mitchell (Asst. Head Coach); Keith Butler (Defensive Coordinator); Matt Canada (Offensive Coordinator); Danny Smith (Special Teams Coordinator); Teryl Austin (Senior Defensive Assistant/Secondary); Grady Brown (Secondary); Karl Dunbar (Defensive Line); Eddie Faulkner (Running Backs); Ike Hillard (Wide Receivers); Adrian Klemm (Offensive Line); Denzel Martin (Assistant Outside Linebackers); Chris Morgan (Assistant Offensive Line); Jerry Olsavsky (Inside Linebackers); Alfredo Roberts (Tight Ends); Blaine Stewart (Assistant Wide Receivers); Mike Sullivan (Quarterbacks); Matt Tomsho (Quality Control); Garrett Giemont (Senior Conditioning Coordinator); Marcel Pastoor (Head Strength & Conditioning Coach); Rodain Delus (Strength & Conditioning Assistant)

			2021 TITANS ROSTER					TITANS ALPHABETICAL			
NO	NAME	POS	НТ	WT	AGE	EXP	COLLEGE	HOW ACQ	No.	Name	Pos.
2	Julio Jones	WR	6-3	220	32	11	Alabama	T (ATL)-'21	92	Adeniyi, Ola	OLB
5	Logan Woodside	QB	6-1	213	26	2	Toledo	FA-'19	96	Autry, Denico	DL
6	Brett Kern	Р	6-2	214	35	14	Toledo	W (DEN)-'09	41	Blasingame, Khari	FB
7	D'Onta Foreman	RB	6-1	236	25	4	Texas	FA-'21	62	Brewer, Aaron	G/C
14	Randy Bullock	K	5-9	210	32	10	Texas A&M	FA-'21	55	Brown, Jayon	LB
15	Nick Westbrook-Ikhine	WR	6-2	211	24	2	Indiana	FA-'20	14	Bullock, Randy	K
17	Ryan Tannehill	QB	6-4	217	33	10	Texas A&M	T (MIA)-'19	31	Byard, Kevin	S
20	Jackrabbit Jenkins	CB	5-10	190	33	10	North Alabama	FA-'21	44	Carter, Tory	FB
21	Matthias Farley	S	5-11	209	29	6	Notre Dame	UFA (NYJ)-'21	53	Cole, Dylan	LB
23	Chris Jones	CB	6-0	200	26	3	Nebraska	FA-'21	46	Cox, Morgan	LS
24	Elijah Molden	CB	5-10	192	22	R	Washington	D3b-'21	29	Cruikshank, Dane	DB
26	Kristian Fulton	CB	5-11	197	23	2	Louisiana State	D2-'20	33	Cunningham, Zach	LB
28	Jeremy McNichols	RB	5-9	205	25	2	Boise State	FA-'20	64	Davis, Nate	G
29	Dane Cruikshank	DB	6-1	209	26	4	Arizona	D5-'18	49	Dzubnar, Nick	LB
30	Greg Mabin	CB	6-2	200	27	5	Iowa	FA-'21	54	Evans, Rashaan	LB
31	Kevin Byard	S	5-11	212	28	6	Middle Tennessee State	D3-'16	21	Farley, Matthias	s
33	Zach Cunningham	LB	6-3	238	27	5	Vanderbilt	W (HOU)-'21	86	Firkser, Anthony	TE
37	Amani Hooker	S	5-11	210	23	3	lowa	D4-'19	7	Foreman, D'Onta	RB
38	Buster Skrine	CB	5-9	187	32	11	Chattanooga	FA-'21	26	Fulton, Kristian	СВ
40	Dontrell Hilliard	RB	5-11	202	26	4	Tulane	FA-'21	40	Hilliard, Dontrell	RB
41	Khari Blasingame	FB	6-0	233	25	3	Vanderbilt	FA-'19	37	Hooker, Amani	S
42	Joe Jones	LB	6-0	240	27	5	Northwestern	FA-'21	20	Jenkins, Jackrabbit	СВ
44	Tory Carter	FB	6-0	229	22	R	Louisiana State	FA-'21	60	Jones, Ben	C
46	Morgan Cox	LS	6-4	233	35	12	Tennessee	UFA (BAL)-'21	23	Jones, Chris	СВ
49	Nick Dzubnar	LB	6-1	240	30	7	Cal Poly - San Luis Obispo	UFA (LAC)-'20	42	Jones, Joe	LB
50	Derick Roberson	OLB	6-3	250	26	3	Sam Houston State	FA-'19	2	Jones, Julio	WR
51	David Long Jr.	LB	5-11	227	25	3	West Virginia	D6-'19	90	Jones, Naquan	DT
53	Dylan Cole	LB	6-0	237	27	5	Missouri State	FA-'21	6	Kern, Brett	P
54	Rashaan Evans	LB	6-2	232	26	4	Alabama	D1-'18	71	Lamm, Kendall	, T
55	Jayon Brown	LB	6-0	226	26	5	UCLA	D5-'17	58	Landry III, Harold	OLB
58	Harold Landry III	OLB	6-2	252	25	4	Boston College	D2-'18	61	Levin, Corey	C/G
60	Ben Jones	C	6-3	308	32	10	Georgia	UFA (HOU)-'16	77	Lewan, Taylor	T
61	Corey Levin	C/G	6-4	307	27	3	Chattanooga	FA-'21	51	· •	LB
62	Aaron Brewer	G/C	6-1	295	24	2	Texas State	FA-'20	30	Long Jr., David Mabin, Greg	CB
64	Nate Davis	G	6-3	316	25	3	Charlotte	D3-'19			WR
71	Kendall Lamm	T	6-5	310	29	7	Appalachian State	UFA (CLE)-'21	81	McMath, Racey	
72	David Quessenberry	OL	6-5	305	31	3	San Jose State	FA-'18	28 24	McNichols, Jeremy	RB
75	Dillon Radunz	OL	6-6	301	23	R	North Dakota State	D2-'21		Molden, Elijah	CB
76	Rodger Saffold III	G	6-5	325	33	12	Indiana	UFA (LAR)-'19	91	Murchison, Larrell	DL
77	Taylor Lewan	Т	6-7	309	30	8	Michigan	D1-'14	95	Peko, Kyle	DT
80	Chester Rogers	WR	6-0	184	27	5	Grambling State	FA-'20	85	Pruitt, MyCole	TE
81	Racey McMath	WR	6-3	217	22	R	Louisiana State	D6a-'21	72	Quessenberry, David	OL
85	MyCole Pruitt	TE	6-2	245	29	6	Southern Illinois	FA-'21	75	Radunz, Dillon	OL
86	Anthony Firkser	TE	6-2	246	26	4	Harvard	FA-'18	50	Roberson, Derick	OLB
87	Geoff Swaim	TE	6-4	260	28	7	Texas	FA-'20	80	Rogers, Chester	WR
90	Naquan Jones	DT	6-3	313	23	R	Michigan State	FA-'21	76	Saffold III, Rodger	G
91	Larrell Murchison	DL	6-2	297	24	2	North Carolina State	D5-'20	98	Simmons, Jeffery	DT
92	Ola Adeniyi	OLB	6-1	248	24	4	Toledo	FA-'21	38	Skrine, Buster	СВ
93	Teair Tart	DT	6-2	304	24	2	Florida International	FA-'20	87	Swaim, Geoff	TE
95	Kyle Peko				17 93	Tannehill, Ryan	QB				
96	Denico Autry	DL DT	6-5	285	31	8	Mississippi State	• •		Tart, Teair	DT
98	Jeffery Simmons		6-4	305	24	3	Mississippi State	D1-'19	15	Westbrook-Ikhine, Nick	WR
									5	Woodside, Logan	QB
									L		

HEAD COACH: Mike Vrabel

Shane Bowen (defensive coordinator), Todd Downing (offensive coordinator), Craig Aukerman (special teams), Brian Bell (strength and conditioning assistant), Scott Booker (safeties), Keith Carter (offensive line), Ryan Crow (outside linebackers), Tony Dews (running backs), Matt Edwards (assistant special teams), Erik Frazier (offensive skill assistant), Mondray Gee (strength and conditioning assistant), Jim Haslett (inside linebackers), Jason Houghtaling (offensive line assistant), Zak Kuhr (inside linebackers assistant), Anthony Midget (secondary), Rob Moore (wide receivers), Pat O'Hara (quarterbacks), Frank Piraino (strength and conditioning), Jim Schwartz (senior defensive assistant), Luke Steckel (tight ends), John Streicher (coordinator of football development), Mike Sullivan (assistant offensive line), Kenechi Udeze (defensive line assistant), Terrell Williams (defensive line)



LAST WEEK'S GAME CLIPS

TITANS LOSE LEAD, THEN GAME, IN 19-13 LOSS TO STEELERS

BY JIM WYATT TENNESSEE TITANS DECEMBER 19, 2021

PITTSBURGH – In the Steel City, the Titans had a second half meltdown.

And it proved costly.

The Titans lost 19-13 to the Steelers here at Heinz Field on Sunday, as a 10-point first half lead slipped away because of turnovers and mistakes.

"It's a sick feeling," Titans quarterback Ryan Tannehill said.
"Any time you walk away with a loss, it's a sick feeling. For as many mistakes as we made throughout the game, to have a shot there at the end and to be moving the ball. ... (We had) confidence in the huddle we were going to walk away with a win."

The Titans instead walked away disappointed, their last ditch-effort coming up short.

As a result, the Titans fell to 9-5.

The Titans did some good things – the defense held the Steelers to just 12 first downs and 168 yards of offense. The Titans ran the ball for 201 yards, led by Titans running back D'Onta Foreman's 109 rushing yards.

But the Titans turned the ball over four times in the game, including three times in the second half.

It proved to be too much to overcome.

"The turnovers," Titans coach Mike Vrabel said, "we have to hold the ball in much more regard. Obviously you can't do that and think you are going to win. That's what I appreciate this team, is that they battle. (But we) made it too hard on ourselves."

The Titans jumped out to a nice start, thanks in part, to a swarming defense that did its part most the day.

A 55-yard punt return by Chester Rogers gave the team an early spark, and six plays later, Tannehill scored on a one-yard touchdown run to give the Titans a 7-0 lead.

After a stop on defense, the Titans extended their lead to 10-0 on a 26-yard field goal by kicker Randy Bullock, which capped an 11-play, 45-yard drive.

Things were looking good.

A fumble by Titans tight end Anthony Firkser gave the Steelers good field position, however, and the Steelers cashed it in for three points on a Chris Boswell field goal to make it 10-3 with 10:35 left in the second quarter.

The Titans defense forced a pair of three-and-outs in the first quarter, when the Steelers managed just one first down. The Steelers punted on their first four possessions, and the Titans defense rose up to hold Pittsburgh to a field goal after the Firkser fumble.

The Titans led 13-3 at the half, as Bullock's 32-yard field goal capped a 19-play, 64-yard scoring drive that took 10 minutes and 17 seconds off the clock.

The Titans outgained the Steelers 159 to 103 in the first half while holding the ball 21:19 of the game's first 30 minutes.

But things went downhill from there.

The Steelers cut the lead to 13-10 on a one-yard sneak by quarterback Ben Roethlisberger with 3:08 left in the third quarter.

The Steelers then tied it up at 13-13 with a 28-yard by Boswell with 13:24 left in the contest.

Minutes later, the Steelers took a 16-13 lead on a 46-yard field goal by Boswell, which followed a Tannehill interception on a tipped pass. The Steelers extended the lead to 19-13 on another Boswell field goal, which followed another Titans turnover, with 4:29 left.

The Titans drove the ball deep into Pittsburgh territory late, but receiver Nick Westbrook-Ikhine was tackled short (by inches) of the yard to gain at the 10-yard line on fourth down, and the Steelers ran out the clock.

Titans outside linebacker Bud Dupree recorded a sack in his return to Pittsburgh, on a day when inside linebacker Zach Cunningham made his Titans debut.

The Titans lost receiver Julio Jones in the first half with a hamstring injury, and he didn't return.

"It's tough," Titans safety Kevin Byard said. "We definitely didn't get the result we wanted. ... But we don't have a lot of time to pout and complain. Once we get on this plane, watch the film, flush it, and it's on to San Fran."

The Titans return to action on Thursday night against the San Francisco 49ers at Nissan Stadium.

TENNESSEE TITANS IMPLODE IN 19-13 LOSS TO PITTSBURGH STEELERS: 3 QUICK TAKEAWAYS

BY BEN ARTHUR THE TENNESSEAN DECEMBER 19, 2021

PITTSBURGH – The Tennessee Titans were unable to seize control of the conference, and now they have the Indianapolis Colts on their tail in the AFC South.

The Titans imploded as the Steelers rallied late, and Tennessee lost 19-13 on Sunday at Heinz Field. On fourth-and-6 with less than a minute left, Titans (9-5) wide receiver Nick Westbrook-Ikhine came up short of the line to gain.

A few quick takeaways from the loss against the Steelers (7-6-1):

How it slipped away

The game nearly unraveled for the Titans at the midway point of the third quarter, when Steelers star outside linebacker T.J. Watt sacked Ryan Tannehill on third down to force a punt deep in Titans territory.

On the ensuing defensive series, Titans cornerback Kristian Fulton was hit with two costly penalties: an unnecessary roughness foul defending Steelers tight end Pat Freiermuth (ruled out for the game) and a defensive pass interference call against receiver Chase Claypool at the Tennessee 1. Pittsburgh scored a touchdown three plays later, on a Ben Roethlisberger sneak, to make it 13-10 Titans.

Then the Titans failed to take care of the ball. They had three turnovers in the final 15.57.

First it was rookie receiver Racey McMath, who had a catch and fumble across the middle with 57 seconds left in the third quarter, with the ball recovered by Steelers cornerback Joe Haden. Tennessee had a red-zone stop, but Pittsburgh

placekicker Chris drilled a 28-yard field goal to tie the score at 13.

The last two turnovers were on Tannehill. He was intercepted at the 9:24 mark of the fourth quarter – the result of a tip at the line of scrimmage by Taco Charlton and scoop by linebacker Joe Schobert – to set up the Steelers with a field goal, which gave Pittsburgh its first lead of the game at 16-13.

On the next drive, Tannehill fumbled a snap, and it was recovered by Watt. Pittsburgh scored a field goal on that series, too, to make it 19-13 with 4:29 left.

The Titans had four turnovers in the game.

Big play on special teams ... that doesn't matter

Receiver Chester Rogers got the Titans in scoring position on their second drive thanks to a 55-yard punt return. With a 10-yard penalty (illegal block in the back) by the Steelers tacked on to the end of the run, Tennessee began the series at the Pittsburgh 25. Six plays later, the Titans took the early 7-0 lead.

Where Titans stand in playoff picture

With Sunday's loss, the Titans are just one game ahead of the Colts (8-6) in the AFC South. Tennessee, though, does have the head-to-head tiebreaker after sweeping the season series.

The Titans still can clinch the division with a win in Week 16 and a Colts loss.

Up next

The Titans have a quick turnaround, as they'll host the San Francisco 49ers at 7:20 p.m. Thursday (NFL Network, Fox 17) in Week 16.

TITANS GIVE ONE TO THE STEELERS, AND NOW THE COLTS ARE IN LINE FOR THEIR CHARITY

BY JOE REXRODE THE ATHLETIC DECEMBER 19, 2021

PITTSBURGH — Had the Tennessee Titans' de facto No. 1 receiver, Nick Westbrook-Ikhine, been able to get his 6-foot-2, 211-pound frame another few inches upfield before Pittsburgh's Joe Haden pushed him back on the play that clinched an entirely avoidable outcome, the Titans would have had a first-and-goal at the Steelers' 9-yard line with less than 40 seconds to play and four shots at the winning touchdown.

Four shots at salvaging a game they mostly dominated Sunday at Heinz Field, in front of a light crowd of 59,521 that told the story of a blah Steelers season. Four shots at leaving Pittsburgh as the No. 1 seed in the AFC, with three games to play, making the Titans' hopes of a first-round bye and home-field in any postseason advantage matchup very attainable. Four shots to give peace of mind to all those who care about the Titans who rooted Saturday night for the Colts to beat the Patriots (which they did), because there's no way the Titans are going to blow this oncecommanding AFC South lead. Right?

Four shots at making up for another afternoon of unintentional gift-giving. Had Ryan Tannehill and company earned those four shots, we might be talking Monday in Nashville about a gutty comeback win from a gritty offense that finally complemented a defense playing championship football.

Or, just as likely, about a fifth turnover.

"It's a sick feeling," Tannehill said after that fourth-and-7 completion with 46 seconds left got 6 yards and change, leaving the Titans with a 19-13 loss, a 9-5 record, a one-game

lead over the Colts with three to play
— starting Thursday at Nissan
Stadium, against the physical and
capable 49ers — and more
confirmation of their prevailing
issue.

This team stops the run. Gets after the passer. Runs the ball. And on Sunday it got big contributions in the kicking game.

If "passing the ball" wasn't such a big deal in modern football, the Titans might be more than the No. 1 seed. They might be the Super Bowl favorite. But Bill Belichick was not around to help the Titans figure out how to throw the ball three times and win. The Titans decided to throw it 32 times against the Steelers (7-6-1). And that was just enough to lose a game they dominated in total yards (318 to 168), rushing yards (201 to 35) and time of possession (39:08 to 20:52) and led 13-3 with nearly three quarters completed.

Let's review some of those fine passing moments. On the first play, the Titans had a play-action deep shot dialed up to Julio Jones, who had a strong week of practice and looked like he was finally moving past two seasons' worth of hamstring issues. The shot was there. But Tannehill couldn't get the ball out before his protection, which has been an issue most of the season, collapsed.

The Titans were up 10-0 in the second quarter, the touchdown a Tannehill sneak, and moved the chains with a nice Tannehill throw to Anthony Firkser. But Firkser fumbled it away at the Tennessee 35, setting up the Steelers for their first points of the game. Worse, it appeared Jones reinjured that right hamstring going after the fumble. That's one costly mistake. So is the acquisition of Jones — who did not return — for a second-round pick, it appears.

On the next possession, offensive coordinator Todd Downing dialed up another shot. It was there again. Westbrook-Ikhine was open deep. A perfect Tannehill pass creates a 78-yard touchdown. Tannehill

overthrew the pass by a touch, forcing Westbrook-Ikhine to dive to catch up. Still, Westbrook-Ikhine had it in both hands and couldn't hold it for a huge gain.

The Titans' first possession of the second half started with running success, ended with passing failure. The Titans' second possession of the second half started with running success, ended with passing failure.

Then the Steelers had their lone impressive drive of the game, 63 yards for a touchdown, with the help of a personal foul on Kristian Fulton, a pass interference on Fulton and a pass interference on Buster Skrine, all three calls worth debating.

"I think the majority of the calls in this game were complete BS," Titans safety Kevin Byard said when asked about the penalties on that drive in particular. The Titans may have some beef, but they have no excuse for how things unraveled from there.

A Tannehill pass to Racey McMath: Fumbled to the Steelers. Fumbled back to the Titans but overruled by Jeff Simmons roughing Ben Roethlisberger (a light, low hit that is called nine times out of 10 anymore). Tying field goal for the Steelers.

A Tannehill pass to Dontrell Hilliard, open to convert a third-and-3: Tipped by Taco Charlton. Intercepted by Joe Schobert. Field goal for the Steelers that would stand as the game winner.

Oh, and then Tannehill fumbled a Ben Jones snap on the next possession, which was recovered by the Steelers, setting up another field goal, to make it four turnovers for the game and 13 Titans turnovers in their three most recent losses. This was a meltdown. This was a terrible loss in the land of the Terrible Towel.

"We have to hold the ball in much more regard," said Mike Vrabel, whose team forced zero turnovers in those three losses but had a 4-0 advantage in last week's 20-0 rout of Jacksonville.

"I don't know how many snaps I've taken with Ben over the last three years, and I don't think we've had one on the ground in practice or anything," Tannehill said. "It's a sick feeling, and for whatever reason, I didn't get a handle on it. ... Just terrible timing for something like that to come up."

The Titans defense, which saw Bud Dupree return to the lineup to sack Roethlisberger in his return to his former home stadium, held the Steelers to 9 yards and no first downs combined after the last two fumbles. That was a big-time response. And this defense will travel and give the Titans a chance in most games from here.

D'Onta Foreman (22 carries, 108 yards, one fumble that was overturned and ruled down) has emerged as a nice power back while the Titans wait for Derrick Henry to return. Hilliard (nine carries, 49 yards) has been a solid complement.

But unless A.J. Brown (chest) can get back soon — he's eligible to come off injured reserve in time for Thursday's game — and stay back and be great, in tandem with better protection, resulting in a better Tannehill, all of it eventually tied together by Henry, this passing game is in bad shape. Downing probably went to it a few times when a run would have been the better choice, though Tannehill (23-for-32, 153 yards, four sacks) had some good moments dinking and dunking.

He wasn't the problem Sunday, though two turnovers are on his name. He also didn't do enough to elevate his team, which is going to be necessary at times in January even if things around him get better. That's a concern until Tannehill proves otherwise.

First, the Titans have to get there. They remain in good shape to win the AFC South for the second straight year, even with the Colts just a game back at 8-6. The Titans

swept the season series, so even if the Colts win out, the Titans prevail by winning two of their last three games: San Francisco at home, Miami at home, Houston on the road. There's no excuse for not getting this done.

The No. 1 seed is a fading hope, though, considering how the 10-4 Kansas City Chiefs are playing. And that brings to mind those losses to the Jets and Texans. When it's all over, this one might come to mind too. The defensive dominance. The missed opportunities. The rash of mistakes, like a basketball team getting pressed and panicking. And then, in the end, the four shots the Titans didn't get. If it goes bad from here, they might need a fifth.

STEELERS SLIP PAST TURNOVER-PRONE TITANS 19-13

BY WILL GRAVES ASSOCIATED PRESS DECEMBER 19, 2021

PITTSBURGH (AP) — Joe Haden spent a month watching the Pittsburgh Steelers defense flail without him.

The veteran defensive back's return provided a spark. And all his off-season lifting provided the difference.

Haden stuffed Tennessee wide receiver Nick Westbrook-Ikhine inches short of a first down at the Pittsburgh 10 in the final seconds, sealing a 19-13 victory that resuscitated — for the time being anyway — the Steelers' playoff hopes.

fourth-and-7 the Facing at Pittsburgh 16, Ryan Tannehill found Westbrook-Ikhine at the 10. Haden, who missed four games with a sprained foot, closed immediately and shoved Westbrook-Ihkine backward. When the official what measurement confirmed Haden already knew — that the game was over — Pittsburgh's defense celebrated a win that marked another abrupt momentum shift in their topsy-turvy season.

"He's Joe Money," Steelers linebacker T.J. Watt said. "He's just a vet. He makes a lot of those really smart, veteran plays."

Pittsburgh (7-6-1) needed every one of them on an afternoon in which the offense managed all of 168 yards.

It ultimately didn't matter.

The defense forced four turnovers — three on consecutive Tennessee possessions in the second half — just 10 days after getting mauled in a loss to Minnesota. Chris Boswell drilled four field goals and Ben Roethlisberger's first rushing touchdown in three years gave the

Steelers their second win over a division leader in three weeks.

"When you've got teams like this and environments like this, every game is a playoff," Roethlisberger said. "It had the feel of a playoff game, physically, emotionally."

If not optically.

The Titans couldn't hold onto the ball. The Steelers couldn't move it. The result was three hours of pushpull in which Tennessee kept flirting with taking full command only to hand momentum right back to Pittsburgh with careless turnover after careless turnover.

"We have to hold the ball in much more regard," Tennessee coach Mike Vrabel said. "We obviously can't do that and think you're going to win."

The Titans ran for 202 yards, including 108 by D'Onta Foreman, controlled possession for more than 39 minutes and converted eight of 18 third downs. Yet Tannehill struggled to find any rhythm in the passing game. He needed 23 completions to throw for 153 yards and was sacked four times, including 1 1/2 by T.J. Watt, whose 17 1/2 sacks on the season is a franchise record.

"I feel like if teams want to try and throw the ball, they also know the problems they are going to get from us." Watt said.

Namely pressure from Watt, though he was hardly the only one making the splash plays that have been in short supply for Pittsburgh this season.

Watt, Haden and Minkah Fitzpatrick all recovered fumbles. Linebacker Joe Schobert hauled in a Tannehill pass deflected by backup outside linebacker Taco Charlton and returned it 23 yards to set up Boswell's third field goal that gave Pittsburgh a 16-13 lead with 7:20 to go. Two plays later, Tannehill botched an exchange with the center and Watt fell on the loose ball to set up Boswell for a 48-yarder that

pushed the Pittsburgh advantage to

The persistent miscues have become a discouraging trend of late for the Titans, who now have 13 turnovers in their last four games, a stretch in which they are just 1-3, with the lone win a turnover-free performance against woeful Jacksonville.

"It has to get cleaned up," said Tannehill, who ran for his seventh touchdown of the season in the first half as the Titans built a 10-point lead. "Obviously, if you turn the ball over as many times as we did, you're going to put yourself in a tough position."

It's a position the Steelers have been in most of the season. All seven of their victories this season have come by eight points or less. It's rarely been pretty. Yet with Christmas looming, Pittsburgh somehow remains in the mix in the underwhelming AFC North.

"I think we still have a pulse in this thing," Roethlisberger said. "So we'll go from here."

ROETHLISBERGER PASSES RIVERS

Roethlisberger finished 16 of 25 for 148 yards to move past 2004 NFL draft classmate Philip Rivers into fifth on the NFL's all-time yards passing list. Perhaps more remarkable was the sight of Roethlisberger running back-to-back quarterback sneaks in the third quarter. The second gave him his first rushing touchdown since a win at Jacksonville in 2018.

Asked what he was thinking as he laid at the bottom of the pile, the 39-year-old Roethlisberger couldn't help but crack a joke.

"I thought I broke the all-time Heinz rushing record, so I'm trying to take a moment for myself," he said.

BUD'S HOMECOMING

Former Pittsburgh linebacker Bud Dupree picked up a sack in his return to Heinz Field when he took down Roethlisberger in the third quarter. It marked the emotional high point of an emotional day for Dupree, who played six seasons with the Steelers before signing with Tennessee in the offseason.

Dupree, activated off injured reserve Saturday after dealing with an abdominal issue that sidelined him in early November, chatted at length with Roethlisberger after the opening coin toss and later exchanged an embrace with Watt, his longtime running mate.

INJURIES

Titans: WR Julio Jones tweaked his hamstring late in the second quarter and didn't return in the second half.

Steelers: TE Pat Freiermuth went into the concussion protocol in the third quarter after taking hits from Kristian Fulton and Zach Cunningham at the end of a 5-yard reception.

UP NEXT

Titans: Have a short week ahead. Tennessee hosts San Francisco on Thursday night.

Steelers: Travel to Kansas City to visit the surging Chiefs next Sunday.

A DOMINANT DEFENSIVE EFFORT WASTED

BY JOHN GLENNON SI.COM DECEMBER 19, 2021

The Tennessee Titans were relentless on offense in Sunday's 19-13 loss to the Pittsburgh Steelers.

It looked for all the world like a unit hell-bent on finding a way to give the game to the Steelers, refusing to take no for an answer even when Pittsburgh looked hesitant to accept. How else to explain turnovers on three consecutive second-half possessions, in a span of just 10 plays as a matter of fact?

What's perhaps most troubling about the loss to the Steelers is that those issues have become more the norm than the exception over the last several weeks.

Once again, a surprisingly stout Titans defense shackled holding opponent, Ben Roethlisberger and the Steelers to a paltry 168 total yards, 12 first downs, 35 rushing yards, one touchdown and two of 11 thirddown conversions. Once again, a surprisingly impotent offense mustered just 13 points – the exact figure Tennessee has totaled in three of its past four games (all losses).

The Titans turned the ball over four times against the Steelers, meaning they've handed it to the opponent 13 times in the last four contests – an average of more than three per game.

That's just not going to cut it.

"Statistically you have that many turnovers, you have a 99 percent chance of losing," left tackle Taylor Lewan said. "We shot ourselves in the foot plenty of times. ... Hats off to our defense. We have to match them for sure, especially as an offense."

It was indeed a hats-off performance by the Titans' defense, which did everything in its power to vault the visitors back atop the AFC playoff picture.

Most impressive was the ability to stifle the Steelers following those three turnovers in 10 plays – which gave Pittsburgh the football on the Tennessee 41, 31 and 35-yard lines, respectively. On those three possessions – combined — the Titans surrendered just two first downs and registered one red-zone stop. The Steelers kicked field goals each time, but that still was enough to turn a three-point deficit into a six-point lead.

"We just got to have that mentality, have that mindset," linebacker Bud Dupree, who posted a sack against his former team, said. "We ain't going to bend. We won't break. So, we got to keep going. That's what it is. No matter where (the ball is), we got to have that mentality to go out there and be some dogs."

Even the Steelers' lone touchdown drive of the day was more about what Tennessee's defense did – a couple of borderline penalties against cornerback Kristian Fulton – than Pittsburgh's performance. One penalty was for unnecessary roughness after what looked like a shoulder-to-shoulder hit on Steelers tight end Pat Freiermuth. The second was a pass interference call in the end zone, and three plays later Roethlisberger scored on a sneak to cut the Titans' lead to 13-10 and bring Heinz Field to life.

"I thought the majority of calls in this game was complete BS," Titans safety Kevin Byard said.

Nevertheless, the Titans (9-5) could have overcome all obstacles with anything close to average offensive production.

It wasn't as if they didn't have the ball. In fact, Tennessee held it for 39:08, the second-highest figure of the season (the highest in a non-overtime contest). Nor was the running game an issue, as the Titans backs led by D'Onta Foreman (22 carries for 108 yards) combined for more than 200 yards for the second time in three games. Unlike the loss

in New England, none of the running backs lost the football.

But the Titans' offense has two massive issues to correct over the final three weeks of the regular season:

One, as mentioned earlier, is the turnovers. In the season's first 10 games, the Titans fumbled the ball seven times, losing four. In the last four games, the Titans have fumbled an eye-opening 15 times, losing seven. Tannehill's latest interception was his 14th, meaning he's now thrown more this season than he did in his first two Titans seasons combined (13).

"It has to get cleaned up, obviously," Tannehill said. "You turn the ball over as many times as we did, you're going to put yourself in a tough position. The defense kept us in the game by the way they played — huge stops after those turnovers, holding them to field goals. But offensively, we've got to play cleaner football."

The other problem is a lack of explosiveness – downfield throws, to be specific. Tannehill's longest completion of the day went for just 18 yards, and that was actually a short pass that Foreman turned into a bigger gain.

Part of the issue there is protection. On the Titans' first play from scrimmage, for instance, Tannehill saw Julio Jones running deep behind the Pittsburgh coverage. But before he could throw it, Tannehill was buried by Chris Wormley, the first of four Steelers sacks.

Personnel is another concern. Tannehill – instead of throwing passes to the likes of Jones, A.J. Brown, Josh Reynolds and Marcus Johnson – has to hope for the best from Nick Westbrook-Ikhine, Chester Rogers, Racey McMath and Cody Hollister.

Westbrook-Ikhine couldn't hold onto a deep Tannehill pass in the second quarter, a catch he should have made and one that would have picked up about 50 yards. But those

types of opportunities have all but dried up in the passing game for the Titans, meaning they must dink and dunk their way downfield on long drives – and increasing the chances that turnovers and penalties torpedo the possessions.

Speaking of the passing attack, could it hurt to give Golden Tate an opportunity, especially if - as expected - the hamstring injury sidelines Jones for Thursday's game against San Francisco? Nothing against Hollister or McMath, who I'm sure are both wonderful blockers and special-teams players. But can you really afford to keep suiting up both, when the passing game is gasping for air? Surely Tate has learned enough of the offense in a month's time on the practice squad to see at least some game action. The Hendersonville, Tenn. native has nearly 700 career catches. Let him do his thing.

The Titans' hope, of course, is that Brown will be back soon, something that could happen as early as Thursday if his chest injury has healed.

Maybe a big dose of Brown and a sprinkling of Tate will be enough to breathe some life into the Titans' awful aerial attack, enough to make it, well, passable. Because strange as it might have sounded before the season began, the Titans don't have to be great offensively to stay competitive — not the way this team's defense is playing.

Simply holding onto the football would be a big step in the right direction.

TENNESSEE TITANS WILL CONTINUE BEING A TOUGH-TO-WATCH OUTFIT — UNTIL DERRICK HENRY RETURNS

BY GENTRY ESTES THE TENNESSEAN DECEMBER 19, 2021

PITTSBURGH – For weeks, the question hasn't been whether the Tennessee Titans would make the playoffs. And the question isn't whether they'll be ready for the postseason.

No, the question has been whether Derrick Henry will be ready.

It's minimizing Henry's teammates to assume the Titans have no chance at a playoff run without him, but everyone knows he's the difference-maker on this team. So assume away, I'd say.

Especially after Sunday afternoon.

The Titans somehow lost an important — and oh, so winnable — game at Heinz Field, where the Pittsburgh Steelers messed around in the cold for about three quarters before rallying for a 19-13 victory that'll sting the Titans as their AFC South lead gets closer and the AFC's No. 1 seed further away.

And they gave it away.

This wasn't on the Titans' defense. Or its special teams. Those units did enough.

The Titans' offense — shut out in the second half — was the culprit. It didn't do enough to capitalize and seize control of a game in which the home fans spent much of the afternoon booing their middling Steelers. And then when it got close late, things got worse.

After taking a 10-0 lead in the first quarter, the Titans' next seven offensive possessions finished as follows: fumble, field goal, punt, punt, fumble, interception, fumble.

The four turnovers all resulted in field goals for the Steelers, who didn't have to go very far and didn't manage to put together a drive longer than eight plays during the entire game against a swarming Titans defense that's playing as confidently as it has in years.

Didn't matter in the end because you have to score points and complete passes downfield to win games against respectable teams. The Titans were driving and in the red zone in the final minute only to come up a few inches shy on fourth down. The last gasp wasn't enough to overcome their own mistakes and shortcomings.

"I'm not the guy to make excuses for anybody," safety Kevin Byard said, "but we've got a lot of injuries on offense. As a defense, we've got to carry the torch. ... I felt like we did that, but at the end of the day, if their defense is getting turnovers, we've got to get more turnovers."

The Titans are shorthanded, yes. But they aren't any closer to offensive excellence now than when Henry broke his foot on Halloween. Along the way to blowing this game, receiver Julio Jones hurt his hamstring again, which looks like a big problem for an offense that is still missing its best receiver in A.J. Brown and has forgotten how to complete a throw longer than 25 yards. Woeful protection is largely to blame for the passing game struggles, and that looks like an even bigger problem.

The running attack hasn't been toothless without Henry. The Titans gained 201 yards on the ground Sunday, but it's not the same. Nothing is the same for this offense, and it's a remarkable reversal for a team that this time last year was having to win shootouts because of how poor the defense was playing.

That Titans team wasn't complete enough to make noise in the playoffs?

But this team? Well, that depends?

Among NFL teams, there's a gap each season between those merely hoping for a playoff spot and those expecting it. Sometime in the last couple of years, the Titans progressed from one category to the other, meaning each performance is judged not necessarily by what it'll mean for next week's standings as much as what it'll mean in January.

An entire season could be spent trying to decode legitimacy, but it's more about peaking at the perfect time. To that end, the real clues often arrive on chilly afternoons like Sunday. Winning a stern test like this offers a hint of a team worth watching. But if a team is flailing into December, it's unlikely to find its form quickly enough.

"Especially in December," defensive lineman Jeffery Simmons said, "you can't beat yourself."

Take the Titans the past two years, for instance. In 2019, they flew to Oakland and spanked the Raiders — in a similar spot as the Steelers were Sunday — to the telling tune of 42-21 before getting hot in the playoffs on the road. In 2020, they went to Green Bay and got spanked 40-14 by the Packers in the snow. Two weeks later, a home playoff loss to Baltimore.

This mistake-filled effort in Pittsburgh wasn't so decisive either way, which is on theme. This season's crystal ball has been foggy since, oh, about Halloween.

The Titans with and without Derrick Henry are two different outfits with much different ceilings. Any expectation for a playoff run hinges on the hope of No. 22 being in uniform again also with A.J. Brown.

Once that happens, we'll see.

Until that happens, it'll remain tough to watch.

TENNESSEE TWO-STEP: SLOPPY TITANS FALL ONCE AGAIN

BY WILL GRAVES ASSOCIATED PRESS DECEMBER 19, 2021

PITTSBURGH (AP) — The sight of the ball bounding out of his grasp is becoming far too familiar to Tennessee quarterback Ryan Tannehill.

So is the queasiness that comes with letting another winnable game slip away.

"It's a sick feeling," Tannehill said after the Titans turned it over four times while falling to Pittsburgh 19-13 on Sunday. "Any time you walk away with a loss, it's a sick feeling."

A feeling Tennessee (9-5) has become well-acquainted with in recent weeks.

The Titans have given it away 13 times over their last four games. For a team with designs on playing deep into January and hopefully beyond, it's a pattern that simply can't continue. And they know it.

"We talk about it on the field," Tannehill said. "We talk about it during practice. We emphasize it and work drills to have good ball security and finish. Just unfortunately we're not translating it right now. We have to find a way as an offense, everybody who is involved, to carry over what we work in practice onto the football field on Sundays."

It's not happening at the moment. While Tennessee remains in control of the AFC South with three games remaining, it missed out on a chance to leapfrog New England for the inside track on homefield advantage in the AFC and the bye that comes with it.

Not that the Titans can afford to look that far ahead. For as dominant as they can appear at times — Tennessee rolled up 201 yards rushing and controlled the ball for

more than 39 minutes on Sunday — the Titans are also prone to the kind of errors that end seasons prematurely.

Tennessee turned the ball over on three straight possessions in the second half, twice on fumbles and a third on an interception by Tannehill. The Steelers (7-6-1) converted each miscue into a field goal by Chris Boswell to win on a day in which they managed all of 168 yards of total offense against a Titans defense that stuffed them at nearly every turn.

"We have to play cleaner football," said Tannehill, who threw for 153 yards and ran for his seventh touchdown of the season, a 1-yard quarterback sneak in the first quarter. "I felt like we moved the ball throughout the game ... But when you turn the ball over, you put yourself in a bad position."

A position the Titans have found themselves in far too frequently of late. They committed five turnovers in an upset home loss to Houston, gave it away four times while getting drilled on the road by New England. A lackluster but mistakefree victory over hapless Jacksonville appeared to have Tennessee pointed in the right direction.

Not so much.

Some of the turnovers, the Steelers legitimately forced. Others, like a bungled exchange between Tannehill and center Ben Jones that set up the last of Boswell's four field goals, were self-inflicted.

"I don't think we ever had one on the ground in practice or anything," Tannehill said, later adding, "For whatever reason, I didn't get a handle on it. Just terrible timing for something like that to come up."

The blunders overshadowed an otherwise commanding performance. D'Onta Foreman topped 100 yards rushing for the second time in three games while filling in for the injured Derrick Henry. The defense sacked Ben

Roethlisberger three times, limited Steelers rookie running back Najee Harris to 18 yards on 12 carries, held Pittsburgh to just 2 of 11 on third down and didn't give up a play longer than 19 yards.

It should have been enough. It should have been more than enough.

It wasn't.

"We just didn't play better than their defense," Titans safety Kevin Byard said. "Their defense came up and made some plays. That's the way it goes."

Tennessee coach Mike Vrabel refused to place the blame exclusively on his offense. He pointed out that for all the carelessness, the Titans still had a chance to win the game late.

Relying heavily on the running game, Tennessee drove to the Pittsburgh 16, where it faced fourthand-7. Tannehill hit Nick Westbrook-Ikhine at the 10. Westbrook-Ikhine was met immediately by Pittsburgh cornerback Joe Haden and pushed back. The official measurement came up inches short of a first down as an opportunity to deal the Steelers' postseason hopes a serious blow vanished.

Asked if the game "got away" from his team. Vrabel bristled.

"Got away? No, it didn't look like that to me," he said. "It looked like we came up a few inches short on fourth down. ... (Our guys) compete and I appreciate that out of them. I enjoy coaching them and I know we're always going to have a shot. It might not be pretty, but the guys are competing and fighting for each other."

FALTERING TITANS GIVE IT AWAY TO STEELERS, 19-13

BY TERRY MCCORMICK TITAN INSIDER DECEMBER 19, 2021

Tennessee Titans' missed opportunities in the first half, and left the door wide open for the Pittsburgh Steelers to rally for a 19-13 vicory at Heinz Field on Sunday.

The missed opportunities in a first half dominated by the Titans, turned into sloppiness as Tennessee had three of its four turnovers in the second half in aiding and abetting the Steelers' comeback.

The Titans were in control of the game for nearly the entire first half, running the ball well enough with their running back committee to chew more than 21 minutes in time of possession off the clock. But they had only 13 points to show for it, settling for a pair of Randy Bullock field goals – from 32 yards and 26 yards - when red zone chances fizzled.

In the second half, with that door left ajar, the Steelers ran through it, capitalizing on three second-half turnovers to eventually tie the game and take the lead.

Titans coach Mike Vrabel said he didn't believe that the game got away from his team, but that they came up short – quite literally.

The Titans still had a last shot to win the game, but Nick Westbrook-Ikhine was stopped just short of a first down at the 10-yard line on a fourth-and-6 play in the closing seconds.

"It didn't look like it got away to me. It looked like we came up a few inches short on fourth down. We overcame a lot," Vrabel said after the game.

Sunday's loss deprived the Titans of a chance to regain the AFC's top seed and set themselves up for the bye that goes with it. Instead, the Titans at 9-5 are seeded third and now must regroup and find a way to defeat San Francisco on a short week Thursday night or face the possibility that the suddenly recharged Indianapolis Colts might steal the division away from them.

"We'll just have to get home, get them some rest, get their bodies back and their minds back as fast as we possibly can for Thursday," Vrabel said.

The Titans had plenty of opportunities, but after getting a touchdown in the first quarter on Ryan Tannehill's 1-yard run, Tennessee never found the end zone again.

The Titans were up 10-0, when Anthony Firkser fumbled, and the Steelers cashed in for a Chris Boswell field goal to cut the lead to 10-3. Bullock connected again to push the lead back to 13-3 at the half, but were unable to put the Steelers away, something a second touchdown in the half might have done.

Pittsburgh closed to within 13-10 in the third quarter when Ben Roethlisberger scored from a yard out, on a drive aided by two Titans penalties against Kristian Fultonone an unnecessary roughness call on a hit that knocked the Steelers' Pat Freiermuth out of the game, and one in the end zone that set up first-and-goal at the 1.

The Titans were generous – turning the football over on three straight series as Boswell capitalized each time with field goals of 48, 36, and 28 yards.

Tennessee wasted a dominant defensive effort where they held the Steelers to just 168 yards of total offense, while rolling up 201 yards on the ground, led by D'Onta Foreman's 108 yards rushing. Ryan Tannehill was 22 of 32 for just 153 yards and had one costly interception, plus a lost fumble.

It was an inconsistent passing attack, and four turnovers that wound up sending the Titans to another defeat down the stretch. Tennessee has now lost three of four after an 8-2 start.

"We have to go back and watch the film, figure it out, try to clean up our mistakes and be ready for Thursday night," Foreman said.

Hurt again

Julio Jones left the game after the first half, re-injuring his hamstring. Jones has only played in eight games this season for Tennessee due to the injury. Jones was targeted just once Sunday.

He appeared to injure himself making a tackle after Anthony Firkser fumbled in the second quarter.

Welcome back

Bud Dupree had a sack in his return from the injured reserve list and his return to Pittsburgh. The Titans signed him to a six-year, \$82.5 million contract in the off-season.

SIX THINGS THAT STOOD OUT FOR THE TITANS IN SUNDAY'S LOSS TO THE STEELERS

BY JIM WYATT TENNESSEE TITANS DECEMBER 19, 2021

PITTSBURGH – The Titans lost 19-13 to the Steelers on Sunday at Heinz Field.

Here's a look at six things that stood out from the contest:

Costly Turnovers

Not again. And again and again and again. The Titans turned the ball over four times against the Steelers. If you're looking for a reason why the Titans lost the game, this is why. Tight end Anthony Firkser and receiver Racey McMath lost fumbles, and quarterback Ryan Tannehill mishandled a snap that resulted in a turnover. Tannehill also threw an interception. The turnovers ended drives, and set up scores for the Steelers. The Titans are now a minus-seven in the takeway/giveaway category, and that's tough to overcome. If you recall, they turned the ball over nine times in back-to-back losses to the Texans and Patriots. "All different things," Tannehill said. "It has to get cleaned up, obviously. You turn the ball over as many times we did, you put yourself in a tough position."

Solid Defense

The Titans held the Steelers to just 12 first downs and 168 yards of total offense on Sunday. Time and again, the Titans defense was put in a tough spot because of the offense, but the unit kept stepping up and getting stops. The Steelers settled for four field goals in the game, because the Titans held the Steelers to 2-of-11 on third down. So, while the game had a gut-punch ending, there was reason to be encouraged. The Titans kicked themselves for not creating turnovers of their own, but the unit did some good things. "The defense was flying around and playing with speed," Titans safety

Kevin Byard said. "I told all the guys, when the QB was kneeling: "I'm really proud with the way the defense played today."

D'Onta Foreman/Running Game

The Titans miss Derrick Henry, there's no doubt about it. He brings a presence to the offense, and the entire team. But the Titans didn't lose on Sunday because they couldn't run the football. In fact, their running game was one of the bright spots. Running back D'Onta Foreman racked up 108 yards on 22 carries, including a 20-yard run. Dontrell Hilliard added 49 yards, Jeremy McNichols 26 and Tannehill 18. As a team, the Titans ran for 201 vards against the Steelers. In the minds of the backs, however, good wasn't good enough. "I think (the run game) was very effective,"" Foreman said. "but it's disappointing losing the game. I thought we all fought hard, and gave it our best. ... We came up short, but I am proud of the guys. We fought hard."

Struggling Offense

Unfortunately, the entire offense struggled as a unit. Tannehill was sacked four times, and the Titans couldn't sustain drives either because of mistakes or missed opportunities. Julio Jones was targeted just once in the game before re-injuring his hamstring, which caused him to miss the entire second half. The biggest play of the day on offense wasn't a pass, it was Foreman's 20-yard run. Chester Rogers and Nick Westbrook-Ikhine led the Titans with four catches each, but they went for only 30 and 32 yards, respectively. The Titans made some plays here, but not enough. And it made the sight of Westbrook-Ikhine being stopped short on Tennessee's final offensive play even tougher to take. "Hat's off to our defense," tackle Taylor Lewan said. "We have to match them for sure, especially as an offense."

Cunningham's Debut

Linebacker Zach Cunningham made his Titans debut on Sunday, and he made a lot of plays. Claimed off waivers from the Texans. Cunningham started at linebacker against the Steelers. The former Vanderbilt star led the team with six tackles, and he was physical. "I saw him flying around," Titans safety Kevin Byard said of Cunningham. "He was flying around, crossing my facemask and stuff like that. I think the defense overall is playing with a lot of swagger, with speed, speed, speed. ... We just have to keep playing with a swagger to give ourselves a chance to win ball games." Many Titans showed up here on a day when Bud Dupree, Denico Autry and Naquan Jones all had sacks and the team had five tackles for a loss.

Missed Opportunity

Titans fans everywhere watched Saturday night's Colts-Patriots game battling a dilemma: Would it be better if the Patriots won, which would have given the Titans a chance to clinch the AFC South on Sunday, or would it be better if the Patriots won, which would've put the No.1 seed in play. The reality is the Titans need to take care of business themselves, something they didn't do on Sunday, and something they haven't done in 3 of their past 4 games. The Titans missed a big opportunity against the Steelers, and now at 9-5, the Colts (8-6) are suddenly breathing down their necks. "I think every game, every week, you have to have a sense of urgency," Rogers said. "The Colts are playing their ass off, and we have to finish out and win all three games and put ourselves in position."

TITANS FORCED TO PLAY LONG GAME ON OFFENSE

BY DAVID BOCLAIR SI.COM DECEMBER 19, 2021

With Derrick Henry and A.J. Brown sidelined by injury, big plays have been in short supply.

But the Tennessee Titans have put together some long drives.

In Sunday's 19-13 loss to the Pittsburgh Steelers, the Titans went 64 yards in 19 plays before they settled for a field goal in the final minute of the first half. The march took 10:17 off the clock and was Tennessee's longest of the season in terms of the number of plays and elapsed time.

Quarterback Ryan Tannehill and the rest now have held the ball for more than eight minutes on a single possession four times this season. All four have been in the last three games. Not coincidentally, Brown has been on injured reserve for those same three contests due to a chest injury. Henry has been out since the start of November.

Remarkably, only one of those drives ended with a touchdown.

A rundown of the Tennessee Titans' longest drives of 2021, based on time of possession (source: TruMedia):

The longest one against the Steelers was not the only one that failed to go the distance, which is a big reason the Titans came up short on the scoreboard. The offense also had an 11-play drive against the Steelers that ended with a field goal, and the final possession consisted of 13 snaps before Nick Westbrook-Ikhine was stopped just short of a fourth-down conversion with 27 seconds to play.

"To have a shot there at the end and to be moving the ball, with the ton of confidence that we had in the huddle, that we were going to walk away with the win, find a way to score at the end," Tannehill said. "Felt confident moving the ball down the field. You know, we had some big runs, good pass completions to keep us going there. But unfortunately, just came up whatever it was, a few inches short."

The Titans' longest gain against the Steelers was a 20-yard D'Onta Foreman run in the fourth quarter. As a result, they averaged 3.8 yards on 69 plays, just the third time the offense has been held below 4.0 yards per snap.

The long drive consisted of seven runs, four of them for two yards or fewer and the longest for nine yards and 11 pass attempts – seven completions, three incompletions and a sack. There were three third-down conversions along the way and six first downs in all. The long gain was an 18-yard reception by Foreman.

Randy Bullock's 32-yard field goal counted as play No. 19.

"It's always disappointing losing a game," Foreman said. "I mean, I think we all fought hard. We gave it our best shot. Everybody, I feel like, played together and just tried to find a way to win the game. Obviously, we came up short."

The ability to stay on the field has its merits.

For example, it limits the opportunities for opposing offenses. Tennessee has won time of possession in each of the last three games and the 39:08 against the Steelers was a season-high for a contest that did not go to overtime. In fact, Pittsburgh's total possession time was barely more than twice that drive that ate up most of the second quarter.

It also keeps the score down, though. The Titans have scored 20 or fewer points in four straight games, a first under coach Mike Vrabel and the first such stretch since Weeks 1-4 of the 2016 season.

It follows that fewer points also reduce the chances of victory. Tennessee is 1-2 since Brown went

on injured reserve and has lost three of its last four in all. In the nine games Henry played, the Titans averaged 25.2 points per game. In the six he has missed they have not scored more than 23.

"We don't have front-runners," coach Mike Vrabel said. "We don't have guys that are going to complain. They compete, and I appreciate that out of them. And I enjoy coaching them and know that we're always going to have a shot.

"It may not be very pretty, but there's guys out there competing, working and fighting for each other."

On offense these days, they're doing so for extended periods.

WORST PART FOR SLUMPING TENNESSEE TITANS? THEY LOOK LIKE A LOSING TEAM

BY GENTRY ESTES THE TENNESSEAN DECEMBER 19, 2021

PITTSBURGH – Mike Vrabel isn't one for artistic license. That's especially true after blowing a 10-point lead and losing a pivotal game to the franchise that once drafted him

"Got away?" Vrabel replied to a question proposing this game did just that. "No, it didn't look like that to me. It looked like we came up a few inches short on fourth down. (We) overcame a lot."

Disagree.

It sure looked to me like it got away.

I can't imagine how it wouldn't look that way to anyone who saw the Tennessee Titans cough up Sunday's 19-13 loss to the Pittsburgh Steelers at Heinz Field despite gaining 150 more yards, running 33 more offensive plays and compiling nearly 20 minutes more possession time.

The Titans lost a game they should have won, and it was their own fault.

"Got away," in fact, is probably too soft a term. Sounds like an accident: Whoops, where'd it go?

This wasn't an accident. This was bad, sloppy football. This was a game given away, courtesy of a 4-0 deficit in turnovers. Ryan Tannehill had a tipped ball intercepted, and the Titans fumbled five times, losing three.

"A sick feeling," Tannehill said.

What the Titans mostly had to overcome Sunday was their own miscues. That and injuries, of course. Goes without saying. I'm not going to dwell on how beat up the Titans continue to be on offense. After a self-inflicted defeat like this.

you don't want to hear it, and I don't want to keep saying it. The talent drop is glaring. We all know this offense would perform a lot better if Derrick Henry and A.J. Brown were out there.

But it's more than that. The Titans are collectively sliding at the worst possible time, and it's not just wins and losses. They're regressing from a clutch, iron-willed team with a gritty reputation into one that flinched Sunday when pressed.

In that way, they've started to look like something they rarely have under Vrabel: a losing team.

A losing team figures out ways to blow a winnable game. It beats itself. It can't protect the football. It can't protect a lead. It can't protect its quarterback. It gets a false start on second-and-goal before a sack on third down forces a field goal to end a 19-play drive.

It can't score quickly – or at all. It drops open passes. It fails to score after halftime. It blames the officials afterward (even if Kevin Byard had cause to say so). It talks about fight and effort, when really, it's the other guys who deserved credit for their resiliency and tenacity. These are adjectives the Titans have long considered theirs.

"I know that we're always going to have a shot. It may not be very pretty, but guys out there and competing, working and fighting for each other," Vrabel said in a statement that would seem to apply more to the Steelers on this day than the Titans.

Vrabel isn't wrong. We know he's got a physically tough team with tough dudes who actually haven't strayed that far from their identity even without their top offensive players. Against the Steelers, D'Onta Foreman ran for 108 yards, including a 20-yarder that was the offense's longest play, since it didn't complete a pass longer than 18 yards.

It's just that Vrabel's sentiment rings hollow after a game like this.

Mentally tough squads get it done in games like Sunday. The Titans usually have under Vrabel. They've made a habit out of claiming these tough-man contests, but now, they're losing credibility as being that team.

"In those situations, with turnovers, you get one, it's like, 'You've got to stop the bleeding fast," left tackle Taylor Lewan said. "Unfortunately, we just couldn't."

What's so unfortunate about the Titans' predicament is the cruel timing. Their defense isn't going to get enough praise for how outstanding it was against the Steelers, swarming and allowing a meager 168 yards.

Last season, had the Titans mixed that brand of dominant defense with the NFL's second-best offense, they would have had something. Now the defense has it figured out, and the offense is a bruised mess that scored only 13 points in three of the past four games – all three of them defeats.

Sunday was the worst. It was the type of ugly, deflating, unnecessary defeat that'll be tough to swallow, which isn't ideal with the San Francisco 49ers due at Nissan Stadium in about 30 minutes (OK, the game is Thursday night, but it'll feel that quick after such a bruising prelude).

The Titans would do well to beat the 49ers if they want to be sure to host a playoff game next month. You'd better believe the AFC South is still in play. The Titans are two games (counting the tiebreaker) clear of the red-hot Indianapolis Colts with three games remaining.

Think the Colts couldn't win out against the Cardinals (who lost to the Lions on Sunday), Raiders and Jaguars while having the Titans lose at home the next two weeks to the 49ers and Dolphins? That's not impossible or even that far-fetched.

That said, if the Titans come out and play splendidly against the 49ers, it wouldn't be the first time. In the past, they've liked having their backs against the wall.

But that was those Titans.

These Titans, I don't know them so well.

###

TITANS PLAY GIVEAWAY GAME AGAIN, LOSE AGAIN

BY PAUL KUHARSKY PAULKUHARSKY.COM DECEMBER 19, 2021

PITTSBURGH – For the third time in four games the Titans did their best to be the league's top philanthropic team.

They gave the ball to the Texans four times on Nov. 21 and handed it to the Patriots five times on Nov. 28.

Sunday, they presented it to the Steelers four times, washing away a great number of other statistical advantages and the No. 1 AFC seed they could have held with a win. They slinked out of town with a 19-13 loss that dropped them to 9-5 and closed their lead on the Colts to one game in the standing plus a head-to-head tie-breaker.

They host the 49ers Thursday night, and if they can't get ball security down as they did in their one recent reprieve against the Jaguars when they had four takeaways and no giveaways, they will continue to struggle.

"We have to hold the ball in much more regard," Mike Vrabel said.

He scoffed at the idea that the messaging isn't getting through, but we're not talking about some minor issue. Thirteen giveaways and no takeaways over three losses in five weeks is a major crisis.

The defense is playing quite well, and it allowed just a field goal off each turnover. But the Steelers scored only a touchdown when powered only by themselves, and even the low-octane Titans would very likely win against an opponent that struggled to cross midfield and managed 7 points.

The only path for the hosts included big mistakes from the Titans.

The turnover issue could be worse if you can believe it.

The Titans have been 50-50 on recovering fumbles in their last four games. They have dropped the ball a remarkable 14 times in the three losses but recovered seven of them. For a team spending a lot of time working on ball security, how exactly is that happening?

"No, I don't think it's the messaging, I think we're focused on it," Ryan Tannehill said. "It's something that we talk about. It's something that Vrabel preaches. We talk about it on the field. We talk about it in practice. We emphasize it. And we work drills to have good ball security and finish.

"Just unfortunately we're not translating it right now. We need to find a way as an offense, everybody who touches the ball, everyone who's involved to carry over what we work in practice onto the football field on Sundays."

If it's not the messaging, then we have a few other options.

Superb defenses: Before Week 14, the Texans had seven fumble recoveries (one against the Titans), the Patriots had seven (three against the Titans) and the Steelers five (now up to eight thanks to three against the Titans).

The Colts led the league with 14 fumble takeaways through 13 weeks, and the Titans fumbled twice and lost one of them in two games against Indianapolis.

Nope, it doesn't look like Tennessee ran into teams with any particular expertise at stripping and recovering the ball.

Pressing: I do think there is absolutely an element of Tannehill trying to do a bit extra and failing since Derrick Henry went down as a result of a foot injury suffered in that second Colts game, on Halloween.

He accounted for two turnovers with an interception on a ball that was tipped up into the air by the 6-foot-6 Taco Charlton near the line of scrimmage and a fumbled snap. Poor play: Anthony Firkser has done very little this season but the Titans have looked to him a bit more recently. Tannehill threw to him on a third-and-five with the Titans deep in their own end in the second quarter and Arthur Maulet came from the side and got a hand on it to pop it free. The tight end was not holding the ball with any great strength.

Inexperience: Racey McMath is a sixth-round draft pick who played very little as a wide receiver at LSU and is two weeks removed from a seven-week IR stay. On a healthier team he'd be inactive or the last guy at wide receiver who'd be featured on special teams.

He worked hard to bridge his body to stay up after a catch, which created the opportunity for it to get knocked out.

Was this a failure to know when his journey was over or complete misfortune? I'd say B in some instances and A here in a game where mistakes needed to be minimized and ball security has been so thoroughly preached.

The Titans' drills for ball security aren't panning out, meanwhile, the Steelers' efforts to increase takeaways came to fruition. They had no takeaways in three of their previous six games, with four overall in that span.

"The practicing and the drills we're doing are starting to pay off," Cameron Hayward said.

There are other issues for Tennessee.

The Titans mixed in a couple of deep shots, which is good. Nick Westbrook-Ihine's might have been a touchdown if Tannehill put it on him in stride. He didn't but it was still a ball that needed to be caught. Another was also aimed for NWI and third for Cody Hollister.

But the long play in the passing game was all of 18 yards and to D'Onta Foreman as the receivers did nothing to open anything up. NWI averaged 8 yards on four catches, Chester Rogers 7.5 yards on four and Hollister had a 5-yard catch.

Julio Jones was targeted just once, in the end zone from relatively short range, and was out of the game by halftime with, you guessed it, a hamstring injury.

Frankly, with how well the Titans ran it, Todd Downing called too many passes. Keyed by Foreman (22 for 108) the Titans carried the ball 42 times for 201 yards and got a ground TD from Tannehill. On the other side, they allowed the Steelers' rush efforts to turn into just 2.1 yards a try.

And Tannehill took another four sacks and seven hits, sometimes even when his guys were holding.

With as bad as things went, with 10-0 and 13-3 leads disappearing and the Steelers forging ahead 19-13 with 4:29 remaining, the Titans had a shot to go win it.

With 46 seconds left and facing fourth-and-7 from the Pittsburgh 16, Tannehill threw to Westbrook-Ikhine in the middle of the field.

Joe Haden made an excellent tackle, clearly stopping him short. The measurement has the spot far closer than it should have been, but still short, and it set off the Heinz Field celebration. It would have been great for the Titans to have dialed up something with NWI, or someone, to be beyond the sticks.


The Titans trudged off with a feeling that is becoming too familiar.

They are running the ball pretty well without Derrick Henry, and his return, if it comes, is not imminent. A.J. Brown changes the passing offense. If he's back Thursday night when he's eligible, does he change it fast enough? And can his team stop giving the ball away?

If not, the season is going to go right with it.



UPDATED BIOS



92 ADENIYI

OUTSIDE LINEBACKER • 6'1" • 248 LBS • COLLEGE: TOLEDO

ACQUIRED: FREE AGENT - 2021 • NFL EXPERIENCE (NFL/TITANS): 4/1

HOMETOWN: FORT BEND COUNTY, TEXAS

GAMES PLAYED/GAMES STARTED: 45/1 (PLAYOFFS: 1/0)

PRO: Ola Adeniyi is an outside linebacker that has excelled on special teams coverage units during his NFL career. The 6-foot-1-inch, 248-pounder joined the Titans as a free agent in 2021 after spending his first three seasons with the Pittsburgh Steelers organization. Adeniyi, a former rookie free agent, will look to make his biggest impact as a core member of the Titans' special teams units, as well as provide veteran depth in the linebacking corps.

CAREER HIGHLIGHTS:

• In 2020, Adeniyi appeared in 15 games for the Steelers and tallied career-highs with 16 tackles and eight special teams stops.

TITANS TIDBITS:

- Adeniyi was born in Lagos, Nigeria. His mother wanted the best possible life for her family so she moved Ola and his brother, Olamide, to Dallas, Texas when he was eight years old. He was raised in Fort Bend County, Texas.
- · His full name Olasunkanmi means "my wealth is coming."

CAREER TRANSACTIONS:

- The Lagos, Nigeria, native was originally signed by the Pittsburgh Steelers as a rookie free agent on April 28, 2018.
- Signed by the Titans as a free agent on March 23, 2021.

SEASON RECAPS:

2021 (13/0 - Tennessee): Tied for second on the team with nine special teams tackles. Ranks fourth on the squad with 20 quarterback pressures. Has led the team in sacks once in 2021 (vs. IND). Has led the team in quarterback pressures once in 2021 (at JAX). Has led or tied for the team lead in special teams tackles four times in 2021 (vs. ARI, at SEA, at NYJ, vs. BUF). Registered his first career sack at Seattle (9/19/21).

- Against Arizona (9/12), made his Titans debut and led the team with two special teams tackles.
- At Seattle (9/19), played as a reserve at outside linebacker and posted his first career sack with a quarterback pressure. Led the team with two special teams stops. Dropped Russell Wilson for a 12-yard sack at the Seattle one-yard line in overtime.
- Against Indianapolis (9/26), saw significant action as a reserve at outside linebacker and tallied career-highs with four tackles and a team-high 1.5 sacks to go along with three quarterback pressures. Dropped Carson Wentz for a six-yard sack late in the second quarter. Combined with Harold Landry III to sack Wentz for a 10-yard loss on third-and-10 late in the third quarter.
- At N.Y. Jets (10/3), played as a reserve at outside linebacker and on special teams. Notched a tackle and a quarterback pressure on defense and a stop on special teams.
- At Jacksonville (10/10), saw action as a reserve at outside linebacker and on special teams. Compiled a career-high and team-best seven quarterback pressures and a special teams tackle on coverage units.
- Against Buffalo (10/18), played as a reserve at outside linebacker and on special teams. Registered a tackle on defense and a special teams stop on coverage units.
- Against Kansas City (10/24), saw action as a reserve at outside linebacker and collected three quarterback pressures.
- At Indianapolis (10/31), registered a special teams tackle on coverage units and a quarterback pressure on defense.
- At L.A. Rams (11/7), tallied a tackle on defense and a stop on special teams.
- Against New Orleans (11/14), played as a reserve at outside linebacker

and collected two tackles, two quarterback pressures and a pass defensed. Batted down a pass intended for Mark Ingram late in the fourth quarter.

- Against Houston (11/21), saw action as a reserve at outside linebacker and on special teams.
- At New England (11/28), was inactive.
- Against Jacksonville (12/12), played as a reserve at outside linebacker and posted a tackle and two quarterback pressures in the shutout victory.
- At Pittsburgh (12/19), saw action as a reserve on special teams.

2020 (15/1, 1/0 - Pittsburgh): Saw action in 15 games with a start at outside linebacker. Posted a career-best 16 tackles on defense and a career-high eight special teams tackles on coverage units. Was inactive for one game. Played in his first career postseason contest and registered a stop on defense.

- Against Cincinnati (11/15), forced a Bengals' fumble on Pittsburgh's opening punt of the game that was recovered by the Steelers at the Bengals 32-yard line, setting up a field goal for Chris Boswell.
- At Cleveland (1/3), made his first career start at outside linebacker and collected a tackle.

2019 (16/0 - Pittsburgh): Saw action as a reserve in all 16 games, playing mostly on special teams. Registered six tackles and forced two fumbles on special teams coverage units. Posted two stops on defense.

- Against Indianapolis (11/3), forced a fumble on special teams that was recovered by Johnny Holton.
- At Cincinnati (11/24), notched a forced fumble on special teams and two special teams tackles.

2018 (1/0 - Pittsburgh): Saw action as a reserve in one contest and registered one tackle as a rookie. Was placed on the injured reserve/ designated for return list on Sept. 3. Activated from injured reserve/ designated for return on Dec. 1. Was inactive for the final four regular season games.

 Against L.A. Chargers (12/2), made his NFL debut as a reserve outside linebacker and collected a tackle.

COLLEGE:

- Saw action in 34 games with 25 starts at Toledo (2015-17) and totaled 118 tackles, 28 tackles for loss, 12.5 sacks, three forced fumbles, a fumble recovery and a pass defensed in his career.
- As a junior (2017), named second team All-MAC after leading the team and finishing third in MAC with 20 tackles for loss and registering a teamhigh 8.5 sacks. Finished the year with 66 tackles which tied for fourth on the team. Led the team in tackles in three games and had at least one tackle for loss in all but one game.
- As a sophomore (2016), started 12 games at "Leo" defensive end where he registered 49 tackles, second-most among team's down linemen.
 Ranked third on the squad with four sacks and tied for third on team with eight tackles for loss
- As a redshirt freshman (2015), played in seven games as a reserve and recorded three tackles.
- As a freshman (2014), redshirted.
- · Majored in marketing at Toledo.

PERSONAL:

- Attended George Bush (Fort Bend County, Texas) High School.
- As a senior (2013), played linebacker and recorded 76 tackles, 18 tackles for losss and five sacks.
- · Has a brother, Olamide.

- His full name is pronounced OH-la-suhn-KAHN-mee ah-DAY-nee.
- Follow Adeniyi on Twitter and Instagram at @Love_Ola_9.
- Born Olasunkanmi Adeniyi on Sept. 12, 1997 in Lagos, Nigeria.

									Ol	_A	A	D	ΞN	1	Y	'S	T	IT/	NS	GA	M	E-l	BY	'-C	A	M	E										
2021 Ter Date			P/S	Tot S	iolo A	lest	Sk	- Yds	QBP	TFI	Int - \	Yds -	TD	PD	FF	FR - \	/ds !	SnT	Nov 28 Dec 12	@ N Jax	E I	AI _		1	1	0	0.0	0.0	2	٥	٥	٥	٥	٥	0 0	0	٥
Sept 12	Ari	L	р	0	0	0	0.0	0.0	0	0	0	0	0	0	0	0	0	2	Dec 12			v р - р		0	0	0	0.0	0.0	0	0	0	0	0	0	0 0	0	0
Sept 19	@ Sea	W	р	1	1	0	1.0	12.0	1	1	0	0	0	0	0	0	0	2	Dec 23																		
Sept 26 Oct 3	Ind @ NYJ	W	p n	4	1	2	1.5	11.0	3	1	0	0	0	0	0	0	0	1	Jan 2 Jan 9	Mia @ H	011																
Oct 10	@ Jax	W	р	0	0	0	0.0	0.0	7	0	0	0	0	0	0	0	0	1	Totals	@ II		5 13/) 1	1	8	3	2.5	23.0	20	2	0	0	0	1	0 0	0	9
Oct 18	Buf	W	p	1	1	0	0.0	0.0	0	0	0	0	0	0	0	0	0	1			·			-	•					_	•	•	-			•	-
Oct 24	KC	W	p	0	0	0	0.0	0.0	3	0	0	0	0	0	0	0	0	0																			
Oct 31	@ Ind	W	p	0	0	0	0.0	0.0	1	0	0	0	0	0	0	0	0	1																			
Nov 7	@ LAR	W	р	1	1	0	0.0	0.0	0	0	0	0	0	0	0	0	0	1																			
Nov 14	NO	W	р	2	1	1	0.0	0.0	2	0	0	0	0	1	0	0	0	0	1																		
Nov 21	Hou	L	р	0	0	0	0.0	0.0	0	0	0	0	0	0	0	0	0	0																			

					OL	A AL	EN	IYI'S	S NF	L ST	ATIS	STIC	S						
REGU	LAR SEASON	I		TAC	KLES						INT	ERCE	PTIOI	NS		FUN	IBLE:	S	
Year	Team	GP	GS	Tot	Solo	Asst	Sk	Yds	QBP	TFL	No	Yds	Lg	TD	PD	FF	FR	Yds	SpT
2018	Pittsburgh	1	0	1	0	1	0.0	0.0	0	0	0	0	Ō	0	0	0	0	0	0
2019	Pittsburgh	16	0	2	1	1	0.0	0.0	0	0	0	0	0	0	0	0	0	0	6
2020	Pittsburgh	15	1	16	11	5	0.0	0.0	0	1	0	0	0	0	0	0	0	0	8
2021	Tennessee	13	0	11	8	3	2.5	23.0	20	2	0	0	0	0	1	0	0	0	9
NFL T	otals	45	1	30	20	10	2.5	23.0	20	3	0	0	0	0	1	0	1	0	23
PLAY	OFFS			TAC	KLES						INT	ERCE	PTIOI	NS		FUN	IBLE:	S	
Year	Team	GP	GS	Tot	Solo	Asst	Sk	Yds	QBP	TFL	No	Yds	Lg	TD	PD	FF	FR	Yds	SpT
2020	Pittsburgh	1	0	1	1	0	0.0	0.0	0	0	0	0	0	0	1	0	0	0	1
NFL T	otals	1	0	1	1	0	0.0	0.0	0	0	0	0	0	0	1	0	0	0	1

Single-Game Highs

Tackles - 4 vs. Indianapolis (9/26/21)

Sacks - 1.5 vs. Indianapolis (9/26/21)

Quarterback Pressures - 7 at Jacksonville (10/10/21)

Tackles For Loss - 1 (Three times, last vs. Indianapolis

9/26/21)

Passes Defensed - 1 vs. New Orleans (11/14/21)

Playoff Single-Game Highs

Tackles - 1 vs. Cleveland (1/10/21)

Passes Defensed - 1 vs. Cleveland (1/10/21)

Special Teams Tackles - 1 vs. Cleveland (1/10/21)

Additional Statistics

Special Teams Forced Fumbles - 2 (2019), 1 (2020)



96 AUTRY

DEFENSIVE LINEMAN • 6'5" • 285 LBS • COLLEGE: MISSISSIPPI STATE ACQUIRED: UNRESTRICTED FREE AGENT (IND) - 2021
NFL EXPERIENCE (NFL/TITANS): 8/1 • HOMETOWN: ALBEMARLE, N.C.
GAMES PLAYED/GAMES STARTED: 110/67 (PLAYOFFS: 4/3)



PRO: Seeking a physical and disruptive defensive lineman, the Titans signed Denico Autry as an unrestricted free agent from the rival Indianapolis Colts early in the 2021 offseason. The 6-foot-5-inch, 285-pounder amassed 216 tackles, 30.5 sacks and 50 tackles for loss in his first seven NFL campaigns (2014-20) with the Oakland Raiders and Colts. Autry, a former rookie free agent, offers an impressive combination of size, athleticism and power on the defensive front and also excels on special teams where he has recorded eight career blocked kicks.

CAREER HIGHLIGHTS:

- In 2020, Autry collected 7.5 sacks, nine tackles for loss and 10 quarterback hits in 14 games with the Colts.
- In his first campaign with the Colts in 2018, Autry led the squad with a career-best nine sacks to go along with 13 tackles for loss, two forced fumbles and a fumble recovery.
- In 2015, Autry led the NFL with three blocked kicks on special teams, posting the most blocks in a season by a single player since 2011. He has eight career blocked kicks (five extra point attempts, two field goals and one punt).

TITANS TIDBITS:

- Coming out of Albemarle (N.C.) High School, Autry did not have the collegiate opportunities he initially desired and attended East Mississippi Community College (EMCC). The football program has been featured in a popular Netflix documentary series titled, Last Chance U, which focuses on players' last chance to prove themselves to Division I programs. Autry played for EMCC from 2010-11 and helped the Lions to a 12-0 season and an NJCAA national championship title while being named an NJCAA Football All-America first-team selection his sophomore year. Following his career at EMCC, Autry signed with Mississippi State amid offers from Alabama, Auburn, Florida, Florida State, Ole Miss, Southern California and Texas among others.
- Denico's brother, Lee, played defensive line at EMCC before transferring to Mississippi State as well. He signed with the Chicago Bears as a rookie free agent in 2020 and also spent time with the Los Angeles Chargers and Las Vegas Raiders during his rookie campaign.

CAREER TRANSACTIONS:

- The Albemarle, N.C., native was originally signed by the Oakland Raiders as a rookie free agent on May 20, 2014.
- Waived by the Raiders on Aug. 30, 2014 and signed to the team's practice squad two days later.
- Signed by the Raiders to their active roster from the team's practice squad on Oct. 25, 2014.
- Signed by the Indianapolis Colts as an unrestricted free agent on March 15, 2018.
- Signed by the Titans as an unrestricted free agent on March 19, 2021.

SEASON RECAPS:

2021 (14/11 - Tennessee): Ranks third on the team with 38 quarterback pressures and seven sacks. Has led or tied for the team lead in sacks four times in 2021 (at SEA, vs. KC, vs. JAX, at PIT). Has led or tied for the team lead in quarterback pressures three times in 2021 (vs. KC, at NE, vs. JAX). Has tied for the team lead in passes defensed three times in 2021 (vs. BUF, at LAR, vs. HOU).

- Against Arizona (9/12), made his Titans debut as a reserve at defensive end and collected a tackle.
- At Seattle (9/19), played as a reserve at defensive end and posted three tackles, including 1.5 sacks and four quarterback pressures. Sacked

Russell Wilson for a four-yard loss early in the second stanza. Halted a Seahawks' drive by combining with Jeffery Simmons for a seven-yard sack of Wilson on third-and-14 in the second quarter.

- Against Indianapolis (9/26), started at defensive end and tallied four quarterback pressures.
- At N.Y. Jets (10/3), started on the defensive front in his 100th career game and notched three tackles, including two stops for loss. Stuffed Michael Carter for a two-yard loss on a rush off right tackle in the third quarter. Forced the Jets to settle for a field goal in overtime by stonewalling Zach Wilson for a three-yard loss on a bootleg run on third-and-goal from the one-yard line.
- At Jacksonville (10/10), started on the defensive front and compiled a tackle with two quarterback pressures.
- Against Buffalo (10/18), started at defensive end and registered four quarterback pressures and a pass defensed. Disrupted a Josh Allen pass that was then intercepted by Kevin Byard in the second quarter.
- Against Kansas City (10/24), started at defensive end and collected three tackles, including a team-high two sacks and a team-best seven quarterback pressures. Dropped Patrick Mahomes for a 10-yard sack on third-and-11, forcing a 57-yard field goal that was no good late in the third quarter. Sacked Mahomes for an eight-yard loss on fourth-and-18 midway through the fourth quarter.
- At Indianapolis (10/31), started at defensive end and posted three tackles and four quarterback pressures.
- At L.A. Rams (11/7), started at defensive end and tallied three tackles, including 1.5 sacks, five quarterback pressures and two passes defensed. Dropped Matthew Stafford for a nine-yard sack in the opening quarter. Ended a Rams' drive by batting down a third-and-four pass intended for Robert Woods in the first quarter. Halted a Rams' drive by knocking down a pass intended for Woods on third-and-13 late in the second stanza. Teamed with Harold Landry III to sack Stafford for a six-yard loss on third-and-six late in the third quarter.
- Against New Orleans (11/14), started at defensive end and collected a tackle, a quarterback pressure and a pass defensed. Batted down a pass intended for Adam Trautman in the third quarter.
- Against Houston (11/21), started at defensive end and totaled a tackle and a pass defensed. Knocked down a pass intended for Chris Conley in the fourth quarter.
- At New England (11/28), started at defensive end and collected two quarterback pressures.
- Against Jacksonville (12/12), started at defensive end and posted two tackles, including a sack and a team-best four quarterback pressures in the shutout victory. Dropped Trevor Lawrence for a nine-yard sack on the Jaguars' first play from scrimmage in the opening quarter.
- At Pittsburgh (12/19), played as a reserve on the defensive front and notched a sack and a quarterback pressure. Sacked Ben Roethlisberger for a one-yard loss midway through the fourth quarter.

2020 (14/13, 1/1 - Indianapolis): Appeared in 14 games with 13 starts and recorded 33 tackles, 7.5 sacks, nine tackles for loss and 10 quarterback hits. Spent two games on the reserve/COVID-19 list. Started the lone postseason contest and registered four tackles, including 1.5 sacks, two quarterback hits and a forced fumble.

- At Jacksonville (9/13), recorded two sacks of Gardner Minshew on opening day. It was his first multi-sack game since Week 2 of 2019 at Tennessee.
- At Detroit (11/1), tallied two sacks of Matthew Stafford in the victory.
- Against Baltimore (11/8), recorded two tackles including a sack of Lamar Jackson.

- At Tennessee (11/12), collected four tackles, including a 10-yard sack of Ryan Tannehill. It was his third consecutive game with a sack.
- Against Houston (12/20), accumulated four tackles, including 1.5 sacks.
- At Buffalo (1/9), started and tallied four tackles, 1.5 sacks and a forced fumble.

2019 (14/14 - Indianapolis): Started all 14 games he appeared in and tallied 32 tackles, 3.5 sacks, four tackles for loss, four passes defensed and a forced fumble. Was inactive for the final two games of the season.

- At Tennessee (9/15), posted four solo tackles, two sacks of Marcus Mariota and a forced fumble.
- Against Tennessee (12/1), collected a season-best six tackles with a sack and two quarterback hits.

2018 (12/11, 2/2 - Indianapolis): Played in 12 games with 11 starts and notched 37 tackles, a career-high and team-leading nine sacks, 13 tackles for loss, two forced fumbles, a fumble recovery, a pass defensed, a blocked extra point and a blocked field goal. Was inactive for four contests. Started two postseason games and had four tackles, a sack and two tackles for loss.

- Against Houston (9/30), posted a season-best nine tackles with two sacks, two more tackles for loss and two quarterback hits.
- Against Tennessee (11/18), collected a seven-yard sack of Marcus Mariota late in the second quarter.
- At Jacksonville (12/2), registered seven tackles, including a career-best three sacks for losses of 18 yards, four quarterback hits and two forced fumbles.
- At Houston (12/9), notched four tackles, including two sacks in the victory.
- Against Dallas (12/16), recorded a sack in the third consecutive game by dropping Dak Prescott for a 10-yard loss late in the fourth quarter. Blocked a 48-yard field goal attempt by Brett Maher early in the first quarter.
- At Kansas City (1/12), posted four tackles, including a five-yard sack of Patrick Mahomes on fourth-and-five in the third quarter.

2017 (16/3 - Oakland): Played in all 16 games with three starts and totaled 35 tackles. Set then career-highs with five sacks and seven passes defensed.

- Against N.Y. Jets (9/17), contributed three tackles, a half sack and a pass defensed. Split a sack with Mario Edwards Jr., bringing down Josh McCown for a four-yard loss in the third quarter.
- Against Kansas City (10/19), tallied two tackles and a half sack in the victory. Teamed with Khalil Mack to take down Alex Smith late in the fourth quarter, forcing a punt and getting the ball back to the Raiders' offense to drive down the field for the game-winning score.
- Against Denver (11/26), posted one of the most productive games of his career, tallying three tackles and a career-high two sacks. Brought down Paxton Lynch for a nine-yard loss in the second quarter to force a punt. Dropped Lynch again in the third quarter for an eight-yard loss to force a punt.
- Against N.Y. Giants (12/3), tallied three tackles, a sack and a pass defensed in the victory. Brought down Geno Smith for a three-yard loss in the fourth quarter to force a field goal attempt.
- At Kansas City (12/10), made his first start of the season and tallied two passes defensed.
- At Philadelphia (12/25), posted his fifth sack of the season, dropping Nick Foles for a 16-yard loss in the fourth quarter.
- At L.A. Chargers (12/31), blocked an extra point attempt by Nick Rose in the second quarter.

2016 (16/7, 1/0 - Oakland): Saw playing time in all 16 games for the first time in his career and totaled 37 tackles, while adding 2.5 sacks, three passes defensed and the first two fumble recoveries of his career.

- At Tennessee (9/25), teamed with Shilique Calhoun to take down Marcus Mariota for a two-yard sack.
- At Baltimore (10/2), tallied three assisted tackles and registered his first career fumble recovery following a Bruce Irvin sack-fumble of Joe Flacco in the fourth quarter.
- Against Carolina (11/27), tied a then career best with five tackles. Blocked a PAT attempt in the third quarter, his fourth career blocked kick.
- Against Buffalo (12/4), racked up two tackles and his first full sack of the season. His sack came during the fourth quarter on the Bills' last-chance

drive.

- At Kansas City (12/8), notched two tackles and one fumble recovery in his fourth start of the year. Pounced on a loose ball after Khalil Mack's stripsack of Alex Smith.
- At San Diego (12/18), notched his second sack in three games by taking Philip Rivers down for an eight-yard loss.
- At Houston (1/7), played in his first career postseason contest, recording three tackles and a pass defensed.

2015 (14/8 - Oakland): Played in 14 games with eight starts, including starting the final seven games of the season. Totaled 29 tackles with three sacks and four passes defensed. Led the NFL with three blocked kicks on special teams, posting the most blocks in a season by a single player since 2011.

- At Cleveland (9/27), batted down a pass at the line of scrimmage on Cleveland's final drive of the game for his first career pass defensed.
- At Chicago (10/4), blocked a first quarter PAT attempt on special teams.
 Also posted three tackles.
- Against N.Y. Jets (11/1), posted a then career-high five tackles and recorded his first career sack.
- At Detroit (11/22), started at defensive end and notched his second sack of the season.
- At Tennessee (11/29), tipped a Marcus Mariota pass on the game's first play from scrimmage. Blocked his second PAT attempt of the season in the first quarter.
- Against Green Bay (12/20), credited with three tackles. Blocked his third kick of the season, deflecting a 49-yard field goal attempt by Mason Crosby in the fourth quarter.
- Against San Diego (12/24), recorded his first career safety with a sack of Philip Rivers. Also credited with three tackles and a pass defensed.

2014 (10/0 - Oakland): Saw action in 10 games as a rookie and notched 13 tackles, three tackles for loss and two special teams stops. Spent first six games on the practice squad before being signed to the active roster on Oct. 25.

- At Cleveland (10/26), made his NFL debut, seeing significant action on defense and notched two tackles.
- At Seattle (11/2), came free up the middle on a third-quarter punt, blocking a Jon Ryan effort that was recovered in the end zone by Brice Butler for a Raiders touchdown. Added a tackle on kickoff coverage.
- Against Denver (11/9), recorded a personal-best two solo tackles.

COLLEGE:

- Played in 26 games with 23 starts for Mississippi State and finished his two-year Bulldogs career with 73 total tackles, 16 tackles for loss, six sacks and three forced fumbles. Spent his first two collegiate seasons at East Mississippi Community College where he was an NJCAA All-American and national champion.
- As a senior (2013), started all 13 games for the Bulldogs. Finished second on the team with 6.5 tackles for loss. Collected 31 tackles, two sacks and eight quarterback hurries.
- As a junior (2012), signed with Mississippi State and played in all 13 games with 10 starts. Tallied 42 tackles, 9.5 tackles for loss, four sacks, two forced fumbles and an interception. Came on strong in the final four games of the season, totaling four tackles for loss, two sacks, two forced fumbles, three quarterback hurries, one interception and a pass breakup.
- Attended East Mississippi Community College during his first two collegiate seasons (2010-2011) and collected 141 total tackles, 16.5 sacks and 24 tackles for loss.
- As a sophomore (2011), helped lead Lions to 12-0 record, state championship and NJCAA national title. Named 2011 NJCAA Football All-America first team after posting 81 tackles with 13 tackles for loss, 11 sacks and 41 quarterback hurries. Also credited with four pass breakups and a pair of forced fumbles.

PERSONAL:

- Attended Albemarle (N.C.) High School, where he was a standout twoway player at defensive end and tight end.
- As a senior, led Albemarle to a 12-2 record and totaled 142 tackles, nine sacks, five forced fumbles and four fumble recoveries.
- Named the All-SNAP Defensive Player of the Year, as well as the Rocky

River Conference Defensive Player of the Year. Played in the NCAA East-West All-Star game.

• Born Denico Autry on July 15, 1990 in Albemarle, N.C.

DENICO AUTRY'S	GAME-BY-GAME
2014 Oakland Raiders	2017 Oakland Raiders
Date Opp W/L P/S Tot Solo Asst Sk - Yds QBP TFL Int- Yds -TD PD FF FR - Yds SpT	Date Opp W/L P/S Tot Solo Asst Sk - Yds QBP TFL Int- Yds -TD PD FF FR- Yds SpT
Sept 7 @ NYJ L PS	Sept 10 @ Ten W p 0 0 0 0.0 0.0 0 0 0 0 0 0 0 0 0 0 0
Sept 14 Hou L PS	Sept 17 NYJ W p 3 2 1 0.5 2.0 1 0 0 0 1 0 0 0 0
Sept 21 @ NE L PS	Sept 24 @ Was L p 3 2 1 0.0 0.0 0 1 0 0 0 0 0 0 0
Sept 28 Mia L PS	Oct 1 @ Den L p 3 2 1 0.0 0.0 1 0 0 0 0 0 0 0 0
Oct 12 SD L PS	Oct 8 Bal L p 2 2 0 0.0 0.0 1 0 0 0 1 0 0 0 0
Oct 19 Ari L PS	Oct 15 LAC L p 3 3 0 0.0 0.0 0 0 0 0 1 0 0 0 0
Oct 26 @ Cle L p 2 1 1 0.0 0.0 0 0 0 0 0 0 0 NA	Oct 19 KC W p 2 2 0 0.5 5.5 1 0 0 0 0 0 0 0 0
Nov 2 @ Sea L p 0 0 0 0.0 0.0 0 0 0 0 0 0 0 NA	Oct 29 @ Buf L p 1 0 1 0.0 0.0 0 0 0 0 0 0 0 0 0
Nov 9 Den L p 2 2 0 0.0 0.0 1 0 0 0 0 0 0 NA	Nov 5 @ Mia W p 4 2 2 0.0 0.0 0 1 0 0 0 1 0 0 0
Nov 16 @ SD L p 2 1 1 0.0 0.0 0 1 0 0 0 0 0 0 NA	Nov 19 NE L p 1 1 0 0.0 0.0 0 1 0 0 0 0 0 0 0
Nov 20 KC W p 2 1 1 0.0 0.0 0 0 0 0 0 0 0 NA	Nov 26 Den W p 3 3 0 2.0 17.0 2 2 0 0 0 0 0 0 0
Nov 30 @ StL L p	Dec 3 NYG W p 3 2 1 1.0 3.0 1 1 0 0 0 1 0 0 0
Dec 7 SF W p 0 0 0.0 0.0 0 0 0 0 0 0 0 NA	Dec 10 @ KC L S 0 0 0 0.0 0.0 0 0 0 0 2 0 0 0 0
Dec 14 @ KC L p 1 0 1 0.0 0.0 0 0 0 0 0 0 0 NA	Dec 17 Dal L p 3 1 2 0.0 0.0 0 0 0 0 0 0 0 0 0
Dec 21 Buf W p 1 1 0 0.0 0.0 0 0 0 0 0 0 0 NA	Dec 25 @ Phi L S 1 1 0 1.0 16.0 2 1 0 0 0 0 0 0 0
Dec 28 @ Den L p 2 1 1 0.0 0.0 0 1 0 0 0 0 0 0 NA_	Dec 31 @ LAC L S 3 2 1 0.0 0.0 0 2 0 0 0 0 0 0 0
Totals 3-13 10/0 13 8 5 0.0 0.0 1 3 0 0 0 0 0 0 2	Totals 6-10 16/3 35 25 10 5.0 43.5 9 9 0 0 0 7 0 0 0 0
MAT O THE TRUE	2018 Indianapolis Colts
2015 Oakland Raiders	Date Opp W/L P/S Tot Solo Asst Sk - Yds QBP TFL Int - Yds - TD PD FF FR - Yds SpT
Date Opp W/L P/S Tot Solo Asst Sk - Yds QBP TFL Int- Yds -TD PD FF FR- Yds SpT	Sept 9 Cin L S 1 1 0 0.0 0.0 0 0 0 0 0 0 0 0 0
Sept 13 Cin L p 1 0 1 0.0 0.0 0 0 0 0 0 0 0 0 0 0 0 0 0	Sept 16 @ Was W IA
Sept 20 Bal W p 4 3 1 0.0 0.0 <	Sept 23 @ Phi L IA
	Sept 30 Hou L S 9 7 2 2.0 5.0 2 4 0 0 0 0 0 0 0 0
Oct 4 @ Chi L p 3 2 1 0.0 0.0 1 0 0 0 0 0 0 0 0 0 0 0 0 0 0	Oct 4 @ NE L S 3 1 2 0.0 0.0 0 1 0 0 0 0 0 0 0
Oct 25 @ SD W IA	Oct 14 @ NYJ L IA Oct 21 Buf W IA
Nov1 NYJ W p 5 3 2 1.0 3.0 2 2 0 0 0 0 0 0 0	
Nov 8 @ Pit L S 0 0 0 0.0 0.0 0 0 0 0 0 0 0 0 0	Oct 28 @ Oak W S 2 1 1 0.0 0.0 0 0 0 0 0 0 0 0 0 0 0 0 0 0
Nov 15 Min L p 2 2 0 0.0 0.0 0 0 0 0 0 0 0 0 0	Nov 18 Ten W S 2 2 0 1.0 7.0 1 1 0 0 0 0 0 0 0 0
Nov 22 @ Det L S 3 3 0 1.0 8.0 1 1 0 0 0 0 0 0 0	Nov 25 Mia W S 3 2 1 0.0 0.0 1 0 0 0 0 0 1 0 0
Nov 29 @ Ten W S 0 0 0 0.0 0.0 0 0 0 0 1 0 0 0 0	Dec 2 @ Jax L S 7 6 1 3.0 18.0 4 3 0 0 0 0 2 0 0 0
Dec 6 KC L S 2 0 2 0.0 0.0 0 0 0 0 0 0 0 0 0	Dec 9 @ Hou W S 4 3 1 2.0 18.0 2 2 0 0 0 0 0 0 0
Dec 13 @ Den W S 1 1 0 0.0 0.0 1 1 0 0 0 1 0 0 0	Dec 16 Dal W S 1 1 0 1.0 10.0 1 0 0 0 0 0 0 0 0
Dec 20 GB L S 3 1 2 0.0 0.0 0 0 0 0 0 0 0 0 0	Dec 23 NYG W S 2 1 1 0.0 0.0 0 1 0 0 0 0 0 0 0
Dec 24 SD W S 3 2 1 1.0 6.0 1 1 0 0 0 1 0 0 0	Dec 30 @ Ten W S 1 1 0 0.0 0.0 0 0 0 0 0 1 0 0 0
Jan 3 @ KC L S 1 1 0 0.0 0.0 0 0 0 0 0 0 0 0 0	Totals 10-6 12/11 37 28 9 9.0 58.0 11 13 0 0 0 1 2 1 0 0
Totals 7-9 14/8 29 19 10 3.0 17.0 7 6 0 0 0 4 0 0 0 0	Playoffs
	Jan 5 @ Hou W S 0 0 0 0.0 0.0 0 0 0 0 0 0 0 0 0
2016 Oakland Raiders	Jan 12 @ KC L S 4 2 2 1.0 5.0 3 2 0 0 0 0 0 0 0
Date Opp W/L P/S Tot Solo Asst Sk - Yds QBP TFL Int - Yds -TD PD FF FR - Yds SpT	Totals 1-1 2/2 4 2 2 1.0 5.0 3 2 0 0 0 0 0 0 0 0
Sept 11 @ NO W p 4 2 2 0.0 0.0 0 0 0 0 0 0 0 0 0 0 0 0 0 0	
Sept 18 Atl L p 1 0 1 0.0 0.0 0 0 0 0 0 0 0 0 0 0 0 0 0	2019 Indianapolis Colts
Sept 25 @ Ten W p 2 0 2 0.5 1.0 1 0	Date Opp W/L P/S Tot Solo Asst Sk - Yds QBP TFL Int-Yds -TD PD FF FR- Yds SpT
Oct 9 SD W p 0 0 0 0.0 0.0 0 0 0 0 0 0 0 0 0 0	Sept 8 @ LAC L S 4 2 2 0.5 3.0 1 0 0 0 0 0 0 0 0 0 0 Sept 15 @ Ten W S 4 4 0 2.0 20.0 2 2 0 0 0 0 1 0 0 0
Oct 16 KC L p 4 4 0 0.0 0.0 0 0 0 0 0 0 0 0 0	
Oct 23 @ Jax W p 1 1 0 0.0 0.0 0 0 0 0 0 1 0 0 0	Sept 22 Atl W S 2 1 1 0.0 0.0 <
Oct 30 @ TB W S 3 3 0 0.0 0.0 0 0 0 0 0 0 0 0 0 0	Oct 6 @ KC W S 2 1 1 0.0 0.0 1 0 0 0 0 0 0 0 0 0
Nov 6 Den W S 4 3 1 0.0 0.0 1 0 0 0 1 0 0 0 0	Oct 20 Hou W S 1 0 1 0.0 0.0 1 0 0 0 0 1 0 0 0 0 0 0
Nov 21 Hou W p 2 0 2 0.0 0.0 0 2 0 0 0 1 0 0 0	Oct 27 Den W S 3 3 0 0.0 0.0 1 0 0 0 0 0 0 0 0 0
Nov 27 Car W p 5 2 3 0.0 0.0 0 0 0 0 0 0 0 0 0	Nov 3 @ Pit L S 0 0 0 0.0 0.0 0 0 0 0 0 0 0 0 0 0
Dec 4 Buf W S 2 2 0 0.0 0.0 1 0 0 0 0 0 0 0 0	Nov 10 Mia L S 1 0 1 0.0 0.0 1 0 0 0 2 0 0 0 0
Dec8 @ KC L S 1 1 0 0.0 0.0 0 0 0 0 0 0 1 0 0	Nov 17 Jax W S 0 0 0 0.0 0.0 1 0 0 0 0 0 0 0
Dec 18 @ SD W S	Nov 21 @ Hou L S 3 1 2 0.0 0.0 0 1 0 0 0 0 0 0 0
Dec 24 Ind W S 0 0 0 0.0 0.0 0 0 0 0 0 0 0 0 0	Dec1 Ten L S 6 4 2 1.0 5.5 2 0 0 0 0 0 0 0 0
Jan 1 @ Den L S 4 3 1 0.0 0.0 0 2 0 0 0 0 0 0 0	Dec 8 @ TB L S 4 2 2 0.0 0.0 0 0 0 0 0 0 0 0 0 0
Totals 12-4 16/7 37 22 15 2.5 9.0 4 6 0 0 0 3 0 2 0 0	Dec 16 @ NO L S 1 1 0 0.0 0.0 0 1 0 0 0 0 0 0 0
Playoffs	Dec 22 Car W IA
Jan 7 @ Hou L p 3 2 1 0.0 0.0 0 2 0 0 0 1 0 0 0 0	Dec 29 @ Jax L IA
Totals 0-1 1/0 3 2 1 0.0 0.0 0 2 0 0 0 1 0 0 0	Totals 7-9 14/14 32 20 12 3.5 28.5 11 4 0 0 0 4 1 0 0 0

									DE	N	IC	0	A	U1	ß	RY	"S	G/	M	ME-	BY-	G	AN	ΙE	C	Ol	TV	
2020 Ind	lianapoli	s Colt	s																:	2021 Ter	nessee 1	Titans	6					
Date	Opp	W/L	P/S	Tot S	Solo /	Asst	Sk	- Yds	QBP	TFL	Int-	Yds	-TD	PD	FF	FR-	Yds	SpT	ı	Date	Opp	W/L	P/S	Tot S	Solo A	sst	Sk	- Y
Sept 13	@ Jax	L	S	2	2	0	2.0	9.0	2	2	0	0	0	0	0	0	0	0	3	Sept 12	Ari	L	р	1	1	0	0.0	(
Sept 20	Min	W	S	1	1	0	0.0	0.0	0	0	0	0	0	0	0	0	0	0		Sept 19	@ Sea	W	p	3	2	1	1.5	7
Sept 27	NYJ	W	S	5	4	1	0.0	0.0	1	0	0	0	0	0	0	0	0	0		Sept 26	Ind	W	S	0	0	0	0.0	(
Oct 4	@ Chi	W	S	0	0	0	0.0	0.0	0	0	0	0	0	0	0	0	0	0	(Oct 3	@ NYJ	L	S	3	3	0	0.0	(
Oct 11	@ Cle	L	S	7	3	4	0.0	0.0	0	1	0	0	0	0	0	0	0	0	(Oct 10	@ Jax	W	S	1	1	0	0.0	(
Oct 18	Cin	W	S	1	0	1	0.0	0.0	0	0	0	0	0	0	0	0	0	0	(Oct 18	Buf	W	S	0	0	0	0.0	(
Nov 1	@ Det	W	S	2	2	0	2.0	14.0	2	2	0	0	0	0	0	0	0	0	(Oct 24	KC	W	S	3	3	0	2.0	18
Nov 8	Bal	L	S	2	1	1	1.0	1.0	1	1	0	0	0	0	0	0	0	0	(Oct 31	@ Ind	W	S	3	1	2	0.0	(
Nov 12	@ Ten	W	S	4	2	2	1.0	10.0	1	1	0	0	0	0	0	0	0	0	П	Nov 7	@ LAR	W	S	3	2	1	1.5	12
Nov 22	GB	W	R/C																П	Nov 14	NO	W	S	1	0	1	0.0	(
Nov 29	Ten	L	R/C																li	Nov 21	Hou	L	S	1	1	0	0.0	(
Dec 6	@ Hou	W	S	1	1	0	0.0	0.0	0	1	0	0	0	0	0	0	0	0	li	Nov 28	@ NE	ī	S	0	0	0	0.0	(
Dec 13	@ LV	W	S	0	0	0	0.0	0.0	0	0	0	0	0	0	0	0	0	0		Dec 12	Jax	W	S	2	2	0	1.0	c
Dec 20	Hou	W	S	4	3	1	1.5	9.5	2	1	0	0	0	0	0	0	0	0		Dec 19	@ Pit	ï	D	2	1	1	1.0	1
Dec 27	@ Pit	ï	S	3	1	2	0.0	0.0	0	0	0	0	0	0	0	0	0	0		Dec 23	SF	-	۲	-			1.0	
Jan 3	Jax	W	S	1	0	1	0.0	0.0	1	0	0	0	0	0	0	0	0	0		Jan 2	Mia							
Totals	Oun		14/13	33	20	13	7.5	43.5	10	9	0	0	0	0	0	0	0	0		Jan 9	@ Hou							
Playoffs				•••						•	•	·	٠	٠	٠	٠	•	•		Totals	e Hou	9-5	14/11	23	17	6	7.0	47
Jan 9	@ Buf	L	S	4	2	2	1.5	20.5	2	1	0	0	0	0	1	0	0	0	l	Totalo		• •	,		••	٠		
Totals		0-1	1/1	4	2	2	1.5	20.5	2	1	0	0	0	0	1	0	0	0										

Date	Opp	W/L	P/S	Tot S	Solo A	sst	Sk	- Yds	QBP	TFL	Int-	Yds	-TD	PD	FF	FR-	Yds	SpT
Sept 12	Ari	L	р	1	1	0	0.0	0.0	0	0	0	0	0	0	0	0	0	0
Sept 19	@ Sea	W	p	3	2	1	1.5	7.5	4	1	0	0	0	0	0	0	0	0
Sept 26	Ind	W	S	0	0	0	0.0	0.0	4	0	0	0	0	0	0	0	0	0
Oct 3	@ NYJ	L	S	3	3	0	0.0	0.0	0	2	0	0	0	0	0	0	0	0
Oct 10	@ Jax	W	S	1	1	0	0.0	0.0	2	0	0	0	0	0	0	0	0	0
Oct 18	Buf	W	S	0	0	0	0.0	0.0	4	0	0	0	0	1	0	0	0	0
Oct 24	KC	W	S	3	3	0	2.0	18.0	7	2	0	0	0	0	0	0	0	0
Oct 31	@ Ind	W	S	3	1	2	0.0	0.0	4	0	0	0	0	0	0	0	0	0
Nov 7	@ LAR	W	S	3	2	1	1.5	12.0	5	1	0	0	0	2	0	0	0	0
Nov 14	NO	W	S	1	0	1	0.0	0.0	1	0	0	0	0	1	0	0	0	0
Nov 21	Hou	L	S	1	1	0	0.0	0.0	0	0	0	0	0	1	0	0	0	0
Nov 28	@ NE	L	S	0	0	0	0.0	0.0	2	0	0	0	0	0	0	0	0	0
Dec 12	Jax	W	S	2	2	0	1.0	9.0	4	1	0	0	0	0	0	0	0	0
Dec 19	@ Pit	L	р	2	1	1	1.0	1.0	1	1	0	0	0	0	0	0	0	0
Dec 23	SF																	
Jan 2	Mia																	
Jan 9	@ Hou																	
Totals		9-5	14/11	23	17	6	7.0	47.5	38	8	0	0	0	5	0	0	0	0

					DEN	lico	AU	TRY'	S NI	FL S	TATI	STIC	S						
REGUI	LAR SEASON			TAC	KLES						INT	ERCE	PTIOI	NS		FUN	/IBLE	S	
Year	Team	GP	GS	Tot	Solo	Asst	Sk	Yds	QBP	TFL	No	Yds	Lg	TD	PD	FF	FR	Yds	SpT
2014	Oakland	10	0	13	8	5	0.0	0.0	1	3	0	0	Ō	0	0	0	0	0	2
2015	Oakland	14	8	29	19	10	3.0	17.0	7	6	0	0	0	0	4	0	0	0	0
2016	Oakland	16	7	37	22	15	2.5	9.0	4	6	0	0	0	0	3	0	2	0	0
2017	Oakland	16	3	35	25	10	5.0	43.5	9	9	0	0	0	0	7	0	0	0	0
2018	Indianapolis	12	11	37	28	9	9.0	58.0	11	13	0	0	0	0	1	2	1	0	0
2019	Indianapolis	14	14	32	20	12	3.5	28.5	11	4	0	0	0	0	4	1	0	0	0
2020	Indianapolis	14	13	33	20	13	7.5	43.5	10	9	0	0	0	0	0	0	0	0	0
2021	Tennessee	14	11	23	17	6	7.0	47.5	38	8	0	0	0	0	5	0	0	0	0_
NFL To	otals	110	67	239	159	80	37.5	247.0	91	58	0	0	0	0	24	3	3	0	2
PLAYO	DFFS			TAC	KLES						INT	ERCE	PTIOI	NS		FUN	/IBLE	S	
<u>Year</u>	Team	GP	GS	Tot	Solo	Asst	Sk	Yds	QBP	TFL	No	Yds	Lg	TD	PD	FF	FR	Yds	SpT
2016	Oakland	1	0	3	2	1	0.0	0.0	0	2	0	0	0	0	1	0	0	0	0
2018	Indianapolis	2	2	4	2	2	1.0	5.0	3	2	0	0	0	0	0	0	0	0	0
2020	Indianapolis	1	1	4	2	2	1.5	20.5	2	1	0	0	0	0	0	1	0	0	0_
NFL To	otals	4	3	11	6	5	2.5	25.5	5	5	0	0	0	0	1	1	0	0	0

Single-Game Highs

Tackles - 9 vs. Houston (9/30/18)

Sacks - 3 at Jacksonville (12/2/18)

Quarterback Pressures - 7 vs. Kansas City (10/24/21)

Forced Fumbles - 2 at Jacksonville (12/2/18)

Fumble Recovery - 1 (Three times, last vs. Miami, 11/25/18)

Pass Defensed - 2 (Three times, last at L.A. Rams, 11/7/21)

Tackles for Loss - 4 vs. Houston (9/30/18)

Additional Career Statistics

Safety - 1 vs. San Diego (12/24/15)

Blocked PAT - 2 (2015), 1 (2016), 1 (2017), 1 (2018)

Blocked Field Goal - 1 (2015), 1 (2018)

Blocked Punt - 1 (2014)

Playoff Single-Game Highs


Tackles - 4 (Three times, last at Buffalo, 1/9/21)

Sacks - 1.5 at Buffalo (1/9/21)

Forced Fumbles - 1 at Buffalo (1/9/21)

Passes Defensed - 1 at Houston (1/7/17)

Tackles for Loss - 2 (Twice, last at Kansas City, 1/12/19)



15 BLASINGAME

FULLBACK/RUNNING BACK • 6'0" • 233 LBS • COLLEGE: VANDERBILT ACQUIRED: FREE AGENT - 2019 • NFL EXPERIENCE (NFL/TITANS): 3/3

HOMETOWN: NEW MARKET, ALA.

GAMES PLAYED/GAMES STARTED: 29/13 (PLAYOFFS: 4/2)

PRO: The Titans signed fullback/running back Khari Blasingame off the Minnesota Vikings' practice squad during the 2019 season to provide depth in the backfield and on special teams. Blasingame originally signed with the Vikings as a rookie free agent following the 2019 NFL Draft and spent the first 10 weeks of his rookie campaign on the club's practice squad. The 6-foot, 233-pounder appeared in 21 games with 10 starts for the Titans during his first two seasons (2019-20) with the team. He amassed 997 rushing yards and 15 rushing scores as well as 35 catches for 380 yards and two receiving touchdowns during his collegiate career at Vanderbilt.

CAREER HIGHLIGHTS:

 In 2020, Blasingame saw action a career-high 15 games with seven starts at fullback and helped Derrick Henry become the eighth player in NFL history to eclipse 2,000 rushing yards in a season.

TITANS TIDBITS:

- After his football career, Blasingame's goal is to become the CEO of a
 hospital or health care system. Once there, he wants to focus on improving
 health care outcomes for disadvantaged populations. He earned his
 undergraduate degree in medicine, health and society from Vanderbilt
 in 2017 and received his master's degree in education during the 2021
 offseason, after playing his final collegiate season in 2018 as a graduate
 student.
- Blasingame enjoys playing the saxophone.
- Blasingame originally started his Vanderbilt career at linebacker before transitioning to running back as a sophomore in 2016.

CAREER TRANSACTIONS:

- The New Market, Ala., native was originally signed by the Minnesota Vikings as a rookie free agent on May 3, 2019.
- Waived by the Vikings on Aug. 31, 2019 and signed to the team's practice squad a day later.
- Signed by the Titans to their active roster from the Minnesota Vikings' practice squad on Nov. 13, 2019.

SEASON RECAPS:

2021 (8/3 - Tennessee): Has tied for the team lead in special teams tackles once in 2021 (vs. BUF).

- Against Arizona (9/12), played as a reserve at fullback and on special teams. Registered a special teams tackle on coverage units.
- At Seattle (9/19), started at fullback and helped open holes for Derrick Henry to rush for 182 yards.
- Against Indianapolis (9/26), was inactive.
- At N.Y. Jets (10/3), saw limited action as a reserve at fullback and on special teams.
- At Jacksonville (10/10), started at fullback and helped block for Derrick Henry to amass 130 yards on the ground with three rushing touchdowns.
- Against Buffalo (10/18), registered a special teams stop on coverage units.
- Against Kansas City (10/24), started at fullback.
- At Indianapolis (10/31), was inactive.
- At New England (11/28), returned to the lineup as a reserve at running back and carried the ball three times for six yards.
- Against Jacksonville (12/12), was inactive.
- At Pittsburgh (12/19), played as a reserve at fullback and on special teams

2020 (15/7, 1/1 - Tennessee): Played in 15 games with seven starts at

fullback and helped Derrick Henry become the eighth player in NFL history to eclipse 2,000 rushing yards in a season. Caught four passes for 39 yards out of the backfield and registered three special teams tackles on coverage units. Missed one contest on the reserve/COVID-19 list. Tied for the team lead in special teams tackles twice in 2020 (vs. IND, vs. CLE).

- At Denver (9/14), saw action as a reserve at fullback and snared one catch for five yards.
- Against Houston (10/18), started at fullback and helped open holes for Titans' rushers to gain 263 yards on the ground, including 212 rushing yards by Derrick Henry.
- At Cincinnati (11/1), saw action as a reserve at fullback and snared a reception for five yards. Returned one kickoff for 11 yards.
- Against Indianapolis (11/12), started at fullback and snared one pass for 13 yards. Registered a special teams tackle on coverage units.
- At Indianapolis (11/29), started at fullback and blocked for Titans' rushers to gain 229 yards on 45 carries.
- At Jacksonville (12/13), saw action at fullback and helped open holes for Titans' rushers to gain 249 yards on the ground, including a 215-yard performace by Derrick Henry.
- Against Detroit (12/20), started at fullback and helped block for Titans' ball carriers to gain 195 yards and score three touchdowns on the ground.
- At Houston (1/3), played as a reserve at fullback and blocked for Derrick Henry to gain a franchise-record 250 rushing yards in the Titans' division-clinching victory and in the process become the eighth player in NFL history to eclipse 2,000 rushing yards in a season.

2019 (6/3, 3/1 - Tennessee): Saw action in six games with three starts at fullback during his rookie campaign. Caught four passes for 54 yards and collected two special teams tackles. Played in all three postseason contests with a start at fullback and notched two special teams tackles and a forced fumble on coverage units. Spent the first 10 weeks of the season on the Minnesota Vikings' practice squad before being signed by the Titans to their active roster on Nov. 13, 2019. Tied for the team lead in special teams tackles twice in 2019 (at IND, at NE). Made his first career start in his NFL debut against Jacksonville (11/24/19).

- Against Jacksonville (11/24), started at fullback in his NFL debut.
 Notched a special teams tackle on coverage units.
- At Indianapolis (12/1), played as a reserve at fullback and on special teams. Tied for the team lead with a special teams tackle on coverage units
- At Oakland (12/8), saw action as a reserve at fullback and snared two receptions for 47 yards. Helped open holes for Titans' rushers to gain 161 yards on the ground. Set up the Titans' opening score with his first career catch, a 24-yard reception, in the first quarter. Got the Titans offense some breathing room with a 23-yard catch to the Tennessee 34-yard line in the third quarter.
- Against Houston (12/15), played as a reserve at fullback and caught one pass for no gain.
- Against New Orleans (12/22), started at fullback and helped the Titans amass 149 rushing yards on 26 carries.
- At Houston (12/29), started at fullback and caught one pass for seven yards. Helped open holes for Titans' rushers to gain 245 yards on the ground.
- At New England (1/4), started at fullback in his first career postseason game and blocked for Derrick Henry to amass 182 rushing yards. Tied for the team lead with a special teams tackle and a forced fumble on coverage units.
- At Baltimore (1/11), played as a reserve at fullback and helped open holes for Derrick Henry to collect a franchise postseason record 195 yards on the

ground. Played as a reserve on special teams and collected a tackle on Peabody College in May 2021. coverage units.

COLLEGE:

- Helped revitalize Vanderbilt's football program, advancing to Independence Bowl against N.C. State in 2016 and Texas Bowl against Baylor in 2018. Capped his collegiate career with CoSIDA Academic All-District honors in 2017 and 2018 and SEC Academic Honor Roll recognition from 2015-17.
- · As a graduate student (2018), played in all 13 games with two starts and rushed for 401 yards and five touchdowns on 96 attempts, while adding 25 receptions for 320 yards and a score.
- As a junior (2017), participated in 11 games with one start at running back. As the top reserve to Commodores all-time leading rusher Ralph Webb, produced 147 yards on 45 carries.
- As a sophomore (2016), after moving from linebacker to running back in spring drills, played in all 13 games at running back and on special team return units. Finished the season second on the squad with 449 rushing yards and 10 rushing touchdowns on 97 carries. Also registered four receptions.
- As a redshirt freshman (2015), played in 11 games, contributing at inside linebacker and on special teams.
- In 2014, did not see action as a true freshman.
- Earned an undergraduate degree in medicine, health and society from Vanderbilt in May 2017 and a Master's of Education from Vanderbilt's

PERSONAL:

- Named second team All-State as a defensive back at Buckhorn (Huntsville, Ala.) High School.
- · As a senior, posted 64 solo tackles and pair of interceptions as a safety. Also rushed for 966 yards and 10 touchdowns.
- · Started at cornerback during junior and sophomore seasons.
- Played baseball and did sprints and jumps on the track and field squad at Buckhorn.
- · Served as school ambassador and member of National Honor Society.
- Son of Stanley and Tara Blasingame and has an older sister, Camara.
- Born Khari Thomas Blasingame on July 1, 1996 in Huntsville, Ala.

					ľ	(H	AR	RI	3LA	SII	NG	AN	E'S	G/	M	E-B	Y-G	AN	ΙE								
2019 Tennessee Tit	tans			RUS	HING				R	ECEIVI	NG		2021 T	enne	ssee Ti	tans			RUS	HING				R	ECEIVIN	IG	
Date Opp	W/L	P/S	Att	Yds	Avg	Lg	TD	No	Yds	Avg	Lq	TD	Date		Орр	W/L	P/S	Att		Avg	Lg	TD	No	Yds		Lg	TD
Nov 24 Jax	W	S	0	0	-	0	0	0	0	-	0	0	Sept 12	2	Ari	L	р	0	0	-	0	0	0	0	-	0	0
Dec 1 @ Ind	W	р	0	0	-	0	0	0	0	-	0	0	Sept 19		. Sea	W	Ś	0	0		0	0	0	0		0	0
Dec 8 @ Oak	W	p p	0	0	-	0	0	2	47	23.5	24	0	Sept 26		Ind	W	IA						•				
Dec 15 Hou	L	p	0	0	-	0	0	1	0	0.0	0	0	Oct 3	@		Ĺ	D	0	0		0	0	0	0		0	0
Dec 22 NO	L	Ś	0	0	-	0	0	0	0	-	0	0	Oct 10	@		W	S	0	0		0	0	0	0	-	0	0
Dec 29 @ Hou	W	S	0	0	-	0	0	1	7	7.0	7	0	Oct 18	Ŭ	Buf	W	р	0	0		0	0	0	0		0	0
Totals	4-2	6/3	0	0		0	0	4	54	13.5	24	0	Oct 24		KC	W	S	0	0		0	0	0	0		0	0
Playoffs													Oct 31	@		W	IA	·			·	·				•	ŭ
Jan 4 @ NE	W	S	0	0	-	0	0	0	0	-	0	0	Nov 7	@		W	IR										
Jan 11 @ Bal	W	р	0	0	-	0	0	0	0	-	0	0	Nov 14	_	NO	W	IR										
Jan 19 @ KC	L	D	0	0		0	0	0	0		0	0	Nov 21		Hou	ï	IR										
Totals	2-1	3/1	0	0		0	0	0	0		0	0	Nov 28			Ĺ	D	3	6	2.0	3	0	0	0		0	0
1014110													Dec 12	_	Jax	W	ΙÄ	•	·	2.0	Ü	Ů	"	·		•	Ů
2020 Tennessee Tit	tans			RUS	HING				R	ECEIVI	NG		Dec 19			Ĺ	р	0	0		0	0	0	0	-	0	0
Date Opp	W/L	P/S	Att	Yds	Avg	Lq	TD	No	Yds	Avg	Lq	TD	Dec 23	_	SF	_	٢	Ů			·	·	*			·	Ů
Sept 14 @ Den	W	р	0	0	-	0	0	1	5	5.0	5	0	Jan 2		Mia												
Sept 20 Jax	W	Ś	0	0	-	0	0	0	0	-	0	0	Jan 9	@	Hou												
Sept 27 @ Min	W	р	0	0	-	0	0	0	0	-	0	0	Totals			9-5	8/3	3	6	2.0	3	0	0	0		0	0
Oct 13 Buf	W	R/C																									•
Oct 18 Hou	W	S	0	0	-	0	0	0	0	-	0	0	1														
Oct 25 Pit	L	р	0	0	-	0	0	0	0	-	0	0	1														
Nov 1 @ Cin	Ĺ	р	0	0	-	0	0	1	5	5.0	5	0	1														
Nov 8 Chi	W	Ś	0	0	-	0	0	0	0		0	0	1														
Nov 12 Ind	L	S	0	0		0	0	1	13	13.0	13	0	1														
Nov 22 @ Bal	W	Š	0	0	-	0	0	0	0		0	0	1														
Nov 29 @ Ind	W	S	0	0	-	0	0	1	16	16.0	16	0	1														
Dec 6 Cle	Ĺ	D	0	0	-	0	0	0	0	-	0	0															
Dec 13 @ Jax	W	D	0	0	-	0	0	0	0	-	0	0	1														
Dec 20 Det	W	S	0	0	-	0	0	0	0	_	0	0	1														
Dec 27 @ GB	Ľ	р	0	0	-	0	0	0	0	-	0	0															
Jan 3 @ Hou	W	D	0	0	-	0	0	0	0	-	0	0															
Totals	11-5		0	0		0	0	4	39	9.8	16	0															
Playoffs		. •	•	•		•	•	'				•	1														
Jan 10 Bal	L	S	0	0	-	0	0	0	0	_	0	0	1														
Totals	0-1	1/1	Ō	Ō		0	Õ	Ō	Ŏ		0	Ō	1														
	٠.	.,.	•	•		•	•	. •	•		٠	-															
													-														

			K	HARI	BLAS	INGAI	ME'S	NFL ST	ATIST	ICS				
REGU	LAR SEASON				RUSI	HING				RECE	IVING			
Year	Team	GP	GS	No	Yds	Avg	Lg	TD	Att	Yds	Avg	Lg	TD	
2019	Tennessee	6	3	0	0	-	Ō	0	4	54	13.5	24	0	
2020	Tennessee	15	7	0	0	-	0	0	4	39	9.8	16	0	
2021	Tennessee	8	3	3	6	2.0	3	0	0	0	-	0	0	
NFL T	otals	29	13	3	6	2.0	3	0	8	93	11.6	24	0	
PLAY	OFFS				RUSI	HING				RECE	IVING			
Year	Team	GP	GS	Att	Yds	Avg	Lg	TD	No	Yds	Avg	Lg	TD	
2019	Tennessee	3	1	0	0	-	0	0	0	0	-	0	0	
2020	Tennessee	1	1	0	0	-	0	0	0	0	-	0	0	
NFL T	otals	4	2	0	0	-	0	0	0	0	-	0	0	

Single-Game Highs

Rushes - 3 at New England (11/28/21) Rushing Yards - 6 at New England (11/28/21)

Long Rush - 3 at New England (11/28/21)

Receptions - 2 at Oakland (12/8/19)

Receiving Yards - 47 at Oakland (12/8/19)

Long Reception - 24 at Oakland (12/8/19)


Additional Statistics

Special Teams Tackles - 2 (2019), 3 (2020), 2 (2021) Kickoff Returns - 1 for 11 yards at Cincinnati (11/1/20)

Additional Playoff Statistics

Special Teams Tackles - 2 (2019)

Special Teams Forced Fumble - 1 at New England (1/4/20)



62 BREWER

GUARD/CENTER • 6'1" • 295 LBS • COLLEGE: TEXAS STATE

ACQUIRED: FREE AGENT - 2020 • NFL EXPERIENCE (NFL/TITANS): 2/2

HOMETOWN: DALLAS, TEXAS

GAMES PLAYED/GAMES STARTED: 21/5 (PLAYOFFS: 0/0)

PRO: The Titans signed Aaron Brewer as a rookie free agent following the 2020 NFL Draft. He earned a roster spot and played 12 games with one start as a rookie, providing depth at guard and center. The 6-foot-1-inch, 295-pounder appeared in 48 games with 47 consecutive starts over four seasons (2016-19) at Texas State, where he registered starts at all five offensive line positions.

TITANS TIDBITS:

- As an extremely versatile athlete, Brewer has even taught himself to do backflips.
- In college, he registered at least one start at all five positions along the offensive line.

CAREER TRANSACTIONS:

• The Dallas, Texas, native was signed by the Titans as a rookie free agent on May 7, 2020.

SEASON RECAPS:

2021 (9/4): Placed on injured reserve on Oct. 8. Activated from injured reserve designated to return on Nov. 6.

- Against Arizona (9/12), dressed but did not play.
- At Seattle (9/19), entered the game at left guard after Rodger Saffold left the game in the third quarter with an injury. Helped open holes for Derrick Henry to rush for 182 yards.
- Against Indianapolis (9/26), saw action as a reserve on special teams.
- At N.Y. Jets (10/3), played as a reserve at both center and left guard after starters left the contest with injuries.
- At L.A. Rams (11/7), returned to the lineup as a starter at right guard.
- Against New Orleans (11/14), played as a reserve as an extra tight end.
- Against Houston (11/21), started at right guard.
- At New England (11/28), started at right guard and opened holes for Titans ball carriers to amass 270 yards on the ground, including two 100vard rushers.
- Against Jacksonville (12/12), saw action as a reserve at left guard after Rodger Saffold III left the game with an injury.
- At Pittsburgh (12/19), started at left guard and helped block for Titans' ball carriers to amass 201 rushing yards.

2020 (12/1, 0/0): Played in 12 games with one start at left guard during his rookie campaign. Was inactive for one contest and dressed but did not play in three games. Missed the postseason contest while on the reserve/ COVID-19 list. Made his NFL debut at Denver (9/14/20). Started his first career NFL contest at Baltimore (11/22/20).

- At Denver (9/14), saw action as a reserve in his first NFL contest.
- Against Buffalo (10/13), saw limited action as a reserve tight end in the jumbo package.
- Against Indianapolis (11/12), played as a reserve at center late in the game and as an extra tight end.
- At Baltimore (11/22), made his first career NFL start at left guard and helped open holes for Titans' ball carriers to gain 173 yards on the ground.
- At Jacksonville (12/13), played as a reserve at left guard in the second half.
- At Green Bay (12/27), saw limited action at left guard late in the fourth quarter.
- At Houston (1/3), entered the game as a reserve at left guard in the third quarter after Rodger Saffold III left with an injury. Blocked for Derrick Henry to gain a franchise-record 250 rushing yards in the Titans' division-clinching victory and in the process become the eighth player in NFL history to eclipse 2,000 rushing yards in a season.

• Against Baltimore (1/10), missed the game while on reserve/COVID-19.

COLLEGE

- In four seasons at Texas State (2016-19), appeared in 48 games with 47 consecutive starts along the offensive line. Brewer recorded starts at center, left guard, right guard, left tackle and right tackle.
- As a senior (2019), started all 12 games at right tackle. Earned All-Sun Belt second team recognition.
- As a junior (2018), started 12 games with six starts at center and six starts at left tackle. Named to the All-Sun Belt first team Offense by Pro Football Focus and earned honorable mention All-Sun Belt recognition by the league's coaches and media.
- As a sophomore (2017), started all 12 games on the offensive line. Made five starts at center, five games at right guard and two games at left tackle. Earned All-Sun Belt second team honors by Phil Steele and All-Sun Belt third team recognition by the league's coaches and media.
- At Arkansas State (11/18), caught one pass for seven yards.
- As a freshman (2016), played in 12 games and made 11 starts on the offensive line. Started seven games at left guard and four games at center. Earned All-Sun Belt third team honors by Phil Steele and All-Sun Belt honorable mention recognition by the league's coaches and media.
- · Majored in general studies at Texas State.

PERSONAL:

- Attended Skyline (Texas) High School where he earned All-District 9-6A First-Team honors at guard.
- Rated a two-star recruit by Rivals.
- · Also competed in track and field.
- · Son of Thedra and Keith Brewer.
- Follow Brewer on Twitter and Instagram @bigtime_ab.
- Born Aaron Jamal Brewer on Oct. 28, 1997 in Dallas, Texas.

AARON BREWER'S NFL STATISTICS

REGULAR SEASON Year Team GP GS 2020 Tennessee 12 1 2021 Tennessee 9 4 NFL Totals 21 5

PLAYOFFS


Year	Team	GP	GS	
2020	Tennessee	0	0	
NFL T	otals	0	0	

Starts Breakdown:

2020 - LG 1; 2021 - RG 3, LG 1

Additional Career Statistics

Fumble Recoveries - 1 (2021)



55 BROWN

LINEBACKER • 6'0" • 226 LBS • COLLEGE: UCLA

ACQUIRED: 5TH ROUND - 2017 • NFL EXPERIENCE (NFL/TITANS): 5/5

HOMETOWN: LONG BEACH, CALIF.

GAMES PLAYED/GAMES STARTED: 65/39 (PLAYOFFS: 4/2)

PRO: The Titans selected Jayon Brown in the fifth round of the 2017 NFL Draft. He was re-signed by the club as an unrestricted free agent in 2021. The 6-foot, 226-pound defender possesses tremendous speed for the position and excels at covering tight ends and running backs. A three-down linebacker, Brown is one of the Titans' top defensive playmakers and leaders, often serving as the defensive signal caller. In 2019, he ranked third on the team with a career-high 117 tackles after finishing second on the squad with 107 total tackles and six sacks in 2018.

CAREER HIGHLIGHTS:

- In 2020, Brown led the team with 76 tackles through the first 10 games of the season but spent the remainder of the campaign on injured reserve.
- In 2019, Brown started a career-best 14 games and ranked third on the team with a career-high 117 tackles and fourth on squad with nine passes defensed.
- In 2018, Brown finished second on the defense with 107 tackles and six sacks, and his 18 quarterback pressures tied for the second-highest total on the team. He was one of only six NFL linebackers with at least six sacks, one interception, one forced fumble and one fumble recovery during the season.
- Against Indianapolis on Dec. 30, 2018, Brown recorded his first career interception and returned the ball 22 yards for his first career touchdown.
 He later recorded a forced fumble and fumble recovery, and in doing so, he became the third NFL player in 2018 to record an interception for a touchdown, a forced fumble and a fumble recovery in the same game (Bobby Wagner, Khalil Mack). Brown became the first Titans player to accomplish the feat since at least 1993.
- As a rookie in 2017, Brown appeared in every game as the team's nickel linebacker. He registered 67 tackles, which tied for the 10th-highest total by a "Titans era" rookie (1999–present) and ranked fifth among the team's rookie linebackers in that span.

TITANS TIDBITS:

- Brown spent time as a child in the YMCA's after-school care program in Long Beach, Calif., and he is using those experiences to drive his involvement in the Nashville community. He launched the Jayon Brown MVP Program in conjunction with the YMCA's Community Action Program (YCAP), which helps at-risk and underserved youth in the Nashville area by closing the opportunity gap. Each week, Brown's program identifies a student in YCAP who exemplifies the core principles set forth in what he calls the "55 Game Plan." That student receives four tickets to an upcoming Titans game. "I lay out a game plan for them, which is to be a good student in the classroom, listen to your teachers, do your homework, make good choices, and live a healthy lifestyle," Brown said. "And I compare my life to theirs I have to learn the playbook each and every week, be a good teammate, listen to my coaches, be coachable, go home and watch film, be healthy, work out, and play football."
- Brown went to the same California high school, Long Beach Poly, as former Titans great Jurrell Casey. Brown's older brother, Juwuan, was Jurrell's teammate there.
- He likes spending as much time as possible with his dogs, "a mutt named Lou" and a Rottweiler named Kali. He also enjoys puzzles and watching movies.
- Former Long Beach Poly and New England Patriots star Willie McGinest is a close friend of the Brown family.
- Brown's younger brother, Joshua, is a defensive end at the University of Arizona, and his two older brothers also played college football. Jason

played linebacker at Idaho, while Juwuan was a defensive lineman at Southern Oregon.

CAREER TRANSACTIONS:

- The Long Beach, Calif., native was selected by the Titans in the fifth round (155th overall) of the 2017 NFL Draft.
- Re-signed by the Titans as an unrestricted free agent on March 23, 2021.

SEASON RECAPS:

2021 (9/6): Has led the team in tackles once in 2021 (vs. HOU). Has tied for the team lead in passes defensed once in 2021 (at NE). Placed on injured reserve on Oct. 8. Activated from injured reserve designated to return on Nov. 6.

- Against Arizona (9/12), started at linebacker and collected seven tackles.
- At Seattle (9/19), was inactive.
- Against Indianapolis (9/26), saw limited action as a reserve at linebacker and tallied a tackle.
- At N.Y. Jets (10/3), played as a reserve at linebacker and notched a tackle.
- At L.A. Rams (11/7), returned to the lineup as a starter at linebacker and tallied seven tackles.
- Against New Orleans (11/14), started at linebacker and finished second on the team with nine tackles.
- Against Houston (11/21), started at linebacker and led the team with 14 tackles. Teamed with Teair Tart to stuff Rex Burkhead for no gain on a rush up the middle in the third quarter. Combined with Elijah Molden to stop Burkhead for a two-yard loss on a rush up the middle in the third stanza. Halted a Texans' drive by tackling Burkhead for no gain on a third-and-one rush in the final quarter.
- At New England (11/28), started at linebacker and recorded eight tackles with a pass defensed. Defended a pass intended for Rhamondre Stevenson in the second quarter.
- Against Jacksonville (12/12), started at linebacker and posted three tackles and an interception in the shutout victory. Intercepted a Trevor Lawrence pass intended for Tavon Austin in the third quarter.
- At Pittsburgh (12/19), played as a reserve at linebacker.

2020 (10/10): Started 10 games at linebacker and posted 76 tackles, which led the team when he was placed on injured reserve on Nov. 24. Tied for second on the squad with eight passes defensed. Registered a sack, an interception, five tackles for loss, four quarterback pressures and two forced fumbles. Missed the final six regular season games and the postseason contest while on injured reserve. Led or tied for the team lead in tackles five times in 2020 (at MIN, vs. HOU, vs. PIT, at CIN, vs. CHI). Tied for the team lead in sacks once in 2020 (vs. CHI). Led or tied for the team lead in passes defensed twice in 2020 (vs. PIT, vs. IND).

- At Denver (9/14), started at linebacker and collected five tackles, including a stop for loss. Stonewalled Nick Vannett for a six-yard loss on a short pass in the opening stanza.
- Against Jacksonville (9/20), started at linebacker and posted seven tackles, including a stop for loss, a quarterback pressure and a pass defensed. Broke up a pass intended for Chris Thompson in the first quarter. Dropped Chris Thompson for a three-yard loss on a short pass late in the second quarter.
- At Minnesota (9/27), started at linebacker and led the team with eight tackles with two quarterback pressures and a pass defensed. Broke up a pass intended for Dalvin Cook in the first quarter. Stuffed Alexander Mattison for no gain on a rush off left tackle in the third quarter.
- Against Buffalo (10/13), started at linebacker and tallied five tackles and

- but the fumble was recovered by the Bills.
- Against Houston (10/18), started at linebacker and led the team with 10 tackles, including a stop for loss. Teamed with Kevin Byard to stonewall David Johnson for a two-yard loss on a rush off right tackle in the third stanza. Combined with Kenny Vaccaro to stuff Johnson for no gain on a rush up the middle in the fourth quarter.
- · Against Pittsburgh (10/25), started at linebacker and tied for the team lead with eight tackles and a career-high four passes defensed, including an interception. Intercepted a Ben Roethlisberger pass that was batted by Jeffery Simmons at the line of scrimmage late in the third quarter. Deflected a pass intended for JuJu Smith-Schuster late in the third stanza. Broke up a pass intended for Smith-Schuster in the fourth quarter. Dislodged a pass intended for Smith-Schuster in the end zone that was then intercepted by Amani Hooker late in the final quarter.
- At Cincinnati (11/1), started at linebacker and led the team with 12 tackles. Stuffed Giovani Bernard to no gain on a short pass early in the first quarter. Stonewalled Joe Burrow for no gain on a quarterback sneak late in the second stanza. Combined with Rashaan Evans to stop Samaje Perine for a one-yard loss on a rush off right guard in the fourth guarter.
- Against Chicago (11/8), started at linebacker and tallied a team-high 11 tackles, including a sack, a quarterback pressure, a forced fumble and pass defensed. Halted the Bears' opening drive by combining with Jack Crawford to stuff David Montgomery on a fourth-and-one rush in the first quarter. Dropped Nick Foles for a six-yard sack in the second quarter. Deflected a Foles pass in the final stanza. Forced an Anthony Miller fumble that was recovered by Jeffery Simmons in the fourth quarter.
- Against Indianapolis (11/12), started at linebacker and collected seven tackles and a pass defensed. Defended a tipped pass intended for Nyheim Hines in the second quarter.
- At Baltimore (11/22), started at linebacker and totaled three tackles, including a stop for loss before leaving the game with an injury late in the second quarter. Combined with Desmond King to stuff Mark Ingram II for no gain on a rush off right tackle in the first guarter. Stonewalled Lamar Jackson for a three-yard loss on a run up the middle in the second quarter.
- 2019 (14/14, 2/2): Started a career-best 14 games at linebacker. Ranked third on the team with a career-high 117 tackles and fourth on squad with nine passes defensed. Also notched a sack, an interception, seven quarterback pressures, four stops for loss and a fumble recovery for a touchdown. Was inactive for two games. Started two postseason games at linebacker and collected eight tackles and a pass defensed. Was inactive for a postseason contest. Led the team in tackles five times in 2019 (vs. IND, at JAX, vs. JAX, at IND, vs. NO). Led or tied for the team lead in passes defensed four times in 2019 (at CLE, vs. TB, at IND, at KC). • At Cleveland (9/8), started at linebacker and collected three tackles, two passes defensed and a quarterback pressure. Deflected a pass intended for Rashard Higgins and the ball was almost intercepted on the opening play from scrimmage in the first quarter. Batted down a pass intended for Demetrius Harris midway through the second guarter.
- Against Indianapolis (9/15), started at linebacker and led the team with 10 tackles, while adding a pass defensed. Teamed with Rashaan Evans to stuff Marlon Mack for no gain on a rush off right guard late in the fourth quarter.
- At Jacksonville (9/19), started at linebacker and led the team with 11 tackles, including a stop for loss and a quarterback pressure. Teamed with Jurrell Casey to stuff Leonard Fournette for no gain on a rush up the middle in the second quarter.
- At Atlanta (9/29), started at linebacker and registered nine tackles, a sack, three quarterback pressures, a stop for loss and a pass defensed. Tipped a pass intended to Julio Jones in the second quarter. Halted a Falcons' drive by dropping Matt Ryan for a one-yard sack on fourth-and-four late in the final stanza.
- Against Buffalo (10/6), started at linebacker and notched eight tackles. Ended a Bills' drive by stopping Josh Allen for a one-yard rush on fourthand-two in the first quarter. Stuffed T.J. Yeldon for no gain on a short pass early in the second quarter.
- At Denver (10/13), started at linebacker and recorded a tackle before leaving the game early in the first quarter with an injury.
- Against Tampa Bay (10/27), started at linebacker and tallied seven tackles and tied for the team lead with a career-best three passes defensed. Broke up a pass intended for Dare Ogunbowale in the second stanza. Knocked out a pass intended for Peyton Barber along the sideline in the third quarter.
- Against Jacksonville (11/24), started at linebacker and led the team with a career-high 16 tackles with a quarterback pressure.

- a forced fumble. Stripped the ball from T.J. Yeldon in the second quarter, At Indianapolis (12/1), started at linebacker and led the team with 10 tackles and a pass defensed. Broke up a pass intended for Jack Doyle in the fourth quarter.
 - At Oakland (12/8), started at linebacker and amassed seven tackles, a stop for loss and a fumble recovery returned for a touchdown. Flew over the line and stuffed Alec Ingold for a one-yard loss on a first-and-goal rush from the one-yard line late in the second quarter. Scooped up a Darren Waller fumble along the sideline that was forced by Tye Smith and raced 47 yards for a touchdown early in the fourth quarter.
 - Against Houston (12/15), started at linebacker and totaled 11 tackles and an interception. Halted a potential Texans' scoring drive by intercepting a Deshaun Watson pass in the end zone after it was initially batted in the air by Jeffery Simmons at the line of scrimmage.
 - Against New Orleans (12/22), started at linebacker and led the team with 11 tackles, including a stop for loss and a guarterback pressure. Stopped Alvin Kamara for a two-yard loss on a short pass late in the second quarter.
 - At New England (1/4), started at linebacker and posted three tackles before leaving the game in the second quarter with an injury. Combined with Rashaan Evans to stonewall Sony Michel for no gain on a rush off right tackle in the opening quarter.
 - At Kansas City (1/19), started at linebacker and registered five tackles and a pass defensed. Broke up a pass intended for Damien Williams in the third quarter.
 - 2018 (16/9): Played in all 16 games with nine starts at linebacker. Ranked second on the squad with 107 tackles and six sacks and tied for second on the team with 18 quarterback pressures. Collected six tackles for loss, an interception he returned for a touchdown, seven passes defensed, two forced fumbles, a fumble recovery and a special teams tackle. Led the team in tackles three times (vs. PHI, at BUF, at LAC). Led or tied for the team lead in sacks five times (vs. PHI, at BUF, at LAC, at DAL, vs. NYJ). Tied for the team lead in passes defensed four times (vs. PHI, at IND, vs. NYJ, vs. IND). Tied for the team lead in quarterback pressures twice (at BUF, vs. NYJ). Made his first career NFL start at linebacker against Philadelphia (9/30/18).
 - · Against Philadelphia (9/30), made his first career start at linebacker and led the team with 11 tackles, including a sack, a stop for loss, four quarterback pressures and a pass defensed. Combined with Jurrell Casey to stonewall Jay Ajayi for no gain on a rush off right end early in the second quarter. Teamed with Brian Orakpo to stuff Wendell Smallwood for a three-yard loss on a short pass late in the second stanza. Dropped Carson Wentz for a 10-yard sack on the first play of the fourth quarter.
 - At Buffalo (10/7), started at linebacker and led the team with 11 tackles, a sack, two stops for loss and two quarterback pressures. Sniffed out an end around and stopped Ray-Ray McCloud for a three-yard loss in the first quarter. Forced the Bills to settle for a field goal by sacking Josh Allen for a five-yard loss on third-and-five late in the third quarter.
 - At Los Angeles Chargers in London (10/21), saw action as a reserve at linebacker and led the team with eight tackles, including a sack, a stop for loss and a quarterback pressure. Sacked Philip Rivers for a one-yard loss late in the third guarter. Stuffed Austin Ekeler for no gain on a rush off left tackle in the final stanza.
 - At Dallas (11/5), saw significant action as a reserve at linebacker and posted four tackles, including a sack, forced fumble and a quarterback pressure. Stonewalled Ezekiel Elliott for a three-yard loss on a rush off right guard in the first guarter. Ended a Cowboys' drive by strip-sacking Dak Prescott on third-and-13 and the loose ball was recovered by Wesley Woodyard at the Dallas 40-yard line.
 - Against New England (11/11), started at linebacker and notched four tackles, a half sack and a quarterback pressure. Ended a Patriots' drive by combining with Wesley Woodyard to sack Tom Brady for a five-yard loss on third-and-nine on the opening drive of the third quarter.
 - At Houston (11/26), saw action as a reserve at linebacker and recorded seven tackles, including a half sack, a stop for loss and a quarterback pressure. Halted a Texans' drive by combining with Derrick Morgan to drop Deshaun Watson for an 11-yard sack on third-and-two in the first quarter.
 - Against N.Y. Jets (12/2), started at linebacker and tallied five tackles. including a sack, a quarterback pressure and a pass defensed. Dropped Josh McCown for a one-yard sack in the third quarter. Deflected a pass intended for Chris Herndon in the third quarter. Halted a Jets' drive by stuffing Trenton Cannon for no gain on a run off right end late in the fourth quarter.
 - At N.Y. Giants (12/16), played as a reserve at linebacker and posted three tackles and a pass defensed in the Titans' first shutout win since 2000. Broke up a pass intended for Evan Engram late in the second guarter.

- Against Indianapolis (12/30), started at linebacker and registered nine tackles, an interception returned for a score, another pass defensed, a forced fumble and a fumble recovery. Became the third NFL player in 2018 to record an interception for a touchdown, a forced fumble and a fumble recovery in the same game. Brown became the first Titans player to accomplish the feat since at least 1993. Intercepted an Andrew Luck pass that was intended for Nyheim Hines and raced 22 yards for a touchdown in the second quarter. Halted a Colts' drive by breaking up a third-and-one pass intended for Eric Ebron in the second quarter. Stunted a potential Colts' scoring drive by forcing and recovering a Marlon Mack fumble in the second quarter.
- **2017** (16/0, 2/0): Played in all 16 games as a reserve linebacker in his rookie campaign and posted 67 tackles, 1.5 sacks, six quarterback pressures, two tackles for loss, four passes defensed, a fumble recovery and two special teams tackles. Saw action in both postseason contests and notched five tackles and a pass defensed. Appeared in his first career NFL game against Oakland (9/10/17). Tied for the team lead in sacks once (at SF). Tied for the team lead in passes defensed twice (at JAX, vs. IND). Tied for the team lead in special teams tackles twice (vs. SEA, at PIT).
- Against Oakland (9/10), played as a reserve at linebacker in his NFL debut and posted four tackles. Stuffed Michael Crabtree for no gain on a short pass in the third quarter.
- Against Indianapolis (10/16), recorded four tackles and a team-high two passes defensed. Ended a Colts' drive by breaking up a third-and-five pass intended for Jack Doyle in the third quarter. Defended a third-and-20 pass intended for Doyle in the fourth stanza.
- Against Baltimore (11/5), collected a then-career-best six tackles.
- At Pittsburgh (11/16), notched five tackles, including a stop for loss. Tied
 for the team lead with a special teams tackle on coverage units. Stopped
 Le'Veon Bell for a one-yard loss on a short pass in the second quarter.
- At Indianapolis (11/26), registered three tackles, including a half sack and two quarterback pressures. Halted a Colts' drive by combining with Derrick Morgan to sack Jacoby Brissett for a three-yard sack on third-and-12 in the first quarter.
- At Arizona (12/10), tallied a season-high seven tackles.
- At San Francisco (12/17), posted five tackles, including a sack, two quarterback pressures and a stop for loss. Stuffed Carlos Hyde for no gain on a rush off right end late in the second quarter. Dropped Jimmy Garoppolo for a sack in the fourth quarter.
- Against Jacksonville (12/31), tallied two tackles and a fumble recovery.
 Recovered a Keelan Cole fumble that was forced by Adoree' Jackson late in the second quarter.
- At Kansas City (1/6), recorded three tackles in his first career postseason game.

COLLEGE:

- In four seasons at UCLA (2013-16), Brown appeared in 49 games with 21 starts and totaled 220 tackles, three sacks, nine tackles for loss, three interceptions, 15 passes defensed, one forced fumble and four fumble recoveries. He started 21 games over his final two seasons and totaled nine games with double-digit tackles.
- As a senior (2016), played and started 12 games and led the Bruins with 119 tackles, which tied for 16th on the all-time school single-season list. Added 2.5 sacks, seven tackles for loss (ranked third on team), three interceptions (ranked third on team), 23 passes defensed and two fumble recoveries. Named first-team All-Pac-12 Conference. Ranked ninth in the country and led the Pac-12 with 9.9 total tackles per game. Tied for 10th in the Pac-12 in interceptions. Became the first UCLA player with 100 tackles in a season since Eric Kendricks (149) in 2014.
- As a junior (2015), saw action in 12 games with nine starts, entering the starting lineup after an injury to Myles Jack. Went on to lead the team with 93 tackles and ranked second on the squad with six passes defensed.
- As a sophomore (2014), saw action in 12 games, primarily as a special teams player. Credited with two tackles on the year. Returned five kickoffs for 42 total yards.
- As a freshman (2013), appeared in all 13 games as a special teams player and reserve linebacker and made six tackles on the season.
 Presented with the John Boncheff, Jr. Award for Rookie of the Year on special teams at the team's annual banquet. Earned a spot on the Athletic Director's Academic Honor Roll.
- Graduated from UCLA in spring 2017 with a degree in political science.

- Attended Long Beach (Calif.) Poly High School, where he became a
 three-star recruit according to Scout.com and Rivals.com. Ranked as the
 No. 87 outside linebacker in the nation according to Scout.com and the No.
 17 OLB in the West. Rated as ESPN.com's No. 122 outside linebacker in
 the nation and the No. 156-rated recruit in the state of California. Earned
 PrepStar All-West Region honors.
- As a senior, helped lead his team to 12-4 and was credited with 112 tackles and 11.5 tackles for loss. Named CIF Pac-5 Division Defensive Player of the Year, a first-team All-CIF Pac-5 Division selection and Long Beach Press-Telegram's Dream Team.
- List of favorites: (TV show) "Game of Thrones"; (movies) "Interstellar" and "Friday"; (musicians) Future and Rae Sremmurd; (food) Mexican food; and (guilty pleasure) Flamin' Hot Cheetos.
- Follow Brown on Twitter and Instagram at @JayonBrown12.
- Born Jayon Lee Brown on Feb. 26, 1995 in Long Beach, Calif.

JAYON BROWN'S	GAME-BY-GAME
2017 Tennessee Titans	Dec 8 @ Oak W S 7 3 4 0.0 0.0 0 1 0 0 0 0 1 47t 0
Date Opp W/L P/S Tot Solo Asst Sk - Yds QBP TFL Int - Yds -TD PD FF FR - Yds SpT	Dec 15 Hou L S 11 8 3 0.0 0.0 0 0 1 0 0 1 0 0 0
Sept 10 Oak L p 4 3 1 0.0 0.0 0 0 0 0 0 0 0 0 0	Dec 22 NO L S 11 10 1 0.0 0.0 1 1 0 0 0 0 0 0 0
Sept 17 @ Jax W p 3 1 2 0.0 0.0 0 0 0 0 1 0 0 0	Dec 29 @ Hou W S 4 3 1 0.0 0.0 0 0 0 0 0 0 0 0 0
Sept 24 Sea W p 5 3 2 0.0 0.0 0 0 0 0 0 0 0 0 1	Totals 9-7 14/14 117 89 28 1.0 1.0 7 4 1 0 0 9 0 1 47t 0
Oct 1 @ Hou L p 5 3 2 0.0 0.0 1 0 0 0 0 0 0 0 0 0 Oct 8 @ Mia L p 1 1 0 0.0 0.0 0 0 0 0 0 0 0 0 0 0	Playoffs
Oct 8 @ Mia L p 1 1 0 0.0 0.0 0 0 0 0 0 0 0 0 0 0 0 0 0	Jan 4 @ NE W S 3 3 0 0.0 0.0 0 0 0 0 0 0 0 0 0 0 Jan 11 @ Bal W IA
Oct 22 @ Cle W p 5 3 2 0.0 0.0 0 0 0 0 0 0 0 0 0 0	Jan 19 @ KC L S 5 5 0 0.0 0.0 0 0 0 0 1 0 0 0 0
Nov 5 Bal W p 6 5 1 0.0 0.0 0 0 0 0 0 0 0 0 0	Totals 2-1 2/2 8 8 0 0.0 0.0 0 0 0 0 0 1 0 0 0 0
Nov 12 Cin W p 6 4 2 0.0 0.0 0 0 0 0 0 0 0 0 0	10000 21 2/2 0 0 0 00 00 0 0 0 0 0 0 0
Nov 16 @ Pit L p 5 3 2 0.0 0.0 0 1 0 0 0 0 0 0 1	2020 Tennessee Titans
Nov 26 @ Ind W p 3 1 2 0.5 1.5 2 0 0 0 0 0 0 0 0	Date Opp W/L P/S Tot Solo Asst Sk - Yds QBP TFL Int - Yds -TD PD FF FR - Yds SpT
Dec 3 Hou W p 1 0 1 0.0 0.0 0 0 0 0 1 0 0 0	Sept 14 @ Den W S 5 2 3 0.0 0.0 0 1 0 0 0 0 0 0 0
Dec 10 @ Ari L p 7 3 4 0.0 0.0 0 0 0 0 0 0 0 0 0	Sept 20 Jax W S 7 3 4 0.0 0.0 1 1 0 0 0 1 0 0 0
Dec 17 @ SF L p 5 5 0 1.0 0.0 2 1 0 0 0 0 0 0 0 0 0 0 0 0 0 0 0 0 0	Sept 27 @ Min W S 8 6 2 0.0 0.0 2 0 0 0 1 0 0 0
Dec 24 LAR L p 5 3 2 0.0 0.0 0 0 0 0 0 0 0 0 0 0 0 0 0 0 0	Oct 13 Buf W S 5 3 2 0.0 0.0 0 0 0 0 0 0 1 0 0 0 Oct 18 Hou W S 10 4 6 0.0 0.0 0 1 0 0 0 0 0 0 0 0
Totals 9-7 16/0 67 42 25 1.5 1.5 6 2 0 0 0 4 0 1 0 2	Oct 18 Hou W S 10 4 6 0.0 0.0 0 1 0 0 0 0 0 0 0 0 O O O O O O O O O
Playoffs	Nov 1 @ Cin L S 12 7 5 0.0 0.0 0 0 0 0 0 0 0 0 0 0
Jan 6 @ KC W p 3 2 1 0.0 0.0 0 0 0 0 0 0 0 0 0	Nov 8 Chi W S 11 6 5 1.0 6.0 1 1 0 0 0 1 1 0 0 0
Jan 13 @ NE L p 2 2 0 0.0 0.0 0 0 0 0 1 0 0 0 0	Nov 12 Ind L S 7 5 2 0.0 0.0 0 0 0 0 1 0 0 0
Totals 1-1 2/0 5 4 1 0.0 0.0 0 0 0 0 1 0 0 0 0	Nov 22 @ Bal W S 3 2 1 0.0 0.0 0 1 0 0 0 0 0 0 0
	Nov 29 @ Ind Placed on injured reserve on Nov. 24, 2020
2018 Tennessee Titans	Dec 6 Cle
Date Opp W/L P/S Tot Solo Asst Sk - Yds QBP TFL Int- Yds -TD PD FF FR- Yds SpT	Dec 13 @ Jax
Sept 9 @ Mia L p 6 5 1 0.0 0.0 0 0 0 0 0 0 0 0 0 0 0 Sept 16 Hou W p 4 2 2 0.0 0.0 2 0 0 0 0 0 0 0 0 0	Dec 20 Det
Sept 23 @ Jax W p 6 5 1 0.0 0.0 0 1 0 0 0 0 0 0 1	Dec 27 @ GB Jan 3 @ Hou
Sept 30 Phi W S 11 9 2 1.0 10.0 4 1 0 0 0 1 0 0 0	Totals 7-3 10/10 76 45 31 1.0 6.0 4 5 1 0 0 8 2 0 0 0
Oct 7 @ Buf L S 11 8 3 1.0 3.0 2 2 0 0 0 0 0 0 0	10.000 10 10 10 10 10 10 4
Oct 14 Bal L S 8 4 4 0.0 0.0 2 0 0 0 0 0 0 0 0	2021 Tennessee Titans
Oct 21 @ LAC L p 8 7 1 1.0 1.0 1 1 0 0 0 0 0 0 0	Date Opp W/L P/S Tot Solo Asst Sk - Yds QBP TFL Int - Yds -TD PD FF FR - Yds SpT
Nov 5 @ Dal W p 4 3 1 1.0 2.0 1 0 0 0 0 1 0 0 0	Sept 12 Ari L S 7 5 2 0.0 0.0 0 0 0 0 0 0 0 0 0
Nov 11 NE W S 4 2 2 0.5 2.5 1 0 0 0 0 0 0 0 0 0	Sept 19 @ Sea W IA
Nov 18 @ Ind L S 7 4 3 0.0 0.0 0 0 0 0 1 0 0 0 0	Sept 26 Ind W p 1 0 1 0.0 0.0 0 0 0 0 0 0 0 0 0
Nov 26 @ Hou L p 6 4 2 0.5 5.5 1 1 0 0 0 0 0 0 0 0 Dec 2 NYJ W S 5 4 1 1.0 1.0 1 0 0 0 0 1 0 0 0 0	Oct 3 @ NYJ L p
Dec 2 NYJ W S 5 4 1 1.0 1.0 1 0 0 0 0 1 0 0 0 0 Dec 6 Jax W S 6 4 2 0.0 0.0 3 0 0 0 0 1 0 0 0 0	Oct 10 @ Jax W IR
Dec 16 @ NYG W p 3 3 0 0.0 0.0 0 0 0 0 0 1 0 0 0 0	Oct 18 Buf W IR Oct 24 KC W IR
Dec 22 Was W S 9 6 3 0.0 0.0 0 0 0 0 0 0 0 0 0 0	Oct 24 RG W IR Oct 31 @ Ind W IR
Dec 30 Ind L S 9 6 3 0.0 0.0 0 0 1 22 1 2 1 1 7 0	Nov 7 @ LAR W S 7 7 0 0.0 0.0 0 0 0 0 0 0 0 0 0
Totals 9-7 16/9 107 76 31 6.0 25.0 18 6 1 22 1 7 2 1 7 1	Nov 14 NO W S 9 8 1 0.0 0.0 0 0 0 0 0 0 0 0 0
	Nov 21 Hou L S 14 6 8 0.0 0.0 0 0 0 0 0 0 0 0 0
2019 Tennessee Titans	Nov 28 @ NE L S 8 5 3 0.0 0.0 0 0 0 0 1 0 0 0 0
Date Opp W/L P/S Tot Solo Asst Sk - Yds QBP TFL Int- Yds -TD PD FF FR- Yds SpT	Dec 12 Jax W S 3 2 1 0.0 0.0 0 0 1 2 0 1 0 0 0 0
Sept 8 @ Cle W S 3 2 1 0.0 0.0 1 0 0 0 2 0 0 0 0 Sept 15 Ind L S 10 8 2 0.0 0.0 0 0 0 0 0 1 0 0 0 0	Dec 19 @ Pit L p 0 0 0 0.0 0.0 0 0 0 0 0 0 0 0 0 0 0 0
Sept 15 Ind L S 10 8 2 0.0 0.0 0 0 0 0 0 1 0 0 0 0 Sept 19 @ Jax L S 11 9 2 0.0 0.0 1 1 0 0 0 0 0 0 0 0	Dec 23 SF Jan 2 Mia
Sept 29 @ Atl W S 9 6 3 1.0 1.0 3 1 0 0 0 1 0 0 0 0	Jan 2 mia Jan 9 @ Hou
Oct 6 Buf L S 8 7 1 0.0 0.0 0 0 0 0 0 0 0 0 0	Totals 9-5 9/6 50 34 16 0.0 0.0 0 0 1 2 0 2 0 0 0
Oct 13 @ Den L S 1 1 0 0.0 0.0 0 0 0 0 0 0 0 0 0	
Oct 20 LAC W IA	
Oct 27 TB W S 7 7 0 0.0 0.0 0 0 0 0 3 0 0 0 0	
Nov 3 @ Car L S 9 7 2 0.0 0.0 0 0 0 0 0 0 0 0 0	
Nov 10 KC W IA	
Nov 10 KC W IA Nov 24 Jax W S 16 11 5 0.0 0.0 1 0 0 0 0 0 0 0 0	
Nov 10 KC W IA	
Nov 10 KC W IA Nov 24 Jax W S 16 11 5 0.0 0.0 1 0 0 0 0 0 0 0 0	

					JAL			ш	<u> </u>										
REGU	LAR SEASON			TAC	KLES						INT	ERCE	PTIO	NS		FUN	IBLE:	S	
Year	Team	GP	GS	Tot	Solo	Asst	Sk	Yds	QBP	TFL	No	Yds	Lg	TD	PD	FF	FR	Yds	SpT
2017	Tennessee	16	0	67	42	25	1.5	1.5	6	2	0	0	0	0	4	0	1	0	2
2018	Tennessee	16	9	107	76	31	6.0	25.0	18	6	1	22	22t	1	7	2	1	7	1
2019	Tennessee	14	14	117	89	28	1.0	1.0	7	4	1	0	0	0	9	0	1	47t	0
2020	Tennessee	10	10	76	45	31	1.0	6.0	4	5	1	0	0	0	8	2	0	0	0
2021	Tennessee	9	6	50	34	16	0.0	0.0	0	0	1	2	2	0	2	0	0	0	0
NFL T	otals	65	39	417	286	131	9.5	33.5	35	17	4	24	22t	1	30	4	3	47t	3
																-			

JAYON BROWN'S NEL STATISTICS

PLAY	OFFS			TAC	KLES						INT	ERCE	PTIO	NS		FUN	/IBLE	S	
Year	Team	GP	GS	Tot	Solo	Asst	Sk	Yds	QBP	TFL	No	Yds	Lg	TD	PD	FF	FR	Yds	SpT
2017	Tennessee	2	0	5	4	1	0.0	0.0	0	0	0	0	0	0	1	0	0	0	0
2019	Tennessee	2	2	8	8	0	0.0	0.0	0	0	0	0	0	0	1	0	0	0	0
NFL T	otals	4	2	13	12	1	0.0	0.0	0	0	0	0	0	0	2	0	0	0	0

Single-Game Highs

Tackles - 16 vs. Jacksonville (11/24/19)

Sacks - 1 (Eight times, last vs. Chicago 11/8/20)

Interceptions - 1 (Four times, last vs. Jacksonville 12/12/21)

Quarterback Pressures - 4 vs. Philadelphia (9/30/18)

Passes Defensed - 4 vs. Pittsburgh (10/25/20)

Forced Fumble - 1 (Four times, last vs. Chicago 11/8/20)

Fumble Recovery - 1 (Three times, last at Oakland 12/8/19)

Special Teams Tackles - 1 (Three times, last at Jacksonville 9/23/18)


Playoff Single-Game Highs

Tackles - 5 at Kansas City (1/19/20)

Passes Defensed - 1 (Twice, last at Kansas City 1/19/20)

Additional Statistics

Touchdowns - 2 (22-yard interception return vs. Indianapolis, 12/30/18; 47-yard fumble return at Oakland, 12/8/19)



RANDY BULLOCK

KICKER • 5'9" • 210 LBS • COLLEGE: TEXAS A&M

ACQUIRED: FREE AGENT - 2021 • NFL EXPERIENCE (NFL/TITANS): 10/1

HOMETOWN: KLEIN, TEXAS

GAMES PLAYED/GAMES STARTED: 120/0 (PLAYOFFS: 0/0)

PRO: The Titans signed Randy Bullock to the team's practice squad during Week 1 to add insurance and experience to the kicking position. Prior to arriving in Tennessee, the 5-foot-9-inch, 210-pounder appeared in 107 games over nine seasons with the Houston Texans (2012-15), N.Y. Jets (2015), N.Y. Giants (2016), Pittsburgh Steelers (2016) and Cincinnati Bengals (2016-20). The Texas A&M product spent the 2021 offseason with the Detroit Lions.

CAREER HIGHLIGHTS:

- Entering 2021, Bullock has played in 107 NFL games, making 168 of 202 field goal attempts (83.2 percent) and 215 of 225 extra points (95.6 percent).
- In 2017, Bullock made good on a career-best 90 percent of his field goals in his first full season with the Bengals.
- In 2014, Bullock collected a career-high 130 points by nailing 30 of 35 field goals and all 40 extra points for the Texans.

TITANS TIDBITS:

 As a senior at Texas A&M, Bullock was received the Lou Groza Award, which is given annually to the nation's top placekicker.

CAREER TRANSACTIONS:

- The Klein, Texas, native was originally selected by the Houston Texans in the fifth round (161st overall) of the 2012 NFL Draft.
- Waived by the Texans on Sept. 29, 2015.
- Signed by N.Y. Jets as free agent on Nov. 10, 2015.
- Signed by N.Y. Giants as an unrestricted free agent on Aug. 23, 2016.
- Released by the Giants on Sept. 13, 2016.
- Signed by the Pittsburgh Steelers as free agent on Dec. 3, 2016.
- Released by the Steelers on Dec. 12, 2016.
- Claimed off waivers by the Cincinnati Bengals on Dec. 13, 2016.
- Signed by the Detroit Lions as an unrestricted free agent on March 22, 2021.
- Released by the Lions on Aug. 31, 2021.
- Signed by the Titans to their practice squad on Sept. 11, 2021.
- Signed by the Titans to their active roster from the practice squad on Sept. 15, 2021.

SEASON RECAPS:

2021 (13/0 - Tennessee): Has made six game-winning field goals in his career, including two in 2021 (at SEA, at IND). Has registered 25 career games with at least three field goals, including three in 2021 (at SEA, at NYJ, vs. NO)

- At Seattle (9/19), made his Titans debut and nailed four of five field goals, including the game-winner in overtime. Made good on all three extra point chances. Evened the score at 3-3 with a 33-yard field goal in the first quarter. Gave the Titans a 6-3 advantage with a 30-yard field goal in the second stanza. Cut the Seahawks lead to 17-9 with a 24-yard field goal late in the second quarter. Ended the game with his fifth career game-winning field goal from 36 yards out with 4:45 remaining in overtime.
- Against Indianapolis (9/26), connected on his lone field goal (32) and both extra point chances. Gave the Titans a 25-16 lead with a 32-yard field goal with 2:58 remaining in the game.
- At N.Y. Jets (10/3), made good on three of four field goals (44, 46, 36) and his lone extra point chance. Gave the Titans an early 3-0 lead with a 44-yard field goal in the first quarter. Extended the Titans lead to 6-0 with a 46-yard field goal early in the second quarter. Increased the Titans advantage to 9-0 with a 36-yard field goal in the second stanza.

- At Jacksonville (10/10), connected on four of five extra point chances and his lone field goal attempt (34). Gave the Titans a 24-13 halftime lead with a 34-yard field goal with 31 seconds remaining in the second quarter.
- Against Buffalo (10/18), connected on both field goals (43, 38) and all four extra point chances. Cut the Bills lead to 13-10 with a 43-yard field goal in the second stanza. Made the score 31-27 in favor of Buffalo with a 38-yard field goal early in the fourth guarter.
- Against Kansas City (10/24), made good on both field goals (34, 51) and all three extra point chances. Booted all six of his kickoffs into the end zone for touchbacks. It was the third time in his career he had six or more kickoffs and had touchbacks on 100 percent of them. Extended the Titans' lead to 17-0 with a 34-yad field goal in the second quarter. Gave the Titans a 27-0 lead with a 51-yard field goal just before halftime.
- At Indianapolis (10/31), connected on both field goals (46, 44), including the game-winner in overtime. Made good on all four extra point chances. Tied the score at 24-24 with a 46-yard field goal early in the fourth quarter. Ended the game with his sixth career game-winning field goal from 44 yards out in overtime.
- At L.A. Rams (11/7), made good on all four extra point chances.
- Against New Orleans (11/14), connected on all three field goals (28, 36, 36) and both extra point opportunities. Gave the Titans a 3-0 lead with a 28-yard field goal late in the opening quarter. Evened the score at 6-6 with a 36-yard field goal in the second stanza. Increased the Titans' advantage to 23-12 with a 36-yard field goal early in the fourth quarter.
- Against Houston (11/21), made good on one of two extra point chances.
- At New England (11/28), connected on one of two extra points and missed his lone field goal attempt.
- Against Jacksonville (12/12), made both extra points and two of three field goal attempts (44, 29). Booted four touchbacks on five kickoffs. Extended the Titans' advantage to 10-0 with a 44-yard field goal in the second quarter. Nailed a 29-yard field goal to make the score 20-0 late in the fourth quarter.
- At Pittsburgh (12/19), made good on both field goals (26, 32) and his lone extra point attempt. Increased the Titans lead to 10-0 with a 26-yard field goal late in the opening quarter. Gave the Titans a 13-3 halftime lead with a 32-yard field goal with 21 seconds remaining in the second quarter.

2020 (12/0 - Cincinnati): Played in 12 games and went 21 of 26 on field goals (80.7 percent) and 24 of 25 on extra points (96 percent). Was a healthy inactive for the final four contests.

- At Cleveland (9/17), made all three field goal attempts (38, 43, 27).
- At Philadelphia (9/27), connected on all three field goals (48, 31, 25).
- Against Jacksonville (10/4), made a season-high four field goals (35, 40, 46, 30) on four attempts.
- At Indianapolis (10/18), hit a 55-yard field goal, tied for the secondlongest in team history.

2019 (16/0 - Cincinnati): Played in all 16 games and went 27 of 31 on field goals (87.1 percent) and 24 of 25 (96 percent) on extra points.

- At Cleveland (12/8), went four for four on field goals (34, 44, 28, 46).
- At Miami (12/22), his 57-yard field goal was the longest in Bengals history. Delivered a successful onside kick that yielded a game-tying touchdown drive that capped a 23-point fourth-quarter Bengals comeback. Became the first NFL kicker since 2015 to make a field goal of at least 55 yards and boot a successful onside kick in the same game (Nick Folk).

2018 (16/0 - Cincinnati): Played in all 16 games and converted 82.6 percent of his field goal attempts (19 of 23). Two of his four misses were blocked. Made good on 95.1 percent of extra points (39 of 41). Finished

the season with a streak of 10 consecutive field goals made.

- Against Baltimore (9/13), made a 40-yarder in fourth quarter to seal a win.
- Against Miami (10/7), nailed a season-long 51-yarder in third quarter.
- Against Tampa Bay (10/28), converted a game-winning 44-yard field goal as time expired.

2017 (15/0 - Cincinnati): Played in 15 games in his first full season with the Bengals and converted a career-high 90.0 percent of his field goal attempts (18 of 20) and 31 of 33 extra point chances. Was inactive for one contest.

 Against Detroit (12/24), converted all four of his field goal attempts, including a season-long 51-yarder.

2016 (1/0 - N.Y. Giants; 1/0 - Pittsburgh; 3/0 - Cincinnati): Signed by the Giants during training camp and kicked for the team's season opener at Dallas going two for three on extra points. Released by the Giants on Sept. 13. Signed by the Steelers as a replacement for the injured Chris Boswell, and kicked for Steelers on Dec. 4, going three for three on field goals (44, 34, 38) and making his only extra point chance. Did not play in another contest for the Steelers before being waived on Dec. 12. Claimed off waivers by the Bengals on Dec. 13.

• Against Pittsburgh (12/18), made his Bengals debut and went two for two on field goals (23, 22) and connected on both extra points.

2015 (3/0 - Houston; 8/0 - N.Y. Jets): Opened the season with the Texans, kicking in the first three games and going five of six on field goals and three of five on extra points before being released on Sept. 29. Signed as free agent with N.Y. Jets on Nov. 10 and kicked in the final eight games, connecting on 14 of 17 on field goals and 19 of 20 extra points.

- At N.Y. Giants (12/6), made a 31-yard field goal in overtime for 23-20 win.
- At Dallas (12/19), nailed a 40-yard field goal with 36 seconds to play to secure a 19-16 win.

2014 (16/0 - Houston): Played in all 16 games and made good on 30 for 35 on field goals and 40 for 40 on extra points. Connected on four of five field goal tries of 50 or more yards.

- Against Buffalo (9/28), nailed all three field goals, including kicks of 50 and 55 yards.
- Against Baltimore (12/21); set franchise records for field goals (six) and points (19) in a game during the 25-13 victory.

2013 (16/0 - Houston): Played in all 16 games and connected on 26 of 35 field goals and all 26 extra points. Finished the season with 12 straight made field goals.

 At San Diego (9/9), made his NFL debut on Monday Night Football and his 41-yard field goal with 3:53 to play provided final points in 31-28 win. **2012 (0/0 - Houston):** Spent his rookie season on injured reserve because of a leg injury suffered in the preseason.

COLLEGE:

- Played four seasons (2008-11) at Texas A&M, leaving with school career records for points (365), field goals (63) and extra points (176).
- As a senior (2011), named first-team All-American and won college football's Lou Groza Award (nation's top placekicker). His 142 point total was a school record, and he led the nation with an average of 2.33 field goals per game. Set a school single-season record with 29 field goals and 55 extra points.
- As a junior (2010), earned All-Big 12 honorable mention after connecting on 16 of 21 field goals and all 50 extra point attempts.
- As a sophomore (2009), took over the starting kicking job and made good on 12 of 19 field goals and 51 extra point tries.
- As a freshman (2008), kicked in the team's final seven games and score 38 points.
- Majored in Petroleum Engineering at Texas A&M, where he earned academic All-Big 12 honors.

PERSONAL:

- Attended Klein High School, where he earned first-team All-District honors after connecting on 11 of 14 field goal attempts and was a perfect on 39 extra points in 2007.
- Also earned All-Greater Houston and All-Texas accolades.
- Booted a 54-yard field goal, believed to be at the time the eighth-longest field goal in Texas high school football history.
- · Last name is pronounced BULL-luck.
- Follow Bullock on Twitter @randybullock28.
- Born Randy Bullock on Dec. 16, 1989 in Lafayette, La.

		ŀ	RANDY B	JLLOCK	('S GA	ME-BY-	GAME	
2013 Houston Texans								
	PAT	FG	1-19 20-2	and the second second	40-49	50+		Kickoffs
Date Opp W/L M Sept 9 @ SD W	la Att Ma 4 4 1	Att Pct 2 50.0	Ma Att Ma <i>I</i>	Ma Att 0 0 0	Ma Att 1 1	Ma Att LG 0 1 41	•	No InEZ TB PctTB 5 - 4 80.0
'	2 2 0	3 0.0	0 0 0	0 0 0	0 1	0 2 0		4 - 4 100.0
	0 0 3	3 100.0	0 0 2	2 0 0	1 1	0 0 47	. , .,	3 - 1 33.3
· ·	2 2 2		0 0 1	1 0 0	1 1	0 0 42	,	5 - 2 40.0
	0 0 1		0 0 0	0 0 0	1 2	0 0 41	- ,	2 - 1 50.0
	1 1 2 1 1 3		0 0 1 0 1	1 1 1 1 1 1 0 0	0 0 2 2	0 0 35	.,	4 - 1 25.0 5 - 1 20.0
	3 3 1	4 25.0	0 0 0	0 0 0	1 3	0 1 43	' '	5 - 2 40.0
	3 3 1		0 0 0	0 0 0	1 2	0 0 48	' '	5 - 3 60.0
	2 2 3		0 0 1	1 1 1	0 0	1 1 51	' '	6 - 3 50.0
	0 0 2		0 0 1	1 0 0	1 1	0 0 49	,	3 - 2 66.7
	4 4 1 2 2 2		0 0 0 0	0 0 0 0 0 2 2	1 1 0 0	0 0 43		6 - 0 0.0 5 - 3 60.0
	0 0 1		0 0 0	0 0 0	1 1	0 0 49	,	2 - 1 50.0
Dec 22 Den L	1 1 2	2 100.0	0 0 0	0 1 1	1 1	0 0 45		4 - 0 0.0
20020 0 1011 2	1 1 1	1 100.0	1 1 0	0 0 0	0 0	0 0 19		3 - 1 33.3
Totals 2-14 2	26 26 26	35 74.3	1 1 7	7 5 5	12 17	1 5 51	104	67 - 29 43.3
2014 Houston Texans								
	PAT	FG	1-19 20-2	9 30-39	40-49	50+		Kickoffs
Date Opp W/L M				tt Ma Att	Ma Att	Ma Att LG	•	No InEZ TB PctTB
	2 2 1 3 3	1 100.0 4 75.0	0 0 0 0	0 0 0 1 2 2	1 1	0 0 42		4 - 2 50.0 7 - 3 42.9
•	2 2 1		0 0 0	1 0 0	0 0	0 0 40		3 - 2 66.7
	2 2 3	3 100.0	0 0 0	0 0 0	1 1	2 2 55		6 - 3 50.0
	2 2 1		0 0 1	1 0 0	0 0	0 0 29		4 - 2 50.0
	4 4 0		0 0 0	0 0 1	0 0	0 0 0		5 - 2 40.0
	2 2 3 3 3		0 0 0 0 0 0 1	0 3 3	0 0	0 0 39	' '	5 - 2 40.0 7 - 4 57.1
	3 3 0		0 0 0	0 0 1	0 0	0 0 0		4 - 2 50.0
	2 2 3		0 0 0	0 1 1	1 1	1 2 50		6 - 1 16.7
	1 1 2		0 0 1	1 1 1	0 0	0 0 36	,	4 - 1 25.0
	6 6 1 3 3 2		0 0 0 0	0 1 1 0 0	0 1 2 2	0 0 37	,	8 - 6 75.0 6 - 2 33.3
	1 1 1		0 0 0	0 0 0	0 0	0 0 44	- '	3 - 1 33.3
	1 1 6		0 0 2	2 4 4	0 0	0 0 39		8 - 4 50.0
	3 3 0		0 0 0	0 0 0	0 0	0 0 0		4 - 3 75.0
Totals 9-7 4	10 40 30	35 85.7	0 0 6	7 13 15	7 8	4 5 55	5 130	84 - 40 47.6
2015 Houston Texans								
	PAT	FG	1-19 20-2		40-49	50+		Kickoffs
Date Opp W/L M Sept 13 KC L	la Att Ma 0 1 2		Ma Att Ma A	Ma Att 0 1 1	Ma Att	Ma Att LG	•	No InEZ TB PctTB 4 - 3 75.0
	2 2 1		0 0 0	0 0 0	1 1	0 0 47		4 - 3 75.0
	1 2 2		1 1 0	0 1 1	0 1	0 0 29		5 - 4 80.0
Totals 1-2	3 5 5		1 1 0	0 2 2	2 3	0 0 47	18	13 - 10 76.9
2015 New York Jets								
2013 New Tolk Jets	PAT	FG	1-19 20-2	9 30-39	40-49	50÷		Kickoffs
Date Opp W/L M		Att Pct	Ma Att Ma	Att Ma Att	Ma Att	Ma Att LG		No InEZ TB PctTB
	2 2 1		0 0 1	1 0 0	0 0	0 0 29		4 - 3 75.0
	2 2 1		0 0 0	0 0 0	1 1	0 0 40		4 - 4 100.0 7 - 2 28.6
	5 5 1 2 2 3	1 100.0 3 100.0	0 0 0 0 0 0 2	0 0 0 2 1 1	1 1 0 0	0 0 41		7 - 2 28.6 6 - 2 33.3
	3 3 3		0 0 1	1 0 0	2 2	0 1 47		7 - 4 57.1
Dec. 19 @ Dal W	1 2 2	3 66.7	0 0 0	0 1 1	1 2	0 0 40	7 36, 45wr, 40	5 - 0 0.0
	2 2 2		0 0 0	0 1 1	1 1	0 0 49		5 - 3 60.0
Jan. 3. @ Buf L Totals 5-3 1	2 2 1 9 20 14		0 0 0 0 0 4	0 1 1	0 1 6 8	0 0 39 0 1 49		4 - 4 100.0 15 - 11 73.3
10(0)3 3-3 1	U 20 14	11 02.4	0 U 4	-	0 0	0 1 45	, IV	10 - 11 /3.3
2016 New York Giants	DAT	F0	4.46		40.10	F-0		W 1 W
Date Opp W/L M	PAT la Att Ma	FG Att Pct	1-19 20-2 Ma Att Ma		40-49 Ma Att	50+ Ma Att LG	Pts Kick-by-Kick	Kickoffs No InEZ TB PctTB
	2 3 0		0 0 0	0 0 0	0 0	0 0 0	•	4 - 3 75.0
	2 3 0		0 0 0	0 0 0	0 0	0 0 0		4 - 3 75.0
	•	<u> </u>				•		

							RAI	ND	Y B	UL	LO	CK'	S (GAI	ИΕ	-BY	-G	AM	E C	ONT.				
2016 Pit	tsburgh	Steele		A.T.		FG		4	40	20	20	20	20	40	40		0+					V:	alveffa	
Date	Onn	W/L	Ma	AT ^++	Ma	Att	Pct	Ma	-19 Att	Ma	-29 Att	Ma	-39 Att	Ma	-49 Att	Ma	∪+ Att	LG	Pts	Kick-by-Kick	No	InEZ	ckoffs TB	PctTB
Date Dec. 4	Opp NYG	W	IVIA 1	Att 1	3	3	100.0	1 VI a	0	1 VI a	0	1VI a	2	ıvıa 1	AII 1	0	0	44	10	44, 34, 38	6	IIIEZ	3	50.0
Totals	IVIO	1-0	1	1	3	3	100.0	0	0	0	0	2	2	1	1	0	0	44	10	44, 34, 30	6		3	50.0
Totals			' '	•	·	٠	100.0	·	٠	·	٠	-	-	•	•	·	٠	111	10		, ,		·	00.0
2016 Ci	ncinnati	Benga	ls																					
		3		AT		FG		1.	-19	20	-29	30-	-39	40	-49	5	0+					Ki	ckoffs	
Date	Орр	W/L	Ma	Att	Ma	Att	Pct	Ma	Att	Ma	Att	Ma	Att	Ma	Att	Ma	Att	LG	Pts	Kick-by-Kick	No	InEZ	TB	PctTB
Dec 18	Pit	L	2	2	2	2	100.0	0	0	2	2	0	0	0	0	0	0	23	8	23, 22	5	-	2	40.0
Dec 24	@ Hou		1	1	1	2	50.0	0	0	0	0	0	0	1	2	0	0	43	4	43, 43wr	2	-	2	100.0
Jan. 1	Bal	W	3	3	2	2	100.0	0	0	2	2	0	0	0	0	0	0	24	9	23, 24	6	-	4	66.7
Totals		1-2	6	6	5	6	83.3	0	0	4	4	0	0	1	2	0	0	43	21		13	-	8	61.5
2047 Ci		Danaa	la.																					
2017 CI	ncinnati	benga		AT		FG		4	-19	20	-29	20	-39	Ar	-49	_	0+					V:	ckoffs	
Date	Opp	W/L	Ma	Att	Ma	Att	Pct	Ma .	Att	Ma	Att	Ma	-39 Att	Ma	Att	Ma	O+ Att	LG	Pts	Kick-by-Kick	No		TB	PctTB
Sept 10	Bal	L	0	0	0	0	0	0	0	0	0	0	0	0	0	0	0	0	0	mon by mon	1		1	100.0
Sept 14	Hou	L	0	0	3	3	100.0	0	0	1	1	2	2	0	0	0	0	39	9	29, 29, 30	4	_	3	75.0
Sept 24	@ GB	L	3	3	1	2	50.0	0	0	0	0	0	0	1	2	0	0	46	6	48wr, 46	5	-	4	80.0
Oct 1	@ Cle	W	4	4	1	1	100.0	0	0	0	0	0	0	1	1	0	0	41	7	41	6	-	1	16.7
Oct 8	Buf	W	2	2	2	2	100.0	0	0	1	1	1	1	0	0	0	0	30	8	30, 29	5	-	4	80.0
Oct 22	@ Pit	L	2	2	0	0	0	0	0	0	0	0	0	0	0	0	0	0	2		3	-	2	66.7
Oct 29	Ind	W	3	3	1	2	50.0	0	0	1	1	0	1	0	0	0	0	29	6	29, 34b	5	-	2	40.0
Nov. 5	@ Jax	L										Ina	active											
Nov 12	@ Ten	L	2	3	0	0	0.0	0	0	0	0	0	0	0	0	0	0	0	2		4	-	1	25.0
Nov 19	@ Den		2	3	0	0	0.0	0	0	0	0	0	0	0	0	0	0	0	2	04 40 04	4	-	4	100.0
Nov 26	Cle	W	3	3	3	3	100.0	0	0	1	1	1	1	1	1	0	0	49	12	31, 49, 21	7 5	-	2	28.6
Dec 4 Dec 10	Pit Chi	L L	2	2	2	2	100.0	0	0	0	0	0	1 0	1	1 0	0	0	41 0	8	35, 41	2		0	60.0 0.0
Dec 10	@ Min	L	1	1	0	0	0	0	0	0	0	0	0	0	0	0	0	0	1		2	-	2	100.0
Dec 17	Det	W	2	2	4	4	100.0	0	0	2	2	1	1	0	0	1	1	51	14	29, 27, 35, 51	6	_	1	16.7
Dec 31	@ Bal	W	4	4	1	1	100.0	0	0	0	0	1	1	0	0	0	0	32	147	32	6	-	0	0.0
Totals		7-8	31	33	18	20	90.0	0	0	6	6	7	8	4	5	1	1	51	85		65	-	30	46.2
									,												'			
2018 Ci	ncinnati	Benga																						
D (•	14/8		AT		FG			-19		-29		-39		-49		0+		D .				ckoffs	D (TD
Date Sont 0	Opp	W/L	Ma	Att	<u>Ma</u> 2	Att	Pct	Ma	Att	Ma	Att	Ma 1	Att	Ma_	Att	Ma 0	Att	LG	Pts	Kick-by-Kick	No 7	InEZ	TB 5	PctTB
Sept 9 Sept 13	@ Ind Bal	W	4	4	2	2	100.0 100.0	0	0	0 1	0	0	1 0	1	1	0	0	42 40	10 10	42, 39 28, 40	7		5 6	71.4 85.7
Sept 13	@ Car	VV L	3	3	0	1	0.0	0	0	0	0	0	0	0	0	0	1	0	3	۷٠, ۲۰	4	-	4	100.0
Sept 30	@ Atl	W	4	4	1	1	100.0	0	0	0	0	1	1	0	0	0	0	36	7	36	7	-	3	42.9
Oct 7	Mia	W	3	3	2	3	66.7	0	0	1	1	0	1	0	0	1	1	51	9	37b, 51, 20	6	-	3	50.0
Oct 14	Pit	L	3	3	0	0	0.0	0	0	0	0	0	0	0	0	0	0	0	3	· i · i · ·	4	-	2	50.0
Oct 21	@ KC	L	1	1	1	1	100.0	0	0	0	0	1	1	0	0	0	0	33	4	33	3	-	2	66.7
Oct 28	TB	W	4	5	1	1	100.0	0	0	0	0	0	0	1	1	0	0	44	7	44	6	-	5	83.3
Nov 11	NO	L	2	2	0	0	0.0	0	0	0	0	0	0	0	0	0	0	0	2		4	-	4	100.0
Nov. 18	@ Bal	L	3	3	0	1	0.0	0	0	0	0	0	0	0	0	0	1	0	3	52wr	4	-	0	0.0
Nov 25	Cle	L	2	3	0	1	0.0	0	0	0	0	0	0	0	0	0	1	0	2	54b	4	-	1	25.0
Dec 2	Den	L	1	1	1	1	100.0	0	0	0	0	1	1	0	0	0	0	35	4	35	3	-	3	100.0
Dec 9	@ LAC		0	0	3	3	100.0	0	0	1	1	0	0	2	2	0	0	47	9	47, 23, 46	5	-	2	40.0
Dec 16	Oak	W	3	3	3		100.0	0	0	1	1	2	2	0	0	0	0	38	12	34, 38, 23	7	-	4	57.1
Dec 23 Dec 30	@ Cle @ Pit	L	1	1	1 2	1	100.0 100.0	0	0	0	0	0 1	0	0	0	1	1 0	51 49	4 7	51 49, 32	4	-	1	25.0 25.0
Totals	⊎ FII	6-10	39	41	19	23	82.6	0	0	4	4	7	8	6	6	2	5	51	96	7J, JL	78			58.9
iviais		J 10	55	71	10	20	U2.U	v	U	7	7	'	U	v	v	-	J	V1	30		10		-70	00.0

	RANDY BULLO	CK'S GAME-BY-GAME CONT.	
2019 Cincinnati Bengals			
Date Opp W/L Ma Att Ma At Sept 8 @ Sea L 2 2 2 2 Sept 15 SF L 2 2 1 2 Sept 22 @ Buf L 2 2 1 2	FG 1-19 20-29 tt Pct Ma Att Ma Att 3 66.7 0 0 1 1 1 2 50.0 0 0 0 0 1 100.0 0 0 0	Ma	No InEZ TB PctTB 5
Oct. 13 @ Bal L 2 2 1 Oct. 20 Jax L 2 2 1 Oct. 27 @ LAR L 1 1 1	1 100.0 0 0 1 1 3 100.0 0 0 2 2 1 100.0 0 0 1 1 1 100.0 0 0 0 0 1 100.0 0 0 1 1	0 0 0 0 0 28 3 28 0 0 1 1 0 0 48 11 23, 48, 23 0 0 0 0 0 22 5 22 1 1 0 0 0 38 5 38 0 0 0 0 28 4 28	2 - 2 100.0 6 - 4 66.7 3 - 2 66.7 3 - 3 100.0 3 - 2 66.7
Nov. 17 @ Oak L 1 1 1 1 1 1 1 1 1 1 1 1 1 1 1 1 1 1	2 100.0 0 0 0 0 2 50.0 0 0 0 0 1 100.0 0 0 1 1 3 66.7 0 0 1 1 4 100.0 0 0 1 1	1 1 1 1 0 0 42 7 42, 39 0 0 1 1 1 0 1 40 4 53wl, 40 0 0 0 0 0 0 0 27 4 27 0 0 1 2 0 0 47 8 24, 48wr, 47 1 1 2 2 0 0 46 13 34, 44, 28, 46	4 - 3 75.0 3 - 3 100.0 3 - 2 66.7 5 - 3 60.0 5 - 3 60.0
Dec. 22 @ Mia L 1 1 2 2	2 100.0 0 0 0 0 2 100.0 0 0 1 1 2 100.0 0 0 0 0 31 87.1 0 0 10 10	1 1 1 1 0 0 48 7 34, 48 0 0 0 0 1 1 57 7 20, 57 0 0 2 2 0 0 47 9 47, 46 6 6 10 12 1 3 57 105	3 - 1 33.3 6 - 4 66.7 7 - 4 57.1 66 - 46 69.6
2020 Cincinnati Bengals PAT F	FG 1-19 20-29	30-39 40-49 50+	Kickoffs
Date Opp W/L Ma Att Ma At Sept 13 LAC L 1 1 2 3	Att Pct Ma Att Ma Att 3 66.7 0 0 0 0	Ma Att Ma Att LG Pts Kick-by-Kick 0	No InEZ TB PctTB 4 - 3 75.0
Sept 17 @ Cle L 3 3 3 3 Sept 27 @ Phi T 2 2 3 3 Oct 4 Jax W 3 3 4 4 Oct 11 @ Bal L 0 0 1 6	3 100.0 0 0 1 1 3 100.0 0 0 1 1 4 100.0 0 0 0 0 1 100.0 0 0 0 0	1 1 1 1 0 0 43 12 38, 43, 27 1 1 1 1 0 0 48 11 48, 31, 25 2 2 2 2 0 0 46 15 35, 40, 46, 30 1 1 0 0 0 38 3 38	6 - 6 100.0 6 - 5 83.3 7 - 7 100.0 2 - 1 50.0
Oct. 25 Cle L 4 4 2 2 2 Nov 1 Ten W 4 4 1 1 Nov 15 @ Pit L 1 1 1 1	3 66.7 0 0 0 0 2 100.0 0 0 1 1 1 100.0 0 0 0 0 1 100.0 0 0 0 0 3 33.3 0 0 0 0	0 0 1 2 1 1 55 9 47, 55, 48ru 1 1 0 0 0 0 37 10 37, 23 1 1 0 0 0 0 33 7 33 1 1 0 0 0 0 37 4 37 0 1 0 0 1 2 53 3 34ru, 53, 58ru	6 - 5 83.3 7 - 5 71.4 6 - 4 66.7 3 - 0 0.0 3 - 2 66.7
	1 100.0 0 0 0 0 0 1 0 0 0 0 0 0 0 0 0 0	0 0 1 1 0 0 44 5 44 0 0 0 0 0 1 0 1 53wl Inactive Inactive Inactive	4 - 2 50.0 2 - 2 100.0
Totals 2-9-1 24 25 21 26	26 80.8 0 0 3 3	8 10 7 8 3 5 55 87	56 - 42
2021 Tennessee Titans PAT F	FG 1-19 20-29	30-39 40-49 50+	Kickoffs
DateOppW/LMaAttMaAtSept 12AriL	tt Pct Ma Att Ma Att	Ma Att Ma Att Ma Att LG Pts Kick-by-Kick Practice Squad	No InEZ TB PctTB
Sept 19 @ Sea W 3 3 4 8 Sept 26 Ind W 2 2 1	5 80.0 0 0 1 1 1 100.0 0 0 0 0 4 75.0 0 0 0 0	3 3 0 1 0 0 36 15 33, 30, 24, 44wr, 36 1 1 0 0 32 5 32	7 4 4 57.1 5 3 3 60.0 7 5 3 42.9
Oct 10 @ Jax W 4 5 1 7 Oct 18 Buf W 4 4 2 2	4 75.0 0 0 0 0 1 100.0 0 0 0 0 2 100.0 0 0 0 0 2 100.0 0 0 0 0	1 1 2 3 0 0 46 10 44, 46, 36, 49wl 1 1 0 0 0 0 34 7 34 1 1 1 1 0 0 43 10 43, 38 1 1 0 0 1 1 51 9 34, 51	7 5 3 42.9 7 5 3 42.9 7 7 4 57.1 6 6 6 100.0
Oct 31 @ Ind W 4 4 2 2 Nov 7 @ LAR W 4 4 0 0	2 100.0 0 0 0 0 0 - 0 0 0 0 3 100.0 0 0 1 1	0 0 2 2 0 0 46 10 46, 44 0 0 0 0 0 0 0 - 4 2 2 0 0 0 36 11 28, 36, 36	7 7 4 57.1 5 3 3 60.0 6 2 0 0.0
Nov 21 Hou L 1 2 0 (Nov 28 @ NE L 1 2 0	0 - 0 0 0 0 1 0.0 0 0 0 0 3 66.7 0 0 1 1	0 0 0 0 0 0 0 - 1 0 0 0 1 0 0 - 1 44ru 0 0 1 2 0 0 44 8 47wr, 44, 29	3 2 2 66.7 3 2 0 0.0 5 5 4 80.0
	2 100.0 0 0 1 1	1 1 0 0 0 0 32 7 26, 32	4 2 2 50.0
Totals 9-5 32 35 22 26	26 84.6 0 0 4 4	11 11 6 10 1 1 51 98	72 53 38 52.8

					R	ANL) A R	ULL	_00	K	5 N	FL	SI	AUL	SII	CS							
REGU	LAR SEASO	N	P	AT		FG		1-	19	20	-29	30-	-39	40-	-49	50	0+				Kicko	offs	
Date	Team	GP	Ма	Att	Ma	Att	Pct	Ма	Att	Ма	Att	Ма	Att	Ма	Att	Ма	Att	LG	Pts	No	InEZ	TB	PctTB
2012	Houston	0	lr	njured	Rese	rve																	
2013	Houston	16	26	26	26	35	74.3	1	1	7	7	5	5	12	17	1	5	51	104	67	55	29	43.3
2014	Houston	16	40	40	30	35	85.7	0	0	6	7	13	15	7	8	4	5	55	130	84	73	40	47.6
2015	HOU/NYJ	11	22	25	19	23	82.6	1	1	4	4	6	6	8	11	0	1	49	79	55	54	30	54.5
2016	NYG/PIT/CI	N 5	9	10	8	9	88.9	0	0	4	4	2	2	2	3	0	0	44	33	23	16	14	60.9
2017	Cincinnati	15	31	33	18	20	90.0	0	0	6	6	7	8	4	5	1	1	51	85	65	39	30	46.2
2018	Cincinnati	16	39	41	19	23	82.6	0	0	4	4	7	8	6	6	2	5	51	96	78	61	45	57.7
2019	Cincinnati	16	24	25	27	31	87.1	0	0	10	10	6	6	10	12	1	3	57	105	66	55	46	69.7
2020	Cincinnati	12	24	25	21	26	80.8	0	0	3	3	8	10	7	8	3	5	55	87	56	46	42	75.0
2021	Tennessee	13	32	35	22	26	84.6	0	0	4	4	11	11	6	10	1	1	51	98	72	53	38	52.8
NFL T	otals	120	247	260	190	228	83.3	2	2	48	49	65	71	62	80	13	26	57	817	566	452	314	55.5

Single-Game Highs


Field Goals Made - 6 vs. Baltimore (12/21/14)
Field Goal Attempts - 6 vs. Baltimore (12/21/14)
Longest Field Goal - 57 at Miami (12/22/19)
PATs Made - 6 vs. Tennessee (11/30/14)
PATs Attempted - 6 vs. Tennessee (11/30/14)
Points - 19 vs. Baltimore (12/21/14)

Special Teams Tackles - 1 (2013), 1 (2014), 1 (2016)

Game-Winning Field Goals*

9/9/13 at San Diego (41 yards) 12/6/15 at N.Y. Giants (31 yards, OT) 12/19/15 at Dallas (40 yards) 10/28/18 vs. Tampa Bay (44 yards) 9/19/21 at Seattle (36 yards, OT) 10/31/21 at Indianapolis (44 yards, OT)

* A game-winning field goal is defined as one that was the final score of the game and gave the kicker's team the lead at any time in the fourth quarter or overtime.



31 BYARD

SAFETY • 5'11" • 212 LBS • COLLEGE: MIDDLE TENNESSEE STATE ACQUIRED: 3RD ROUND - 2016 • NFL EXPERIENCE (NFL/TITANS): 6/6

HOMETOWN: LITHONIA, GA.

GAMES PLAYED/GAMES STARTED: 94/85 (PLAYOFFS: 6/6)



Captain: 2019, 2020, 2021



Pro Bowl: 2017



Community Man of the Year: 2020

PRO: The Titans selected Kevin Byard with the first pick of the third round in the 2016 NFL Draft, and he is now considered one of the top safeties in the NFL. Following his second season, during which he tied for the NFL lead in interceptions (eight) and led the NFL in total takeaways (10), he was named first-team Associated Press All-Pro and earned his first Pro Bowl berth. From 2017 through 2019, no player had more interceptions than Byard, who totaled 17. The 5-foot-11-inch, 212-pound defender was named a team captain for the defense for the first time in 2019. A product of Middle Tennessee State University, Byard has a reputation as a sideline-to-sideline, ball-hawking safety who plays with tremendous intelligence and effort.

CAREER HIGHLIGHTS:

- In 2020, Byard was named the team's Walter Payton Man of the Year for his work in the community.
- Byard led the team and set a career-high in 2020 with 111 tackles.
- From 2017 through 2020, Byard ranked second in the NFL with 18 interceptions, behind only Miami's Xavien Howard.
- From 2017 through 2019, Byard led the NFL with 17 interceptions.
- In 2019, Byard led the team in interceptions (five) for the third consecutive season, while starting every contest for the third consecutive season.
- In 2018, Byard led the team with four interceptions and ranked third on the team with 96 tackles and 10 passes defensed.
- In 2017, Byard was named to the Pro Bowl and earned first-team Associated Press All-Pro honors after tying Detroit's Darius Slay for the NFL lead with eight interceptions. He added a pair of fumble recoveries to pace the league with 10 total takeaways.
- His eight interceptions in 2017 tied for seventh in franchise history and made up the highest total by any franchise player since Oilers cornerback Richard Johnson picked off eight passes in 1990.
- In 2016, Byard saw action in all 16 games with seven starts and compiled 63 tackles, a sack, five tackles for loss, three quarterback pressures, four passes defensed and 10 special teams tackles. His seven starts were the most by a Titans rookie safety since Michael Griffin (10) in 2007.

TITANS TIDBITS:

- In July 2020, Byard was named the official spokesperson for the United Way of Greater Nashville. His first order of business was to participate in the organization's virtual Stuff the Bus school supply drive.
- During the 2020 season, Byard assisted his wife, Clarke, in the unintentional home birth of their son, Kevin Leon Byard IV. 'It's one of those deals where we just couldn't make it to the hospital,' Byard said. 'We weren't planning on having the baby at the house.' Byard said Clarke started having mild contractions on the evening of August 23. Around 10:30 p.m., she woke up and things escalated quickly. Then, she started having more severe contractions while on the bathroom floor. The baby was due on August 24th. 'I kind of got up, I wasn't really panicking, but I was scrambling to get some clothes on, helping her try to get dressed,' Byard recalled. 'Her mom was downstairs, so I called her up.' Byard then got the car ready, as Clarke started moving around. Byard called the doula and said, 'meet us at the hospital,' but with things changing, it became, 'meet us at the house.' With the doula being 30 minutes away from the Byard's home, she provided instructions. The first: 'Let's try and get her in the bathtub.' But by this time, Byard said his son's 'head was already poking out.' At this point, Byard said his wife was on her hands and knees. 'The (doula) said, "Tell her to start pushing, the baby is coming," Byard recalled. 'His face was pointing upward, so I could see his face was real purple. I was nervous about that, so the doula told me to support his head.' About

10 or 15 minutes later, he was holding Kevin IV in his arms. 'Once he got his head out, his shoulders and everything just kind of slipped out,' Byard said. 'And I kind of caught him in my arms. He waited about five seconds, he coughed about two or three times, and started crying.' Byard has said it is a story he will be able to tell his son for the rest of his days.

- Byard credits his mother, Artina Stanley, for much of his success. Following a divorce when Byard was in ninth grade, his mother moved with the children from Philadelphia to Atlanta. Although it was a financial struggle, Stanley worked long hours to make sure her children received what they needed. Byard claims he and his older brother "had to grow up really fast" as they helped their mother with taking care of the younger kids in the family. In May 2020, Byard was able to accomplish a goal of helping to purchase his mother her "forever home."
- During the 2019 offseason, Byard hosted 200-plus youngsters at the inaugural Kevin Byard Football Camp at Ensworth School. He plans to hold the camp—which is free—every year.
- The Titans had an inside track in their scouting of Byard. Titans general manager Jon Robinson received glowing reports on Byard from his friend and MTSU recruiting coordinator Steve Ellis. When Robinson was a linebackers coach at Nicholls State, Ellis was one of his pupils, and the two remained close through the years. Additionally, Patrick Callaway, college scout for the Titans, was Byard's high school teammate.
- Byard says his football role models are Ed Reed, Brian Dawkins and Troy Polamalu.
- Byard has aspirations to travel the world, and his bucket list includes setting foot on every continent.

CAREER TRANSACTIONS:

• The Lithonia, Ga., native was selected by the Titans in the third round (64th overall) of the 2016 NFL Draft.

SEASON RECAPS:

2021 (14/14): Ranks third in the NFL with 23 regular season interceptions since the beginning of the 2017 season. Tied for fourth in the NFL and leads the team with five interceptions. Leads the team with 73 tackles and 13 passes defensed. Named AFC Defensive Player of the Month for October after registering 27 tackles, three interceptions, including one returned for a touchdown, a fumble recovery for a touchdown, a forced fumble and seven passes defensed. Has led or tied for the team lead in passes defensed five times in 2021 (vs. IND, at NYJ, at JAX, vs. BUF, at IND). Has led the team in tackles once in 2021 (at NE). Has led the team is acks once in 2021 (at NE). Has tied for the team lead in quarterback pressures once in 2021 (at NE). Recorded his first career touchdown on a fumble return at Jacksonville (10/10/21). Posted his first career pick six at L.A. Rams (11/7/21).

- Against Arizona (9/12), started at safety and collected two tackles and an interception. Intercepted a Kyler Murray pass intended for Demetrius Harris and returned it 12 yards on third-and-three early in the third quarter.
- At Seattle (9/19), started at safety and posted three tackles.
- Against Indianapolis (9/26), started at safety and tallied five tackles and a team-best two passes defensed. Defended a pass intended for Zach Pascal at the goalline in the third quarter. Broke up a pass intended for Pascal over the middle late in the fourth quarter.
- At N.Y. Jets (10/3), started at safety and notched six tackles and a pass defensed. Broke up a pass intended for Tyler Kroft in the second quarter.
- At Jacksonville (10/10), started at safety and compiled 11 tackles, an interception, another pass defensed and a fumble return for a touchdown. Became the ninth player in Titans/Oilers history with a fumble return for

a touchdown and an interception in the same game. Gave the Titans an early 7-0 lead by recovering a Dan Arnold fumble that was forced by Elijah Molden and returning 30 yards for a touchdown early in the first quarter. Broke up a pass intended for Marvin Jones Jr. in the end zone in the fourth quarter. Ended the game with an interception of Trevor Lawrence in the end zone. With his 20th career interception, he moved past Keith Bulluck (19) and Miller Farr (19) for sole possession of 15th place on the franchise's career interception list.

- Against Buffalo (10/18), started at safety and registered two tackles and an interception. Intercepted a Josh Allen pass that was deflected by Denico Autry and returned it to the Bills' 11-yard line in the second quarter. With an interception in back-to-back games, it marked the fourth time in his career he intercepted at least one pass in consecutive contests.
- Against Kansas City (10/24), started at safety and collected four tackles with a forced fumble. Forced a Patrick Mahomes fumble that was recovered by Matthias Farley at the Titans' 48-yard line late in the second quarter.
- At Indianapolis (10/31), started at safety and posted four tackles and three passes defensed, including an interception. Batted down a pass intended for Michael Pittman Jr. in the end zone in the first quarter. Broke up a pass intended for Mo Alie-Cox in the third quarter. Set up the Titans' game-winning field goal in overtime by intercepting a Carson Wentz pass intended for Pittman Jr. and returning it 14 yards to the Colts' 32-yard line.
- At L.A. Rams (11/7), tallied three tackles and an interception return for a touchdown. Increased the Titans lead to 14-3 by intercepting a Matthew Stafford pass intended for Robert Woods and returning 24 yards for a touchdown for his first career pick six. Logged his fifth consecutive game with either an interception, forced fumble or fumble recovery.
- Against New Orleans (11/14), collected five tackles with a pass defensed.
 Ended a Saints' drive by breaking up a third-and-seven pass intended for Kevin White late in the third quarter.
- Against Houston (11/21), totaled seven tackles. Registered his 500th career tackle.
- At New England (11/28), led the team with 12 tackles, including his first sack of the season. Teamed with Monty Rice to stuff Damien Harris for no gain on a rush up the middle in the first quarter. Halted a Patriots' drive by sacking Mac Jones for an 11-yard loss on third-and-eight in the third quarter.
- Against Jacksonville (12/12), posted five tackles and a pass defensed in the shutout victory. Broke up a deep pass intended for James O'Shaughnessy on a trick play in the third quarter.
- At Pittsburgh (12/19), notched four tackles.

2020 (16/16, 1/1): Started all 16 games at safety and led the team with a career-high 111 tackles. Posted an interception, two quarterback pressures, a stop for loss, seven passes defensed and a forced fumble. Started the postseason contest and collected five tackles and a pass defensed. Led or tied for the team lead in tackles four times in 2020 (at DEN, vs. IND, at JAX, at GB). Led or tied for the team lead in passes defensed three times in 2020 (at DEN, at CIN, vs. DET). Tied for the team lead in quarterback pressures once in 2020 (at CIN).

- At Denver (9/14), started at safety and led the team with nine tackles. Also posted his first career forced fumble and a pass defensed. Gave the Titans offense great field position by forcing a Melvin Gordon III fumble that was recovered by Jeffery Simmons at the Broncos' 23-yard line early in the second quarter. Stuffed Gordon III for no gain on a rush off left end in the final stanza. Broke up a pass intended for Noah Fant late in the fourth quarter.
- At Minnesota (9/27), started at safety and registered four tackles and a pass defensed. Sealed the victory by popping loose a deep pass intended for Adam Thielen that was then intercepted by Amani Hooker late in the fourth quarter.
- Against Houston (10/18), started at safety and produced eight tackles. Stopped Brandin Cooks for no gain on a short pass near the goalline in the third quarter. Teamed with Jayon Brown to stonewall David Johnson for a two-yard loss on a rush off right tackle in the third stanza.
- Against Indianapolis (11/12), started at safety and led the team with 10 tackles. Teamed with Kenny Vaccaro to stuff Jonathan Taylor for no gain on a rush off left guard in the third quarter.
- At Baltimore (11/22), started at safety and totaled seven tackles and a pass defensed. Broke up a pass intended for Mark Andrews in the end zone in the first quarter.
- At Jacksonville (12/13), started at safety and led the team with 11 tackles.
- Against Detroit (12/20), started at safety and produced 11 tackles, including his first interception of the season, a stop for loss and another

pass defensed. Teamed with David Long Jr. to stuff Adrian Peterson for a one-yard loss on a rush off left guard in the first quarter. Broke up a pass intended for T.J. Hockenson late in the first quarter. Intercepted a Chase Daniel pass intended for Danny Amendola late in the fourth quarter.

- At Green Bay (12/27), started at safety and tied for the team lead with nine tackles
- Against Baltimore (1/10) in the Wild Card game, started at safety and posted five tackles, a pass defensed and a quarterback pressure. Ended a Ravens' drive by breaking up a third-and-five pass intended for Mark Andrews in the first quarter.

2019 (16/16, 3/3): Started all 16 games for the third consecutive season and led the team and tied for fourth in the NFL with five interceptions. Tied for second on the squad with 10 passes defensed. Also posted 91 tackles, including two stops for loss, a quarterback pressure and five special teams tackles. Also caught one pass for 11 yards in 2019. Started all three postseason contests and registered 20 tackles, an interception and a special teams tackle. Led or tied for the team lead in passes defensed four times (at ATL, vs. BUF, at IND, at HOU).

- At Cleveland (9/8), collected seven tackles and an interception. Intercepted a Baker Mayfield pass intended for Odell Beckham Jr. and returned it 28 yards early in the fourth quarter.
- At Atlanta (9/29), registered eight tackles and a team-best two passes defensed. Broke up a pass intended for Austin Hooper late in the third quarter.
- Against Buffalo (10/6), notched seven tackles and two passes defensed, including an interception. Set up the Titans' touchdown by intercepting a Josh Allen third-and-five pass in the third quarter. Halted a Bills' drive by knocking down a third-and-six pass intended for Dawson Knox late in the third quarter.
- At Denver (10/13), recorded three tackles and an interception. Notched a special teams tackle on coverage units. Halted a Broncos' drive by intercepting Joe Flacco's deep pass intended for Noah Fant and returning it 25 yards in the third quarter.
- Against L.A. Chargers (10/20), posted eight tackles and a pass defensed.
 Posted his first career reception on a fake punt. Halted the Chargers' opening drive by breaking up a fourth-and-two pass intended for Hunter Henry. Extended the Titans' opening scoring drive with an 11-yard reception from Brett Kern on the fake punt on fourth-and-eight in the opening stanza.
- Against Jacksonville (11/24), notched a season-high 11 tackles and a special teams tackle on coverage units.
- At Indianapolis (12/1), posted four tackles, an interception and a quarterback pressure. Intercepted a Jacoby Brissett pass and returned it 21 yards to the Colts' 14-yard line setting up a Titans' field goal in the third quarter.
- At Houston (12/29), recorded six tackles and an interception. Intercepted an A.J. McCarron pass intended for Jordan Akins late in the fourth quarter.
- At New England (1/4), posted five tackles. Tied for the team lead with a special teams tackle on coverage units.
- At Baltimore (1/11), recorded 11 tackles and an interception. Intercepted a Lamar Jackson pass intended for Mark Andrews and returned it 31 yards setting up the Titans' opening touchdown in the first quarter. Stuffed Andrews for no gain on a short pass in the right flat early in the fourth quarter
- At Kansas City (1/19), registered four tackles.

2018 (16/16): Started all 16 games for the second consecutive season and led the team with four interceptions. Ranked third on the team with 96 tackles and 10 passes defensed. Collected two sacks, four quarterback pressures and six special teams tackles. Also posted a 66-yard touchdown pass on a fake punt. Led the team in tackles once (vs. WAS). Tied for the team lead in passes defensed six times (at MIA, vs. PHI, at DAL, vs. NE, at NYG, vs. WAS). Tied for the team lead in quarterback pressures once (vs. NYJ). Tied for the team lead in sacks once (at NYG). Set a career-high with 16 tackles against Washington (12/22/18).

- Against Houston (9/16), tallied four tackles. Gave the Titans a 7-0 lead with a 66-yard touchdown pass to Dane Cruikshank on a fake punt early in the first quarter. It was the longest touchdown pass by a defensive player in the Super Bowl era. Byard became the first primarily defensive player in franchise history to record a touchdown pass. Posted a special teams stop on coverage units.
- Against Philadelphia (9/30), tied a then career-high with 10 tackles, and added a quarterback pressure and a pass defensed.
- Against Baltimore (10/14), amassed five tackles, an interception and two quarterback pressures. Registered two special teams stops on coverage

units. Teamed with Jayon Brown to stop Hayden Hurst for no gain on a jet sweep in the first quarter. Collected his first interception of the season on a Joe Flacco pass that was deflected by Logan Ryan late in the second quarter.

- At Dallas (11/5), posted five tackles with an interception. Stuffed Ezekiel Elliott for a one-yard loss on a rush off right end early in the first quarter. Halted a potential Cowboys' scoring drive by intercepting a pass intended for Amari Cooper in the back of the end zone in the first quarter.
- Against New England (11/11), notched five tackles and two passes defensed. Halted a Patriots' drive by knocking down a third-and-four pass intended for Jacob Hollister in the third quarter.
- Against Jacksonville (12/6), amassed three tackles, including a sack and a quarterback pressure. Ended a Jaguars' drive by sacking Cody Kessler for an eight-yard loss on third-and-nine in the first quarter.
- At N.Y. Giants (12/16), posted three tackles, including a sack, an interception and another pass defensed in the Titans' first shutout win since 2000. Collected a special teams tackle on coverage units. Ended the first half by sacking Eli Manning for a 10-yard loss on third-and-10. Halted a potential Giants' scoring drive by intercepting an Eli Manning pass intended for Russell Shepard on third-and-20 in the third quarter. Sealed the shutout by breaking up a fourth-and-goal pass intended for Evan Engram late in the fourth quarter.
- Against Washington (12/22), led the team with a career-best 16 tackles, an interception and another pass defensed. Broke up a deep pass over the middle intended for Michael Floyd in the third quarter. Intercepted a Josh Johnson third-and-three pass intended for Josh Doctson late in the fourth quarter.

2017 (16/16, 2/2): Selected first-team Associated Press All-Pro at safety and named to his first career Pro Bowl. Started all 16 games and tied for the NFL lead with eight interceptions. Ranked second on the team with 18 passes defensed and third on the squad with a career-high 87 tackles. Notched three quarterback pressures, four tackles for loss and two fumble recoveries. Started both postseason contests and led the team with 16 tackles. Named AFC Defensive Player of the Week after tallying eight tackles and two interceptions against Jacksonville (12/31/17). Named AFC Defensive Player of the Week after tying a single-game franchise record with three interceptions at Cleveland (10/22/17). His eight interceptions in 2017 were the most by any franchise player since Oilers cornerback Richard Johnson picked off eight passes in 1990. Collected his first career NFL interception at Houston (10/1/17). Tied a career-high with 10 tackles at Houston (10/1/17). Led or tied for the team lead in passes defensed six times (at JAX, at HOU, at CLE, vs. CIN, at PIT, vs. JAX).

- At Jacksonville (9/17), collected nine tackles and a pass defensed. Combined with Derrick Morgan to stonewall Leonard Fournette for no gain on a rush off left end in the second quarter. Halted a Jaguars' drive by batting down a pass intended for Marcedes Lews on third-and-14 in the third quarter.
- At Houston (10/1), tied a career-high with 10 tackles while posting a teambest two passes defensed, including his first career interception. Broke up a pass intended for DeAndre Hopkins in the second quarter. Halted a potential Texans' scoring drive by intercepting a Deshaun Watson pass intended for DeAndre Hopkins just before halftime.
- At Miami (10/8), totaled four tackles, including two stops for loss and a
 fumble recovery. Stuffed Jarvis Landry for no gain on a short pass in the
 first quarter. Recovered a Jay Ajayi fumble that was forced by Adoree'
 Jackson and returned it six yards in the second quarter. Stuffed Ajayi for a
 one-yard loss on a rush off right guard in the final stanza.
- At Cleveland (10/22), named AFC Defensive Player of the Week after posting two tackles, including a stop for loss and a career-high three interceptions. Tied a single-game franchise record with three interceptions and the feat had only happened nine previous times in team annals. Stonewalled Duke Johnson for a three-yard loss on a short pass in the second quarter. Halted a potential Browns' scoring drive by intercepting a DeShone Kizer pass intended for Rashard Higgins late in the second quarter. Intercepted Kizer for a second time by jumping in front of a pass intended for Bryce Treggs early in the third quarter. Collected his third interception of the afternoon by picking off a Cody Kessler pass intended for David Njoku on third-and-13 in the fourth quarter.
- Against Baltimore (11/5), collected six tackles, two interceptions and another pass defensed. With three interceptions at Cleveland and two interceptions against the Ravens, became the first player in franchise history to record five interceptions in a two-game span. Intercepted a Joe Flacco pass intended for Breshad Perriman after Logan Ryan deflected the ball in the first quarter. Hauled in his second interception of the afternoon

by picking off a deep pass intended for Benjamin Watson early in the third quarter. Batted down a deep pass intended for Mike Wallace in the end zone late in the fourth quarter.

- At Indianapolis (11/26), registered four tackles and a fumble recovery. Set up the Titans' first touchdown by pouncing on a Marlon Mack fumble on the Colts' four-yard line in the third quarter.
- Against Jacksonville (12/31), named AFC Defensive Player of the Week after tallying eight tackles and two interceptions. Picked off a Blake Bortles pass intended for Allen Hurns on third-and-nine early in the fourth quarter. Sealed the victory by intercepting a Bortles pass intended for James O'Shaughnessy with 10 seconds left in the game.
- At Kansas City (1/6), started at safety and recorded six tackles in his first career postseason game. Stuffed Kareem Hunt for no gain on a short pass in the left flat in the second quarter.
- At New England (1/13), started at safety and finished second on the team with 10 tackles. Teamed with Avery Williamson to stop James White for no gain on a rush up the middle early in the second quarter.

2016 (16/7): Played in all 16 games with seven starts as a rookie and finished fifth on the team with 63 tackles. Ranked second on the squad with 10 special teams tackles. Collected a sack, five tackles for loss, three quarterback pressures and four passes defensed. Led or tied for the team lead in tackles twice in 2016 (at SD, vs. GB). Tied for the team lead in passes defensed twice in 2016 (vs. IND, at SD). Led or tied for the team lead in special teams tackles seven times in 2016 (vs. MIN, at DET, at MIA, vs. JAX, at SD, at CHI, vs. DEN). Appeared in his first career NFL game against Minnesota (9/11/16). Made his first NFL start at safety against Green Bay (11/13/16).

- Against Minnesota (9/11), made his NFL debut as a reserve safety and collected four tackles, including a stop for loss. Notched a special teams tackle on coverage units. Burst through the line and stuffed Adrian Peterson for a five-yard loss on a rush off right tackle at the end of the third quarter.
- Against Jacksonville (10/27), played significant snaps as a reserve at safety and posted five tackles, including two stops for loss. Tied for the team lead with a special teams tackle. Pounced on Chris Ivory for no gain after the running back recovered his own fumble late in the first quarter.
 Stuffed Blake Bortles for a one-yard loss on a rush off left end in the final quarter.
- At San Diego (11/6), saw significant action as a reserve at safety and tied for the team lead with a career-best 10 tackles, including a stop for loss and a pass defensed. Tied for the team lead with a special teams tackle on coverage units. Ended a Chargers' drive by breaking up a third-and-two pass intended for Antonio Gates late in the second quarter. Stuffed Melvin Gordon for a two-yard loss on a rush off left guard late in the second quarter.
- Against Green Bay (11/13), made his first career NFL start at safety and notched a team-leading nine tackles, including a sack. Ended a Packers' drive by registering his first career sack when he dropped Aaron Rodgers for an eight-yard loss on third-and-eight in the opening stanza.
- At Chicago (11/27), started at safety and registered seven tackles. Led the team with two special teams tackles on coverage units. Defended a deep pass intended for Cameron Meredith in the fourth quarter.
- Against Denver (12/11), started at safety and collected five tackles, two quarterback pressures and a pass defensed. Tied for the team lead with a special teams stop.
- Against Houston (1/1), started at safety and registered five tackles, including a stop for loss and a pass defensed. Broke up a pass intended for Alfred Blue in the first quarter. Stuffed Jonathan Grimes for no gain on a rush off left tackle on the final play of the first quarter. Stuffed Alfred Blue for no gain on a third-and-goal rush off right tackle in the fourth quarter.

COLLEGE:

- During a four-year career at Middle Tennessee State, he appeared in 49 games and notched 46 starts at safety. He set school records with 19 career interceptions, 377 interception return yards and four interception returns for touchdowns. He finished sixth in MTSU history with 312 career tackles. In 49 career games, he had a hand in 25 turnovers (19 interceptions, five forced fumbles and one fumble recovery). Had 17 additional career passes defensed and five tackles for loss. He was twice named first-team All-Conference USA.
- As a senior (2015), appeared in 12 games with nine starts as a permanent team captain. Ranked fourth on the team with 66 tackles and led the squad with four interceptions and six additional pass breakups. Ranked second among safeties with 718 snaps played. Named first-team All-Conference

USA for the second consecutive season. Against North Texas on Nov. 21, 2015, he set the Middle Tennessee State record with his 18th career interception. He picked off another pass the following week to finish his career with 19 interceptions.

- As a junior (2014), played and started all 12 games and led the team with six interceptions. Ranked fourth on the team with 66 tackles, including three tackles for loss, and added four pass breakups, two forced fumbles and a blocked kick. Ranked seventh nationally and first in Conference USA in interceptions. Played a team-high 980 snaps. Named first-team All-Conference USA.
- As a sophomore (2013), played and started all 13 games. Registered a
 career-best 106 tackles to finish second on the team. Led the team with
 five interceptions. Also finished with an additional five pass breakups, a
 forced fumble and a fumble recovery. Equaled his own school mark with
 two interceptions returned for touchdowns. Led the team with 996 snaps
 played. Voted honorable mention All-Conference USA.
- As a redshirt freshman (2012), started all 12 games and led the team with four interceptions. Tied for third on the team with 74 tackles and added two pass breakups, two forced fumbles and a hurry. Equaled the school record with two interception returns for touchdowns and set the single-season record for interception return yards with 167. Led the entire team with 925 total snaps played and had 80 or more snaps four times. Named FWAA Freshman All-American, second-team All-SBC. Against Troy (11/24), forced three turnovers in win with two interceptions and a forced fumble to go with a pass breakup and six tackles. Second pick went for 77 yards and game-winning score late in fourth quarter. Named the SBC Defensive Player of the Week and the College Performance Awards National Defensive Back of the Week.
- As a freshman (2011), redshirted.
- Graduated in May 2015 with a degree in liberal studies.

PERSONAL:

- He splits time between Nashville and Lithonia, Ga., with his wife, Clarke, their daughter, Eliana, and their son, Kevin Leon Byard IV.
- Attended M.L. King (Lithonia, Ga.), where as a senior he totaled 94 tackles, two interceptions, two blocked punts, and two fumble recoveries on defense. On offense, he recorded 35 receptions for 723 yards and six

touchdowns, as well as 245 rushing yards and two rushing touchdowns. Also returned 12 kickoffs for 350 yards and a touchdown.

- Voted Class AAAAA first-team all-state by the Atlanta Journal Constitution and the Associated Press. Earned all-region honors on offense and defense, while also garnering all-area and all-county accolades.
- Also lettered in track as a high school athlete.
- Byard has three brothers and three sisters and is the second oldest of the group.
- List of favorites: (TV show) "Martin"; (movie) "Wolf of Wall Street" and "Paid in Full"; (musician or band) Future; (food) Philadelphia cheesesteaks and hot wings; (childhood sports teams) Philadelphia 76ers; (athlete as a child) Allen Iverson; and (guilty pleasure) late-night snacks.
- Follow Byard on Twitter at @KevinByard.
- Follow Byard on Instagram at @kb31_savage.
- Born Kevin Leon Byard Jr. on Aug. 17, 1993 in Philadelphia, Pa.

KEVIN BYARD'S	GAME-BY-GAME
2016 Tennessee Titans	2019 Tennessee Titans
Date Opp W/L P/S Tot Solo Asst Sk - Yds QBP TFL Int- Yds -TD PD FF FR- Yds SpT	Date Opp W/L P/S Tot Solo Asst Sk - Yds QBP TFL Int - Yds -TD PD FF FR - Yds SpT
Sept 11 Min L p 4 3 1 0.0 0.0 0 1 0 0 0 0 0 0 1	Sept 8 @ Cle W S 7 3 4 0.0 0.0 0 0 1 28 0 1 0 0 0 0
Sept 18 @ Det W p 2 2 0 0.0 0.0 0 0 0 0 0 0 0 0 2	Sept 15 Ind L S 4 4 0 0.0 0.0 0 0 0 0 0 0 0 0 1
Sept 25 Oak L p 3 3 0 0.0 0.0 0 0 0 0 0 0 0 0 1	Sept 19 @ Jax L S 5 4 1 0.0 0.0 0 1 0 0 0 0 0 0 0
Oct 2 @ Hou L p 1 1 0 0.0 0.0 0 0 0 0 0 0 0 0 0	Sept 29 @ Atl W S 8 5 3 0.0 0.0 0 0 0 0 2 0 0 0 0
Oct 9 @ Mia W p 2 2 0 0.0 0.0 0 0 0 0 0 0 0 0 0 1 Oct 16 Cle W p 2 2 0 0.0 0.0 0 0 0 0 0 0 0 0 0	Oct 6 Buf L S 7 5 2 0.0 0.0 0 0 1 5 0 2 0 0 0 0
Oct 16 Cle W p 2 2 0 0.0 0.0 0 0 0 0 0 0 0 0 0 0 0 0 0	Oct 13 @ Den L S 3 3 0 0.0 0.0 0 0 1 25 0 1 0 0 0 1 Oct 20 LAC W S 8 4 4 0.0 0.0 0 0 0 0 0 1 0 0 0 0
Oct 27 Jax W p 5 3 2 0.0 0.0 0 2 0 0 0 0 0 0 1	Oct 27 TB W S 3 3 0 0.0 0.0 0 1 0 0 0 0 0 0 0 0
Nov 6 @ SD L p 10 5 5 0.0 0.0 0 1 0 0 0 1 0 0 0 1	Nov 3 @ Car L S 6 3 3 0.0 0.0 0 0 0 0 1 0 0 0 1
Nov 13 GB W S 9 7 2 1.0 8.0 0 0 0 0 0 0 0 0 0	Nov 10 KC W S 6 5 1 0.0 0.0 0 0 0 0 0 0 0 0 0
Nov 20 @ Ind L S 2 1 1 0.0 0.0 0 0 0 0 0 0 0 0 0	Nov 24 Jax W S 11 4 7 0.0 0.0 0 0 0 0 0 0 0 0 1
Nov 27 @ Chi W S 7 4 3 0.0 0.0 0 0 0 0 0 0 0 0 2	Dec 1 @ Ind W S 4 1 3 0.0 0.0 1 0 1 21 0 1 0 0 0
Dec 11 Den W S 5 3 2 0.0 0.0 2 0 0 0 0 1 0 0 0 1 Dec 18 @ KC W S 4 2 2 0.0 0.0 1 0 0 0 0 0 0 0 0	Dec 8 @ Oak W S 8 5 3 0.0 0.0 0 0 0 0 0 0 0 0 0 0 0 0 0 0 0
Dec 18 @ KC W S	Dec 15 Hou L S 2 1 1 0.0 0.0 0 0 0 0 0 0 0 0 0 0 0 0 0 0
Jan 1 Hou W S 5 2 3 0.0 0.0 0 1 0 0 0 1 0 0 0 0	Dec 29 @ Hou W S 6 4 2 0.0 0.0 0 0 1 0 0 1 0 0 0 0
Totals 9-7 16/7 63 42 21 1.0 8.0 3 5 0 0 0 4 0 0 0 10	Totals 9-7 16/16 91 57 34 0.0 0.0 1 2 5 79 0 10 0 0 0 5
	Playoffs
2017 Tennessee Titans	Jan 4 @ NE W S 5 4 1 0.0 0.0 0 0 0 0 0 0 0 0 1
Date Opp W/L P/S Tot Solo Asst Sk - Yds QBP TFL Int - Yds -TD PD FF FR - Yds SpT	Jan 11 @ Bal W S 11 8 3 0.0 0.0 0 0 1 31 0 1 0 0 0
Sept 10 Oak L S 9 7 2 0.0 0.0 1 0 0 0 0 0 0 0 0 0 0 0 0 0 0 0	Jan 19 @ KC L S 4 3 1 0.0 0.0 0 0 0 0 0 0 0 0 0 0
Sept 17 @ Jax W S 9 8 1 0.0 0.0 0 0 0 0 0 1 0 0 0 0 Sept 24 Sea W S 1 0 1 0.0 0.0 1 0 0 0 0 1 0 0 0 0	Totals 2-1 3/3 20 15 5 0.0 0.0 0 0 1 31 0 1 0 0 0 1
Sept 24 Sea W S 1 0 1 0.0 0.0 1 0 0 0 1 0 0 0 0 0 0 0 0	2020 Tennessee Titans
Oct 8 @ Mia L S 4 3 1 0.0 0.0 0 2 0 0 0 0 1 6 0	Date Opp W/L P/S Tot Solo Asst Sk - Yds QBP TFL Int - Yds -TD PD FF FR - Yds SpT
Oct 16 Ind W S 3 3 0 0.0 0.0 0 0 0 0 0 0 0 0 0	Sept 14 @ Den W S 9 8 1 0.0 0.0 0 0 0 0 1 1 0 0 0
Oct 22 @ Cle W S 2 2 0 0.0 0.0 0 1 3 60 0 3 0 0 0	Sept 20 Jax W S 3 2 1 0.0 0.0 0 0 0 0 0 0 0 0 0
Nov 5 Bal W S 6 4 2 0.0 0.0 0 0 2 33 0 3 0 0 0 0	Sept 27 @ Min W S 4 1 3 0.0 0.0 0 0 0 0 1 0 0 0
Nov 12 Cin W S 5 3 2 0.0 0.0 0 1 0 0 0 2 0 0 0 0	Oct 13 Buf W S 2 2 0 0.0 0.0 0 0 0 0 1 0 0 0 0
Nov 16 @ Pit L S 1 1 0 0.0 0.0 0 0 0 0 0 3 0 0 0 0 0 Nov 26 @ Ind W S 4 3 1 0.0 0.0 0 0 0 0 0 0 0 0 1 0 0	Oct 18 Hou W S 8 6 2 0.0 0.0 0 0 0 0 0 0 0 0 0 0 0 0 0 0 0
Dec 3 Hou W S 8 6 2 0.0 0.0 0 0 0 0 1 0 0 0 0	Oct 25 Pit L S 6 6 0 0.0 0.0 0 0 0 0 0 0 0 0 0 0 0 0 0
Dec 10 @ Ari L S 6 4 2 0.0 0.0 0 0 0 0 0 0 0 0 0	Nov8 Chi W S 7 4 3 0.0 0.0 1 0 0 0 0 0 0 0 0 0
Dec 17 @ SF L S 5 4 1 0.0 0.0 0 0 0 0 0 0 0 0 0	Nov 12 Ind L S 10 6 4 0.0 0.0 0 0 0 0 0 0 0 0 0
Dec 24 LAR L S 6 4 2 0.0 0.0 1 0 0 0 0 0 0 0 0	Nov 22 @ Bal W S 7 5 2 0.0 0.0 0 0 0 0 1 0 0 0
Dec 31 Jax W S 8 7 1 0.0 0.0 0 0 2 30 0 2 0 0 0 0	Nov 29 @ Ind W S 7 7 0 0.0 0.0 0 0 0 0 0 0 0 0 0
Totals 9-7 16/16 87 64 23 0.0 0.0 3 4 8 130 0 18 0 2 6 0	Dec 6 Cle L S 6 4 2 0.0 0.0 0 0 0 0 0 0 0 0 0 0
Playoffs Jan 6 @ KC W S 6 5 1 0.0 0.0 0 0 0 0 0 0 0 0 0	Dec 13 @ Jax W S 11 8 3 0.0 0.0 0 0 0 0 0 0 0 0 0 0 0 0 Dec 20 Det W S 11 6 5 0.0 0.0 0 1 1 0 0 2 0 0 0 0
Jan 13 @ NE L S 10 9 1 0.0 0.0 0 0 0 0 0 0 0 0 0	Dec 27 @ GB L S 9 6 3 0.0 0.0 0 0 0 0 0 0 0 0 0
Totals 1-1 2/2 16 14 2 0.0 0.0 0 0 0 0 0 0 0 0 0	Jan 3 @ Hou W S 4 4 0 0.0 0.0 0 0 0 0 0 0 0 0 0 0
	Totals 11-5 16/16 111 79 32 0.0 0.0 2 1 1 0 0 7 1 0 0 0
2018 Tennessee Titans	Playoffs
Date Opp W/L P/S Tot Solo Asst Sk - Yds QBP TFL Int- Yds -TD PD FF FR- Yds SpT	Jan 10 Bal L S 5 2 3 0.0 0.0 1 0 0 0 1 0 0 0 0
Sept 9 @ Mia L S 5 4 1 0.0 0.0 0	Totals 0-1 1/1 5 2 3 0.0 0.0 1 0 0 0 1 0 0 0 0
Sept 23 @ Jax W S 2 1 1 0.0 0.0 0 0 0 0 0 0 0 0 0 0	2021 Tennessee Titans
Sept 30 Phi W S 10 7 3 0.0 0.0 1 0 0 0 1 0 0 0	Date Opp W/L P/S Tot Solo Asst Sk - Yds QBP TFL Int- Yds -TD PD FF FR - Yds SpT
Oct 7 @ Buf L S 7 6 1 0.0 0.0 0 0 0 0 0 0 0 0 0	Sept 12 Ari L S 2 2 0 0.0 0.0 0 0 1 12 0 1 0 0 0
Oct 14 Bal L S 5 2 3 0.0 0.0 1 0 1 0 0 1 0 0 2	Sept 19 @ Sea W S 3 2 1 0.0 0.0 0 0 0 0 0 0 0 0 0 0
Oct 21 @ LAC L S 4 2 2 0.0 0.0 0 0 0 0 0 0 0 0 0 0 0 0 0 0	Sept 26 Ind W S 5 4 1 0.0 0.0 0 0 0 0 2 0 0 0 0
Nov 5 @ Dal W S 5 4 1 0.0 0.0 0 0 1 0 0 1 0 0 0 0 Nov 11 NE W S 5 4 1 0.0 0.0 0 0 0 0 0 0 2 0 0 0 0	Oct 3 @ NYJ L S 6 3 3 0.0 0.0 0 0 0 0 1 0 0 0 0
Nov 18 @ Ind L S 8 7 1 0.0 0.0 0 0 0 0 0 0 0 0 0 0	Oct 10 @ Jax W S 11 8 3 0.0 0.0 0 0 1 0 0 2 0 1 30t 0 Oct 18 Buf W S 2 1 1 0.0 0.0 0 0 1 16 0 1 0 0 0
Nov 26 @ Hou L S 4 2 2 0.0 0.0 0 0 0 0 0 0 0 0 1	Oct 24 KC W S 4 4 0 0.0 0.0 0 0 0 0 0 1 0 0 0
Dec 2 NYJ W S 5 2 3 0.0 0.0 1 0 0 0 0 0 0 1	Oct 31 @ Ind W S 4 4 0 0.0 0.0 0 0 1 14 0 3 0 0 0 0
Dec 6 Jax W S 3 2 1 1.0 8.0 1 0 0 0 0 0 0 0 0	Nov 7 @ LAR W S 3 0 3 0.0 0.0 0 0 1 24 1 1 0 0 0 0
Dec 16 @ NYG W S 3 2 1 1.0 10.0 0 0 1 0 0 2 0 0 0 1	Nov 14 NO W S 5 2 3 0.0 0.0 0 0 0 0 1 0 0 0 0
Dec 22 Was W S 16 10 6 0.0 0.0 0 0 1 1 0 2 0 0 0 0	Nov 21 Hou L S 7 3 4 0.0 0.0 0 0 0 0 0 0 0 0 0 0 0 0 0 0 0
Dec 30 Ind L S 10 6 4 0.0 0.0 0 0 0 0 0 0 0 0 0 0 0 0 0 0 0	Nov 28 @ NE L S 12 9 3 1.0 11.0 2 1 0 0 0 0 0 0 0 0 Dec 12 Jax W S 5 2 3 0.0 0.0 0 0 0 0 0 1 0 0 0 0
10000 01 1010 00 07 02 20 100 7 0 4 1 0 10 0 0 0	Dec 12 Jax W S 5 2 3 0.0 0.0 0 0 0 0 0 1 0 0 0 0 0 0 0 0 0 0
	Dec 23 SF
	Jan 2 Mia
	Jan 9 @ Hou
	Totals 9-5 14/14 73 47 26 1.0 11.0 2 1 5 66 1 13 1 1 30t 0

						VIII .			7 1.11										
REGU	LAR SEASON	ı		TAC	KLES						INT	ERCE	PTIO	NS		FUN	/IBLE	S	
Year	Team	GP	GS	Tot	Solo	Asst	Sk	Yds	QBP	TFL	No	Yds	Lg	TD	PD	FF	FR	Yds	SpT
2016	Tennessee	16	7	63	42	21	1.0	8.0	3	5	0	0	0	0	4	0	0	0	10
2017	Tennessee	16	16	87	64	23	0.0	0.0	3	4	8	130	33	0	18	0	2	6	0
2018	Tennessee	16	16	96	64	32	2.0	18.0	4	0	4	1	1	0	10	0	0	0	6
2019	Tennessee	16	16	91	57	34	0.0	0.0	1	2	5	79	28	0	10	0	0	0	5
2020	Tennessee	16	16	111	79	32	0.0	0.0	2	1	1	0	0	0	7	1	0	0	0
2021	Tennessee	14	14	73	47	26	1.0	11.0	2	1	5	66	24t	1	13	1	1	30t	0
NFL T	otals	94	85	521	353	168	4.0	37.0	15	13	23	276	33	1	62	2	3	36	21

KEVIN BYARD'S NFL STATISTICS

PLAY	OFFS			TAC	KLES						INT	ERCE	PTIO	NS		FUN	IBLE:	S	
Year	Team	GP	GS	Tot	Solo	Asst	Sk	Yds	QBP	TFL	No	Yds	Lg	TD	PD	FF	FR	Yds	SpT
2017	Tennessee	2	2	16	14	2	0.0	0.0	0	0	0	0	0	0	0	0	0	0	0
2019	Tennessee	3	3	20	15	5	0.0	0.0	0	0	1	31	31	0	1	0	0	0	1
2020	Tennessee	1	1	5	2	3	0.0	0.0	1	0	0	0	0	0	1	0	0	0	0
NFL T	otals	6	6	41	31	10	0.0	0.0	1	0	1	31	31	0	2	0	0	0	1

Single-Game Highs

Tackles - 16 vs. Washington (12/22/18) Interceptions - 3 at Cleveland (10/22/17)

Sacks - 1 (Four times, last at New England 11/28/21)

Tackles for Loss - 2 (Twice, last at Miami 10/8/17)

Quarterback Pressures - 2 (Twice, last at New England 12/11/16)

Forced Fumble - 1 (Twice, last vs. Kansas City 10/24/21)
Fumble Recovery - 1 (Three times, last at Jacksonville 10/10/21)

Passes Defensed - 3 (Four times, last at Indianapolis 10/31/21) Special Teams Tackles - 2 (Three times, last vs. Baltimore 10/14/18)


Playoff Single-Game Highs

Tackles - 11 at Baltimore (1/11/20) Interceptions - 1 at Baltimore (1/11/20) Passes Defensed - 1 (Twice, last vs. Baltimore 1/10/21) Special Teams Tackles - 1 at New England (1/4/20)

Additional Statistics

Pass Attempts - 1 for 66 yards and a touchdown vs. Houston (9/16/18)

Receptions - 1 for 11 yards vs. L.A. Chargers (10/20/19)
Touchdowns - 2 (30-yard fumble return at Jacksonville,
10/10/21; 24-yard interception return at L.A. Rams, 11/7/21)



53 COLE

LINEBACKER • 6'0" • 237 LBS • COLLEGE: MISSOURI STATE

ACQUIRED: FREE AGENT - 2021 • NFL EXPERIENCE (NFL/TITANS): 5/1

HOMETOWN: SPRINGFIELD, MO.

GAMES PLAYED/GAMES STARTED: 43/1 (PLAYOFFS: 1/0)

PRO: The Titans originally signed free agent Dylan Cole to the practice squad on Oct. 13, 2021. The 6-foot, 237-pounder appeared in 37 regular season games with one start and recorded 67 tackles, one sack, two interceptions, one touchdown, five tackles for loss and one fumble recovery in four years with Houston (2017-20). Cole originally entered the NFL after signing with the Texans as an undrafted college free agent in 2017.

CAREER HIGHLIGHTS:

• In 2017, Cole became the first rookie in NFL history to record at least five total tackles, a sack and an interception returned for a touchdown during a single game against Tennessee (10/1/17).

TITANS TIDBITS:

 Cole once ran 21 miles per hour that was clocked by a street speed limit sign.

CAREER TRANSACTIONS:

- The Springfield, Mo., native was originally signed by the Houston Texans as an undrafted college free agent on May 12, 2017.
- Re-signed with the Texans as a restricted free agent on March 18, 2020.
- Signed by the Titans to their practice squad on Oct. 13, 2021.
- Released by the Titans from their practice squad on Oct. 26, 2021.
- Signed by the Titans to their practice squad on Nov. 6, 2021.
- Activated from the practice squad to the active roster standard elevation on Nov. 6, 2021.
- Activated from the practice squad to the active roster standard elevation on Nov. 13, 2021.
- Signed by the Titans to their active roster from the practice squad on Nov. 16, 2021

SEASON RECAPS:

2021 (6/0 - Tennessee): Ranks fourth on the team with seven special teams tackles. Has tied for the team lead in passes defensed once in 2021 (at NE). Has led or tied for the team lead in special teams tackles three times in 2021 (vs. HOU, at NE, at PIT).

- At L.A. Rams (11/7), made his Titans debut as a reserve on special teams.
- Against New Orleans (11/14), collected two special teams tackles and a forced fumble on coverage units. Set up the Titans' offense with great field position by forcing a Deonte Harris fumble that was recovered by Tory Carter at the Saints' 19-yard line on the opening kickoff of the second half. The Titans scored a touchdown five plays later to increase their lead to 20-6.
- Against Houston (11/21), saw action as a reserve at linebacker and totaled four tackles, including a stop for loss and a quarterback pressure.
 Registered a special teams tackle on coverage units. Combined with Harold Landry III to stop Rex Burkhead for no gain on a rush off left tackle late in the fourth quarter.
- At New England (11/28), played as a reserve at linebacker and recorded two tackles with a pass defensed. Tied for the team lead with two special teams stops. Knocked down a pass intended for Jonnu Smith in the third quarter.
- Against Jacksonville (12/12), played on special teams and saw limited snaps at linebacker late in the shutout victory.
- At Pittsburgh (12/19), led the team with two special teams tackles on coverage units.

2020 (6/0 - Houston): Appeared in six games and recorded two tackles on defense and four stops on special teams coverage units. Was inactive for

the regular season opener. Missed the final nine games after being placed on injured reserve/non football injury (COVID-19) on Nov. 5, 2020.

2019 (11/0 Houston): Played in 11 games before being placed on injured reserve on Nov. 23. Finished the season with eight tackles, a pass defensed and a fumble recovery. Ranked third on the team with eight special teams tackles.

- Against Jacksonville (11/3), tallied two tackles on defense, one special teams tackle and notched his first career fumble recovery on the last play of the game in London.
- At Baltimore (11/17), registered two tackles.

2018 (8/0, 1/0 - Houston): Saw action in eight regular season games and compiled 13 tackles, a tackle for loss and three passes defensed. Placed on injured reserve and missed eight games. Also appeared as a reserve in the postseason contest.

- At New England (9/9), tallied a season-high five tackles and one pass defensed
- Against Jacksonville (12/30), compiled one tackle, one tackle for loss and one pass defensed.
- Against Indianapolis (1/5), made his postseason debut and recorded four tackles.

2017 (12/1 - Houston): Appeared in 12 games with one start and tallied 25 tackles, four tackles for loss, three passes defensed, two interceptions, one touchdown, two quarterback hits and a sack. Registered seven special teams stops. Became the first rookie to record an interception for a touchdown in franchise history.

- Against Jacksonville (9/10), made his NFL debut and recorded one quarterback hit.
- At Cincinnati (9/14), notched his first five career tackles.
- Against Tennessee (10/1), became the first rookie in NFL history to record at least five total tackles, one sack and one interception returned for a touchdown. Intercepted a Matt Cassel pass intended for Delanie Walker and returned it 25 yards for a touchdown in the fourth quarter. He was the only college free agent in the NFL with a pick-six in 2017.
- Against Kansas City (10/8), started his first career game and matched his career high with five tackles.
- Against Cleveland (10/15), registered one tackle for loss and recorded his second interception of the season.

COLLEGE

- Played four seasons (2013-16) at Missouri State after redshirting the 2012 campaign. He finished his Bears career with 46 starts and recorded 457 tackles (third-most in MSU history), 40.5 tackles for loss, 21 passes defensed, five sacks, five interceptions, three forced fumbles and two fumble recoveries. Posted 22 double-figure tackle games, including 15 in a row to end his career.
- As a senior (2016), appeared in 11 games and was credited with 142 total tackles, eight tackles for loss, six passes defensed, three forced fumbles and two interceptions. Earned NCAA Division I FCS Consensus All-America honors as one of the nation's top linebackers his senior year.
- As a junior (2015), started all 11 games and tallied 152 tackles, four pass defensed and one fumble recovery. Earned All-MVFC first-team honors and led the club in total tackles in every game.
- As a sophomore (2014), started all 12 games and recorded 92 tackles,
 14.5 tackles for loss, 2.5 sacks, two interceptions, eight pass defensed and one fumble recovery.

- As a freshmen (2013), started all 12 games and collected 71 tackles, six Son of Tacoma Bailey and Traci Cole of Rogersville, Mo. tackles for loss, one interception and three pass defensed.
- Earned a bachelor's degree in sales management from Missouri State.

PERSONAL:

- Attended Logan-Rogersville (Mo.) High School and was a Missouri Class 3 consensus all-state running back after compiling 2,002 rushing yards on 225 carries for 33 touchdowns for the state champions in 2011.
- · Registered 102 total tackles, seven stops for loss and a pair of interceptions as a senior at linebacker.
- Has three siblings: Devon, Daelyn and Danae.
- Follow Cole on Twitter at @dylancole31.
- Born Dylan McKalob Cole on May 19, 1994 in Springfield, Mo.

											D١	/L	A	N	C	DL	"§	GAN	1E-E	3 Y .	-G/	4M	E													
2017 Ho	uston Te	xans																	ouston Te																	
Date	Opp		P/S	Tot S	olo A	sst	Sk	- Yds	QBP	TFL	Int-	Yds -	TD	PD F	FF	R - Yds	SnT	Date	Орр		P/S	Tot S	olo Ass	t	Sk - \	/ds	QBP	TFL	Int -	Yds -	TD	PD	FF F	R - Y	ds S	nΤ
Sept. 10		L	D	0	0.07	0	0.0	0.0	1		0	0	0	0	0	0 0	-	Sept. 9	@ No	L	D	1	0			0.0	0	0	0	0	0	0	0	0	0	1
Sept. 14		W	D	5	1	4	0.0	0.0	0	0	0	0	0	0	0	0 0	-	Sept. 1		W	n D	0	-			0.0	0	0	0	0	0	0	0	0	0	1
Sept. 24		Ľ	D	1	0	1	0.0	0.0	0	0	0	0	0	0	0	0 0	0		@ Lac	W	D	0	•	•		0.0	0	0	n	0	0	n	0	0	0	1
Oct. 1	Ten	W	D	5	3	2	1.0	1.0	1	1	1	25	1	1	0	0 0	•	Sept. 2		Ľ	p D	2	1	-		0.0	0	0	٥	0	n	٥	0	0	n	1
Oct. 8	KC	Ľ	-	5	2	3	0.0	0.0	0	1	0	0	0	0	0	0 0	1	Oct. 6	Atl	W	D	۸	0			0.0	0	0	٥	0	n	٥	0	0	0	0
Oct. 15	Cle	W	D	2	2	0	0.0	0.0	0	1	1	3	0	1	0	0 0	1	Oct. 13	@ KC	W	D	1	•	-		0.0	0	0	٥	0	0	٥	0	0	0	2
Oct. 13	@ Sea			2	2	U	0.0	0.0	U	'		J	U	'	U	0 0	'	Oct. 13	@ Ind	L	D D	١		•		0.0	0	0	٥	0	٥	٥	0	0	0	0
Nov. 5	lnd	Ĺ																Oct. 27	Oak	W	p D	0	-	-		0.0	0	0	٥	0	0	1	0	0	0	1
	@ Lar	L	IA																@ Jax	W	r	2	-	•		0.0	0	0	0	0	0	0	0	-	27	1
Nov. 12		W																Nov. 3			p	_	_	-			•	0	0	0	•	0	-	' '		
Nov. 19	Ari		IA	_	_							•	^	•	^			Nov. 17		L	р	2				0.0	0	0	0	•	0	0	0	0	0	0
Nov. 27	@ Bal	L	p	2	2	0	0.0	0.0	0	0	0	0	0	0	0	0 0	1	Nov. 21		W	p	U	0	0	0.0	0.0	0	0	0	0	0	0	0	0	0	0
Dec. 3	@ Ten		p	0	0	0	0.0	0.0	0	0	0	0	0	0	0	0 0	0	Dec. 1	NE	W	IR															
Dec. 10	SF	L	p	1	1	0	0.0	0.0	0	0	0	0	0	0	0	0 0	1	Dec. 8	Den	L	IR															
Dec. 17	@ Jax	L	p	2	2	0	0.0	0.0	0	0	0	0	0	0	0	0 0	1	Dec. 15		W	IR															
Dec. 25	Pit	L	p	5	1	4	0.0	0.0	0	0	0	0	0	1	0	0 0	-	Dec. 21	_	W	IR															
Dec. 31	@ Ind	L	р	3	1	2	0.0	0.0	0	1	0	0	0	0	0	0 0	0	Dec. 29	Ten	L	IR															
Totals		3-9	12/1	31	15	16	1.0	1.0	2	4	1	25	1	3	0	0 0	7	Totals		7-4	0/11	8	6	2	0.0	0.0	0	0	0	0	0	1	1	1	27	8
2018 Ho	uston Te	xans																2020 H	ouston Te	exans																
Date	Opp	W/L	P/S	Tot S	olo A	sst	Sk	- Yds	QBP	TFL	Int-	Yds -	·TD	PD F	FF	R - Yds	SpT	Date	Opp	W/L	P/S	Tot S	olo Ass	t	Sk - Y	/ds	QBP	TFL	Int-	Yds -	TD	PD	FF F	R - Y	ds S	pΤ
Sept. 9	@ NE	L	р	5	5	0	0.0	0.0	0	0	0	0	0	1	0	0 0	0	Sept. 1	@ KC	L	IA															
Sept. 16	@ Ten	L	p	3	3	0	0.0	0.0	0	0	0	0	0	0	0	0 0	0	Sept. 2) Bal	L	Р	0	0	0	0.0	0.0	0	0	0	0	0	0	0	0	0	0
Sept. 23	NYG	L	p	1	1	0	0.0	0.0	0	0	0	0	0	0	0	0 0	0	Sept. 2	' @ Pit	L	р	3	0	3	0.0	0.0	0	0	0	0	0	0	0	0	0	1
Sept. 30	@ Ind	W	IR.															Oct. 4	Min	L	D.	0	0	0	0.0	0.0	0	0	0	0	0	0	0	0	0	0
Oct 7	Dal	W	IR															Oct. 11	Jax	W	D.	0	0	0	0.0	0.0	0	0	0	0	0	0	0	0	0	0
Oct. 14	Buf	W	IR															Oct. 18	@ Ten	L	D	2	2	0	0.0	0.0	0	0	0	0	0	0	0	0	0	2
Oct. 21	@ Jax	W																Oct. 25	GB	Ĺ	D	1	_	-		0.0	0	0	0	0	0	0	0	0	0	1
Oct. 25	Mia		IR															Nov. 8	@ Jax	-	۲				ced on			•	•	•	•	•	•	•	0	
Nov. 4	@ Den		IR															Totals	© oux	1-5	0/11	6	3			0.0	0	0	0	0	0	0	0	0	0	4
Nov. 18 Nov. 26	@ Was Ten	W	IR															2024 T	nnessee	Titone																
Dec. 2	Cle	W		4	4	0	0.0	0.0	0	۸	٥	0	٥	0	0	0 0	0	Date	Opp	W/L	P/S	Tot C	olo Ass		Sk - \	/40	∩PD	TFL	ln4	V4c	TD	חם	CC 0	D V	40 6	ът.
Dec. 2 Dec. 9	Ind	L	p	0	0	0	0.0	0.0	0	0	0	0	0	0	0	0 0	0	Nov 7	@ LAR		P/3	0				0.0	0	0	0	1 us -	0	ρυ ()	0	0	0 S S	0
			р	-	-				•	•	U	•	U		•		•		-		٢	•	-				•	•	•	•	•	U	•	-	•	-
Dec. 15	@ NYJ @ Phi		p	2	2	0	0.0	0.0	0	0	U	0	U	0	0	0 0	0	Nov 14	NO	W	p	0				0.0	0	0	0	0	0	U	0	0	0	2
D 00		L	p	0	0	0	0.0	0.0	0	0	0	0	0	1	0	0 0	-	Nov 21	Hou	L	р	4				0.0	1	1	0	0	0	0	0	0	0	1
	-		р	1	1	0	0.0	0.0	0	1	0	0	0	1	0	0 0		Nov 28	@ NE	L	р	2				0.0	0	0	0	0	0	1	0	0	0	2
Dec. 30	Jax	W			2	2	0.0	0.0	0	0	0	0	0	_	0	0 0	_	Dec 12	Jax	W	р	0				0.0	0	0	0	0	0	0	0	0	0	0
Dec. 30 Jan. 5	-	L	p	4		_			0	1	0	0	0	3	0	0 0	0	Dec 19	@ Pit	L	p	0	0	0	0.0	0.0	0	0	0	0	0	0	0	0	0	2
Dec. 30 Jan. 5	Jax			_	15	2	0.0	0.0	U		•							Dec 23	SF													-	•	•		-
Dec. 30 Jan. 5	Jax	L		_		2	0.0	0.0	U		٠																					•	•	•		-
Dec. 30 Jan. 5	Jax	L		_		2	0.0	0.0	U	'	Ĭ							Jan 2	Mia														Ü			-
Dec. 30 Jan. 5	Jax	L				2	0.0	0.0	v		·							Jan 2 Jan 9	Mia @ Hou															Ü		
Dec. 23 Dec. 30 Jan. 5 Totals	Jax	L				2	0.0	0.0	v	•	·									3-3	6/0	6	2	4	0.0	0.0	1	1	0	0	0	1	0	0	0	7
Dec. 30 Jan. 5	Jax	L				2	0.0	0.0	v	•	·							Jan 9			6/0	6	2	4	0.0	0.0	1	1	0	0	0	1			0	
Dec. 30 Jan. 5	Jax	L				2	0.0	0.0	v	•	•							Jan 9			6/0	6	2	4	0.0	0.0	1	1	0	0	0	1			0	

					DY	LAN	CO	LE'S	NFL	. ST/	ATIS	TICS	•						
REGU	LAR SEASON	l		TAC	KLES						INT	ERCE	PTIOI	NS		FUN	/IBLES	S	
Year	Team	GP	GS	Tot	Solo	Asst	Sk	Yds	QBP	TFL	No	Yds	Lg	TD	PD	FF	FR	Yds	SpT
2017	Houston	12	1	32	16	16	1.0	1.0	2	4	2	28	25	1	3	0	0	0	7
2018	Houston	8	0	13	13	0	0.0	0.0	0	1	0	0	0	0	3	0	0	0	0
2019	Houston	11	0	16	13	3	0.0	0.0	0	0	0	0	0	0	1	0	1	27	8
2020	Houston	6	0	6	3	3	0.0	0.0	0	0	0	0	0	0	0	0	0	0	4
2021	Tennessee	6	0	6	2	4	0.0	0.0	1	1	0	0	0	0	1	0	0	0	7
NFL T	otals	43	1	73	47	26	1.0	1.0	3	6	2	28	25	1	8	0	1	27	26

Single-Game Highs

Tackles - 5 (Three times, last at New England, 9/9/18)

Sacks - 1 vs. Tennessee (10/1/17)

Interceptions - 1 (Twice, last vs.Cleveland, 10/10/17)

Additional Statistics

Special Teams Forced Fumble - 1 vs. New Orleans (11/14/21)



46 COX

LONG SNAPPER • 6'4" • 235 LBS • COLLEGE: TENNESSEE
ACQUIRED: UNRESTRICTED FREE AGENT (BAL) - 2021
NFL EXPERIENCE (NFL/TITANS): 12/1 • HOMETOWN: COLLIERVILLE, TENN.
GAMES PLAYED/GAMES STARTED: 179/0 (PLAYOFFS: 10/0)



Pro Bowl: 2015, 2016, 2019, 2020

PRO: The Titans signed unrestricted free agent Morgan Cox during the 2021 offseason to add a veteran presence and experience to the long snapping position. In his first 11 NFL seasons, the 6-foot-4-inch, 235-pounder appeared in 165 regular season games and was selected to four Pro Bowls as a member of the Baltimore Ravens. The Collierville, Tenn., native was originally signed as a rookie free agent by the Ravens following the 2010 NFL Draft.

CAREER HIGHLIGHTS:

- Cox, a four-time Pro Bowler, spent his first 11 NFL seasons (2010-20) with the Baltimore Ravens and appeared in 165 games and 10 postseason contests with the club.
- In 2011, Cox earned the team's Ed Block Courage Award after returning from a significant injury suffered in 2010.

TITANS TIDBITS:

- March 7, 2013 was proclaimed "Morgan Cox Day" in his hometown of Collierville, Tenn.
- Cox played an integral part in the Baltimore Ravens' social justice initiatives. In 2018, he participated in the announcement of the HVAC donation from the Players' Social Justice Fund at Lakewood Elementary in Baltimore. In 2017, Cox took part in a police ride along with law enforcement officials in West Baltimore to meet with local youth and discuss topics surrounding social justice.
- Cox's wife, Lauren, is an actress and has appeared in Baltimore filmed TV shows "House of Cards" and "Veep" and on the drama "To-Do."
- Cox served as his high school's newspaper sports editor his final two years at Evangelical Christian High School in Memphis.

CAREER TRANSACTIONS:

- The Collierville, Tenn., native was originally signed by the Baltimore Ravens as a rookie free agent on May 6, 2010.
- Signed by the Titans as an unrestricted free agent on March 19, 2021.

SEASON RECAPS:

2021 (14/0 - Tennessee):

- Against Arizona (9/12), made his Titans debut handling snapping duties.
- At Seattle (9/19), served as the team's long snapper and produced the snap for Randy Bullock's game-winning 36-yard field goal in overtime.
- Against Indianapolis (9/26), handled all long snapping duties.
- At N.Y. Jets (10/3), played as a reserve as the long snapper.
- At Jacksonville (10/10), saw action as the team's long snapper.
- Against Buffalo (10/18), served as the team's long snapper.
- Against Kansas City (10/24), played as a reserve as the team's long snapper.
- At Indianapolis (10/31), saw action as the team's long snapper and executed the snap for Randy Bullock's game-winning 44-yard field goal in overtime.
- At L.A. Rams (11/7), served as the team's long snapper.
- Against New Orleans (11/14), saw action as a reserve at long snapper in his 175th career regular season contest.
- Against Houston (11/21), played as a reserve at long snapper.
- At New England (11/28), saw action at long snapper and collected a special teams tackle on coverage units.
- Against Jacksonville (12/12), served as the team's long snapper.
- At Pittsburgh (12/19), played as a reserve at long snapper.

2020 (15/0, 2/0 - Baltimore): Earned his fourth career Pro Bowl selection, helped Justin Tucker record his fifth consecutive season with at least 130

points, tying the NFL record of consecutive seasons with 130-plus points. Tucker connected on 26 of 29 field goals (89.7 percent) and was 52 of 53 on extra points (98.1 percent). Also snapped on all 51 of Sam Koch's 51 punts, who produced a 44.5 gross average and 42.5 net average. Koch was the NFL's only punter to place at least 20 punts (22) inside in the 20-yard line and have no more than one touchback.

- At Cleveland (12/14), snapped to holder Sam Koch on Justin Tucker's 55-yard game-winning field goal with two seconds remaining to give Baltimore a 45-42 lead in the victory.
- At Tennessee (1/10), snapped for Justin Tucker who drilled two of three field goals, including a 51-yarder to give Baltimore a 20-13 lead in the fourth quarter.

2019 (16/0, 1/0 - Baltimore): Selected to his third career Pro Bowl. Saw action in all 16 games and helped Justin Tucker record his fourth consecutive season scoring 141 points, connecting on 28 of 29 field goal attempts and 57 of 59 extra points. The Ravens produced the NFL's No. 1 scoring offense (33.2 ppg) and set a franchise record for points (531).

- Against Arizona (9/15), snapped for Justin Tucker to connect on all three field goal attempts, hitting from 33, 28 and 51 yards in the 23-17 win.
- At Pittsburgh (10/6), snapped for Justin Tucker, who kicked a 46-yard field goal in overtime to seal the Ravens' victory in the 26-23 win.
- Against Cincinnati (10/13), snapped for Justin Tucker, who booted a 40-yard field goal to become the fastest kicker in NFL history (118 games) to score 1,000 career points in the 23-17 victory.
- Against San Francisco (12/1), snapped for Justin Tucker, who nailed a 49-yard boot that marked his second game-winning field goal of the season.

2018 (16/0, 1/0 - Baltimore): Played in all 16 games and snapped on 65 punts, 36 extra points and 39 field goal attempts, helping the Ravens once again produce one of the NFL's top kicking units with Sam Koch and Justin Tucker. Also posted a special teams tackle.

- Against Buffalo (9/9), snapped on two made field goals from Justin Tucker and helped Sam Koch register five punts for 257 yards (51.4 gross avg.), including three punts inside the 20, in the 47-3 season-opening win.
- Against Denver (9/23), snapped on each of Justin Tucker's two 52-yard field goals in the 27-14 win. Tucker now has six-career games with multiple 50-plus-yard field goals, the most in NFL history.
- At L.A. Chargers (12/22), snapped on three made field goals, including a season-long-tying 56-yarder from Justin Tucker. Recorded a special teams tackle in the victory.

2017 (16/0 - Baltimore): Appeared in all 16 games. Snapped on punts and kicks, helping Sam Koch place a franchise-record and NFL-best 40 punts inside the 20-yard line and Justin Tucker make 34 of 37 field goals (91.9 percent), tying his franchise record of 141 points.

- At Cincinnati (9/10), snapped on two made field goals from Justin Tucker and helped Sam Koch register six punts for 250 yards (41.3 gross avg), including two punts inside the 20-yard line, in the 20-0 season-opening victory.
- Against Chicago (10/15), handled snapping duties, helping Justin Tucker connect on three field goals and Sam Koch boot seven punts for 386 yards (55.0 avg.).
- At Minnesota (10/22), snapped on three made field goals, including a season-long 57-yarder from Justin Tucker. Added a special teams tackle on coverage.
- At Green Bay (11/19), served as the long snapper and helped Sam Koch place five of seven punts inside the 20, in a shutout victory.

 At Cleveland (12/17), handled snapping duties, helping Sam Koch place four punts inside the 20-yard line, including three punts inside the five-yard line.

2016 (16/0 - Baltimore): Earned his second straight Pro Bowl nod after handling all snapping duties and helping Justin Tucker score a franchise record 141 points by connecting on 37 of 38 field goal attempts (lone miss was a block), including 10 of 10 from 50-plus yards. Helped Tucker earn a second Pro Bowl invitation and become a unanimous first-team All-Pro selection.

- Against Cincinnati (11/27), snapped on four made field goals from Justin Tucker, who became the first kicker in NFL history to make three field goals of 50-plus yards in the first half of a game.
- Against Philadelphia (12/18), appeared in his 100th career game.

2015 (16/0 - Baltimore): Named to his first career Pro Bowl after snapping on 74 punts, 29 extra points and 40 field goal attempts. Helped Sam Koch earn first career Pro Bowl invite with 46.7 gross and 42.9 net averages.

 At Miami (12/6), snapped on two field goals and an extra point from Justin Tucker, who became the fastest kicker in NFL history to reach the 500point milestone (60 games).

2014 (7/0 - Baltimore): Saw action in the first seven games of the season, snapping on 21 punts, extra points and 18 field goal attempts, before being placed on injured reserve on Oct. 20.

• Against Atlanta (10/19), snapped on punts, field goal attempts and extra points before leaving the game with a knee injury in the 29-7 victory.

2013 (16/0 - Baltimore): Played in all 16 games for the third consecutive season and snapped on 91 punts, 41 field goal attempts and 26 extra points. Tied a career high with two special teams stops.

 At Detroit (12/16), snapped on a franchise-record six made field goals, including a franchise record 61-yard game-winner by Justin Tucker, in the 18-16 victory.

2012 (16/0, 4/0 - Baltimore): Saw action in all 16 games at long snapper and tied a career-high with two special teams tackles while snapping on 83 punts, 42 extra points and 33 field goal attempts. Played in all four postseason games, snapping on 16 extra points, 22 punts and four field goal attempts in the Ravens' Super Bowl XLVII title run.

• Against Oakland (11/11), snapped on a franchise-record extra points, punts and field goal attempts, and was a part of the successful fake field goal attempt that Sam Koch ran in for a touchdown in the 55-20 win.

2011 (16/0, 2/0 - Baltimore): Saw action in all 16 games for the first time in his career and snapped on 73 punts, 40 extra point attempts and 39 field goal attempts. Appeared as a reserve in both postseason contests.

 Against Pittsburgh (9/11), snapped on punts, field goal attempts and extra points, including a fake punt Sam Koch ran in for a two-point conversion.

2010 (15/0 - Baltimore): Saw action in 15 games and posted two special teams tackles before being placed on injured reserve on Dec. 29 missing the final regular season game.

- At N.Y. Jets (9/13), snapped on six punts and a field goal attempt in his NFL debut.
- At Cleveland (12/26), snapped on three punts, both extra point attempts and two field goal attempts after significantly injuring his knee in the second quarter.

COLLEGE:

- Played 38 games in three seasons as the primary long snapper at Tennessee
- As a senior (2009), handled deep snapper duties on punts, extra points and field goals, the third consecutive year in which he served that role.
 Often led the charge down field on punts and finished the season with three tackles.
- As a junior (2008), saw action in 12 games. Served as Tennessee's deep snapper for all punts and placements for the second year in a row. Contributed four tackles on special teams, tying for seventh in that category.
- As a sophomore (2007), saw action as the deep snapper in all 14 games and helped placekicker Daniel Lincoln to All-America status and consensus Freshman All-SEC honors.
- In 2006, was a squad member.
- As a true freshman (2005), redshirted.

• Graduated with a degree in accounting from Tennessee.

PERSONAL:

- Attended Evangelical Christian (Memphis, Tenn.) High School, helping guide the Eagles to a state championship appearance as a senior and the semifinal game as a junior.
- As a senior, played center and long snapper earning All-State honorable mention and the Memphis Commercial Appeal Best of Preps Award.
- Began his role as the deep snapper during his junior season of high school
- Played on the defensive and offensive lines as freshman and sophomore.
- Follow Cox on Twitter and Instagram at @morgancox46.
- Born Morgan Cox on April 26, 1986 in Collierville, Tenn.

MORGAN COX'S NFL STATISTICS


REGU	LAR SEASON				
				SpT	
Year	Team	GP	GS	Tackles	
2010	Baltimore	15	0	1	
2011	Baltimore	16	0	0	
2012	Baltimore	16	0	2	
2013	Baltimore	16	0	2	
2014	Baltimore	7	0	0	
2015	Baltimore	16	0	0	
2016	Baltimore	16	0	2	
2017	Baltimore	16	0	1	
2018	Baltimore	16	0	1	
2019	Baltimore	16	0	0	
2020	Baltimore	15	0	2	
2021	Tennessee	14	0	1	
NFL T	otals	179	0	12	

PLAYOFFS

				Spi	
Year	Team	GP	GS	Tackles	
2011	Baltimore	2	0	0	
2012	Baltimore	4	0	0	
2018	Baltimore	1	0	0	
2019	Baltimore	1	0	0	
2020	Baltimore	2	0	0	
NFI T	otals	10	0	0	

Additional Statistics

Fumble Recovery - 1 (2013)



29 CRUIKSHANK

DEFENSIVE BACK • 6'1" • 209 LBS • COLLEGE: ARIZONA

ACQUIRED: 5TH ROUND - 2018 • NFL EXPERIENCE (NFL/TITANS): 4/4

HOMETOWN: CHINO HILLS, CALIF.

GAMES PLAYED/GAMES STARTED: 41/4 (PLAYOFFS: 3/0)

PRO: The Titans traded up to select Dane Cruikshank with the 152nd overall pick in the fifth round of the 2018 NFL Draft. The 6-foot-1 inch, 209-pound defender possesses above average size and speed for a defensive back, and was coveted for his versatility, having played safety, and both inside and outside cornerback at Arizona. Cruikshank established himself as a core special teams contributor in Tennessee after notching 18 special teams stops in his first two seasons, including a career-high 10 in 2019, blocking one extra point and one field goal, and catching a touchdown pass on a fake punt from 2018-19.

CAREER HIGHLIGHTS:

- From 2018-19, Cruikshank's 18 total special teams tackles ranked second on the squad.
- In 2019, Cruikshank totaled a career-high 10 special teams tackles, which ranked second on the team, and blocked one extra point and one field goal.
- In 2018, scored his first career touchdown with a 66-yard reception on a fake punt against Houston (9/16) and was named AFC Special Teams Player of the Week.

TITANS TIDBITS:

- Cruikshank credits his grandparents and his mother for his success in life. "My grandparents have provided for their whole family, and they've helped everyone in the family be successful at whatever they choose to do. My mom, (Beverley Jackson, a hair stylist) she's been able to raise her kids by working hard and never taking days off. She loves us and gives us everything we need."
- Growing up a Southern California fan, his most memorable college football moment was playing the Trojans in the Coliseum. Cruikshank posted 10 tackles and one interception in the contest.
- Cruikshank's nickname is 'Smoove.' He wore jersey No. 2 in high school, earning the nickname '2 Smoove,' which was then shortened to Smoove.
- He lists owning his own business as a goal on his bucket list. He would one day like to open his own training facility.

CAREER TRANSACTIONS:

 The Chino Hills, Calif., native was selected by the Titans in the fifth round (152nd overall) of the 2018 NFL Draft.

SEASON RECAPS:

2021 (11/4): Has tied for the team lead in tackles once in 2021 (vs. KC). Has tied for the team lead in special teams tackles twice in 2021 (at NYJ, vs. JAX). Placed on injured reserve on Nov. 13. Activated from injured reserve designated to return on Dec. 11. Made his first career start at safety against Indianapolis (9/26/21).

- Against Arizona (9/12), saw action as a reserve at safety and on special teams.
- At Seattle (9/19), saw significant action as a reserve at safety and posted three tackles.
- Against Indianapolis (9/26), made his first career start at safety and tallied a then career-best six tackles, a quarterback pressure and a pass defensed. Defended a pass intended for Zach Pascal at the goalline in the third quarter.
- At N.Y. Jets (10/3), started at safety and notched four tackles. Collected a tackle and a forced fumble on special teams coverage units. Forced a Ty Johnson fumble on a kickoff return in the fourth quarter but the loose ball was recovered by the Jets.
- At Jacksonville (10/10), started at safety and compiled a then career-high seven tackles.

- Against Buffalo (10/18), played as a reserve on special teams and at defensive back.
- Against Kansas City (10/24), started at safety and tied for the team lead with a career-best eight tackles.
- At Indianapolis (10/31), saw action as a reserve at safety and posted two tackles. Combined with Chris Jackson to stuff Michael Pittman Jr. for a two-yard loss on a short pass in the fourth quarter.
- At L.A. Rams (11/7), notched a special teams tackle on coverage units. Helped pin the Rams' deep in their own territory by downing a Brett Kern 57-yard punt at the four-yard line.
- Against Jacksonville (12/12), tied for the team lead with a special teams tackle on coverage units. Saw limited snaps at safety late in the shutout victory.
- At Pittsburgh (12/19), notched a special teams tackle on coverage units.

2020 (2/0): Played in two games as a reserve and posted his first career interception and a special teams tackle. Was inactive for one contest. Placed on injured reserve on Sept. 6, where he spent the first five games of the regular season. Activated from injured reserve designated for return on Oct. 24. Placed on season-ending injured reserve on Nov. 11, missing the final eight regular season games and the postseason contest. Collected his first career interception against Pittsburgh (10/25/20).

- Against Pittsburgh (10/25), returned to the lineup as a reserve on special teams. Saw limited snaps at safety and collected his first career interception. Registered his first career interception when Ben Roethlisberger attempted a deep pass into the end zone just before halftime.
- Against Chicago (11/8), played as a reserve on special teams and notched a stop on coverage units before leaving the game in the second quarter with an injury.

2019 (16/0, 3/0): Saw action as a reserve in all 16 games and ranked second on the team with a career-best 10 special teams tackles to go along with a blocked extra point and a blocked field goal. Saw action as a reserve in all three postseason contests and notched a pass defensed on defense. Tied for the team lead in special teams tackles four times in 2019 (vs. IND, vs. BUF, at CAR, at OAK).

- Against Indianapolis (9/15), tied for the team lead with two special teams tackles on coverage units.
- At Carolina (11/3), saw action as a reserve on special teams and tied for the team lead with two tackles on coverage units. Kept it a two-possession game by blocking an extra point early in the fourth quarter.
- Against Jacksonville (11/24), saw action as a reserve on special teams and notched two tackles on coverage units.
- At Indianapolis (12/1), played as a reserve on special teams and blocked a field goal. Shot through the line and blocked an Adam Vinatieri 46-yard field goal with the ball being scooped up by Tye Smith and returned 63 yards for a touchdown to give the Titans a 24-17 lead late in the fourth quarter.
- At Oakland (12/8), played as a reserve on special teams and tied for the team lead with a special teams tackle on coverage units.
- At New England (1/4), played as a reserve on special teams in his first career postseason game.
- At Baltimore (1/11), saw action as a reserve defensive back and recorded a pass defensed. Halted a potential Ravens' scoring drive by breaking up a fourth-and-five pass intended for Mark Andrews late in the fourth quarter.
- At Kansas City (1/19), played as a reserve on special teams and as an extra defensive back in the dime package.

2018 (12/0): Played in 12 games as a reserve in his rookie campaign and

ranked fourth on the squad with eight special teams tackles. Collected a 66-yard touchdown reception on a fake punt and a 39-yard kickoff return on a reverse. Registered two tackles on defense. Was inactive for four games. Led or tied for the team lead in special teams tackles four times in 2018 (vs. HOU, at BUF, at LAC, vs. IND). Led the team in receiving yards once in 2018 (vs. HOU). Saw action in his first career NFL game at Miami (9/9/18). Named AFC Special Teams Player of the Week after leading the team with two special teams tackles and notching a 66-yard touchdown reception on a fake punt against Houston (9/16/18).

- At Miami (9/9), made his NFL debut as a reserve on special teams and notched a stop on coverage units.
- Against Houston (9/16), named AFC Special Teams Player of the Week after leading the team with two special teams tackles and notching a touchdown on a fake punt. Gave the Titans a 7-0 lead with a 66-yard touchdown reception from Kevin Byard on a fake punt early in the first quarter. Cruikshank became the first primarily defensive player in team annals to record a touchdown reception.
- At Jacksonville (9/23), saw action as a reserve on special teams. Snuffed out a fake punt and slowed down Corey Grant allowing LeShaun Sims to make the tackle short of the first down in the first quarter.
- Against Baltimore (10/14), played as a reserve at safety and amassed two tackles. Stuffed Nick Boyle for a one-yard loss on a short pass in the fourth quarter.
- At Los Angeles Chargers in London (10/21), led the team with two special teams tackles on coverage units.
- Against Indianapolis (12/30), played as a reserve on special teams and tied for the team lead with a tackle on coverage units. Returned the opening kickoff 39 yards after taking a reverse from Darius Jennings.

COLLEGE:

- During a two-year career at Arizona, he started all 25 games at 'spur' safety and cornerback. Cruikshank recorded 135 tackles, 1.5 sacks, seven tackles for loss, 17 passes defensed, one forced fumble and intercepted five passes for 68 yards.
- Prior to Arizona, he played two seasons at Citrus College.
- As a senior (2017), started all 13 games after switching to spur safety from cornerback. Ranked fifth on the team with 75 tackles. Also posted 1.5 sacks, 5.5 tackles for loss, eight passes defensed, one forced fumble and three interceptions for 65 yards as a Wildcat. Voted as a team captain by his teammates.
- As a redshirt junior (2016), started all 13 games at cornerback in his first

season at Arizona and finished fourth on the team in tackles with 60. Tied for the team lead with a pair of interceptions. Also tallied 1.5 tackles for loss and nine passes defensed.

- As a junior (2015), redshirted after transferring to Arizona.
- As a sophomore (2014), saw action in 10 games as an Owl and notched 45 tackles, a tackle for loss, four passes defensed and one interception for 29 yards. Named first-team all-state.
- As a freshman (2013), appeared in all 11 games for Citrus College and posted five tackles and one forced fumble. Caught four passes for 147 yards and one touchdown, and added five kick returns for 103 yards.
- Graduated in May 2017 from Arizona with a degree in general studies.

- Attended Ayala (Chino Hills, Calif.), High School where he played cornerback, safety, wide receiver, running back and return specialist.
- · Also ran track as a high school athlete.
- List of favorites: (TV show) "Power"; (movies) "Friday," "Black Panther" and "Avengers: Infinity War"; (musician or band) Meek Mill, Drake, Migos and YoungBoy; (food) seafood; (childhood sports team) Los Angeles Lakers; and (guilty pleasure) peach cobbler or sour candy.
- He has three siblings, two older sisters and one younger brother.
- Follow Cruikshank on Twitter and Instagram at @Dane2Smoove.
- Born Dane Ashton Cruikshank on April 27, 1995 in Los Angeles, Calif.

									D	A۱	ΙE	C	Rl	JII	(5	H	AN	K'S	GAN	ΛE	-B	Y- (GA	M	Ε											
2018 Tei	nnessee	Titans	5															1 2020 Te	nnessee '	Titan	s															
Date	Орр	W/L	P/S	Tot S	olo A	sst	Sk	- Yds	QBP	TFL	Int-	Yds -	TD I	D F	FR	- Yds	SpT	Date	Орр			Tot S	Solo A	sst	Sk	- Yds	QBP	TFL	Int-	Yds -	TD	PD	FF F	R - Y	ds Sr	Т
Sept 9	@ Mia	L	р	0	0	0	0.0	0.0	0	0	0	0	0	0 (0	0	1	Sept 14		W	IR															
Sept 16	Hou	W	p	0	0	0	0.0	0.0	0	0	0	0	0	0 (0	0	2	Sept 20	Jax	W	IR															
Sept 23	@ Jax	W	p	0	0	0	0.0	0.0	0	0	0	0	0	0 (0	0	Sept 27	@ Min	W	IR															
Sept 30	Phi	W	p	0	0	0	0.0	0.0	0	0	0	0	0	0 (0	0	0	Oct 13	Buf	W	IR															
Oct 7	@ Buf	L	p	0	0	0	0.0	0.0	0	0	0	0	0	0 (0	1	Oct 18	Hou	W	IR															
Oct 14	Bal	L	p	2	2	0	0.0	0.0	0	0	0	0	0	0 (0	0	Oct 25	Pit	L	p	0	0	0	0.0	0.0	0	0	1	13	0	1	0	0	0	0
Oct 21	@ LAC		p	0	0	0	0.0	0.0	0	0	0	0	0	0 (0	2	Nov 1	@ Cin	L	IA															
Nov 5	@ Dal	W	р	0	0	0	0.0	0.0	0	0	0	0	0	0 (0	0	0	Nov 8	Chi	W	p	0	0	0	0.0	0.0	0	0	0	0	0	0	0	0	0	1
Nov 11	NE	W	IA	_		_				_	_	_	_	_		_		Nov 12	Ind					Р	laced	on injur	ed rese	rve or	Nov.	11, 2	020					
Nov 18	@ Ind	L	р	0	0	0	0.0	0.0	0	0	0	0	0	0 (0	0	0	Nov 22	@ Bal																	
Nov 26	@ Hou		IA															Nov 29	@ Ind																	
Dec 2	NYJ	W	IA															Dec 6	Cle																	
Dec 6	Jax	W	IA			_							^					Dec 13	@ Jax																	
Dec 16	@ NYG		p	0	0	0	0.0	0.0	0	0	0	0	0	0 (0	1	Dec 20	Det																	
Dec 22	Was	W	p	0	0	0	0.0	0.0	0	0	0	0	0	0 (0	0	Dec 27	@ GB																	
Dec 30 Totals	Ind		p 12/0	0 2	0 2	0	0.0	0.0	0	0	0	0	0	0 (_	0	1	Jan 3	@ Hou		0/0	•	•	•		• • •	•	•	_	40	•	_	•	•	•	_
Totals		9-7	12/0	2	2	U	0.0	0.0	U	U	U	U	U	0 (U	U	0	Totals		6-2	2/0	0	0	0	0.0	0.0	0	0	1	13	0	1	0	0	0	1
2010 To	nnessee	Titano																2024 T	nnessee '	Titon	•															
Date	Opp		P/S	Tot S	olo A	sst	Sk	- Yds	ORP	TFL	Int-	Yds -	TD I	D F	FR	- Yds	SnT	Date	Opp		. P/S	Tot S	Solo A	eet	Sk	- Yds	ORP	TFL	Int -	Vde .	.TD	חם	EE E	D . V	ds Sr	т
Sept 8	@ Cle	W	D	0	0	0	0.0	0.0	0	0	0	0	0	0 (0	0	Sept 12		1	n	0	0	()	0.0	0.0	0	0	0	0	0	0	0	0	0	0
Sept 15	Ind	Ĺ	D	0	0	0	0.0	0.0	0	0	0	0	0	0 () ()	0	2	Sept 19		W	n	3	2	1	0.0	0.0	0	0	n	0	n	n	n	0	0	0
Sept 19	@ Jax	Ĺ	D	0	0	0	0.0	0.0	0	0	0	0	0	0 () ()	0	0	Sept 26	Ind	W	S	6	4	2	0.0	0.0	1	0	0	0	0	1	0	0	0	0
Sept 29	@ Atl	W	p	0	0	0	0.0	0.0	0	0	0	0	0	0 (0	0	0	Oct 3	@ NYJ	L	S	4	3	1	0.0	0.0	0	0	0	0	0	0	0	0	0	1
Oct 6	Buf	L	p	0	0	0	0.0	0.0	0	0	0	0	0	0 () 0	0	1	Oct 10	@ Jax	W	S	7	6	1	0.0	0.0	0	0	0	0	0	0	0	0	0	0
Oct 13	@ Den	L	p	0	0	0	0.0	0.0	0	0	0	0	0	0 (0	0	1	Oct 18	Buf	W	D	0	0	0	0.0	0.0	0	0	0	0	0	0	0	0	0	0
Oct 20	LAC	W	p	0	0	0	0.0	0.0	0	0	0	0	0	0 (0	0	0	Oct 24	KC	W	Ś	8	7	1	0.0	0.0	0	0	0	0	0	0	0	0	0	0
Oct 27	TB	W	p	0	0	0	0.0	0.0	0	0	0	0	0	0 (0	0	0	Oct 31	@ Ind	W	D	2	1	1	0.0	0.0	0	0	0	0	0	0	0	0	0	0
Nov 3	@ Car	L	p	0	0	0	0.0	0.0	0	0	0	0	0	0 (0	0	2	Nov 7	@ LAR	W	p	0	0	0	0.0	0.0	0	0	0	0	0	0	0	0	0	1
Nov 10	KC	W	p	0	0	0	0.0	0.0	0	0	0	0	0	0 (0	0	0	Nov 14	NO	W	ΙŔ															
Nov 24	Jax	W	p	0	0	0	0.0	0.0	0	0	0	0	0	0 (0	0	2	Nov 21	Hou	L	IR															
Dec 1	@ Ind	W	p	0	0	0	0.0	0.0	0	0	0	0	0	0 (0	0	0	Nov 28	@ NE	L	IR															
Dog 0	@ Oak	W	p	0	0	0	0.0	0.0	0	0	0	0	0	0 (0	0	1	Dec 12	Jax	W	р	0	0	0	0.0	0.0	0	0	0	0	0	0	0	0	0	1
Dec 8			p	0	0	0	0.0	0.0	0	0	0	0	0	0 (0	0	0	Dec 19	@ Pit	L	р	0	0	0	0.0	0.0	0	0	0	0	0	0	0	0	0	1
Dec 8 Dec 15	Hou	L			^	0	0.0	0.0	0	0	0	0	0	0 (0	0	1	Dec 23	SF																	
Dec 15 Dec 22	NO	Ĺ	p	0	0	U					^	0	0	0 (0 (0	0	Jan 2	Mia																	
Dec 15 Dec 22 Dec 29		L W	р	0	0	0	0.0	0.0	0	0	0	•	-					Jan 9	@ Hou																	
Dec 15 Dec 22 Dec 29 Totals	NO	L W	۲		-	-		0.0	0 0	0 0	0	0	0	0 (0	0	10	000	⊛ Hou																	
Dec 15 Dec 22 Dec 29 Totals Playoffs	NO @ Hou	U 9-7	p 16/0	0	0	0	0.0	0.0	0		_	•	0	0 (0	·		Totals	@ 110u	9-5	11/4	30	23	7	0.0	0.0	1	0	0	0	0	1	0	0	0	4
Dec 15 Dec 22 Dec 29 Totals Playoffs Jan 4	NO @ Hou @ NE	9-7 W	р 16/0 р	0 0	0 0	0 0	0.0 0.0	0.0	0	0 0	0	0	0	0 () 0	0	0		@ 110u	9-5	11/4	30	23	7	0.0	0.0	1	0	0	0	0	1	0	0	0	4
Dec 15 Dec 22 Dec 29 Totals Playoffs Jan 4 Jan 11	NO @ Hou @ NE @ Bal	9-7 W	р 16/0 р	0 0 0 0	0 0 0	0 0 0 0	0.0 0.0 0.0 0.0	0.0 0.0 0.0	0 0 0	0 0 0	0 0	0 0	0	0 (0 0	0	0		@ 110u	9-5	11/4	30	23	7	0.0	0.0	1	0	0	0	0	1	0	0	0	4
Dec 15 Dec 22 Dec 29 Totals Playoffs Jan 4 Jan 11 Jan 19	NO @ Hou @ NE	9-7 W W W L	p 16/0 p p	0 0 0 0	0 0 0 0 0	0 0 0 0 0	0.0 0.0 0.0 0.0 0.0 0.0	0.0 0.0 0.0 0.0	0 0 0	0 0 0	0 0 0 0	0 0 0 0	0 0 0	0 (0 0 0	0 0 0	0 0 0		@ 110u	9-5	11/4	30	23	7	0.0	0.0	1	0	0	0	0	1	0	0	0	4
Dec 15 Dec 22 Dec 29 Totals Playoffs Jan 4 Jan 11	NO @ Hou @ NE @ Bal	9-7 W W W L	р 16/0 р	0 0 0 0	0 0 0	0 0 0 0	0.0 0.0 0.0 0.0	0.0 0.0 0.0	0 0 0	0 0 0	0 0	0 0	0	0 (0 0 0	0	0		e riou	9-5	11/4	30	23	7	0.0	0.0	1	0	0	0	0	1	0	0	0	4
Dec 15 Dec 22 Dec 29 Totals Playoffs Jan 4 Jan 11 Jan 19	NO @ Hou @ NE @ Bal	9-7 W W W L	p 16/0 p p	0 0 0 0	0 0 0 0 0	0 0 0 0 0	0.0 0.0 0.0 0.0 0.0 0.0	0.0 0.0 0.0 0.0	0 0 0	0 0 0	0 0 0 0	0 0 0 0	0 0 0	0 (0 0 0	0 0 0	0 0 0		· FIOU	9-5	11/4	30	23	7	0.0	0.0	1	0	0	0	0	1	0	0	0	4

				D	ANE	CRU	IKS	HAN	lK'S	NFL	.ST	ATIS	TIC	S					
REGU	LAR SEASON	I		TAC	KLES						INT	ERCE	PTIOI	NS		FUN	IBLE:	S	
Year	Team	GP	GS	Tot	Solo	Asst	Sk	Yds	QBP	TFL	No	Yds	Lg	TD	PD	FF	FR	Yds	SpT
2018	Tennessee	12	0	2	2	0	0.0	0.0	0	0	0	0	Ō	0	0	0	0	0	8
2019	Tennessee	16	0	0	0	0	0.0	0.0	0	0	0	0	0	0	0	0	0	0	10
2020	Tennessee	2	0	0	0	0	0.0	0.0	0	0	1	13	13	0	1	0	0	0	1
2021	Tennessee	11	4	30	23	7	0.0	0.0	1	0	0	0	0	0	1	0	0	0	4
NFL T	otals	41	4	32	25	7	0.0	0.0	1	0	1	13	13	0	2	0	0	0	23
2020 Tennessee 2 0 0 0 0 0.0 0.0 0 0 1 13 13 0 1 0																			
Year	Team	GP	GS	Tot	Solo	Asst	Sk	Yds	QBP	TFL	No	Yds	Lg	TD	PD	FF	FR	Yds	SpT
2019	Tennessee	3	0	0	0	0	0.0	0.0	0	0	0	0	Ō	0	1	0	0	0	0
NFL T	otals	3	0	0	0	0	0.0	0.0	0	0	0	0	0	0	1	0	0	0	0

Single-Game Highs

Tackles - 8 vs. Kansas City (10/24/21)

Interceptions - 1 vs. Pittsburgh (10/25/20)

Special Teams Tackles - 2 (Five times, last vs. Jacksonville, 11/24/19)

Playoff Single-Game Highs

Passes Defensed - 1 at Baltimore (1/11/20)

Additional Statistics

Receptions - 1 for 66 yards and a touchdown vs. Houston (9/16/18)

Kickoff Returns - 1 for 39 yards vs. Indianapolis (12/30/18)

Blocked Extra Point - 1 at Carolina (11/3/19)

Blocked Field Goal - 1 at Indianapolis (12/1/19)

Special Teams Forced Fumble - 1 at N.Y. Jets (10/3/21)



CUNNINGHAM

LINEBACKER • 6'3" • 238 LBS • COLLEGE: VANDERBILT

ACQUIRED: WAIVERS (HOU) - 2021 • NFL EXPERIENCE (NFL/TITANS): 5/1

HOMETOWN: PINSON, ALA.

GAMES PLAYED/GAMES STARTED: 73/67 (PLAYOFFS: 3/3)

PRO: The Titans claimed Zach Cunningham off waivers in early December 2021 to provide experience and depth in the linebacker corps. The 6-foot-3-inch, 238-pound defender possesses tremendous instincts and speed for the position and led the NFL in tackles in 2020. The Vanderbilt product entered the NFL as a second-round pick of the Houston Texans and spent his first four and a half seasons with the club. He was coached by Titans head coach Mike Vrabel and Titans defensive coordinator Shane Bowen as a rookie in 2017.

CAREER HIGHLIGHTS:

- In 2020, Cunningham led the NFL with 163 total tackles. He tied Ray Lewis (2003) and Darius Leonard (2018) for the 10th-most tackles in a single season since 2000.
- In 2019, Cunningham led the AFC with 137 total tackles, including seven tackles for loss, two sacks, three quarterback hits, two passes defensed and two fumble recoveries.
- In 2017, Cunningham finished tied for second among all NFL rookies with 87 total tackles.

TITANS TIDBITS:

• Cunningham became Vanderbilt's first unanimous All-American with a stellar junior campaign in 2016.

CAREER TRANSACTIONS:

- The Pinson, Ala., native was selected by the Houston Texans in the second round (57th overall) of the 2017 NFL Draft.
- Waived by the Texans on Dec. 8, 2021.
- · Claimed by the Titans off waivers from the Texans on Dec. 9, 2021.

SEASON RECAPS:

2021 (10/7 - Houston; 1/1 - Tennessee): Has led the Titans in tackles once in 2021 (at PIT). Played in 10 games with seven starts for the Texans and compiled 67 tackles, including four stops for loss, three passes defensed and a forced fumble. Was inactive for one contest and missed another game on the reserve/COVID-19 list.

- Against Carolina (9/23), registered a team-best 14 tackles.
- At Tennessee (11/21), posted 11 tackles, including a stop for loss, a forced fumble and a pass defensed.
- Against Jacksonville (12/12), was inactive.
- At Pittsburgh (12/19), made his Titans debut as a starter at linebacker and led the team with six tackles. Stuffed Najee Harris for no gain on a rush off right tackle in the second quarter.

2020 (16/16 - Houston): Started all 16 games and led the NFL with 163 total tackles, while also notching a single-season career high with three sacks.

- Against Baltimore (9/20), recorded a team-high 15 total tackles and logged a sack, a tackle for loss and a quarterback hit. Became the fourth player in franchise history with at least 15 total tackles and a sack in a game.
- Against Minnesota (10/4), tied for the team lead with 10 total tackles, recording consecutive games with at least 10 total tackles for the seventh time in his career.
- Against Jacksonville (10/11), posted 10 total tackles, two tackles for loss, a sack and a quarterback hit. Became just the sixth player in the NFL since 2010 with at least 50 total tackles and two sacks in the first five games of a season
- At Jacksonville (11/8), tallied seven total tackles, a pass defensed and a

sack, which set a single season career high (three).

- Against New England (11/22), tied for the team lead with nine total tackles and a quarterback hit, becoming the fourth player in franchise history with at least 100 total tackles in three consecutive seasons.
- Against Tennessee (1/3), joined J.J. Watt (Week 15 of 2012) as the only players in Texans history with at least 10 total tackles, a tackle for loss and a forced fumble in a single game.

2019 (16/16, 2/2 - Houston): Started in all 16 regular season games and finished the season with 137 total tackles, including seven tackles for loss, two sacks, three quarterback hits, two passes defensed, two fumble recoveries and five special teams tackles. His 137 tackles led the AFC and ranked seventh in the NFL. Was the only player in the NFL in 2019 to record over 100 tackles on defense and at least five tackles on special teams. Started both postseason contests and tallied 16 tackles, including two stops for loss and two passes defensed.

- Against Jacksonville (9/15), led the team with 10 total tackles. Sacked Gardner Minshew II for a loss of eight yards.
- Against Carolina (9/29), led the team with 14 total tackles and added a tackle for loss. His 14 tackles were the most by a Texan since Benardrick McKinney recorded 15 in Week 3 of 2016.
- Against Indianapolis (11/21), led the team with a single-game career-high 16 total tackles, which ties for the fourth-most total tackles recorded in a game in Texans history.
- Against New England (12/1), tied for the team lead with seven tackles and added a half sack and a quarterback hit.
- Against Denver (12/8), led the team with 16 total tackles and added two tackles for loss and a special teams tackle.
- At Tennessee (12/15), led the team with 14 total tackles, including a half sack and a quarterback hit. Registered his fourth game with at least 14 tackles in 2019, which set a single-season franchise record and tied DeMeco Ryans (four) for the most such games in a career in franchise history.
- Against Buffalo (1/4), finished second on the team with nine total tackles, a tackle for loss and a pass defensed in the wild card round win. Became the third player in Texans history to record at least five total tackles, a tackle for loss and a pass defensed in a postseason game, joining Johnathan Joseph (2011) and J.J. Watt (2012).
- At Kansas City (1/12), led the team with seven total tackles and had a quarterback hit, a tackle for loss and a pass defensed in the divisional round.

2018 (14/14, 1/1 - Houston): Started 14 games at linebacker and tied for the team lead with a then career-high 105 total tackles. Added five passes defensed, an interception returned for a touchdown, three tackles for loss, two forced fumbles and a fumble recovery. Was inactive for two contests. Started his first career postseason contest and registered seven tackles with a pass defensed.

- At New England (9/9), finished tied for second on the team with seven total tackles and a pass defensed.
- At Indianapolis (9/30), recorded seven total tackles, a stop for loss and two passes defensed. Passed Dunta Robinson (105) for the fourth-most total tackles by a player through his first 20 career games in franchise history.
- Against Buffalo (10/14), tallied a then career-high 13 total tackles. Ranked fifth in franchise history for the most total tackles (50) through a player's first six games of a season.
- At Jacksonville (10/21), led the team with 10 total tackles and a forced fumble. Became the first Texans player to record three consecutive games

with at least 10 total tackles since DeMeco Ryans and Bernard Pollard in 2010 season.

- Against Cleveland (12/2), notched two total tackles and his first career interception that he returned 38 yards for a touchdown.
- At Philadelphia (12/23), recorded 12 total tackles and a forced fumble.
 Joined Kiko Alonso and Bobby Wagner as the only players in the NFL to record multiple games with at least 10 total tackles and a forced fumble in 2018
- Against Indianapolis (1/5), posted seven total tackles, a quarterback hit, a pass defensed and a special teams tackle in his postseason debut in the wild card round.

2017 (16/13 - Houston): Saw action in all 16 games with 13 starts as a rookie and finished second on the team with 82 total tackles, to go along with six passes defensed, five tackles for loss, two quarterback hits, 1.5 sacks and a forced fumble. Finished tied for second among all NFL rookies in total tackles and fourth in franchise history among rookies. Became the first player in franchise history to record 80 total tackles and eight special teams tackles in a single season.

- Against Jacksonville (9/10), recorded four defensive tackles, a pass defensed and a special teams stop in his NFL debut.
- At Cincinnati (9/14), made his first career start at linebacker and recorded four solo stops.
- Against Kansas City (10/8), made nine combined tackles and added his first career forced fumble.
- At Tennessee (12/3), notched four total tackles while producing his first career quarterback hit, first two tackles for loss and first career sack.
- Against San Francisco (12/10), posted nine tackles, including a stop for loss and a sack in consecutive weeks for the first time in his career.
- Against Pittsburgh (12/25), notched 10 total tackles, while recording a career-high three passes defensed.

COLLEGE:

- Played three seasons (2014-16) at Vanderbilt after redshirting the 2013 campaign. Finished his Commodores career ranked third in program history with 39.5 tackles for loss and notched 295 career tackles.
- Earned coaches first-team All-SEC honors (2015-16) and was named an Associated Press First-Team All-SEC selection (2015-16).
- As a junior (2016), swept first-team All-America honors from every prestigious outlet, including Associated Press, Football Writers of America (FWAA), Walter Camp Foundation, American Football Coaches Association (AFCA), ESPN, Sports Illustrated, CBS Sports, The Sporting News and USA Today. Became just the third player in Vanderbilt history to earn first-team All-America honors from the Walter Camp Foundation. Finished the regular season leading the SEC with 125 total tackles (9.6 per game), ranking sixth nationally in 2016.
- As a sophomore (2015), played in all 12 games and earning nine starts at inside linebacker and ranked among the league leaders in numerous statistical categories, including tackles for loss, solo tackles, total tackles, forced fumbles and fumble recoveries.
- As a redshirt freshman (2014), compiled 67 total tackles, 1.5 sacks, 6.5 tackles for loss and a forced fumble.
- As a true freshman (2013), redshirted participating as a scout team linebacker.
- · Majored in economics at Vanderbilt.

- Attended Pinson (Ala.) Valley High School where he was a senior captain and three-year starter at linebacker for the Indians. Amassed 448 total tackles during his three-year varsity career.
- Concluded his prep career by receiving Alabama 5A Lineman of the Year and Birmingham News' Lineman of the Year honors after 2012 campaign.
- As a senior (2012), earned first-team all-state honors after leading PVHS to an 8-4 record and the second round of the 5A playoffs. Contributed 194 total tackles, including 41 tackles for loss and 12 sacks along with four blocked punts during the season.
- Participated in postseason Semper Fidelis All-American Bowl.
- As junior (2011), earned all-state recognition after registering 152 tackles.
- Son of Fred and Sophie Cunningham. Has four brothers: Frederick, Ethan, Nathan and Zapheth; and two sisters, Gabriel and Danica.
- Enjoys playing the guitar.
- Follow Cunningham on Twitter and Instagram at @ZCunningham_LB.
- Born Zachary Daniel Cunningham on Dec. 12, 1994 in Pinson, Ala.

ZACH CUNNINGHA	M'S GAME-BY-GAME
2017 Houston Texans	2020 Houston Texans
Date Opp W/L P/S Tot Solo Asst Sk - Yds QBP TFL Int-Yds -TD PD FF FR-Yds SPT	Date Opp W/L P/S Tot Solo Asst Sk - Yds QBP TFL Int-Yds -TD PD FF FR-Yds SpT
Totals 4-12 16/13 82 45 37 1.5 7.5 2 5 0 0 0 6 1 0 0 8	Totals 4-12 16/16 163 105 58 3.0 16.0 4 7 0 0 0 2 1 0 0 1
Date Opp W/L P/S Tot Solo Asst Sk - Yds QBP TFL Int - Yds - TD PD FF FR - Yds SpT Sept 9 @ NE L S 7 3 4 0.0 0.0 0 0 0 0 0 0 0	Date Opp W/L P/S Tot Solo Asst Sk - Yds QBP TFL Int- Yds - TD PD FF FR- Yds SpT
Date Opp W/L P/S Tot Solo Asst Sk - Yds QBP TFL Int- Yds - TD PD FF FR - Yds SpT	

				Z/	ACH	CUN	NIN	GHA	\M'S	NFL	L ST	ATIS	TIC	S					
REGU	LAR SEASON	l		TAC	KLES						INT	ERCE	PTIO	NS		FUN	/IBLE	S	
Year	Team	GP	GS	Tot	Solo	Asst	Sk	Yds	QBP	TFL	No	Yds	Lg	TD	PD	FF	FR	Yds	SpT
2017	Houston	16	13	82	45	37	1.5	7.5	2	5	0	0	0	0	6	1	0	0	8
2018	Houston	14	14	105	73	32	0.0	0.0	2	3	1	38	38t	1	5	2	1	0	2
2019	Houston	16	16	137	95	42	2.0	11.0	3	7	0	0	0	0	2	0	2	24	5
2020	Houston	16	16	163	105	58	3.0	16.0	4	7	0	0	0	0	2	1	0	0	1
2021	Houston	10	7	67	32	35	0.0	0.0	1	4	0	0	0	0	3	1	0	0	0
2021	Tennessee	1	1	6	4	2	0.0	0.0	0	0	0	0	0	0	0	0	0	0	0
NFL T	otals	73	67	560	354	206	6.5	34.5	12	26	1	38	38t	1	18	5	3	24	16
PLAY	OFFS			TAC	CKLES	;					INT	ERCE	PTIO	NS		FUN	/IBLE	S	
Year	Team	GP	GS	Tot	Solo	Asst	Sk	Yds	QBP	TFL	No	Yds	Lg	TD	PD	FF	FR	Yds	SpT
2018	Houston	1	1	7	5	2	0.0	0.0	1	0	0	0	0	0	1	0	0	0	1

0.0

8 0.0

0.0

0.0

Single-Game Highs

Houston

2019

NFL Totals

Tackles - 16 (Twice, last vs. Denver 12/8/19)

Sacks - 1 (Five times, last at Jacksonville 11/8/20)

Interceptions - 1 vs. Cleveland (12/2/18)

Passes Defensed - 3 vs. Pittsburgh (12/25/17)

Forced Fumble - 1 (Five times, last at Tennessee 11/21/21)

Fumble Recovery - 1 (Three times, last at Jacksonville 11/3/19)

16

23

10

Special Teams Tackles - 2 at Cincinnati (9/14/17)


Playoff Single-Game Highs

Tackles - 9 vs. Buffalo (1/4/20)

Passes Defensed - 1 (Three times, last at Kansas City 1/12/20) Special Teams Tackles - 1 vs. Indianapolis (1/5/19)

Additional Statistics

Touchdowns - 1 (38-yard interception return vs. Cleveland, 12/2/18)



64 DAVIS

OFFENSIVE LINEMAN • 6'3" • 316 LBS • COLLEGE: CHARLOTTE
ACQUIRED: 3RD ROUND - 2019 • NFL EXPERIENCE (NFL/TITANS): 3/3

HOMETOWN: ASHBURN, VA.

GAMES PLAYED/GAMES STARTED: 40/39 (PLAYOFFS: 4/4)

PRO: The Titans selected Nate Davis in the third round (82nd overall) of the 2019 NFL Draft. The 6-foot-3-inch, 316-pounder brings quick feet and physicality to the trenches of the offensive line. The Ashburn, Va., native started 28 consecutive regular season games at right guard from the final 12 games of his rookie campaign through the 2020 season. He also started four postseason contests in his first two seasons.

CAREER HIGHLIGHTS:

- In 2020, Davis started all 16 games at right guard as part of an offense that tied for the second-overall ranking in the NFL (396.4 yards per game), finished second in rushing (168.1), and allowed the sixth-fewest sacks (25). Davis helped pave the way for Derrick Henry to produce the NFL's eighth all-time 2,000-yard rushing season (2,027).
- As a rookie in 2019, Davis appeared in 13 games with 12 starts at right guard, assuming starting duties in Week 5. Davis also started all three playoff games.

TITANS TIDBITS:

- Growing up, Davis was 'always a pretty big kid.' He played on the offensive or defensive line during Pop Warner, and estimates that in the fourth grade he weighed around 200 pounds.
- Davis was invited to the 2019 Senior Bowl, which he credits for helping him during the draft process. He went head-to-head with defensive linemen from larger conferences, and as an athlete from a smaller conference, he credits his performance at the Senior Bowl for helping put his name into the conversation ahead of the draft.
- Davis' father purchased him a fishing rod as a child and would take him to the pond near their home in Ashburn, Va., to fish and relax.
- Davis is a car enthusiast who has a knack for identifying the year, make and model of a car. He lists his dream car as a Rolls-Royce.

CAREER TRANSACTIONS:

 The Ashburn, Va., native was selected by the Titans in the third round (82nd overall) of the 2019 NFL Draft.

SEASON RECAPS:

2021 (11/11):

- Against Arizona (9/12), started at right guard.
- At Seattle (9/19), started at right guard and helped open holes for Derrick Henry to rush for 182 yards.
- Against Indianapolis (9/26), started at right guard and blocked for Titans' rushers to gain 180 yards on the ground.
- At N.Y. Jets (10/3), started at right guard.
- At Jacksonville (10/10), started at right guard and helped block for Derrick Henry to amass 130 yards on the ground with three rushing touchdowns.
- Against Buffalo (10/18), started at right guard and was a part of an offensive front that did not allow a sack on 29 pass attempts. Helped open holes for Derrick Henry to amass 143 rushing yards and three scores on 23 carries.
- Against Kansas City (10/24), started at right guard and helped block for an offense that registered 369 total yards while only allowing one sack on 28 pass attempts.
- At Indianapolis (10/31), started at right guard and helped the offense amass 340 total yards in the victory. Left the game late in the third quarter with an injury.
- At L.A. Rams (11/7), was inactive.
- Against New Orleans (11/14), started at right guard.
- Against Houston (11/21), was inactive.

- At New England (11/28), was inactive.
- Against Jacksonville (12/12), returned to the lineup as the starter at right guard.
- At Pittsburgh (12/19), started at right guard and helped block for Titans' ball carriers to amass 201 rushing yards.

2020 (16/16, 1/1): Started all 16 games at right guard and helped Derrick Henry become the eighth player in NFL history to eclipse 2,000 rushing yards in a season. Started the postseason contest at right guard.

- At Denver (9/14), started at right guard and was a part of an offensive front that allowed the Titans to amass 377 total yards. Member of a line that allowed just one sack on 43 pass attempts.
- Against Buffalo (10/13), started at right guard and was a part of an offensive line that blocked for Titans' rushers to gain 139 yards on the ground while not allowing a sack on 28 pass attempts.
- Against Houston (10/18), started at right guard and helped the offense become the first unit in NFL history to have a passer reach 350 yards (364 by Ryan Tannehill) and a rusher reach 200 yards (212 by Derrick Henry) in a game.
- At Cincinnati (11/1), started at right guard and blocked for Titans' rushers to gain 218 yards on 29 carries.
- At Indianapolis (11/29), started at right guard and blocked for Titans' rushers to gain 229 yards on 45 carries. Member of an offensive front that allowed just one sack on 22 pass attempts.
- At Jacksonville (12/13), started at right guard and helped open holes for Titans' rushers to gain 249 yards on the ground, including a 215-yard performace by Derrick Henry.
- Against Detroit (12/20), started at right guard and helped block for Titans' ball carriers to gain 195 yards and score three touchdowns on the ground.
- At Houston (1/3), started at right guard and blocked for Derrick Henry to gain a franchise-record 250 rushing yards in the Titans' division-clinching victory and in the process become the eighth player in NFL history to eclipse 2,000 rushing yards in a season.
- Against Baltimore (1/10), started at right guard.

2019 (13/12, 3/3): Played in 13 games with 12 starts at right guard and helped Derrick Henry lead the NFL with 1,540 rushing yards. Was inactive for the first three regular season contests. Started all three postseason contests at right guard. Appeared in his first career NFL contest at Atlanta (9/29/19). Made his first career NFL start against Buffalo (10/6/19).

- At Atlanta (9/29), made his NFL debut as a reserve at right guard. Was a part of an offensive front that did not allow a sack on 27 pass attempts, while opening holes for Titans' ball carriers to gain 138 yards on the ground.
- Against Buffalo (10/6), started his first career NFL contest at right guard.
- Against Kansas City (11/10), started at right guard and helped open holes for Titans' rushers to gain 225 yards on the ground.
- Against Jacksonville (11/24), started at right guard and blocked for Titans' ball carriers to gain 219 rushing yards.
- At Indianapolis (12/1), started at right guard and helped open holes for Derrick Henry to collect 149 rushing yards on 26 carries.
- At Oakland (12/8), started at right guard and was a part of an offensive front that blocked for Titans' ball carriers to gain 161 yards on the ground, while also not allowing a sack on 27 pass attempts.
- Against Houston (12/15), started at right guard and was a member of an offensive line that opened holes for Titans' rushers to gain 163 yards on the ground.
- Against New Orleans (12/22), started at right guard and helped the Titans amass 149 rushing yards on 26 carries.
- At Houston (12/29), started at right guard and was a part of an offensive

front that blocked for Derrick Henry to amass 211 yards on the ground and become the NFL's leading rusher in 2019.

- At New England (1/4), started at right guard in his first career postseason game and was a member of an offensive front that opened holes for Derrick Henry to collect 182 yards on the ground.
- At Baltimore (1/11), started at right guard and was a part of an offensive line that blocked for Derrick Henry to collect a franchise postseason record 195 rushing yards.

COLLEGE:

- In four seasons at Charlotte (2015-18), Davis appeared in 41 career games with 37 starts. A four-year starter on the offensive line, Davis started at guard from 2015-17 before switching to right tackle for his senior season in 2018.
- As a senior (2018), appeared in eight games with seven starts at tackle.
 Blocked for the league's fifth-best rushing attack which averaged 159.9
 yards per game. Helped create lanes for running back Benny LeMay to record a 1,000-yard season. Earned First Team All-C-USA recognition by Phil Steele and Second Team All-C-USA recognition by the league's coaches. Named Charlotte's Best Offensive Player for 2018 by SB Nation.
- As a junior (2017), started all 12 games at right guard. Helped the 49ers rushing offense rank eighth in C-USA, averaging 166.2 yards per game.
 Was part of an offensive line that ranked fifth in sacks allowed with 22.
 Earned Honorable Mention All-C-USA honors.
- As a sophomore (2016), saw action in nine games with eight starts at right guard and helped the 49ers run game rank sixth in C-USA averaging 176.2 yards per game. Earned Honorable Mention All-C-USA honors.
- As a freshman (2015), appeared in all 12 games with 10 starts at right quard.
- · Redshirted in 2014.
- Majored in Africana studies and minored in American studies at Charlotte.

PERSONAL:

- Attended Stone Bridge (Va.) High School and was a first team all-state and 5A North All-Region First Team lineman. Davis was a four-year letterman in high school.
- Helped lead the Bulldogs to a Liberty District Championship as a senior in 2014.
- In 2013, he was named team MVP, captain, and first team All-Liberty conference en route to helping the Bulldogs win the Virginia AAA Div. 5 Championship.
- Has one older sister, Kimberley.
- Son of Ken and Natalie Davis.
- Follow Davis on Twitter at @Nate_Davis73.
- · Follow Davis on Instagram at @Nate.Davis64.
- List of favorites: (TV show) "Black-ish"; (movie) "The Dark Knight"; (musician) Drake; (food) chicken wings; and (dessert) ice cream.
- Born Nathaniel Matthew Eugene Davis on Sept. 23, 1996 in York, Maine.

NATE DAVIS' NFL STATISTICS

REGU	LAR SEASON			
Year	Team	GP	GS	
2019	Tennessee	13	12	
2020	Tennessee	16	16	
2021	Tennessee	11	11	_
NFL T	otals	40	39	

PLAYOFFS

Year	Team	GP	GS	
2019	Tennessee	3	3	
2020	Tennessee	1	1	
NFI T	otals	4	4	

Starts Breakdown:

2019 - RG 12 (Playoffs - RG 3); 2020 - RG 16 (Playoffs - RG 1); 2021 - RG 11

Additional Career Statistics

Misc. Tackles - 3 (2019), 1 (2021)



48 DUPREE

OUTSIDE LINEBACKER • 6'4" • 269 LBS • COLLEGE: KENTUCKY ACQUIRED: UNRESTRICTED FREE AGENT (PIT) - 2021
NFL EXPERIENCE (NFL/TITANS): 7/1 • HOMETOWN: IRWINTON, GA.
GAMES PLAYED/GAMES STARTED: 89/69 (PLAYOFFS: 6/6)

PRO: The Titans entered the 2021 NFL free agency period looking to add pass rushing talent and an edge presence from the outside linebacker spot in their 3-4 defensive alignment. The club found just that when they signed veteran Bud Dupree as an unrestricted free agent on March 19, 2021. The 6-foot-4-inch, 269-pounder arrives in Tennessee having registered 39.5 career sacks and 64 quarterback hits in six seasons (2015-20) with the Pittsburgh Steelers. The University of Kentucky product was originally drafted by the Steelers in the first round (22nd overall) of the 2015 NFL Draft

CAREER HIGHLIGHTS:

- In 2019, Dupree set a single-season career-high and ranked tied for ninth in the NFL with 11.5 sacks. He also set a single-season career-high and ranked tied for fourth in the NFL with 16 tackles for loss.
- In 2018, Dupree collected 42 tackles, 5.5 sacks, 13 quarterback hits, three passes defensed, a forced fumble and an interception returned for a touchdown
- Dupree finished his Steelers career with 39.5 sacks, which is the 10th most in franchise history.

TITANS TIDBITS:

- Dupree has a street named after him, Bud Dupree Drive, in his hometown of Toomsboro, Ga.
- Dupree wore uniform No. 2 at the University of Kentucky because: "I'm trying to be No. 1, but I am working like I am No. 2."

CAREER TRANSACTIONS:

- The Irwinton, Ga., native was selected by the Pittsburgh Steelers in the first round (22nd overall) of the 2015 NFL Draft.
- Signed by the Steelers as the franchise tag player on April 23, 2020.
- Signed by the Titans as an unrestricted free agent on March 19, 2021.

SEASON RECAPS:

2021 (8/3 - Tennessee): Ranks fourth on the team with 10 quarterback pressures. Has tied for the team lead in sacks once in 2021 (at PIT). Has tied for the team lead in passes defensed once in 2021 (vs. BUF). Placed on injured reserve on Nov. 20. Activated from injured reserve designated to return on Dec. 18.

- Against Arizona (9/12), made his Titans debut as a starter at outside linebacker. Collected a solo tackle and a quarterback pressure.
- At Seattle (9/19), started at outside linebacker and posted a tackle and two quarterback pressures.
- Against Indianapolis (9/26), dressed but did not see action.
- At N.Y. Jets (10/3), was inactive.
- At Jacksonville (10/10), was inactive.
- Against Buffalo (10/18), saw significant action as a reserve at outside linebacker and registered two tackles, a quarterback pressure and a pass defensed. Batted back a pass intended for Cole Beasley in the fourth quarter.
- Against Kansas City (10/24), played as a reserve at outside linebacker and collected a sack, a forced fumble and two quarterback pressures.
 Ended the Chiefs' first possession by dropping Patrick Mahomes for a seven-yard sack and forcing a fumble that was recovered by Kansas City on third-and-seven in the first quarter.
- At Indianapolis (10/31), saw significant action as a reserve at outside linebacker and posted two tackles and a quarterback pressure. Pressured Carson Wentz causing him to throw a pick-six to Elijah Molden late in the fourth quarter.

- At L.A. Rams (11/7), played as a reserve at outside linebacker and tallied a quarterback pressure. Ended a Rams' drive by pressuring Matthew Stafford and causing an errant throw on fourth-and-one in the fourth quarter.
- Against New Orleans (11/14), saw limited action at outside linebacker before leaving the game early in the first quarter with an injury.
- At Pittsburgh (12/19), started at outside linebacker against his former team and notched two tackles, including a sack and two quarterback pressures. Dropped Ben Roethlisberger for a nine-yard sack early in the third quarter.

2020 (11/11, 0/0 - Pittsburgh): Started 11 games before an injury ended his season. Posted 31 tackles and ranked second on the team in forced fumbles (two), third in sacks (eight), fourth in tackles for loss (eight) and fourth in quarterback hits (15). Placed on injured reserve on Dec. 3.

- At N.Y. Giants (9/14), finished the game with four tackles, two tackles for loss, a quarterback hit and a pass defensed. Deflected a pass from Daniel Jones that was picked off in the end zone by Cameron Heyward.
- Against Denver (9/20), registered two tackles, three quarterback hits and strip-sacked Drew Lock in the first quarter, which resulted in a Steelers' takeaway and led to a touchdown for Pittsburgh on the ensuing drive.
- Against Houston (9/27), recorded two tackles, 1.5 sacks and two quarterback hits. Collected his fourth multi-sack game of his career.
- Against Philadelphia (10/11), registered two tackles, two quarterback hits and split a sack of Carson Wentz with Stephon Tuitt.
- Against Cleveland (10/18), registered the fifth multi-sack game of his career, taking down Baker Mayfield twice. Surpassed Kevin Greene and Lawrence Timmons to take over 10th-place on the Steelers' all-time sacks list
- At Baltimore (11/1), registered four solo tackles and strip-sacked Lamar Jackson in the first quarter at the Steelers' 13-yard line.
- Against Cincinnati (11/15), notched three tackles, two quarterback hits, a tackle for loss and a sack. Sacked Joe Burrow for a seven-yard loss in the fourth quarter on third down.
- At Jacksonville (11/22), posted three tackles, two quarterback hits, a tackle for loss and a nine-yard sack of Jake Luton.
- Against Baltimore (12/2), recorded five solo tackles and two tackles for losss. Left the game in the fourth guarter with an injury and did not return.

2019 (16/16 - Pittsburgh): Started all 16 games for the first time in his career and recorded career-highs in tackles (68), solo tackles (49), sacks (11.5 - marking his first career double-digit sack season), quarterback hits (17), tackles for loss (16), passes defensed (three - tied in 2018), forced fumbles (four) and fumble recoveries (two). Ranked either first or second on the team in sacks (second), tackles for loss (first) and forced fumbles (second). His 11.5 sacks ranked ninth in the NFL in 2019. His 16 tackles for loss ranked fourth in the NFL in 2019. T.J. Watt (14.5) and Dupree (11.5) were one of three duos in the NFL with at least 11.5 sacks apiece in 2019. Watt and Dupree along with Aaron Donald and Dante Fowler were the only two sets of teammates in the NFL with at least 11.5 sacks, 16 quarterback hits and 14 tackles for loss apiece in 2019. Watt and Dupree became the sixth Steelers tandem in franchise history with 10 or more sacks in a single season and first since James Harrison (10.5) and LaMarr Woodley (10.0) in 2010.

- At New England (9/8), registered a seven-yard sack of Tom Brady in the third quarter and registered four solo tackles, including two tackles for loss.
- Against Cincinnati (9/30), posted six tackles and recorded a strip-sack of Andy Dalton that was recovered by T.J. Watt in the second quarter.
- · Against Baltimore (10/6), produced five tackles and recorded a sack for

the second week in a row, taking down Lamar Jackson in overtime to set up third-and-long for the Ravens.

2015 (16/5, 2/2 - Pittsburgh): Played in all 16 games with five starts as a rookie and registered 26 tackles, four sacks, six quarterback hits and a

- Against Miami (10/28), tallied five tackles and sacked Ryan Fitzpatrick in the second quarter.
- Against Indianapolis (11/3), recorded three solo tackles, three quarterback hits, two sacks, two tackles for loss, a forced fumble and a fumble recovery. Became the fourth player in the NFL this season to have at least two sacks, a forced fumble, a fumble recovery and three quarterback hits in the same game (joining Chandler Jones, Arizona; Nick Bosa, San Francisco; and teammate T.J. Watt). Recorded the second multiple sack game of his career (had 2.5 sacks at Buffalo on Dec. 11, 2016).
- At Cleveland (11/14), recorded four tackles, including two tackles for loss.
- At Cincinnati (11/24), posted two solo tackles, a tackle for loss and stripsacked Ryan Finley, recovering his own forced fumble, within three minutes of the end of the game to seal the Steelers' win.
- Against Cleveland (12/1), registered six tackles, 1.5 sacks, two quarterback hits, a pass defensed and a forced fumble.
- At Arizona (12/8), posted five tackles, three tackles for loss and a fouryard sack of Kyler Murray.
- At N.Y. Jets (12/22), tallied seven tackles, with two tackles for loss and added a one-yard sack of Sam Darnold, registering the first double-digit sack season of his NFL career.
- At Baltimore (12/29), registered four solo tackles with a tackle for loss, two quarterback hits and a sack of Robert Griffin III.

2018 (16/15 - Pittsburgh): Played in all 16 games with 15 starts and recorded a then career-high 42 tackles. Added 5.5 sacks, 13 quarterback hits, three passes defensed, a forced fumble and an interception, which he returned for a touchdown.

- At Cleveland (9/9), registered a sack and forced fumble on Tyrod Taylor on the final play of the first half.
- At Tampa Bay (9/24), picked off Ryan Fitzpatrick in the second quarter and returned the first interception of his NFL career 10 yards for a touchdown. Added a four-yard sack in the third quarter.
- Against Baltimore (9/30), sacked Joe Flacco in the second quarter for a six-yard loss.
- At Baltimore (11/4), split a sack with Vince Williams of Joe Flacco in the third quarter.
- Against Carolina (11/8), brought down Cam Newton for an 11-yard sack in the third guarter.
- At Oakland (12/9), recorded five tackles and brought down Derek Carr for a seven-yard sack, the 20th of his NFL career.

2017 (15/15, 1/1 - Pittsburgh): Started 15 games at outside linebacker and recorded 40 tackles and a then career-high six sacks. Added seven quarterback hits, a pass defensed and a fumble recovery. Was inactive for the regular season opener. Started the postseason contest and tallied four tackles.

- Against Minnesota (9/17), made his season debut and recorded a sack of Case Keenum for a loss of 11 yards.
- Against Cincinnati (10/22), posted his third sack of the season, bringing down Andy Dalton for a loss of 13 yards in the fourth quarter.
- At Indianapolis (11/12), totaled four tackles, a 13-yard sack of Jacoby Brissett and three tackles for loss.
- At Cincinnati (12/4), established a single-season career high with his fifth sack, bringing down Andy Dalton in the fourth quarter.
- At Houston (12/25), made six tackles and recovered a fumble forced by Cameron Heyward in the second quarter, the first defensive fumble recovery of his NFL career.

2016 (7/4, 3/3 - Pittsburgh): Saw action in seven games with four starts and posted 24 tackles, 4.5 sacks, six quarterback hits, a forced fumble and a pass defensed. Was activated from the team's reserve/injured; designated for return list on Nov. 19. Led all AFC linebackers with 4.5 sacks in December/January. Started all three postseason contests and recorded 15 tackles, a half sack and a pass defensed.

- At Buffalo (12/11), made his first start of the season and recorded his first career multi-sack game (2.5), taking down Tyrod Taylor.
- Against Baltimore (12/25), collected four tackles, including a six-yard sack of Joe Flacco.
- Against Cleveland (1/1), recorded a sack and forced fumble on Robert Griffin III.
- Against Miami (1/8), split a sack with James Harrison in the AFC Wild Card game.

2015 (16/5, 2/2 - Pittsburgh): Played in all 16 games with five starts as a rookie and registered 26 tackles, four sacks, six quarterback hits and a pass defensed. His four sacks tied for fifth among NFL rookies. Became the first rookie since 2013 to record at least one sack in each of his first two NFL games. Started both postseason contests and collected six tackles. Earned the Joe Greene Great Performance Award given annually to the Steelers' top rookie. Named to Gil Brandt's 2015 NFL All-Rookie Team and was selected to the PFWA's All-AFC Team.

- At New England (9/10), made his NFL debut, recording his first career sack on Tom Brady in the first quarter.
- Against San Francisco (9/20), recorded his second sack of the season becoming the first Steelers rookie to have sacks in back-to-back games since 2007 (LaMarr Woodley).
- At San Diego (10/12), collected two tackles and sacked Philip Rivers for a four-yard loss.
- Against Cincinnati (11/1), brought down Andy Dalton for a sack, tying LaMarr Woodley for the third-most sacks by a Steelers rookie since sacks became an official statistic in 1982.
- At Seattle (11/29), made his first career NFL start at outside linebacker and posted a tackle.

COLLEGE:

- Played in 47 games with 38 starts at Kentucky (2011-14) and finished with 247 tackles, 23.5 sacks, 38.0 tackles for loss and four forced fumbles.
- Ranked second in Wildcat history at the time he left school with 23.5 career sacks.
- Earned All-SEC honorable mention each of his final three seasons (2012-14), playing both defensive end and linebacker throughout his Kentucky career. Finished in the top-10 in the SEC in quarterback sacks three straight years (2012-14).
- As a senior (2014), was voted team captain and started all 12 games. Notched 74 tackles, 12.5 tackles for loss, eight sacks and his first career interception which he returned for a game-winning touchdown.
- As a junior (2013), started all 11 games he played and finished second on the team with 61 tackles, adding a team-best 9.5 tackles for loss and seven sacks. Also forced two fumbles, had three quarterback hurries and a pass breakup. Had a tackle for loss or a sack in eight of the 11 games and finished the season sixth in the SEC in sacks.
- As a sophomore (2012), started all 12 games and totaled 91 tackles, which ranked 10th in the SEC. Posted 12.5 tackles for loss and 6.5 quarterback sacks, ranking seventh in the league in both categories.
- As a freshman (2011), played in all 12 games, starting the last three and recorded 21 tackles, 14 of which came in his three starting assignments. Collected 2.5 quarterback sacks, two pass breakups and a fumble recovery.
- Graduated with a degree in community and leadership development from Kentucky in 2015.

- Attended Wilkinson County (Irwinton, Ga.) High School and was a fouryear starter at tight end and three-year starter at defensive end.
- As a senior, was named first team All-State as chosen by the Georgia Sports Writers Association and the Atlanta Journal-Constitution. Totaled more than 1,000 receiving yards with 10 touchdowns, to go along with 62 tackles and 10.0 quarterback sacks.
- His team went 11-3 his senior year and 10-4 as a sophomore, advancing to the Class-A state semifinals each season.
- Was also a basketball standout in high school, helping lead Wilkinson County to the Class-A state championship his senior year.
- Is a member of the Future Business Leaders of America.
- Follow Dupree on Twitter and Instagram at @Bud_Dupree.
- Born Alvin "Bud" Dupree, Jr. on Feb. 12, 1993 in Macon, Ga.

BUD DUPREE'S	GAME-BY-GAME
2015 Pittsburgh Steelers	
Date	Date Opp W/L P/S Tot Solo Asst Sk - Yds QBP TFL Int- Yds - TD PD FF FR - Yds SpT
Jan 9 @ Cin W S 3 2 1 0.0 0.0 0 1 0 0 0 0 0 0 0	2019 Pittsburgh Steelers
Jan 17 @ Den L S 3 2 1 0.0 0.0 0 1 0	Date Opp W/L P/S Tot Solo Asst Sk - Yds QBP TFL Int- Yds -TD PD FF FR- Yds SpT Sept 8 @ NE L S 4 4 0 1.0 7.0 1 2 0
2016 Pittsburgh Steelers Date Opp W/L P/S Tot Solo Asst Sk - Yds QBP TFL Int- Yds -TD PD FF FR- Yds SpT	Sept 15 Sea L S 4 2 2 0.0 0.0 2 0 <
Activated from injured reserve/designated for return on Nov. 19	Sept 30 Cin W S 6 5 1 1.0 11.0 1 0 0 0 0 1 0
Nov 20 @ Cle W p 0 0 0 0.0 0.0 0.0 0 0 0 0 0 0 0 0 0 0	Oct 13 @ LAC W S 2 1 1 0.0 0.0 0 1 0
Playoffs	Dec8
Jan 8 Mia W S 6 3 3 0.5 3.0 2 0 0 0 0 0 0 0 0 0 Jan 15 @ KC W S 4 4 0 0.0 0.0 1 0 0 0 0 1 0 0 0	Dec 22 @ NYJ L S 6 2 4 1.0 1.0 1 2 0 0 0 0 0 0 0 0 Dec 29 @ Bal L S 4 4 0 1.0 0.0 2 1 0 0 0 0 0 0 0 0
Jan 22 @ NE L S 5 3 2 0.0 0.0 0 1 0 0 0 0 0 0 0 0 0 0 Totals 2-1 3/3 15 10 5 0.5 3.0 3 1 0 0 0 1 0 0 0 0 0	Totals 8-8 16/16 68 49 19 11.5 57.0 17 16 0 0 0 3 4 2 0 0
2017 Pittsburgh Steelers Date Opp W/L P/S Tot Solo Asst Sk - Yds QBP TFL Int- Yds - TD PD FF FR - Yds SpT	Date Opp W/L P/S Tot Solo Asst Sk - Yds QBP TFL Int- Yds - TD PD FF FR - Yds SpT
Dec 17 NE L S 2 2 0 1.0 7.0 1 2 0 0 0 0 0 0 0 0 Dec 25 @ Hou W S 6 5 1 0.0 0.0 0 0 0 0 0 0 0 1 0 0	2021 Tennessee Titans Date Opp W/L P/S Tot Solo Asst Sk - Yds QBP TFL Int- Yds -TD PD FF FR - Yds SpT
Dec 31 Cle W S O<	Sept 12 Ari L S 1 1 0 0.0 0.0 1 0 0 0 0 0 0 0 0 0 Sept 19 @ Sea W S 1 1 0 0.0 0.0 2 0 0 0 0 0 0 0 0 Sept 26 Ind W DNP Oct 3 @ NYJ L IA
Totals 0-1 1/1 4 3 1 0.0 0.0 0 0 0 0 0 0 0 0 0 0	Oct 10

					BU	D D	UPR	REE'S	S NF	L ST	ATIS	STIC	S						
REGU	LAR SEASON	l		TAC	KLES						INT	ERCE	PTIO	NS		FUN	/IBLE	S	
Year	Team	GP	GS	Tot	Solo	Asst	Sk	Yds	QBP	TFL	No	Yds	Lg	TD	PD	FF	FR	Yds	SpT
2015	Pittsburgh	16	5	26	17	9	4.0	7.0	6	4	0	0	0	0	1	0	0	0	0
2016	Pittsburgh	7	4	24	19	5	4.5	24.0	6	5	0	0	0	0	1	1	0	0	0
2017	Pittsburgh	15	15	40	31	9	6.0	56.0	7	12	0	0	0	0	1	0	1	0	0
2018	Pittsburgh	16	15	42	30	12	5.5	39.5	13	8	1	10	10t	1	3	1	0	0	0
2019	Pittsburgh	16	16	68	49	19	11.5	57.0	17	16	0	0	0	0	3	4	2	0	0
2020	Pittsburgh	11	11	31	23	8	8.0	46.0	15	8	0	0	0	0	2	2	0	0	0
2021	Tennessee	8	3	9	7	2	2.0	14.0	10	1	0	0	0	0	1	1	0	0	0
NFL T	otals	89	69	240	176	64	41.5	243.5	74	54	1	10	10t	1	12	9	3	0	0
											•								

PLAY	OFFS			TAC	KLES						INT	ERCE	PTIO	NS		FUN	/IBLE	S	
Year	Team	GP	GS	Tot	Solo	Asst	Sk	Yds	QBP	TFL	No	Yds	Lg	TD	PD	FF	FR	Yds	SpT
2015	Pittsburgh	2	2	6	4	2	0.0	0.0	0	2	0	0	0	0	0	0	0	0	0
2016	Pittsburgh	3	3	15	10	5	0.5	3.0	3	1	0	0	0	0	1	0	0	0	0
2017	Pittsburgh	1	1	4	3	1	0.0	0.0	0	0	0	0	0	0	0	0	0	0	0
NFL T	otals	6	6	25	17	8	0.5	3.0	3	3	0	0	0	0	1	0	0	0	0

Single-Game Highs

Tackles - 7 vs. Cleveland (1/1/17) Sacks - 2.5 at Buffalo (12/11/16)

Interceptions - 1 at Tampa Bay (9/24/18)

Forced Fumbles - 1 (Nine times, last vs. Kansas City 10/24/21) Fumble Recovery - 1 (Three times, last at Cincinnati 11/24/19)

Passes Defensed - 2 at Cleveland (9/9/18)

Playoff Single-Game Highs

Tackles - 6 vs. Miami (1/8/17) Sacks - 0.5 vs. Miami (1/8/17)

Passes Defensed - 1 at Kansas City (1/15/17)

Additional Statistics

Touchdown - 1 (10-yard interception return at Tampa Bay, 9/24/18)



19 DZUBNAR

LINEBACKER • 6'1" • 240 LBS • COLLEGE: CAL POLY - SAN LUIS OBISPO ACQUIRED: UNRESTRICTED FREE AGENT (LAC) - 2020 NFL EXPERIENCE (NFL/TITANS): 7/1 • HOMETOWN: MISSION VIEJO, CALIF. GAMES PLAYED/GAMES STARTED: 95/0 (PLAYOFFS: 3/1)



PRO: Nick Dzubnar is a savvy linebacker that has excelled on special teams coverage units during his NFL career. The 6-foot-1-inch, 240-pounder joined the Titans as a free agent in 2020 after spending time his first five seasons with the Chargers organization. Dzubnar, a former rookie free agent, will look to make his biggest impact as a core member of the Titans' special teams units having collected 61 special teams stops in 65 career games, as well as provide veteran depth in the linebacking corps.

CAREER HIGHLIGHTS:

- In 2019, Dzubnar appeared in all 16 games for the third time in his career, posting 12 special teams tackles.
- In 2018, Dzubnar collected 15 special teams tackles on coverage units and tied for the team lead with three special teams tackles in the 2018 postseason.
- In 2017, Dzubnar led the Chargers with a career-best 21 special teams tackles.

TITANS TIDBITS:

- Dzubnar feels he was better at hockey than football in high school. He participated as a Junior Anaheim Duck in his youth.
- Dzubnar's last name is pronounced duh-ZOOB-nar.

CAREER TRANSACTIONS:

- The Mission Viejo, Calif., native was originally signed by the San Diego Chargers as undrafted free agent on May 12, 2015.
- Waived by the Los Angeles Chargers on Sept. 4, 2017 and signed to the team's practice squad two days later.
- Signed by the Chargers to their active roster from the practice squad on Sept. 23, 2017.
- Signed by the Titans as an unrestricted free agent on March 26, 2020.

SEASON RECAPS:

2021 (14/0 - Tennessee): Leads the team with 10 special teams tackles. Has led or tied for the team lead in special teams tackles four times in 2021 (vs. IND, at NYJ, vs. BUF, at IND).

- Against Arizona (9/12), saw action as a reserve at linebacker and on special teams. Collected a tackle on defense.
- At Seattle (9/19), posted a tackle on special teams coverage units.
- Against Indianapolis (9/26), tied for the team lead with a special teams tackle on coverage units.
- At N.Y. Jets (10/3), notched a tackle on special teams coverage units.
- At Jacksonville (10/10), saw action as a reserve on special teams.
- Against Buffalo (10/18), registered a special teams tackle on coverage units.
- Against Kansas City (10/24), saw action as a reserve on special teams and late in the game at linebacker. Collected a tackle on defense.
- At Indianapolis (10/31), led the team with three special teams tackles on coverage units.
- At L.A. Rams (11/7), tallied a tackle on defense late in the fourth quarter. Combined with Teair Tart to stuff Sony Michel for no gain on a rush up the middle late in the fourth quarter.
- Against New Orleans (11/14), saw action as a reserve at linebacker and on special teams. Collected a special teams stop on coverage units.
- Against Houston (11/21), played as a reserve at linebacker and on special teams.
- At New England (11/28), recorded a special teams tackle on coverage units.
- Against Jacksonville (12/12), played as a reserve on special teams.
- At Pittsburgh (12/19), notched a tackle on defense and a special teams

stop on coverage units.

2020 (16/0, 1/1 - Tennessee): Played in all 16 games in his first season with the Titans and led the team with 13 special teams tackles. Posted a tackle on defense. Started the postseason contest at outside linebacker and notched a tackle. Led or tied for the team lead in special teams tackles five times in 2020 (vs. BUF, vs. HOU, vs. CLE, at GB, at HOU).

- At Denver (9/14), made his Titans debut as a reserve at linebacker and on special teams coverage units. Collected a tackle on defense. Stuffed Melvin Gordon III for no gain on a third-and-goal rush from the one-yard line in the second quarter.
- Against Buffalo (10/13), led the team with three special teams tackles on coverage units.
- Against Cleveland (12/6), tied for the team lead with a special teams stop on coverage units.
- At Green Bay (12/27), led the team with two special teams tackles on coverage units.
- At Houston (1/3), notched a special teams tackle on coverage units in the Titans' division-clinching victory.
- Against Baltimore (1/10), made his first career start at outside linebacker and posted a tackle.

2019 (16/0 - L.A. Chargers): Saw action as a reserve in all 16 games and tallied 12 tackles on special teams.

- Against Indianapolis (9/8), appeared on special teams in his 50th career game.
- At Oakland (11/7), notched two tackles on special teams.
- At Jacksonville (12/8), recorded three tackles on special teams coverage units
- Against Oakland (12/22), posted a pair of stops on special teams, reaching 60 career special teams tackles.

2018 (16/0 - L.A. Chargers): Appeared as a reserve in all 16 games and recorded 15 special teams tackles. Saw action in both postseason games and registered three special teams tackles.

- Against San Francisco (9/30), posted his third special teams tackle of the season. Provided a block on Desmond King II's 56-yard punt return at the end of the first half.
- At Pittsburgh (12/2), registered two special teams tackles, giving him 10 on the season. Threw a key block on Desmond King II's 73-yard punt return for a touchdown.
- Against Cincinnati (12/9), posted three tackles on special teams.
- At Denver (12/30), posted two special teams tackles.
- At Baltimore (1/6), made his NFL postseason debut in the wild card matchup and finished with a tackle on special teams.
- At New England (1/13), registered a pair of special teams tackles in the divisional playoff contest.

2017 (13/0 - L.A. Chargers): Appeared in 13 games as a reserve and tallied a team-high 21 special teams tackles with 13 on kickoff coverage and eight on punt coverage. Was inactive for one contest. Spent the first two weeks of the season on the Chargers' practice squad. Named Pro Football Journal second team All-AFC as a special teamer.

- At N.Y. Giants (10/8), recorded two special teams tackles on kickoff coverage and one on punt coverage.
- Against Denver (10/22), registered two special teams tackles on punt coverage, including one that forced Denver to start the ensuing drive inside the 20-yard line.
- Against Buffalo (11/19), collected a season-high five special teams tackles

on kickoff coverage with one pinning the Bills inside their 20.

 Against Washington (12/10), appeared in the 30th game of his career, totaling three special teams tackles on kickoff coverage, including one that pinned Washington inside their 20. Added another special teams tackle on punt coverage.

2016 (4/0 - San Diego): Appeared in four games, finishing with six tackles. Was inactive for one contest. Suffered a season-ending injury and was placed on injured reserve on Oct.10.

• At Indianapolis (9/25), posted a career-high four tackles.

2015 (16/0 - San Diego): Appeared in all 16 games as a reserve, finishing with two assisted tackles. Led the team with 13 special teams tackles.

- At Green Bay (10/18), tied for a team high with two tackles on special teams
- Against Oakland (10/25), saw the first action of his career on defense and assisted on two tackles.

COLLEGE:

- Played four seasons (2011-14) at Cal Poly San Luis Obispo, ending his Mustang career as the second-leading tackler in school history with 414 stops.
- Added 24 tackles for loss, four sacks, seven forced fumbles, five interceptions and 15 passes defensed.
- As a senior (2014), after setting a single-season school record with 167 tackles, earned All-America, first-team All-Big Sky and team MVP honors.
- Finished sixth in voting for the Buck Buchanan Award, which recognizes the top defensive player in Football Championship Subdivision.
- Recognized as third-team All-Big Sky as a junior and was named honorable mention All-Big Sky as a sophomore.
- · Redshirted during the 2010 campaign.
- Earned a degree in construction management from Cal Poly San Luis Obispo.

- Earned All-Orange County and All-CIF Southern Section Pac-5 honors at Mission Viejo (Calif.) High School.
- Recognized as a team captain, first-team All-League and as the league's Defensive MVP.
- Wrestled at 215 pounds and helped the school to its first league title since 1972.
- Was Senior class president and a four-year ASB member.
- · Grew up surfing, wrestling and playing hockey.
- His brother-in-law is former Chargers offensive tackle Cory Lekkerkerker.
- Follow Dzubnar on Twitter and Instagram at @NickDzubnar.
- Born Nicholas David Dzubnar on Aug. 15, 1991 in Anaheim, Calif.

2020 Ten	nessee .	Titans	;																2021 Tei	nessee 1	itans																
Date	Орр	W/L	P/S	Tot S	olo A	sst	Sk	- Yds	QBP	TFL	Int-	Yds -	TD	PD	FF	FR - ۱	ds S	TaS	Date		W/L	P/S	Tot S	olo As	sst	Sk	- Yds	QBP	TFL	Int -	Yds -	TD F	D F	FF	S - Yd	s S	nТ
Sept 14	@ Den	W	D	1	1	0	0.0	0.0	0	0	0	0	0	0	0	0	0	0	Sept 12	Ari	1	n	1	0	1	0.0	0.0	0	0	0	0	0	0	0)	0	0
Sept 20	Jax	W	p	0	0	0	0.0	0.0	0	0	0	0	0	0	0	0	0	0	Sept 19	@ Sea	W	n n	0	0	0	0.0	0.0	0	0	0	0	0	0	0)	0	1
Sept 27	@ Min	W	D.	0	0	0	0.0	0.0	0	0	0	0	0	0	0	0	0	0	Sept 26	Ind	W	n	0	0	0	0.0	0.0	0	0	0	0	0	0	0)	0	1
Oct 13	Buf	W	p	0	0	0	0.0	0.0	0	0	0	0	0	0	0	0	0	3	Oct 3	@ NYJ	Ë	D	0	0	0	0.0	0.0	0	0	0	0	0	0	0)	0	1
Oct 18	Hou	W	p	0	0	0	0.0	0.0	0	0	0	0	0	0	0	0	0	1	Oct 10	@ Jax	W	D	0	0	0	0.0	0.0	0	0	0	0	0	0	0)	0	0
Oct 25	Pit	L	р	0	0	0	0.0	0.0	0	0	0	0	0	0	0	0	0	1	Oct 18	Buf	W	D	0	0	0	0.0	0.0	0	0	0	0	0	0	0)	0	1
Nov 1	@ Cin	L	p	0	0	0	0.0	0.0	0	0	0	0	0	0	0	0	0	1	Oct 24	KC	W	p	1	1	0	0.0	0.0	0	0	0	0	0	0	0)	0	0
Nov 8	Chi	W	p	0	0	0	0.0	0.0	0	0	0	0	0	0	0	0	0	1	Oct 31	@ Ind	W	p	0	0	0	0.0	0.0	0	0	0	0	0	0	0)	0	3
Nov 12	Ind	L	p	0	0	0	0.0	0.0	0	0	0	0	0	0	0	0	0	0	Nov 7	@ LAR	W	p	1	0	1	0.0	0.0	0	0	0	0	0	0	0)	0	0
Nov 22	@ Bal	W	р	0	0	0	0.0	0.0	0	0	0	0	0	0	0	0	0	1	Nov 14	NO	W	p	0	0	0	0.0	0.0	0	0	0	0	0	0	0)	0	1
Nov 29	@ Ind	W	p	0	0	0	0.0	0.0	0	0	0	0	0	0	0	0	0	0	Nov 21	Hou	L	p	0	0	0	0.0	0.0	0	0	0	0	0	0	0)	0	0
Dec 6	Cle	L	р	0	0	0	0.0	0.0	0	0	0	0	0	0	0	0	0	1	Nov 28	@ NE	L	p	0	0	0	0.0	0.0	0	0	0	0	0	0	0)	0	1
Dec 13	@ Jax	W	р	0	0	0	0.0	0.0	0	0	0	0	0	0	0	0	0	0	Dec 12	Jax	W	p	0	0	0	0.0	0.0	0	0	0	0	0	0	0)	0	0
Dec 20	Det	W	р	0	0	0	0.0	0.0	0	0	0	0	0	0	0	0	0	1	Dec 19	@ Pit	L	p	1	0	1	0.0	0.0	0	0	0	0	0	0	0)	0	1
Dec 27	@ GB	L	р	0	0	0	0.0	0.0	0	0	0	0	0	0	0	0	0	2	Dec 23	SF																	
Jan 3	@ Hou	W	р	0	0	0	0.0	0.0	0	0	0	0	0	0	0	0	0	1_	Jan 2	Mia																	
Totals		11-5	16/0	1	1	0	0.0	0.0	0	0	0	0	0	0	0	0	0	13	Jan 9	@ Hou																	
Playoffs																			Totals		9-5	14/0	4	1	3	0.0	0.0	0	0	0	0	0	0	0	0	0	10
Jan 10	Bal	L	S	1	1	0	0.0	0.0	0	0	0	0	0	0	0	0	0	0_																			
Totals		0-1	1/1	1	1	0	0.0	0.0	0	0	0	0	0	0	0	0	0	0																			

					NIC	K DZ	UBN	IAR'	'S N	FL S	TATI	STIC	S						
REGUL	AR SEASON			TAC	KLES						INT	ERCEF	OIT	NS		FUN	/BLES	3	
<u>Year</u>	Team	GP	GS	Tot	Solo	Asst	Sk	Yds	QBP	TFL	No	Yds	Lg	TD	PD	FF	FR	Yds	SpT
2015	San Diego	16	0	2	0	2	0.0	0.0	0	0	0	0	0	0	0	0	0	0	13
2016	San Diego	4	0	6	3	3	0.0	0.0	0	0	0	0	0	0	0	0	0	0	0
2017	L.A. Chargers	: 13	0	0	0	0	0.0	0.0	0	0	0	0	0	0	0	0	0	0	21
2018	L.A. Chargers	16	0	0	0	0	0.0	0.0	0	0	0	0	0	0	0	0	0	0	15
2019	L.A. Chargers	16	0	0	0	0	0.0	0.0	0	0	0	0	0	0	0	0	0	0	12
2020	Tennessee	16	0	1	1	0	0.0	0.0	0	0	0	0	0	0	0	0	0	0	13
2021	Tennessee	14	0	4	1	3	0.0	0.0	0	0	0	0	0	0	0	0	0	0	10_
NFL To	otals	95	0	13	5	8	0.0	0.0	0	0	0	0	0	0	0	0	0	0	84
PLAYC	FFS			TAC	KLES						INT	ERCEF	IOITS	NS		FUN	IBLES	_	
Year	Team	GP	GS	Tot	Solo	Asst	Sk	Yds	QBP	TFL	No	Yds	Lg	TD	PD	FF	FR	Yds	SpT
2018	L.A. Chargers	3 2	0	0	0	0	0.0	0.0	0	0	0	0	-	0	0	0	0	0	3
2020	Tennessee	1	1	1	1	0	0.0	0.0	0	0	0	0	0	0	0	0	0	0	0_
NFL To	otals	3	1	1	1	0	0.0	0.0	0	0	0	0	0	0	0	0	0	0	3

Single-Game Highs

Tackles - 4 at Indianapolis (9/25/16)

Special Teams Tackles - 5 vs. Buffalo (11/19/17)

Playoff Single-Game Highs
Tackles - 1 vs. Baltimore (1/10/21)

Special Teams Tackles - 2 at New England (1/13/19)



54 EVANS

LINEBACKER • 6'2" • 232 LBS • COLLEGE: ALABAMA

ACQUIRED: 1ST ROUND - 2018 • NFL EXPERIENCE (NFL/TITANS): 4/4

HOMETOWN: AUBURN, ALA.

GAMES PLAYED/GAMES STARTED: 56/48 (PLAYOFFS: 4/4)

PRO: The Titans traded up to select Rashaan Evans with the 22nd overall pick in the first round of the 2018 NFL Draft. The 6-foot-2 inch, 232-pound defender was identified as a playmaker that could quickly bolster the linebacking corps and develop into a leader on defense. He appeared in all but one game in his first three campaigns, including starts at inside linebacker in every game from 2019 to 2020. He led the Titans defense with 139 tackles and 11 tackles for loss in his second season.

CAREER HIGHLIGHTS:

- In 2020, Evans started every game for the second consecutive season and finished third on the defense with 96 tackles.
- In 2019, Evans started every game during the regular season and playoffs. He led the team with 139 tackles and 11 tackles for loss.
- As a rookie in 2018, Evans played in 15 games with seven starts at inside linebacker and totaled 63 tackles, six quarterback pressures, two tackles for loss and three passes defensed.

TITANS TIDBITS:

- Upon being drafted by Tennessee, Evans was reunited with former Crimson Tide teammate Derrick Henry. Henry phoned Evans immediately after he was selected with the 22nd pick to congratulate him.
- He has two pregame rituals. Evans prays before each game and pulls grass from the field early in pregame to get a feel for the turf.
- His nickname is 'Razor, because I cut up.'
- At Alabama, Evans shared the field with his brother, Alex, a member of the Crimson Tide spirit squad.
- Two of his football role models are DeMarcus Ware and Lawrence Taylor.
 He met Ware, who also is from Auburn, Ala., at the 2018 NFL Draft. He later had a chance to meet Taylor during a trip to Miami and calls each experience an "amazing moment."
- Growing up in rural Alabama, Evans would chase wild horses to work on improving his speed and athleticism.
- Evans' father, Alan, was a star running back at Auburn. Evans' mother, Chenavis, received four degrees from Auburn, including her doctorate. Evans' older sister was a cheerleader at Auburn, and despite the family ties including his cousins attending Auburn, Evans stuck with his gut and instead chose Alabama.

CAREER TRANSACTIONS:

 The Auburn, Ala., native was selected by the Titans in the first round (22nd overall) of the 2018 NFL Draft.

SEASON RECAPS:

2021 (9/9): Has led or tied for the team lead in tackles twice in 2021 (vs. IND. vs. JAX).

- Against Arizona (9/12), started at linebacker and collected six tackles.
- At Seattle (9/19), started at linebacker and posted four tackles. Teamed with Elijah Molden to stuff Chris Carson for no gain on a rush off right end in the first quarter.
- Against Indianapolis (9/26), started at linebacker in his 50th career game and tied for the team lead with eight tackles, including a stop for loss.
 Combined with Rashad Weaver to stonewall Jonathan Taylor for a oneyard loss on a rush off left guard late in the first quarter.
- At N.Y. Jets (10/3), started at linebacker and notched six tackles.
- At Jacksonville (10/10), started at linebacker and compiled a tackle.
- Against Buffalo (10/18), started at linebacker and registered eight tackles with a quarterback pressure. Combined with David Long Jr. to stuff Josh Allen for no gain on a goalline sneak late in the third quarter.

- Against Kansas City (10/24), started at linebacker and collected four tackles, an interception and a fumble recovery. Became the 10th player in the team's "Titans era" (1999 to present) to register an interception and a fumble recovery in the same game. Intercepted a Patrick Mahomes pass that was deflected by David Long Jr. in the second quarter. Recovered a Mecole Hardman fumble that was forced by Matthias Farley with less than 30 second remaining in the contest.
- At Indianapolis (10/31), was inactive.
- At L.A. Rams (11/7), was inactive.
- Against New Orleans (11/14), was inactive.
- Against Houston (11/21), was inactive.
- At New England (11/28), was inactive.
- Against Jacksonville (12/12), returned to the lineup as a starter at linebacker and led the team with six tackles to go along with an interception and a stop for loss in the shutout victory. Shot through the line and dropped James Robinson for a four-yard loss on a rush off left tackle in the first quarter. Intercepted a Trevor Lawrence pass intended for Laviska Shenault Jr. in the third quarter. Combined with Jeffery Simmons to stonewall James Robinson for no gain on a rush off left tackle in the third stanza.
- At Pittsburgh (12/19), started at linebacker and notched five tackles. Combined with Kevin Strong to stuff Najee Harris for no gain on a rush off left tackle in the third quarter.

2020 (16/16, 1/1): Started all 16 games at linebacker and finished third on the team with 96 tackles. Registered a half sack, a stop for loss, six quarterback pressures, five passes defensed and a fumble recovery. Started the postseason contest and notched nine tackles, including a stop for loss. Led the team in tackles twice in 2020 (vs. BUF, at BAL). Led or tied for the team lead in quarterback pressures three times in 2020 (at BAL, vs. CLE, at GB). Tied for the team lead in passes defensed twice in 2020 (at JAX, at HOU).

- At Minnesota (9/27), registered seven tackles and a fumble recovery.
 Recovered a Dalvin Cook fumble that was forced by Johnathan Joseph and returned it 25 yards to the Vikings' 20-yard line setting up a Titans' field goal in the opening quarter.
- Against Buffalo (10/13), led the team with eight tackles.
- Against Houston (10/18), produced seven tackles and a quarterback pressure. Combined with Jeffery Simmons to stuff David Johnson for no gain on a goalline rush in the second quarter. Shot through the line and stuffed David Johnson for no gain on a goalline rush in the fourth quarter.
- Against Chicago (11/8), tallied four tackles, including a half sack and a quarterback pressure. Teamed with DaQuan Jones to drop Nick Foles for a sack early in the fourth quarter.
- Against Indianapolis (11/12), collected six tackles. Finished off a goalline stand by stuffing Jordan Wilkins for no gain on a fourth-down rush off right guard in the third quarter.
- At Baltimore (11/22), led the team with nine tackles. Combined with Harold Landry III to stuff Lamar Jackson for no gain on a rush early in the fourth quarter.
- Against Cleveland (12/6), tallied six tackles, including a stop for loss and a quarterback pressure. Teamed with Jeffery Simmons to stonewall Kareem Hunt for a one-yard loss on a rush up the middle in the opening stanza.
- At Jacksonville (12/13), notched eight tackles, two passes defensed and a quarterback pressure. Ended a Jaguars' drive by breaking up a third-and-four pass intended for Laviska Shenault Jr. late in the first quarter. Batted down a deep pass intended for Keelan Cole Sr. in the second stanza.
- At Houston (1/3), notched four tackles and a pass defensed in the Titans' division-clinching victory. Deflected a pass intended for David Johnson in the first quarter.

 Against Baltimore (1/10), started at linebacker and posted nine tackles, including a stop for loss and a quarterback pressure. Stonewalled J.K. Dobbins for a six-yard loss on a short pass in the second quarter.

2019 (16/16, 3/3): Started all 16 games at linebacker and led the team with a career-best 139 tackles and 11 stops for loss. Also posted 2.5 sacks, 11 quarterback pressures, a pass defensed and a fumble recovery he returned for a touchdown. Started all three postseason contests and recorded 22 tackles, two quarterback pressures and three stops for loss. Led the team in tackles seven times (at ATL, vs. BUF, at DEN, vs. LAC, vs. TB, at CAR, at NE). Tied for the team lead in sacks twice (vs. KC, vs. JAX).

- At Atlanta (9/29), led the team with 10 tackles, a half sack, a stop for loss and two quarterback pressures. Combined with Isaiah Mack to drop Matt Ryan for a five-yard sack in the final quarter.
- Against Buffalo (10/6), led the team with 10 tackles, including a stop for loss. Stonewalled Frank Gore for a one-yard loss in the first guarter.
- At Denver (10/13), led the team with 11 tackles. Forced the Broncos to kick a field goal by stonewalling Phillip Lindsay for no gain on a third-andone rush in the second quarter.
- Against L.A. Chargers (10/20), led the team with 11 tackles, including a stop for loss and a quarterback pressure. Combined with Logan Ryan to stuff Melvin Gordon for a two-yard loss on a rush off right guard in the opening quarter. Combined with Jeffery Simmons to stop Gordon for no gain on first-and-goal during the final goal-line stand.
- Against Tampa Bay (10/27), led the team with a career-best 14 tackles, including a stop for loss. Shot through the line and stuffed Dare Ogunbowale for a two-yard loss on a third-and-four rush up the middle in the second quarter.
- At Carolina (11/3), led the team with 12 tackles to go along with a quarterback pressure.
- Against Kansas City (11/10), registered seven tackles, a sack, two stops for loss, two quarterback pressures and a fumble recovery he returned for a touchdown. Stopped Darwin Thompson for a one-yard loss on a rush off left end in the second quarter. Scooped up a Damien Williams' fumble that was forced by David Long Jr. and raced 53 yards for a touchdown, his first career score, in the second stanza. Halted a Chiefs' drive by dropping Patrick Mahomes for a five-yard sack on third-and-two late in the fourth quarter.
- Against Jacksonville (11/24), notched three tackles, a sack, a stop for loss and a quarterback pressure. Dropped Nick Foles for a six-yard sack late in the fourth quarter.
- Against New Orleans (12/22), started at linebacker and produced 10 tackles, including two stops for loss. Stuffed Alvin Kamara for a one-yard loss on a rush up the middle in the first quarter. Stopped Deonte Harris for no gain on a short pass in the fourth quarter. Teamed with Matt Dickerson to stonewall Latavius Murray for a one-yard loss on a rush off left guard in the final quarter.
- At New England (1/4), started at linebacker in his first career postseason game and led the team with 12 tackles, including a team-high three tackles for loss. Stuffed Rex Burkhead for a one-yard loss on a rush off left guard in the first quarter. Combined with Jayon Brown to stonewall Sony Michel for no gain on a rush off right tackle in the opening quarter. Stopped Michel for a one-yard loss on a first-and-goal rush off left tackle during the Titans' goal-line stand in the second quarter. Shot through the line and stuffed Michel for a two-yard loss on a third-and-goal rush during the Titans' goal-line stand in the second quarter.
- At Baltimore (1/11), recorded nine tackles and two quarterback pressures.
 Stopped Mark Ingram II for no gain on a rush off right guard in the opening quarter.
- At Kansas City (1/19), started at linebacker but was in and out of the lineup because of injury. Registered a tackle on defense.

2018 (15/7): Played in 15 games with seven starts at linebacker as a rookie. Collected 63 tackles, six quarterback pressures, two tackles for loss and three passes defensed. Was inactive for one contest. Led the team in tackles twice (vs. BAL, vs. NYJ). Tied for the team lead in passes defensed once (vs. PHI). Saw action in his first career NFL game against Houston (9/16/18). Made his first career start at Jacksonville (9/23/18).

- Against Houston (9/16), made his NFL debut on special teams.
- At Jacksonville (9/23), made his first career start at linebacker and posted a tackle.
- Against Philadelphia (9/30), saw significant action as a reserve at linebacker and notched four tackles, a quarterback pressure and a pass defensed.

- Against Baltimore (10/14), started at linebacker and led the team with nine tackles, including a stop for loss. Combined with Brian Orakpo to stuff Alex Collins for a one-yard loss on a rush off right end in the first quarter. Stopped Gus Edwards for no gain on a rush off right tackle late in the fourth quarter.
- Against New England (11/11), played as a reserve at linebacker and notched two tackles, two quarterback pressures and a pass defensed.
 Combined with Austin Johnson to stop Sony Michel for no gain on a rush up the middle in the second quarter.
- At Houston (11/26), started at linebacker and recorded seven tackles and a quarterback pressure. Halted a Texans' drive by stuffing Alfred Blue for no gain on a third-and-one rush early in the fourth quarter.
- Against N.Y. Jets (12/2), played as a reserve at linebacker and led the team with eight tackles. Stuffed Isaiah Crowell for no gain on a rush off right guard in the second quarter. Ended a Jets' drive by stonewalling Crowell for no gain on a run up the middle on third-and-two in the second stanza.
 Stopped Elijah McGuire for no gain on a rush off right tackle in the fourth quarter.
- Against Jacksonville (12/6), saw action as a reserve at linebacker and amassed five tackles and a quarterback pressure. Shot through the line and stonewalled Leonard Fournette for no gain on a fourth-and-goal rush from the one-yard line in the second quarter. Combined with Adoree' Jackson to stuff Carlos Hyde for a two-yard loss on a short pass in the second quarter.
- At N.Y. Giants (12/16), started at linebacker and posted five tackles, including a stop for loss and a quarterback pressure in the Titans' first shutout win since 2000. Stuffed Saquon Barkley for no gain on a rush up the middle late in the first quarter. Stonewalled Barkley for a four-yard loss on a rush off left end to begin the second half.
- Against Washington (12/22), played as a reserve at linebacker and totaled six tackles. Halted a drive by combining with Jayon Brown to stuff Adrian Peterson for no gain on a third-and-one rush off left guard in the first quarter.
- Against Indianapolis (12/30), saw action as a reserve at linebacker and registered three tackles and a pass defensed. Broke up a third-and-10 pass intended for T.Y. Hilton late in the second quarter.

COLLEGE:

- In four seasons at Alabama (2014-17), Evans appeared in 53 games with 14 starts and totaled 152 tackles, 15.0 sacks, 23.5 tackles for loss, five passes defensed, 19 quarterback hurries, two forced fumbles and two fumble recoveries. He started 14 games over his final two seasons and appeared in three CFP National Championship contests with two victories.
- As a senior (2017), played and started 12 games and tied for the team lead in tackles with 74. He led the Crimson Tide with 13 tackles for loss despite missing a pair of games due to injury. Also posted seven quarterback hurries, six sacks, three passes defensed, one forced fumble and one fumble recovery. Named First Team All-American by the AFCA, Associated Press First Team All-SEC and Second Team All-SEC by conference coaches. Chosen as one of 15 semifinalists for the Butkus Award. Tabbed to the Nagurski Trophy Preseason Watch Lists and earned Second Team Preseason All-American recognition by Phil Steele.
- As a junior (2016), saw action in 14 games with two starts in his first season at inside linebacker, entering the starting lineup after an injury to Shaun Dion Hamilton. Totaled 53 tackles, four sacks, 4.5 tackles for loss, two passes defensed, six quarterback hurries, one forced fumble and one fumble recovery.
- As a sophomore (2015), saw action in 14 games as outside linebacker and on special teams. Totaled 10 tackles, four sacks, four tackles for loss and three quarterback hurries.
- As a freshman (2014), appeared in 13 games as a true freshman and totaled 15 tackles, a sack, two tackles for loss and three quarterback hurries.
- Graduated from Alabama in December 2017 with a degree in psychology.

- Attended Auburn (Ala.) High School where he became a five-star prospect. Ranked as the No. 2 outside linebacker in the nation and No. 52 overall player by ESPN. Rated as ESPN's No. 4 player in Alabama and No. 30 player in the Southeast Region. Named First Team 6A All-State by the Alabama Sports Writers Association as a senior, and named ASWA 6A Lineman of the Year.
- As a senior, finished with 77 tackles, 17.5 sacks, five passes defensed, three forced fumbles, one fumble recovery and one blocked punt.

- Son of Chenavis and Alan Evans.
- Evans is the second oldest of five children. He has one younger brother and three sisters.
- List of favorites: (TV show) "Martin"; (movies) "Transformers"; (musicians) Green Day, Boys II Men, James Brown, Michael Jackson, Prince, Jodeci; (song on his pregame playlist) "No Heart" by 21 Savage; (athlete as a child) LeBron James; (food) chicken fettuccine; and (guilty pleasure) cheesecake.
- Follow Evans on Twitter at @616evans4.
- Follow Evans on Instagram at @r.blade_.
- Born Alan Rashaan Evans on Nov. 8, 1995 in Auburn, Ala.

																				Y- (
nessee	Titans																2020 T	ennessee	Titan	6														
Opp	W/L	P/S	Tot S	iolo A	Asst	Sk	- Yds	QBP	TFL	Int-	Yds -	TD I	PD F	FF	R - Yd	s Sp	Date	Opp	W/L	P/S	Tot S	Solo A	sst	Sk	- Yds	QBP	TFL	Int-	Yds -	TD P	D F	F FR	- Yds	Sp
@ Mia	L	IA															Sept 14	@ Der	W	S	1	0	1	0.0	0.0	0	0	0	0	0	0	0 () ()
Hou	W	p	0	0	0	0.0	0.0	0	0	0	0	0	0	0	0 () (Sept 20) Jax	W	S	7	6	1	0.0	0.0	0	0	0	0	0	0	0 () ()
@ Jax	W	S	1	1	0	0.0	0.0	0	0	0	0	0	0	0	0 () (Sept 2	@ Min	W	S	7	4	3	0.0	0.0	0	0	0	0	0	0	0 1	25	5
Phi	W	р	4	2	2	0.0	0.0	1	0	0	0	0	1	0	0 () (Oct 13	Buf	W	S	8	6	2	0.0	0.0	0	0	0	0	0	0	0 () ()
@ Buf	L	S	6	5	1	0.0	0.0	0	0	0	0	0	0	0	0 () (Oct 18	Hou	W	S	7	5	2	0.0	0.0	1	0	0	0	0	0	0 () ()
Bal	L	S	9	8	1	0.0	0.0	0	1	0	0	0	0	0	0 () (Oct 25	Pit	L	S	5	2	3	0.0	0.0	0	0	0	0	0	1	0 () ()
@ LAC	L	S	2	1	1	0.0	0.0	0	0	0	0	0	0	0	0 () (Nov 1	@ Cin	L	S	7	3	4	0.0	0.0	0	0	0	0	0	0	0 () ()
@ Dal	W	S	4	2	2	0.0	0.0	0	0	0	0	0	0	0	0 () (Nov 8	Chi	W	S	4	1	3	0.5	0.5	1	0	0	0	0	0	0 () ()
NE	W	р	2	2	0	0.0	0.0	2	0	0	0	0	1	0	0 () (Nov 12	Ind	L	S	6	4	2	0.0	0.0	0	0	0	0	0	0	0 () ()
@ Ind	L	D.	1	1	0	0.0	0.0	0	0	0	0	0	0	0	0 () (Nov 22	@ Bal	W	S	9	5	4	0.0	0.0	1	0	0	0	0	0	0 () ()
@ Hou	L	Ś	7	4	3	0.0	0.0	1	0	0	0	0	0	0	0 () (Nov 29		W	S	4	3	1	0.0	0.0	0	0	0	0	0	1	0 () ()
	W	D	8	6		0.0	0.0	0	0	0	0	0	0	0	0 () (Dec 6		Ĺ	S	6	3	3	0.0		1	1	0	0	0	0	0 () ()
Jax	W	D	5	4	1	0.0	0.0	1	0	0	0	0	0	-	-) (W	S	8	6		0.0	0.0	1	0	0	0	0	2	0 () ()
			5	4	1	0.0	0.0	1	1	0	0	0	0	0	0 () (W	S	8	5		0.0	0.0	0	0	0	0	0	0	0 () ()
			•					0	Ó	0	•	0	•	•	•	•				-	•	3				1	0	0	-	-	•	•	•	
			-					-	•	•	-	•	•	•	•	•					-	•					•	•	-	-	•	•	•	
IIIu				_						_		_		-				@ 1100				_								_				
	5 1	10/1	00	74		0.0	0.0	٠	-	٠	٠	٠	٠	٠	•	,		s	11.5	10/10	30	55	01	0.0	0.0	٠		٠	٠	٠	٠	•		,
nessee"	Titans																		- 1	S	q	5	4	0.0	0.0	1	1	Λ	Λ	Λ	Λ	0 0	۱ ()
			Tot S	olo A	leet	Sk	- Vds	ORP	TFI	Int -	Yde .	ו חד	ם מכ	FF	S - A4	s Snī		Dui			_	_												
- 1-1-	_							-,									Totals		0 1	""	,	J	7	0.0	0.0			٠	٠	٠	٠	•	•	,
			-	-				•	1	•	•	0		•	•		2021 T	nnaccaa	Titan															
			-					1	0	•	•	0	•	•	•	•					Tot S	Colo A	eet	Sk	- Vde	ORP	TEI	Int - 1	ر- ۲۸۸	ח פ	ם פ	E ED	- Vdc	Sn
	_	-		_				2	1	0	•	٥	•	•	•	,								_										- 1
_		•		•				-	1	0	•	٥			•	•			_	•	•	1	-			-	•	•	•	•	•	•	•	
		-						•	1	0	•	0	0	•	-							1				-	4	0		0	•			
		-						0	0	0		0	0		-					-	-						1	0		0	-		•	
				•				1	1	0	0	0	0	0	•	•				-	0	0				0	0	0		0	0	0 (•	
				-				0	1	0	0	0	0	0	-					-	1	0				•	0	0	•	0	0	0 (
				-				1	0	0	•	0	•	0	-					-	-		-				-	0		•	•	•	•	
				3				2	2	0	•	0		0						-	4	3	1	0.0	0.0	0	0	1	0	0	1	0 1	()
		-	-	1				1	1	0	•	U	•	•	•	•																		
								1	•	0	•	0	•	•	•	•		_		., .														
				•				•	•	0	•	0	•	•	•	•																		
								_	•	•	•		•	•	•	•																		
					4	0.0			_	0	0	0	0	0	-			-																
@ Hou		S	7	4	3	0.0	0.0	0	1	0	0	0		•					W		6	1	5	0.0	0.0	0	1	1	1	0				
	9-7	16/16	139	84	55	2.5	13.5	11	11	0	0	0	1	0	1 53	t (L	S	5	3	2	0.0	0.0	0	0	0	0	0	0	0 () ()
@ NE	W	S	12	8	4	0.0	0.0	0	3	0	0	0	0	0	0 () (Jan 2	Mia																
@ Bal	W	S	9	8	1	0.0	0.0	2	0	0	0	0	0	0	0 () (Jan 9	@ Hou																
@ KC	L	S	1	0	1	0.0	0.0	0	0	0	0	0	0	0	0 () (Totals		9-5	9/9	48	28	20	0.0	0.0	1	2	2	1	0	2	0 1	()
	2-1	3/3	22	16	6	0.0	0.0	2	3	0	0	0	0	0	0 () (
	Opp @ Mia Hou Q Jax Phi @ Buf Bal @ LAC @ Ind @ Hou NYJ Ja NYG Was Ind Opp @ Cle Ind @ Q Jax Buf @ Den LAC TB @ Car KC Jax @ Ind Was RC Upax	Opp W/L @ Mia	@ Mia	Opp	Opp	Mia	Mia	Opp	Mise Mise	Mia	New Note	Opp	Opp	Opp	Opp	Opp W/L P/S Tot Solo Asst SkYds QBP TFL Int-Yds -TD PD FF FR-Yds @ Mia L IA Hou W P 0	Mile	Opp	Opp	Oppoin O	Pick Pick Pick Pick Steve Pick	Pick Pick		Section Sect	Part	Part	Date Date	Date Date	Sept Sept	Dop	No	Dop	Opp	

					RAS	HAA	NE	VAN	IS' N	FL S	TAT	ISTI	CS						
REGU	LAR SEASON			TAC	KLES						INT	ERCE	PTIO	NS		FUN	/BLE	S	
Year	Team	GP	GS	Tot	Solo	Asst	Sk	Yds	QBP	TFL	No	Yds	Lg	TD	PD	FF	FR	Yds	SpT
2018	Tennessee	15	7	63	42	21	0.0	0.0	6	2	0	0	Ō	0	3	0	0	0	0
2019	Tennessee	16	16	139	84	55	2.5	13.5	11	11	0	0	0	0	1	0	1	53t	0
2020	Tennessee	16	16	96	59	37	0.5	0.5	6	1	0	0	0	0	5	0	1	25	0
2021	Tennessee	9	9	48	28	20	0.0	0.0	1	2	2	1	1	0	2	0	1	0	0
NFL T	otals	56	48	346	213	133	3.0	14.0	24	16	2	1	1	0	11	0	3	53t	0
PLAY	OFFS			TAC	KLES						INT	ERCE	PTIO	NS		FUN	/BLE	S	
Year	Team	GP	GS	Tot	Solo	Asst	Sk	Yds	QBP	TFL	No	Yds	Lg	TD	PD	FF	FR	Yds	SpT
2019	Tennessee	3	3	22	16	6	0.0	0.0	2	3	0	0	0	0	0	0	0	0	0
2020	Tennessee	1	1	9	5	4	0.0	0.0	1	1	0	0	0	0	0	0	0	0	0
NFL T	otals	4	4	31	21	10	0.0	0.0	3	4	0	0	0	0	0	0	0	0	0

Single-Game Highs

Tackles - 14 vs. Tampa Bay (10/27/19)

Sacks - 1 (Twice, last vs. Jacksonville 11/24/19)

Tackles for Loss - 2 (Twice, last vs. New Orleans 12/22/19)

Interceptions - 1 (Twice, last vs. Jacksonville 12/12/21)

Quarterback Pressures - 2 (Four times, vs. Houston 12/15/19)

Fumble Recovery - 1 (Three times, last vs. Kansas City 10/24/21)

Passes Defensed - 2 at Jacksonville (12/13/20)


Playoff Single-Game Highs

Tackles - 12 at New England (1/4/20)

Tackles For Loss - 3 at New England (1/4/20)

Additional Statistics

Touchdowns - 1, 53-yard fumble return vs. Kansas City (11/10/19)



MATTHIAS

SAFETY • 5'11" • 209 LBS • COLLEGE: NOTRE DAME ACQUIRED: UNRESTRICTED FREE AGENT (NYJ) - 2021 NFL EXPERIENCE (NFL/TITANS): 6/1 • HOMETOWN: CHARLOTTE, N.C. GAMES PLAYED/GAMES STARTED: 80/18 (PLAYOFFS: 0/0)

PRO: The Titans signed Matthias Farley as an unrestricted free agent during the 2021 offseason to add depth and experience in the secondary and on special teams units. The 5-foot-11-inch, 209-pound safety amassed 132 tackles, three interceptions, 14 passes defensed, two forced fumbles and a fumble recovery, while adding 27 tackles on special teams in his first five NFL seasons (2016-20) with the Indianapolis Colts and N.Y. Jets.

CAREER HIGHLIGHTS:

- In 2020, Farley was named a team captain for the Jets and led the team with seven special teams tackles.
- In 2017, Farley started 15 games at safety for the Colts and posted a career-high 95 tackles to go along with two interceptions, seven passes defensed, a forced fumble and a fumble recovery.

TITANS TIDBITS:

- Farley did not start playing football until his junior year of high school. He played soccer his first two years at Christian High School in Charlotte, N.C.
- Farley is a two-time recipient of the prestigous N.Y. Jets Marty Lyons Award (2019-2020) given by the community relations staff to the player who gives from the heart through charity and community involvement.

CAREER TRANSACTIONS:

- The Charlotte, N.C., native was originally signed by the Arizona Cardinals as a rookie free agent on May 2, 2016.
- · Waived by the Cardinals on Sept. 3, 2016.
- Claimed off waivers by the Indianapolis Colts on Sept. 4, 2016.
- Waived by the Colts on Aug. 26, 2019.
- Signed by the N.Y. Jets as a free agent on Aug. 30, 2019.
- · Released by the Jets on Sept. 5, 2020 and re-signed by the team two days later.
- Signed by the Titans as an unrestricted free agent on March 30, 2021.

SEASON RECAPS:

2021 (14/0 - Tennessee): Tied for second on the team with nine special teams tackles. Has led or tied for the team lead in special teams tackles four times in 2021 (vs. IND, at NYJ, vs. NO, at NE).

- Against Arizona (9/12), made his Titans debut as a reserve on special teams. Completed a six-yard pass to Amani Hooker on a fake punt late in the first quarter.
- At Seattle (9/19), saw action as a reserve on special teams.
- · Against Indianapolis (9/26), tied for the team lead with a special teams tackle on coverage units.
- At N.Y. Jets (10/3), notched a special teams tackle on coverage units.
- At Jacksonville (10/10), played as a reserve on special teams.
- Against Buffalo (10/18), saw action as a reserve on special teams.
- Against Kansas City (10/24), played as a reserve at safety and collected three tackles, a forced fumble and a fumble recovery. Recovered a Patrick Mahomes fumble that was forced by Kevin Byard late in the second quarter. Forced a Mecole Hardman fumble that was recovered by Rashaan Evans with less than 30 second remaining in the contest.
- At Indianapolis (10/31), saw action as a reserve on special teams.
- At L.A. Rams (11/7), played as a reserve on special teams.
- Against New Orleans (11/14), led the team with four special teams tackles on coverage units.
- Against Houston (11/21), saw action as a reserve on special teams.
- At New England (11/28), tied for the team lead with two special teams
- · Against Jacksonville (12/12), played as a reserve on special teams and

saw limited snaps at safety where he recorded a tackle in the shutout victory.

• At Pittsburgh (12/19), notched a special teams tackle on coverage units.

2020 (16/2 - N.Y. Jets): Selected as a team captain by his teammates prior to the start of the season. Appeared in all 16 games with two starts at safety. Registered 16 tackles, three passes defensed and a team-best seven special teams stops.

• At Seattle (12/13), started at safety and posted a season-high eight tackles.

2019 (13/0 - N.Y. Jets): Appeared in 13 games primarily on special teams in his first season with the Jets. Collected a career-best eight special teams

• Against N.Y. Giants (11/10), posted two special teams tackles on coverage units.

2018 (5/1 - Indianapolis): Saw action in five games with a start at safety. Was placed on injured reserve on Oct. 12, 2018. Registered 17 tackles, an interception, four passes defensed and a forced fumble. Notched two special teams tackles.

• At New England (10/4), recorded six tackles and picked off a Tom Brady pass intended for Chris Hogan in the third quarter. Deflected a Brady pass intended for Rob Gronkowski that was then intercepted by Najee Goode late in the third quarter.

2017 (16/15 - Indianapolis): Appeared in all 16 games for the second consecutive season with 15 starts at safety. Finished third on the squad with a career-best 95 tackles. Notched two interceptions, seven passes defensed, a forced fumble and a fumble recovery. Added three special teams tackles.

- At L.A. Rams (9/10), made his first career start at safety and posted 10 tackles.
- At Seattle (10/1), collected 10 tackles and snared his first career interception off of Russell Wilson in the second quarter.
- Against Jacksonville (10/22), notched four tackles, a forced fumble and a fumble recovery.
- At Buffalo (12/10), posted nine tackles and an interception of Joe Webb late in the fourth quarter.

2016 (16/0 - Indianapolis): Appeared in all 16 games as a reserve during his rookie campaign. Played 80 percent of the Colts' special teams snaps, the 10th most in the league. Registered four tackles on defense and seven special teams stops.

- Against Detroit (9/11), made his NFL debut as a reserve on special teams.
- At N.Y. Jets (12/5), collected two special teams tackles on coverage units.

COLLEGE:

- Played in 52 games with 26 starts in four seasons at Notre Dame and recorded 192 tackles, 9.5 tackles for loss, 3.5 sacks, eight interceptions, 13 passes defensed and a forced fumble. Collected 40 or more tackles in all four years with the Fighting Irish.
- · As a senior (2015), appeared in all 13 games with three starts and collected 41 tackles, one forced fumble, an interception and two passes
- As a junior (2014), saw action in 13 games with four starts and set career highs with 53 tackles, 6.5 tackles for loss, 3.5 sacks, four interceptions and five passes defensed. His four interceptions tied for the team lead and he ranked second on the team in sacks.

- As a sophomore (2013), played in 13 games with eight starts and recorded 49 tackles, two interceptions and five passes defensed.
- As a redshirt freshman (2012), moved to safety and started a career-high
 11 of 13 games played in his first year on defense. Helped Notre Dame
 finish the regular season 12-0 and earn spot in BCS National Championship
 Game. Tallied 49 tackles, two tackles for loss and an interception.
- As a freshman (2011), redshirted while beginning his collegiate career as a wide receiver.
- Graduated in May 2015 with a degree in Film, Television and Theatre from Notre Dame.

PERSONAL:

- Attended Christian (Charlotte, N.C.) High School where he helped lead team to a state title as a senior after they were state runners-up during his junior season.
- As a senior, earned All-State honors as a wide receiver and all-county honors as a defensive back from the Charlotte Observer as a senior.
 Registered 10 touchdown catches on offense and totaled 49 tackles and an interception on defense.
- Follow Farley on Twitter at @mfarley41.
- Born Matthias Farley on July 15, 1992 in Charlotte, N.C.

2021 Ten	nessee 1	Titans	;																Nov 28	@ NE	1	n	0	0	0	0.0	0.0	0	0	0	0	0	0	0	0	n
Date	Орр	W/L	P/S	Tot S	olo A	sst	Sk	- Yds	QBP	TFL	Int - \	Yds -	TD I	PD	FF I	FR - ۱	/ds S	βpΤ	Dec 12	Jax	W	D	1	1	0	0.0	0.0	0	0	0	0	0	0	0	0	0
Sept 12	Ari	L	р	0	0	0	0.0	0.0	0	0	0	0	0	0	0	0	0	0	Dec 19	@ Pit	L	p	0	0	0	0.0	0.0	0	0	0	0	0	0	0	0	0
Sept 19	@ Sea	W	p	0	0	0	0.0	0.0	0	0	0	0	0	0	0	0	0	0	Dec 23	SF																
Sept 26	Ind	W	р	0	0	0	0.0	0.0	0	0	0	0	0	0	0	0	0	1	Jan 2	Mia																
Oct 3	@ NYJ	L	p	0	0	0	0.0	0.0	0	0	0	0	0	0	0	0	0	1	Jan 9	@ Hou																
Oct 10	@ Jax	W	p	0	0	0	0.0	0.0	0	0	0	0	0	0	0	0	0	0	Totals		9-5	14/0	4	3	1	0.0	0.0	0	0	0	0	0	0	1	1	0
Oct 18	Buf	W	р	0	0	0	0.0	0.0	0	0	0	0	0	0	0	0	0	0																		
Oct 24	KC	W	p	3	2	1	0.0	0.0	0	0	0	0	0	0	1	1	0	0																		
Oct 31	@ Ind	W	р	0	0	0	0.0	0.0	0	0	0	0	0	0	0	0	0	0																		
Nov 7	@ LAR	W	p	0	0	0	0.0	0.0	0	0	0	0	0	0	0	0	0	0																		
Nov 14	NO	W	p	0	0	0	0.0	0.0	0	0	0	0	0	0	0	0	0	4																		
Nov 21	Hou	L	p	0	0	0	0.0	0.0	0	0	0	0	0	0	0	0	0	0																		

				N	IATT	HIAS	FA	RLE	Y'S	NFL	STA	TIST	rics						
REGU	LAR SEASON			TAC	KLES						INT	ERCE	PTIOI	NS		FUN	/IBLES	S	
Year	Team	GP	GS	Tot	Solo	Asst	Sk	Yds	QBP	TFL	No	Yds	Lg	TD	PD	FF	FR	Yds	SpT
2016	Indianapolis	16	0	4	4	0	0.0	0.0	NA	NA	0	0	0	0	0	0	0	0	7
2017	Indianapolis	16	15	95	58	37	0.0	0.0	NA	NA	2	9	9	0	7	1	1	0	3
2018	Indianapolis	5	1	17	10	7	0.0	0.0	NA	NA	1	7	7	0	4	1	0	0	2
2019	N.Y. Jets	13	0	0	0	0	0.0	0.0	NA	NA	0	0	0	0	0	0	0	0	8
2020	N.Y. Jets	16	2	16	6	10	0.0	0.0	NA	NA	0	0	0	0	3	0	0	0	7
2021	Tennessee	14	0	4	3	1	0.0	0.0	0	0	0	0	0	0	0	1	1	0	9
NFL T	otals	80	18	136	81	55	0.0	0.0	0	0	3	16	9	0	14	3	2	0	36

Single-Game Highs

Tackles - 10 (Three times, last vs. Denver 12/14/17)

Interceptions - 1 (Three times, last at New England 10/4/18)

Forced Fumble - 1 (Three times, last vs. Kansas City 10/24/21)

Fumble Recovery - 1 (Twice, last vs. Kansas City 10/24/21)

Passes Defensed - 2 (Three times, last vs. Cleveland 12/27/20)

Additional Statistics

Pass Attempts - 1 for 1 for 6 yards vs. Arizona (9/12/21)



86 FIRKSER

TIGHT END • 6'2" • 246 LBS • COLLEGE: HARVARD

ACQUIRED: FREE AGENT - 2018 • NFL EXPERIENCE (NFL/TITANS): 4/4

HOMETOWN: MANALAPAN, N.J.

GAMES PLAYED/GAMES STARTED: 55/3 (PLAYOFFS: 4/0)

PRO: The Titans signed Anthony Firkser during the 2018 offseason to add competition and depth to the tight end position. The 6-foot-2-inch, 246-pounder out of Harvard appeared in 16 contests with one start during his third season in Tennessee in 2020. He was originally signed as a rookie free agent by the New York Jets following the 2017 NFL Draft and has also spent time on the Kansas City Chiefs practice squad.

CAREER HIGHLIGHTS:

- In 2020, Firkser appeared in all 16 games for the first time in his career and finished the season with career-highs in receptions (39) and receiving yards (387) to go along with one touchdown.
- Firkser recorded his first career 100-yard game in 2020 against Houston (10/18). He caught a career-high eight passes for 113 yards and one touchdown, including a career-long catch of 45.
- In his second season with the Titans, Firkser appeared in 15 games and posted 14 receptions for 204 yards with a touchdown.
- In 2019, Firkser made his postseason debut and appeared in all three games while leading the team with two touchdown catches. He became the first NFL player from Harvard to score a touchdown in a postseason game.
- In 2018, Firkser made his NFL debut against Houston (9/16) and scored his first career touchdown against New York Jets (12/2). He appeared in 12 contests on the season.

TITANS TIDBITS:

- In June 2021, Firkser hosted the Anthony Firkser Football Camp, a kids skills camp in Nashville, which benefitted the Caring Hearts organization that aims to help those living in poverty in Nashville and Mexico.
- Firkser grew up playing basketball and both roller and ice hockey at elite levels and didn't begin playing football until his sophomore year of high school.
- In the offseason, Firkser volunteers with his former high school football coach to help train and give advice to aspiring young football players in his hometown community of Manalapan, N.J.

CAREER TRANSACTIONS:

- The Manalapan, N.J., native was originally signed by the New York Jets as an undrafted free agent on May 5, 2017.
- Released by the Jets on Sept. 2, 2017.
- Signed by the Kansas City Chiefs to the team's practice squad on Nov. 29, 2017.
- Signed by the Chiefs to a future's contract on Jan. 8, 2018.
- Released by the Chiefs on April 30, 2018.
- Signed by the Titans as a free agent on May 14, 2018 following a rookie minicamp tryout.
- Waived by the Titans on Sept. 17, 2018 and signed to the team's practice squad a day later.
- Signed by the Titans to their active roster from the practice squad on Oct. 9, 2018.

SEASON RECAPS:

2021 (12/1 - Tennessee): Ranks fourth on the team with 26 receptions. Has tied for the team lead in receptions twice in 2021 (at JAX, vs. JAX).

- Against Arizona (9/12), saw action as a reserve at tight end and hauled in three passes for 19 yards.
- At Seattle (9/19), was inactive.
- Against Indianapolis (9/26), was inactive.
- At N.Y. Jets (10/3), started at tight end and snared three receptions for 23 yards.

- At Jacksonville (10/10), saw action as a reserve at tight end and tied for the team lead with three catches for 33 yards.
- Against Buffalo (10/18), played as a reserve at tight end and snared one pass for 11 yards.
- Against Kansas City (10/24), saw action as a reserve at tight end and notched one catch for nine yards.
- At Indianapolis (10/31), played as a reserve at tight end and snared one reception for eight yards. Extended the Titans' opening touchdown drive with an eight-yard reception on third-and-three in the first quarter. Recovered a pivotal fumble by Tyquan Lewis after a Ryan Tannehill interception in the second quarter, allowing the Titans to regain possession and score a 57-yard touchdown on the next play from scrimmage.
- At L.A. Rams (11/7), saw action as a reserve at tight end and caught one pass for seven yards.
- Against New Orleans (11/14), played as a reserve at tight end and hauled in one reception for two yards.
- Against Houston (11/21), saw action as a reserve at tight end and caught five passes for 26 yards. Credited with a fumble recovery for a touchdown in the fourth quarter, after Dontrell Hilliard caught a pass and fumbled the ball into the end zone, where Firsker recovered it for the score.
- At New England (11/28), played as a reserve at tight end and caught one pass for seven yards.
- Against Jacksonville (12/12), saw action as a reserve at tight end and tied for the team lead with four receptions for 34 yards. All four of his receptions resulted in first downs with three coming on third down. Kept the Titans' second scoring drive alive with a pair of third-down receptions from Ryan Tannehill: a five-yard hookup on third-and-three and an eight-yard catch on third-and-three in the second stanza. Converted a key third down with a 10-yard grab on third-and-nine during the Titans' final touchdown drive.
- At Pittsburgh (12/19), played as a reserve at tight end and snared two passes for 19 yards. Extended the Titans' final scoring drive with an 11-yard reception on third-and-seven in the second stanza.
- **2020 (16/1, 1/0 Tennessee):** Played in all 16 games with a start at tight end and ranked fourth on the team with a career-high 39 receptions and a career-best 387 receiving yards with a touchdown. Played as a reserve in the postseason contest and caught two passes for 44 yards. Registered a career-best eight receptions and 113 receiving yards against Houston (10/18/20). Led the team lead in receptions once in 2020 (vs. HOU). Led the team in receiving yards once in 2020 (vs. HOU).
- Against Jacksonville (9/20), played as a reserve at tight end and snared four catches for 45 yards. Extended the Titans' second touchdown drive with a 14-yard grab on third-and-six in the first quarter. Hauled in a 16-yard pass setting up a 51-yard Stephen Gostkowski field goal as time expired in the first half. Drew a key pass interference penalty on third-and-five during during the game-winning scoring drive in the fourth quarter.
- Against Buffalo (10/13), started at tight end and hauled in three passes for 19 yards. Kept the Titans' third touchdown drive alive with a 12-yard catch on third-and-four in the second quarter.
- Against Houston (10/18), played as a reserve at tight end and led the team with career-bests in receptions (8) and receiving yards (118) to go along with a touchdown. Totaled two catches for 30 yards during the game-tying drive late in the fourth quarter. Gave the Titans a 7-0 lead with a seven-yard touchdown catch in the opening stanza. Kept the Titans' third touchdown drive alive with a five-yard grab on third-and-five in the second quarter. Hauled in a career-long 45-yard reception over the middle in the third quarter.
- Against Chicago (11/8), saw action as a reserve at tight end and caught three passes for 19 yards. Extended the Titans' first touchdown drive with

a nine-yard catch on third-and-seven in the second quarter. Extended the Titans' final touchdown drive with a 12-yard reception on third-and-four in the final stanza

- Against Indianapolis (11/12), played as a reserve at tight end and caught one pass for five yards. Kept a Titans' scoring drive alive with a five-yard catch on third-and-two early in the second quarter.
- At Baltimore (11/22), saw action as a reserve at tight end and hauled in four receptions for 33 yards. Hauled in a 12-yard catch on third-and-10 late in the third quarter to extend a Titans' scoring drive.
- Against Cleveland (12/6), saw action as a reserve at tight end and grabbed five receptions for 51 yards. Extended a Titans' touchdown drive in the fourth quarter with a six-yard grab on third-and-five.
- Against Detroit (12/20), saw action as a reserve at tight end and snared one reception for 20 yards. Converted a critical third-and-11 to extend a touchdown drive with 20-yard reception late in the third quarter.
- At Houston (1/3), saw action as a reserve at tight end and snared two receptions for 18 yards in the Titans' division-clinching victory. Extended the Titans' opening touchdown drive of the second half with a 12-yard catch on third-and-10 in the third quarter.
- Against Baltimore (1/10), played as a reserve at tight end and snared two receptions for 44 yards. Extended the Titans' opening touchdown drive with a nine-yard grab on third-and-four. Kept the Titans' second scoring drive alive with a 35-yard catch-and-run reception on third-and-one in the first guarter.

2019 (15/1, 3/0 - Tennessee): Saw action in 15 games with one start at tight end and hauled in 14 passes for 204 yards with a touchdown. Was inactive for one contest. Played as a reserve in all three postseason games and snared three receptions for 45 yards with a team-best two receiving touchdowns. Tied for the team lead in receptions twice in 2019 (at IND, at NE). Led the team in receiving yards once in 2019 (at NE).

- At Denver (10/13), played as a reserve at tight end and snared one reception for 25 yards. Made a leaping 25-yard grab over the middle on third-and-12 late in the fourth quarter.
- Against L.A. Chargers (10/20), saw action as a reserve at tight end and hauled in one pass for 27 yards. Helped set up a Titans' touchdown with a 27-yard catch late in the third stanza.
- Against Tampa Bay (10/27), played as a reserve at tight end and hauled in three receptions for 43 yards.
- Against Kansas City (11/10), played as a reserve at tight end and snared three receptions for 36 yards with a touchdown. Cut the Chiefs' lead to 10-7 with a diving nine-yard touchdown catch in the second quarter. Set up the game-winning score with a 20-yard grab over the middle with less than a minute remaining in the fourth quarter.
- At Indianapolis (12/1), saw action as a reserve at tight end and tied for the team lead with three catches for 22 yards. Extended the Titans' opening touchdown drive with a four-yard grab on third-and-two in the first quarter.
- At Oakland (12/8), played as a reserve at tight end and hauled in one reception for 39 yards. Set up a Titans' field goal attempt with a career-long 39-yard reception late in the second quarter.
- Against Houston (12/15), made his first career start at tight end and posted one catch for seven yards.
- At New England (1/4), played as a reserve at tight end in his postseason debut and tied for the team lead with two catches for a team-best 23 yards and a touchdown. Became the first NFL player from Harvard to score a touchdown in a postseason game. Gave the Titans a 7-3 lead with a 12-yard touchdown grab on third-and-10 in the first quarter. Converted a key third-and-eight with an 11-yard catch along the sideline allowing the offense to run more clock late in the fourth quarter.
- At Kansas City (1/19), played as a reserve at tight end and snared a touchdown. Cut the Chiefs' lead to 35-24 with a 22-yard touchdown reception in the final quarter.

2018 (12/0 - Tennessee): Played in 12 games in his first season with the Titans. Collected 19 receptions for 225 yards with a touchdown. Was inactive for one contest. Spent three weeks on the team's practice squad early in the season. Tied for the team lead in receptions twice in 2018 (vs. BAL, vs. NYJ). Tied for the team lead in receiving yards once in 2018 (at IND). Saw action in his first career NFL game against Houston (9/16/18). Registered his first career touchdown against N.Y. Jets (12/2/18).

- Against Houston (9/16), made his NFL debut as a reserve tight end and on special teams.
- Against Baltimore (10/14), played as a reserve at tight end and tied for the team lead with two receptions for 25 yards. Snared his first career reception on an 18-yard pass on third-and-six in the second quarter.

- Against New England (11/11), saw action as a reserve at tight end and hauled in one reception for 11 yards. Extended the Titans' third touchdown drive with a leaping, 11-yard grab on third-and-two late in the second quarter.
- At Indianapolis (11/18), played as a reserve at tight end and tied for the team lead with 44 receiving yards on three catches. Extended the Titans' touchdown drive with a 28-yard reception on third-and-eight in the fourth quarter.
- At Houston (11/26), saw action as a reserve at tight end and set career highs with four receptions and 52 receiving yards.
- Against N.Y. Jets (12/2), played as a reserve at tight end and snared three catches for 42 yards with his first career touchdown. Cut the Jets' lead to 16-6 with his first career touchdown, a 12-yard reception, just before halftime. Hauled in a 25-yard catch during the Titans' game-winning touchdown drive.
- Against Jacksonville (12/6), saw action as a reserve at tight end and snagged three passes for 27 yards. Kept the Titans' initial touchdown drive of the second half alive with a 10-yard catch on third-and-eight in the third quarter.
- Against Washington (12/22), saw action as a reserve at tight end and hauled in two receptions for 16 yards. Kept the Titans' second scoring drive alive with a 12-yard catch-and-run reception on third-and-11 in the second quarter.

2017 (0/0 - Kansas City): Spent training camp with the Jets but was released prior to the start of the regular season. Signed to the Chiefs practice squad for the final five weeks of the regular season and during the playoffs.

COLLEGE:

- Appeared in 29 games with 24 starts over four seasons at Harvard (2013-16) and caught 99 passes for 1,559 yards and 14 touchdowns. Ranks 12th all-time in school history in receptions, ninth all-time in receiving yards and sixth all-time in touchdown receptions. Named to the All-Ivy League second team as both a junior and sophomore.
- As a senior (2016), started all 10 games for Harvard and made 45 receptions for 702 yards and seven touchdowns.
- As a junior (2015), started nine games and caught 22 passes for 372 yards and three touchdowns. Named to the All-Ivy League second team for the second consecutive season.
- As a sophomore (2014), appeared in 10 games for Harvard and made 32 catches for 485 yards and four touchdowns. Tied for first on the team in touchdown receptions and ranked second on the squad in both catches and yards. Named to the All-Ivy second team.
- As a freshman (2013), did not see game action.
- Graduated from Harvard in 2017 with a degree in applied mathematics.

- Attended Manalapan (N.J.) High School, where he was named All-Shore
 Offensive Player of the Year as a senior wide receiver. Also was a two-time
 All-Shore first team selection.
- Set Manalapan's records in receptions (110), receiving yards (2,118) and touchdown receptions (19).
- Was also a four-year letter winner in basketball.
- He enjoys pencil drawings, jigsaw puzzles and playing online collectible card games.
- Brother, Josh, played football at Wagner.
- Son of Alex and Donna Firkser.
- Follow Firkser on Instagram at @asapfirk.
- Born Anthony Paul Firkser on Feb. 19, 1995 in Manalapan, N.J.

					1	ANTH	ONY	FIR	KSER	r's G	AM	IE-B	Y-G	AME					
2018 Ten	nesse	Titans			RE	CEIVING				2020 Ten	nesse	e Titans			RE	CEIVING			
Date		Opp.	W/L	P/S	No	Yds	Avg	Lg	TD	Date		Opp.	W/L	P/S	No	Yds	Avq	Lg	TD
Sept 9	@	Mia	L	IA				-9		Sept 14	@	Den	W	р	2	5	2.5	6	0
Sept 16		Hou	W	р	0	0		0	0	Sept 20	Ŭ	Jax	W	p	4	45	11.3	16	0
Sept 23	@	Jax	W	PS						Sept 27	@	Min	W	p	0	0		0	0
Sept 30		Phi	W	PS						Oct 13	Ŭ	Buf	W	S	3	19	6.3	12	0
Oct 7	@	Buf	L	PS						Oct 18		Hou	W	р	8	113	14.1	45	1
Oct 14		Bal	L	р	2	25	12.5	18	0	Oct 25		Pit	Ľ	p	2	7	3.5	4	0
Oct 21	@	LAC	L	p p	0	0		0	0	Nov 1	@	Cin	Ĺ	p	2	36	18.0	26	0
Nov 5	@	Dal	W	р	0	0		0	0	Nov 8	۳	Chi	W	p D	3	19	6.3	12	0
Nov 11		NE	W	p	1	11	11.0	11	0	Nov 12			L	'	1	5	5.0	5	0
Nov 18	@	Ind	Ĺ	D	3	44	14.7	28	0		@	Ind Bal	W	р	4	33			
Nov 26	@	Hou	Ĺ	D	4	52	13.0	20	0	Nov 22	@			p			8.3	12	0
Dec 2	-	NYJ	W	D	3	42	14.0	25	1	Nov 29	@	Ind	W	p	0	0	40.0	0	0
Dec 6		Jax	W	D	3	27	9.0	16	0	Dec 6	_	Cle	L	р	5	51	10.2	14	0
Dec 16	@	NYG	W	D	0	0	-	0	0	Dec 13	@	Jax	W	р	1	5	5.0	5	0
Dec 22		Was	W	n D	2	16	8.0	12	0	Dec 20	_	Det	W	р	1	20	20.0	20	0
Dec 30		Ind	ï	D	1	8	8.0	8	0	Dec 27	@	GB	L	р	1	11	11.0	11	0
Totals		1110	9-7	12/0	19	225	11.8	28	1	Jan 3	@	Hou	W	р	2	18	9.0	12	0
Totalo			٠.	12/0			1110			Totals			11-5	16/1	39	387	9.9	45	1
2019 Ten	nesse	Titans			RF	CEIVING				Playoffs									
Date		Opp.	W/L	P/S	No	Yds	Avg	Lg	TD	Jan 10		Bal	L	р	2	44	22.0	35	0
Sept 8	@	Cle	W	р	0	0		 0	0	Totals			0-1	1/0	2	44	22.0	35	0
Sept 15	•	Ind	Ĺ	p	0	0		0	0										
Sept 19	@	Jax	Ĺ	p	0	0		0	0	2021 Ten	nesse				RE	CEIVING			
Sept 29	@	Atl	W	ΙÄ					·	Date		Орр.	W/L	P/S	No	Yds	Avg	Lg	TD
Oct 6	•	Buf	Ĺ	D	0	0		0	0	Sept 12		Ari	L	р	3	19	6.3	11	0
Oct 13	@	Den	Ĺ	D	1	25	25.0	25	0	Sept 19	@	Sea	W	ΙÀ					
Oct 20	•	LAC	W	D	1	27	27.0	27	0	Sept 26		Ind	W	IA					
Oct 27		TB	W	n	3	43	14.3	23	0	Oct 3	@	NYJ	L	S	3	23	7.7	10	0
Nov 3	@	Car	Ĺ	n n	0	0	-	0	0	Oct 10	@	Jax	W	р	3	33	11.0	14	0
Nov 10	•	KC	W	n	3	36	12.0	20	1	Oct 18		Buf	W	p	1	11	11.0	11	0
Nov 24		Jax	W	D	0	0	-	0	0	Oct 24		KC	W	p	1	9	9.0	9	0
Dec 1	@	Ind	W	D	3	22	7.3	13	0	Oct 31	@	Ind	W	р	1	8	8.0	8	0
Dec 8	@	Oak	W	D	1	39	39.0	39	0	Nov 7	@	LAR	W	D	1	7	7.0	7	0
Dec 15	_	Hou	ï	S	1	7	7.0	7	0	Nov 14	9	NO	W	p	1	2	2.0	2	0
Dec 22		NO	Ĺ	D	0	0	-	0	0	Nov 21		Hou	Ľ	p D	5	26	5.2	7	0
Dec 29	@	Hou	W	D	1	5	5.0	5	0	Nov 21	@	NE	L	р	1	7	7.0	7	0
Totals			9-7	15/1	14	204	14.6	39	1	Dec 12	٣	Jax	W	'	4	34	8.5	11	0
Playoffs			• •	. •			•		·	Dec 12 Dec 19	@	Jax Pit	VV L	p p	2	3 4 19	9.5	11	0
Jan 4	@	NE	W	D	2	23	11.5	12t	1	Dec 19 Dec 23	w	SF	L	þ	۷	19	3.0	11	U
Jan 11	@	Bal	W	p p	0	0	-	0	0										
Jan 19	@	KC	ï	D D	1	22	22.0	22t	1	Jan 2	@	Mia							
Totals	۳	110	2-1	3/0	3	45	15.0	22t	2	Jan 9	@	Hou	٥.	40/4	00	400	7.0	44	
iouis				0/0	v	70	10.0		-	Totals			9-5	12/1	26	198	7.6	14	0

ANTHONY FIRKSER'S NFL STATISTICS REGULAR SEASON RECEIVING RUSHING Year Team GP GS No Yds TD Att Yds Avg Lg TD Avg Lg 2017 Kansas City Practice Squad 2018 Tennessee 0 19 225 28 0 0 0 0 12 11.8 1 2019 Tennessee 15 14 204 14.6 39 1 0 0 0 0 1 2020 Tennessee 16 39 387 9.9 45 1 0 0 0 0 1 2021 Tennessee 12 26 198 7.6 14 0 0 1 0 0 0 **NFL Totals** 55 3 98 1,014 10.3 45 3 0 0 0 **PLAYOFFS RECEIVING RUSHING** GP GS TD Year Team No Yds Avg Lg Att Yds Avg TD Lg 3 2 0 2019 Tennessee 3 0 45 15.0 22t 0 0 0 2020 Tennessee 2 44 22.0 35 0 0 0 0 0 1 0 **NFL Totals** 89 17.8 35 0

Single-Game Highs

Receptions - 8 vs. Houston (10/18/20) Receiving Yards - 113 vs. Houston (10/18/20) Long Reception - 45 vs. Houston (10/18/20)

Touchdowns - 1 (Three times, last vs. Houston 10/18/20)


Additional Career Statistics

Misc. Tackles - 1 (2020), 1 (2021) Fumble Recovery - 3 (2021)

Fumble Recovery for Touchdown - 1 vs. Houston (11/21/21)

Playoff Single-Game Highs

Receptions - 2 (Twice, last vs. Baltimore 1/10/21)
Receiving Yards - 44 vs. Baltimore (1/10/21)
Long Reception - 35 vs. Baltimore (1/10/21)
Touchdowns - 1 (Twice, last at Kansas City 1/19/20)



FOREMAN

RUNNING BACK • 6'1" • 236 LBS • COLLEGE: TEXAS

ACQUIRED: FREE AGENT - 2021 • NFL EXPERIENCE (NFL/TITANS): 4/1

HOMETOWN: TEXAS CITY, TEXAS

GAMES PLAYED/GAMES STARTED: 23/3 (PLAYOFFS: 1/0)

PRO: The Titans originally signed D'Onta Foreman to the practice squad during Week 4 of the 2020 season to bring depth and experience to the running back corps. He was brought back to the team midway through the 2021 campaign after Derrick Henry suffered an injury. The 6-foot-1-inch, 236-pounder was originally drafted by the Houston Texans in the third round (89th overall) of the 2017 NFL Draft. The University of Texas product appeared in 11 NFL contests with one start over two seasons (2017-18) for the Texans and posted 326 rushing yards on 85 carries with two rushing touchdowns, as well as eight catches for 111 yards with a receiving score. He saw action as a reserve in six games with the Titans in 2020. The Texas City, Texas native has also spent time with the Indianapolis Colts and Atlanta Falcons.

TITANS TIDBITS:

- Foreman was a consensus All-American in 2016, making him the first Texas running back to earn those honors since Ricky Williams in 1998.
 Foreman also won the 2016 Doak Walker Award, the 2016 Earl Campbell Tyler Rose Award, and was a 2016 Heisman Trophy candidate.
- His twin brother, Armanti, was a wide receiver for the Longhorns.
- Foreman's son, D'Onta Jr., was born prematurely in September 2016 and passed away on Nov. 5, 2016 due to an intestinal infection. On the day of his passing, Foreman carried Texas to a road win at Texas Tech and rushed 33 times for 341 yards and three touchdowns, all career-high marks. "It was just something about that game, it was like, 'I'm doing it for my son. I'm leaving it all out here," Foreman said.
- Foreman founded the D'Onta Foreman Family Foundation, which advocates for fathers to become more involved in their children's lives.

CAREER TRANSACTIONS:

- The Texas City, Texas native was originally selected by the Houston Texans in the third round (89th overall) of the 2017 NFL Draft.
- Waived by the Texans on Aug. 4, 2019.
- Claimed off of waivers by the Indianapolis Colts on Aug. 5, 2019.
- Waived by the Colts on Aug. 24, 2019.
- Signed by the Titans to the team's practice squad on Sept. 29, 2020.
- Activated from the practice squad to the active roster standard elevation on Oct. 31, 2020.
- Signed by the Titans to their active roster from the practice squad on Nov. 7. 2020.
- Signed by the Atlanta Falcons as a free agent on Aug. 9, 2021.
- Released by the Falcons on Aug. 31, 2021 and signed to the team's practice squad a day later.
- Released by the Falcons from their practice squad on Sept. 3, 2021.
- Signed by the Titans to their practice squad on Nov. 2, 2021.
- Signed by the Titans to their active roster from the practice squad on Nov. 6, 2021.

SEASON RECAPS:

2021 (6/2 - Tennessee): Ranks second on the team with a career-high 348 rushing yards. Has led the team in rushing yards four times in 2021 (at LAR, vs. NO, vs. JAX, at PIT). Has two career 100-yard rushing performances (including the playoffs), both in 2021 (at NE, at PIT)

- At L.A. Rams (11/7), made his season debut as a reserve at running back and led the team with 29 rushing yards on five carries.
- Against New Orleans (11/14), started at running back and led the team with 30 rushing yards on 11 carries. Hauled in two receptions for 48 yards, including a career-long 39-yard catch. Set up the Titans' final field goal with a 39-yard reception on a screen to the Saints' nine-yard line early in the

fourth quarter.

- Against Houston (11/21), played as a reserve at running back and carried the ball seven times for 25 yards. Hauled in one reception for 15 yards.
- At New England (11/28), played as a reserve at running back and rushed a career-high 19 times for a career-best 109 yards. Caught one pass for three yards out of the backfield. Combined with Dontrell Hilliard (131 rushing yards) to become the franchise's first duo with at least 100 rushing yards each in the same game since Chris Johnson and LenDale White in 2008.
- Against Jacksonville (12/12), started at running back and led the team with 47 rushing yards on 13 carries with a touchdown. Caught two passes for 15 yards out of the backfield. Gave the Titans an early 7-0 lead with a five-yard touchdown run off left guard in the opening guarter.
- At Pittsburgh (12/19), played as a reserve at running back and led the team with 108 rushing yards on a career-high 22 carries. Hauled in two receptions for 27 yards. Kept the Titans' second scoring drive alive with an eight-yard rush up the middle on third-and-one in the first quarter. Extended the Titans' final scoring drive with a one-yard rumble off left tackle on third-and-one in the second stanza.

2020 (6/0, 0/0 - Tennessee): Appeared in six games in his first season with the Titans. Rushed 22 times for 95 yards and caught a five-yard touchdown pass. Was inactive for four games. Spent three weeks on the team's practice squad. Was elevated to the active roster from the practice squad on gameday once. Was inactive for the postseason contest.

- At Cincinnati (11/1), made his Titans debut as a reserve at running back and rushed five times for 37 yards. It was his first appearance in an NFL contest since 2018.
- Against Chicago (11/8), played as a reserve at running back and carried the ball fives times for 11 yards.
- Against Indianapolis (11/12), saw action as a reserve at running back and rushed seven times for 18 yards while adding a touchdown reception. Gave the Titans and early 7-0 lead with a five-yard touchdown catch in the right flat in the opening stanza.
- At Baltimore (11/22), saw limited action at running back and rushed once for one yard.
- At Indianapolis (11/29), played as a reserve at running back and rushed four times for 28 yards.

2019 (0/0 - Indianapolis): Spent a portion of training camp with the Colts before being waived-injured.

2018 (1/0; 1/0 - Houston): Appeared in one game and one postseason contest while with the Houston Texans. Finished with two receptions for 28 yards and one touchdown, and rushed seven times for -1 yard in the regular season. Carried the ball once for three yards in the playoffs. Was on the physically unable to perform list Weeks 1-13. Was inactive for Weeks 14-15 and Week 17.

- At Philadelphia (12/23), caught two passes for 28 yards and one touchdown, his first career receiving score, in his season debut.
- Against Indianapolis on Wild Card Weekend (1/5/19), carried the ball once for three yards.

2017 (10/1 - Houston): Saw action in 11 games with one start as a rookie before being placed on injured reserve. Rushed 78 times for 327 yards and two touchdowns, and caught six passes for 83 yards.

- Against Jacksonville (9/10), made his NFL debut and carried the ball once for four yards.
- At New England (9/24), tallied eight rushes for 25 yards and made two

catches for a career-best 65 yards. Led the team with 90 all-purpose yards.

- Against Tennessee (10/1), recorded a career-high 13 carries for 45 yards.
- Against Cleveland (10/15), carried the ball 12 times for 59 yards including a career-long 39-yard gain.
- At Los Angeles Rams (11/12), made his first career start and rushed seven times for 18 yards.
- Against Arizona (11/19), carried the ball 10 times for a career-high 65 yards and two touchdowns. Also caught three passes for 15 yards.

COLLEGE:

- Played in 28 games with 10 starts over three seasons at the University of Texas (2014-16). Totaled 433 carries for 2,782 yards and 20 touchdowns as a Longhorn. His 2,782 rushing yards ranks ninth in school history.
 Posted 15 career 100-yard rushing games, including a school-best 13 consecutive performances to end his career at Texas. Added 13 receptions for 146 yards.
- As a junior (2016), appeared in 11 games with 10 starts and carried the ball 323 times for 2,028 yards and 15 touchdowns. Posted 100-yard rushing games in all 11 contests. Added seven catches for 75 yards. His 2,028 rushing yards were the second-most in program history and in the top 20 for most in a single season in NCAA history. Was a consensus All-American, making him the first Texas running back to earn that honor since Ricky Williams in 1998. Awarded the 2016 Doak Walker Award, the 2016 Earl Campbell Tyler Rose Award, and finished eighth in Heisman Trophy voting. Was a unanimous first-team All-Big 12 selection by conference coaches and Associated Press, Earned first-team All-American recognition by Associated Press, Sporting News, Football Writers Association of America, American Football Coaches Association, ESPN.com, Sports Illstrated, FOX Sports, CBS Sports, Phil Steele and USA Today.
- As a sophomore (2015), saw action in 10 games and rushed 95 times for 681 yards and five touchdowns. Added five receptions for 64 yards.
 Finished eighth in the Big 12 with a team-high 681 rush yards. Ranked seventh in the league with four 100-yard games. Earned second-team Academic All-Big 12 recognition.
- As a true freshman (2014), played in seven games as a reserve and on special teams. Rushed 15 times for 73 yards and caught one seven-yard pass.

- Attended Texas City (Texas) High School where he rushed for 4,382 yards and 61 touchdowns in his career.
- Four-time district honoree and named second-team 4A All-State as a running back by the Associated Press as a senior in 2013 after rushing for 2,102 yards and 31 touchdowns on 202 carries.
- Shared District 24-4A MVP honors with his twin brother, Armanti, in 2013.

- Tabbed first-team All-District 24-4A as a running back and second-team All-District 24-4A as a linebacker as a junior in 2012. Rushed 112 times for 1,073 and 18 touchdowns.
- Ranked as the No. 67 running back nationally and No. 143 player in Texas by 247 Sports.
- Son of Derrick Foreman and Shawn Smith. Has one brother, Armanti. Has a daughter, Nike, and a son, Master.
- Follow Foreman on Twitter @D33_foreman and Instagram at @iamdeeforeman.
- Born D'Onta Foreman on April 24, 1996 in Texas City, Texas.

	D'(ONTA FOREMAN	'S GAME-BY-GAME
2017 Houston Texans	RUSHING	RECEIVING	I 2020 Tennessee Titans RUSHING RECEIVING
Date Opp W/L P/S	Att Yds Avg Lg T	D No Yds Avg Lg TD	Date Opp W/L P/S Att Yds Avg Lg TD No Yds Avg Lg TD
Sept 10 Jax L p	• •	0 0 0 0	Oct 13 Buf W PS
Sept 14 @ Cin W p	12 40 3.3 9	0 0 0 0	Oct 18 Hou W PS
Sept 24 @ NE L p	8 25 3.1 5	0 2 65 32.5 34 0	Oct 25 Pit L PS
Oct 1 Ten W p	13 45 3.5 16	0 0 0 0	Nov 1 @ Cin L p 5 37 7.4 15 0 0 0 - 0 0
Oct 8 KC L p	4 34 8.5 25	0 1 3 3.0 3 0	Nov 8 Chi W p 5 11 2.2 3 0 0 0 - 0 0
Oct 15 Cle W p	12 59 4.9 39	0 0 0 0	Nov 12 Ind L p 7 18 2.6 8 0 1 5 5.0 5t 1
Oct 29 @ Sea L p	0 0	0 0 0 0	Nov 22 @ Bal W p 1 1 1.0 1 0 0 - 0 0
Nov 5 Ind L p	11 37 3.4 8	0 0 0 0	Nov 29 @ Ind W p 4 28 7.0 12 0 0 0 - 0 0
Nov 12 @ LAR L S	7 18 2.6 6	0 0 0 0	Dec 6 Cle L p 0 0 - 0 0 0 - 0 0
Nov 19 Ari W p	10 65 6.5 34t	2 3 15 5.0 8 0	Dec 13 @ Jax W IA
Nov 27 @ Bal	Placed on injured reserve	e on Nov. 22, 2017	Dec 20 Det W IA
Totals 4-12 10/1	78 327 4.2 39	2 6 83 13.8 34 0	Dec 27 @ GB L IA
			Jan 3 @ Hou W IA
2018 Houston Texans	RUSHING	RECEIVING	Totals 8-5 6/0 22 95 4.3 15 0 1 5 5.0 5t 1
Date Opp W/L P/S	Att Yds Avg Lg T	D No Yds Avg Lg TD	Playoffs
Sept 9 @ NE L PUP	•		Jan 10 Bal L IA
Sept 16 @ Ten L PUP			Totals 0-1 0/0 0 0 - 0 0 0 0 - 0 0
Sept 23 NYG L PUP			
Sept 30 @ Ind W PUP			2021 Tennessee Titans RUSHING RECEIVING
Oct 7 Dal W PUP			Date Opp W/L P/S Att Yds Avg Lg TD No Yds Avg Lg TD
Oct 14 Buf W PUP			Nov 7 @ LAR W p 5 29 5.8 11 0 0 0 - 0 0
Oct 21 @ Jax W PUP			Nov 14 NO W S 11 30 2.7 6 0 2 48 24.0 39 0
Oct 25 Mia W PUP			Nov 21 Hou L p 7 25 3.6 9 0 1 15 15.0 15 0
Nov 4 @ Den W PUP			Nov 28 @ NE L p 19 109 5.7 30 0 1 3 3.0 3 0
Nov 18 @ Was W PUP			Dec 12 Jax W S 13 47 3.6 8 1 2 15 7.5 11 0
Nov 26 Ten W PUP			Dec 19 @ Pit L p 22 108 4.9 20 0 2 27 13.5 18 0
Dec 2 Cle W PUP			Dec 23 SF
Dec 9 Ind L IA			Jan 2 Mia
Dec 15 @ NYJ W IA			Jan 9 @ Hou
Dec 23 @ Phi L p	7 -1 -0.1 2	0 2 28 14.0 20t 1	Totals 3-3 6/2 77 348 4.5 30 1 8 108 13.5 39 0
Dec 30 Jax W IA			
Totals 11-5 1/0	7 -1 -0.1 2	0 2 28 14.0 20t 1	
Playoffs			
Jan 5 Ind L p		0 0 0 0	
Totals 0-1 1/0	1 3 3.0 3	0 0 0	

				D'ON	TA FOI	REMA	N'S N	FL STA	TISTIC	S				
REGU	LAR SEASON				RUSI	HING				RECE	IVING			
Year	Team	GP	GS	No	Yds	Avg	Lg	TD	Att	Yds	Avg	Lg	TD	
2017	Houston	10	1	78	327	4.2	39	2	6	83	13.8	34	0	
2018	Houston	1	0	7	-1	-0.1	2	0	2	28	14.0	20t	1	
2020	Tennessee	6	0	22	95	4.3	15	0	1	5	5.0	5t	1	
2021	Tennessee	6	2	77	348	4.5	30	1	8	108	13.5	39	0	
NFL T	otals	23	3	184	769	4.2	39	3	17	224	13.2	39	2	
PLAY	OFFS				R	USHING			RE	ECEIVING	3			
Year	Team	GP	GS	No	Yds	Avg	Lg	TD	Att	Yds	Avg	Lg	TD	
2018	Houston	1	0	1	3	3.0	3	0	0	0	-	0	0	
2020	Tennessee	0	0	0	0	-	0	0	0	0	-	0	0	
NFL T	otals	1	0	1	3	3.0	3	0	0	0	-	0	0	

Single-Game Highs

Rushes - 22 at Pittsburgh (12/19/21)

Rushing Yards - 109 at New England (11/28/21)

Long Rush - 39 vs. Cleveland (10/15/17)

Rushing Touchdowns - 2 vs. Arizona (11/19/17)

Receptions - 3 vs. Arizona (11/19/17)

Receiving Yards - 65 at New England (9/24/17)

Long Reception - 39 vs. New Orleans (11/14/21)

Receiving Touchdowns - 1 (Twice, last vs. Indianapolis 11/12/20)

Playoff Single-Game Highs

Rushes - 1 vs. Indianapolis (1/5/19)

Rushing Yards - 3 vs. Indianapolis (1/5/19)

Long Rush - 3 vs. Indianapolis (1/5/19)



26 KRISTIAN FULTON

CORNERBACK • 5'11" • 197 LBS • COLLEGE: LOUISIANA STATE

ACQUIRED: 2ND ROUND - 2020 • NFL EXPERIENCE (NFL/TITANS): 2/2

HOMETOWN: NEW ORLEANS, LA.

GAMES PLAYED/GAMES STARTED: 16/12 (PLAYOFFS: 1/0)

PRO: The Titans selected Kristian Fulton with the 61st overall pick in the second round of the 2020 NFL Draft. The 5-foot-11 inch, 197-pound defender displays excellent speed when defending vertical routes and has the versatility to play both outside and in the slot. As a rookie in 2020, Fulton saw action in six games and notched 16 tackles, a sack and an interception. The New Orleans, La., native helped guide Louisiana State to a CFP National Championship title as a senior in 2019.

CAREER HIGHLIGHTS:

 As a senior in 2019, Fulton helped LSU secure a National Championship victory over Clemson with a career-high six tackles and one pass defensed.
 He earned second-team All-SEC honors as a senior.

TITANS TIDBITS:

- Fulton and his older brother, Keith, opened an urban wear boutique in Nashville called The Trenches in March 2021. The store which is located on Buchanan Street features a unique blend of fashion, footwear and art. None of the clothing brands in The Trenches are mainstream names.
 Instead, the store features rising designers from New Orleans and other cities across the country. A large variety of sneakers make up another part of the boutique's unique formula.
- Fulton's older brother, Keith, played wide receiver at Louisiana State. Kristian and Keith were teammates in 2018.
- Fulton wears jersey No. 26 to fuel his competitive fire. "It just reminds me every day that I had eight corners selected before me," Fulton told the Official Titans Podcast. Two plus six equals eight, "So, if you add it up, it's a reminder for me every day."
- His grandfather, Louis Fulton, passed away from coronavirus complications on April 6, 2020, just 18 days before Fulton was drafted.
- Fulton was college roommates with current Titans wide receiver Racey McMath while they were at Louisiana State.

CAREER TRANSACTIONS:

 The New Orleans, La., native was selected by the Titans in the second round (61st overall) of the 2020 NFL Draft.

SEASON RECAPS:

2021 (10/10): Ranks second on the team with 11 passes defensed. Has led or tied for the team lead in passes defensed six times in 2021 (vs. ARI, at SEA, at NYJ, vs. NO, at NE, vs. JAX). Placed on injured reserve on Oct. 18. Activated from injured reserve designated to return on Nov. 10.

- Against Arizona (9/12), started at cornerback and collected three tackles and a team-high two passes defensed. Defended a pass intended for A.J. Green in the end zone midway through the first quarter. Broke up a pass intended for Green in the third stanza.
- At Seattle (9/19), started at cornerback and posted a tackle and a pass defensed. Ended a Seahawks' drive by breaking up a deep pass intended for D.K. Metcalf on third-and-two in the fourth quarter.
- Against Indianapolis (9/26), started at cornerback and tallied four tackles and a pass defensed. Halted a Colts' drive by breaking up a pass intended for Michael Pittman Jr. in the first quarter.
- At N.Y. Jets (10/3), started at cornerback and notched three tackles and an interception. Intercepted a Zach Wilson pass intended for Corey Davis in the second quarter.
- At Jacksonville (10/10), started at cornerback and compiled five tackles and a pass defensed before leaving the game in the fourth quarter with an injury. Defended a third-and-eight pass intended for Jamal Agnew late in the second quarter.

- Against New Orleans (11/14), returned to the lineup as a starter at cornerback and collected two tackles and a team-best two passes defensed. Broke up a pass intended for Taysom Hill early in the third quarter. Defended a pass intended for Tre'Quan Smith in the final quarter.
- Against Houston (11/21), started at cornerback and totaled three tackles.
- At New England (11/28), recorded four tackles with a pass defensed. Broke up a pass intended for Jakobi Meyers in the third stanza.
- Against Jacksonville (12/12), posted four tackles, an interception and another pass defensed in the shutout victory. Intercepted a Trevor Lawrence deep pass intended for Jaydon Mickens on third-and-eight in the fourth quarter. Broke up a pass intended for Laquon Treadwell in the final stanza.
- At Pittsburgh (12/19), notched three tackles.

2020 (6/2, 1/0): Played in six games with two starts at cornerback as a rookie and registered 16 tackles, an interception and a sack. Was inactive for three games. Placed on injured reserve on Oct. 31 and missed seven games. Activated from injured reserve designated to return on Dec. 15. Saw action as a reserve in the postseason contest. Made his NFL debut at Denver (9/14/20). Collected his first career interception against Jacksonville (9/20/20). Made his first career start against Houston (10/18/20). Tied for the team lead in sacks once in 2020 (at MIN).

- At Denver (9/14), played as a reserve at cornerback in his first NFL contest and collected four tackles.
- Against Jacksonville (9/20), saw action as a reserve at cornerback and posted three tackles and his first career NFL interception. Registered his first career interception off a deflected Gardner Minshew II pass and raced 44 yards to the Jaguars' 30-yard line setting up the Titans second touchdown.
- At Minnesota (9/27), played as a reserve at cornerback and registered two tackles, a sack and a quarterback pressure. Posted his first career sack by dropping Kirk Cousins for a seven-yard loss in the final quarter.
- Against Houston (10/18), made his first career start at cornerback and produced three tackles.
- Against Pittsburgh (10/25), started at cornerback and registered three tackles before leaving the game late in the second quarter with an injury.
- At Houston (1/3), returned to the lineup as a reserve at cornerback and notched a tackle in the Titans' division-clinching victory.
- Against Baltimore (1/10), played as a reserve at cornerback in his postseason debut.

COLLEGE:

- During a three-year career at Louisiana State, played in 28 games with 25 starts and totaled 65 tackles, two tackles for loss, 25 passes defensed, two interceptions and one forced fumble.
- As a senior (2019), started all 15 games and posted 38 tackles, one tackle for loss, 15 passes defensed and one interception. Earned second team All-SEC by the Associated Press.
- As a junior (2018), started 10 games and tallied 25 tackles, one tackle for loss, 10 passes defensed, one interception and one forced fumble.
- As a sophomore (2017), did not see game action.
- As a freshman (2016), appeared in three games and totaled two tackles.
- Graduated from Louisiana State in December 2019 with a degree in sports administration.

PERSONAL:

 Attended Archbishop Rummel (Metairie, La.) High School where he was a five-star prospect by 247Sports and a four-star prospect by Rivals, Scouts and ESPN.

- Listed as the No. 1 overall prospect in Louisiana by Rivals and 247 Sports, and the No. 3 corner in the nation by ESPN and Scout.
- Earned Defensive Player of the Year honors on the New Orleans Times Picayune All-Metro list as a senior.
- Named the New Orleans Advocate's Defensive Player of the Year as a junior after tallying 11 interceptions.
- Also played basketball and ran track (hurdles, long jump and triple jump).
- List of favorites: (TV show) "Snowfall," "Power," "Ozark," and "Martin"; (movies) "Harlem Nights," "Maze Runner," and "Harry Potter"; (musicians) Meek Mill and Kodak Black.
- Follow Fulton on Twitter and Instagram at @Kriss1_.
- Son of Michelle and Keith Fulton.
- Has two brothers and one sister.
- Born Kristian Michael Shaw Fulton on Sept. 3, 1998 in New Orleans, La.

/L P/S // P // P // P // P // P // R/C // S S IR // IR // IR // IR	7ot \$ 4 3 2 3 3 3	3 3 2 3 2	1 0 0 0	Sk - 0.0 0.0 1.0 0.0 0.0 0.0	0.0 0.0 0.0 7.0 0.0 0.0	0 0 1 0	0 0 1 0 0	0 1 0 0	0 44 0 0	0 0 0 0	PD 1 0 1 0 0	0 0 0 0	0 0 0 0 0	0 0 0 0 0	0 0 0 0	2021 Ter Date Sept 12 Sept 19 Sept 26 Oct 3 Oct 10 Oct 18 Oct 24 Oct 31	Opp Ari @ Sea Ind @ NYJ @ Jax Buf KC	W/L W W L W W	P/S S S S S IR IR	3 1 4 3 5	3 1 2 3 4	0 0 2 0 1	0.0 0.0 0.0 0.0 0.0	0.0 0.0 0.0 0.0 0.0 0.0	0 0 0 0 0	0 0 0 0 0	0 0 0 1 0	Yds - 0 0 0 13 0	0 0 0 0 0	PD F1 2 1 1 1 1 1 1 1 1 1 1 1 1 1 1 1 1 1	F FR 0 0 0 0 0 0 0 0 0 0	0 0 0 0 0
/ p / p / R/C / S / S / IR / IR / IR / IR / IR	2	3 2 3 2	1 0 0	0.0	0.0 7.0 0.0	0 0 1 0 0	0 0 1 0 0	0 1 0 0	0 44 0 0	0 0 0	0 1 0 0	0 0 0	0 0 0	0	0 0 0 0	Sept 19 Sept 26 Oct 3 Oct 10 Oct 18 Oct 24 Oct 31	@ Sea Ind @ NYJ @ Jax Buf KC	W	S S S IR IR	3 1 4 3 5	3 1 2 3 4	0 0 2 0 1	0.0	0.0 0.0 0.0	0 0 0 0	0 0 0 0	0 0 0 1 0	0 0 0 13 0	0 0 0 0	2 1 1 1 1 1 1 1 1 1 1	0 0 0 0 0 0	0 0 0 0
/ p // R/C // S . S . IR // IR . IR // IR	2	3 2 3 2	0 0 0 1	0.0	7.0	0 1 0 0	0 1 0 0	1 0 0 0	0 0 0	0 0 0	1 0 0 0	0 0 0	0 0 0	0	0 0 0	Sept 26 Oct 3 Oct 10 Oct 18 Oct 24 Oct 31	Ind @ NYJ @ Jax Buf KC	W	S IR IR	1 4 3 5	1 2 3 4	0 2 0 1	0.0	0.0	0 0 0 0	0 0 0 0	0 0 1 0	0 0 13 0	0 0 0 0	1 (0 0 0 0 0 0 0 0	0 0 0 0
/ R/C / S . S . IR / IR . IR / IR	3	3 2	0 0 1	0.0	0.0	0 0	0 0	0 0 0	0 0	0 0 0	0 0 0	0 0 0	0 0 0	0	0 0 0	Oct 3 Oct 10 Oct 18 Oct 24 Oct 31	Ind @ NYJ @ Jax Buf KC	W	S IR IR	4 3 5	2 3 4	2 0 1	0.0	0.0	0 0 0	0 0 0	0 1 0	0 13 0	0 0 0	1 (0 0 0 0 0 0	0 0 0
/ S . S . IR / IR . IR / IR / IR	•	3 2	0			0	0	0	0	0	0	0	0	-	0 0	Oct 10 Oct 18 Oct 24 Oct 31	@ Jax Buf KC	W	S IR IR	3 5	3 4	0	0.0		0	0	1	13	0	1 (0 0	0
. S . IR / IR . IR / IR	•	3 2	0			0	0	0	0	0	0	0	0	-	0	Oct 18 Oct 24 Oct 31	Buf KC	W	IR IR	5	4	1	0.0	0.0	0	0	0	0	0	1 \	0 0	0
. IR / IR . IR / IR / IR	3	2	1	0.0	0.0	0	0	0	0	0	0	0	0	0	0	Oct 24 Oct 31	KC	W	IR													
/ IR . IR / IR / IR																Oct 31																
IR IR IR																	@															
/ IR / IR																	@ Ind	W	IR													
/ IR																Nov 7	@ LAR	W	IR													
																Nov 14	NO	W	S	2	1	1	0.0	0.0	0	0	0	0	0	2 (0 0	0
IR																Nov 21	Hou	L	S	3	1	2	0.0	0.0	0	0	0	0	0	0 (0 0	0
																Nov 28	@ NE	L	S	4	3	1	0.0	0.0	0	0	0	0	0	1 (0 0	0
/ IR																Dec 12	Jax	W	S	4	3	1	0.0	0.0	0	0	1	0	0	2 (0 0	0
/ IA																Dec 19	@ Pit	L	S	3	3	0	0.0	0.0	0	0	0	0	0	0 (0 0	0
. IA																Dec 23	SF															
	1	1	0	0.0	0.0	0	0	0	0	0	0	0	0	0	0	Jan 2	Mia															
-5 6/2	16	14	2	1.0	7.0	1	1	1	44	0	1	0	0	0	0	Jan 9	@ Hou															
																Totals		9-5	10/10	32	24	8	0.0	0.0	0	0	2	13	0 ′	11 (0 0	0
. p 1 1/0	0	0	0	0.0			0	0	0	0		0	0	0																		
-5	IA p 6/2 p	P 1 6/2 16 p 0	P 1 1 1 6/2 16 14 p 0 0	p 1 1 0 6/2 16 14 2 p 0 0 0	A	A	P 1 1 0 0.0 0.0 0 6/2 16 14 2 1.0 7.0 1 p 0 0 0 0.0 0.0 0	P 1 1 0 0.0 0.0 0 0 0 0 0 0 0 0 0 0 0 0 0	P 1 1 0 0.0 0.0 0 0 0 0 0 0 0 0 0 0 0 0 0	P 1 1 0 0.0 0.0 0 0 0 0 0 0 0 0 0 0 0 0 0	A	P 1 1 0 0.0 0.0 0 0 0 0 0 0 0 0 0 0 0 0 0	P 0 0 0 0 0.0 0.0 0 0 0 0 0 0 0 0 0 0 0	P 0 0 0 0 0 0 0 0 0 0 0 0 0 0 0 0 0 0 0	P 0 0 0 0 0.0 0.0 0 0 0 0 0 0 0 0 0 0 0	A	Part of the property of the pr	IA	A	IA	A	A	Dec 23 SF Jan 2 Mia Jan 9 @ Hou Totals 9-5 10/10 32 24 8	A	A	A	A	Dec 23 SF	IA	A	IA	A

				k	(RIS	TIAN	FU	LTO	N'S I	NFL	STA	TIST	ICS						
REGU	LAR SEASON			TAC	KLES						INT	ERCE	PTIOI	NS		FUN	/BLE	S	
Year	Team	GP	GS	Tot	Solo	Asst	Sk	Yds	QBP	TFL	No	Yds	Lg	TD	PD	FF	FR	Yds	SpT
2020	Tennessee	6	2	16	14	2	1.0	7.0	1	1	1	44	44	0	1	0	0	0	0
2021	Tennessee	10	10	32	24	8	0.0	0.0	0	0	2	13	13	0	11	0	0	0	0
NFL T	otals	16	12	48	38	10	1.0	7.0	1	1	3	57	44	0	12	0	0	0	0
PLAY	OFFS			TAC	KLES						INT	ERCE	PTIOI	NS		FUN	/BLE	S	
Year	Team	GP	GS	Tot	Solo	Asst	Sk	Yds	QBP	TFL	No	Yds	Lg	TD	PD	FF	FR	Yds	SpT
2020	T	4	0	0	0	0	0.0	0.0	^	_	_	0	Ō	0	0	0	0	0	0
	Tennessee		U	U	U	U	0.0	0.0	0	0	0	0	U	U	U	U	U		
NFL T		1	0	0	0	0	0.0	0.0	0	0	0	0	0	0	0	0	0	0	0



40 HILLIARD

RUNNING BACK • 5'11" • 202 LBS • COLLEGE: TULANE

ACQUIRED: FREE AGENT - 2021 • NFL EXPERIENCE (NFL/TITANS): 4/1

HOMETOWN: BATON ROUGE, LA.

GAMES PLAYED/GAMES STARTED: 37/3 (PLAYOFFS: 0/0)

PRO: The Titans signed running back Dontrell Hilliard to thier practice squad on Oct. 27, 2021. The 5-foot-11-inch, 202 pounder was originally signed as an undrafted college free agent by the Cleveland Browns in 2018. Prior to arriving in Tennessee, the Tulane product appeared in 32 games with stops in Cleveland (2018-20) and Houston (2020) and has rushed 22 times for 97 yards and two touchdowns, while also registering 22 receptions for 199 yards. As a returner, he has posted a 7.1-yard average on 15 punt returns and 23.1-yard average on 23 kickoff returns.

CAREER HIGHLIGHTS:

• In his first career rushing attempt, Hilliard scored a four-yard touchdown against the Tennessee Titans on Sept. 8, 2019.

TITANS TIDBITS:

- Hilliard competed in outdoor track and field while at Tulane. His 4x100-relay team placed third in the AAC.
- Hilliard is active in supporting and promoting Fuel Up to Play 60, the leading in-school health and wellness program that empowers students and educators to work together to build healthier schools and create healthy, high achieving students. He also supports gun violence prevention. Hilliard has represented both causes during My Cause, My Cleats.

CAREER TRANSACTIONS:

- The Baton Rouge, la., native was originally signed by the Cleveland Browns as an undrafted college free agent on May, 5, 2018.
- Waived by the Browns on Sept. 1, 2018 and signed to the team's practice squad a day later.
- Signed by the Browns to the team's active roster off the practice squad on Oct. 9, 2018.
- Waived by the Browns on Sept. 5, 2020 and signed to the team's practice squad a day later.
- Signed by the Browns to the team's active roster off the practice squud on Sept. 30, 2020.
- Waived by the Browns on Dec. 13, 2020.
- Claimed off waivers by the Houston Texans on Dec. 15, 2020.
- Waived by the Texans on Aug. 19, 2021.
- Signed by the Titans to their practice squad on Oct. 27, 2021.
- Activated from the practice squad to the active roster standard elevation on Oct. 30, 2021.
- Activated from the practice squad to the active roster standard elevation on Nov. 20, 2021.

SEASON RECAPS:

2021 (5/3 - Tennessee): Has led the team in rushing yards once in 2021 (at NE). Has led or tied for the team lead in receptions twice in 2021 (vs. HOU, at PIT). Made his first career NFL start at New England (11/28/21).

- At Indianapolis (10/31), made his Titans debut as a reserve on special teams. Served as the kickoff returner, but didn't record any returns.
- Against Houston (11/21), played as a reserve at running back and led the team with a career-best eight receptions for a career-high 47 yards.
 Carried the ball a career-best seven times for a career-high 35 yards. Set a career high and ranked second on the team with 82 scrimmage yards.
 Returned three kickoffs for 65 yards. Kept the Titans' touchdown drive alive in the third quarter with a five-yard reception on fourth-and-three.
- At New England (11/28), made his first career NFL start at running back and rushed a career-high 12 times for a career-best 131 yards with a touchdown. Combined with D'Onta Foreman (109 rushing yards) to become the franchise's first duo with at least 100 rushing yards each in

the same game since Chris Johnson and LenDale White in 2008. Caught one pass for two yards. Added two kickoff returns for 42 yards. Made it a one-score game after sprinting for a career-long 68-yard touchdown run on third-and-three late in the second quarter.

- Against Jacksonville (12/12), started at running back and carried the ball six times for 13 yards.
- At Pittsburgh (12/19), started at running back and rushed nine times for 49 yards. Tied for the team lead with four receptions for 10 yards.

2020 (5/0 - Cleveland; 2/0 - Houston): Saw action as a reserve in seven total games and rushed nine times for 48 yards while with the Browns and the Texans.

• At Pittsburgh (10/18), rushed for a career-high 29 yards on four carries.

2019 (14/0 - Cleveland): Saw action in a career-best 14 games and recorded 13 carries for 49 yards and two touchdowns while also hauling in 12 receptions for 95 yards. Served as Browns' primary returner in 2019 and recorded a 24.8-yard kickoff return average and 7.1-yard punt return average. Registered career-high 10 special teams tackles

- Against Tennessee (9/8), became first Browns player to score a rushing touchdown on his first career carry since Isaiah Crowell on Sept. 7, 2014.
- At Baltimore (9/29), tallied a career-high six rushes for 27 yards with a touchdown
- Against Seattle (10/13), recorded a career-long 74-yard kickoff return, the longest kickoff return by a Brown since 2013.

2018 (11/0 - Cleveland): Appeared in 11 games during his rookie season and recorded nine catches for 105 yards. He also returned 11 kickoffs for 264 yards.

- Against Los Angeles Chargers (10/14), he made is NFL debut and returned a kickoff for a season-high 31 yards.
- At Houston (12/2), set career highs with four receptions and 40 receiving yards.

COLLEGE:

- Played in 47 career games with 33 starts at Tulane and rushed 557 times for 2,948 yards and 30 touchdowns while also collecting 70 receptions for 740 yards and four scores. Also returned 18 kickoffs for 278 yards in his four-year career.
- As a senior (2017), started all 12 games, rushing 210 times for 1,091 yards and 12 touchdowns. Also caught eight passes for 115 yards and a pair of touchdowns. Earned American Athletic Conference second-team honors
- As a junior (2016), started all 11 games, leading the team in both rushing yards (759) and rushing touchdowns (nine) on 135 rushing attempts.
- As a sophomore (2015), saw action in 12 games with two starts and led the team in rushing attempts (115), rushing yards (646) and rushing touchdowns (six).
- As a freshman (2014), played in 12 games with two starts, logging 97 rushes for 452 yards and three touchdowns.
- · Majored in digital design at Tulane.

- Attended Scotlandville (La.) High School and lettered in all four years while helping lead his team to a 26-13 overall record with three trips to the state playoffs.
- Received all-district honors all four years and was first team as a sophomore, junior and senior.

- Named honorable mention all-state as a senior after running for 978 yards for 16 touchdowns.
- Hilliard would be an engineer if he wasn't playing football.
- Follow Hilliard on Twitter at @D_Hilliard26 and on Instagram at @d_hilliard26
- Born Dontrell Donmond Hilliard on Feb. 26, 1995 in Baton Rouge, La.

2018 Cle	vela	nd Bro	wns			RUSH	HING			, R	ECEIVI	NG			2020 Cle	vela	nd Bro	wn			RUS	HING				RI	ECEIVIN	IG	
Date		Opp	W/L	P/S	Att	Yds	Avg	Lg	TD	No	Yds	Avg	Lg	TD	Date		Opp	W/L	P/S	Att	Yds	Avg	Lg	TD	No	Yds	Avg	Lg	TD
Sept 9		Pit	Т	PS			·						·		Oct. 4	@	Dal	W	р	5	19	3.8	10	0	1	2	2.0	2	0
Sept 16	@	NO	L	PS											Oct. 11		Ind	W	p p	0	0	-	0	0	0	0	-	0	0
Sept 23		NYJ	W	PS											Oct. 18	@	Pit	L	p p	4	29	7.3	19	0	0	0	-	0	0
Sept 30	@	Oak	L	PS											Oct 25	@	Cin	W	p	0	0	-	0	0	0	0	-	0	0
Oct 7		Bal	W	PS											Nov. 1		LV	L	р	0	0	-	0	0	0	0	-	0	0
Oct 14		LAC	L	р	0	0	-	0	0	0	0	-	0	0	Totals			3-2	5/0	9	48	5.3	19	0	1	2	2.0	2	0
Oct 21	@	TB	L	р	0	0	-	0	0	0	0	-	0	0															
Oct. 28	@	Pit	L	p	0	0	-	0	0	1	24	24.0	24	0	2020 Ho	usto	n Texa	ns			F	RUSHII	NG			RI	ECEIVIN	IG	
Nov 4		KC	L	р	0	0	-	0	0	0	0	-	0	0	Date		Opp	W/L	P/S	Att	Yds	Avg	Lg	TD	No	Yds	Avg	Lg	TD
Nov 11		Atl	W	p	0	0	-	0	0	1	6	6.0	6	0	Dec. 27		Cin	L	р	0	0	-	0	0	0	0	-	0	0
Nov 25	@	Cin	W	p	0	0	-	0	0	0	0	-	0	0	Jan 3		Ten	L	р	0	0	-	0	0	0	0	-	0	0
Dec 2	@	Hou	L	p	0	0	-	0	0	4	40	10.0	23	0	Totals			0-2	2/0	0	0	-	0	0	0	0	-	0	0
Dec 9		Car	W	p	0	0	-	0	0	2	20	10.0	12	0															
Dec 15	@	Den	W	p	0	0	-	0	0	0	0	-	0	0	2021 Ter	nnes	see Tit	ans			RUS	SHING				RI	ECEIVIN	IG	
Dec 23		Cin	W	p	0	0	-	0	0	1	15	15.0	15	0	Date		Opp	W/L	P/S	Att	Yds	Avg	Lg	TD	No	Yds	Avg	Lg	TD
Dec 30	@	Bal	L	р	0	0	-	0	0	0	0	-	0	0	Oct 31	@	Ind	W	р	0	0	-	0	0	0	0	-	0	0
Totals			5-6	11/0	0	0	-	0	0	9	105	11.7	24	0	Nov 7	@	LAR		PS										
															Nov 14		NO	W	PS										
2019 Cle	vela		wns				SHING				R	ECEIVII			Nov 21		Hou	L	р	7	35	5.0	16	0	8	47	5.9	10	0
Date		Орр	W/L	P/S	Att			Lg	TD	No	Yds	Avg	_		Nov 28	@	NE	L	S	12	131	10.9	68t	1	1	2	2.0	2	0
Sept 8	_	Ten	L	p	1	4	4.0	4t	1	1	14	14.0	14	0	Dec 12	_	Jax	W	S	6	13	2.2	4	0	0	0	-	0	0
Sept 16	@	NYJ	W	IA											Dec 19	@	Pit	L	S	9	49	5.4	15	0	4	10	2.5	5	0
Sept 22	_	LAR	L	р	0	0		0	0	0	0	-	0	0	Dec 23		SF												
Sept 29	@	Bal	W	р	6	27	4.5	11	1	2	27	13.5	19	0	Jan 2	_	Mia												
Oct 7	@	SF	L	р	0	0	-	0	0	0	0	-	0	0	Jan 9	@	Hou		= 10										
Oct 13	_	Sea	L	р	0	0	-	0	0	2	17	8.5	14	0	Totals			4-3	5/3	34	228	6.7	68t	1	13	59	4.5	10	0
Oct 27	@	NE	L	р	1	10	10.0	10	0	4	24	6.0	14	0															
Nov 3	@	Den	L	р	5	8	1.6	4	0	2	6	3.0	4	0															
Nov 10		Buf	W	р	0	0	-	0	0	0	0	-	0	0															
Nov. 14		Pit	W	p	0	0	-	0	0	0	0	-	0	0															
Nov 24	6	Mia	W	р	0	0	-	0	0	0	0	-	0	0															
Dec 1	@	Pit	L	p	0	0	-	0	0	0	0	-	0	0															
Dec 8	6	Cin	W	р	0	0	-	0	0	0	0	-	0	0															
Dec 15	@	Ari	L	р	0	0	-	0	0	0	0	-	0	0															
Dec 22	6	Bal	L	р	0	0	-	0	0	1	4	4.0	4	0															
Dec 29	@	Cin	L	IR	40	40	0.0	44		40	00		40																
Totals				14/0	13	49	3.8	11	2	12	92	7.7	19	0															

DONTRELL HILLIARD'S NFL STATISTICS REGULAR SEASON RUSHING RECEIVING Team GP GS No TD Year Att Yds Avg Lg TD Yds Avg Lg 2018 Cleveland 0 0 0 105 24 11 0 0 0 9 11.7 0 2019 Cleveland 14 0 13 49 3.8 11 2 12 92 7.7 19 0 2020 CLE/HOU 7 0 9 48 5.3 19 0 1 2 2.0 2 0 2021 Tennessee 5 3 34 228 6.7 68t 1 13 59 4.5 10 0 258 **NFL Totals** 37 3 56 3 7.4 24 0 325 5.8 68t 35

REGU	LAR SEASON		Pί	JNT RET	URNS			KIC	CKOFF RE	ETURNS			
Year	Team	No	FC	Yds	Avg	Lg	TD	No	Yds	Avg	Lg	TD	
2018	Cleveland	0	0	0	-	Ō	0	11	264	24.0	31	0	
2019	Cleveland	15	6	107	7.1	18	0	17	421	24.8	74	0	
2021	CLE/HOU	0	0	0	-	0	0	7	125	17.9	23	0	
2021	Tennessee	0	0	0	-	0	0	5	107	21.4	26	0	
NFL T	otals	15	6	107	7.1	18	0	40	917	22.9	74	0	

Single-Game Highs

Rushes - 12 at New England (11/28/21)

Rushing Yards - 131 at New England (11/28/21)

Long Rush - 68t at New England (11/28/21)

Touchdowns - 1 (Three times, last at New England 1128/21)

Receptions - 8 vs. Houston (11/21/21)

Receiving Yards - 47 vs. Houston (11/21/21)

Long Reception - 24 at Pittsburgh (10/28/18)

Kickoff Returns - 4 at Arizona (12/15/19)

Kickoff Return Yards - 102 vs. Seattle (10/13/19)


Kickoff Return Long - 74 vs. Seattle (10/13/19)

Punt Returns - 2 (Five times, last vs. Cincinnati 12/8/19)

Punt Return Yards - 20 at Denver (11/3/19) Punt Return Long - 18 vs. Tennessee (9/8/19)

Additional Statistics

Misc. Tackles - 3 (2021)



HOLLISTER

WIDE RECEIVER • 6'4" • 216 LBS • COLLEGE: ARKANSAS

ACQUIRED: FREE AGENT - 2019 • NFL EXPERIENCE (NFL/TITANS): 3/2

HOMETOWN: BEND, ORE.

GAMES PLAYED/GAMES STARTED: 10/1 (PLAYOFFS: 0/0)

PRO: The Titans signed Cody Hollister as a free agent following a tryout during 2019 rookie minicamp. He spent the entire 2019 and 2020 campaigns with the team on either the 53-man roster, the practice squad or practice squad/reserve list, appearing in a total of seven contests. The 6-foot-4-inch, 216-pounder is known as a good route-runner and has a large catch radius. A product of the University of Arkansas, Hollister spent his first two NFL seasons a member of the New England Patriots—the first campaign on the practice squad and the second on injured reserve.

CAREER HIGHLIGHTS:

• In 2019, he saw action for the first time in his career, posting two catches for 13 yards in five games with the Titans.

TITANS TIDBITS:

- · Hollister's twin brother, Jacob, was a tight end at Wyoming and was also signed by the New England Patriots along with Cody as rookie free agents in 2017. The two brothers were teammates with the Patriots for the 2017 and 2018 campaigns. Jacob now plays for the Buffalo Bills.
- · Hollister is a talented singer/songwriter and has used social media to post several song performances. In 2020, he wrote a song called "Frontlines" to honor front line workers during the COVID-19 pandemic
- He is very comfortable in the kitchen and used the 2020 quarantine due to the coronavirus as a time to hone his culinary skills.

CAREER TRANSACTIONS:

- The Bend, Ore., native was signed by the New England Patriots as an undrafted free agent on May 5, 2017.
- · Waived by the Patriots on Sept. 2, 2017 and signed to the team's practice squad a day later.
- · Waived by the Patriots on July 24, 2018 with a non-football injury and moved to injured reserve - non-football injury on Sept. 1, 2018.
- · Signed by the Titans as a free agent on May 13, 2019.
- Waived by the Titans on Aug. 31, 2019 and signed to the team's practice squad a day later.
- Signed by the Titans to their active roster from the practice squad on Nov. 9, 2019.
- · Waived by the Titans on Sept. 15, 2020 and signed to the team's practice squad two days later.
- Activated from the practice squad to the active roster COVID-19 replacement on Oct. 13, 2020.
- Re-signed by the Titans on Jan. 11, 2021.
- · Waived by the Titans from injured reserve with an injury settlement on Aug. 17, 2021.
- Signed by the Titans to their practice squad on Nov. 16, 2021.
- · Activated from the practice squad to the active roster COVID-19 replacement on Nov. 27, 2021.
- · Activated from the practice squad to the active roster standard elevation on Dec. 11, 2021.
- · Activated from the practice squad to the active roster standard elevation on Dec. 18, 2021.

SEASON RECAPS:

2021 (3/1 - Tennessee): Has tied for the team lead in receptions once in 2021 (at NE). Made his first career NFL start at New England (11/28/21).

- At New England (11/28), made his first career NFL start at wide receiver and tied for the team lead with two receptions for a career-best 22 yards.
- · Against Jacksonville (12/12), saw significant action as a reserve at wide receiver and caught one pass for six yards.

• At Pittsburgh (12/19), saw significant action as a reserve at wide receiver and caught one pass for five yards. Extended the Titans' final scoring drive with a five-yard reception on third-and-four in the second stanza.

2020 (2/0, 0/0 - Tennessee): Appeared in two games and caught one pass for 12 yards. Spent 14 weeks on the team's practice squad, including two games on the practice squad reserve/COVID-19 list. Was elevated to the active roster from the practice squad on gameday once. Was on the practice squad for the postseason contest.

- At Denver (9/14), played as a reserve on special teams.
- Against Buffalo (10/13), saw action as a reserve at wide receiver and snared one reception for 12 yards. Converted a third-and-four with a 12-yard catch during the Titans' initial fourth quarter touchdown drive.

2019 (5/0, 0/0 - Tennessee): Saw action as a reserve in five games and caught two passes for 13 yards. Registered two special teams tackles. Was inactive for two games. Spent nine weeks on the Titans' practice squad. Was inactive for all three postseason contests. Tied for the team lead in special teams tackles once (at OAK). Appeared in his first career NFL contest against Kansas City (11/10/19).

- Against Kansas City (11/10), made his NFL debut as a reserve on special teams.
- At Indianapolis (12/1), saw action as a reserve at wide receiver and caught two passes for 13 yards.
- At Oakland (12/8), played as a reserve at wide receiver and on special teams. Tied for the team lead with a special teams tackle on coverage
- Against New Orleans (12/22), played as a reserve on special teams and registered a tackle on coverage units.

2018 (0/0, 0/0 - New England): Spent the entire season on injured reserve with a non-football injury.

2017 (0/0, 0/0 - New England): Was released prior to the start of the regular season and spent the entire 2017 season on the Patriots' practice squad.

COLLEGE:

- Played in 29 games with 12 starts at Arkansas and caught 27 passes for 342 yards and a touchdown. Also rushed twice for 48 yards and one score. Caught at least one pass in 13 games and 16 of his catches converted first
- As a senior (2016), appeared in 11 games and collected 10 receptions for 140 yards, while rushing twice for 48 yards and a touchdown. Shared the team's Special Teams MVP award with punter Toby Baker after tallying eight tackles on the punt and kickoff teams. Seven of 10 receptions resulted in a first down.
- As a junior (2015), missed a majority of the season due to a broken foot. Played in five games and recorded four receptions for 65 yards.
- As a sophomore (2014), attended Arkansas and appeared in all 13 games with seven starts at wide receiver. Registered 13 receptions for 137 yards and one touchdown.
- As a redshirt freshman (2013), attended Arizona Western Community College and was a first team all-conference selection after leading the team with 69 receptions for 934 yards and five touchdowns.
- As a freshman (2012), redshirted at Nevada.
- · Earned a marketing degree in May 2016 from Arkansas and was a twotime Fall SEC Academic Honor Roll honoree (2014-15).

PERSONAL:

- Attended Mountain View (Ore.) High School helped lead the team to the 5A state championship.
- Was named first team All-State in his senior season and finished the 2011 season with 64 receptions for 1,038 yards and 15 touchdowns. Caught 12 passes for 146 yards in the state championship game, giving the city of Bend its first state title since 1940.
- As a junior, he caught 72 passes for 1,270 yards and 15 touchdowns while helping Mountain View advance to the semifinal round of the state playoffs.
- Also played basketball and baseball.
- Follow Hollister on Twitter at @C_hollister81.
- Follow Hollister on Instagram at @codyhollister.
- Born Cody Hollister on Nov. 18, 1993 in Bend, Ore.

						COD	Y HO	LLIS	TER	'S GA	M	E-BY	/-G/	AME					
2019 Ten	nesse	e Titans			RE	CEIVING				Sept 27	@	Min	W	PS					
Date		Opp.	W/L	P/S	No	Yds	Avg	Lg	TD	Oct 13		Buf	W	р	1	12	12.0	12	0
Sept 8	@	Cle	W	PS						Oct 18		Hou	W	PS					
Sept 15		Ind	L	PS						Oct 25		Pit	L	PS					
Sept 19	@	Jax	L	PS						Nov 1	@	Cin	L	PS					
Sept 29	@	Atl	W	PS						Nov 8		Chi	W	PS					
Oct 6		Buf	L	PS						Nov 12		Ind	L	PS					
Oct 13	@	Den	L	PS						Nov 22	@	Bal	W	PS					
Oct 20		LAC	W	PS						Nov 29	@	Ind	W	PS					
Oct 27		TB	W	PS						Dec 6		Cle	L	PS					
Nov 3	@	Car	L	PS						Dec 13	@	Jax	W	PS					
Nov 10		KC	W	р	0	0	0.0	-	0	Dec 20		Det	W	R/PSC					
Nov 24		Jax	W	ΙÀ						Dec 27	@	GB	L	R/PSC					
Dec 1	@	Ind	W	р	2	13	6.5	11	0	Jan 3	@	Hou	W	PS					
Dec 8	@	Oak	W	p	0	0	0.0	-	0	Totals			11-5	2/0	1	12	12.0	12	0
Dec 15		Hou	L	p	0	0	0.0	-	0										
Dec 22		NO	L	p	0	0	0.0	-	0	2021 Ten	nesse	e Titans			RE	CEIVING			
Dec 29	@	Hou	W	ΙÀ						Date		Орр.	W/L	P/S	No	Yds	Avg	Lg	TD
Totals			9-7	5/0	2	13	6.5	11	0	Nov 21		Hou	L	PS					
Playoffs										Nov 28	@	NE	L	S	2	22	11.0	14	0
Jan 4	@	NE	W	IA						Dec 12		Jax	W	р	1	6	6.0	6	0
Jan 11	@	Bal	W	IA						Dec 19	@	Pit	L	р	1	5	5.0	5	0
Jan 19	@	KC	L	IA						Dec 23		SF							
Totals			2-1	0/0	0	0	0.0	0	0	Jan 2		Mia							
										Jan 9	@	Hou							
2020 Ten	nesse					CEIVING				Totals			1-3	3/1	4	33	8.3	14	0
Date		Орр.	W/L	P/S	No	Yds	Avg	Lg	TD										
Sept 14	@	Den	W	р	0	0	0.0	-	0										
Sept 20		Jax	W	PS															

				COD	Y HOL	LISTE	R'S N	FL STA	TISTIC	S				
REGU	LAR SEASON				REC	EIVING				RUSH	ING			
Year	Team	GP	GS	No	Yds	Avg	Lg	TD	Att	Yds	Avg	Lg	TD	
2017	New England	0	0			Pra	actice So	quad						
2018	New England	0	0	0	0	-	0	0	0	0	-	0	0	
2019	Tennessee	5	0	2	13	6.5	11	0	0	0	-	0	0	
2020	Tennessee	2	0	1	12	12.0	12	0	0	0	-	0	0	
2021	Tennessee	3	1	4	33	8.3	14	0	0	0	-	0	0	
NFL T	otals	10	1	7	58	8.3	14	0	0	0	-	0	0	
PLAY	OFFS				REC	EIVING				RUSH	ING			
Year	Team	GP	GS	No	Yds	Avg	Lg	TD	Att	Yds	Avg	Lg	TD	
2019	Tennessee	0	0	0	0	-	0	0	0	0	-	0	0	
NFL T	otals	0	0	0	0	-	0	0	0	0	-	0	0	

Single-Game Highs

Receptions - 2 (Twice, last at New England 11/28/21)

Receiving Yards - 22 at New England (11/28/21)

Long Reception - 14 at New England (11/28/21)

Additional Statistics

Special Teams Tackles - 2 (2019)



AMANI HOOKER

DEFENSIVE BACK • 5'11" • 210 LBS • COLLEGE: IOWA

ACQUIRED: 4TH ROUND - 2019 • NFL EXPERIENCE (NFL/TITANS): 3/3

HOMETOWN: MINNEAPOLIS, MINN.

GAMES PLAYED/GAMES STARTED: 41/12 (PLAYOFFS: 4/0)

PRO: The Titans traded up to select Amani Hooker with the 116th overall pick in the fourth round of the 2019 NFL Draft. The 5-foot-11-inch, 210pound defender was coveted for his versatility, having played safety, and a hybrid linebacker/cornerback position at Iowa. Hooker made a huge impact for the Titans secondary in his second pro campaign in 2020, appearing in all 16 games and tying for the team lead with four interceptions. As a rookie in 2019, he played in all 16 games and collected 13 tackles, while ranking third on the team with eight special teams tackles.

CAREER HIGHLIGHTS:

- In 2020, Hooker tied for the team lead with four interceptions while posting 44 tackles and eight passes defensed.
- In 2019, Hooker played as a reserve safety in all 16 games as a rookie and collected 13 tackles while ranking third on the team with eight special teams tackles.
- · As a junior in 2018, Hooker received the Tatum-Woodson award given to the best defensive back in the Big Ten.

TITANS TIDBITS:

- · Hooker was named a finalist for Minnesota's Mr. Football in 2015. Yet he had just two FBS scholarship offers. When the in-state university showed hesitancy after multiple workouts, Hooker knew he belonged at Iowa saying, "love who loves me."
- In February 2019, Hooker helped crowdfund about \$1,200 for the Park Center high school football program through a Pledge-It campaign raising a dollar amount for every inch of his vertical jump at the NFL Scouting Combine. His 37-inch jump ranked fifth among safeties and equaled money for better equipment at his alma mater.
- · Amani's brother, Quinton, played basketball for North Dakota and helped take the team to the NCAA tournament his senior year. Quinton was Minnesota's Mr. Basketball in high school and currently plays basketball professionally in France.

CAREER TRANSACTIONS:

. The Minneapolis, Minn., native was selected by the Titans in the fourth round (116th overall) of the 2019 NFL Draft.

SEASON RECAPS:

2021 (9/9): Has led the team in tackles once in 2021 (at LAR). Placed on injured reserve on Sept. 15. Activated from injured reserve designated to return on Oct. 18.

- · Against Arizona (9/12), started at safety and collected six tackles before leving the game late in the second quarter with an injury. Hauled in a sixyard pass from Matthias Farley on a fake punt late in the first quarter.
- Against Buffalo (10/18), returned to the lineup as a starter at safety and registered a career-best nine tackles with a forced fumble. Forced a Zack Moss fumble that landed out of bounds in the opening quarter.
- Against Kansas City (10/24), was inactive.
- At Indianapolis (10/31), started at safety and posted four tackles with a pass defensed. Defended a deep pass intended for Mo Alie-Cox late in the second quarter.
- At L.A. Rams (11/7), started at safety and led the team with a career-best 12 tackles. Stopped Darrell Henderson Jr. short of the first down with a diving tackle on a short third-and-three pass in the fourth quarter.
- Against New Orleans (11/14), started at safety and collected four tackles. Against Houston (11/21), started at safety and totaled four tackles.
- At New England (11/28), started at safety and recorded five tackles.
- · Against Jacksonville (12/12), started at safety and posted two tackles with

a pass defensed. Broke up a pass intended for James O'Shaughnessy late in the third quarter.

• At Pittsburgh (12/19), started at safety and notched two tackles.

2020 (16/3, 1/0): Played in all 16 games with three starts at safety and tied for the team lead with four interceptions. Collected 44 tackles, a stop for loss and eight passes defensed. Ranked fourth on the team with seven special teams tackles. Played as a reserve in the postseason contest. Tied for the team lead in passes defensed twice at 2020 (at BAL, at HOU). Tied for the team lead in special teams tackles once in 2020 (at HOU). Collected his first career interception at Minnesota (9/27/20). Made his first career NFL start at Baltimore (11/22/20).

- Against Jacksonville (9/20), played as a reserve at safety and posted two tackles and a pass defensed. Broke up a deep pass intended for Collin Johnson in the end zone late in the second guarter.
- At Minnesota (9/27), saw action as a reserve at safety and registered a tackle and his first career interception. Sealed the victory by intercepting a deep pass intended for Adam Thielen that was originally deflected by Kevin Byard late in the fourth quarter.
- Against Pittsburgh (10/25), played as a reserve at safety and registered three tackles and two passes defensed, including an interception. Notched a special teams tackle on coverage units. Broke up a pass intended for James Conner in the second quarter. Intercepted a Ben Roethlisberger pass in the end zone that was initially deflected by Jayon Brown late in the final quarter.
- Against Chicago (11/8), played as a reserve at safety and tallied a careerhigh seven tackles. Registered two special teams tackles on coverage units. Sealed the victory by recovering an onside kick late in the fourth quarter.
- At Baltimore (11/22), made his first career start at safety and totaled six tackles with an interception and another pass defensed. Defended a deep pass intended for Marguise Brown in the end zone in the second guarter. Intercepted Lamar Jackson's deep pass intended for Devin Duvernay late in the third quarter.
- At Jacksonville (12/13), started at safety and notched seven tackles, including a stop for loss. Rushed for a first down on a four-yard carry on a fake punt. Stuffed James Robinson for a one-yard loss on a rush up the middle early in the first quarter.
- At Houston (1/3), saw action as a reserve at safety and notched two tackles and an interception in the Titans' division-clinching victory. Collected a special teams tackle on coverage units. Intercepted a Deshaun Watson pass intended for Brandin Cooks in the first quarter.

2019 (16/0, 3/0): Played as a reserve safety in all 16 games as a rookie and collected 13 tackles. Ranked third on the team with eight special teams tackles. Saw action as a reserve in all three postseason contests and notched three tackles on defense and a special teams stop on coverage units. Caught one pass for 28 yards on a fake punt. Tied for the team lead in special teams tackles five times in 2019 (at JAX, vs. BUF, vs. TB, at IND, at HOU). Appeared in his first career NFL contest at Cleveland (9/8/19).

- At Cleveland (9/8), made his NFL debut as a reserve at safety and on special teams. Notched a stop on special teams coverage units.
- At Jacksonville (9/19), saw action as a reserve at safety and on special teams. Tied for the team lead with a special teams stop.
- At Atlanta (9/29), played as a reserve at safety and registered four tackles.
- Against Tampa Bay (10/27), saw action as a reserve at safety and tallied a tackle. Notched a special teams tackle on coverage units.
- Against Kansas City (11/10), saw action as a reserve at safety and registered two tackles.

- Against Jacksonville (11/24), played as a reserve at safety and on special teams. Notched two tackles on special teams coverage units.
- At Indianapolis (12/1), saw action as a reserve at safety and posted two tackles. Tied for the team lead with a special teams tackle on coverage units
- At Oakland (12/8), saw significant action as a reserve at safety and amassed three tackles.
- Against Houston (12/15), played as a reserve at safety and on special teams
- At Houston (12/29), played as a reserve at safety and on special teams. Tied for the team lead with a special teams stop on coverage units.
- At New England (1/4), saw action as a reserve safety in his postseason debut and posted two tackles.
- At Kansas City (1/19), saw action as a reserve at safety and on special teams. Posted a special teams tackle on coverage units and hauled in his first career reception on a fake punt. Extended the Titans' final touchdown drive with a 28-yard reception from Brett Kern on a fake punt in the fourth quarter.

COLLEGE:

- During a three-year career at lowa, played in 36 games with 19 starts and totaled 125 tackles, six interceptions, a sack, 3.5 tackles for loss and nine passes defensed. Declared for the NFL Draft following his junior campaign.
- As a junior (2018), named Tatum-Woodson Defensive Back of the Year in the Big Ten. Selected second team All-America by The Associated Press and USA Today and All-Big Ten by league coaches and media. Selected as Roy Carver Most Valuable Player for the lowa defense. Started all 13 games and shared the team lead with four interceptions and seven pass break-ups, while ranking second with 65 tackles.
- As a sophomore (2017), saw action in 10 games with six starts and recorded 56 tackles, two interceptions with a touchdown return, and two passes defensed. Named to Associated Press All-Bowl team following his performance in Pinstripe Bowl win over Boston College.
- As a freshman (2016), saw action in all 13 games, primarily on special teams, recording three solo tackles and one assist.
- Majored in sports and recreation management with a minor in entrepreneurship at lowa.

- Attended Parker Center (Brooklyn Park, Minn.), High School where he played primarily safety and wide receiver, but also lined up as cornerback, running back, quarterback and linebacker.
- As a senior, was selected Conference MVP, named first team All-State and was a finalist for "Mr. Football."
- In his final high school campaign, the team captain set the school record for interceptions in a season (11) and helped team post a 9-3 record, while reaching state playoffs.
- Named second team All-State as a junior and third-team All-State as a sophomore and was selected first team All-Conference for three straight seasons.
- · Also played basketball.
- List of favorites: (TV show) "Naruto"; (movies) "Transformers" series; (musician) Drake; (meal) My mom's chicken and rice; (dessert) My mom's brownies or her scotcheroos; (childhood sports team) Miami Heat because of Dwyane Wade and LeBron James; and (hidden talent) Fortnite.
- Follow Hooker on Twitter at @amaniball.
- Follow Hooker on Instagram at @amanihooker27.
- Born Amani Corvelle Hooker on June 14, 1998 in Minneapolis, Minn.

										Al	A N	N		HO)(K	Ε	R'	S GA	ME	-	BY-	G/	M	ΙE												
2019 Ter	nessee																		Nov 29	@ Ind	W	р	0	0	0	0.0	0.0	0	0	0	0	0	1	0 () ()	0
Date	Opp	W/L	P/S	Tot S	olo A	Asst	Sk	- Yds	QBP	TFL	Int - '	∕ds -	TD P	D F	F F	R - Yds	s Sp	Tc	Dec 6	Cle	L	р	2	1	1	0.0	0.0	0	0	0	0	0	0	0 () ()	0
Sept 8	@ Cle	W	р	0	0	0	0.0	0.0	0	0	0	0	0	0	0	0 ()	1	Dec 13	@ Jax	W	S	7	5	2	0.0	0.0	0	1	0	0	0	0	0 () ()	0
Sept 15	Ind	L	р	0	0	0	0.0	0.0	0	0	0	0	0	0	0	0 ()	0	Dec 20	Det	W	S	7	5	2	0.0	0.0	0	0	0	0	0	0	0 () ()	0
Sept 19	@ Jax	L	р	0	0	0	0.0	0.0	0	0	0	0	0	0	0	0 ()	1	Dec 27	@ GB	L	р	2	1	1	0.0	0.0	0	0	0	0	0	0	0 () ()	0
Sept 29	@ Atl	W	р	4	3	1	0.0	0.0	0	0	0	0	0	0	0	0 ()	0	Jan 3	@ Hou	W	p	2	1	1	0.0	0.0	0	0	1	2	0	1	0 () ()	1
Oct 6	Buf	L	p	0	0	0	0.0	0.0	0	0	0	0	0	0	0	0 ()	1	Totals		11-5	16/3	44	30	14	0.0	0.0	0	1	4	11	0	8	0 () ()	7
Oct 13	@ Den	L	р	0	0	0	0.0	0.0	0	0	0	0	0	0	0	0 ()	0	Playoffs																		
Oct 20	LAC	W	р	1	1	0	0.0	0.0	0	0	0	0	0	0	0	0 ()	0	Jan 10		L	р	0	0	0	0.0	0.0	0	0	0	0	0	0	0 () ()	0
Oct 27	TB	W	p	1	0	1	0.0	0.0	0	0	0	0	0	0	0	0 ()	1	Totals		0-1	1/0	0	0	0	0.0	0.0	0	0	0	0	0		0 () ()	0
Nov 3	@ Car	L	р	0	0	0	0.0	0.0	0	0	0	0	0	0	0	0 ()	0																			
Nov 10	KC	W	p	2	1	1	0.0	0.0	0	0	0	0	0	0	0	0 ()	0	2021 Te	nnessee '	Titan	S															
Nov 24	Jax	W	p	0	0	0	0.0	0.0	0	0	0	0	0	0	0	0 ()	2	Date	Opp	W/L	P/S	Tot S	Solo A	Asst	Sk	- Yds	QBP	TFL	Int-	Yds -	TD I	PD F	F FR	- Yds	aS a	т
Dec 1	@ Ind	W	р	2	2	0	0.0	0.0	0	0	0	0	0	0	0	0 ()	1	Sept 12		Ĺ	S	6	6	0	0.0	0.0	0	0	0	0	0		0 (_	0
Dec 8	@ Oak	W	p	3	1	2	0.0	0.0	0	0	0	0	0	0	0	0 ()	0		@ Sea	W	IR															
Dec 15	Hou	L	p	0	0	0	0.0	0.0	0	0	0	0	0	0	0	0 ()	0	Sept 26	Ind	W	IR															
Dec 22	NO	L	p	0	0	0	0.0	0.0	0	0	0	0	0	0	0	0 ()	0	Oct 3	@ NYJ	L	IR															
Dec 29	@ Hou	W	p	0	0	0	0.0	0.0	0	0	0	0	0	0	0	0 ()	1	Oct 10	@ Jax	W	IR															
Totals		9-7	16/0	13	8	5	0.0	0.0	0	0	0	0	0	0	0	0 ()	8	Oct 18	Buf	W	S	9	6	3	0.0	0.0	0	0	0	0	0	0	1 () ()	0
Playoffs																			Oct 24	KC	W	IA															
Jan 4	@ NE	W	р	2	0	2	0.0	0.0	0	0	0	0	0	0	0	0 ()	0	Oct 31	@ Ind	W	S	4	2	2	0.0	0.0	0	0	0	0	0	1	0 () ()	0
Jan 11	@ Bal	W	p	1	0	1	0.0	0.0	0	0	0	0	0	0	0	0 ()	0	Nov 7	@ LAR	W	S	12	8	4	0.0	0.0	0	0	0	0	0	0	0 () ()	0
Jan 19	@ KC	L	р	0	0	0	0.0	0.0	0	0	0	0	0	0	0	0 ()	1	Nov 14	NO	W	S	4	2	2	0.0	0.0	0	0	0	0	0	0	0 () ()	0
Totals		2-1	3/0	3	0	3	0.0	0.0	0	0	0	0	0	0	0	0 ()	1	Nov 21	Hou	L	S	4	1	3	0.0	0.0	0	0	0	0	0	0	0 () ()	0
																			Nov 28	@ NE	L	S	5	3	2	0.0	0.0	0	0	0	0	0	0	0 () ()	0
2020 Ten	nessee	Titans	5																Dec 12	Jax	W	S	2	2	0	0.0	0.0	0	0	0	0	0	1	0 () ()	0
Date	Орр	W/L	P/S	Tot S	Solo A	Asst	Sk	- Yds	QBP	TFL	Int-	/ds -	TD P	D F	FF	R - Yds	s Sp	Tc	Dec 19	@ Pit	L	S	2	1	1	0.0	0.0	0	0	0	0	0	0	0 () ()	0
Sept 14	@ Den	W	р	0	0	0	0.0	0.0	0	0	0	0	0	0	0	0 ()	1	Dec 23	SF																	
Sept 20	Jax	W	p	2	2	0	0.0	0.0	0	0	0	0	0	1	0	0 ()	0	Jan 2	Mia																	
Sept 27	@ Min	W	p	1	1	0	0.0	0.0	0	0	1	3	0	1	0	0 ()	0	Jan 9	@ Hou																	
Oct 13	Buf	W	p	2	2	0	0.0	0.0	0	0	0	0	0	0	0	0 ()	1	Totals		9-5	9/9	48	31	17	0.0	0.0	0	0	0	0	0	2	1 () ()	0
Oct 18	Hou	W	р	1	1	0	0.0	0.0	0	0	0	0	0	0	0	0 ()	0			. •			-					-			-					
Oct 25	Pit	L	р	3	2	1	0.0	0.0	0	0	1	0	0	2	0	0 ()	1																			
Nov 1	@ Cin	L	p	1	0	1	0.0	0.0	0	0	0	0	0	0	0	0 ()	1																			
Nov 8	Chi	W	р	7	5	2	0.0	0.0	0	0	0	0	0	0	0	0 ()	2																			
Nov 12	Ind	L	D	1	1	0	0.0	0.0	0	0	0	0	0	0	0	0 ()	0																			
Nov 22	@ Bal	W	Ś	6	3	3	0.0	0.0	0	0	1	6	0	2	0	0 ()	0																			

					AM <i>A</i>	MI H	100	KER	'S N	FL S	TAT	ISTI	CS						
REGU	LAR SEASON			TAC	KLES						INT	ERCE	PTIO	NS		FUN	/IBLE	S	
Year	Team	GP	GS	Tot	Solo	Asst	Sk	Yds	QBP	TFL	No	Yds	Lg	TD	PD	FF	FR	Yds	SpT
2019	Tennessee	16	0	13	8	5	0.0	0.0	0	0	0	0	0	0	0	0	0	0	8
2020	Tennessee	16	3	44	30	14	0.0	0.0	0	1	4	11	6	0	8	0	0	0	7
2021	Tennessee	9	9	48	31	17	0.0	0.0	0	0	0	0	0	0	2	1	0	0	0
NFL T	otals	41	12	105	69	36	0.0	0.0	0	1	4	11	6	0	10	1	0	0	15

PLAY	OFFS			TAC	KLES						INT	ERCE	PTIO	NS		FUN	IBLE:	S	
Year	Team	GP	GS	Tot	Solo	Asst	Sk	Yds	QBP	TFL	No	Yds	Lg	TD	PD	FF	FR	Yds	SpT
2019	Tennessee	3	0	3	0	3	0.0	0.0	0	0	0	0	0	0	0	0	0	0	1
2020	Tennessee	1	0	0	0	0	0.0	0.0	0	0	0	0	0	0	0	0	0	0	0
NFL T	otals	4	0	3	0	3	0.0	0.0	0	0	0	0	0	0	0	0	0	0	1

Single-Game Highs

Tackles - 12 at L.A. Rams (11/7/21)

Interceptions - 1 (Four times, last at Houston 1/3/21)
Passes Defensed - 2 (Twice, last at Baltimore 11/22/20)

Forced Fumble - 1 vs. Buffalo (10/18/21)

Special Teams Tackles - 2 (Twice, last vs. Chicago 11/8/20)

Additional Statistics

Rushes - 1 for 4 yards at Jacksonville (12/13/20) Receptions - 1 for 6 yards vs. Arizona (9/12/21)

Playoff Single-Game Highs

Tackles - 2 at New England (1/4/20) Special Teams Tackles - 1 at Kansas City (1/19/20)

Additional Playoff Statistics

Receptions - 1 for 28 yards at Kansas City (1/19/20); 1 for 6 yards vs. Arizona (9/12/21)



20 JACKRABBIT JENKINS

CORNERBACK • 5'10" • 190 LBS • COLLEGE: NORTH ALABAMA

ACQUIRED: FREE AGENT - 2021

NFL EXPERIENCE (NFL/TITANS): 10/1 • HOMETOWN: PAHOKEE, FLA.

GAMES PLAYED/GAMES STARTED: 139/136 (PLAYOFFS: 4/4)



Pro Bowl: 2016

PRO: The Titans signed veteran cornerback Janoris "Jackrabbit" Jenkins early in the 2021 offseason to add more experience to their secondary. The 5-foot-10-inch, 190-pounder arrived in Tennessee having collected 26 interceptions and 123 passes defensed in nine seasons (2012-20) with the St. Louis Rams, N.Y. Giants and New Orleans Saints. The 2016 Pro Bowler has a knack for finding the end zone, having returned eight career interceptions for touchdowns. Jenkins originally entered the league as a second-round pick of the Rams out of North Alabama.

CAREER HIGHLIGHTS:

- Jenkins has scored 10 career touchdowns eight interception returns, one fumble return, one blocked punt return which ranks first among active defensive players.
- In 2019, Jenkins split time between the Giants and Saints and finished the regular season tied for fourth in the NFL with a career-best five interceptions.
- In 2016, Jenkins was named to his first career Pro Bowl and received Associated Press second-team All-Pro honors after notching three interceptions and a career-high-tying 18 passes defensed.
- In 2012, Jenkins was named to the PFWA All-Rookie team, after leading the Rams with four interceptions and tying the NFL rookie record with three interception returns for touchdowns.

TITANS TIDBITS:

- Jenkins nickname "Jackrabbit" originated in college at the University of Florida, when his coach always noticed him running. He felt the nickname fit him perfectly because he grew up chasing rabbits as a training method in South Florida.
- Jenkins founded the Janoris Jenkins Jackrabbit Foundation, which is based in his home state of Florida.

CAREER TRANSACTIONS:

- The Pahokee, Fla., native was originally selected by the St. Louis Rams in the second round (39th overall) of the 2012 NFL Draft.
- Signed by the N.Y. Giants as a unrestricted free agent on March 10, 2016.
- Released by the Giants on Dec. 13, 2019.
- Claimed off waivers by the New Orleans Saints on Dec. 17, 2019.
- Released by the Saints on March 11, 2021.
- Signed by the Titans as a free agent on March 19, 2021.

SEASON RECAPS:

2021 (11/11 - Tennessee): Has led the team in tackles once in 2021 (vs. ARI). Has tied for the team lead in passes defensed once in 2021 (at SEA).

- Against Arizona (9/12), made his Titans debut as a starter at cornerback and led the team with eight tackles. Stopped James Conner for no gain on a rush off left guard in the second quarter.
- At Seattle (9/19), started at cornerback and posted six tackles and a pass defensed. Broke up a third-and-four pass intended for D.K. Metcalf on the first play of the second quarter.
- Against Indianapolis (9/26), started at cornerback and tallied four tackles with a pass defensed. Defended a deep pass intended for Michael Pittman late in the fourth stanza.
- At N.Y. Jets (10/3), started at cornerback and notched three tackles with a forced fumble. Forced a Corey Davis fumble that was recovered by the receiver in the second quarter. Stopped Braxton Berrios for no gain on a short pass in the fourth quarter.
- At Jacksonville (10/10), started at cornerback and compiled three tackles.
- Against Buffalo (10/18), started at cornerback and registered three

tackles.

- Against Kansas City (10/24), started at cornerback and collected three tackles.
- At Indianapolis (10/31), started at cornerback and posted four tackles.
- At L.A. Rams (11/7), started at cornerback and tallied five tackles with a pass defensed. Broke up a pass intended for Tyler Higbee late in the fourth quarter.
- Against New Orleans (11/14), started at cornerback and collected four tackles with a pass defensed. Defended a deep pass intended for Marquez Callaway in the fourth quarter.
- Against Houston (11/21), was inactive.
- At New England (11/28), started at cornerback and recorded four tackles.
- · Against Jacksonville (12/12), was inactive.
- At Pittsburgh (12/19), was inactive.

2020 (13/13, 2/2 - New Orleans): Started 13 games in his first full season with the Saints and collected 54 tackles, three interceptions and 12 passes defensed. Tied for the team lead with three picks and ranked first on the club with 12 passes defensed. Was inactive for three contests. Started both postseason games and registered nine tackles and a pass defensed.

- Against Tampa Bay (9/13), started at cornerback and recorded a 36-yard interception return for a touchdown off Tom Brady with 13:22 to play in the third quarter, the eighth of his career. Jenkins' eight career interceptions returned for a touchdown is tied for eighth all-time. Added nine tackles and one pass defensed.
- Against Atlanta (11/22), recorded his second interception of the season and the 25th of his career, becoming only the seventh player since he was drafted by Rams in 2012 to have 25 picks in that period. Notched five tackles and a career-high five passes defensed.
- At Denver (11/29), recorded his third interception of 2020 and one pass breakup before leaving with an injury.
- At Philadelphia (12/13), started at cornerback in his 125th career game and finished with two solo tackles.
- Against Chicago (1/10), finished with five solo tackles and one pass defensed in the NFC wild card playoff win.
- Against Tampa Bay (1/17), started at cornerback and produced four tackles.

2019 (13/13 - N.Y. Giants; 2/1, 1/1 - New Orleans): Started all 13 games he played for the Giants and posted 54 tackles, four interceptions and 14 passes defensed Claimed off waivers by the Saints on Dec. 17. Appeared in two regular season games with a start for New Orleans and registered seven tackles, an interception and two passes defensed. Finished the regular season tied for fourth in the NFL with a career-best five interceptions.

- At Tennessee (12/22), made his Saints debut on defense and special teams, posting two assisted tackles.
- At Carolina (12/29), started at cornerback and recorded five solo tackles, his first interception as a Saint and two passes defensed.
- Against Minnesota (1/5), started at cornerback and forced a fumble by Adam Thielen on Minnesota's first drive of the game, his first forced fumble of season. Finished the game with eight tackles, a quarterback hit, half a sack and the forced fumble in the wild card round.

2018 (16/16 - N.Y. Giants): Started all 16 games at cornerback and led the Giants with 15 passes defensed. Ranked fourth on the team with 69 tackles, while intercepting two passes and forcing a fumble.

• Against Jacksonville (9/9), opened the 2018 season with seven tackles and a pick.

- At Carolina (10/7), intercepted a pass and returned it 29 yards. Also recorded four tackles.
- **2017** (9/9 N.Y. Giants): Started all nine contests in which he appeared and tied a team-high with three interceptions, two of which he returned for touchdowns. Posted 31 tackles, a team-high nine passes defensed and forced a fumble. Was placed on injured reserve on Nov. 29.
- At Denver (10/15), intercepted a pass and returned it 43 yards for a touchdown.
- Against Kansas City (11/19), intercepted an Alex Smith pass and brought it back 17 yards.
- At Washington (11/23), snared an interception and returned it 53 yards for a score.
- 2016 (15/15, 1/1 N.Y. Giants): Earned his first career Pro Bowl selection. In his first season with the Giants started all 15 regular season games in which he played, as well as the NFC Wild Card Game. Finished the season with 49 tackles, three interceptions, a sack, 18 passes defensed and a forced fumble. Was inactive for one contest.
- Against New Orleans (9/18), named NFC Special Teams Player of the Week when he returned a ball 65 yards for a touchdown after Johnathan Hankins blocked 38-yard field goal. Contributed a season-high eight tackles and a pass defensed.
- At Green Bay (10/9), collected three tackles, three passes defensed and two interceptions of Aaron Rodgers. It marked his second career two-interception game. Jenkins became the first player to intercept two Rodgers passes in a game at Lambeau Field.
- At Cleveland (11/27), posted five tackles, three passes defensed and a sack.
- Against Dallas (12/11), tallied two solo tackles, his third interception of season and late in fourth quarter, forced Dez Bryant to fumble after the Pro Bowler made his only catch of game.
- At Green Bay (1/8), had one assisted tackle in his postseason debut.
- 2015 (15/15 St. Louis): Started all 15 games which he played at cornerback in his final season with Rams and posted with 64 tackles, three interceptions, 15 passes defensed and a forced fumble. Was inactive for one contest.
- Against Pittsburgh (9/27), intercepted a pass off Ben Roethlisberger and recorded seven tackles.
- At Arizona (10/4), intercepted a pass and made five solo tackles.
- Against Cleveland (10/25), contributed five tackles, two passes defensed and a forced fumble that was recovered by Rodney McLeod and returned 20 yards for a touchdown.
- At Cincinnati (11/29), picked off an Andy Dalton pass for his third interception of season and had three solo tackles.
- **2014** (14/13 St. Louis): Played in 14 games with 13 starts at cornerback and registered 59 tackles, two forced fumbles and returned both interceptions for touchdowns. Was inactive for two games.
- Against Dallas (9/21), intercepted a Tony Romo pass intended for Dez Bryant and returned it 25 yards for a touchdown. Also notched five solo tackles.
- At San Diego (11/23), picked off a Philip Rivers' pass at the one-yard line and returned 99 yards for a touchdown. Also forced a fumble and recorded four tackles.
- 2013 (16/16 St. Louis): Started all 16 games at cornerback and registered 69 tackles, a sack, an interception, a fumble recovery and 19 passes defensed.
- At Dallas (9/22), contributed a career-high 10 tackles.
- At Houston (10/13), intercepted a pass and had his first career sack.
- Against New Orleans (12/15), posted four passes defensed and notched six tackles.
- 2012 (15/14 St. Louis): Played in 15 games with 14 starts as a rookie at cornerback and was a PFWA All-Rookie selection. Led the Rams with four interceptions, three returned for touchdowns. Tied the NFL rookie record with three interception returns for touchdowns and led the NFL with four defensive scores. Led the Rams with 19 passes defensed and had careerhigh 83 tackles. Was inactive for one contest.
- At Detroit (9/9), started in his NFL debut and intercepted a pass at Rams three-yard line and returned it 34 yards. Also had six solo stops.
- Against N.Y. Jets (11/18), contributed four tackles and blocked a 26-yard field goal attempt.

- At Arizona (11/25), named NFC Defensive Player of the Week after collecting 36- and 39-yard interception returns for touchdowns. Became the first Rams player with two interceptions for scores in a game and fourth rookie in NFL history to accomplish feat. The previous three did it in 1925, 1948 and 1960. Also added four solo tackles.
- Against San Francisco (12/2), recovered a fumble at the 49ers' two-yard line and returned it for a score, his third touchdown in two games. Also posted six tackles.
- At Tampa Bay (12/23), picked up fourth interception, and third returned for a touchdown, when he grabbed a pass and returned it 41 yards for a score. His three touchdowns via interception tied the NFL rookie record, previously set by Ronnie Lott and Lem Barney.

COLLEGE:

- Played his final collegiate season at North Alabama after three seasons at the University of Florida.
- Played in 40 games with 36 starts for the Gators, where he was a member of the 2008 national championship team. Recorded 121 tackles with eight interceptions (one returned for a touchdown), 25 passes defensed, two sacks, 10 tackles for loss and two forced fumbles at Florida.
- As a senior (2011), named Division II second-team All-America in his lone season at North Alabama.
- As a junior (2010), was second team All-SEC and third team All-America. Appeared in 12 games with 11 starts and posted 44 tackles, three interceptions, eight passes defensed, a sack and six tackles for loss. Held the trio of South Carolina's Alshon Jeffery, Georgia's A.J. Green and Alabama's Julio Jones to an average of 4.7 receptions for 38 yards per game and allowed just one touchdown between the three.
- As a sophomore (2009), started all 13 games he appeared in and totaled 38 tackles, two interceptions, three tackles for loss and six passes defensed.
- As a true freshman (2008), earned a spot on the College Football News All-Freshman first team and was named to the Freshman All-SEC team by the league's coaches, while helping the Gators capture the BCS National Championship. Became just the second true freshman in school history to start at cornerback on opening day. Posted 39 tackles, three interceptions, 11 passes defensed and a forced fumble.
- Majored in social & behavioral sciences at North Alabama.

- Attended Pahokee (Fla.) High School and was a Parade and EA Sports All-American defensive back.
- As a senior, was a two-way starter and earned first-team Class 2B All-State honors. Collected six interceptions and recorded over 80 tackles, while gaining over 1,000 yards on offense. Helped lead Pahokee to a Florida Class 2B state title.
- As a junior, rushed for 698 yards and six touchdowns and helped lead Pahokee to Florida Class 2B state title.
- Pahokee also won the state title when he was a freshman.
- Grew up in Pahokee, Fla., the same hometown as Pro Football Hall of Famer Rickey Jackson.
- Follow Jenkins on Twitter at @JjenkzLockdown and Instagram at @clampz2.0.
- Born Janoris Jermain Jenkins on Oct. 29, 1988, in Pahokee, Fla.

	JACKRABBIT JENKIN	NS' GAME-BY-GAME
2012 St. Louis Rams		2016 N.Y. Giants
Date Opp W/L P/ Sept 9 @ Det L S Sept 16 Was W S Sept 23 @ Chi L S Sept 30 Sea W S Oct 4 Ari W S Oct 21 GB L S Oct 21 GB L S Nov 11 @ SF T IA Nov 18 NYJ L S Nov 25 @ Ari W S Dec 2 SF W S Dec 16 Min L P Dec 23 @ TB W S Dec 30 @ Sea L S Totals 7-8-1 15/	6 6 6 0 0.0 0.0 NA NA 1 34 0 1 0 0 0 0 0 0 0 0 0 0 0 0 0 0 0 0 0	Date Opp W/L P/S Tot Solo Asst Sk - Yds QBP TFL Int- Yds - TD PD FF FR - Yds SpT
2013 St. Louis Rams		Playoffs Jan 8 @ GB L S 1 0 1 0.0 0.0 NA NA 0 0 0 0 0 0 0 0
Date Opp W P/ Sept 8 Ari W Sept 15 @ Atl L Sept 22 @ Dal L Sept 26 Sept 26 Sept 26 Sept 27 W Sept 27 5 4 1 0.0 0.0 NA NA 0 0 0 0 3 0 0 0 0 0 0 1 0 0 0 1 0 0 0 0	Totals	
Totals 7-9 16/		Totals 2-9 9/9 51 27 4 0.0 0.0 NA NA 5 115 2 9 1 0 0 0
2014 St. Louis Rams		2018 N.Y Giants Date Opp W/L P/S Tot Solo Asst Sk - Yds QBP TFL Int- Yds -TD PD FF FR- Yds SpT
Date Opp W/L P/ Sept 7 Min L S Sept 14 @ TB W S Sept 21 Dal L S Oct 5 @ Phi L S Oct 19 Sea W S Oct 26 @ KC L IA Nov 2 @ SF W IA Nov 9 @ Ari L p Nov 16 Den W S Nov 23 @ SD L S Nov 30 Oak W S Dec 7 @ Was W S Dec 21 NYG L S Dec 28 @ Sea L S Totals G-10 14/	6 6 6 0 0.0 0.0 NA NA 0 0 0 0 0 0 0 0 0 0 0 0 0 0 0 0	Sept 9 Jax L S 7 5 2 0.0 0.0 NA NA 1 0 2 0 0 0 Sept 16 @ Dal L S 6 5 1 0.0 0.0 NA NA 0 <th< td=""></th<>
2015 St. Louis Rams Date Opp W/L P/	//S Tot Solo Asst Sk - Yds QBP TFL Int- Yds -TD PD FF FR- Yds SpT	Date Opp W/L P/S Tot Solo Asst Sk - Yds QBP TFL Int - Yds -TD PD FF FR - Yds SpT
Sept 20 @ Was L S Sept 27 Pit L S Cot 4 @ Ari W S Cot 25 Cle W S Nov 15 Chi L S Nov 22 @ Bal L S Nov 22 @ Bal L S Nov 29 @ Cin L S Dec 6 Ari L S Dec 17 TB W S Dec 17 TB W S Dec 27 @ Sea W S Jan 3 @ SF L S Totals 6 5 1 0.0 0.0 NA NA 0 0 0 1 0 0 0 0 0 0 0 0 0 0 0 0 0 0 0	Sept 8 ® Dal L S 5 5 0 0.0 0.0 NA NA 0 0 1 0	

							١.	JA(CKI	R.A	B	В	T	JE	N	IK	IN	S'	GA	ME-I	B/	/-G	Al	И		0	NT									
2020 Ne	w Orlean	s Sair	ıts																1 2021 Te	nnessee 1	Titane	,														
Date	aaO			Tot S	Solo A	sst	Sk	- Yds	QBP	TFL	Int - '	Yds -	TD I	D F	FF	R - Y	ds S	Tai	Date	Орр		P/S	Tot S	olo A	sst	Sk	- Yds	QBP	TFL	Int-	Yds -	TD F	D F	F FR	- Yd	s SnT
Sept 13	TB	W	S	9	8	1	0.0	0.0	NA	NA	1	36	1	1	0	0	0	0	Sept 12		L	S	8	8	0	0.0	0.0	0	0	0	0	0	0	0 () 1	0 0
Sept 21	@ LV	L	S	5	3	2	0.0	0.0	NA	NA	0	0	0	1	0	0	0	0	Sept 19		W	S	6	4	2	0.0	0.0	0	0	0	0	0	1	0 () (0 0
Sept 27	GB	L	S	6	4	2	0.0	0.0	NA	NA	0	0	0	0	0	0	0	0	Sept 26		W	S	4	2	2	0.0	0.0	0	0	0	0	0	1	0 0) (0 0
Oct 4	@ Det	W	IA																Oct 3	@ NYJ	L	S	3	3	0	0.0	0.0	0	0	0	0	0	0	1 0) (0 0
Oct 12	LAC	W	IA																Oct 10	@ Jax	W	S	3	2	1	0.0	0.0	0	0	0	0	0	0	0 0) (0 0
Oct 25	Car	W	S	3	3	0	0.0	0.0	NA	NA	0	0	0	0	0	0	0	0	Oct 18	Buf	W	S	3	3	0	0.0	0.0	0	0	0	0	0	0	0 0) (0 0
Nov 1	@ Chi	W	S	4	4	0	0.0	0.0	NA	NA	0	0	0	0	0	0	0	0	Oct 24	KC	W	S	3	3	0	0.0	0.0	0	0	0	0	0	0	0 0) (0 0
Nov 8	@ TB	W	S	2	2	0	0.0	0.0	NA	NA	0	0	0	2	0	0	0	0	Oct 31	@ Ind	W	S	4	3	1	0.0	0.0	0	0	0	0	0	0	0 0	1 (0 0
Nov 15	SF	W	S	3	2	1	0.0	0.0	NA	NA	0	0	0	0	0	0	0	0	Nov 7	@ LAR	W	S	5	1	4	0.0	0.0	0	0	0	0	0	1 '	0 0) (0 0
Nov 22	Atl	W	S	5	4	1	0.0	0.0	NA	NA	1	3	0	5	0	0	0	0	Nov 14	NO	W	S	4	2	2	0.0	0.0	0	0	0	0	0	1 /	0 0) (0 0
Nov 29	@ Den		S	0	0	0	0.0	0.0	NA	NA	1	14	0	1	0	0	0	0	Nov 21	Hou	L	IA														
Dec 6	@ Atl	W	IA																Nov 28	@ NE	L	S	4	2	2	0.0	0.0	0	0	0	0	0	0 (0 0) (0 0
Dec 13	@ Phi	L	S	2	2	0	0.0	0.0	NA	NA	0	0	0	0	0	0	0	0	Dec 12	Jax	W	IA														
Dec 20	KC	L	S	6	4	2	0.0	0.0	NA	NA	0	0	0	0	0	0	0	0	Dec 19	@ Pit	L	IA														
Dec 25	Min	W	S S	4	2	2	0.0	0.0	NA	NA	0	0	0	1	0	0	0	0	Dec 23	SF																
Jan 3 Totals	@ Car		13/13	5 54	43	11	0.0	0.0	NA NA	NA NA	0 3	153	1	12	0	0	0	0	Jan 2	Mia																
Playoffs		12-4	13/13	J4	43	"	0.0	0.0	IVA	IVA	3	133	'	14	U	U	U	U	Jan 9 Totals	@ Hou	0.5	11/11	47	33	4.4	0.0	0.0	^	0	_	_	0	4	1 0		
Jan 10	Chi	W	S	5	5	٥	0.0	0.0	NA	NA	Λ	٥	٥	1	٥	Λ	Λ	0	iotais		3-3	11/11	41	აა	14	0.0	0.0	0	U	0	U	U	4	1 0	. (0 0
Jan 17	TB	ï	S	4	3	1	0.0	0.0	NA	NA	n	٥	n	0	0	n	0	0																		
Totals	10	1-1	2/2	9	8	1	0.0	0.0	NA	NA	0	0	0	1	0	0	0	0																		
· Julio				3	۰		0.0	0.0	INA		J	٠	•	•	٠	٠	٠	٠																		
																			I																	

				JA	CKR	ABB	IT JI	ENK	INS'	NFL	. ST	ATIS	TIC	S					
REGUI	LAR SEASON			TAC	KLES						INT	ERCE	PTIO	NS		FUN	/BLE	S	
Year	Team	GP	GS	Tot	Solo	Asst	Sk	Yds	QBP	TFL	No	Yds	Lg	TD	PD	FF	FR	Yds	SpT
2012	St. Louis	15	14	83	75	8	0.0	0.0	NA	NA	4	150	41t	3	15	0	1	2t	0
2013	St. Louis	16	16	69	57	12	1.0	0.0	NA	NA	1	5	5	0	19	0	1	0	0
2014	St. Louis	14	13	59	55	4	0.0	0.0	NA	NA	2	124	99t	2	5	2	0	0	0
2015	St. Louis	15	15	64	56	8	0.0	0.0	NA	NA	3	0	0	0	15	1	0	0	0
2016	N.Y. Giants	15	15	49	44	5	1.0	9.0	NA	NA	3	26	23	0	18	1	0	0	0
2017	N.Y. Giants	9	9	31	27	4	0.0	0.0	NA	NA	3	113	53t	2	9	1	0	0	0
2018	N.Y. Giants	16	16	69	58	11	0.0	0.0	NA	NA	2	29	29	0	15	1	0	0	1
2019	NYG/N.O.	15	14	61	50	11	0.0	0.0	NA	NA	5	84	62	0	16	0	0	0	0
2020	New Orleans	13	13	54	43	11	0.0	0.0	NA	NA	3	53	36t	1	12	0	0	0	0
2021	Tennessee	11	11	47	33	14	0.0	0.0	0	0	0	0	0	0	4	1	0	0	0
NFL To	otals	139	136	586	498	88	2.0	9.0	0	0	26	584	99t	8	128	7	2	2t	1
PLAYO	OFFS			TAC	KLES						INT	ERCE	PTIO	NS		FUN	/BLE	S	
Year	Team	GP	GS	Tot	Solo	Asst	Sk	Yds	QBP	TFL	No	Yds	Lg	TD	PD	FF	FR	Yds	SpT
2016	N.Y. Giants	1	1	1	0	1	0.0	0.0	NA	NA	0	0	-	0	0	0	0	0	0
2019	New Orleans	1	1	8	3	5	0.5	3.0	NA	NA	0	0	-	0	0	1	0	0	0
2020	New Orleans	2	2	9	8	1	0.0	0.0	NA	NA	0	0	-	0	1	0	0	0	0
Playof	f Totals	4	4	18	11	7	0.5	3.0	NA	NA	0	0	-	0	1	1	0	0	0

Single-Game Highs

Tackles - 10 at Dallas (9/22/13)

Interceptions - 2 (Three times, last vs. Washington 9/29/19)

Interception Long - 99t at San Diego (11/23/14)

Sacks - 1 (Twice, last at Cleveland 11/27/16)

Passes Defensed - 5 vs. Atlanta (11/22/20)

Forced Fumbles - 1 (Seven times, last at N.Y. Jets 10/3/21)

Fumble Recoveries - 1 (Twice, last at Arizona 12/8/13)

Playoff Single-Game Highs

Tackles - 8 vs. Minnesota (1/5/20)

Sacks - 0.5 vs. Minnesota (1/5/20)

Forced Fumbles - 1 vs. Minnesota (1/5/20)

Passes Defensed - 1 vs. Chicago (1/10/21)

Additional Statistics

Touchdowns - 10 (36-yard interception return at Arizona, 11/25/12; 39-yard interception return at Arizona, 11/25/12; 2-yard fumble return vs. San Francisco, 12/2/12; 41-yard interception return at Tampa Bay, 12/23/12; 25-yard interception return vs. Dallas, 9/21/14); 99-yard interception return at San Diego, 11/23/14; 65-yard blocked field return vs. New Orleans, 9/18/16; 43-yard interception return at Denver, 10/15/17; 53-yard interception return at Washington, 11/23/17; 36-yard interception return vs. Tampa Bay, 9/13/20)

Blocked Field Goal - 1 vs. N.Y. Jets (11/18/12)



60 JONES

CENTER • 6'3" • 308 LBS • COLLEGE: GEORGIA
ACQUIRED: UNRESTRICTED FREE AGENT (HOU) - 2016
NFL EXPERIENCE (NFL/TITANS): 10/6 • HOMETOWN: BRENT, ALA.
GAMES PLAYED/GAMES STARTED: 157/136 (PLAYOFFS: 9/9)



Captain: 2019



Community Man of the Year: 2019

PRO: The Titans signed Ben Jones early in the 2016 free agency period to bring veteran leadership and experience to the center position and he has provided just that during his tenure with the club. The 6-foot-3-inch, 308-pounder was originally selected by the Houston Texans in the fourth round (99th overall) of the 2012 NFL Draft. From 2012 through 2020, Jones appeared in 143 of 144 possible regular season games, including starts in all but one game during his first five seasons in Tennessee. The University of Georgia product is a versatile player, having started contests at center and both guard spots in his first four seasons with the Texans.

CAREER HIGHLIGHTS:

- Jones has started games at center, left guard and right guard during his NFL career and has opened holes for an 1,000-yard rusher in six different seasons.
- In 2020, Jones started every game at center and was a part of an offense that tied for the second-overall ranking in the NFL (396.4 yards per game), finished second in rushing (168.1), and allowed the sixth-fewest sacks (25).
 He helped pave the way for Derrick Henry to produce the NFL's eighth alltime 2,000-yard rushing season (2,027).
- In 2019, Jones started 15 games at center and helped Derrick Henry lead the NFL with 1,540 rushing yards.
- In Week 9 of the 2019 season, Jones missed the first game of his eight-year NFL career when he was inactive due to injury. It ended his streak of 120 consecutive games played and 88 consecutive starts. At the time, Jones' consecutive games streak tied Kansas City's Mitchell Schwartz for the longest active streak in the NFL among offensive linemen, and his starting streak ranked first in the NFL among all centers.
- In Week 11 of the 2019 season, Jones returned to the lineup and started his 100th career game.
- Jones made a career-high three postseason starts in 2019.
- In 2018, Jones started all 16 games at center, registering five consecutive seasons with a start in every contest (2014-15 with Houston).
- Jones appeared in his 100th career game in Week 4 of the 2018 season.
- As of the completion of the 2018 season, among NFL offensive linemen listed as centers, Jones ranked first in the NFL with 80 consecutive games started. He had played in 112 consecutive games, which at this point tied for the longest active consecutive games streak among NFL offensive linemen.
- In 2016, Jones centered all 16 games in his first campaign with the Titans and was a part of an offensive front that blocked for the NFL's third-ranked rushing attack which averaged 136.7 rush yards per game.
- In 2015, Jones transitioned to his natural position of center and started all 16 games and the playoff contest for the Texans.
- In 2014, Jones started all 16 contests at left guard.
- As a rookie in 2012, Jones started the final 10 games of the season at right guard and was named the Texans Rookie of the Year.

TITANS TIDBITS:

- Jones switched from jersey #61 to #60 prior to his senior season at Georgia, to honor his father, Steve, a former collegiate star, who was killed in a helicopter crash when he was 10 years old.
- Jones' pregame ritual consists of walking barefoot on the field "to get a feel for the turf." The routine began before one game with his brother in high school and after enjoying success that night, it has continued ever since.
- When he was 10 years old, Jones suffered a blow to the head with a baseball bat. The impact caused a blood clot to develop on his brain and

fractured his skull. The injury kept him out of all athletic activity for a year, proving to be a challenging time for an active and athletic boy. Although it was a tough period in his life, Ben says this time turned him into the man he is today. As soon as he was cleared for activities, Jones threw himself into being the best athlete he could be.

- In 2017, Jones established The Jones Mission Fund at The Community Foundation to provide at-risk youth with opportunities they might otherwise not have through grants, additional resources and educational opportunities.
- During the offseason, Jones and his wife host the annual Ben Jones Celebrity Clay Shoot. The event has raised more than \$400,000 benefitting The Jones Mission Fund.
- Jones hosts a free Friday Night Lights youth football camp in his native Alabama every June.
- Jones sponsors a trip to a Titans game each fall for the seniors of his high school's football team in Alabama. The experience includes round trip transportation from his hometown, tickets, a private tailgate, swag bags, and a meet-and-greet with a tour of the Titans practice facility after the game with Jones.
- Jones' brother, Clay, played baseball for the University of Alabama and then was drafted by the Detroit Tigers.

CAREER TRANSACTIONS:

- A native of Brent, Ala., Jones was originally selected by the Houston Texans in the fourth round (99th overall) of the 2012 NFL Draft.
- Signed by the Titans as an unrestricted free agent on March 10, 2016.

SEASON RECAPS:

2021 (14/14 - Tennessee):

- Against Arizona (9/12), started at center.
- At Seattle (9/19), started at center and helped open holes for Derrick Henry to rush for 182 yards.
- Against Indianapolis (9/26), started at center and blocked for Titans' rushers to gain 180 yards on the ground.
- At N.Y. Jets (10/3), started at center.
- At Jacksonville (10/10), started at center and helped block for Derrick Henry to amass 130 yards on the ground with three rushing touchdowns.
- Against Buffalo (10/18), started at center and was a part of an offensive front that did not allow a sack on 29 pass attempts. Helped open holes for Derrick Henry to amass 143 rushing yards and three scores on 23 carries.
- Against Kansas City (10/24), started at center in his 150th career regular season game. Helped block for an offense that registered 369 total yards while only allowing one sack on 28 pass attempts.
- At Indianapolis (10/31), started at center and helped the offense amass 340 total yards in the victory.
- At L.A. Rams (11/7), started at center.
- Against New Orleans (11/14), started at center.
- Against Houston (11/21), started at center.
- At New England (11/28), started at center and opened holes for Titans ball carriers to amass 270 yards on the ground, including two 100-yard rushers.
- Against Jacksonville (12/12), started at center.
- At Pittsburgh (12/19), started at center and helped block for Titans' ball carriers to amass 201 rushing yards.

2020 (16/16, 1/1 - Tennessee): Started all 16 games at center and helped Derrick Henry become the eighth player in NFL history to eclipse 2,000 rushing yards in a season. Started the postseason contest at center.

• At Denver (9/14), started at center and was a part of an offensive front that

allowed the Titans to amass 377 total yards. Member of a line that allowed just one sack on 43 pass attempts.

- Against Jacksonville (9/20), started at center and helped the offense post 354 total yards.
- Against Buffalo (10/13), started at center and was a part of an offensive line that blocked for Titans' rushers to gain 139 yards on the ground while not allowing a sack on 28 pass attempts.
- Against Houston (10/18), started at center and helped the offense become the first unit in NFL history to have a passer reach 350 yards (364 by Ryan Tannehill) and a rusher reach 200 yards (212 by Derrick Henry) in a game.
- At Indianapolis (11/29), started at center and blocked for Titans' rushers to gain 229 yards on 45 carries. Member of an offensive front that allowed just one sack on 22 pass attempts.
- At Jacksonville (12/13), started at center and helped open holes for Titans' rushers to gain 249 yards on the ground, including a 215-yard performace by Derrick Henry.
- Against Detroit (12/20), started at center and helped block for Titans' ball carriers to gain 195 yards and score three touchdowns on the ground.
- At Houston (1/3), started at center and blocked for Derrick Henry to gain a franchise-record 250 rushing yards in the Titans' division-clinching victory and in the process become the eighth player in NFL history to eclipse 2,000 rushing yards in a season.

2019 (15/15, 3/3 - Tennessee): Started 15 games at center and helped Derrick Henry lead the NFL with 1,540 rushing yards. Was inactive for one game ending his streak of 120 consecutive games played and 88 consecutive starts. Started all three postseason contests at center.

- At Atlanta (9/29), started at center and was a part of an offensive front that did not allow a sack on 27 pass attempts, while opening holes for Titans' ball carriers to gain 138 yards on the ground.
- Against L.A. Chargers (10/20), started at center and helped the offense amass 403 total yards.
- At Carolina (11/3), was inactive, ending his streak of 120 consecutive games played and 88 consecutive starts.
- Against Kansas City (11/10), started his 100th career game at center and helped open holes for Titans' rushers to gain 225 yards on the ground.
- Against Jacksonville (11/24), started at center and blocked for Titans' ball carriers to gain 219 rushing yards.
- At Oakland (12/8), started at center and was a part of an offensive front that blocked for Titans' ball carriers to gain 161 yards on the ground, while also not allowing a sack on 27 pass attempts.
- At Houston (12/29), started at center and was a part of an offensive front that blocked for Derrick Henry to amass 211 yards on the ground and become the NFL's leading rusher in 2019.
- At New England (1/4), started at center and was a member of an offensive front that opened holes for Derrick Henry to collect 182 yards on the ground.
- At Baltimore (1/11), started at center and was a part of an offensive line that blocked for Derrick Henry to collect a franchise postseason record 195 rushing yards.

2018 (16/16 - Tennessee): Started all 16 games at center for the third consecutive season with the Titans. Played in his 100th consecutive career NFL contest against Philadelphia (9/30/18).

- At Miami (9/9), started at center and was a member of an offensive front that did not allow a sack on 38 pass attempts.
- Against Philadelphia (9/30), started at center in his 100th consecutive contest and was a part of an offensive line that helped amass 397 total yards.
- At Los Angeles Chargers in London (10/21), started at center and helped block for Titans' ball carriers to gain 164 yards on the ground.
- At Dallas (11/5), started at center and helped the Titans' offense accumulate 340 total yards.
- Against N.Y. Jets (12/2), started at center and switched to left guard at the start of the third quarter.
- Against Jacksonville (12/6), started at center and helped open holes for Titans' ball carriers to gain 264 yards on the ground, including a franchisebest 238 rushing yards by Derrick Henry. Part of an offensive front that allowed just one sack for zero yards on 24 pass attempts.
- At N.Y. Giants (12/16), started at center and helped block for Titans' rushers to amass 215 yards, including a 170-yard performance by Derrick Henry.
- Against Indianapolis (12/30), started at center and was a member of an offensive front that did not allow a sack on 29 pass attempts.

- contests at center in his second campaign with the Titans. Among NFL offensive linemen presently listed as centers, ranks second in the NFL with 64 consecutive games started.
- Against Oakland (9/10), started at center and was a part of an offensive line that helped produce 350 total yards and allow just one sack on 41 pass attempts.
- At Jacksonville (9/17), started at center, his 50th consecutive start, and opened holes for a rushing attack that amassed 179 yards on 36 carries (5.0 avg.). Member of a unit that allowed just one sack on 27 pass attempts.
- Against Seattle (9/24), started at center and helped block for Titans' ball carriers to collect 195 rushing yards on 35 carries (5.6 avg.). Member of an offensive front that did not allow a sack on 32 pass attempts.
- Against Indianapolis (10/16), started at center and was a member of an offensive front that helped produce 473 total yards and allow just one sack for one yard on 32 pass attempts.
- Against Cincinnati (11/12), started at center and helped open holes for Titans' rushers to gain 180 yards on the ground.
- At Indianapolis (11/26), started at center and was a part of an offensive front that did not allow a sack on 25 pass attempts.
- Against Houston (12/3), started at center and helped open holes for Titans' ball carriers to gain 198 yards on 25 carries with two scores on the ground.
- At Kansas City (1/6), started at center and helped open holes for Titans' ball carriers to gain 202 rushing yards on 31 carries (6.5 avg.) in the Wild Card matchup.

2016 (16/16 - Tennessee): Started all 16 games at center in his first season with the Titans and was a part of an offensive front that blocked for the NFL's third-ranked rushing attack which averaged 136.7 rush yards per game.

- Against Minnesota (9/11), made his Titans debut as the starting center.
- At Detroit (9/18), started at center and blocked for an offense that amassed 363 total yards in a 16-15 comeback win.
- Against Oakland (9/25), started at center and was a part of an offensive line that helped produce 393 total yards and allow just one sack on 33 pass attempts.
- At Miami (10/9), started at center and was a member of an offensive front that opened holes for Titans' rushers to gain 235 yards on the ground and did not allow a sack on 29 pass attempts.
- Against Cleveland (10/16), started at center and blocked for an offense that compiled a season-high 407 total yards, including 137 rushing yards.
- Against Jacksonville (10/27), started at center and opened holes for Titans' ball carriers to accumulate 214 yards on the ground. Was a part of an offensive front that did not allow a sack in 23 pass attempts.
- At San Diego (11/6), started at center and was a part of an offensive line that did not allow a sack on 43 pass attempts.
- Against Green Bay (11/13), started at center and blocked for an offense that amassed 446 total yards and six touchdowns in a 47-25 victory against the Packers.
- At Chicago (11/27), started at center and was a member of an offensive front that did not allow a sack on 23 pass attempts. Blocked for Titans' ball carriers to gain 149 yards on the ground.
- Against Denver (12/11), started at center and was a part of an offensive line that opened holes for Titans' rushers to amass 180 rushing yards on 42 carries in a 13-10 victory over the Broncos.
- At Kansas City (12/18), started at center and helped pave the way for Titans' ball carriers to gain 148 yards on the ground. Member of an offensive front that allowed just one sack for zero yards on 33 pass attempts.

2015 (16/16, 1/1 - Houston): Started all 16 games at center and in Wild Card Game against Kansas City (1/9). Extended his streak of consecutive regular season games played to 64, which is the second-longest active streak among NFL centers.

2014 (16/16 - Houston): Started all 16 games at left guard in his third season with the Texans.

2013 (16/1 - Houston): Played in all 16 games with one start for the Texans

• At San Francisco (10/6), started at right guard and blocked for a ground game that produced 131 yards.

2012 (16/10, 2/2 - Houston): Appeared in all 16 games with 10 starts as a rookie. Was originally drafted as a center, but worked his way into

2017 (16/16, 2/2 - Tennessee): Started all 16 games and both postseason

- a starting role at right guard. Was a part of seven 100-yard rushing performances by Arian Foster for the NFL's seventh-ranked offense.
- Against Miami (9/9), made his Texans and NFL debut on special teams in the season opener.
- At Jacksonville (9/17), saw action at right guard and was part of an offensive line that cleared the way for Texans running backs to rush for 216 yards and three touchdowns while not allowing Matt Schaub to be sacked.
- At Denver (9/23), helped provide protection for Matt Schaub, enabling him to tie a career-high with four touchdown passes.
- At N.Y. Jets (10/8), helped Arian Foster rush for a season-high 157 yards and a touchdown.

COLLEGE:

- Finished his collegiate career ranked third in Georgia history with 49 starts.
- Was a two-time All-SEC selection by the league's coaches and four-time SEC Offensive Lineman of the Week during his career. Was named to Georgia's Team of the Decade.
- As a senior (2011), earned All-SEC first-team honors and was rated the nation's second-best center in the draft by The NFL Draft Report. Named second-team All-SEC honoree by the Associated Press, Phil Steele and the league's coaches for his senior season.
- In his final collegiate season, served as a team captain and started all 14 games at center.
- As a junior (2010), appeared in 13 games making 12 starts. Earned All-SEC second-team honors from The NFL Draft Report.
- As a sophomore (2009), started all 13 games and was named All-SEC second team by the league's coaches.
- As a freshman (2008), appeared in 13 games making 10 starts at center and was selected a Freshman All-American and Freshman All-SEC.
 Named Freshman All-American first team by College Football News, adding second-team honors from The Sporting News and Phil Steele.
- Member of the fall 2009 Georgia Athletic Director's Honor Roll.
- · Majored in Health & Physical Education at Georgia.

PERSONAL:

- Attended Bibb County High School in Centreville, Ala., where he earned Super Prep All-Dixie Team, Prep Star All-Southeast Region and Alabama Sports Writers Association Class 5A first-team All-State honors as a senior.
- Was a standout first baseman and pitcher on Bibb County's baseball team, where in 2007 he was selected to the Tuscaloosa News West Alabama Baseball All-Star squad. Had a .345 career batting average and collected a school-record 48 RBI in 2007.
- Follow Jones on Instagram at @jones60ben.
- Born Benjamin Jones on July 2, 1989 in Birmingham, Ala.

BEN JONES' NFL STATISTICS

REGU	LAR SEASON			
Year	Team	GP	GS	
2012	Houston	16	10	
2013	Houston	16	1	
2014	Houston	16	16	
2015	Houston	16	16	
2016	Tennessee	16	16	
2017	Tennessee	16	16	
2018	Tennessee	16	16	
2019	Tennessee	15	15	
2020	Tennessee	16	16	
2021	Tennessee	14	14	
NFI T	otals	157	136	

PLAYOFFS

Year	Team	GP	GS	
2012	Houston	2	2	
2015	Houston	1	1	
2017	Tennessee	2	2	
2019	Tennessee	3	3	
2020	Tennessee	1	1	
NFL T	otals	9	9	

Starts Breakdown:


2012 - RG 10 (Playoffs - RG 2); 2013 - RG 1; 2014 - LG 16; 2015 - C 16 (Playoffs - C 1); 2016 - C 16; 2017 - C 16 (Playoffs - C 2); 2018 - C 16; 2019 - C 15 (Playoffs - C 3); 2020 - C 16 (Playoffs - C 1); 2021 - C 14

Additional Career Statistics

Tackles - 2 (2014), 1 (2015), 1 (2020) Fumble Recoveries - 1 (2013), 1 (2021)

Additional Career Playoff Statistics

Misc. Tackles - 2 (2015), 1 (2019)



23 JONES

CORNERBACK • 6'0" • 200 LBS • COLLEGE: NEBRASKA ACQUIRED: FA - 2021 • NFL EXPERIENCE (NFL/TITANS): 3/1

HOMETOWN: JACKSONVILLE, FLA.

GAMES PLAYED/GAMES STARTED: 29/6 (PLAYOFFS: 0/0)

PRO: The Titans signed Chris Jones as a free agent during the 2021 offseason to add veteran depth to the defensive backfield. The 6-foot, 200-pounder entered the NFL as a rookie free agent with the Detroit Lions in 2018. He spent time with the Lions (2018 and 2020), Arizona Cardinals (2018–2020) and Minnesota Vikings (2020) prior to arriving in Tennessee, totaling 22 games played and six starts. At the University of Nebraska, he totaled five interceptions in 45 career games.

CAREER HIGHLIGHTS:

- In 2020, Jones appeared in nine games, including eight games and three starts with the Vikings.
- In 2019, he established a career high with 11 games played (three starts) for the Cardinals.

CAREER TRANSACTIONS:

- The Jacksonville, Fla., native was signed by the Detroit Lions as an undrafted free agent on May 11, 2018.
- Waived by the Lions on Sept. 1, 2018.
- Joined the Arizona Cardinals practice squad on Sept. 3, 2018 and promoted to the 53-man roster on Nov. 20, 2018.
- Waived by the Cardinals on Nov. 27, 2018 and added to the practice squad two days later.
- Promoted by the Cardinals to the 53-man roster on Dec. 18, 2018.
- Waived by the Cardinals on Oct. 9, 2019 and added to the practice squad two days later.
- Promoted by the Cardinals to the 53-man roster on Nov. 8, 2019.
- Waived by the Cardinals on Sept. 5, 2020 and added to the practice squad the next day.
- Signed by the Detroit Lions from the Cardinals practice squad on Sept. 16, 2020.
- Released by the Lions on Oct. 17, 2020.
- Re-signed by the Lions on Oct. 21, 2020 and waived on Oct. 24, 2020.
- Claimed by the Minnesota Vikings off waivers from Detroit on Oct. 26,
- Signed by the Titans as a free agent on April 23, 2021.
- Waived by the Titans on Sept. 6, 2021 and signed to the team's practice squad two days later.
- Activated from the practice squad to the active roster standard elevation on Oct. 23, 2021.
- Activated from the practice squad to the active roster standard elevation on Nov. 6, 2021.

SEASON RECAPS:

2021 (7/0 - Tennessee): Has tied for the team lead in passes defensed once in 2021 (vs. HOU)

- Against Kansas City (10/24), made his Titans debut on special teams and limited snaps at cornerback and collected a tackle on defense.
- At L.A. Rams (11/7), saw action as a reserve at cornerback and tallied a tackle.
- Against New Orleans (11/14), collected a special teams tackle on coverage units.
- Against Houston (11/21), played as a reserve at cornerback and totaled a tackle and a pass defensed. Broke up a pass intended for Nico Collins in the end zone in the second quarter.
- At New England (11/28), saw action as a reserve at cornerback and recorded a tackle.
- Against Jacksonville (12/12), saw limited action as a reserve at cornerback and posted two tackles in the shutout victory.

• At Pittsburgh (12/19), played as a reserve on special teams.

2020 (1/0 - Detroit; 8/3 - Minnesota): Appeared in one contest for Detroit and eight games for Minnesota (three starts) after being claimed by the Vikings off waivers on Oct. 26. Totaled a career-high 19 tackles.

- At Arizona (9/27), appeared in only game of 2020 with Detroit.
- Against Detroit (11/8), made three tackles in his Vikings debut.
- At Chicago (11/16), tallied three tackles on Monday Night Football in his first start with the Vikings.

2019 (11/3 - Arizona): Appeared in 11 games with three starts for the Cardinals. Totaled 18 tackles and six passes defensed on defense and four stops on special teams.

- Against Carolina (9/22), registered his first career start.
- Against Cleveland (12/15), posted four tackles.
- At Seattle (12/22), registered a start and produced three tackles and three passes defensed.
- At L.A. Rams (12/29), registered a start and posted four tackles.

2018 (2/0 - Arizona): Joined the Cardinals after playing the preseason in Detroit. Spent 13 total games on the Cardinals' practice squad, including the first 10 games of the season. Appeared in two total games as a reserve.

- At L.A. Chargers (11/25), saw first career game action.
- At Seattle (12/30), played in the regular season finale.

COLLEGE:

- Played 45 games in four years (2014-17) at Nebraska, totaling five interceptions and 16 passes defensed.
- As a senior (2017), had seven tackles and a pass breakup in seven games (six starts). Missed the first five games of the season due to injury. Named to Brook Berringer and Tom Osborne Citizenship Teams.
- As a junior (2016), earned honorable mention All-Big Ten accolades from the coaches and media after recording 37 tackles, three interceptions, 10 passes defensed and one touchdown in 13 games (all starts).
- As a sophomore (2015), played in 13 games (seven starts), totaling 25 tackles, two interceptions and five passes defensed. Earned Academic All-Big 10 honors.
- As a true freshman (2014), saw action on special teams in 12 games.
- Earned degree in sociology from Nebraska.

- Attended Sandalwood (Jacksonville, Fla.) High School, where he helped lead the team to an 8-3 record and an appearance in the Class 8A state playoffs as a senior in 2013.
- Earned All-First Coast honors by the Florida Times-Union as a senior after totaling 32 tackles and four interceptions (one returned for a touchdown).
- Born Christopher Jones on Aug. 13, 1995 in Jacksonville, Fla.

											Cł	Ŀ	R	S J	0	N	₹	S '	GAN	IE-E	Y.	-G	AN	Ξ												
2018 Ariz	zona Ca	rdinal	s																1 2020 D	etroit Lior	e/Mir	naco	ıta Vikir	nae												
Date	Opp			Tot S	olo i	Δsst	Sk	- Yds	QBP	TFI	Int-	Yds -	ו חד	PD F	FF	R - Yr	s S	nT.	Date	Opp			Tot S		Acct	Sk	- Vde	ORP	TEI	Int - 1	/4c -	י חד	ם ב	E ED	- Vdc	SnT
Sept 9	Was	L		1000	,010 ,	1001	OIL	140	45.			. 40			•			ν.	Date	Орр	**/L		Signed b										וע	1 11	- Ius	Орт
Sept 16	@ LAR																		Sept 20	@ GB	- 1	IA `	olylled i	Jy DC	ti Oit ii	IUIII AI	ZUI la 3	practice	squa	u on o	срі п	J				
Sept 23	Chi	Ĺ																	Sept 27		W	D	0	0	٥	0.0	0	0	0	0	٥	0	0	0 0	0	0
Sept 30	Sea	Ĺ																	Oct 4	NO.		ΙA	U	U	U	0.0	U	U	U	U	U	U	U	0 0	·	. 0
Oct 7	@ SF	W																	0014	NO	_		Claima	d by I	Minna	enta ni	f waive	rs from I	Detroi	t on O	rt 26					
Oct 14	@ Min	Ï.																	Nov 1	@ GB	W	IA	Cialific	u by i	VIIIIII	isola U	i waivei	13 110111 1	Delloi	l on o	UI. 2U					
Oct 18	Den	Ĺ																	Nov 8	Det	W	n	3	3	0	0.0	٥	٥	٥	Λ	٥	٥	٥	n n	0	0
Oct 28	SF	W																	Nov 16	@ Chi	W	S	3	3	0	0.0	0	0	0	٥	٥	n	0	n n	0	
Nov 11	@ KC	Ï.																	Nov 22	Dal	1	S	1	1	0	0.0	0	0	0	٥	٥	n	0	n n	0	-
Nov 18	Oak	Ĺ																	Nov 29	Car	W	D	1	0	1	0.0	0	0	٥	٥	٥	n	0	n n	0	-
Nov 25	@ LAC		D	0	0	0	0.0	0	0	0	0	0	0	0	0	0	0	0	Dec 6	Jax	W	p n	2	2	0	0.0	0	0	0	0	n	n	0	n n	0	-
Dec 2	@ GB	W		٠	٠	•	0.0	•	•	·	·	•	•	•	•	0	•	•	Dec 13	@ TB	1	p D	3	3	0	0.0	0	0	0	٥	٥	٥	0	n n	0	-
Dec 9	Det	Ľ																	Dec 13	Chi	ī	р	3	3	0	0.0	0	0	0	0	٥	n	0	n n	0	
Dec 16	@ Atl	Ĺ																	Dec 25	@ NO	ī	S	3	3	0	0.0	0	0	0	٥	٥	n	0	n n	(-
Dec 23	LAR	Ĺ																	Jan 3	@ Det	W		J	J	U	0.0	U	U	U	U	U	U	U	0 0	·	. 0
Dec 30	@ Sea	_	n	0	0	0	0.0	0	0	0	0	0	0	0	0	0	0	0	Totals	@ Det	7-6		3 19	18	1	0.0	0	0	0	0	0	٥	0	0 0	0	0
Totals	© 00a		2/0	0	0	0	0.0	0	0	0	0	0	0	0	0		0	0	Totals		1-0	3/3	, 13	10	'	0.0	U	U	U	U	v	U	U	0 0	٠	
		• .•	_,,	•	٠	•	0.0	•	•	•	•	٠	٠	•	•	•	•	•	2021 To	nnessee	Titan	s														
2019 Ariz	zona Ca	rdinals	s																Date	Opp			S Tot S	Solo	Asst	Sk	- Yds	QBP	TFL	Int - '	/ds -	TD F	D F	F FR	- Yds	SnT
Date	Opp	W/L	P/S	Tot S	olo i	Asst	Sk	- Yds	QBP	TFL	Int-	Yds -	TD I	PD F	F F	R - Yo	s S	Taß	Sept 12			PS				•		٦=.								
Sept 8	Det	Т	D	3	3	0	0	0	0	0	0	0	0	1	0	0	0	0		@ Sea																
Sept 15	@ Bal	L	p	1	1	0	0	0	0	0	0	0	0	0	0	0	0	1	Sept 26			PS														
Sept 22	Car	L	Š	0	0	0	0	0	0	0	0	0	0	0	0	0	0	0	Oct 3	@ NYJ																
Sept 29	Sea	L	D	3	3	0	0	0	0	0	0	0	0	0	0	0	0	0	Oct 10	@ Jax	W															
Oct 6	@ Cin	W	D	0	0	0	0	0	0	0	0	0	0	0	0	0	0	1	Oct 18	Buf		PS														
Oct 13	Atl	W	PS																Oct 24	KC	W		1	1	0	0.0	0.0	0	0	0	0	0	0	0 0	0	0
Oct 20	@ NYG	W	PS																Oct 31	@ Ind		PS			·	0.0	0.0	·	·	·	·	•	•			
Oct 27	@ NO		PS																Nov 7	@ LAR		n	1	1	0	0.0	0.0	0	0	0	0	0	0	0 0	0	0
Oct 31	SF	Ĺ																	Nov 14	NO	W	D	0	0	0	0.0	0.0	0	0	0	0	0	0	n n	0	-
Nov 10	@ TB	Ĺ	D	0	0	0	0	0	0	0	0	0	0	0	0	0	0	0	Nov 21	Hou	ï	n	1	1	0	0.0	0.0	0	0	0	0	0	1	n n	0	
Nov 17	@ SF	Ĺ	D	0	0	0	0	0	0	0	0	0	0	0	0	0	0	1	Nov 28	@ NE	ī	D	1	1	0	0.0	0.0	0	0	0	0	0	0	0 0	0	-
Dec 1	LAR	Ĺ	ΙÄ	-	-	-	-	,	-	-	-	-	-	-					Dec 12	Jax	W	D	2	1	1	0.0	0.0	0	0	0	0	0	0	n n	0	-
Dec 8	Pit	Ĺ	D	0	0	0	0	0	0	0	0	0	0	0	0	0	0	0	Dec 12	@ Pit	ï	n	0	0	0	0.0	0.0	0	0	0	0	0	0	00	(
Dec 15	Cle	W	D	4	3	1	0	0	0	0	0	0	0	1	0	0	0	0	Dec 23	SF	-	۲	0	J	J	3	3	v	J	v	٠	Ü	,	. 0		
Dec 22	@ Sea		Š	3	1	2	0	0	0	0	0	0	0	3	0	0	0	0	Jan 2	Mia																
Dec 29	@ LAR		S	4	3	1	0	0	0	0	0	0	0	1	-	-	0	1	Jan 9	@ Hou																
Totals	_		1 11/3	18	14	4	0	0	0	0	0	0	0	6	0		0	4	Totals	Cuu	9-5	7/0) 6	5	1	0.0	0.0	0	0	0	0	0	1	0 0	0	1
																			1		. •	.,•		,	-	,			,	-	-	-	•	. •	·	•

					Cł	iris	10L	NES'	NFL	. ST/	ATIS	TICS	5						
REGU	LAR SEASON			TAC	KLES						INT	ERCE	PTIOI	NS		FUN	/IBLE	S	
Year	Team	GP	GS	Tot	Solo	Asst	Sk	Yds	QBP	TFL	No	Yds	Lg	TD	PD	FF	FR	Yds	SpT
2018	Arizona	2	0	0	0	0	0.0	0.0	0	0	0	0	0	0	0	0	0	0	0
2020	Arizona	11	3	18	14	4	0.0	0.0	0	0	0	0	0	0	6	0	0	0	4
2020	DET/MIN	9	3	19	18	1	0.0	0.0	0	0	0	0	0	0	0	0	0	0	0
2021 Tennessee 7		7	0	6	5	1	0.0	0.0	0	0	0	0	0	0	1	0	0	0	1
NFL T	otals	29	6	43	37	6	0.0	0.0	0	0	0	0	0	0	7	0	0	0	5

Single-Game Highs
Tackles - 4 (Twice, last at L.A. Rams 12/29/19)
Passes Defensed - 3 at Seattle (12/22/19)

Special Teams Tackles - 1 (Five times, last vs. New Orleans

11/14/21)



42 JONES

LINEBACKER • 6'0" • 240 LBS • COLLEGE: NORTHWESTERN

ACQUIRED: FREE AGENT - 2021 • NFL EXPERIENCE (NFL/TITANS): 5/1

HOMETOWN: PLANO, ILL.

GAMES PLAYED/GAMES STARTED: 57/0 (PLAYOFFS: 0/0)

PRO: The Titans signed free agent Joe Jones to the practice squad during Week 2 of the 2021 season. The 6-foot, 240-pounder has has 49 games of experience over four seasons (2017-20) with the Denver Broncos, totaling 26 career special teams stops, four defensive tackles and one blocked punt. The Plano, Ill., native originally signed with the Dallas Cowboys as a rookie free agent following the 2017 NFL Draft, and has also spent time with the Los Angeles Chargers, Seattle Seahawks, and most recently was with the Tampa Bay Buccaneers for the 2021 offseason. Jones tallied 70 tackles, three sacks, two passes defensed and one fumble recovery in 27 games at Northwestern (2013-16).

TITANS TIDBITS:

· Jones' father, Joseph, was a hurdler at Penn State.

CAREER TRANSACTIONS:

- The Plano, Ill., native originally signed with the Dallas Cowboys as a rookie free agent on May 12, 2017.
- Waived by the Cowboys on Sept. 2, 2017.
- Signed by the Los Angeles Chargers to the team's practice squad on Sept. 4, 2017.
- · Waived by the Chargers on Sept. 6, 2017.
- Signed by the Seattle Seahawks to the team's practice squad on Sept. 19, 2017.
- Signed by the Denver Broncos to the team's active roster off of the Seahawks practice squad on Nov. 7, 2017.
- Signed by the Tampa Bay Buccaneers as a free agent on May 5, 2021.
- Waived by the Buccaneers on Aug. 30, 2021.
- Signed by the Titans to the team's practice squad on Sept. 13, 2021.
- Signed by the Titans to the team's active roster off of the practice squad on Oct. 8, 2021.

SEASON RECAPS:

2021 (8/0 - Tennessee): Has led the team in special teams tackles once in 2021 (at JAX).

- At Jacksonville (10/10), made his Titans debut as a reserve on special teams in his 50th career game and led the team with three special teams tackles. Registered a quarterback pressure late in the game on defense.
- Against Buffalo (10/18), saw action as a reserve on special teams.
- Against Kansas City (10/24), played as a reserve on special teams.
- At Indianapolis (10/31), posted two special teams tackles on coverage units
- At L.A. Rams (11/7), played as a reserve on special teams.
- Against New Orleans (11/14), saw action as a reserve on special teams and limited snaps at outside linebacker. Collected a quarterback pressure.
- Against Houston (11/21), played as a reserve on special teams.
- Against Jacksonville (12/12), saw action as a reserve on special teams.
- At Pittsburgh (12/19), was inactive.

2020 (14/0 - Denver): Saw action in 14 games for the Broncos and posted one tackle and two special teams stops.

• Against Buffalo (12/19), posted one tackle and one special teams stop.

2019 (12/0 - Denver): Appeared in 12 games and tallied eight special teams tackles.

Against Kansas City (10/17), recorded two special teams stops.

2018 (16/0 - Denver): Played in all 16 games for the first time in his career and tallied a season-high four tackles and led the team with a career-best

12 special teams stops.

- Against Seattle (9/9), notched two special teams tackles.
- At Baltimore (9/23), amassed two special teams stops.
- At N.Y. Jets (10/7), posted two special teams tackles.
- At Cincinnati (12/2), recorded a career-best four tackles.

2017 (7/0 - Denver): Spent training camp with the Dallas Cowboys before being waived during roster cuts. Spent time on the practice squads of the Los Angeles Chargers and Seattle Seahawks before being signed to the Denver Broncos active roster off of the Seahawks practice squad during Week 10. Appeared in seven games for Denver as a rookie and posted four special teams tackles.

- Against Cincinnati (11/19), made his NFL debut.
- Against Kansas City (12/31), posted a season-high two special teams tackles.

COLLEGE:

- During a four-year career at Penn State (2013-16), played in 37 games with five starts and totaled 70 tackles, three sacks, two passes defensed and one fumble recovery.
- As a senior (2016), appeared in all 13 games with five starts and posted 46 tackles, two sacks, two passes defensed and one fumble recovery.
- As a junior (2015), saw action in 13 games and posted 18 tackles and one sack.
- As a sophomore (2014), played in six contests and tallied five tackles.
- As a redshirt freshman (2013), appeared in five games and posted one tackle
- As a freshman (2012), redshirted.
- Double-majored in communication studies and economics at Northwestern.

- Attended Plano (III.) High School where he was an all-conference running back, rushing for 710 yards and eight touchdowns while hauling in 11 passes for 328 yards and five scores in eight games as a senior.
- Also competed in track and was the state champion in the 200-meter hurdles and finished sixth in the 100-meter dash.
- Four-year letterwinner in football and track, and a three-year letterman in basketball.
- Son of Joseph Jones and Shawn-Daria and Daniel Dowd.
- Follow Jones on Twitter and on Instagram @FamilyMan_Joe43.
- Born Joseph Jones on Feb. 21, 1994, in Plano, III.

2021 Ter	nessee 1	Titans	6																Dec 12	Jax	W	р	0	0	0	0.0	0.0	0	0	0	0	0	0	0	0	0	1
Date	Орр	W/L	P/S	Tot S	olo A	sst	Sk	- Yds	QBP	TFL	Int-	Yds -	TD I	PD F	FF F	R - ۱	Yds (SpT	Dec 19	@ Pit	L	IA															
Sept 19	@ Sea	W	PS																Dec 23	SF																	
Sept 26	Ind	W	PS																Jan 2	Mia																	
Oct 3	@ NYJ	L	PS																Jan 9	@ Hou																	
Oct 10	@ Jax	W	р	0	0	0	0.0	0.0	1	0	0	0	0	0	0	0	0	3	Totals		9-4	8/0	0	0	0	0.0	0.0	2	0	0	0	0	0	0	0	0	
Oct 18	Buf	W	p	0	0	0	0.0	0.0	0	0	0	0	0	0	0	0	0	0																			
Oct 24	KC	W	p	0	0	0	0.0	0.0	0	0	0	0	0	0	0	0	0	0																			
Oct 31	@ Ind	W	p	0	0	0	0.0	0.0	0	0	0	0	0	0	0	0	0	2																			
Nov 7	@ LAR	W	p	0	0	0	0.0	0.0	0	0	0	0	0	0	0	0	0	0	l																		
Nov 14	NO	W	p	0	0	0	0.0	0.0	1	0	0	0	0	0	0	0	0	0	l																		
Nov 21	Hou	L	D.	0	0	0	0.0	0.0	0	0	0	0	0	0	0	0	0	0	l																		
Nov 28	@ NE	Ĺ	R/C																																		

					J	OE J	ONE	S' N	IFL S	STAT	ISTI	ICS							
REGU	LAR SEASON	l		TAC	KLES						INT	ERCE	PTIOI	NS		FUN	IBLE:	S	
Year	Team	GP	GS	Tot	Solo	Asst	Sk	Yds	QBP	TFL	No	Yds	Lg	TD	PD	FF	FR	Yds	SpT
2017	Denver	0	0	0	0	0.0	0.0	0	0	0	0	0	0	0	0	0	0	4	
2018	Denver	16	0	4	4	0	0.0	0.0	0	0	0	0	0	0	0	0	0	0	12
2019	Denver	12	0	0	0	0	0.0	0.0	0	0	0	0	0	0	0	0	0	0	8
2020	Denver	14	0	1	0	1	0.0	0.0	0	0	0	0	0	0	0	0	0	0	2
2021	Tennessee	8	0	0	0	0	0.0	0.0	2	0	0	0	0	0	0	0	0	0	5
NFL T	otals	57	0	5	4	1	0.0	0.0	2	0	0	0	0	0	0	0	0	0	31

Single-Game Highs
Tackles - 4 at Cincinnati (12/2/18)
Special Teams Tackles - 3 at Jacksonville (10/10/21)



2 JONES

WIDE RECEIVER • 6'3" • 220 LBS • COLLEGE: ALABAMA

ACQUIRED: TRADE (ATL) - 2021 • NFL EXPERIENCE (NFL/TITANS): 11/1

HOMETOWN: FOLEY, ALA.

GAMES PLAYED/GAMES STARTED: 143/142 (PLAYOFFS: 8/8)



Pro Bowl: 2012, 2014, 2015, 2016, 2017, 2018, 2019

PRO: The Titans acquired perennial Pro Bowl wide receiver Julio Jones in a trade with the Atlanta Falcons during the 2021 offseason. The 6-foot-3-inch, 220-pounder brings a complete skill set to his position, excelling in route running, making contested catches, producing yards after the catch, and even blocking. The seven-time Pro Bowler and two-time first-team All-Pro selection eclipsed 12,000 career receiving yards faster than any other player in NFL history shattering Hall of Famer Jerry Rice's old mark and is the NFL's all-time leader in receiving yards per game. Jones entered the league as the sixth overall pick in the 2011 NFL Draft out of Alabama and spent his first 10 NFL seasons with the Falcons where he ranks as the franchise's all-time leader in career receptions and receiving yards.

CAREER HIGHLIGHTS:

- In his first 10 seasons, Jones established himself as one of the premier receivers in NFL history with 848 receptions for 12,896 yards and 60 touchdowns, while playing in 135 games with 134 starts.
- Jones eclipsed 12,000 receiving yards in 125 career games, surpassing Pro Football Hall of Famer Jerry Rice (142 games) as the fastest player to reach 12,000 receiving yards in NFL history.
- Among players who have appeared in at least 100 career games, Jones is the NFL's all-time leader with an average of 96.2 receiving yards per game.
- Jones is a true gamebreaker having scored seven touchdowns of 60 or more yards and 12 touchdowns of 40 or more yards in his career.
- Entering 2021, Jones has recorded 58 career 100-yard receiving games which is fourth-most in NFL history and 19 games with 10 or more catches in his career.
- Jones has 18 career games with 10+ catches and 100+ receiving yards in a game which ranks third in NFL since 2000, trailing only Andre Johnson (21) and Antonio Brown (19).
- Jones is a seven-time Pro Bowl selection (2012, 2014-19) and two-time Associated Press first-team All-Pro (2015-16).
- Jones is the Atlanta Falcons all-time leader in career receptions (848) and receiving yards (12,896).
- In 2018, Jones led the NFL with 1,677 yards on 113 receptions with eight touchdowns and was named a second-team All-Pro by the Associated Press.
- In 2017, Jones posted 1,444 yards on 88 receptions with three touchdowns. He joined Marvin Harrison as the only players in NFL history to record four straight seasons with 80 catches and 1,400 yards.
- In 2016, Jones was named a first team All-Pro by the Associated Press after finishing second in the NFL and leading the NFC with 1,409 receiving yards
- In 2015, Jones posted one of the best seasons by a receiver in NFL history after leading the NFL with 1,871 receiving yards and tying for the NFL lead with 136 receptions. His final numbers ranked second all-time in receiving yards for a season and tied for second all-time in receptions for a season in NFL history. Was selected first team All-Pro by the Associated Press.
- In 2014, Jones was named to the Pro Bowl after recording 104 catches for 1,593 receiving yards, which both ranked third in the NFL.

TITANS TIDBITS:

- Jones credits his mother, Queen Mavin, as the largest influence in his life as she never let him quit at anything.
- Since joining the NFL in 2011, Jones has worked and volunteered with numerous organizations such as the Wounded Warrior Project, Locks for Love, Huddle Up for Miracles, while also participating in numerous league-

wide initiatives such as My Cause My Cleats and Salute to Service.

• Jones was a standout track athlete in high school. He was named the 2006–07 Gatorade Track & Field Athlete of the Year in the state of Alabama after becoming the state champion in the long jump (24–2) and triple jump (47–5) in both 2006 and 2007.

CAREER TRANSACTIONS:

- The Foley, Ala., native was selected by the Atlanta Falcons in the first round (sixth overall) of the 2011 NFL Draft.
- Traded by the Falcons along with a 2023 sixth-round draft pick to the Titans for a 2022 second-round draft pick and a conditional 2023 fourth-round draft pick on June 9, 2021.

SEASON RECAPS:

2021 (8/8 - Tennessee): Ranks second on the team with 369 receiving yards. Has 62 career 100-yard receiving performances (including the playoffs), including one in 2021 (at SEA). Has led the team in receiving yards once in 2021 (at SEA). Has tied for the team lead in receptions twice in 2021 (at SEA, vs. JAX). With 13,053 receiving yards in 137 career games, he became the fastest player in NFL history to reach 13,000 receiving yards, surpassing Jerry Rice (154 games). Jones also became the 20th overall player in NFL history to reach the 13,000-yard career receiving mark. Placed on injured reserve on Nov. 13. Activated from injured reserve designated to return on Dec. 11.

- Against Arizona (9/12), made his Titans debut as a starter at wide receiver and caught three passes for 29 yards.
- At Seattle (9/19), started at wide receiver and tied for the team lead with six catches for a team-high 128 receiving yards. Kept the Titans' initial scoring drive alive with a 17-yard reception on third-and-five in the first quarter. Kickstarted the Titans' second scoring drive with a 51-yard catch to the Seattle 25-yard line in the second stanza.
- Against Indianapolis (9/26), started at wide receiver and snared three receptions for 47 yards. Passed Steve Largent (13,089 yards) for 18th place on the NFL's career leaderboard. Extended the opening touchdown drive with a 15-yard grab on fourth-and-four in the first stanza. Kickstarted the Titans' second touchdown drive with a 25-yard reception in the second quarter.
- At N.Y. Jets (10/3), was inactive.
- At Jacksonville (10/10), was inactive.
- Against Buffalo (10/18), returned to the lineup as a starter at wide receiver and snared three passes for 59 yards. Extended the Titans' second scoring drive by hauling in a pass that bounced off Micah Hyde's helmet for a 48-yard toe-tap catch along the sideline on third-and-eight in the second quarter.
- Against Kansas City (10/24), started at wide receiver and grabbed two passes for 38 yards.
- At Indianapolis (10/31), was inactive.
- At L.A. Rams (11/7), started at wide receiver and hauled in four receptions for 35 yards. With 13,232 career receiving yards, he passed Andre Reed (13,198) for 17th place on the NFL's career leaderboard for receiving yards.
- Against Jacksonville (12/12), tied for the team lead with four receptions for 33 yards.
- At Pittsburgh (12/19), started at wide receiver and left the game late in the second quarter with an injury. His streak of 134 consecutive individual games with at least one reception came to an end. The streak dated back to Dec. 4, 2011, when he was a rookie with the Atlanta Falcons.

2020 (9/9 - Atlanta): Started nine games and amassed 51 receptions for 771 yards with three touchdown catches. Was inactive for six games,

including the final four contests. Finished the season with 848 career catches, surpassing Roddy White for the most career receptions (808) in Falcons franchise history.

- Against Seattle (9/13), notched nine catches for 157 yards in the season opener.
- At Minnesota (10/18), collected eight receptions for 137 yards with two touchdowns. Scored on touchdown receptions of 20 and 40 yards in the win.
- At Carolina (10/29), snared seven passes for 137 yards, marking his 58th career 100-yard receiving game, ranking him fourth all-time in NFL history for 100-yard receiving games, trailing only Jerry Rice (76), Randy Moss (64) and Marvin Harrison (59).

2019 (15/15 - Atlanta): Selected to the Pro Bowl for the sixth consecutive and seventh overall season. Started all 15 games he played and recorded 99 receptions for 1,394 yards with six touchdowns. Was inactive for one contest. Surpassed 1,000 yards for the sixth consecutive year which tied the Falcons franchise record for most consecutive seasons with 1,000 receiving yards (Roddy White, 2007-2012). Eclipsed 12,000 career receiving yards, becoming the fastest player to do so by accomplishing the feat in 125 games (Jerry Rice, 142 games).

- Against Philadelphia (9/15), posted five receptions for 106 yards, including a four-yard touchdown reception and a 54-yard touchdown grab.
 Passed Roddy White (10,863) for the most receiving yards in franchise history.
- At Indianapolis (9/22), totaled eight catches for 128 yards with a 10-yard touchdown grab in the fourth quarter.
- Against Tennessee (9/29), posted four catches for 52 yards. His first catch of the day, a 20-yarder in the first quarter, put him at 11,016 career receiving yards in 115 games, the fastest a player has accomplished the 11,000-yard receiving feat in NFL history.
- Against Seattle (10/27), recorded 10 catches for 152 yards.
- Against Carolina (12/8), tallied five receptions for 66 yards, surpassing 1,000 yards for the sixth consecutive year which tied the Falcons franchise record for most consecutive seasons with 1,000 receiving yards (Roddy White, 2007-2012).
- At San Francisco (12/15), collected a season-best 13 receptions for 134 yards with two touchdowns. Snared a five-yard touchdown in the second quarter and hauled in the game-winning five-yard touchdown catch from Matt Ryan with two seconds remaining in the game for a 23-22 victory.
- Against Jacksonville (12/22), registered 10 receptions for 166 yards, marking his 55th career 100-yard receiving game. Jones surpassed 12,000 career receiving yards in the contest, becoming the fastest player to do so by accomplishing the feat in 125 games. Hall of Famer Jerry Rice previously held the record of 142 career games.

2018 (16/16 - Atlanta): Named to the Pro Bowl for the fifth consecutive season (sixth overall) after leading the NFL with 1,677 yards on 113 receptions with eight touchdowns. Named a second-team All-Pro by the Associated Press. Started all 16 games and eclipsed the 1,000-yard receiving mark for the fifth straight season. Became the fastest wide receiver to reach 10,000 career receiving yards in NFL history in just 104 games, surpassing Calvin Johnson's previous record (115 games). Reached 47th career 100-yard receiving game to surpass Randy Moss (45) for most 100-yard receiving games in first eight seasons. Became the fourth receiver in NFL history to have 100 receptions and 1,500 yards in three seasons.

- At Philadelphia (9/6), posted 10 receptions for 169 yards. Set a Falcons franchise record with his 40th career 100-yard receiving game surpassing Roddy White (39).
- Against Cincinnati (9/30), hauled in nine catches for 173 yards.
- At Pittsburgh (10/7), registered five catches for 62 yards in his 100th career regular season game. His 9,618 receiving yards is the most through a player's first 100 games in NFL history.
- At Washington (11/4), snared seven passes for 121 yards with a 35-yard touchdown reception in the fourth quarter.
- At Cleveland (11/11), grabbed seven receptions for 107 yards with a oneyard touchdown catch.
- Against Dallas (11/18), tallied six catches for 118 yards with a game-tying 34-yard touchdown reception from Matt Ryan late in the fourth quarter.
- At New Orleans (11/22), snared a season-high 11 receptions for 147 yards, eclipsing the 100-yard receiving mark for the sixth consecutive contest.

- At Green Bay (12/9), posted eight catches for 106 yards with two touchdowns. Hauled in touchdown receptions of 16 and 12 yards from Matt Rvan
- Against Arizona (12/16), registered six receptions for 82 yards with a 21-yard scoring catch. Posted his 100th reception of the season, becoming the 10th player in NFL history with three 100-catch seasons.
- At Tampa Bay (12/30), snared nine passes for 138 yards with a 19-yard touchdown grab.

2017 (16/16, 2/2 - Atlanta): Named to the Pro Bowl for the fourth consecutive season (fifth overall). Started all 16 games and compiled 1,444 yards on 88 receptions with three touchdowns, eclipsing the 1,000-yard receiving yards mark for the fourth straight season. Joined Marvin Harrison as the only players in NFL history to record four straight seasons with 80 catches and 1,400 yards. Became the fastest player to reach 8,000 receiving yards since the 1970 NFL-AFL merger, accomplishing the feat in 85 games. Set an NFL record for most receptions (563) and receiving yards (8,649) in a player's first 90 games. Caught 18 passes for 195 yards with a touchdown during the postseason.

- At Chicago (9/10), pulled in four catches for 66 yards in the seasonopening win and in the process reached 500 career receptions in his 80th game to tie Anquan Boldin as the fastest player in NFL history to accomplish that feat.
- At New England (10/22), collected nine catches for 99 yards with a oneyard touchdown grab.
- Against Tampa Bay (11/26), caught 12 passes for 253 yards and two touchdowns in a Week 12 win making him the first player in NFL history to post three games with at least 250 receiving yards. Posted touchdown receptions of 51 and 25 yards in the second quarter.
- At New Orleans (12/24), recorded seven receptions for 149 yards and in the process tied Roddy White's franchise record with his 39th career 100-yard game.
- At L.A. Rams (1/6), snared nine passes for 94 yards, including an eightyard touchdown reception from Matt Ryan to seal the victory late in the fourth quarter.
- At Philadelphia (1/13), led the team with nine catches and 101 receiving yards in the divisional playoff.

2016 (14/14, 3/3 - Atlanta): Named a first team All-Pro by the Associated Press for the second straight season and earned his third consecutive Pro Bowl selection (fourth overall) after finishing second in the NFL and leading the NFC with 1,409 receiving yards. Caught 83 passes with six touchdowns, including a 75-yard score. Was the only receiver in the NFL to average 100 yards per game. Was inactive for two games. Started all three postseason contests and amassed 19 receptions for 334 yards with three touchdowns.

- At Oakland (9/18), hauled in five receptions for 106 yards, including a 21-yard touchdown grab from Matt Ryan in the opening stanza.
- Against Carolina (10/2), named NFC Offensive Player of the Week after setting a franchise record with 300 receiving yards on 12 receptions, including a 75-yard touchdown in a 48-33 win. Became just the fourth player in the Super Bowl era to record 300 receiving yards in a single game. Shattered his own club record of 259 yards set in 2014 and became the only player in the Super Bowl era to post two games with 250+ receiving yards.
- At Seattle (10/16), posted seven catches for 139 yards with a 36-yard touchdown grab from Matt Ryan in the third quarter.
- Against San Diego (10/23), collected nine receptions for 174 yards in an overtime loss.
- At Tampa Bay (11/3), hauled in eight passes for 111 yards with a threeyard touchdown.
- Against Green Bay (1/22), became the first player in NFL history to have two postseason games with at least 180 receiving yards and two touchdowns after catching nine passes for 180 yards with two scores in the NFC Championship game. Snared touchdown receptions of five and 73 yards in the victory.

2015 (16/16 - Atlanta): Earned his second straight Pro Bowl selection (third overall) after leading the NFL with 1,871 receiving yards and tying for the NFL lead with 136 receptions. Named a first team All-Pro selection by the Associated Press. Posted one of the best seasons by a receiver in NFL history finishing second all-time in receiving yards for a season and tied for second all-time in receptions for a season. Joined Steelers wide receiver Antonio Brown as one of two players in NFL history with at least

135 catches and 1,800 yards in a single season. Started all 16 games for the first time in his career. Was named NFC Player of the Month for September after leading the NFL with 34 receptions and 440 yards while adding four touchdowns.

- Against Philadelphia (9/14), earned his first career NFC Player of the Week award in Week 1 after catching nine passes for 141 yards and two touchdowns in Atlanta's Monday night win. Posted the 20th 100-yard game of his career and moved into fifth on the Falcons all-time receiving list, passing Jim Mitchell, with 4,471 yards in his first 50 games.
- At N.Y. Giants (9/20), set a career high with 13 receptions for 135 yards, including a 37-yard catch in the fourth quarter that set up the eventual game winning touchdown. Posted back-to-back 100 yard games for the seventh time in his career.
- At Dallas (9/27), recorded his third straight 100-yard game with 164 yards on 12 receptions and two touchdowns. Hauled in touchdown receptions of two and 45 yards in the second half. Became the first player in NFL history to post 135+ receiving yards in each of a team's first three games in a season. Also set an NFL record for the most catches in the first three games of a season (34).
- At Tennessee (10/25), caught nine passes for 92 yards, including the game-winning eight-yard touchdown reception from Matt Ryan in the third quarter. Became the fifth player in Falcons history to eclipse 5,000 career receiving yards.
- Against Tampa Bay (11/1), posted his fourth 100-yard game of the season, with 162 yards on 12 catches. Scored the game-tying touchdown on an eight-yard pass with 17 seconds remaining to force overtime.
- At San Francisco (11/8), notched his fourth game with 10+ receptions and his fifth 100-yard game after grabbing 10 passes for 137 yards.
- Against Indianapolis (11/22), hauled in nine passes for 160 yards, his third straight 100-yard game and the sixth time he's eclipsed 100 receiving yards in 2015.
- At Tampa Bay (12/6), became the second player in franchise history to post two 100-catch seasons when he caught eight passes for 93 yards.
 Also passed Andre Rison (5,633) for fourth in club history in receiving yards.
- At Jacksonville (12/20), broke Roddy White's single-season receptions record after grabbing nine passes for 118 yards and a touchdown in the win.
- Against Carolina (12/27), caught nine passes for 178 yards, including a 70-yard touchdown catch from Matt Ryan in the third quarter. Became the second player in NFL history with at least 125 catches and 1,700 receiving yards in a season, joining Marvin Harrison (2002).
- Against New Orleans (1/3), passed Pro Football Hall of Famer Jerry Rice for second on the NFL's single season receiving yards list and tied Antonio Brown for second in single season receptions after catching nine passes for 149 yards.
- **2014 (15/15 Atlanta):** Earned his second trip to the Pro Bowl after recording 104 catches for a then franchise-best 1,593 yards, which both ranked third in the NFL. Snared six touchdown catches. Was inactive for one contest.
- Against Tampa Bay (9/18), caught nine passes for 161 yards and two touchdowns. Hauled in scoring strikes of eight and 40 yards from Matt Ryan.
- At N.Y. Giants (10/5), snagged 11 receptions, which tied a previous career high, for 105 yards.
- Against Arizona (11/30), caught 10 passes for a then career-high 189 yards. Added a 32-yard touchdown reception from Matt Ryan in the opening quarter.
- At Green Bay (12/8), set a then Falcons' franchise record with 259 receiving yards on 11 catches while adding a touchdown. His 259 receiving yards was the best performance by any receiver during the 2014 season. Jones also broke Roddy White's franchise record for single-season receiving yards (1,389) in the game.
- At New Orleans (12/21), recorded his third straight 100-yard receiving game, with 107 receiving yards on seven receptions.
- **2013 (5/5 Atlanta):** Started the first five games of the season and caught 41 passes for 580 yards with two touchdowns, including a career-long 81-yard score. Placed on injured reserve on Oct. 10. Led the NFL in receptions and receiving yards prior to his injury.
- Against St. Louis (9/15), set then regular season career-highs with 11 catches and 182 receiving yards with a score. Hauled in a career-best 81-yard touchdown reception from Matt Ryan in the opening quarter.

- 2012 (16/15, 2/2 Atlanta): Played in all 16 games with 15 starts. Earned his first career Pro Bowl selection after recording 79 receptions for 1,198 yards and 10 touchdowns. Posted four 100-yard games and two multi-touchdown games. Combined with Roddy White to form one of the NFL's top receiving tandems posting an NFL-best 2,549 yards on 171 catches with 17 touchdowns. Started both postseason contests and amassed 17 catches for 241 yards with two touchdowns.
- At Kansas City (9/9), registered six catches for 108 yards and two scores in the season-opening victory. Snared touchdown receptions of eight and 14 yards from Matt Ryan.
- At Washington (10/7), notched a season-high 10 receptions for 94 yards with an 18-yard touchdown catch.
- At Philadelphia (10/28), posted five receptions for 123 yards with a touchdown. Registered a 63-yard scoring catch from Matt Ryan in the second quarter.
- Against Dallas (11/4), hauled in five passes for 129 yards.
- At Tampa Bay (11/25), collected six receptions for a season-best 147 yards with a score. Gave the Falcons' a 17-13 lead with an 80-yard touchdown catch from Matt Ryan in the third stanza.
- Against N.Y. Giants (12/16), tallied six catches for 74 yards with two scores. Snared touchdown receptions of 40 and three yards from Matt Ryan in the 34-0 victory.
- Against San Francisco (1/20), registered 11 receptions for 182 yards with two touchdowns in the NFC Championship Game. Set a Falcons' franchise record for the most receiving yards in a playoff game and tied the club's postseason record of 11 catches. Snared touchdown receptions of 46 and 20 yards from Matt Ryan.
- 2011 (13/13, 1/1 Atlanta): Started 13 games as a rookie and set Falcons rookie records with 959 receiving yards and eight receiving touchdowns on 54 receptions. Was inactive for three games. Started his first career postseason contest and caught seven passes for 64 yards. Earned NFL Rookie of the Month honors for December/January after catching 24 passes for 461 yards and six touchdowns in the final five games of the regular season.
- At Chicago (9/11), made his NFL debut and recorded five receptions for 71 yards, including a team-long 32-yard reception.
- At Seattle (10/2), set a season-high with 11 receptions for 127 yards and recorded his second-consecutive 100-yard receiving game. Became the first rookie to post 11-or-more catches in a game since the Broncos' Eddie Royal in 2008.
- Posted back-to-back 100-yard games at Tampa Bay (9/25) in Week 3 and at Seattle (10/2) in Week 4. Became the first Falcons rookie since Alfred Jenkins in 1975 to accomplish that feat and the first NFL rookie to do so since DeSean Jackson in 2008.
- At Indianapolis (11/6), hauled in three passes for a season-best 131 yards, including his first two career touchdowns. Added two carries for 33 yards. Grabbed his first career touchdown on a 50-yard pass from Matt Ryan in the first quarter. Posted an 80-yard touchdown reception from Ryan in the second stanza.
- At Carolina (12/11), registered 104 yards and two touchdowns on three catches, including a 75-yard scoring reception from Matt Ryan late in the fourth quarter. Hauled in the game-winning 17-yard touchdown from Ryan earlier in the final stanza.
- At New Orleans (12/26), logged eight catches for 128 yards, including his third consecutive game with a touchdown. Snagged a 21-yard touchdown from Matt Ryan in the opening quarter.
- Against Tampa Bay (1/1), notched his third multi-touchdown game of the season after recording four catches for 76 yards and two scores. Caught touchdown passes of 17 and 48 yards from Matt Ryan in the opening stanza.

COLLEGE:

- Established himself as one of the premier wide receivers in college football at the University of Alabama. In 40 games, he caught 179 passes for 2,653 yards with 15 touchdowns and accumulated 3,084 all-purpose yards. Decided to forego his senior season and declared for the 2011 NFL Draft
- When he left school, his 179 receptions ranked second all-time at Alabama, while his 2,653 receiving yards ranked second in school history and his 15 touchdowns tied for fourth in Crimson Tide annals.
- Was a member of the watch lists for the Maxwell Award, given to the

nation's top player, and the Biletnikoff Award, given to the nation's top receiver in both his sophomore and junior seasons.

- As a junior (2010), garnered second-team All-American honors and was a first-team All-Southeastern Conference selection. Started all 13 games and led the Tide with 78 receptions for 1,133 yards and seven touchdowns. Also added 135 yards with two scores on eight carries on the ground. Set then single-season school records with 78 receptions and 1,133 receiving yards.
- As a sophomore (2009), started all 13 games and collected 43 receptions for 596 yards with four touchdowns.
- As a true freshman (2008), earned Freshman All-American first-team honors from the Football Writers Association of America and Sporting News. Became the first true freshman wide receiver ever to start in a season opener for the Crimson Tide. Named second team All-SEC, SEC Freshman of the Year and to the SEC Coaches' All-Freshman Team after finishing the regular season with 58 receptions for 924 yards and four touchdowns.
- Majored in criminal justice and environmental science at Alabama.

- Attended Foley (Ala.) High School where he played wide receiver and defensive end.
- Was regarded as the nation's top receiver by Rivals.com, Scout.com and SuperPrep. Was also named the top high school player in the country by Sports Illustrated.
- Concluded his high school career with 194 catches for 3,287 yards with 43 touchdowns while adding three rushing touchdowns, two kickoff return touchdowns, two punt return touchdowns and two fumble returns for scores
- Was named 2007 "Mr. Football" and Gatorade Player of the Year for the state of Alabama and All-American choice by Parade Magazine, USA Today, EA Sports and Scout.com.
- As a senior, caught 68 passes for 1,181 yards (17.37 avg.) with 16 touchdowns while leading the Lions to a 12-1 overall record, a Region 2 title and an appearance in the state quarterfinals.
- Participated in the high school Under Armour All-America Game, was named a two-time All-America choice by Rivals.com and a two-time All-State selection by the Birmingham News & Alabama Sportswriters Association.

- On Feb. 6, 2008, Jones committed to the Alabama Crimson Tide on National Signing Day, announcing his decision live on ESPNU.
- In addition to football, Jones was a starter on the basketball team and was a standout track athlete.
- Was the state champion in the long jump (24–2) and triple jump (47–5) in both 2006 and 2007. He was named the 2006–07 Gatorade Track & Field Athlete of the Year in the state of Alabama.
- Was the state champion in the high jump (6–6) during the 2007 indoor season and was named an All-county selection in 2005, 2006, and 2007.
- Won Mr. Alabama Track & Field athlete of the year in 2007. Also competed as a sprinter in 2008, and posted a personal-best time of 11.13 seconds in the 100-meter dash at the Class 6A Section 1 Meet, where he placed second.
- Is a two-time recipient of the University of Alabama's Commitment to Academic Excellence Award (2009-10).
- Led community service projects in high school which included Santa America Foundation and local Optimist International Club.
- Follow Jones on Twitter and Instagram at @juliojones 11.
- Born Quintorris Lopez Jones on Feb. 3, 1989 in Foley, Ala.

						J	JLI0	JON	IES' (GAME	-B	Y-G	AMI	Ε					
2011 Atla	nta F	alcons			RE	CEIVING				2013 Atla	nta F	alcons			RI	ECEIVING			
Date		Орр.	W/L	P/S	No	Yds	Avg	Lg	TD	Date		Орр.	W/L	P/S	No	Yds	Avg	Lg	TD
Sept 11	@	Chi	L	S	5	71	14.2	32	0	Sept 8	@	NO	L	S	7	76	10.9	22	1
Sept 18		Phi	W	р	2	29	14.5	15	0	Sept 15		StL	W	S	11	182	16.5	81t	1
Sept 25	@	TB	L	S	6	115	19.2	49	0	Sept 22	@	Mia	L	S	9	115	12.8	28	0
Oct 2	@	Sea	W	S	11	127	11.5	45	0	Sept 29		NE	L	S	6	108	18.0	49	0
Oct 9		GB	L	S	1	16	16.0	16	0	Oct 7		NYJ	L	S	. 8	. 99	12.4	46	0
Oct 16	_	Car	W	IA						Oct 20		TB	4.4			d reserve on (
Oct 23	@	Det	W	IA	0	404	40.7	001	0	Totals			1-4	5/5	41	580	14.1	81t	2
Nov 6 Nov 13	@	Ind NO	W	S S	3 2	131 9	43.7 4.5	80t 6	2	2014 Atla	E	alaana			D	ECEIVING			
Nov 13		Ten	L W	IA	2	9	4.5	0	U	Date	inta r	Opp.	W/L	P/S	No	Yds	Ava	Lq	TD
Nov 20		Min	W	S	0	0	_	0	0	Sept 7		NO	W	S	7	116	16.6	27	0
Dec 4	@	Hou	L VV	S	4	68	17.0	26	0	Sept 14	@	Cin	L	S	7	88	12.6	24	1
Dec 4	@	Car	W	S	3	104	34.7	75t	2	Sept 18	٣	TB	W	S	9	161	17.9	40t	2
Dec 15	۳	Jax	W	S	5	85	17.0	29t	1	Sept 28	@	Min	Ľ	S	6	82	13.7	21	0
Dec 15	@	NO	Ľ	S	8	128	16.0	40	1	Oct 5	@	NYG	Ĺ	S	11	105	9.5	22	0
Jan 1	٣	TB	W	S	4	76	19.0	48t	2	Oct 12	_	Chi	Ĺ	S	4	68	17.0	29	0
Totals		,,,	10-6	13/13	54	959	17.8	80t	8	Oct 19	@	Bal	Ē	S	5	56	11.2	24	0
Playoffs					•				•	Oct 26	-	Det	L	S	4	58	14.5	22	0
Jan 8	@	NYG	L	S	7	64	9.1	20	0	Nov 9	@	TB	W	S	8	119	14.9	39	0
Totals			0-1	1/1	7	64	9.1	20	0	Nov 16	@	Car	W	S	6	59	9.8	11	0
										Nov 23		Cle	L	S	5	68	13.6	24t	1
2012 Atla	nta F	alcons			RE	CEIVING				Nov 30		Ari	W	S	10	189	18.9	41	1
Date		Орр.	W/L	P/S	No	Yds	Avg	Lg	TD	Dec 8	@	GB	L	S	11	259	23.5	79	1
Sept 9	@	KC	W	S	6	108	18.0	31	2	Dec 14		Pit	L	IA					
Sept 17		Den	W	р	4	14	3.5	6	0	Dec 21	@	NO	W	S	7	107	15.3	24	0
Sept 23	@	SD	W	S	5	67	13.4	29	1	Dec 28		Car	L	S	4	58	14.5	20	0
Sept 30		Car	W	S	1	30	30.0	30	0	Totals			6-10	15/15	104	1,593	15.3	79	6
Oct 7	@	Was	W	S	10	94	9.4	29	1						_				
Oct 14	_	Oak	W	S	4	63	15.8	25	0	2015 Atla	nta F		14/7	D/0		ECEIVING			
Oct 28	@	Phi	W	S	5	123	24.6	63t	1	Date		Opp.	W/L	P/S	No	Yds	Avg	Lg	TD_
Nov 4	@	Dal	W	S	5	129	25.8	48	0	Sept 14	@	Phi	W	S	9	141	15.7	44	2 0
Nov 11	@	NO A #i	L	S	4	75	18.8	52	0	Sept 20	@	NYG		S S	13	135	10.4	37	2
Nov 18 Nov 25	@	Ari TB	W	S S	3 6	33 147	11.0 24.5	20 80t	0 1	Sept 27 Oct 4	w	Dal Hou	W	S S	12 4	164 38	13.7 9.5	45t 19	0
Nov 25 Nov 29	w	NO	W	S	5	48	24.5 9.6	18	0	Oct 4		Was	W	S	5	36 67	9.5 13.4	20	0
Dec 9	@	Car	VV L	S	5 5	46 66	13.2	21	1	Oct 15	@	NO	L	S	6	93	15.4	30	0
Dec 9	w	NYG	W	S	5 6	74	12.3	40t	2	Oct 15	@	Ten	W	S	9	92	10.2	21	1
Dec 10	@	Det	W	S	7	71	10.1	16t	1	Nov 1	٥	TB	Ľ	S	12	162	13.5	35	1
Dec 22	٣	TB	ï	S	3	56	18.7	28	0	Nov 8	@	SF	Ĺ	S	10	137	13.7	54	0
Totals			13-3	16/15	79	1,198	15.2	80t	10	Nov 22	_	Ind	Ĺ	S	9	160	17.8	36	0
Playoffs						.,			•	Nov 29		Min	Ĺ	S	5	56	11.2	19	0
Jan 13		Sea	W	S	6	59	9.8	21	0	Dec 6	@	TB	L	S	8	93	11.6	25	0
Jan 20		SF	L	S	11	182	16.5	46t	2	Dec 13	@	Car	L	S	7	88	12.6	46	0
Totals			1-1	2/2	17	241	14.2	46t	2	Dec 20	@	Jax	W	S	9	118	13.1	23	1
										Dec 27		Car	W	S	9	178	19.8	70t	1
										Jan 3		NO	L	S	9	149	16.6	29	0
										Totals			8-8	16/16	136	1,871	13.8	70t	8
										I									

						JULIC	10L 0	NES'	GAM	E-BY	-G	AMI	E C	DNT.					
2016 Atla	nta F	alcons			RI	ECEIVING				2019 Atla	nta Fa	alcons			RE	CEIVING			
Date		Орр.	W/L	P/S	No	Yds	Avg	Lg	TD	Date		Орр.	W/L	P/S	No	Yds	Avg	Lg	TD
Sept 11		TB	L	S	4	66	16.5	25t	1	Sept 8	@	Min	L	S	6	31	5.2	10	1
Sept 18	@	Oak	W	S	5	106	21.2	48	1	Sept 15		Phi	W	S	5	106	21.2	54t	2
Sept 26	@	NO	W	S	1	16	16.0	16	0	Sept 22	@	Ind	L	S	8	128	16.0	34	1
Oct 2		Car	W	S	12	300	25.0	75t	1	Sept 29	_	Ten	L	S	4	52	13.0	20	0
Oct 9	@	Den	W	S	2	29	14.5	20	0	Oct 6	@	Hou	L	S	3	42	14.0	20	0
Oct 16	@	Sea	L	S	7	139	19.9	36t	1	Oct 13	@	Ari	L	S	8	108	13.5	22	0
Oct 23		SD GB	L W	S S	9 3	174	19.3	50	0	Oct 20 Oct 27		LAR Sea	L	S S	6 10	93 152	15.5 15.2	39 25	0
Oct 30 Nov 3	@	TB	W	S S	3 8	29 111	9.7 13.9	12 21	0	Nov 10	@	NO NO	W	S	3	152 79	26.3	25 54	0
Nov 13	@	Phi	L VV	S	10	135	13.5	29	0	Nov 10	@	Car	W	S	6	91	15.2	48	0
Nov 13	w.	Ari	W	S	4	35	8.8	15	0	Nov 24	•	TB	Ľ	S	5	68	13.6	31	0
Dec 4		KC	Ľ	S	7	113	16.1	21	0	Nov 28		NO	Ĺ	IA	Ü	00	10.0	01	·
Dec 11	@	LAR	W	IA	•				ŭ	Dec 8		Car	W	S	5	66	13.2	38	0
Dec 18	Ū	SF	W	IA						Dec 15	@	SF	W	S	13	134	10.3	28	2
Dec 24	@	Car	W	S	4	60	15.0	22	0	Dec 22		Jax	W	S	10	166	16.6	32	0
Jan 1		NO	W	S	7	96	13.7	23	11	Dec 29	@	TB	W	S	7	78	11.1	29	0
Totals			11-5	14/14	83	1,409	17.0	75t	6	Totals			7-9	15/15	99	1,394	14.1	54t	6
Playoffs																			
Jan 14		Sea	W	S	6	67	11.2	20	1	2020 Atla	ınta Fa		14//	D/0		CEIVING			
Jan 22		GB	W	S	9	180	20.0	73t	2	Date		Opp.	W/L	P/S	No	Yds	Avg	Lg	TD_
Feb 5		NE	L	S	4	87	21.8	27	0	Sept 13	@	Sea	L	S	9 2	157 24	17.4	44	0
Totals			2-1	3/3	19	334	17.6	73t	3	Sept 20 Sept 27	@	Dal Chi	L L	S IA	2	24	12.0	19	0
2017 Atla	nta F	alcone			RI	ECEIVING				Oct 5	@	GB	Ĺ	S	4	32	8.0	19	0
Date	iiia i	Opp.	W/L	P/S	No	Yds	Avg	Lg	TD	Oct 11	•	Car	Ĺ	IA	7	02	0.0	15	Ü
Sept 10	@	Chi	W	S	4	66	16.5	25	0	Oct 18	@	Min	W	S	8	137	17.1	40t	2
Sept 17	•	GB	W	S	5	108	21.6	34	0	Oct 25	0	Det	Ľ	S	8	97	12.1	28	0
Sept 24	@	Det	W	S	7	91	13.0	18	0	Oct 29	@	Car	W	S	7	137	19.6	28	0
Oct 1	Ŭ	Buf	L.	S	3	30	10.0	16	0	Nov 8	_	Den	W	S	5	54	10.8	21t	1
Oct 15		Mia	Ĺ	S	6	72	12.0	18	0	Nov 22	@	NO	Ĺ	S	2	39	19.5	22	0
Oct 22	@	NE	L	S	9	99	11.0	16	1	Nov 29		LV	W	IA					
Oct 29	@	NYJ	W	S	3	74	24.7	53	0	Dec 6		NO	L	S	6	94	15.7	35	0
Nov 5	@	Car	L	S	6	118	19.7	34	0	Dec 13	@	LAR	L	IA					
Nov 12		Dal	W	S	6	57	9.5	24	0	Dec 20		TB	L	IA					
Nov 20	@	Sea	W	S	5	71	14.2	29	0	Dec 27	@	KC	L	IA					
Nov 26		TB	W	S	12	253	21.1	51t	2	Jan 3	@	TB	L	IA					
Dec 3		Min	L	S	2	24	12.0	13	0	Totals			4-12	9/9	51	771	15.1	44	3
Dec 7	@	NO	W	S	5	98	19.6	38	0	0004 Tax		- T:4			D.F.	CENTINO			
Dec 18	@	TB NO	W	S S	3 7	54 149	18.0 21.3	29 44	0 0	2021 Ten Date	nesse		W/L	P/S	No RE	CEIVING Yds	Ava	Lg	TD
Dec 24 Dec 31	w	Car	W	S	5	80	16.0	27	0	Sept 12		Opp. Ari	VV/L	S	3	29	Avg 9.7	10	0
Totals		Vai	10-6	16/16	88	1.444	16.4	53	3	Sept 19	@	Sea	W	S	6	128	21.3	51	0
Playoffs					•••	.,			Ť	Sept 26	_	Ind	W	S	3	47	15.7	25	0
Jan 6	@	LAR	W	S	9	94	10.4	27	1	Oct 3	@	NYJ	L	IA					
Jan 13	@	Phi	L	S	9	101	11.2	21	0	Oct 10	@	Jax	W	IA					
Totals			1-1	2/2	18	195	10.8	27	1	Oct 18		Buf	W	S	3	59	19.7	48	0
										Oct 24		KC	W	S	2	38	19.0	20	0
2018 Atla	nta F		1417	B.10		ECEIVING				Oct 31	@	Ind	W	IA			2.2	4.0	_
Date	6	Opp.	W/L	P/S	No	Yds	Avg	Lg	TD_	Nov 7	@	LAR	W	S	4	35	8.8	13	0
Sept 6	@	Phi	L	S	10	169	16.9	36	0	Nov 14		NO	W	IR					
Sept 16		Car	W	S S	5 5	64 06	12.8	30 59	0	Nov 21 Nov 28	@	Hou NE	L L	IR IR					
Sept 23		NO Cin	L	\$ \$	5 9	96 173	19.2 19.2	58 49	0 0	Dec 12	w	Jax	W	S	4	33	8.3	16	0
Sept 30 Oct 7	@	Pit	L	S	5	62	19.2	49 18	0	Dec 12 Dec 19	@	Pit	VV L	S	0	აა 0	0.3	0	0
Oct 14	ఆ	TB	W	S	10	144	14.4	32	0	Dec 13	అ	SF	_	3	U	U	-	U	U
Oct 22		NYG	W	S	9	104	11.6	19	0	Jan 2		Mia							
Nov 4	@	Was	W	S	7	121	17.3	35t	1	Jan 9	@	Hou							
Nov 11	@	Cle	L	S	7	107	15.3	30	1	Totals			9-5	8/8	25	369	14.8	51	0
Nov 18		Dal	L	S	6	118	19.7	34t	1										
Nov 22	@	NO	L	S	11	147	13.4	21	0										
Dec 2		Bal	L	S	2	18	9.0	9	0										
Dec 9	@	GB	L	S	8	106	13.3	28	2										
Dec 16		Ari	W	S	6	82	13.7	22	1										
Dec 23	@	Car	W	S	4	28	7.0	11	1										
Dec 30	@	TB	W	S	9	138	15.3	37	1										
Totals			7-9	16/16	113	1,677	14.8	58	8										

				J	ULIO JO	DNES'	NFL S	STATIS	TICS					
REGU	LAR SEASON				RECI	EIVING				RUSH	IING			
<u>Year</u>	Team	GP	GS	No	Yds	Avg	Lg	TD	Att	Yds	Avg	Lg	TD	
2011	Atlanta	13	13	54	959	17.8	80t	8	6	56	9.3	19	0	
2012	Atlanta	16	15	79	1,198	15.2	80t	10	6	30	5.0	18	0	
2013	Atlanta	5	5	41	580	14.1	81t	2	1	7	7.0	7	0	
2014	Atlanta	15	15	104	1,593	15.3	79	6	1	1	1.0	1	0	
2015	Atlanta	16	16	136	1,871	13.8	70t	8	0	0	-	0	0	
2016	Atlanta	14	14	83	1,409	17.0	75t	6	0	0	-	0	0	
2017	Atlanta	16	16	88	1,444	16.4	53	3	1	15	15.0	15	0	
2018	Atlanta	16	16	113	1,677	14.8	58	8	2	12	6.0	11	0	
2019	Atlanta	15	15	99	1,394	14.1	54t	6	2	-3	-1.5	1	0	
2020	Atlanta	9	9	51	771	15.1	44	3	0	0	-	0	0	
2021	Tennessee	8	8	25	369	14.8	51	0	0	0	-	0	0	
NFL T	otals	143	142	873	13,265	15.2	81t	60	19	118	6.2	19	0	
PLAY	OFFS				RECI	EIVING				RUSH	IING			
Year	Team	GP	GS	No	Yds	Avg	Lg	TD	Att	Yds	Avg	Lg	TD	
2011	Atlanta	1	1	7	64	9.1	20	0	1	13	13.0	13	0	
2012	Atlanta	2	2	17	241	14.2	46t	2	1	-1	-1.0	-1	0	
2016	Atlanta	3	3	19	334	17.6	73t	3	0	0	-	0	0	
2017	Atlanta	2	2	18	195	10.8	27	1	1	13	13.0	13	0	
NFL T	otals	8	8	61	834	13.7	73t	6	3	25	8.3	13	0	

Single-Game Highs

Receptions - 13 (Twice, last at San Francisco 10/15/19)

Receiving Yards - 300 vs. Carolina (10/2/16)

Long Reception - 81t vs. St. Louis (9/15/13)

Touchdowns - 2 (13 times, last at Minnesota 10/18/20)

Rushes - 2 at Indianapolis (11/6/11)

Rushing Yards - 33 at Indianapolis (11/6/11)

Long Rush - 19 at Indianapolis (11/6/11)

Additional Career Statistics

Misc. Tackles - 1 (2011), 1 (2012), 1 (2013), 3 (2014), 1 (2015),

2 (2016), 1 (2017), 4 (2018), 3 (2019), **2 (2021)**

Fumble Recoveries - 1 (2013), 1 (2014), 3 (2015)

Fumble Recovery Touchdown - 1 vs. Washington (10/11/15)

Passes Defensed - 1 vs. Tampa Bay (9/18/14)

Playoff Single-Game Highs

Receptions - 11 vs. San Francisco (1/20/13)

Receiving Yards - 182 vs. San Francisco (1/20/13)

Long Reception - 73t vs. Green Bay (1/22/17)

Touchdowns - 2 (Twice, last vs. Green Bay 1/22/17)


Rushes - 1 (Three times, last at L.A. Rams 1/6/18)

Rushing Yards - 13 (Twice, last at L.A. Rams 1/6/18)

Long Rush - 13 (Twice, last at L.A. Rams 1/6/18)

Additional Career Playoff Statistics

Interceptions - 1 vs. Seattle (1/13/13)
Passes Defensed - 1 vs. Seattle (1/13/13)



90 JONES

DEFENSIVE TACKLE • 6'3" • 313 LBS • COLLEGE: MICHIGAN STATE

ACQUIRED: FREE AGENT - 2021 • NFL EXPERIENCE (NFL/TITANS): ROOKIE

HOMETOWN: EVANSTON, ILL.

GAMES PLAYED/GAMES STARTED: 11/3 (PLAYOFFS: 0/0)

PRO: The Titans signed Naquan Jones as a rookie free agent following the 2021 NFL Draft. The 6-foot-3-inch, 313-pounder appeared in 46 games over four seasons at Michigan State (2017-20). Jones posted 78 tackles, 12.5 tackles for loss and three sacks during his collegiate career.

TITANS TIDBITS:

• In June 2019, Jones' mother, Germaine Thomas, died unexpectedly at the age of 37 after a lengthy battle with depression and alcoholism. At the time, Jones was a rising junior at Michigan State and just 21 years old himself. Jones wears a special necklace to honor his family with a picture of his grandmother and younger sisters on one side of a pendant and an image of his late mother on the other side.

CAREER TRANSACTIONS:

- The Evanston, Ill., native was signed by the Titans as an undrafted free agent on May 14, 2021.
- Waived by the Titans on Aug. 31 and signed to the team's practice squad a day later.
- Signed by the Titans to their active roster from the practice squad on Sept. 22, 2021.

SEASON RECAPS:

2021 (11/3): Spent the first two weeks on the Titans' practice squad before being signed to the team's active roster on Sept. 22. Has tied for the team lead in sacks once in 2021 (at PIT). Made his NFL debut at N.Y. Jets (10/3/21). Made his first career start and registered his first career sack against New Orleans (11/14/21).

- · Against Indianapolis (9/26), was inactive.
- At N.Y. Jets (10/3), saw action in his first NFL contest as a reserve on the defensive front.
- At Jacksonville (10/10), played as a reserve on the defensive front.
- Against Buffalo (10/18), saw action as a reserve on the defensive front and registered three tackles. Teamed with Harold Landry III to stuff Josh Allen for no gain on a rush up the middle in the third quarter.
- Against Kansas City (10/24), played as a reserve on the defensive front and collected three tackles.
- At Indianapolis (10/31), saw action as a reserve on the defensive front and posted three tackles.
- At L.A. Rams (11/7), played as a reserve on the defensive line and tallied two tackles. Stuffed Darrell Henderson Jr. for no gain on a rush up the middle in the third quarter.
- Against New Orleans (11/14), made his first career NFL start at defensive tackle and collected his first career sack to go along with a quarterback pressure. Dropped Trevor Siemian for a seven-yard loss in the first quarter for his first career NFL sack.
- Against Houston (11/21), saw action as a reserve on the defensive front and totaled three tackles, including a stop for loss. Stonewalled David Johnson for a one-yard loss on a rush up the middle in the third quarter.
- At New England (11/28), played as a reserve on the defensive front and recorded a half sack. Combined with Derick Roberson to sack Mac Jones for a 10-yard loss in the final stanza.
- Against Jacksonville (12/12), started at nose tackle and posted two tackles in the shutout victory.
- At Pittsburgh (12/19), started at nose tackle and notched four tackles, including a sack, another stop for loss and a quarterback pressure.
 Dropped Ben Roethlisberger for a five-yard sack in the opening stanza.
 Stuffed Najee Harris for a three-yard loss on a rush up the middle in the fourth quarter.

COLLEGE:

 Appeared in 46 games with five starts on the defensive line over four seasons at Michigan State (2017-20) and totaled 78 tackles, 12.5 tackles for loss, three sacks, three passes defensed, one forced fumble and one fumble recovery over his career.

AS A SENIOR (2020), saw action in all seven games and made four starts. Recorded 24 tackles, a career-high five stops for loss, one pass defensed and one fumble recovery.

AS A JUNIOR (2019), played in all 13 games and made one start. Tallied 15 tackles, one tackle for loss and and one sack.

AS A SOPHOMORE (2018), appeared in 13 games and notched a career-best 26 tackles, 4.5 tackles for loss, two sacks, one pass defensed and one forced fumble.

AS A REDSHIRT FRESHMAN (2017), saw action in all 13 games and posted 13 tackles, two tackles for loss and one pass defensed.


AS A FRESHMAN (2016), redshirted.

• Graduated from Michigan State with a degree in advertising management.

- Attended Evanston Township (III.) High School where he was named to USA Today's All-USA Illinois first team and selected to the Pioneer Press all-area second team in 2015.
- Rated as the No. 22 defensive tackle by Scout, No. 23 by 247Sports, No. 24 by Rivals and No. 31 by ESPN.
- · Also lettered in basketball.
- Son of Emil Jones and the late Germaine Thomas and has two sisters, Skye and Lauryn.
- Follow Jones on Twitter @thealmightynay and on Instagram @ almighty93__ .
- Born Naquan Jones on Feb. 5, 1998 in Evanston, III.

										N	A	QL	JA	N	J	0	N	ES'	GA	ME-	B	Y-G	A	M	Ξ												
2021 Ter	nessee '	Titan	s																Nov 28	@ NE	L	р	1	0	1	0.5	5.0	1	0	0	0	0	0	0 0	0	(0
Date	Орр	W/L	P/S	Tot S	Solo	Asst	Sk	- Yds	QBP	TFL	Int -	Yds -	TD I	PD I	FF F	-R - ۱	/ds :	SpT	Dec 12	Jax	W	S	2	0	2	0.0	0.0	0	0	0	0	0	0	0 0	0	(J
Sept 12	Ari	L	PS																Dec 19	@ Pit	L	S	4	3	1	1.0	5.0	1	2	0	0	0	0	0 0	0	(J
Sept 19	@ Sea	W	PS																Dec 23	SF																	
Sept 26	Ind	W	IA																Jan 2	Mia																	
Oct 3	@ NYJ	L	р	0	0	0	0.0	0.0	0	0	0	0	0	0	0	0	0	0	Jan 9	@ Hou																	
Oct 10	@ Jax	W	р	0	0	0	0.0	0.0	0	0	0	0	0	0	0	0	0	0	Totals		9-5	11/3	22	13	9	2.5	17.0	3	4	0	0	0	0	0 0	0	(0
Oct 18	Buf	W	p	3	3	0	0.0	0.0	0	0	0	0	0	0	0	0	0	0																			
Oct 24	KC	W	p	3	0	3	0.0	0.0	0	0	0	0	0	0	0	0	0	0																			
Oct 31	@ Ind	W	p	3	3	0	0.0	0.0	0	0	0	0	0	0	0	0	0	0																			
Nov 7	@ LAR	W	p	2	1	1	0.0	0.0	0	0	0	0	0	0	0	0	0	0																			
Nov 14	NO	W	S	1	1	0	1.0	7.0	1	1	0	0	0	0	0	0	0	0																			
Nov 21	Hou	L	p	3	2	1	0.0	0.0	0	1	0	0	0	0	0	0	0	0																			
																			I																		

					NA	QUAI	OL N	NES	s' NF	L ST	ATI	STIC	S						
REG	ULAR SEASON			TAC	KLES						INT	ERCE	PTIOI	NS		FUN	/IBLE	S	
Year	Team	GP	GS	Tot	Solo	Asst	Sk	Yds	QBP	TFL	No	Yds	Lg	TD	PD	FF	FR	Yds	SpT
2021	Tennessee	11	3	22	13	9	2.5	17.0	3	4	0	0	0	0	0	0	0	0	0
NFL	Totals	11	3	22	13	9	2.5	17.0	3	4	0	0	0	0	0	0	0	0	0
Tack Sack	les - 4 at Pittsbuss - 1 (Twice, lastles For Loss - 2	st at F	Pittsb	u rgh 1						arterba / <mark>19/21</mark>)		essure	s - 1 (Three	time:	s, last	at Pi	ttsbu	rgh



6 KERN

PUNTER • 6'2" • 214 LBS • COLLEGE: TOLEDO

ACQUIRED: WAIVERS - 2009 (DEN) • NFL EXPERIENCE (NFL/TITANS): 14/13

HOMETOWN: GRAND ISLAND, N.Y.

GAMES PLAYED/GAMES STARTED: 216/0 (PLAYOFFS: 6/0)



Pro Bowl: 2017, 2018, 2019



Captain: 2020

PRO: Since joining the Titans in 2009, Brett Kern has placed his name at the very top of most of the franchise's leaderboards at his position. He passed Craig Hentrich (861 punts) in 2020 as the organization's alltime leading punter and finished the season with 876 punts in a Titans uniform. He also concluded 2020 as the team's all-time career leader in gross punting average (45.9 yards), net punting average (40.8) and punts placed inside the 20 (355). Kern owns the top eight net punting seasons in franchise history and six of the team's top eight gross punting seasons. With 183 career games with the Titans through 2020, Kern ranked fourth in franchise history behind Bruce Matthews (296), Elvin Bethea (210) and Brad Hopkins (194). Kern's total is the most for any player during the franchise's "Titans era" (since 1999). When Kern was placed on injured reserve during the 2020 season, it ended his consecutive games played streak ended at 199 games, including his career with the Titans and Denver Broncos. His streak with the Titans ended at 177 consecutive games played, finishing as the second-longest streak in franchise history behind Bruce Matthews' 232 consecutive games from 1987 to 2001. Kern was named to three consecutive Pro Bowls from 2017 to 2019 and earned first team Associated Press All-Pro honors for the first time in 2019. Kern also has served as the team's holder on field goal and extra point attempts for his entire tenure. The University of Toledo product was acquired by the Titans during the 2009 season when he was claimed off waivers from the Denver Broncos.

CAREER HIGHLIGHTS:

- In 2020, Kern punted 37 times for a 45.8 gross average and a 41.5-yard net average with 22 punts placed inside the 20. Since the 1991 season, his 59.5 percent of punts placed inside the 20 in 2020 was the best of any player with at least 30 punts in a season.
- In 2019, Kern was named to the Pro Bowl for the third consecutive season, and he earned first-team Associated Press All-Pro honors for the first time in his career. His 37 punts inside the 20 led the NFL, and his 43.1-yard net average ranked second in team history.
- In 2018, Kern was named to the Pro Bowl for the second consecutive season. His 39 punts inside the 20-yard line on 74 attempts established a franchise record and a career high. He finished the season with a careerlong streak of 16 consecutive punts placed inside the 20, including every punt in the final three games of the season.
- In 2017, Kern's gross punting average (49.7) ranked eighth in NFL history and was the highest of any player since 2012. His net punting average (44.6) ranked second in NFL history. He was named to his first career Pro Bowl and was selected second-team Associated Press All-Pro after leading the NFL with a career-high and franchise-best 49.7 gross average and a career-best and franchise-high 44.6 net average.
- In 2016, Kern placed 41.6 percent of his punts inside the opponent's 20-yard line (32 of 77), which at the time ranked second in his career (42.2 in 2009).
- In 2015, Kern launched a career-high tying 88 punts to become the second-leading punter (career punts) in franchise history. He placed a then-career-high 34 punts inside the 20 with only one touchback (career low). He also accomplished a first-of-its-kind feat, becoming the first punter in NFL history to record 80 or more punts, a net average of 40 yards, and one or zero touchbacks in a single season.
- In 2014, Kern booted 88 total punts for a gross average of 46.8 yards and a net average of 40.8 yards, which broke his own single-season team record (40.4-yard net average in 2012).
- In 2013, Kern established then-career benchmarks with 32 punts inside the 20-yard line and only two touchbacks.
- Kern arguably had his most productive season in 2012 when he ranked

fifth in the AFC with what at the time was a franchise record and career-best 47.6 gross punt average. He also finished ninth in the AFC with a then-franchise record 40.4 net punting average.

- In 2009, Kern's combined average of 45.5 yards per punt with the Titans and Broncos ranked eighth in the NFL.
- In 2008, Kern ranked fifth in the league with a 46.7-yard punting average and was named to the All-Rookie team by Pro Football Weekly/PFWA and the Sporting News.

TITANS TIDBITS:

- · Kern's father, Cal, is a former professional soccer goalie.
- Kern is an avid golfer that sports a +1 handicap. He picked the game up late in his high school years and caddied for three summers at Inverness Golf Club while in college. The course is located in Toledo, Ohio, and has hosted PGA and NCAA Championships. In 2011, Kern competed in The Vinny, a local golf fundraising tournament hosted by singers Vince Gill and Amy Grant, and finished fourth in the event.

CAREER TRANSACTIONS:

- The Grand Island, N.Y., native was originally signed by the Denver Broncos as a rookie free agent on April 28, 2008.
- Claimed by the Titans off waivers from the Broncos on Oct. 27, 2009.

SEASON RECAPS:

2021 (11/0 - Tennessee): Ranks as the franchise's all-time leader with 910 punts. Has appeared in 194 games with the Titans, which is tied for third on the team's all-time career games played list. His first game of 2021 marked the beginning of his 13th season with the Titans, putting him in a tie with Brad Hopkins (13) for third place in franchise history for most seasons played behind only Bruce Matthews (19) and Elvin Bethea (16). Has registered eight punts of 50 or more yards in 2021.

- Against Arizona (9/12), punted three times for 151 yards (50.3 avg.) with a long punt of 59 yards.
- At Seattle (9/19), punted twice for 94 yards (47.0 avg.) with one kick placed inside the 20-yard line. Pinned the Seahawks deep in their own territory with a 53-yard punt to the Seattle 13-yard line in overtime.
- Against Indianapolis (9/26), punted once for 42 yards.
- At N.Y. Jets (10/3), was inactive.
- At Jacksonville (10/10), was inactive.
- Against Buffalo (10/18), missed the game on the reserve/COVID-19 list.
- Against Kansas City (10/24), returned to the lineup and punted twice for 94 yards (47.0 avg.) with both kicks placed inside the five-yard line. Pinned the Chiefs deep in their own territory with a 46-yard punt that went out of bounds at the three-yard line early in the fourth quarter. Nailed a 49-yard punt that checked up and was downed at the Chiefs' three-yard line in the final quarter.
- At Indianapolis (10/31), punted four times for 188 yards (47.0 avg.), including two kicks placed inside the 20-yard line. Pinned the Colts' deep in their own territory and allowed the Titans' defense to score on the next play from scrimmage with a 37-yard punt that was fair caught at the Indianapolis eight-yard line in the fourth quarter.
- At L.A. Rams (11/7), punted five times for 217 yards (43.4 avg.) with three kicks placed inside the 20-yard line. Pinned the Rams' deep in their own territory with a 57-yard punt that was downed at the four-yard line. Four plays later the Titans defense forced an interception resulting in a Titans' touchdown. Placed a 35-yard punt that was fair caught at the Rams' 12-yard line in the third quarter.
- Against New Orleans (11/14), punted five times for 205 yards (41.0 avg.) with one kick placed inside the 20-yard line.

- Against Houston (11/21), punted twice for 80 yards (40.0 avg.) with one kick placed inside the 20-yard line. Became the first player in franchise history to reach 900 career punts with the team.
- At New England (11/28), punted twice for 95 yards (47.5 avg.).
- Against Jacksonville (12/12), punted five times for 192 yards (38.4 avg.) with two kicks placed inside the 20-yard line. Pinned the Jaguars deep in their own territory with a 37-yard punt that was fair caught at the Jacksonville 11-yard line in the third quarter.
- At Pittsburgh (12/19), punted three times for 143 yards (47.7 avg.) with a long of 54 yards. Appeared in his 194th career game with the Titans, which placed him in a tie with Brad Hopkins for third on the franchise's all-time games played list.

2020 (13/0, 1/0 - Tennessee): Played in 13 games and notched 37 punts for 1,685 yards (45.8 avg.) with 22 kicks placed inside the 20-yard line. Placed on injured reserve on Nov. 7 and missed three games. Activated from injured reserve designated to return on Nov. 28. Played as a reserve in the postseason contest and punted five times for 228 yards (45.6 avg.) with four kicks placed inside the 20-yard line. Became the seventh player in franchise history to play in 12 seasons with the organization. Registered 13 punts of 50 or more yards in 2020. Passed Craig Hentrich (177 games) fourth place on the franchise's career games played list at Indianapolis (11/29/20). Set a franchise record and a career-high with a 60.5-yard gross average against Pittsburgh (10/25/20). Appeared in his 200th NFL regular season game and became the franchise's all-time leader in punts at Indianapolis (11/29/20).

- At Denver (9/14), punted four times for 204 yards (51.0 avg.) with a long punt of 66 yards. Flipped field position by booming a 66-yard punt to the Denver three-yard line early in the second quarter.
- Against Jacksonville (9/20), punted three times for 122 yards (40.7 avg.) with all three kicks placed inside the 15-yard line. Pinned the Jaguars deep in their own territory with a 34-yard punt that was downed by Chris Milton at the Jacksonville six-yard line early in the second quarter. Boomed a 56-yard punt to the Jaguars' 15-yard line in the final quarter. Placed a 31-yard punt that was fair caught at the 11-yard line in the final stanza.
- Against Buffalo (10/13), punted three times for 128 yards (42.7 avg.) with all three punts placed inside the 10-yard line. Boomed a 55-yard punt to the Bills 10-yard line in the opening quarter. Placed a 32-yard punt that was fair caught at the Bills' nine-yard line in the second stanza. Pinned the Bills deep in their own territory with a 41-yard punt that was downed by Chris Milton at the Buffalo three-yard line in the third quarter.
- Against Houston (10/18), punted once for 54 yards, his fewest punts in a game since he punted once at Dallas (11/5/18).
- Against Pittsburgh (10/25), recorded four punts for 242 yards, establishing a franchise record and career-high 60.5 gross avg. with one kick placed inside the 20-yard line. His 60.5-yard gross average ranked third in the NFL since 1970.
- At Indianapolis (11/29), returned to the lineup for his 200th career regular season contest and punted four times for 160 yards (40.0 avg.) with all four kicks placed inside the 20-yard line. Passed Craig Hentrich (861 punts) for the most punts in franchise history. Nailed a 47-yard punt that went out of bounds at the Colts' 12-yard line in the second quarter. Boomed a 48-yard punt that went out of bounds at the Colts' eight-yard line in the third stanza. Placed a 32-yard punt that was fair caught at the Indianapolis' 13-yard line in the third quarter. Pinned the Colts deep in their own territory with a 33-yard punt to the Indianapolis' six-yard line in the fourth quarter.
- At Jacksonville (12/13), punted four times for 165 yards (41.3 avg.) with four kicks placed inside the 20-yard line. Pinned the Jaguars deep in their own territory with a 37-yard punt to the Jacksonville 13-yard line late in the first quarter. Boomed a 50-yard punt to the Jaguars' 12-yard line on the first play of the fourth quarter.
- At Green Bay (12/27), punted four times for 174 yards (43.5 avg.) with one kicked placed inside the 20-yard line. Boomed a 60-yard punt to the Green Bay 14-yard line late in the fourth quarter.
- Against Baltimore (1/10), punted five times for 228 yards (45.6 avg.) with four kicks placed inside the 20-yard line. His 45.6 net average established a new franchise single-game postseason record. His four punts inside the 20 tied the franchise postseason record. Boomed a 51-yard punt to the Ravens' 18-yard line in the opening quarter. Nailed a 53-yard punt to the Ravens' 18-yard line in the second stanza. Placed a 49-yard punt to the Baltimore seven-yard line in the third quarter.

2019 (16/0, 3/0 - Tennessee): Named first-team All-Pro by the Associated Press. Selected to his third career Pro Bowl. Led the NFL with 37 kicks placed inside the 20-yard line. Led the AFC with a 47.1 gross avg. and

- ranked third in the AFC with a 43.1 net avg. Saw action in all 16 games for the 12th consecutive season and punted 78 times for 3,672 yards (47.1 avg.). Completed one of two passes for 11 yards and rushed once for no gain. Played in all three postseason contests and punted 15 times for 729 yards (48.6 avg.). Completed his only postseason pass for 28 yards. Registered 39 punts of 50 or more yards in 2019. Tied the NFL record with eight punts placed inside the 20 at Denver (10/13/19). Became the second player in franchise history to reach 800 career punts with the team at Denver (10/13/19).
- At Cleveland (9/8), punted six times for 277 yards (46.2 avg.) with three kicks placed inside the 20-yard line. Pinned the Browns deep in their own territory with a 46-yard punt that was downed at the Cleveland seven-yard line late in the opening stanza. Flipped field position with a massive 70-yard punt that was downed at the Browns' three-yard line and led to Cameron Wake's safety of Baker Mayfield two plays later.
- At Atlanta (9/29), punted five times for 225 yards (45.0 avg.) with all five kicks placed inside the 20-yard line. It was the seventh time in his career he placed at least five punts inside the 20 in a game. Boomed a 53-yard punt that went out of bounds at the Falcons' 10-yard line early in the second quarter. Pinned Atlanta deep in their own territory with a 50-yard punt that went out of bounds at the Falcons' five-yard line in the third stanza. Placed a 39-yard punt that went out of bounds at the Atlanta 10-yard line late in the third quarter. Pinned the Falcons' at their two-yard line with a 33-yard punt that was downed by Beau Brinkley late in the final quarter.
- At Denver (10/13), punted nine times for 424 yards (47.1 avg.) with a career-best eight kicks placed inside the 20-yard line. Tied the NFL record with eight punts placed inside the 20 in a game. Flipped field position with a 61-yard punt to the Broncos' seven-yard line in the first quarter. Pinned the Broncos deep in their own territory with a 40-yard punt to the Denver 10-yard line in the third quarter. Nailed a 57-yard punt out of bounds at the Denver 15-yard line in the third stanza. Placed a 38-yard punt that was downed by LeShaun Sims at the Broncos' three-yard line in the final quarter.
- Against L.A. Chargers (10/20), punted twice for 84 yards with both kicks being placed inside the 20-yard line. Extended the Titans' opening scoring drive with an 11-yard pass to Kevin Byard on the fake punt on fourth-and-eight in the opening stanza.
- Against Tampa Bay (10/27), punted five times for 248 yards (49.6 avg.) with one kick placed inside the 20-yard line. Had one rush for zero yards on a fake field goal. Flipped field position with a 61-yard punt to the Tampa Bay 15-yard line in the third stanza.
- Against Kansas City (11/10), punted four times for 204 yards (51.0 avg.) with two kicks inside the 20-yard line. His 49.8-yard net average was the second-highest net average of his career and tied for the second-highest net average in franchise history. Pinned the Chiefs deep in their own territory with a 41-yard punt that was fair caught at the Kansas City eight-yard line late in the opening stanza. Boomed a 56-yard punt to the Chiefs' four-yard line late in the second quarter. Flipped field position with a 65-yard punt to the Kansas City 18-yard line early in the third quarter.
- At Indianapolis (12/1), punted five times for 244 yards (48.8 avg.) with four kicks placed inside the 20-yard line. Pinned the Colts deep in their own territory with a 31-yard punt that was fair caught at the 10-yard line in the second quarter. Boomed a 48-yard punt that downed at the Indianapolis six-yard line late in the second stanza. Flipped field position by blasting a 63-yard punt late in the third quarter. Placed a 37-yard punt that was fair caught at the Colts' 10-yard line in the final quarter.
- At New England (1/4), punted six times for 275 yards (45.8 avg.) with four kicks placed inside the 20-yard line. Pinned the Patriots deep in their own territory with a 44-yard punt to the New England 13-yard line in the third quarter. Placed a 36-yard punt that was downed at the Patriots' seven-yard line in the third quarter. Boomed a 58-yard punt that rolled dead at the New England one-yard line late in the fourth quarter.
- At Baltimore (1/11), punted six times for 315 yards (52.5 avg.) with a touchback. Placed a 32-yard punt to the Ravens' 12-yard line early in the fourth quarter.
- At Kansas City (1/19), punted three times for 139 yards (46.3 avg.) with one kick placed inside the 20-yard line. Flipped field position with a 53-yard punt to the Kansas City 12-yard line in the fourth quarter. Extended the Titans' final touchdown drive with a 28-yard pass to Amani Hooker on a fake punt in the fourth quarter.

2018 (16/0 - Tennessee): Named to his second consecutive Pro Bowl. Named to the PFWA's All-AFC team. Ranked second in the AFC with a 47.1 gross avg. Ranked second in the AFC with a 41.7 net avg. Set a career-high with 39 punts placed inside the 20-yard line, including a career-

best 16 consecutive punts inside the 20 to conclude the season. Punted 74 times for 3,483 yards and collected a special teams tackle. Registered 34 punts of 50 or more yards.

- At Miami (9/9), punted four times for 179 yards (44.8 avg.) with four kicks placed inside the 20-yard line. Flipped field position with a 55-yard punt to the Dolphins' 18-yard line in the second stanza.
- Against Houston (9/16), punted five times for 261 yards (52.2 avg.) with one kick placed inside the 20-yard line. Flipped field position by booming a season-long 62-yard punt to the Texans' seven-yard line early in the third quarter.
- Against Philadelphia (9/30), punted five times for 254 yards (50.8 avg.) with two kicks placed inside the 10-yard line. Registered his first career tackle with a key stop along the sideline in the fourth quarter. Pinned the Eagles deep in their own territory twice in the second quarter with a 48-yard kick that was downed at the Philadelphia five-yard line and a 49-yarder that rolled out of bounds at the Philadelphia three-yard line.
- At Los Angeles Chargers in London (10/21), punted twice for 103 yards (51.5 avg.) with a long of 54 yards. Appeared in his 145th consecutive game with the Titans, the fourth longest streak in franchise history.
- Against New England (11/11), punted five times for 241 yards (48.2 avg.) with two kicks placed inside the 20-yard line. Pinned the Patriots deep in their own territory with a 36-yard punt that was fair caught at the New England nine-yard line in the second quarter. With his 147th consecutive game in a Titans uniform, he passed Craig Hentrich (146) and tied Robert Brazile for third place on the franchise's all-time consecutive games played list.
- At Indianapolis (11/18), punted six times for 296 yards (49.3 avg.) with three kicks placed inside the 20-yard line. Moved into second place on the team's consecutive games played list (148) trailing only Bruce Matthews (232).
- Against Jacksonville (12/6), punted twice for 118 yards (59.0 avg.) with one kick placed inside the 20-yard line. Flipped field position and tied his season long with a 63-yard punt to the Jaguars' 25-yard line in the second quarter. Pinned the Jaguars deep in their own territory with a 56-yard punt to the Jacksonville five-yard line early in the fourth quarter.
- At N.Y. Giants (12/16), punted five times for 220 yards (44.0 avg.) with all five kicks placed inside the 20-yard line on a rainy and windy day.
- Against Washington (12/22), punted four times for 169 yards (42.3 avg.) with all four kicks placed inside the 20-yard line. With his 152nd game in a Titans uniform, passed Benji Olson (152) for ninth place on the team's all-time games played list. Pinned Washington' deep in its own territory with a 40-yard punt to the Washington seven-yard line late in the first quarter. Placed a 49-yard punt that was downed at the' seven-yard line early in the third quarter. Launched a 50-yard punt that went out of bounds at the' 15-yard line with less than 20 seconds to play in the fourth quarter.
- Against Indianapolis (12/30), punted six times for 272 yards (45.3 avg.) with all six kicks placed inside the 20-yard line. Finished the season with 16 consecutive kicks placed inside the 20-yard line. Pinned the Colts deep in their own territory with a booming 58-yard punt that went out of bounds at the Indianapolis 10-yard line in the opening stanza. Set up the Titans' defensive touchdown by plaing a 56-yard punt that was downed at the Colts' six-yard line in the second quarter. Nailed a 54-yard punt to the Indianapolis seven-yard line in the third stanza.

2017 (16/0, 2/0 - Tennessee): Named to his first career Pro Bowl and was selected second-team Associated Press All-Pro. Led the NFL with a career-high and franchise-best 49.7 gross average and a career-best and franchise-high 44.6 net average. His gross punting average ranked eighth in NFL history and was the highest of any player since 2012. His net punting average ranked second in NFL history. Registered 42 punts of 50 or more yards in 2017. Posted a career-best 56.8 gross punt average against Seattle (9/24/17). Notched a career-high 50.2 net punt average at Miami (10/8/17). Played in his 150th career game against Indianapolis (10/16/17). Played in his 136th consecutive game with the Titans at San Francisco (12/17/17) and in doing so, passed former linebacker Keith Bulluck (135) and former defensive end Elvin Bethea (135) for fifth place in franchise history for consecutive games played.

- Against Seattle (9/24), punted six times for 341 yards for a career-best 56.8 gross punt average. Boomed three punts of 60 or more yards and placed two kicks inside the 20-yard line. Flipped field position by nailing a 62-yard punt to the Seattle two-yard line in the first quarter.
- At Houston (10/1), punted five times for 246 yards (49.2 avg.) with one kick placed inside the 20-yard line. Flipped field position with a 54-yard punt to the Texans' 14-yard line in the third stanza.
- At Miami (10/8), tied a career-high with 10 punts for a career-best 549

- yards (54.9 avg.) while setting a single-game career mark with a 50.2 net avg. Placed four punts inside the 20-yard line. Flipped field position with a 60-yard punt to the Dolphins' 10-yard line in the first quarter. Pinned the Dolphins deep in their own territory with a 48-yard punt that was downed at the Miami three-yard line in the opening stanza. Nailed a 58-yard punt that was fair caught at the Dolphins' 13-yard line in the second stanza. Boomed a season-long 71-yard punt from deep in his own end zone in the third quarter.
- At Cleveland (10/22), punted four times for 208 yards (52.0 avg.) with two kicks placed inside the 20-yard line. Flipped field position with a 55-yard punt to the Browns' 12-yard line in the first quarter. Pinned the Browns deep in their own territory with a 58-yard punt to the Cleveland nine-yard line late in the fourth quarter.
- Against Baltimore (11/5), punted five times for 256 yards (51.2 avg.) with three kicks placed inside the 20-yard line. Pinned the Ravens deep in their own territory with a 56-yard punt that was downed at the Baltimore six-yard line. Placed a 41-yard punt that was fair caught at the Ravens' nine-yard line in the third quarter.
- Against Cincinnati (11/12), punted six times for 339 yards (56.5 avg.) with a season-long kick of 74 yards, the second-longest kick of his career. Flipped field position with a pair of punts (74, 66) in the final stanza.
- At Arizona (12/10), punted six times for 313 yards (52.2 avg.) with two kicks placed inside the 20-yard line. Flipped field position by nailing a 54-yard punt that went out of bounds at the Arizona 12-yard line early in the second quarter.
- At San Francisco (12/17), punted twice for 111 yards (55.5 avg.) with one kick placed inside the 20-yard line. Played in his 136th consecutive game with the Titans. In doing so, he passed former linebacker Keith Bulluck (135) and former defensive end Elvin Bethea (135) for fifth place in franchise history for consecutive games played. Flipped field position with a 59-yard punt that was downed at the San Francisco 13-yard line in the fourth quarter.
- Against Jacksonville (12/31), punted nine times for 383 yards (42.6 avg.) with four kicks placed inside the 20-yard line. Flipped field position with a 70-yard punt to the Jaguars' two-yard line in the third quarter.
- At Kansas City (1/6), punted three times for 131 yards (43.7 avg.) with two kicks placed inside the 20-yard line in his first career postseason game. Flipped field position by booming a 57-yard punt in the first stanza.

2016 (16/0 - Tennessee): Punted 77 times for 3,402 yards (44.2 avg.) with 32 kicks placed inside the 20-yard line. Registered 19 punts of 50 or more yards.

- At Detroit (9/18), punted three times for 142 yards (47.3 avg.) with one kick placed inside the 20-yard line. Pinned the Lions deep in their own territory with a 37-yard punt that was downed by Cody Riggs at the Lions' one-yard line in the second stanza.
- Against Oakland (9/25), punted six times for 311 yards (51.8 avg.) with three kicks placed inside the 20-yard line. Pinned the Raiders deep in their own territory with a 53-yard punt that was fair caught at the Oakland seven-yard line. Boomed a 40-yard punt that was fair caught at the Raiders' nine-yard line in the second quarter. Pinned the Raiders deep in their own territory with a booming 62-yard punt that went out of bounds at the Oakland 10-yard line in the third quarter.
- Against Cleveland (10/16), punted five times for 225 yards (45.0 avg.) with three kicks placed inside the 20-yard line. Pinned the Browns deep in their own territory with a 29-yard punt that was fair caught at the Cleveland eight-yard line in the second quarter. Launched a 52-yard punt that was downed at the Browns' 11-yard line in the second stanza. Flipped field position with a 46-yard punt that was fair caught at the Browns' six-yard line in the third quarter.
- Against Indianapolis (10/23), punted four times for 188 yards (47.0 avg.) with three kicks placed inside the 20-yard line. Pinned the Colts deep in their own territory with a 29-yard punt that was downed at the Indianapolis seven-yard line in the second quarter. Boomed a 48-yard punt that was downed at the Colts' seven-yard line in the second quarter. Flipped field position with a 62-yard punt in the third quarter.
- Against Green Bay (11/13), punted four times for 166 yards (41.5 avg.).
 Forced a Trevor Davis muffed punt that was recovered by LeShaun Sims in the second quarter.
- At Chicago (11/27), punted four times for 177 yards (44.3 avg.) with two kicks placed inside the 20-yard line. Pinned the Bears deep in their own territory with a 44-yard punt that was fair caught at the Chicago 11-yard line.
- Against Denver (12/11), punted a season-high seven times for 308 yards (44.0 avg.) with three kicks placed inside the 20-yard line. Nailed a 43-yard

punt that was fair caught at the Denver six-yard line late in the first stanza. Pinned the Broncos deep in their own territory late in the fourth quarter with a 47-yard punt that was downed by Tre McBride at the Denver two-yard line.

- At Kansas City (12/18), punted four times for 142 yards (35.5 avg.) and limited Tyreek Hill to just three return yards on three punt returns.
- Against Houston (1/1), punted five times for 211 yards (42.2 avg.) with a season-high five punts placed inside the 20-yard line. Boomed a 48-yard punt that went out of bounds at the Houston 10-yard line in the second quarter.

2015 (16/0 - Tennessee): Totaled 88 punts (tied for fifth place in franchise history), a 47.4-yard gross average (second in franchise history), a 40.3 net average (third in franchise history), a career-high 34 punts inside the 20 (third in franchise history) and only one touchback (career low). Accomplished a first-of-its-kind feat, becoming the first punter in NFL history to record 80 or more punts, a net average of 40 yards, and one or zero touchbacks in a single season. Boomed 42 punts of 50 or more yards in 2015. Placed a career-high seven punts inside the 20-yard line against Houston (12/27/15), which also qualified as the most ever recorded for the franchise (statistic tracked since 1976) and the most by any NFL punter in 2015. The seven punts inside the 20 also tied for the third-highest total in any NFL game since 1976. On his third punt of the day against Houston (12/27/15), passed Jim Norton (522) for second place on the franchise's all-time career punting list. Registered four punts at Tampa Bay (9/13/15) and became the third player in franchise history to reach 450 punts in a Titans/Oilers uniform.

- At Tampa Bay (9/13), punted four times for 189 yards (47.3 avg.) with one kick placed inisde the 20-yard line. Boomed a 57-yard punt in the second quarter. Pinned the Browns deep in their territory with a 38-yard punt that was downed at the two-yard line in the third quarter.
- Against Atlanta (10/25), punted seven times for 305 yards (43.6 avg.) with five kicks placed inside the 20-yard line. Pinned Atlanta deep in their own territory with a 36-yard punt that was fair caught at the Falcons' 12-yard line. Boomed a 54-yard punt that was fair caught at the Falcons' 15-yard line. Placed a 39-yard punt that was fair caught at the Atlanta 11-yard line in the second quarter. Pinned the Falcons deep in their own territory with a 38-yard punt that went out of bounds at the Atlanta 12-yard line.
- At Houston (11/1), posted seven punts for 349 yards (49.9 avg.) with three kicks placed inside the 20-yard line and a 45.9 net avg. Six of his seven punts went at least 50 yards or pinned the Texans inside the 20. Pinned the Texans deep in their territory with a 39-yard punt that was fair caught at the Houston 10-yard line in the second quarter. Boomed a 55-yard punt that went out of bounds at the Texans' seven-yard line.
- At Jacksonville (11/19), appeared in his 100th game with the Titans and punted five times for 226 yards (45.2 avg.) with two kicks placed inside the 20-vard line.
- At New England (12/20), punted five times for 272 yards (54.4 avg.) with one kick placed inside the 20-yard line. Boomed a 61-yard punt that Danny Amendola later fumbled setting up the Titans' first scoring drive. Boomed a 56-yard punt that went out of bounds at the Patriots' six-yard line in the third quarter.
- Against Houston (12/27), punted a season-high nine punts for 427 yards (47.4 avg.) with a career-high seven kicks placed inside the 20-yard line. Boomed a 58-yard punt to the Texans' six-yard line in the first quarter. Pinned the Texans deep in their own territory with a 31-yard punt that went out of bounds at the Houston five-yard line. Blasted a 59-yard punt to the Texans' six-yard line in the fourth quarter. On his third punt of the day, passed Jim Norton (522) for second place on the franchise's all-time career punting list.
- At Indianapolis (1/3), punted six times for 300 yards (50.0 avg.) with two kicks placed inside the 20-yard line. Pinned the Colts deep in their own territory with a 51-yard punt to the Indianapolis nine-yard line in the opening stanza. Boomed a 52-yard punt that was fair caught at the Colts' eight-yard line in the third quarter.

2014 (16/0 - Tennessee): Appeared in all 16 games and set a franchise record with a 40.8 net punt average. Punted career-high 88 times for career-best 4,118 yards (46.8 avg.) with 28 kicks placed inside the opponents' 20-yard line. His 46.8 gross average was the third-highest of his career. Boomed 37 punts of 50 or more yards in 2014. Notched a 48.8-yard net average at Baltimore (11/9/14), the third best of his career and the fourth best in team history. Notched a career-long and franchise-tying long 79-yard punt against Indianapolis (12/28/14).

At Kansas City (9/7), punted six times for 304 yards with three kicks

placed inside the 20-yard line. Boomed a 63-yard punt in the first quarter and nailed a 56-yard punt that forced the returner out of bounds at the Chiefs' two-yard line in the second quarter. His 50.7 gross average was his highest since Dec. 30, 2012 (51.0 against Jacksonville), and his 63-yard punt was his longest since a 63-yarder on Sept. 22, 2013 against the Chargers.

- At Indianapolis (9/28), saw action in his 100th career regular season game and punted six times for 265 yards (44.2 avg.) with two kicks placed inside the 20-yard line. Pinned the Colts deep in their own territory with a 35-yard punt that was fair caught at the Indianapolis nine-yard line in the third quarter.
- Against Jacksonville (10/12), punted five times for 249 yards (49.8 avg.) with three kicks placed inside the 20-yard line. Flipped field position by booming a 69-yard punt in the fourth quarter. It was the third-longest punt of his career and his longest since Dec. 2, 2012 against the Houston Texans (70 yards).
- Against Houston (10/26), totaled six punts for a 51.7-yard gross average and a 48.7 net average with two punts placed inside the 20. His net average at the time was the third best of his career and the fourth best in team history (minimum four punts). In the third quarter, he booted a punt that went 62 yards and pinned the Texans on their own two-yard line. His six punts gave him 400 total punts in a Titans uniform. He became the fourth player in franchise history to reach 400 punts, joining Craig Hentrich (861), Jim Norton (519) and Cliff Parsley (429).
- At Baltimore (11/9), punted eight times for 414 yards (51.8 avg.) with a 48.8 net avg. His 48.8-yard net average was the third best of his career and the fourth best in team history. Boomed a 58-yard punt to the Ravens' 18-yard line in the fourth guarter.
- Against N.Y. Giants (12/7), punted six times for 284 yards (47.3 avg.). In the third quarter, recorded the 500th punt of his seven-year NFL career. He also moved past Cliff Parsley (431 career punts) for third place on the team's all-time career punts list.
- Against N.Y. Jets (12/14), punted six times for 295 yards (49.2 avg.) with three kicks placed inside the 20-yard line. Pinned the Jets deep in their own territory with a 49-yard punt that was fair caught at the New York sevenyard line in the second quarter. Placed a 38-yard punt that was fair caught at the Jets' 10-yard line in the second stanza. On his third punt of the game, which marked his 432nd punt as a member of the Titans, he moved past Cliff Parsley (431 career punts) for third place on the team's all-time punting list.
- Against Indianapolis (12/28), punted seven times for 383 yards (54.7 avg.) with a career-long punt of 79 yards. Three of his kicks were placed inside the 20-yard line. His 79-yarder broke his previous career long of 71 yards (at Miami on Nov. 11, 2012) and tied the franchise record. Jim Norton set the record against Kansas City on Nov. 22, 1964, and it never was equaled until Kern's attempt. Kern punted seven times against the Colts for a gross average of 54.7 yards per punt, a net average of 46.1 yards per punt and three punts inside the 20. His gross average was the third-highest of his career.

2013 (16/0 - Tennessee): Appeared in all 16 games and punted 78 times for 3,386 yards (43.4 avg.). Placed a career-best 32 punts inside the 20-yard line with a career-low two kicks as touchbacks. Set a career-high and a franchise record by placing six punts inside the 20-yard line against Houston (12/29/13). Boomed 24 punts of 50 or more yards in 2013.

- Against San Diego (9/22), punted three times for 140 yards (46.7 avg.) with two kicks placed inside the 20-yard line and a long of 63 yards. Flipped field position with a 63-yard punt that was downed at the Chargers' 17-yard line in the first quarter. Was credited with one rush for zero yards after fumbling a snap in the second quarter. Pinned the Chargers deep in their own territory with a 35-yard punt that was downed at the San Diego 11-yard line in the fourth quarter.
- Against N.Y. Jets (9/29), punted seven times for 293 yards (41.9 avg.) and tied a career-best with four kicks inside the 20-yard line. Boomed a 53-yard punt to the Jets' 15-yard line in the second quarter. Nailed a 50-yard punt to the Jets' 12-yard line early in the third quarter. Pinned the Jets deep in their territory with a 34-yard punt that was downed by Tommie Campbell at the New York one-yard line in the third quarter. Boomed a 54-yard punt to the Jets' 24-yard line in the third stanza.
- Against Arizona (12/15), punted three times for 145 yards (48.3 avg.) with two kicks placed inside the 20-yard line. Pinned the Cardinals deep in their own territory with a 51-yard punt that was downed at the Arizona three-yard line in the second quarter.
- Against Houston (12/29), punted six times for 253 yards (42.2 avg.) and set a franchise record with all six kicks being placed inside the 20-yard line.

Pinned the Texans at their own five-yard line with a 38-yard punt late in the third quarter. Boomed a 53-yard punt that was fair caught at the Houston 10-yard line. Nailed a 56-yard punt that went out of bounds at the Texans' nine-yard line.

2012 (16/0 – Tennessee): Appeared in all 16 games and ranked fifth in the AFC with a franchise record 47.6 gross punt average. Ranked ninth in the AFC with a franchise record 40.4 net punting average. Posted career-highs with 10 punts and 391 punt yards against N.Y. Jets (12/17/12). Ranked third in franchise history with a career-best 49.0 net punting average at Jacksonville (11/25/12). Boomed a career-long 71-yard punt at Miami (11/11/12). Boomed 34 punts of 50 or more yards in 2012.

- Against New England (9/9), punted four times for 209 yards (52.3 avg.) and placed two punts inside the 20-yard line. Flipped field position by booming a 56-yard punt in the opening quarter. Nailed a 54-yard punt to the Patriots' eight-yard line late in the second quarter. Lined up in the back of the end zone and booted a 55-yard punt in the third quarter.
- At San Diego (9/16), punted seven times for a then career-best 361 yards (51.6 avg.). Notched the third-best net punt average in franchise history with a then career-high 48.6 net punt average. Boomed a 63-yard punt to the Chargers' 25-yard line in the second quarter. Nailed a 54-yard punt that was marked out of bounds at the Chargers' 16-yard line in the third quarter.
- At Houston (9/30), punted seven times for 326 yards (46.6 avg.) and placed two kicks inside the 20-yard line. Boomed a 50-yard punt to the Texans' 14-yard line in the first quarter. Pinned the Texans deep in their own territory with a 52-yard punt to the Houston 12-yard line in the second stanza. Placed a 33-yard punt that was downed at the Houston seven-yard line. Blasted a 60-yard punt to the Texans' 14-yard line late in the third quarter.
- Against Pittsburgh (10/11), punted five times for 261 yards (52.2 avg.) with two kicks placed inside the 20-yard line. Boomed a 61-yard punt to the Steelers' 15-yard line in the second quarter. Flipped field position by nailing a 58-yard punt late in the second quarter.
- At Miami (11/11), punted four times for 208 yards (52.0 avg.) with a net avg. of 48.0 yards. Placed three kicks inside the 20-yard line. Boomed a career-long 71-yard punt that rolled out of bounds at the Dolphins' 15-yard line in the first quarter. Nailed a 50-yard punt to the Dolphins' 14-yard line in the second quarter. Placed a 36-yard punt that was downed at the Miami eight-yard line in the fourth quarter.
- At Jacksonville (11/25), punted four times for 201 yards (50.3 avg.) and posted a career-best 49.0 net punting average. The net punting average ranked third in Titans' franchise history.
- Against Houston (12/2), punted six times for 303 yards (50.5 avg.) with two kicks inside the 20-yard line. Boomed a 70-yard punt to flip field position in the first quarter. Pinned the Texans deep in their own territory with a 40-yard punt that was downed at the Houston one-yard line in the second quarter. Registered a special teams tackle on coverage units.
- Against N.Y. Jets (12/17), punted a career-best 10 times for a career-high 391 yards with four kicks placed inside the 20-yard line. Pinned the Jets deep in their territory with a 44-yard punt that was fair-caught at the New York seven-yard line in the second quarter. Flipped field position with a 43-yard punt that fair-caught at the Jets' eight-yard line in the fourth quarter.
- **2011** (16/0 Tennessee): Appeared in all 16 games and set a new franchise record with his 39.4-yard net average, topping Craig Hentrich's previous franchise high of 39.2 yards, set in 1998. Registered a careerhigh 86 punts for 3,747 yards (43.6 avg.). Set a career-high with 31 punts placed inside the 20-yard line in 2011. Ranked seventh in the AFC with a 39.4-yard net punt avg. Boomed 22 punts of 50 or more yards in 2011.
- Against Baltimore (9/18), punted three times for 119 yards with two punts placed inside the 20-yard line. Nailed a 55-yard punt in the first quarter.
 Pinned the Ravens deep in their own territory with a 33-yard punt that was downed by Gerald McRath at the Baltimore four-yard line in the opening stanza
- Against Denver (9/25), punted four times for 176 yards (44.0 avg.).
 Boomed a 62-yard punt in the first quarter. Nailed a 51-yard punt later in the opening stanza. Kept a Titans' scoring drive alive by scooping up an errant snap and racing 21 yards down the right sideline in the second quarter.
- Against Houston (10/23), punted seven times for 319 yards (45.6 avg.) with two kicks inside the 20-yard line. Tallied a 44-yard punt that was downed at the Texans' eight-yard line in the first quarter. Boomed a 54-yard punt in the second quarter that went out of bounds at the Texans' six-yard line. Launched a 53-yard punt early in the third quarter.
- Against Indianapolis (10/30), tied a career-high with eight punts for 330 yards (41.3 avg.). Placed a 30-yard punt that was fair caught at the Colts'

- 13-yard line late in the first stanza. Boomed a 55-yard punt in the third quarter and a 54-yard punt in the final stanza.
- Against Jacksonville (12/24), punted four times for 172 yards (43.0 avg.) with three kicks placed inside the 20-yard line. Nailed a 47-yard punt that was downed at the Jaguars' three-yard line in the first quarter. Placed a 30-yard punt that was downed at the Jaguars' eight-yard line in the second stanza. Boomed a 51-yard punt that was fair caught at the Jaguars' 16-yard line in the third quarter.
- At Houston (1/1), punted six times for 286 yards (47.7 avg.) and tied a season-best with four kicks placed inside the 20-yard line and a 45.8 net avg. Placed a 35-yard punt that was downed at the Texans' 10-yard line in the first quarter. Nailed a 47-yard punt that was downed at the Texans' three-yard line in the second stanza. Boomed a 58-yard punt in the third quarter. Booted a 52-yard punt that went out of bounds at the Texans' five-yard line in the fourth quarter.

2010 (16/0 – Tennessee): Appeared in all 16 games and finished fifth in the AFC with a 39.1-yard net avg. Registered career-highs with 77 punts, 3,302 yards and 39.1 net avg. Tied a career high with four punts inside the 20-yard line at San Diego (10/31/10). Set new career-high with 352 punt yards at Kansas City (12/26/10). Boomed a career-best 68-yard punt against Philadelphia (10/24/10).

- Against Oakland (912), punted four times for 200 yards (50.0 avg.) with two kicks placed inside the 20-yard line. Booted a 37-yard punt that was downed at the Raiders' nine-yard line in the second quarter. Boomed a 59-yard punt in the fourth quarter.
- At N.Y. Giants (9/26), punted five times for 214 yards (42.8 avg.). Placed a 37-yard punt that was downed by Michael Griffin at the Giants' one-yard line, which led to a Titans' safety in the third quarter. Boomed a 55-yard punt in the third quarter.
- At San Diego (10/31), punted six times for 279 yards (46.5 avg.) and tied a career high by placing four punts inside the Chargers' 20-yard line. Placed a 35-yard punt that was downed at the San Diego nine-yard line. Boomed a 63-yard punt late in the third quarter. Nailed a 48-yard punt that was downed at the Chargers' three-yard line.
- At Houston (11/28), punted seven times for 328 yards (46.9 avg.) with two kicks placed inside the 20-yard line. Boomed a 56-yard punt to the Houston nine-yard line in the first quarter. Nailed a 50-yard punt later in the opening stanza. Booted a 56-yard punt to the Houston 15-yard line in the third quarter.
- **2009** (6/0 Denver; 10/0 Tennessee): In 10 games with Titans, punted 37 times for 1,665 yards with 18 punts placed inside the 20-yard line and ranked fourth in the AFC with a 45.5 gross avg. Appeared in the first six games with the Denver Broncos and punted 27 times for 1,245 yards (46.1 avg.) while placing nine punts inside the 20-yard line.
- Against Dallas (10/4), boomed six punts for 305 yards (50.8 avg.) with two kicks downed inside the 20-yard line. Nailed four punts for a 55.3 average from Denver territory.
- Against Jacksonville (11/1), made his Titans debut and punted four times for 193 yards (48.3 avg.) with three punts placed inside the 20-yard line in the Titans' 30-13 victory. Boomed a 55-yard punt that sailed out of bounds at the Jaguars' seven-yard line in the second quarter. Nailed a 51-yard punt that was downed at the Jaguars' seven-yard line during the final stanza. Perfectly placed a 37-yard punt that was downed at the Jaguars' three-yard line late in the fourth quarter.
- Against Arizona (11/29), punted four times for 184 yards (46.0 avg.) with two kicks placed inside the 20-yard line in the Titans' 20-17 come-frombehind victory. Placed a 38-yard punt that was downed at the Cardinals' 10-yard line in the fourth quarter.
- At Seattle (1/3), punted four times for 214 yards (53.5 avg.), including a career-best 46.5 net avg. and a career-long 67-yard punt in the Titans' season-ending 17-13 victory. Nailed a 56-yard punt to the Seahawks' 19-yard line in the second quarter. Booted a career-best 67-yard punt in the second stanza.
- 2008 (16/0 Denver): Appeared in all 16 games and ranked fifth in the league with a 46.7-yard gross punting average that marked the third-best season total by a Bronco in club history (min. 45 punts). Received all-rookie honors from Pro Football Weekly/PFWA and The Sporting News. Punted 46 times for 2,150 yards (46.7 gross / 37.8 net) with 13 punts placed inside the 20-yard line. Tied for the third-fewest touchbacks in the NFL with four, marking the fewest in a season by a Bronco with at least 45 punts since 1997 (Tom Rouen, 4).

- Against San Diego (9/14), punted three times for 161 yards (53.7 avg.)
- Against Tampa Bay (10/5), posted five punts for 248 yards (49.6 avg.) with two kicks placed inside the 20-yard line.
- At N.Y. Jets (11/30), nailed five punts for 214 yards (42.8 avg.) with four kicks inside the 20-yard line.

COLLEGE:

- Played 47 career games at the University of Toledo, punting 189 times for 7,994 yards (42.3 avg.) with 59 punts placed inside the 20-yard line.
- Ranked second in the nation in gross punting average (46.1 yds., 52 punts for 2,399 yards) and was a finalist for the Ray Guy Award (nation's best punter) as a senior.
- Earned third team All-America honors as a senior as the only player from the Mid-American Conference to receive Associated Press All-America honors.
- Named Mid-American Conference's Special Teams Player of the Year as a senior.
- Earned a bachelor's degree in geography from Toledo and posted a 3.38 grade point average while earning CoSIDA second-team academic all-district recognition as a senior.

PERSONAL:

- Married to Tiffany Kern and the couple has a son, Bryce Jeremiah, and two daughters, Anelle Naomi and Quinn Eliana.
- Was a two-time first-team all-state selection at Grand Island High School in Grand Island, N.Y., and averaged 39 yards per punt as a senior and 42.5

yards per punt as a junior.

- Also played basketball and was a long jumper and high hurdler on the track team in high school.
- List of favorites: (movie) "Shooter"; (TV show) "Gold Rush"; (music artist)
 LeCrae, Thousand Foot Krutch, KB, tobyMac; (school subject) geography;
 (car) 1969 Dodge Charger; (video game) "FIFA," "Tiger Woods PGA Golf";
 (food) spaghetti; and (book) the Bible.
- Follow Kern on Twitter and on Instagram at @brettkern6.
- Born Brett Alan Kern on Feb. 17, 1986, in Grand Island, N.Y.

							BRI	311 P	(ER	N'S	GAM	E-B	Y-G/	AME							
2008 Den	ver Bronco	os									2012 Ten	nessee Tit	ans								
Date	Opp	W/L	No	Yds	Avg	Net	TB	In 20	Lg	Blk	Date	Орр	W/L	No	Yds	Avg	Net	TB	In 20	Lg	Blk
Sept 8 Sept 14	@ Oak SD	W	2	80 161	40.0 53.7	38.5 42.0	0 1	1	42 64	0	Sept 9 Sept 16	NE @ SD	L L	4 7	209 361	52.3 51.6	45.5 48.6	0 1	2	56 63	0
Sept 21	NO	W	2	105	52.5	37.5	0	0	56	0	Sept 23	Det	W	1	41	41.0	41.0	0	0	41	0
Sept 28	@ KC	L	2	77	38.5	38.0	0	0	51	0	Sept 30	@ Hou	L	7	326	46.6	41.7	0	2	60	0
Oct 5 Oct 12	TB Jax	W	5 4	248 192	49.6 48.0	45.8 39.5	0 1	2	63 52	0	Oct 7 Oct 11	@ Min Pit	L W	6 5	256 261	42.7 52.2	42.8 44.8	0 1	3 2	53 61	0
Oct 20	@ NE	Ĺ	5	243	48.6	32.0	1	1	62	0	Oct 21	@ Buf	W	3	124	41.3	34.7	1	2	57	0
Nov 2	Mia	L W	4 1	185	46.3	45.0	0	3	61	0	Oct 28	Ind	L	3	130	43.3	39.0	0	1	61	0
Nov 6 Nov 16	@ Cle @ Atl	W	3	29 127	29.0 42.3	24.0 39.3	0	1	29 52	0	Nov 4 Nov 11	Chi	L W	6 4	299 208	49.8 52.0	30.0 48.0	1	3	59 71	1
Nov 23	Oak	L	2	112	56.0	11.5	0	0	60	0	Nov 25	@ Jax	Ĺ	4	201	50.3	49.0	0	1	57	0
Nov 30 Dec 7	@ NYJ KC	W	5 1	214 52	42.8 52.0	41.4 20.0	0	4 0	52 52	0	Dec 2	Hou	L	6 3	303	50.5	39.3	0	2	70	0
Dec 14	@ Car	Ľ	5	241	48.2	39.8	1	0	57	0	Dec 9 Dec 17	@ Ind NYJ	L W	10	165 391	55.0 39.1	47.0 36.4	0 1	4	57 55	0
Dec 21	Buf	L	0	0	0.0	0.0	0	0	0	0	Dec 23	@ GB	L	8	376	47.0	34.4	0	2	54	0
Dec 28 Totals	@ SD	8-8	2 46	84 2,150	42.0 46.7	34.0 37.8	0 4	0 13	46 64	0	Dec 30 Totals	Jax	W 6-10	4 81	204 3,855	51.0 47.6	35.8 40.4	0 5	30	55 71	1 2
				•								_		01	0,000	41.0	40.4	٠	00		-
2009 Den Date	over Bronco Opp	os/Tenne W/L	ssee Titan No	is Yds	Avg	Net	ТВ	In 20	Lg	Blk	2013 Ten Date	nessee Tit Opp	ans W/L	No	Yds	Avg	Net	ТВ	In 20	Lg	Blk
Sept 13	@ Cin	W	8	340	42.5	36.4	0	3	56	0	Sept 8	@ Pit	W	5	208	41.6	41.4	0	4	55	0
Sept 20 Sept 27	Cle @ Oak	W	2 2	109 81	54.5 40.5	42.5 27.0	0 1	1 0	57 48	0	Sept 15	@ Hou SD	L W	8	382 140	47.8	46.6	0	1 2	54	0
Oct 4	⊚ Oak Dal	W	6	305	50.8	41.7	2	2	62	0	Sept 22 Sept 29	NYJ	W	3 7	293	46.7 41.9	44.3 40.9	0	4	63 54	0
Oct 11	NE ® CD	W	5	231	46.2	37.8	1	2	64	0	Oct 6	KC	L	6	272	45.3	38.8	0	2	56	0
Oct 19 Nov 1	@ SD Jax	W	4 4	179 193	44.8 48.3	15.5 43.3	2	1	50 55	0	Oct 13 Oct 20	@ Sea SF	L L	4 6	140 263	35.0 43.8	31.3 43.8	0	1	46 55	0
Nov 8	@ SF	W	5	217	43.4	44.0	0	2	57	0	Nov 3	@ StL	W	5	203	43.8 45.6	43.8 35.0	1	ა 1	55 55	0
Nov 15	Buf	W	3	119	39.7	31.3	0	2	58	0	Nov 10	Jax	L	5	219	43.8	42.6	0	1	53	0
Nov 23 Nov 29	@ Hou Ari	W	4 4	176 184	44.0 46.0	41.5 41.3	0 1	2	51 56	0	Nov 14 Nov 24	Ind @ Oak	L W	3	117 163	39.0 40.8	34.0 29.0	0	0	48 49	0
Dec 6	@ Ind	Ë	2	78	39.0	39.0	0	1	46	0	Dec 1	@ Ind	Ľ	6	222	37.0	32.2	0	4	35	0
Dec 13	StL	W	3	115	38.3	36.3	0	1	54	0	Dec 8	@ Den	L	4	201	50.3	43.5	0	0	62	0
Dec 20 Dec 25	Mia SD	W	5 3	244 125	48.8 41.7	44.0 39.7	1	2	59 46	0	Dec 15 Dec 22	Ari @ Jax	L W	3	145 140	48.3 46.7	48.3 38.7	0 1	2	51 50	0
Jan 3	@ Sea	W	4	214	53.5	46.5	1	1	67	0_	Dec 22	Hou	W	6	253	42.2	42.2	0	6	56	0
Totals * First six	k games wi	14-2 th Denve	64 ar: final 10	2,910	45.5 h Tenness	38.5	10	27	67	0	Totals		7-9	78	3,386	43.4	39.7	2	32	63	1
	-		.,	J							1	nessee Tit									
Date	nessee Tita Opp	ans W/L	No	Yds	Avg	Net	ТВ	In 20	Lg	Blk	Date Sept 7	Opp @ KC	W/L W	No	Yds 304	Avg 50.7	Net 42.8	TB 0	In 20 3	Lg 63	Blk 0
Sept 12	Oak	W	4	200	50.0	44.5	0	2	60	0	Sept 14	Dal	Ľ	5	225	45.0	38.0	1	1	54	0
Sept 19	Pit @ NYG	L W	5 5	244 214	48.8 42.8	42.2 36.6	0 1	1	57 55	0	Sept 21	@ Cin	L	4	141	35.3	25.3	2	0	45	0
Sept 26 Oct 3	Den	L	6	245	40.8	31.5	1	0	60	0	Sept 28 Oct 5	@ Ind Cle	L	6 4	265 188	44.2 47.0	41.8 34.8	0	2 1	55 54	0 1
Oct 10	@ Dal	W	5	174	34.8	34.6	0	2	45	0	Oct 12	Jax	W	5	249	49.8	39.8	2	3	69	0
Oct 18 Oct 24	@ Jax Phi	W	2 4	98 192	49.0 48.0	50.0 44.0	0	1	51 68	0	Oct 19 Oct 26	@ Was Hou	L L	5 6	196 310	39.2	39.0 48.7	0	2 2	44	0
Oct 31	@ SD	Ĺ	6	279	46.5	44.2	0	4	63	0	Nov 9	@ Bal	Ĺ	8	414	51.7 51.8	48.8	0	0	62 58	0
Nov 14	@ Mia	L	5	209	41.8	37.8	1	2	52	0	Nov 17	Pit	L	4	141	35.3	31.8	0	2	51	0
Nov 21 Nov 28	Was @ Hou	L	5 7	169 328	33.8 46.9	31.4 43.6	0	2	51 56	0	Nov 23	@ Phi	L	6	294	49.0	40.7	0	2	57	0
Dec 5	Jax	Ĺ	2	72	36.0	36.0	0	0	40	0	Nov 30 Dec 7	@ Hou NYG	L L	5 6	226 284	45.2 47.3	41.2 39.2	0	2 1	58 55	0
Dec 9	Ind	L	4	165	41.3	41.3	0	0	46	0	Dec 14	NYJ	L	6	295	49.2	45.3	0	3	56	0
Dec 19 Dec 26	Hou @ KC	W L	4 8	150 352	37.5 44.0	34.5 37.0	0 1	2	46 58	0	Dec 18 Dec 28	@ Jax Ind	L	5 7	203 383	40.6 54.7	34.4 46.1	1	1	51 79	0
Jan 2	@ Ind	L	5	211	42.2	42.2	0	2	48	0_	Totals	IIIu	2-14	88	4,118	46.8	40.8	7	28	79	1
Totals		6-10	77	3,302	42.9	39.1	4	24	68	0	2015 Ten	nessee Tit	ans								
	nessee Tita		M-	- ۲۸	A.,	M-4	TO	In OA	1-	DII-	Date	Орр	W/L	No	Yds	Avg	Net	ТВ	In 20	Lg	Blk
Date Sept 11	Opp @ Jax	W/L L	No 7	Yds 291	Avg 41.6	Net 34.3	TB 1	In 20 2	Lg 48	Blk 0	Sept 13 Sept 20	@ TB @ Cle	W L	4 6	189 298	47.3 49.7	43.0 24.0	0	1 1	57 55	0
Sept 18	Bal	W	3	119	39.7	38.3	0	2	55	0	Sept 27	Ind	Ĺ	5	212	42.4	42.4	0	2	49	0
Sept 25	Den @ Clo	W	4	176	44.0 20.5	32.3	0	0 2	62 64	0	Oct 11	Buf	L	6	251	41.8	31.8	1	3	58	0
Oct 2 Oct 9	@ Cle @ Pit	VV L	6 4	237 169	39.5 42.3	36.5 42.3	0	1	64 44	0	Oct 18 Oct 25	Mia Atl	L L	3 7	125 305	41.7 43.6	39.7 41.9	0	2 5	61 54	0
Oct 23	Hou	L	7	319	45.6	42.7	1	2	54	0	Nov 1	@ Hou	Ĺ	7	349	49.9	45.9	0	3	60	0
Oct 30	Ind Cin	W	8	330	41.3	34.1 41.6	2 1	2	55 54	0	Nov 8	@ NO	W	5	253	50.6	46.4	0	2	56 56	0
Nov 6 Nov 13	Cin @ Car	W	7 5	320 221	45.7 44.2	41.6 38.2	1	1	54 48	0	Nov 15 Nov 19	Car @ Jax	L L	5 5	259 226	51.8 45.2	39.6 30.0	0	0 2	56 56	0
Nov 20	@ Atl	L	5	225	45.0	39.6	0	0	57	0	Nov 29	Oak	Ĺ	6	287	47.8	39.7	0	1	60	0
Nov 27	TB ⊚ Buf	W	3	88	29.3	29.3	0	3	41 57	0	Dec 6	Jax	W	3	133	44.3	38.3	0	1	51	0
Dec 4 Dec 11	@ Buf NO	W L	5 5	239 226	47.8 45.2	45.8 37.6	0 1	1	57 52	0	Dec 13 Dec 20	@ NYJ @ NE	L	6 5	289 272	48.2 54.4	42.8 47.2	0	1 1	55 61	0
Dec 18	@ Ind	Ĺ	7	329	47.0	45.0	0	3	58	0	Dec 27	Hou	L	9	427	47.4	43.3	0	7	60	0
Dec 24	Jax @ Hou	W	4 6	172 286	43.0 47.7	41.8 45.8	0	3 4	51 58	0	Jan 3	@ Ind	2 12	6	300	50.0	47.0	0	2	52	00
Jan 1 Totals	⊌ ⊓uu	9-7	86	3,747	47.7	39.4	7	31	64	0	Totals		3-13	88	4,175	47.4	40.3	1	34	61	0
											I										

						BR	ЭШ	KER	N'S	GA	ME-B	Y-G	AME	E CC	DNT.						
2016 Ten	nessee Tita	ans									2019 Ten	nessee Tit	ans								
Date	Орр	W/L	No	Yds	Avg	Net	TB	In 20	Lg	Blk	Date	Opp	W/L	No	Yds	Avg	Net	ТВ	In 20	Lg	Blk
Sept 11	Min	L	5	231	46.2	38.4	1	1	64	0	Sept 8	@ Cle	W	6	277	46.2	43.2	0	3	70	0
Sept 18	@ Det	W	3	142	47.3	39.7	0	1	54	0	Sept 15	Ind	L	6	288	48.0	41.0	0	2	61	0
Sept 25	Oak	L	6	311	51.8	45.5	0	3	62	0	Sept 19	@ Jax	L	8	372	46.5	40.1	2	4	63	0
Oct 2	@ Hou	L	5	257	51.4	30.6	1	1	71	0	Sept 29	@ Atl	W	5	225	45.0	44.6	0	5	53	0
Oct 9	@ Mia	W	5	175	35.0	17.8	0	3	51	0	Oct 6	Buf	L	6	300	50.0	49.7	0	1	56	0
Oct 16	Cle	W	5	225	45.0	43.8	0	3	52	0	Oct 13	@ Den	L	9	424	47.1	41.8	0	8	61	0
Oct 23	Ind	L	4	188	47.0	42.5	0	3	62	0	Oct 20	LAC	W	2	84	42.0	42.0	0	2	50	0
Oct 27	Jax	W L	4	155	38.8	38.8	0	2	44	0	Oct 27	TB	W	5	248	49.6	40.6	0	1	61	0
Nov 6	@ SD GB	W	4	182 166	45.5 41.5	44.8 38.0	0	0	55 46	0	Nov 3	@ Car	L	3	139	46.3	42.7	0	0	53	0
Nov 13 Nov 20	@ Ind	VV L	5	219	43.8	37.4	1	1	57	0	Nov 10 Nov 24	KC Jax	W	4	204 132	51.0 44.0	49.8 45.7	0	2 1	65 49	0
Nov 27	@ Chi	W	4	177	44.3	43.3	0	2	47	0	Dec 1	@ Ind	W	5	244	48.8	42.4	0	4	65	0
Dec 11	Den	W	7	308	44.0	38.1	1	3	61	0	Dec 8	@ Oak	W	2	102	51.0	45.0	0	0	55	0
Dec 18	@ KC	W	4	142	35.5	34.8	0	0	38	0	Dec 15	Hou	ï	3	145	48.3	48.3	0	1	52	0
Dec 24	@ Jax	L	7	313	44.7	43.3	0	3	54	0	Dec 22	NO	Ĺ	7	299	42.7	39.7	0	1	55	0
Jan 1	Hou	W	5	211	42.2	41.0	0	5	48	0	Dec 29	@ Hou	W	4	189	47.3	41.0	0	2	58	0
Totals		9-7	77	3,402	44.2	38.6	4	32	71	0	Totals		9-7	78	3,672	47.1	43.1	2	37	70	0
											Playoffs				•						
	nessee Tita										Jan 4	@ NE	W	6	275	45.8	42.0	0	4	58	0
Date	Орр	W/L	No	Yds	Avg	Net	ТВ	In 20	Lg	Blk	Jan 11	@ Bal	W	6	315	52.5	39.2	4	1	63	0
Sept 10	Oak	L	4	188	47.0	40.8	1	2	53	0	Jan 19	@ KC	L	3	139	46.3	44.0	0	11	53	0
Sept 17	@ Jax	W	3	125	41.7	40.3	0	0	42	0	Totals		2-1	15	729	48.6	41.3	4	6	63	0
Sept 24	Sea	W	6	341	56.8	48.2	1	2	66	0	0000 T										
Oct 1 Oct 8	@ Hou @ Mia	L L	5 10	246 549	49.2 54.9	48.4 50.2	0	1 4	54 71	0		nessee Tit	ans W/L	Ma	Yds	۸	Nat	ТВ	In 20	1-	Blk
Oct 16	Ind	W	10	44	44.0	44.0	0	1	44	0	Date Sept 14	Opp @ Den	W	No 4	204	Avg 51.0	Net 47.0	0	In 20	Lg 66	0 0
Oct 22	@ Cle	W	4	208	52.0	43.8	1	2	58	0	Sept 14 Sept 20	Jax	W	3	122	40.7	40.7	0	3	57	0
Nov 5	Bal	W	5	256	51.2	46.8	0	3	56	0	Sept 27	@ Min	W	3	143	47.7	41.0	1	1	59	0
Nov 12	Cin	W	6	339	56.5	42.2	2	1	74	0	Oct 13	Buf	W	3	128	42.7	43.0	0	3	55	0
Nov 16	@ Pit	L	3	142	47.3	39.7	0	0	54	0	Oct 18	Hou	W	1	54	54.0	54.0	0	0	54	0
Nov 26	@ Ind	W	3	139	46.3	46.3	0	1	58	0	Oct 25	Pit	Ĺ	4	242	60.5	39.8	0	1	63	0
Dec 3	Hou	W	4	199	49.8	42.5	0	2	59	0	Nov 1	@ Cin	L	2	72	36.0	26.0	1	1	36	0
Dec 10	@ Ari	L	6	313	52.2	46.7	0	2	58	0	Nov 8	Chi	W	IR							
Dec 17	@ SF	L	2	111	55.5	49.5	0	1	59	0	Nov 12	Ind	L	IR							
Dec 24	LAR	L	4	145	36.3	35.5	0	2	62	0	Nov 22	@ Bal	W	IR							
Dec 31	Jax	W	9	383	42.6	41.1	0	4	70	0	Nov 29	@ Ind	W	4	160	40.0	40.0	0	4	48	0
Totals		9-7	75	3,728	49.7	44.6	5	28	74	0	Dec 6	Cle	L	3	138	46.0	45.7	0	0	54	0
Playoffs	@ VC	14/	2	101	40.7	44.0	0	2	F7	0	Dec 13	@ Jax	W	4	165	41.3	41.3	0	4	50	0
Jan 6	@ KC @ NE	W	3 7	131 316	43.7	41.0 41.3	0	2 2	57 62	0	Dec 20	Det	W	1	47	47.0	48.0	0	1	47	0
Jan 13 Totals	@ INE	1-1	10	447	45.1 44.7	41.2	0	4	62 62	0_	Dec 27 Jan 3	@ GB @ Hou	L W	4	174 46	43.5 46.0	38.5 44.0	1	1	60 46	0
Totals				447	77.7	71.2	·	•	02	٠	Totals	⊛ 110u	11-5	37	1,695	45.8	41.5	3	22	66	0
2018 Ten	nessee Tita	ans									Playoffs			01	1,000	40.0	41.0	J		00	٠
Date	Орр	W/L	No	Yds	Avg	Net	TB	In 20	Lg	Blk	Jan 10	Bal	L	5	228	45.6	45.6	0	4	53	0
Sept 9	@ Mia	L	4	179	44.8	44.5	0	4	55	0	Totals		0-1	5	228	45.6	45.6	0	4	53	0
Sept 16	Hou	W	5	261	52.2	47.2	0	1	62	0											
Sept 23	@ Jax	W	6	280	46.7	41.5	1	3	54	0		nessee Tit									
Sept 30	Phi	W	5	254	50.8	38.4	1	2	58	0	Date	Opp	W/L	No	Yds	Avg	Net	TB	In 20	Lg	Blk
Oct 7	@ Buf	L	2	106	53.0	49.0	0	1	61	0	Sept 12		L	3	151	50.3	42.3	0	0	59	0
Oct 14 Oct 21	Bal @ LAC	L	9 2	375 103	41.7 51.5	36.1	0	3 0	52 54	0	Sept 19	@ Sea	W	2	94	47.0	47.0	0	1	53	0
Nov 5	@ Dal	W	1	103 45	51.5 45.0	44.5 38.0	0	1	54 45	0	Sept 26	Ind	W	1	42	42.0	42.0	0	0	42	0
Nov 11	W Dai	W	5	241	48.2	42.2	0	2	55	0	Oct 3 Oct 10	@ NYJ @ Jax	L W	IA IA							
Nov 18	@ Ind	L	6	296	49.3	38.5	0	3	58	0	Oct 18	⊕ Jax Buf	W	R/C							
Nov 26	@ Hou	Ĺ	6	298	49.7	43.5	0	2	59	0	Oct 18	KC	W	2	94	47.0	47.0	0	2	49	0
Dec 2	NYJ	W	6	266	44.3	34.6	1	1	53	1	Oct 31	@ Ind	W	4	188	47.0	40.3	0	2	52	0
Dec 6	Jax	W	2	118	59.0	59.0	0	1	62	0	Nov 7	@ LAR	W	5	217	43.4	42.0	0	3	57	0
Dec 16	@ NYG	W	5	220	44.0	43.6	0	5	57	0	Nov 14	NO	W	5	205	41.0	40.2	0	1	46	0
Dec 22	Was	W	4	169	42.3	42.3	0	4	50	0	Nov 21	Hou	L	2	80	40.0	35.0	0	1	53	0
Dec 30	Ind	L	6	272	45.3	45.3	0	6	58	0	Nov 28	@ NE	L	2	95	47.5	36.0	0	0	48	0
Totals		9-7	74	3,483	47.1	41.7	3	39	62	1	Dec 12	Jax	W	5	192	38.4	38.4	0	2	46	0
											Dec 19	@ Pit	L	3	143	47.7	34.7	0	0	54	0
											Dec 23	SF									
											Jan 2	Mia									
											Jan 9	@ Hou	0.5	2.4	1 504	11.4	40.2	0	42	59	0
											Totals		9-5	34	1,501	44.1	40.2	U	12	99	U

BRETT KERN'S NFL STATISTICS REGULAR SEASON PUNTING GP Yds TB Blk Year Team No. Avg Ret Yds In Lg Net 2,150 2008 Denver 16 46 46.7 28 330 4 13 64 0 37.8 45.5 27 249 10 27 67 2009 Denver/Tennessee 64 2,910 0 38.5 16 2010 Tennessee 16 77 3,302 42.9 35 214 4 24 68 0 39.1 2011 Tennessee 16 86 3,747 43.6 36 221 7 31 64 0 39.4 39 405 30 71 40.4 2012 Tennessee 16 81 3,855 47.6 5 2 2013 78 3,386 43.4 35 210 2 32 63 39.7 Tennessee 16 1 2014 43 350 7 28 79 40.8 Tennessee 16 88 4,118 46.8 1 2015 88 47.4 47 605 1 34 61 0 40.3 Tennessee 16 4,175 2016 Tennessee 16 77 3,402 44.2 36 347 4 32 71 0 38.6 2017 16 75 3,728 49.7 40 286 5 28 74 0 44.6 Tennessee 2018 Tennessee 16 74 3,483 47.1 33 296 3 39 62 1 41.7 2019 Tennessee 16 78 3,672 47.1 30 269 2 37 70 0 43.1 41.5 2020 Tennessee 13 37 1,695 45.8 13 100 3 22 66 0 12 40.2 2021 Tennessee 11 34 1,501 44.1 12 134 0 59 0 **NFL Totals** 40.5 216 983 45,124 45.9 454 4,016 57 389 79 5

PLAYO	DFFS			Р	UNTING							
Year	Team	GP	No.	Yds	Avg	Ret	Yds	TB	In	Lg	Blk	Net
2017	Tennessee	2	10	447	44.7	5	35	0	4	62	0	41.2
2019	Tennessee	3	15	729	48.6	3	30	4	6	63	0	41.3
2020	Tennessee	1	5	228	45.6	0	0	0	4	53	0	45.6
NFL To	otals	6	30	1404	46.8	8	65	4	14	63	0	42.0

Single-Game Highs

Punts - 10 (Twice, last at Miami 10/8/17)

Yards - 549 at Miami (10/8/17)

Gross Avg. - 60.5 vs. Pittsburgh (10/25/20)

Net Avg. - 50.2 at Miami (10/8/17)

Long Punt - 79 vs. Indianapolis (12/28/14)

In20 - 8 at Denver (10/13/19)

Additional Statistics

Rushing - 1 rush for 21 yards vs. Denver (9/25/11); 1 for 0 yards vs. Tampa Bay (10/27/19)

Pass Attempts - 1 for 1 for 11 yards vs. L.A. Chargers

(10/20/19); 0 for 1 vs. Houston (12/15/19)

Tackles - 1 (2012), 1 (2018)

Playoff Single-Game Highs

Punts - 7 at New England (1/13/18)

Yards - 316 at New England (1/13/18)

Gross Avg. - 52.5 at Baltimore (1/11/20)

Net Avg. - 45.6 vs. Baltimore (1/10/21)

Long Punt - 63 at Baltimore (1/11/20)

In20 - 4 (Twice, last vs. Baltimore 1/10/21)

Additional Playoff Statistics

Pass Attempts - 1 for 1 for 28 yards at Kansas City (1/19/20); 0 for 1 vs. Pittsburgh (10/25/20)



KENDALL

TACKLE • 6'5" • 310 LBS • COLLEGE: APPALACHIAN STATE

ACQUIRED: FREE AGENT - 2021 • NFL EXPERIENCE (NFL/TITANS): 7/1

HOMETOWN: CHARLOTTE, N.C.

GAMES PLAYED/GAMES STARTED: 86/28 (PLAYOFFS: 6/1)

PRO: The Titans signed tackle Kendall Lamm during the 2021 offseason to add experience to the tackle position. The 6-foot-5-inch, 310-pounder was originally signed by the Houston Texans as an undrafted free agent following the 2015 NFL Draft. In his first six seasons, Lamm has appeared in 74 games with 27 starts for the Texans (2015-18) and the Cleveland Browns (2019-2020). The Charlotte, N.C. native has primarily lined up at right tackle (15) during his NFL career, but has also made starts at left tackle (two) and as an extra tackle (10).

CAREER HIGHLIGHTS:

- In Week 13 of the 2020 season, Lamm caught his first career touchdown on a one-yard reception against the Titans.
- In 2018, he started a career-high 13 games at right tackle.
- · As a rookie in 2015, Lamm saw action in 15 games and made four starts as an extra tackle. He caught one pass for seven yards.

TITANS TIDBITS:

- During the 2020 offseason, Lamm sent a letter with former Browns teammate Chris Hubbard to the Ohio Senate Judiciary Committee supporting Senate Bill 256, which would abolish the sentence of life without the possibility of parole for kids and grant parole eligibility for kids sentenced to extreme time in adult prisons. He also participated in multiple peaceful protests around the Charlotte, N.C. area to promote social justice.
- · While with the Browns, Lamm was a member of the team's social justice committee.
- · Lamm has represented the American Cancer Society and breast cancer awareness during My Cause My Cleats. His grandmother, Susan, was his primary caregiver for much of his life and has battled breast cancer.

CAREER TRANSACTIONS:

- The Charlotte, N.C. native originally signed with the Houston Texans as a rookie free agent on May 8, 2015.
- Waived by the Texans on Oct. 28, 2017.
- Signed by the Texans on Oct. 31, 2017.
- Signed by the Cleveland Browns as an unrestricted free agent on March 15, 2019.
- Signed by the Titans as an unrestricted free agent on March 18, 2021.

SEASON RECAPS:

2021 (12/1 - Tennessee):

- Against Arizona (9/12), made his Titans debut as a reserve on the offensive line. Saw action at left tackle in the third quarter when Taylor Lewan left the game with an injury.
- At Seattle (9/19), saw action as a reserve on special teams.
- Against Indianapolis (9/26), played as a reserve on special teams.
- At N.Y. Jets (10/3), saw limited action as a reserve on special teams.
- At Jacksonville (10/10), played as a reserve on special teams and as an extra tight end.
- Against Buffalo (10/18), entered the game as a reserve at left tackle after Taylor Lewan suffered an injury late in the second quarter. Was a part of an offensive front that did not allow a sack on 29 pass attempts. Helped open holes for Derrick Henry to amass 143 rushing yards and three scores on 23 carries.
- · Against Kansas City (10/24), started at left tackle and helped block for an offense that registered 369 total yards while only allowing one sack on 28 pass attempts. Left the game in the second half with an injury.
- At Indianapolis (10/31), was inactive.
- At L.A. Rams (11/7), was inactive.

- Against New Orleans (11/14), played as a reserve on special teams and saw limited action left tackle when Taylor Lewan left the game briefly with
- · Against Houston (11/21), saw limited action as a reserve on special
- At New England (11/28), played as a reserve at left tackle for the final
- Against Jacksonville (12/12), saw action as a reserve on special teams.
- At Pittsburgh (12/19), played as a reserve as an extra tight end and on special teams.

2020 (15/1, 2/0 - Cleveland): Saw action in 15 games with one start at left tackle. Was inactive for one game. Was part of an offensive line that helped the Browns finish third in the NFL in rushing yards (2,374) and fifth in yards per carry (4.8). Helped Cleveland become one of three teams to record four games with at least 200 rushing yards (Titans, Ravens). Collected his first career touchdown on a one-yard reception in Week 13, which marked the first touchdown by a Browns offensive lineman since Shaun O'Hara on Sept. 23, 2001. Saw action in both postseason games as a reserve at tackle.

- At Tennessee (12/6), caught a one-yard touchdown as an extra tight end. Marked the club's first touchdown by an offensive lineman since Shaun O'Hara (9/23/01).
- At New York Jets (12/27), started at left tackle.

2019 (4/2 - Cleveland): Played in four games and made two starts at right tackle. Missed 12 games with a knee injury. Helped open holes for Nick Chubb to finish second in the NFL with 1,494 rushing yards, the fourth-most in a single season in franchise history.

- Against Cincinnati (12/8), started at right tackle.
- At Arizona (12/15), started at right tackle.

2018 (15/13, 1/1 - Houston): Appeared in 15 games and made a careerhigh 13 starts at right tackle. Was inactive for one game. Started one postseason contest at right tackle.

- At Indianapolis (9/30), started at right tackle and helped the Texans gain 466 yards of total offense.
- Against Miami (10/25), started at right tackle and helped open holes for Texans rushers to gain a season-high 188 yards.
- Against Indianapolis in the Wild Card Round (1/5), started at right tackle.

2017 (10/4 - Houston): Played in 10 games with four starts. Made his first career start at left tackle and started three contests as an extra tackle.

- Against Jacksonville (9/10), started at left tackle.
- Against Arizona (11/19), started as an extra tackle and helped pave the way for the Texans to amass 134 rushing yards and 357 yards of total offense.

2016 (15/3, 2/0 - Houston): Saw action in 15 games with three starts as an extra tackle. Dressed but did not play in one contest. Appeared in both postseason games.

 Against Oakland in the Wild Card Round (1/7/17), played as an extra tackle and contributed on special teams.

2015 (15/4, 1/0 - Houston): Appeared in 15 games and made four starts as an extra tackle as a rookie. Caught one pass for seven yards. Made his postseason debut and saw action in the team's lone playoff game.

- At Carolina (9/20), made his NFL debut as a reserve at right tackle.
- Against Indianapolis (10/8), made his first career start as an extra tackle.

 At Buffalo (12/6), recorded his first career reception for a gain of seven yards.

COLLEGE:

- Was a four-year starter at Appalachian State (2011-14) where he appeared in 44 games with 42 starts at left tackle.
- As a senior (2014), started all 12 games at left tackle and was first team All-Sun Belt Conference. Allowed just two sacks over a team-high 817 snaps.
- As a junior (2013), started all 12 games at left tackle and was named first team All-Southern Conference by the league's coaches and second-team by the media.
- As a sophomore (2012), started 11 of 12 games at left tackle.
- As a redshirt freshman (2011), started seven games at left tackle.
- Redshirted in 2010.
- Graduated from Appalachian State in December 2014 with a degree in communication-public relations.

PERSONAL:

- Attended David W. Butler (Matthews, N.C.) High School, where he was first team all-state as a senior and earned all-conference recognition three times and All-Charlotte Observer honors twice.
- As a senior in 2009, Lamm helped lead Butler to a 15-0 record, the school's first state championship and a No. 2 national ranking according to PrepNation.com.
- Son of Candace Lamm.
- Follow Lamm on Twitter @Lammbo_704 and on Instagram at @k_lamm_74.
- Born Kendall Lamm on June 5, 1992 in Charlotte, N.C.

KENDALL LAMM'S NFL STATISTICS

REGU	LAR SEASON			
Year	Team	GP	GS	
2015	Houston	15	4	
2016	Houston	15	3	
2017	Houston	10	4	
2018	Houston	15	13	
2019	Cleveland	4	2	
2020	Cleveland	15	1	
2021	Tennessee	12	1	
NFL T	otals	86	28	

PLAYOFFS

DECLU AD CEACON

Year	Team	GP	GS	
2015	Houston	1	0	
2016	Houston	2	0	
2018	Houston	1	1	
2020	Cleveland	2	0	
NFL T	otals	6	1	

Starts Breakdown:

2015 - OT 4; 2016 - OT 3; 2017 - OT 3, LT 1; 2018 - RT 13; 2019 - RT 2; 2020 - LT 1; 2021 - LT 1

Additional Career Statistics

Receptions - 1-yard touchdown vs. Tennessee (12/6/20); seven-yard reception at Buffalo (12/6/15) Fumble Recovery - 1 (2015)

Playoff Starts Breakdown:

2018 - RT 1



58 LANDRY III

OUTSIDE LINEBACKER • 6'2" • 252 LBS • COLLEGE: BOSTON COLLEGE ACQUIRED: 2ND ROUND - 2018 • NFL EXPERIENCE (NFL/TITANS): 4/4

HOMETOWN: SPRING LAKE, N.C.

GAMES PLAYED/GAMES STARTED: 61/49 (PLAYOFFS: 4/4)

PRO: The Titans traded up to select outside linebacker Harold Landry III with the 41st overall pick in the second round of the 2018 NFL Draft. From the start of his rookie season through 2020, Landry's 19 total sacks led the Titans. Other than Jevon Kearse (36.0), Landry produced the highest sack total by a Titans/Oilers player in his first three NFL seasons since individual sacks became an official NFL statistic in 1982. The 6-foot-2-inch, 252-pound defender possesses a unique ability to bend the edge as a pass rusher and use his speed, athleticism and long arms to get to the quarterback. He finished his career at Boston College ranked second in school history with 26 career sacks.

CAREER HIGHLIGHTS:

- In 2020, Landry recorded 16 starts for the second consecutive season.
 He led the team with 5.5 sacks, a career-high 32 quarterback pressures and a career-high 10 tackles for loss.
- In 2019, Landry started all 16 games and led the team with a career-high nine sacks. He started all three postseason games in 2019 and tallied a team-best eight quarterback pressures.
- In 2018, made his NFL debut and appeared in 15 games on the season. His 4.5 sacks tied for third on the team and his 18 quarterback pressures tied for second.

TITANS TIDBITS:

- Landry could have entered the NFL Draft following his 16.5-sack junior season at Boston College. However, he chose to stay in school and received his degree in communications in December 2017.
- Landry enjoys traveling. One of his favorite getaways is Destin, Fla.
- He and his son, Greyson, share the same June 5 birthday.
- Landry's 26 career sacks at Boston College were exceeded in school history by only Mathias Kiwanuka (37.5 from 2002-05).
- In 2016, he set a Boston College record and led the nation with 16.5 sacks. His seven forced fumbles also ranked first nationally.

CAREER TRANSACTIONS:

 The Spring Lake, N.C., native was selected by the Titans in the second round (41st overall) of the 2018 NFL Draft.

SEASON RECAPS:

2021 (14/14): Tied for eighth in the NFL and leads the team with careerhigh 11 sacks. Leads the team with 13 tackles for loss. Ranks third on the squad with 65 tackles and second on the club with a career-best 44 quarterback pressures. Has led the team in tackles twice in 2021 (at SEA, at NYJ). Has led or tied for the team lead in sacks six times in 2021 (vs. ARI, at NYJ, at JAX, vs. BUF, at IND, vs. JAX). Has led the team in quarterback pressures three times in 2021 (vs. ARI, vs. IND, at NYJ).

- Against Arizona (9/12), started at outside linebacker and collected three tackles, including a sack and team-best five quarterback pressures.
 Chased down Kyler Murray for a two-yard sack in the first quarter.
- At Seattle (9/19), started at outside linebacker and led the team with seven tackles to go along with a quarterback pressure.
- Against Indianapolis (9/26), started at outside linebacker in his 50th career game and tallied four tackles, including a half sack and a careerhigh and team-best 12 quarterback pressures. Combined with Ola Adeniyi to sack Carson Wentz for a 10-yard loss on third-and-10 late in the third quarter.
- At N.Y. Jets (10/3), started at outside linebacker and led the team with seven tackles, including a sack, a team-best five quarterback pressures and two more tackles for loss. Stuffed Michael Carter for a four-yard loss

on a short pass in the first quarter. Shot through the line and stonewalled Carter for a two-yard loss on a rush off right guard in the second quarter. Halted a Jets' drive by sacking Zach Wilson for an eight-yard loss on third-and-six late in the second quarter.

- At Jacksonville (10/10), started at outside linebacker and compiled seven tackles, including a team-high two sacks with three quarterback pressures.
 Stuffed James Robinson for no gain on a third-and-goal rush from the oneyard line in the second quarter. Dropped Trevor Lawrence for a four-yard sack just before halftime. Ended a Jaguars' drive by sacking Lawrence for a 13-yard loss on third-and-one in the third quarter.
- Against Buffalo (10/18), tied career-highs with eight tackles and two sacks, to go along with another stop for loss and two quarterback pressures. Became Tennessee's first player since Kyle Vanden Bosch in 2005 with two or more sacks in consecutive games. Halted a Bills' drive by sacking Josh Allen for an eight-yard loss on third-and-10 in the first quarter. Dropped Allen for a three-yard sack in the second stanza. Teamed with Naquan Jones to stuff Josh Allen for no gain on a rush up the middle in the third quarter.
- Against Kansas City (10/24), started at outside linebacker and collected a sack for the fourth straight contest. Registered three quarterback pressures. Dropped Patrick Mahomes for an eight-yard sack in the fourth quarter. With 7.5 sacks, he tied William Fuller (1991) and Kyle Vanden Bosch (2005) for most sacks by a Titans player through a season's first seven games since individual sacks became an official statistic in 1982.
- At Indianapolis (10/31), started at outside linebacker and posted five tackles, including a sack in his fifth consecutive contest. Added four quarterback pressures and a forced fumble. Ended a Colts' drive by sacking Carson Wentz for a seven-yard loss on third-and-six in the second quarter. His 8.5 sacks in 2021 are the most by a Titans/Oiler player In the first eight games of a season since individual sacks became an official statistic in 1982. Tracked down a scrambling Carson Wentz and forced a fumble that was recovered by the Colts late in the second quarter.
- At L.A. Rams (11/7), tallied five tackles, including a half sack and four quarterback pressures. Teamed with Denico Autry to sack Matthew Stafford for a six-yard loss on third-and-six late in the third quarter.
- Against New Orleans (11/14), collected five tackles, including a sack and a quarterback pressure. Sacked Trevor Siemian for a three-yard loss late in the second quarter. Registered his eighth consecutive game with at least a half sack, which extended the longest such streak of his career, joining Jevon Kearse (12 consecutive games from 1999 to 2000) as the franchise's only players to accomplish the feat since individual sacks became an official statistic in 1982.
- Against Houston (11/21), totaled five tackles, including two stops for loss to go along with a quarterback pressure. Ended his streak of eight consecutive games with at least a half sack. Stuffed Phillip Lindsey for a three-yard loss on a rush off left end early in the second quarter. Teamed with Monty Rice to stuff David Johnson for a one-yard loss in the fourth quarter. Combined with Dylan Cole to stop Rex Burkhead for no gain on a rush off left tackle late in the fourth quarter.
- At New England (11/28), recorded three tackles.
- Against Jacksonville (12/12), posted three tackles, including a sack and two quarterback pressures in the shutout victory. Halted the Jaguars' opening drive by dropping Trevor Lawrence for an eight-yard sack on thirdand-11 in the first quarter. With 11 sacks in 2021, became the first Titans player with 11 sacks in a season since Jason Babin had 12.5 sacks in his 2010 Pro Bowl campaign.
- At Pittsburgh (12/19), notched two tackles with a quarterback pressure.

2020 (16/16, 1/1): Started all 16 games at outside linebacker and led the

team with 5.5 sacks, 32 quarterback pressures and 10 tackles for loss. Notched 69 tackles, an interception and five passes defensed. Started the postseason contest at outside linebacker and led the team with 10 tackles, including a team-high two sacks and four quarterback pressures. Led or tied for the team lead in sacks six times in 2020 (vs. BUF, vs. CHI, at BAL, at IND, at HOU, vs. BAL). Led or tied for the team lead in quarterback pressures 11 times in 2020 (at DEN, vs. JAX, vs. BUF, vs. CHI, at BAL, at IND, vs. CLE, at JAX, vs. DET, at HOU, vs. BAL). Led the team in tackles once in 2020 (vs. BAL). Tied for the team lead in passes defensed twice in 2020 (vs. JAX, at CIN).

- At Denver (9/14), started at outside linebacker and collected four tackles, including a stop for loss and a team-best three quarterback pressures.
 Stopped Jerry Jeudy for a two-yard loss on a short pass in the fourth quarter.
- Against Jacksonville (9/20), started at outside linebacker and posted five tackles, an interception, three quarterback pressures and two passes defensed. Came off the edge and deflected a pass intended for Collin Johnson in the second quarter. Sealed the victory by intercepting a Gardner Minshew II pass that was deflected by Jeffrey Simmons with 47 seconds remaining in the game.
- Against Buffalo (10/13), started at outside linebacker and tallied three tackles, including a sack. Dipped through the middle and dropped Josh Allen for a 10-yard sack in the second guarter.
- Against Houston (10/18), started at outside linebacker and produced six tackles, including a half sack, a stop for loss and two quarterback pressures. Combined with DaQuan Jones to drop Deshaun Watson for a three-yard sack early in the first quarter. Shot through the line and dropped Duke Johnson for a two-yard loss on a rush up the middle early in the second quarter.
- Against Chicago (11/8), started at outside linebacker and tallied four tackles, including a sack, a team-best four quarterback pressures and a pass defensed. Sacked Nick Foles for a nine-yard loss in the third quarter. Drew an intentional grounding call with a pass rush on Foles in the third quarter. Broke up a third-and-four pass intended for Darnell Mooney in the final quarter.
- Against Indianapolis (11/12), started at outside linebacker and collected five tackles, including a stop for loss. Stuffed Jonathan Taylor for no gain on a rush up the middle in the first stanza. Dropped Jordan Wilkins for a two-yard loss on a rush off right tackle in the fourth quarter.
- At Baltimore (11/22), started at outside linebacker and totaled seven tackles, including a sack and a quarterback pressure. Combined with Rashaan Evans to stuff Lamar Jackson for no gain on a rush early in the fourth quarter. Dropped Jackson for a nine-yard sack on the second play from scrimmage in overtime to help force a three-and-out, which preceded the Titans' game-winning drive.
- At Indianapolis (11/29), started at outside linebacker and recorded a sack and two quarterback pressures. Dropped Jacoby Brissett for a nine-yard sack late in the fourth quarter.
- At Green Bay (12/27), started at outside linebacker and tied a career-high with eight tackles, including a stop for loss. Stuffed Aaron Jones for a oneyard loss on a rush off right end in the third quarter.
- At Houston (1/3), started at outside linebacker and notched four tackles, including a sack and a team-best five quarterback pressures in the Titans' division-clinching victory. Forced the Texans to settle for a field goal by dropping Deshaun Watson for a seven-yard sack on third-and-10 in the second quarter.
- Against Baltimore (1/10), started at outside linebacker and led the team with 10 tackles, including a team-high two sacks and four quarterback pressures. His two sacks tied the franchise postseason record, as he became the fourth player in team annals to achieve the feat. Teamed with David Long Jr. to stop J.K. Dobbins for no gain on a rush off left tackle early in the second quarter. Sacked Lamar Jackson during the Ravens final drive of the first half. Dropped Jackson for a two-yard loss on a third-and-three rush up the middle in the third quarter. Sacked Jackson for no gain in the final stanza.

2019 (16/16, 3/3): Started all 16 games at outside linebacker and led the team with a career-high nine sacks. Ranked second on the squad with a career-best 28 quarterback pressures. Also notched a career-high 81 tackles, four stops for loss, an interception, a forced fumble and two fumble recoveries. Started all three postseason contests and recorded eight tackles, a sack, a team-best eight quarterback pressures, a stop for loss and a pass defensed. Led or tied for the team lead in sacks eight times in 2019 (vs. IND, at ATL, vs. BUF, vs. TB, at CAR, vs. KC, vs. JAX, at IND). Led or tied for the team lead in quarterback pressures nine times in 2019

- (vs. LAC, at CAR, vs. KC, vs. JAX, at IND, vs. HOU, at NE, at BAL, at KC).

 Against Indianapolis (9/15), started at outside linebacker and tallied six tackles, including a sack, a tackle for loss and a fumble recovery. Recovered a Jacoby Brissett fumble midway through the third quarter. Dropped Marlon Mack for no gain on a rush off left end in the final quarter. Ended a Colts' drive by sacking Brissett on third-and-five in the fourth quarter. Stonewalled Mack for a three-yard loss on a rush off left guard in the fourth stanza.
- At Atlanta (9/29), started at outside linebacker and registered five tackles, including a team-best and career-high two sacks. Sacked Matt Ryan for a six-yard loss in the third quarter. Ended a Falcons' drive by dropping Ryan for a nine-yard sack on fourth-and-one in the third stanza.
- Against Buffalo (10/6), started at outside linebacker and notched seven tackles, including a sack, a stop for loss and a quarterback pressure. Ended a Bills' drive by coming off the edge and sacking Josh Allen for a sixyard loss on third-and-four early in the third quarter. Teamed with Reggie Gilbert to stuff Frank Gore for a one-yard loss on a rush off left end late in the fourth quarter.
- Against L.A. Chargers (10/20), started at outside linebacker and posted three tackles, while tying for the team lead with four quarterback pressures. Teamed with Jeffery Simmons to stonewall Melvin Gordon for a one-yard loss on a rush off right tackle in the opening quarter.
- Against Tampa Bay (10/27), started at outside linebacker and tallied five tackles, including a sack, a forced fumble and a fumble recovery. Combined with Kevin Byard to stuff Ronald Jones for a two-yard loss on a rush up the middle in the first quarter. Came off the edge and sacked Jameis Winston while forcing a fumble that he recovered at the Buccaneers' 36-yard line in the final stanza.
- At Carolina (11/3), started at outside linebacker and produced seven tackles, a sack, an interception, two quarterback pressures and a stop for loss. Collected his first career interception by picking off a Kyle Allen pass that was initially tipped by Kenny Vaccaro on third-and-nine in the opening stanza. Dropped Kyle Allen for an eight-yard sack early in the second quarter. Stonewalled Kyle Allen for a two-yard loss on a bootleg run late in the game.
- Against Kansas City (11/10), started at outside linebacker and registered three tackles, including a sack and a team-high three quarterback pressures. Registered a sack in his third consecutive game. Came off the edge and sacked Patrick Mahomes for an eight-yard loss late in the second quarter.
- Against Jacksonville (11/24), started at outside linebacker and notched eight tackles, including a sack and a team-high three quarterback pressures. Knocked the Jaguars out of field goal range by dropping Nick Foles for an eight-yard sack on third-and-15 in the opening stanza. Recorded his fourth consecutive game with at least one sack.
- At Indianapolis (12/1), started at outside linebacker and posted seven tackles, a sack and a team-best four quarterback pressures. Combined with Austin Johnson to stuff Jonathan Williams for a two-yard loss on a rush off right end late in the first quarter. Dropped Jacoby Brissett for a two-yard sack early in the third quarter. Extended his streak of consecutive games with a sack to five. Stonewalled Jordan Wilkins for no gain on a rush off left end late in the third quarter.
- At Oakland (12/8), started at outside linebacker and amassed five tackles and two quarterback pressures. Dropped Jalen Richard for no gain on a rush off left tackle in the second stanza.
- At Houston (12/29), started at outside linebacker and recorded three tackles and two quarterback pressures. Teamed with Kenny Vaccaro to stuff Taiwan Jones for no gain on a rush off right end in the third quarter.
- At New England (1/4), started at outside linebacker in his postseason debut and posted a tackle, a pass defensed and a team-high three quarterback pressures. Halted a Patriots' drive by stuffing Elandon Roberts for no gain on a third-and-one rush in the second stanza. Broke up a pass intended for Mohamed Sanu Jr. late in the third quarter.
- At Baltimore (1/11), started at outside linebacker and recorded five tackles, including a sack, a stop for loss and three quarterback pressures.
 Ended a Ravens' drive by stuffing Lamar Jackson for no gain on a fourthand-one quarterback sneak in the third quarter. Sacked Lamar Jackson for a one-yard loss on a scramble play late in the fourth quarter.

2018 (15/3): Played in 15 games (inactive at Miami 9/9) with three starts at outside linebacker as a rookie. Tied for third on the team with 4.5 sacks and tied for second on the squad with 18 quarterback pressures. Collected 46 tackles, two stops for loss, two passes defensed and a forced fumble. Notched four special teams tackles on coverage units. Was inactive for the regular season opener. Led or tied for the team lead in sacks four times in

2018 (vs. PHI, at DAL, vs. WAS, vs. IND). Led or tied for the team lead in quarterback pressures three times in 2018 (at IND, at NYG, vs. IND). Tied for the team lead in special teams tackles once in 2018 (at BUF). Saw action in his first career NFL game against Houston (9/16/18). Registered his first career sack against Philadelphia (9/30/18). Made his first career start at N.Y. Giants (12/16/18).

- Against Houston (9/16), made his NFL debut as a reserve at outside linebacker and tallied a tackle and two quarterback pressures.
- At Jacksonville (9/23), played as a reserve at outside linebacker and posted three tackles and a quarterback pressure. Halted a Jaguars' drive by stonewalling T.J. Yeldon for no gain on a short pass on third-and-10 late in the second quarter.
- Against Philadelphia (9/30), played as a reserve at outside linebacker and notched four tackles, including a sack, a stop for loss, a forced fumble and a quarterback pressure. Dropped Jay Ajayi for a two-yard loss on a short pass in the first quarter. Came off the edge and strip-sacked Carson Wentz and the fumble was recovered by Derrick Morgan at the Eagles' 35-yard line early in the fourth quarter.
- At Dallas (11/5), played as a reserve at outside linebacker and posted four tackles, including a sack, a stop for loss and a quarterback pressure.
 Stuffed Ezekiel Elliott for a two-yard loss on a rush off left tackle in the first stanza. Halted a Cowboys' drive by dropping Dak Prescott for an eightyard sack in the fourth quarter.
- At Houston (11/26), saw action as a reserve at outside linebacker and recorded a career-best six tackles, including a half sack. Teamed with Bennie Logan to drop Alfred Blue for a two-yard loss on a rush off right tackle late in the third quarter. Ended a Texans' drive by combining with Brian Orakpo to sack Deshaun Watson for an eight-yard loss on third-and-three late in the third quarter.
- Against N.Y. Jets (12/2), played as a reserve at outside linebacker and tied a career-high with six tackles.
- At N.Y. Giants (12/16), made his first career NFL start at outside linebacker and posted two tackles and a team-best nine quarterback pressures in the Titans' first shutout win since 2000. Stuffed Saquon Barkley for no gain on a rush up the middle in the second quarter.
- Against Washington (12/22), started at outside linebacker and totaled five tackles, including a sack. Came off the edge and dropped Josh Johnson for a 10-yard sack on third-and-nine in the fourth quarter.
- Against Indianapolis (12/30), started at outside linebacker and registered four tackles, including a sack and a quarterback pressure. Halted a Colts' drive by coming off the edge and dropping Andrew Luck for a seven-yard sack on third-and-three early in the fourth quarter.

COLLEGE:

- In 46 career games playing defensive end for Boston College, he totaled 160 tackles, 26 sacks, 47.5 tackles for loss, seven passes defensed, 10 forced fumbles, one fumble recovery and one interception. His sack total and tackles for loss total ranked second in Eagles history.
- As a senior (2017), played and started eight games before a seasonending ankle injury ended his year. Finished second on the team with five sacks and totaled 38 tackles, 8.5 tackles for loss and two passes defensed.
 Named third-team All-ACC and SBNation honorable mention All-American.
- As a junior (2016), played in all 13 games and recorded 12 starts. Set the school's single-season record with 16.5 sacks, which led the nation. Recorded seven forced fumbles, which also led the country, while his 22 tackles for loss ranked fifth nationally and ranked second all-time for the Eagles. His numerous honors included Walter Camp second-team All-America, AP second-team All-America, Phil Steele fourth-team All-

America, second-team All-ACC (Atlantic Coast Sports Media Association and head coaches), AP and Phil Steele first-team All-ACC, the Division I Gold Helmet of the Year and the George "Bulger" Lowe awards.

- As a sophomore (2015), appeared in all 12 games with 11 starts, including the final nine games of the season. Recorded 60 tackles, 15.5 tackles for a loss, 4.5 sacks, three forced fumbles and one fumble recovery. Earned honorable mention All-ACC honors from the league's coaches. He was a member of a defense that was ranked first nationally in total defense (254.3 yards per game). In the ACC, tied for fourth in forced fumbles and tied for eighth in tackles for loss.
- As a freshman (2014), appeared in all 13 games and recorded 11 tackles and 1.5 tackles for a loss.
- Graduated from Boston College with a degree in communications in December 2017.

- He and his wife, Danielle, have two sons, Greyson and Ollie.
- At Pine Forest (Fayetteville, N.C.) High School, earned Semper Fi All-America honors as a senior in 2013. Also garnered Associated Press All-State and first-team All-Conference honors in 2013. Ranked seventh among all high school players in North Carolina by Rivals.com. Named the 2013 Mid-South Defensive Player of the Year. Finished the 2013 campaign with 96 tackles (78 solo), 15 tackles for a loss and 17 sacks.
- Tallied second-team All-Conference honors in 2012.
- List of favorites: (TV show) "Suits"; (movie) "Transformers"; (musicians) 21 Savage and Drake; (song on his pregame playlist) "Dreams and Nightmares" by Meek Mill; (meal) Honeycomb cereal; (dessert) vanilla ice cream; and (throwback jersey) Dwyane Wade's Marquette jersey.
- · He is the son of Doreen and Harold Landry.
- Follow Landry on Twitter and Instagram at @haroldlandry.
- Born Harold Antonio Landry III on June 5, 1996 in Spring Lake, N.C.

									H	AR	0	LD		A	ND	R	ΥI	II'S (AA	1 =	-B	Y- (G A	M	ΙE										
2018 Ter	nnessee	Titans																2020 Ter	nossoo T	itano															
Date	Opp			Tot S	olo As	st	Sk	- Yds	QBP	TFL	Int-	Yds -	D PI) FF	FR-	Yds S	т	Date	Opp			Tot S	iolo A	sst	Sk	- Yds	QBP	TFL	Int-	Yds -	TD F	ח פ	F FR	- Yds	SnT
Sept 9	@ Mia	L	IA			-												Sept 14	@ Den	W	S	4	4	0	0.0	0.0	3	1	0	0	0	0	0 0	0	0
Sept 16	Hou	W	р	1	0	1	0.0	0.0	2	0	0	0	0	0 0	0	0	0	Sept 20	Jax	W	S	5	2	3	0.0	0.0	3	0	1	0	0	2	0 0	0	0
Sept 23	@ Jax	W	p.	3	2	1	0.0	0.0	1	0	0	0	0	0 0	0	0	0	Sept 27	@ Min	W	S	5	3	2	0.0	0.0	3	0	0	0	0	1	0 0	0	0
Sept 30	Phi	W	p	4	3	1	1.0	5.0	1	1	0	0	0	0 1	0	0	0	Oct 13	Buf	W	S	3	3	0	1.0	10.0	1	1	0	0	0	0	0 0	0	0
Oct 7	@ Buf	L	D	2	1	1	0.0	0.0	1	0	0	0	0	0 0	0	0	1	Oct 18	Hou	W	S	6	5	1	0.5	1.5	2	1	0	0	0	0	0 0	0	0
Oct 14	Bal	Ĺ	D	2	1	1	0.0	0.0	0	0	0	0	0	1 0	0	0	0	Oct 25	Pit	ï	S	3	3	0	0.0	0.0	1	1	0	0	0	0	0 0	0	0
Oct 21	@ LAC	Ē	D	2	0	2	0.0	0.0	0	0	0	0	0	0 0	0	0	1	Nov 1	@ Cin	Ĺ	S	5	3	2	0.0	0.0	0	0	n	0	n	1	0 0	0	0
Nov 5	@ Dal	W	n	4	2	2	1.0	8.0	1	1	0	0	0	0 0	0	0	0	Nov 8	Chi	W	S	4	3	1	1.0	9.0	4	1	0	0	n	1	0 0	0	0
Nov 11	NE	W	n	2	1	1	0.0	0.0	1	0	0	0	0	0 0	0	0	0	Nov 12	Ind	Ľ	S	5	Δ	1	0.0	0.0	n	1	0	0	n	n	0 0	0	0
Nov 18	@ Ind	Ĺ	n	3	2	1	0.0	0.0	1	0	0	0	0	0 0	0	0	1	Nov 22	@ Bal	W	S	7	4	3	1.0	9.0	1	1	٥	0	٥	٥	0 0	0	0
Nov 26	@ Hou	Ĺ	n P	6	4	2	0.5	4.0	0	0	0	0	•	0 0	0	0	0	Nov 29	@ Ind	W	S	1	1	0	1.0	9.0	2	1	0	٥	٥	٥	0 0	0	0
Dec 2	NYJ	W	n n	6	3	3	0.0	0.0	0	0	0	0	•	0 0	0	0	0	Dec 6	Cle	Ľ	S	3	2	1	0.0	0.0	1	١	0	0	٥	٥	0 0	0	0
Dec 6	Jax	W	n P	0	0	0	0.0	0.0	0	0	n	n	n	1 0	0	0	1	Dec 0	@ Jax	W	S	2	2	0	0.0	0.0	3	0	0	0	٥	٥	0 0	0	0
Dec 16	@ NYC		S	2	1	1	0.0	0.0	9	0	n	0	0	0 0	0	0	0	Dec 13	Det	W	S	4	1	3	0.0	0.0	3	0	0	0	٥	٥	0 0	0	0
Dec 10	Was	W	S	5	3	2	1.0	10.0	0	0	0	0	-	0 0	-	0	0	Dec 20	@ GB	L	S	8	3	5	0.0	0.0	0	1	0	0	0	٥	0 0	0	0
Dec 22 Dec 30	Ind	ı,	S	4		1	1.0	7.0	1	0	0	0	-	0 0	-	0	0	Jan 3	@ Hou	W	S	4	3	1	1.0	7.0	5	1	0	0	0	0	0 0	0	0
Totals	IIIu	9.7	15/3	46		20		34.0	18	2	0	0		2 1	0	0	4	Totals			16/16	69	46	23	5.5	45.5	32	10	1	0	0	_	0 0	0	0
Totals		5 1	10/0	40	20 /	-0	4.0	04.0	10	-	٠	٠	•	- '	٠	٠	7	Playoffs		11-3	10/10	09	40	23	5.5	43.3	32	10	'	U	U	J	U U	U	U
2019 Ter	nnessee	Titans																Jan 10	Bal	1	S	10	8	2	2.0	0.0	4	1	0	0	0	0	0 0	0	0
Date	Opp	W/L	P/S	Tot S	iolo As	ct	Sk -	- Yds	QBP	TFL	Int -	Vde -	ום חז) EE	ED.	Yds S	nT	Totals	Dai	0-1	1/1	10	8	2	2.0	0.0	4	1	0	0	0		0 0	0	0
Sept 8	@ Cle	W	S	5	3	2	0.0	0.0	1	0	0	()		0 0	0	0	0	IUlais		0-1	1/1	10	0	-	2.0	0.0	*	'	U	U	U	U	0 0	U	U
Sept 15		Ľ	S	6	4	2	1.0	0.0	1	1	0	0	•	0 0	•	0	0	2021 Ter	noccoo T	itano															
Sept 19	@ Jax	Ĺ	S	4	2	2	0.0	0.0	0	1	0	0	-	0 0		0	0	Date	Opp	W/L		Tot S	olo A	cct	٩٧	- Yds	QBP	TFL	Int - \	۸٩٠ -	TN E	ם חכ	E ED	- Yds	CnT
Sept 29	@ Atl	W	S	5	3	2	2.0	15.0	0	'n	n	0	-	0 0	0	0	0	Sept 12	Ari	L	S	3	3	0	1.0	2.0	5	1	Λ) ()	0	۱ ت	0 0	- rus 0	0
Oct 6	Buf	Ľ	S		6	1	1.0	6.0	1	1	n	n	-	0 0	0	0	0	Sept 19	@ Sea	W	S	7	4	3	0.0	0.0	1	0	0	0	0	٥	0 0	0	0
				7							0	0	•		U	U	0				J		4	J	0.0	0.0	- 1	U			U	U	0 0	U	-
		_		7 7	-	1	0.0	0.0	1	Λ	Λ	Λ	0	n n	Λ	Λ		Sont 26			c	1	1	2	0.5	5.0	12	Λ	٥	٥	Λ	Λ	n n	Λ	
Oct 13	@ Den	Ĺ	S	7	6	1	0.0	0.0	1	0	0	0	-	0 0 0 0	0	0	0	Sept 26	Ind	W	S	4	1	3	0.5	5.0	12	0	0	0	0	0	0 0	0	0
Oct 13 Oct 20	@ Den LAC	L W	S S	7	6	1 1 1	0.0	0.0	1 4	0	0	0	-	0 0 0 0	-	0	0	Oct 3	Ind @ NYJ	W L	S	4 7	1 5	3 2	1.0	8.0	5	0 3	0	0	0	0	0 0	0	0
Oct 13 Oct 20 Oct 27	@ Den LAC TB	L W W	S S S	7 3 5	6 2 4	1 1 1 1	0.0	0.0 6.0	0	•	0 0 0	0	0	0 0	0	0	0	Oct 3 Oct 10	Ind @ NYJ @ Jax	W L W	S S	, 4 7 7	1 5 6	2	1.0 2.0	8.0 17.0		0 3 2	0 0 0	0 0 0	0 0 0	0 0 0	0 0 0 0 0	•	0
Oct 13 Oct 20 Oct 27 Nov 3	@ Den LAC TB @ Car	W W L	\$ \$ \$ \$	7 3 5 7	6 2 4 6	1 1 1 1 1 1	0.0 1.0 1.0	0.0 6.0 8.0	0	0 0 1	0 0 0 1 0	•	0 0 0	0 0 0 1 1 0	0 1 0	0 0 0	0 0 0	Oct 3 Oct 10 Oct 18	Ind @ NYJ @ Jax Buf	W L W	S S S	7 7 8	•	2 1 3	1.0 2.0 2.0	8.0 17.0 11.0	5 3 2	0 3 2 1	0 0 0 0	0 0 0 0	0 0 0 0	0 0 0	0 0 0 0 0 0 0 0	0 0 0	0 0 0
Oct 13 Oct 20 Oct 27 Nov 3 Nov 10	@ Den LAC TB @ Car KC	W W L	S S S S	7 3 5 7 3	6 2 4 6 2	1 1 1 1 1 1 2	0.0 1.0 1.0 1.0	0.0 6.0 8.0 8.0	0 2 3	0 0 1 0	0 1 0	0 0 0 0	0 0 0 0	0 0 0 1 1 0 0 0	0 1 0 0	0 0 0 0	0 0 0 0	Oct 3 Oct 10 Oct 18 Oct 24	Ind @ NYJ @ Jax Buf KC	W L W W	S S S	7 7 8 1	•	2 1 3 0	1.0 2.0 2.0 1.0	8.0 17.0 11.0 8.0	5	0 3 2 1 1	0 0 0 0 0	0 0 0 0	0 0 0 0	0 0 0 0	0 0 0 0 0 0 0 0 0 0	0 0 0 0	0 0 0
Oct 13 Oct 20 Oct 27 Nov 3 Nov 10 Nov 24	@ Den LAC TB @ Car KC Jax	W W L W	S S S S S S	7 3 5 7 3 8	6 2 4 6 2 6	1 1 1 1 1 2	0.0 1.0 1.0 1.0 1.0	0.0 6.0 8.0 8.0 8.0	0 2 3 3	0 0 1 0	0 0 0 1 0 0	0 0 0 0	0 0 0 0 0	0 0 0 1 1 0 0 0	0 1 0 0 0	0 0 0 0	0 0 0 0	Oct 3 Oct 10 Oct 18 Oct 24 Oct 31	Ind @ NYJ @ Jax Buf KC @ Ind	W L W W	S S S S S	7 7 8 1 5	6 5 1 4	2 1 3 0 1	1.0 2.0 2.0 1.0 1.0	8.0 17.0 11.0 8.0 7.0	5 3 2 3 4	0 3 2 1 1	0 0 0 0 0 0 0	0 0 0 0 0 0	0 0 0 0 0	0 0 0 0 0	0 0 0 0 0 0 0 0 1 0	0 0 0 0	0 0 0 0
Oct 13 Oct 20 Oct 27 Nov 3 Nov 10 Nov 24 Dec 1	@ Den LAC TB @ Car KC Jax @ Ind	W W L W W	S S S S S S S S	7 3 5 7 3 8 7	6 2 4 6 2 6 3	1 1 1 1 1 1 2 4	0.0 1.0 1.0 1.0 1.0 1.0	0.0 6.0 8.0 8.0 8.0 2.0	0 2 3 3 4	0 0 1 0 0	0 1 0 0 0	0 0 0 0 0	0 0 0 0 0	0 0 0 1 1 0 0 0 0 0	0 1 0 0 0	0 0 0 0 0	0 0 0 0 0	Oct 3 Oct 10 Oct 18 Oct 24 Oct 31 Nov 7	Ind @ NYJ @ Jax Buf KC @ Ind @ LAR	W L W W W	S S S S S S	, 4 7 7 8 1 5	•	2 1 3 0 1 2	1.0 2.0 2.0 1.0 1.0 0.5	8.0 17.0 11.0 8.0 7.0 3.0	5 3 2	0 3 2 1 1 1 0	0 0 0 0 0	0 0 0 0 0	0 0 0 0 0 0	0 0 0 0 0 0	0 0 0 0 0 0 0 0 0 0 1 0 0 0	0 0 0 0 0	0 0 0 0 0
Oct 13 Oct 20 Oct 27 Nov 3 Nov 10 Nov 24 Dec 1 Dec 8	@ Den LAC TB @ Car KC Jax @ Ind @ Oak	W W L W W	S S S S S S S S	7 3 5 7 3 8 7 5	6 2 4 6 2 6 3 4		0.0 1.0 1.0 1.0 1.0 1.0	0.0 6.0 8.0 8.0 8.0 2.0	0 2 3 3 4 2	0 0 1 0 0 0	0 1 0 0 0	0 0 0 0 0 0	0 0 0 0 0	0 0 0 1 1 0 0 0 0 0 0 0	0 1 0 0 0 0	0 0 0 0 0 0	0 0 0 0 0 0	Oct 3 Oct 10 Oct 18 Oct 24 Oct 31 Nov 7 Nov 14	Ind @ NYJ @ Jax Buf KC @ Ind @ LAR NO	W L W W	S S S S S S S S	5	6 5 1 4 3 4	2 1 3 0 1 2	1.0 2.0 2.0 1.0 1.0 0.5 1.0	8.0 17.0 11.0 8.0 7.0 3.0 3.0	5 3 2 3 4	0 3 2 1 1 1 0 1	0 0 0 0 0 0	0 0 0 0 0 0	0 0 0 0 0 0	0 0 0 0 0 0	0 0 0 0 0 0 0 0 0 0 1 0 0 0 0 0	0 0 0 0 0	0 0 0 0 0 0
Oct 13 Oct 20 Oct 27 Nov 3 Nov 10 Nov 24 Dec 1 Dec 8 Dec 15	@ Den LAC TB @ Car KC Jax @ Ind @ Oak Hou	W W L W W W	S S S S S S S S S S S S S S S S S S S	7 3 5 7 3 8 7 5 4	6 2 4 6 2 6 3 4 3	4 1 1	0.0 1.0 1.0 1.0 1.0 1.0 0.0	0.0 6.0 8.0 8.0 8.0 2.0 0.0	0 2 3 3 4 2 3	0 0 1 0 0 0 0	0 1 0 0 0 0	0 0 0 0 0 0	0 0 0 0 0 0	0 0 0 1 1 0 0 0 0 0 0 0	0 1 0 0 0 0 0	0 0 0 0 0 0	0 0 0 0 0 0 0	Oct 3 Oct 10 Oct 18 Oct 24 Oct 31 Nov 7 Nov 14 Nov 21	Ind @ NYJ @ Jax Buf KC @ Ind @ LAR NO Hou	W L W W W W W L	S S S S S S S S	5 5	6 5 1 4 3 4 5	2 1 3 0 1 2 1 0	1.0 2.0 2.0 1.0 1.0 0.5 1.0 0.0	8.0 17.0 11.0 8.0 7.0 3.0 3.0	5 3 2 3 4	0 3 2 1 1 1 0 1 2	0 0 0 0 0 0 0	0 0 0 0 0 0	0 0 0 0 0 0 0	0 0 0 0 0 0	0 0 0 0 0 0 0 0 0 0 1 0 0 0 0 0 0 0	0 0 0 0 0 0	0 0 0 0 0 0
Oct 13 Oct 20 Oct 27 Nov 3 Nov 10 Nov 24 Dec 1 Dec 8 Dec 15 Dec 22	@ Den LAC TB @ Car KC Jax @ Ind @ Oak Hou NO	W W L W W W L L	S S S S S S S S S S S S	7 3 5 7 3 8 7 5 4 2	6 2 4 6 2 6 3 4 3	4 1 1	0.0 1.0 1.0 1.0 1.0 1.0 0.0 0.0	0.0 6.0 8.0 8.0 2.0 0.0 0.0	0 2 3 3 4 2 3 1	0 0 1 0 0 0 0	0 1 0 0 0 0	0 0 0 0 0 0 0	0 0 0 0 0 0 0	0 0 0 1 1 0 0 0 0 0 0 0 0 0 0 0	0 1 0 0 0 0 0	0 0 0 0 0 0	0 0 0 0 0 0 0	Oct 3 Oct 10 Oct 18 Oct 24 Oct 31 Nov 7 Nov 14 Nov 21 Nov 28	Ind @ NYJ @ Jax Buf KC @ Ind @ LAR NO Hou @ NE	W W W W W L L	S S S S S S S S S S S S S S S S S S S	5 5 3	6 5 1 4 3 4 5 2	2 1 3 0 1 2	1.0 2.0 2.0 1.0 1.0 0.5 1.0 0.0	8.0 17.0 11.0 8.0 7.0 3.0 3.0 0.0	5 3 2 3 4 4 1 1	0 3 2 1 1 1 0 1 2	0 0 0 0 0 0 0	0 0 0 0 0 0 0	0 0 0 0 0 0 0	0 0 0 0 0 0 0	0 0 0 0 0 0 0 0 1 0 0 0 0 0 0 0 0 0	0 0 0 0 0 0 0 0 0	0 0 0 0 0 0
Oct 13 Oct 20 Oct 27 Nov 3 Nov 10 Nov 24 Dec 1 Dec 8 Dec 15 Dec 22 Dec 29	@ Den LAC TB @ Car KC Jax @ Ind @ Oak Hou	W W L W W W L L	555555555555555555555555555555555555555	7 3 5 7 3 8 7 5 4 2	6 2 4 6 2 6 3 4 3 1	4 1 1 1 2	0.0 1.0 1.0 1.0 1.0 1.0 0.0 0.0 0.0	0.0 6.0 8.0 8.0 2.0 0.0 0.0 0.0	0 2 3 3 4 2 3 1 2	0 0 1 0 0 0 0 0	0 1 0 0 0 0 0	0 0 0 0 0 0 0 0	0 0 0 0 0 0 0 0	0 0 0 1 1 0 0 0 0 0 0 0 0 0 0 0	0 1 0 0 0 0 0 0	0 0 0 0 0 0 0	0 0 0 0 0 0 0 0	Oct 3 Oct 10 Oct 18 Oct 24 Oct 31 Nov 7 Nov 14 Nov 21 Nov 28 Dec 12	Ind @ NYJ @ Jax Buf KC @ Ind @ LAR NO Hou @ NE Jax	W W W W W L L	S S S S S S S S S S S S S S S S S S S	5 5 3 3	6 5 1 4 3 4 5 2 2	2 1 3 0 1 2 1 0 1	1.0 2.0 2.0 1.0 1.0 0.5 1.0 0.0 0.0	8.0 17.0 11.0 8.0 7.0 3.0 3.0 0.0 0.0 8.0	5 3 2 3 4	0	0 0 0 0 0 0 0 0	0	0	0 0 0 0 0 0 0 0	0 0	0 0 0 0 0 0 0	0 0 0 0 0 0 0
Oct 13 Oct 20 Oct 27 Nov 3 Nov 10 Nov 24 Dec 1 Dec 8 Dec 15 Dec 22 Dec 29 Totals	@ Den LAC TB @ Car KC Jax @ Ind @ Oak Hou NO @ Hou	W W L W W W L L	S S S S S S S S S S S S	7 3 5 7 3 8 7 5 4 2	6 2 4 6 2 6 3 4 3 1	4 1 1	0.0 1.0 1.0 1.0 1.0 1.0 0.0 0.0	0.0 6.0 8.0 8.0 2.0 0.0 0.0	0 2 3 3 4 2 3 1	0 0 1 0 0 0 0	0 1 0 0 0 0	0 0 0 0 0 0 0	0 0 0 0 0 0 0	0 0 0 1 1 0 0 0 0 0 0 0 0 0 0 0	0 1 0 0 0 0 0	0 0 0 0 0 0	0 0 0 0 0 0 0	Oct 3 Oct 10 Oct 18 Oct 24 Oct 31 Nov 7 Nov 14 Nov 21 Nov 28 Dec 12 Dec 19	Ind @ NYJ @ Jax Buf KC @ Ind @ LAR NO Hou @ NE Jax @ Pit	W W W W W L L	S S S S S S S S S S S S S S S S S S S	5 5 3	6 5 1 4 3 4 5 2	2 1 3 0 1 2 1 0	1.0 2.0 2.0 1.0 1.0 0.5 1.0 0.0	8.0 17.0 11.0 8.0 7.0 3.0 3.0 0.0	5 3 2 3 4 4 1 1	0 3 2 1 1 1 0 1 2 0 1 0	0 0 0 0 0 0 0 0 0	•	•	0 0 0 0 0 0 0 0 0		0 0 0 0 0 0 0 0 0	0 0 0 0 0 0
Oct 13 Oct 20 Oct 27 Nov 3 Nov 10 Nov 24 Dec 1 Dec 8 Dec 15 Dec 22 Dec 29 Totals Playoffs	@ Den LAC TB @ Car KC Jax @ Ind @ Oak Hou NO @ Hou	W W W W W W L L W	S S S S S S S S S S S S S S S S S S S	7 3 5 7 3 8 7 5 4 2	6 2 4 6 2 6 3 4 3 1	4 1 1 2 25	0.0 1.0 1.0 1.0 1.0 1.0 0.0 0.0 0.0 0.0	0.0 6.0 8.0 8.0 2.0 0.0 0.0 0.0 53.0	0 2 3 3 4 2 3 1 2	0 0 1 0 0 0 0 0 0 0	0 1 0 0 0 0 0	0 0 0 0 0 0 0 0	0 0 0 0 0 0 0 0	0 0 0 0 1 1 0 0 0 0 0 0 0 0 0 0 0 0 0 0	0 1 0 0 0 0 0 0 0	0 0 0 0 0 0 0 0	0 0 0 0 0 0 0 0 0	Oct 3 Oct 10 Oct 18 Oct 24 Oct 31 Nov 7 Nov 14 Nov 21 Nov 28 Dec 12 Dec 19 Dec 23	Ind @ NYJ @ Jax Buf KC @ Ind @ LAR NO Hou @ NE Jax @ Pit SF	W W W W W L L	S S S S S S S S S S S S S S S S S S S	5 5 3 3	6 5 1 4 3 4 5 2 2	2 1 3 0 1 2 1 0 1	1.0 2.0 2.0 1.0 1.0 0.5 1.0 0.0 0.0	8.0 17.0 11.0 8.0 7.0 3.0 3.0 0.0 0.0 8.0	5 3 2 3 4 4 1 1	0	0 0 0 0 0 0 0 0 0	0	0	0 0 0 0 0 0 0 0 0 0 0	0 0	0 0 0 0 0 0 0	0 0 0 0 0 0 0
Oct 13 Oct 20 Oct 27 Nov 3 Nov 10 Nov 24 Dec 1 Dec 8 Dec 15 Dec 22 Dec 29 Totals Playoffs Jan 4	@ Den LAC TB @ Car KC Jax @ Ind @ Oak Hou NO @ Hou	W W W W W L L W 9-7	S S S S S S S S S S S S S S S S S S S	7 3 5 7 3 8 7 5 4 2 3 81	6 2 4 6 2 6 3 4 3 1 1	4 1 1 1 2	0.0 1.0 1.0 1.0 1.0 1.0 0.0 0.0 0.0 0.0	0.0 6.0 8.0 8.0 2.0 0.0 0.0 0.0 53.0	0 2 3 3 4 2 3 1 2 28	0 0 1 0 0 0 0 0	0 1 0 0 0 0 0 0 0	0 0 0 0 0 0 0 0 0	0 0 0 0 0 0 0 0 0 0 0 0 0 0 0 0 0 0 0	0 0 0 0 1 1 0 0 0 0 0 0 0 0 0 0 0 0 0 0	0 1 0 0 0 0 0 0 0 0	0 0 0 0 0 0 0 0 0	0 0 0 0 0 0 0 0 0 0 0	Oct 3 Oct 10 Oct 18 Oct 24 Oct 31 Nov 7 Nov 14 Nov 21 Nov 28 Dec 12 Dec 19 Dec 23 Jan 2	Ind @ NYJ @ Jax Buf KC @ Ind @ LAR NO Hou @ NE Jax @ Pit SF Mia	W W W W W L L	S S S S S S S S S S S S S S S S S S S	5 5 3 3	6 5 1 4 3 4 5 2 2	2 1 3 0 1 2 1 0 1	1.0 2.0 2.0 1.0 1.0 0.5 1.0 0.0 0.0	8.0 17.0 11.0 8.0 7.0 3.0 3.0 0.0 0.0 8.0	5 3 2 3 4 4 1 1	0	0 0 0 0 0 0 0 0 0 0	0	0	0 0 0 0 0 0 0 0 0 0	0 0	0 0 0 0 0 0 0	0 0 0 0 0 0 0
Oct 13 Oct 20 Oct 27 Nov 3 Nov 10 Nov 24 Dec 1 Dec 8 Dec 15 Dec 22 Dec 29 Totals Playoffs Jan 4 Jan 11	@ Den LAC TB @ Car KC Jax @ Ind @ Oak Hou NO @ Hou	W W W W W L L W W 9-7	S S S S S S S S S S S S S S S S S S S	7 3 5 7 3 8 7 5 4 2 3 81	6 2 4 6 2 6 3 4 3 1 1 56 2 1 4	4 1 1 2 25 0 1	0.0 1.0 1.0 1.0 1.0 0.0 0.0 0.0 0.0 9.0	0.0 6.0 8.0 8.0 2.0 0.0 0.0 0.0 53.0	0 2 3 3 4 2 3 1 2 28	0 0 1 0 0 0 0 0 0 0 0	0 1 0 0 0 0 0 0 0 0	0 0 0 0 0 0 0 0 0 0 0	0 0 0 0 0 0 0 0 0 0 0 0 0 0 0 0 0 0 0	0 0 0 0 0 0 0 0 0 0 0 0 0 0 0 0 0 0 0	0 1 0 0 0 0 0 0 0 0 0	0 0 0 0 0 0 0 0 0 0	0 0 0 0 0 0 0 0 0 0	Oct 3 Oct 10 Oct 18 Oct 24 Oct 31 Nov 7 Nov 14 Nov 21 Nov 22 Dec 12 Dec 19 Dec 23 Jan 2 Jan 9	Ind @ NYJ @ Jax Buf KC @ Ind @ LAR NO Hou @ NE Jax @ Pit SF	W L W W W W L L W L	8888888888	5 5 3 3 2	6 5 1 4 3 4 5 2 2 2	2 1 3 0 1 2 1 0 1 1 0	1.0 2.0 2.0 1.0 1.0 0.5 1.0 0.0 0.0 1.0	8.0 17.0 11.0 8.0 7.0 3.0 0.0 0.0 8.0 0.0	5 3 2 3 4 4 1 1 0 2	0 1 0		0	0		0 0	0 0 0 0 0 0 0 0 0 0	0 0 0 0 0 0 0 0
Oct 13 Oct 20 Oct 27 Nov 3 Nov 10 Nov 24 Dec 1 Dec 8 Dec 15 Dec 22 Dec 29 Totals Playoffs Jan 4 Jan 11 Jan 19	@ Den LAC TB @ Car KC Jax @ Ind @ Oak Hou NO @ Hou	L W W W W W L L W 9-7	S S S S S S S S S S S S S S S S S S S	7 3 5 7 3 8 7 5 4 2 3 81	6 2 4 6 2 6 3 4 3 1 1 56 2 1 4 1	4 1 1 1 2 25 0 1 1	0.0 1.0 1.0 1.0 1.0 0.0 0.0 0.0 0.0 9.0 0.0 1.0 0.0	0.0 6.0 8.0 8.0 2.0 0.0 0.0 0.0 53.0	0 2 3 3 4 2 3 1 2 28 3 3 2	0 0 1 0 0 0 0 0 0 0 0 4	0 1 0 0 0 0 0 0 0 0 0	0 0 0 0 0 0 0 0 0 0 0 0	0 0 0 0 0 0 0 0 0 0 0 0 0 0 0 0 0 0 0	0 0 0 0 0 0 1 1 0 0 0 0 0 0 0 0 0 0 0 0	0 1 0 0 0 0 0 0 0 0 0 0	0 0 0 0 0 0 0 0 0 0	0 0 0 0 0 0 0 0 0 0 0	Oct 3 Oct 10 Oct 18 Oct 24 Oct 31 Nov 7 Nov 14 Nov 21 Nov 28 Dec 12 Dec 19 Dec 23 Jan 2	Ind @ NYJ @ Jax Buf KC @ Ind @ LAR NO Hou @ NE Jax @ Pit SF Mia	W L W W W W L L W L	S S S S S S S S S S S S S S S S S S S	5 5 3 3 2	6 5 1 4 3 4 5 2 2 2	2 1 3 0 1 2 1 0 1 1 0	1.0 2.0 2.0 1.0 1.0 0.5 1.0 0.0 0.0	8.0 17.0 11.0 8.0 7.0 3.0 3.0 0.0 0.0 8.0	5 3 2 3 4 4 1 1	0	0 0 0 0 0 0 0 0 0 0 0 0	0	0		0 0	0 0 0 0 0 0 0	0 0 0 0 0 0 0
Oct 13 Oct 20 Oct 27 Nov 3 Nov 10 Nov 24 Dec 1 Dec 8 Dec 15 Dec 22 Dec 29 Totals Playoffs Jan 4 Jan 11	@ Den LAC TB @ Car KC Jax @ Ind @ Oak Hou NO @ Hou	W W W W W L L W W 9-7	S S S S S S S S S S S S S S S S S S S	7 3 5 7 3 8 7 5 4 2 3 81	6 2 4 6 2 6 3 4 3 1 1 56 2 1 4 1	4 1 1 1 2 25 0 1 1	0.0 1.0 1.0 1.0 1.0 0.0 0.0 0.0 0.0 9.0	0.0 6.0 8.0 8.0 2.0 0.0 0.0 0.0 53.0	0 2 3 3 4 2 3 1 2 28	0 0 1 0 0 0 0 0 0 0 0	0 1 0 0 0 0 0 0 0 0	0 0 0 0 0 0 0 0 0 0 0	0 0 0 0 0 0 0 0 0 0 0 0 0 0 0 0 0 0 0	0 0 0 0 0 0 0 0 0 0 0 0 0 0 0 0 0 0 0	0 1 0 0 0 0 0 0 0 0 0 0	0 0 0 0 0 0 0 0 0 0	0 0 0 0 0 0 0 0 0 0	Oct 3 Oct 10 Oct 18 Oct 24 Oct 31 Nov 7 Nov 14 Nov 21 Nov 22 Dec 12 Dec 19 Dec 23 Jan 2 Jan 9	Ind @ NYJ @ Jax Buf KC @ Ind @ LAR NO Hou @ NE Jax @ Pit SF Mia	W L W W W W L L W L	8888888888	5 5 3 3 2	6 5 1 4 3 4 5 2 2 2	2 1 3 0 1 2 1 0 1 1 0	1.0 2.0 2.0 1.0 1.0 0.5 1.0 0.0 0.0 1.0	8.0 17.0 11.0 8.0 7.0 3.0 0.0 0.0 8.0 0.0	5 3 2 3 4 4 1 1 0 2	0 1 0		0	0		0 0	0 0 0 0 0 0 0 0 0 0	0 0 0 0 0 0 0 0
Oct 13 Oct 20 Oct 27 Nov 3 Nov 10 Nov 24 Dec 1 Dec 8 Dec 15 Dec 22 Dec 29 Totals Playoffs Jan 4 Jan 11 Jan 19	@ Den LAC TB @ Car KC Jax @ Ind @ Oak Hou NO @ Hou	L W W W W W L L W 9-7	S S S S S S S S S S S S S S S S S S S	7 3 5 7 3 8 7 5 4 2 3 81	6 2 4 6 2 6 3 4 3 1 1 56 2 1 4 1	4 1 1 1 2 25 0 1 1	0.0 1.0 1.0 1.0 1.0 0.0 0.0 0.0 0.0 9.0 0.0 1.0 0.0	0.0 6.0 8.0 8.0 2.0 0.0 0.0 0.0 53.0	0 2 3 3 4 2 3 1 2 28 3 3 2	0 0 1 0 0 0 0 0 0 0 0 4	0 1 0 0 0 0 0 0 0 0 0	0 0 0 0 0 0 0 0 0 0 0 0	0 0 0 0 0 0 0 0 0 0 0 0 0 0 0 0 0 0 0	0 0 0 0 0 0 1 1 0 0 0 0 0 0 0 0 0 0 0 0	0 1 0 0 0 0 0 0 0 0 0 0	0 0 0 0 0 0 0 0 0 0	0 0 0 0 0 0 0 0 0 0 0	Oct 3 Oct 10 Oct 18 Oct 24 Oct 31 Nov 7 Nov 14 Nov 21 Nov 22 Dec 12 Dec 19 Dec 23 Jan 2 Jan 9	Ind @ NYJ @ Jax Buf KC @ Ind @ LAR NO Hou @ NE Jax @ Pit SF Mia	W L W W W W L L W L	8888888888	5 5 3 3 2	6 5 1 4 3 4 5 2 2 2	2 1 3 0 1 2 1 0 1 1 0	1.0 2.0 2.0 1.0 1.0 0.5 1.0 0.0 0.0 1.0	8.0 17.0 11.0 8.0 7.0 3.0 0.0 0.0 8.0 0.0	5 3 2 3 4 4 1 1 0 2	0 1 0		0	0		0 0	0 0 0 0 0 0 0 0 0 0	0 0 0 0 0 0 0 0
Oct 13 Oct 20 Oct 27 Nov 3 Nov 10 Nov 24 Dec 1 Dec 8 Dec 15 Dec 22 Dec 29 Totals Playoffs Jan 4 Jan 11 Jan 19	@ Den LAC TB @ Car KC Jax @ Ind @ Oak Hou NO @ Hou	L W W W W W L L W 9-7	S S S S S S S S S S S S S S S S S S S	7 3 5 7 3 8 7 5 4 2 3 81	6 2 4 6 2 6 3 4 3 1 1 56 2 1 4 1	4 1 1 1 2 25 0 1 1	0.0 1.0 1.0 1.0 1.0 0.0 0.0 0.0 0.0 9.0 0.0 1.0 0.0	0.0 6.0 8.0 8.0 2.0 0.0 0.0 0.0 53.0	0 2 3 3 4 2 3 1 2 28 3 3 2	0 0 1 0 0 0 0 0 0 0 0 4	0 1 0 0 0 0 0 0 0 0 0	0 0 0 0 0 0 0 0 0 0 0 0	0 0 0 0 0 0 0 0 0 0 0 0 0 0 0 0 0 0 0	0 0 0 0 0 0 1 1 0 0 0 0 0 0 0 0 0 0 0 0	0 1 0 0 0 0 0 0 0 0 0 0	0 0 0 0 0 0 0 0 0 0	0 0 0 0 0 0 0 0 0 0 0	Oct 3 Oct 10 Oct 18 Oct 24 Oct 31 Nov 7 Nov 14 Nov 21 Nov 22 Dec 12 Dec 19 Dec 23 Jan 2 Jan 9	Ind @ NYJ @ Jax Buf KC @ Ind @ LAR NO Hou @ NE Jax @ Pit SF Mia	W L W W W W L L W L	8888888888	5 5 3 3 2	6 5 1 4 3 4 5 2 2 2	2 1 3 0 1 2 1 0 1 1 0	1.0 2.0 2.0 1.0 1.0 0.5 1.0 0.0 0.0 1.0	8.0 17.0 11.0 8.0 7.0 3.0 0.0 0.0 8.0 0.0	5 3 2 3 4 4 1 1 0 2	0 1 0		0	0		0 0	0 0 0 0 0 0 0 0 0 0	0 0 0 0 0 0 0 0

				Li/	ARO	LD L	.ANI	DRY	III'S	NFL	. ST/	ATIS	TIC	5					
REGU	LAR SEASON			TAC	KLES						INT	ERCE	PTIO	NS		FUN	/IBLE	S	
Year	Team	GP	GS	Tot	Solo	Asst	Sk	Yds	QBP	TFL	No	Yds	Lg	TD	PD	FF	FR	Yds	SpT
2018	Tennessee	15	3	46	26	20	4.5	34.0	18	2	0	0	Ō	0	2	1	0	0	4
2019	Tennessee	16	16	81	56	25	9.0	53.0	28	4	1	0	0	0	1	1	2	0	0
2020	Tennessee	16	16	69	46	23	5.5	45.5	32	10	1	0	0	0	5	0	0	0	0
2021	Tennessee	14	14	65	47	18	11.0	72.0	44	13	0	0	0	0	0	1	0	0	0
NFL T	otals	61	49	261	175	86	30.0	204.5	122	29	2	0	0	0	8	3	2	0	4
PLAY	DFFS			TAC	KLES						INT	ERCE	PTIO	NS		FUN	/IBLE	S	
Year	Team	GP	GS	Tot	Solo	Asst	Sk	Yds	QBP	TFL	No	Yds	Lg	TD	PD	FF	FR	Yds	SpT
2019	Tennessee	3	3	8	6	2	1.0	1.0	8	1	0	0	0	0	1	0	0	0	0
2020	Tennessee	1	1	10	8	2	2.0	0.0	4	1	0	0	0	0	0	0	0	0	0
NFL T	otals	4	4	18	14	4	3.0	1.0	12	2	0	0	0	0	1	0	0	0	0
								_				_	-	-			-	_	

Single-Game Highs

Tackles - 8 (Three times, last vs. Buffalo 10/18/21)

Sacks - 2 (Three times, last vs. Buffalo 10/18/21)

Quarterback Pressures - 12 vs. Indianapolis (9/26/21)

Interceptions - 1 (Twice, last vs. Jacksonville 9/20/20)

Forced Fumbles - 1 (Three times, last at Indianapolis 10/31/21)

Fumble Recovery - 1 (Twice, last vs. Tampa Bay 10/27/19)

Passes Defensed - 2 vs. Jacksonville (9/20/20)

Playoff Single-Game Highs

Tackles - 10 vs. Baltimore (1/10/21)

Sacks - 2 vs. Baltimore (1/10/21)

Quarterback Pressures - 4 vs. Baltimore (1/10/21)

Passes Defensed - 1 at New England (1/4/20)



61 COREY LEVIN

CENTER/GUARD • 6'4" • 307 LBS • COLLEGE: CHATTANOOGA
ACQUIRED: FREE AGENT - 2021 • NFL EXPERIENCE (NFL/TITANS): 3/3

HOMETOWN: DACULA, GA.

GAMES PLAYED/GAMES STARTED: 25/1 (PLAYOFFS: 0/0)

PRO: The Titans originally selected Corey Levin with the 34th pick of the sixth round (217th overall) of the 2017 NFL Draft. He re-joined the Titans in 2021 after being claimed off waivers from the N.Y. Jets. The 6-foot-4-inch, 307-pounder has the versatility to play along the offensive line at both guard and center. A native of Dacula, Ga., Levin has also spent time with the Denver Broncos, Chicago Bears and New England Patriots.

TITANS TIDBITS:

- · Levin is the first member of his immediate family to graduate from college.
- A multi-sport athlete in high school, Levin also competed in baseball as a pitcher and third baseman.
- A four-year starter at Chattanooga, Levin first began playing football at age five.

CAREER TRANSACTIONS:

- The Dacula, Ga., native was selected by the Titans in the sixth round (217th overall) of the 2017 NFL Draft.
- Waived by the Titans on Aug. 31, 2019.
- Claimed off waivers by the Denver Broncos on Sept. 1, 2019.
- Waived by the Broncos on Sept. 14, 2019 and signed to the team's practice squad three days later.
- Signed by the Chicago Bears to their active roster from the Broncos' practice squad on Nov. 30, 2019.
- Released by the Bears on Sept. 9, 2020.
- Signed by the New England Patriots to their practice squad on Sept. 9, 2020.
- Released by the Patriots from their practice squad on Sept. 11, 2020.
- Signed by the N.Y. Jets as a free agent on April 8, 2021.
- Released by the Jets on Aug. 30, 2021.
- Claimed off waivers by the Titans on Sept. 1, 2021.
- Released by the Titans on Sept. 6, 2021 and signed to the team's practice squad two days later.
- Signed by the Titans to their active roster from the practice squad on Oct. 8, 2021.

SEASON RECAPS:

2021 (9/0 - Tennessee):

- At Jacksonville (10/10), entered the game at left guard in the third quarter after Rodger Saffold left the contest with an injury.
- Against Buffalo (10/18), dressed but did not play.
- Against Kansas City (10/24), played as a reserve on special teams.
- At Indianapolis (10/31), saw action as a reserve on special teams.
- At L.A. Rams (11/7), played as a reserve on special teams.
- Against New Orleans (11/14), saw action as a reserve on special teams.
- Against Houston (11/21), saw limited action as a reserve on special teams and one snap as an extra tight end.
- At New England (11/28), played as a reserve at center for the final series.
- Against Jacksonville (12/12), saw action as a reserve on special teams.
- At Pittsburgh (12/19), played as a reserve on special teams.

2020 (0/0 - New England): Spent two days on the Patriots' practice squad.

2019 (0/0 - Denver; 0/0 - Chicago): Was inactive for the regular season opener with the Broncos and then spent the next 10 weeks on the team's practice squad. Signed by the Bears to their active roster from the Broncos' practice squad. Was inactive for three contests and did not play in the regular season finale for the Bears.

- **2018 (16/1 Tennessee):** Played in all 16 games with a start at left guard. Saw action in his first career NFL game at Miami (9/9/18). Made his first career NFL start at L.A. Chargers in London (10/21/18).
- At Miami (9/9), made his NFL debut as a reserve on special teams.
- At Jacksonville (9/23), saw action as a reserve for two snaps at left guard when Quinton Spain left the game briefly.
- Against Baltimore (10/14), entered the game as a reserve at left guard after Quinton Spain left the contest in the third quarter with an injury.
- At Los Angeles Chargers in London (10/21), made his first career NFL start at left guard and helped block for Titans' ball carriers to gain 164 yards on the ground.
- Against N.Y. Jets (12/2), entered the game at the start of the third quarter at center.
- Against Jacksonville (12/6), played limited snaps as a reserve at center.
- Against Washington (12/22), played limited snaps as an extra offensive lineman and on special teams.
- Against Indianapolis (12/30), entered the game late in the fourth quarter at left guard after Quinton Spain left the contest with an injury.

2017 (0/0, 0/0 - Tennessee): Did not play in two games and was inactive for 14 contests. Was inactive for both postseason games.

- Against Baltimore (11/5), suited up but did not play.
- Against Cincinnati (11/12), did not play.

COLLEGE:

- In four seasons at Chattanooga (2013-16), Levin appeared in 52 career games with 51 starts, 45 of which were consecutive. A three-year starter on the offensive line, Levin proved his versatility making starts at left guard and at both left and right tackle. Three of Chattanooga's top five rushing totals in school history came with Levin starting on the offensive line, and he is one of only five three-time All-Americans in school history.
- As a senior (2016), started all 13 games with 12 coming at left guard and one at right tackle. Named first-team All-American by the American Football Coaches Association and earned second-team All-American honors from the Associated Press. Also named first team All-SoCon by the league's coaches and media for the second consecutive year.
- As a junior (2015), started all 13 games with seven starts at left tackle and six at left guard. Named first-team All-American by the AFCA and secondteam All-American by the Associated Press. Earned the Jacobs Blocking Award for the second consecutive year and became the first player in Chattanooga history to win that honor twice.
- As a sophomore (2014), started all 14 games with three starts at left tackle and 11 at left guard. Earned the Jacobs Blocking Award given to the top offensive lineman in the Southern Conference and was the first Moc to win the award since 1983. Named first-team All-SoCon by the league's coaches and media and earned third-team All-American honors by Sports Network.
- As a redshirt freshman (2013), appeared in all 12 games with 11 starts at left tackle. Named to the Southern Conference All-Freshman Team as well as the College Sports Journal FCS National All-Freshman Second Team.
- As a freshman (2012), redshirted.
- Graduated from Chattanooga in December 2016 with a degree in exercise science.

- Attended Dacula (Ga.) High School where he was named team captain and made the Gwinnett County All-Star team.
- · Son of Grant and Linda Levin.
- Has three older sisters, Jennifer, Heather and Tiffany.

- His late father, Grant, played golf at Florida International.
- List of favorites: (TV shows) "Shameless" and "True Detective: Season 1"; (movie) "Varsity Blues"; (musician) Travis Scott; (athlete as a child) Ed Reed; and (food) pizza.
- Follow Levin on Twitter and Instagram at @Coreylevin62.
- Born Corey Michael Levin on Aug. 12, 1994 in Dacula, Ga.

COREY LEVIN'S NFL STATISTICS

REGU	LAR SEASON		
Year	Team	GP	GS
2017	Tennessee	0	0
2018	Tennessee	16	1
2019	DEN/CHI	0	0
2020	New England	Prac	Squad
2021	Tennessee	9	0
NFL T	otals	25	1

PLAYOFFS

Year	Team	GP	GS	
2017	Tennessee	0	0	
NFL T	otals	0	0	

Starts Breakdown:

2018 - LG 1

Additional Career Statistics

Tackles - 1 (2018)



TAYLOR LEWAN

TACKLE • 6'7" • 309 LBS • COLLEGE: MICHIGAN

ACQUIRED: 1ST ROUND - 2014 • NFL EXPERIENCE (NFL/TITANS): 8/8

HOMETOWN: CAVE CREEK, ARIZ.

GAMES PLAYED/GAMES STARTED: 101/96 (PLAYOFFS: 5/5)



Pro Bowl: 2016, 2017, 2018

PRO: With the 11th overall selection in the 2014 NFL Draft, the Titans selected former Michigan left tackle Taylor Lewan (pronounced leh-WAHN). The 6-foot-7-inch, 309-pound lineman is considered one of the top tackles in the NFL, evidenced by his Pro Bowl berths following the 2016, 2017 and 2018 campaigns. Lewan signed a long-term extension with the club during the 2018 training camp and will be anchor for the offensive front for years to come. An outgoing personality off the field, he is tenacious and aggressive on it. At Michigan, he was a four-year starter, anchoring the line at left tackle for 48 career starts. Lewan became the first offensive tackle selected by the Titans/Oilers in the first round since tackle Brad Hopkins (13th overall) in 1993.

CAREER HIGHLIGHTS:

- In 2019, Lewan helped open holes for Derrick Henry to lead the NFL with 1,540 rushing yards.
- In 2018, Lewan was selected to his third consecutive Pro Bowl after starting 15 games at left tackle.
- In 2017, Lewan was named to his second Pro Bowl after starting every game at left tackle for the second consecutive season. He became the team's first offensive lineman to make multiple Pro Bowls since center Kevin Mawae from 2008–2009.
- In 2016, Lewan was named to his first career Pro Bowl after starting all 16 games at left tackle and blocking for the NFL's third-ranked rushing attack which averaged 136.7 rush yards per game.
- Lewan was named the Big Ten Conference Offensive Lineman of the Year in 2012 and 2013.
- At the conclusion of the 2011 season, during which Lewan helped pave the way for a pair of 1,000-yard rushers (Denard Robinson and Fitzgerald Toussaint), the Wolverines scored an overtime victory over Virginia Tech in the Sugar Bowl.

TITANS TIDBITS:

- Lewan is the co-founder of the popular podcast Bussin' With The Boys with former teammate Will Compton. The two friends host guests on an old Monte Carlo Budweiser bus and discuss any and everything.
- Lewan was the originator of the 2018 Offseason Titan Games, inspired by the popular video game Fortnite. The entire 90-man roster engaged in a contest in which two-man teams could eliminate other players anywhere other than at Saint Thomas Sports Park using foam swords. The contest lasted several weeks, and eventually fellow offensive lineman John Theus was declared the winner.
- Lewan owns a taxidermied beaver named Steve. The fedoradonning stuffed rodent, who was a gift from Lewan's wife, Taylin, makes appearances around the Titans locker room, often appearing at the locker of an unsuspecting rookie.
- Lewan chose to wear jersey number 77 at Michigan and then at the pro level because of the legacy of Wolverine tackles who have donned the number, including Jake Long and Jon Jansen.
- Lewan has a mustache tattooed on his right index finger and a stick figure tattooed on the outside edge of his right hand that he calls his "right-hand man."
- One of Lewan's close friends is former Carolina Panthers defensive end Craig Roh. The two played together as high school seniors and then went to Michigan at the same time.
- At the 2014 NFL Scouting Combine, Lewan ran the 40-yard dash in 4.87 seconds, beating all other offensive linemen in his class and clocking the fourth-fastest time among offensive linemen from 2010-14. He also ranked

among the top offensive linemen at the 2014 combine in the broad jump (first at nine feet, nine inches), vertical jump (tied for third at 30.5 inches) and three-cone drill (fourth at 7.39 seconds).

CAREER TRANSACTIONS:

• A native of Cave Creek, Ariz., Lewan was selected by the Titans in the first round (11th overall) of the 2014 NFL Draft.

SEASON RECAPS:

2021 (11/11):

- Against Arizona (9/12), started at left tackle and left the game briefly in the third quarter with an injury.
- At Seattle (9/19), was inactive.
- Against Indianapolis (9/26), started at left tackle and blocked for Titans' rushers to gain 180 yards on the ground.
- At N.Y. Jets (10/3), started at left tackle.
- At Jacksonville (10/10), started at left tackle and helped block for Derrick Henry to amass 130 yards on the ground with three rushing touchdowns.
- Against Buffalo (10/18), started at left tackle and was a part of an offensive front that did not allow a sack on 29 pass attempts. Helped open holes for Derrick Henry to amass 143 rushing yards and three scores on 23 carries. Left the game late in the second guarter with an injury.
- Against Kansas City (10/24), was inactive.
- At Indianapolis (10/31), started at left tackle and helped the offense amass 340 total yards in the victory.
- At L.A. Rams (11/7), dressed but did not play.
- Against New Orleans (11/14), started at left tackle.
- Against Houston (11/21), started at left tackle.
- At New England (11/28), started at left tackle and opened holes for Titans ball carriers to amass 270 yards on the ground, including two 100-yard rushers.
- Against Jacksonville (12/12), started at left tackle in his 100th career regular season game.
- At Pittsburgh (12/19), started at left tackle and helped block for Titans' ball carriers to amass 201 rushing yards.

2020 (5/5, 0/0): Started the first five games of the season at left tackle. Placed on injured reserve on Oct. 19 and missed the final 11 regular season games and the postseason contest.

- At Denver (9/14), started at left tackle and was a part of an offensive front that allowed the Titans to amass 377 total yards. Member of a line that allowed just one sack on 43 pass attempts.
- Against Jacksonville (9/20), started at left tackle and helped the offense post 354 total yards.
- Against Buffalo (10/13), started at left tackle and was a part of an offensive line that blocked for Titans' rushers to gain 139 yards on the ground while not allowing a sack on 28 pass attempts.
- Against Houston (10/18), started at left tackle but left the game in the third quarter with an injury. Helped the offense become the first unit in NFL history to have a passer reach 350 yards (364 by Ryan Tannehill) and a rusher reach 200 yards (212 by Derrick Henry) in a game.

2019 (12/12, 3/3): Started 12 games at left tackle and helped Derrick Henry lead the NFL with 1,540 rushing yards. Was suspended by the NFL for the first four games of the season. Started all three postseason contests at left tackle.

- Against Buffalo (10/6), returned to the lineup as a starter at left tackle.
- \bullet Against L.A. Chargers (10/20), started at left tackle and helped the offense amass 403 total yards.

- Against Kansas City (11/10), started at left tackle and helped open holes yards on 31 carries (6.5 avg.). for Titans' rushers to gain 225 yards on the ground.
- Against Jacksonville (11/24), started at left tackle and blocked for Titans' ball carriers to gain 219 rushing yards.
- At Indianapolis (12/1), started at left tackle and helped open holes for Derrick Henry to collect 149 rushing yards on 26 carries.
- At Oakland (12/8), started at left tackle and was a part of an offensive front that blocked for Titans' ball carriers to gain 161 yards on the ground, while also not allowing a sack on 27 pass attempts.
- Against Houston (12/15), started at left tackle and was a member of an offensive line that opened holes for Titans' rushers to gain 163 yards on the around.
- At Houston (12/29), started at left tackle and was a part of an offensive front that blocked for Derrick Henry to amass 211 yards on the ground and become the NFL's leading rusher in 2019.
- At New England (1/4), started at left tackle and was a member of an offensive front that opened holes for Derrick Henry to collect 182 yards on
- At Baltimore (1/11), started at left tackle and was a part of an offensive line that blocked for Derrick Henry to collect a franchise postseason record 195 rushing yards.

2018 (15/15): Named to his third consecutive Pro Bowl. Selected to the PFWA's All-AFC team. Started 15 games at left tackle. Was inactive for one contest against Houston (9/16/18).

- At Miami (9/9), started at left tackle and was a member of an offensive front that did not allow a sack on 38 pass attempts. Left the game in the third quarter with an injury.
- At Jacksonville (9/23), started at left tackle and was a part of an offensive front that opened holes for Titans' rushers to gain 150 yards on the ground.
- · Against Philadelphia (9/30), started at left tackle and was a part of an offensive line that helped amass 397 total yards.
- At Buffalo (10/7), started at left tackle but left the game early in the second quarter with an injury.
- At Los Angeles Chargers in London (10/21), started at left tackle and helped block for Titans' ball carriers to gain 164 yards on the ground.
- At Dallas (11/5), started at left tackle and helped the Titans' offense accumulate 340 total yards.
- Against New England (11/11), started at left tackle and was a part of an offensive front that opened holes for Titans' rushers to gain 150 yards on the ground.
- Against Jacksonville (12/6), started at left tackle and helped open holes for Titans' ball carriers to gain 264 yards on the ground, including a franchise-best 238 rushing yards by Derrick Henry. Part of an offensive front that allowed just one sack for zero yards on 24 pass attempts.
- At N.Y. Giants (12/16), started at left tackle and helped block for Titans' rushers to amass 215 yards, including a 170-yard performance by Derrick Henry.
- Against Indianapolis (12/30), started at left tackle and was a member of an offensive front that did not allow a sack on 29 pass attempts.

2017 (16/16, 2/2): Named to his second consecutive Pro Bowl. Started all 16 games and both postseason contests at left tackle.

- · Against Oakland (9/10), was a part of an offensive line that helped produce 350 total yards and allow just one sack on 41 pass attempts.
- At Jacksonville (9/17), opened holes for a rushing attack that amassed 179 yards on 36 carries (5.0 avg.). Member of a unit that allowed just one sack on 27 pass attempts.
- Against Seattle (9/24), helped block for Titans' ball carriers to collect 195 rushing yards on 35 carries (5.6 avg.). Member of an offensive front that did not allow a sack on 32 pass attempts.
- Against Indianapolis (10/16), was a member of an offensive front that helped produce 473 total yards and allow just one sack for one yard on 32 pass attempts.
- Against Baltimore (11/5), started at left tackle in his 50th career game.
- Against Cincinnati (11/12), helped open holes for Titans' rushers to gain 180 vards on the ground.
- Against Houston (12/3), helped open holes for Titans' ball carriers to gain 198 yards on 25 carries with two scores on the ground.
- At San Francisco (12/17), was a part of an offensive front that allowed just one sack on 33 pass attempts.
- Against Los Angeles Rams (12/24), was a member of an offensive line that allowed just one sack on 39 pass attempts.
- At Kansas City (1/6), started at left tackle in his first career postseason game and helped open holes for Titans' ball carriers to gain 202 rushing

2016 (16/16): Named to the Pro Bowl. Started all 16 games at left tackle for the first time in his career and was a part of an offensive front that blocked for the NFL's third-ranked rushing attack which averaged 136.7 rush yards per game.

- At Detroit (9/18), blocked for an offense that amassed 363 total yards in a 16-15 comeback win.
- Against Oakland (9/25), was a part of an offensive line that helped produce 393 total yards and allow just one sack on 33 pass attempts.
- At Miami (10/9), was a member of an offensive front that opened holes for Titans' rushers to gain 235 yards on the ground and did not allow a sack on 29 pass attempts.
- Against Cleveland (10/16), blocked for an offense that compiled a seasonhigh 407 total yards, including 137 rushing yards.
- Against Indianapolis (10/23), started at left tackle. Gave the Titans a 6-0 lead with his first career reception, a 10-yard touchdown, on a tackle eligible play with 9:14 left to play in the first quarter.
- Against Jacksonville (10/27), opened holes for Titans' ball carriers to accumulate 214 yards on the ground. Was a part of an offensive front that did not allow a sack in 23 pass attempts.
- At San Diego (11/6), was a part of an offensive line that did not allow a sack on 43 pass attempts.
- Against Green Bay (11/13), started at left tackle but was disqualified early in the first quarter for contacting an official.
- At Indianapolis (11/20), started at left tackle but left the game late in the fourth quarter with an injury.
- At Chicago (11/27), was a member of an offensive front that did not allow a sack on 23 pass attempts. Blocked for Titans' ball carriers to gain 149 yards on the ground.
- Against Denver (12/11), was a part of an offensive line that opened holes for Titans' rushers to amass 180 rushing yards on 42 carries in a 13-10 victory over the Broncos.
- At Kansas City (12/18), helped pave the way for Titans' ball carriers to gain 148 yards on the ground. Member of an offensive front that allowed just one sack for zero yards on 33 pass attempts.

2015 (15/15): Started 15 games at left tackle. Was inactive for the regular season finale

- At Tampa Bay (9/13), started at left tackle and was a member of an offensive front that opened holes for Titans rushers to gain 124 yards on the around.
- At Cleveland (9/20), started at left tackle and helped block for Titans ball carriers to amass 166 rushing yards on 30 carries.
- · Against Indianapolis (9/27), started at left tackle and helped protect Marcus Mariota, allowing him to pass for 367 yards.
- At New Orleans (11/8), started at left tackle and was a member of an offensive line that did not allow a sack on 39 pass attempts and allowed Marcus Mariota to throw for 371 yards and four touchdowns.
- Against Jacksonville (12/6), started at left tackle and helped block for a Titans' offense that amassed 467 total yards.

2014 (11/6): Named to the Pro Football Writers of America All-Rookie team. Appeared in 11 games with six starts at left tackle during his rookie campaign. Was inactive for the final five games because of injury. Made his NFL debut at Kansas City (9/7/14). Made his first career NFL start at left tackle against Jacksonville (10/12/14).

- At Kansas City (9/7), made his NFL debut as a reserve on special teams. Lined up at left tackle late in the fourth quarter.
- Against Jacksonville (10/12), made his first career NFL start at left tackle.
- Against Pittsburgh (11/17), started at left tackle and was a part of an offensive front that did not allow a sack on 24 pass attempts.
- At Philadelphia (11/23), started at left tackle and left the game midway through the fourth quarter with an injury.

COLLEGE:

- In four seasons at Michigan, Lewan appeared in 50 games with 48 starts at left tackle. He started the final 41 games of his career.
- · As a senior (2013), started all 13 games at left tackle for the third consecutive season. Named first-team All-American by Sporting News, second-team All-American by Walter Camp, Associated Press, CBSSports. com and Sl.com. Won the Hugh R. Rader Memorial Award for U-M's top offensive lineman and named Big Ten Rimington-Pace Offensive Lineman of the Year for second consecutive season. Added first-team All-Big Ten

(coaches and media), Sporting News All-Big Ten, Athlon Sports All-Big Ten honors.

- As a junior (2012), started all 13 games at left tackle. Named first-team All-American by Walter Camp, *Associated Press, ESPN.com* and *Sl.com*. Added Big Ten Rimington-Pace Offensive Lineman of the Year, first-team All-Big Ten (coaches and media), second-team *CBSSports.com* All-American, second-team Phil Steele Postseason All-American, first-team Phil Steele Postseason All-Big Ten, Hugh R. Rader Memorial Award. Against Massachusetts (9/15), scored a touchdown on a fumble recovery to become the first Michigan offensive lineman since 1948 (Bob Erben) to score a touchdown.
- As a sophomore (2011), started all 13 games at left tackle and helped the Wolverines to a Sugar Bowl title. Named second-team All-Big Ten by the league's coaches and honorable mention from the media.
- As a redshirt freshman (2010), appeared in 11 games and started nine contests at left tackle. Named second-team Freshman All-American by CollegeFootballNews.com.
- Graduated in December 2013 with a degree in general studies.

PERSONAL

- · Married to Taylin, the couple has two daughters, Wynne and Willow.
- Attended Chaparral (Scottsdale, Ariz.) High School for his senior year (2009) after spending three years at Cactus Shadows (Phoenix, Ariz.) High School. Played offensive line for the first time as a senior after previously lining up on the defensive line.
- As a senior, started every game and helped lead his team to the 2008 Class 4A-I State Championship Game.
- Senior honors included SuperPrep All-American; Under Armour All-American game participant; Frank Kush Award as the state of Arizona's top interior offensive lineman; *Arizona Republic* and *East Valley Tribune* first-team All-State; and *Desert Sky* first-team All-Region.
- Totaled 96 tackles and seven sacks as a defensive lineman, including 46 tackles and two sacks as a junior.
- List of favorites: (movies) "Animal House," "Wedding Crashers"; (TV show) "Scrubs"; (actor) Vince Vaughn; (music artist) Eric Church; (school subjects) history; (car) Ford; (favorite athlete as a child) John Elway; (video game) Super Smash Bros.; and (food) "Anything chicken."
- Follow Lewan on Twitter at @TaylorLewan77.
- Follow Lewan on Instagram at @taylorlewan.
- Born Taylor Curtis Lewan on July 22, 1991 in Loomis, Calif.

TAYLOR LEWAN'S NFL STATISTICS

REGU	LAR SEASON			
Year	Team	GP	GS	
2014	Tennessee	11	6	
2015	Tennessee	15	15	
2016	Tennessee	16	16	
2017	Tennessee	16	16	
2018	Tennessee	15	15	
2019	Tennessee	12	12	
2020	Tennessee	5	5	
2021	Tennessee	11	11	
NFL T	otals	101	96	

PLAYOFFS

Year	Team	GP	GS	
2017	Tennessee	2	2	
2019	Tennessee	3	3	
NFI T	otals	5	5	

Starts Breakdown:

2014 - LT 6; 2015 - LT 15; 2016 - LT 16; 2017 - LT 16 (Playoffs - LT 2); 2018 - LT 15; 2019 - LT 12 (Playoffs - LT 3); 2020 - LT 5; 2021 - LT 11

Additional Career Statistics

Misc. Tackles - 2 (2015), 3 (2016), 1 (2018), 1 (2019) Fumble Recovery - 1 (2021)

Receptions - 10-yard touchdown vs. Indianapolis (10/23/16)



51 LONG JR.

LINEBACKER • 5'11" • 227 LBS • COLLEGE: WEST VIRGINIA

ACQUIRED: 6TH ROUND - 2019 • NFL EXPERIENCE (NFL/TITANS): 3/3

HOMETOWN: CINCINNATI, OHIO

GAMES PLAYED/GAMES STARTED: 36/13 (PLAYOFFS: 4/2)

PRO: The Titans selected David Long Jr. in the sixth round of the 2019 NFL Draft. The 5-foot-11-inch, 227-pound defender possesses tremendous speed for the position, displays grit and toughness, and has a knack for finding the ball carrier. He started five games in his second season with the Titans in 2020 and totaled 50 tackles, one quarterback pressure, two tackles for loss and two passes defensed. At West Virginia, he was a three-year starter and amassed 252 career tackles, 14 sacks and 40 tackles for loss. The 2018 Big 12 Defensive Player of the Year led the Mountaineers in tackles during his final collegiate campaign.

CAREER HIGHLIGHTS:

- In 2020, Long appeared in 14 games with a career-high five starts and tallied career-bests in tackles (50), quarterback pressures (one), tackles for loss (two), passes defensed (two) and special teams tackles (four).
- As a rookie in 2019, Long appeared in 14 games during the regular season. He also played in all three playoff contests with one start.

TITANS TIDBITS:

- David's father, David Sr., is a former professional boxer who went 12-5-2 as a heavyweight. He once fought future world champ Deontay Wilder.
- During the offseason, Long still uses on-the-bell, three-minute-round boxing training to focus on his mental awareness. In 2018, Long Jr. went into the ring with headgear against his old man for the first time. They went for three 90-second rounds. "He busted up my lip, but it was fun," Long Jr. says. "He was really iffy that I knew how to throw my hands for real. It was just jabs, but it's grown-man strength."
- Long was a high school teammate of safety Mike Edwards, who was drafted by the Tampa Bay Buccaneers in the third round of the 2019 NFL Draft.
- When Long was seven years old, he was on the back of a bike being pedaled by his older brother when he was hit by a car driven by someone who was not paying attention. He was treated at the hospital with head and arm injuries.

CAREER TRANSACTIONS:

 The Cincinnati, Ohio, native was selected by the Titans in the sixth round (188th overall) of the 2019 NFL Draft.

SEASON RECAPS:

2021 (8/8): Ranks second on the team with 66 tackles. Has led or tied for the team lead in tackles five times in 2021 (vs. IND, at JAX, vs. BUF, vs. KC, at IND). Has led or tied for the team lead in passes defensed twice in 2021 (vs. KC, at LAR). Registered his first career interception at L.A. Rams (11/7/21).

- Against Arizona (9/12), was inactive.
- At Seattle (9/19), started at linebacker and posted six tackles, including a stop for loss. Teamed with Teair Tart to stonewall Chris Carson for a one-yard loss on a rush off right tackle in the third quarter.
- Against Indianapolis (9/26), started at linebacker and tied for the team lead with eight tackles, including a stop for loss and two quarterback pressures. Stuffed Ashton Dulin for a seven-yard loss on a jet sweep in the second quarter.
- At N.Y. Jets (10/3), started at linebacker and notched three tackles.
- At Jacksonville (10/10), started at linebacker and led the team with 12 tackles, including a stop for loss. Stuffed James Robinson for no gain on a rush up the middle on the Jaguars first play from scrimmage. Dropped Robinson for a two-yard loss on a short pass in the opening quarter.
- Against Buffalo (10/18), started at linebacker and led the team with a

career-high 14 tackles. Combined with Rashaan Evans to stuff Josh Allen for no gain on a goalline sneak late in the third quarter.

- Against Kansas City (10/24), started at linebacker and tied for the team lead with eight tackles while notching a team-high two passes defensed.
 Stuffed Darrel Williams for a one-yard loss on a rush off left guard late in the first quarter. Deflected a Patrick Mahomes pass that was then intercepted by Rashaan Evans in the second quarter.
- At Indianapolis (10/31), started at linebacker and led the team with nine tackles, to go along with two quarterback pressures and a pass defensed. Teamed with Eli Ankou to stuff Jonathan Taylor for no gain on a rush up the middle in the first quarter. Defended a pass intended for T.Y. Hilton in the fourth quarter.
- At L.A. Rams (11/7), started at lineacker and tallied six tackles, his first career interception, another pass defensed and two quarterback pressures.
 Collected his first career interception after Matthew Stafford was pressured by Jeffery Simmons in the end zone, returning the pick six yards to the Rams' two-yard line in the second quarter. Tipped a pass intended for Tyler Higbee in the fourth quarter.
- Against New Orleans (11/14), was inactive.
- Against Houston (11/21), was inactive.
- At New England (11/28), was inactive.
- Against Jacksonville (12/12), was inactive.
- At Pittsburgh (12/19), was inactive.

2020 (14/5, 1/1): Played in 14 games with five starts at linebacker and registered 50 tackles, a quarterback pressure, two stops for loss and two passes defensed. Notched four special teams stops and a forced fumble on coverage units. Was inactive for one contest and missed another contest while on the reserve/COVID-19 list. Started the postseason contest and posted five tackles and a quarterback pressure. Led or tied for the team lead in tackles three times in 2020 (vs. DET, at GB, at HOU). Tied for the team lead in special teams tackles once in 2020 (vs. IND). Made his first career NFL start against Cleveland (12/6/20).

- At Denver (9/14), played as a reserve at linebacker and collected three tackles, including a stop for loss. Stopped Melvin Gordon III for a two-yard loss on a rush off left end in the third quarter.
- Against Buffalo (10/13), saw action as a reserve at linebacker and tallied two tackles. Posted two special teams stops and a forced fumble on coverage units. Forced an Andre Roberts fumble on a kickoff return that was recovered by Kareem Orr late in the fourth quarter.
- Against Indianapolis (11/12), saw action as a reserve at linebacker and collected two tackles. Registered a special teams stop on coverage units.
- At Baltimore (11/22), missed the game while on reserve/COVID-19.
- At Indianapolis (11/29), returned to the lineup as a reserve at linebacker and recorded three tackles, a quarterback pressure and a pass defensed. Broke up a pass intended for Trey Burton in the fourth quarter.
- Against Cleveland (12/6), made his first career regular season start at linebacker and tallied six tackles. Combined with Jeffery Simmons to stuff Nick Chubb for no gain on a rush off left guard in the first quarter. Teamed with Tuzar Skipper to stop Kareem Hunt for no gain on a rush off right tackle in the final stanza.
- At Jacksonville (12/13), started at linebacker and notched five tackles. Teamed with Larrell Murchison to stuff Devine Ozigbo for a two-yard loss on a short pass late in the fourth quarter.
- Against Detroit (12/20), started at linebacker and led the team with a career-high 12 tackles and a pass defensed. Teamed with Kevin Byard to stuff Adrian Peterson for a one-yard loss on a rush off left guard in the first quarter. Broke up a deep pass intended for Hunter Bryant in the third quarter.

- At Green Bay (12/27), started at linebacker and tied for the team lead with nine tackles, including a stop for loss. Set the edge and stuffed AJ Dillon for a three-yard loss on a rush off right end in the third quarter.
- At Houston (1/3), started at linebacker and led the team with eight tackles in the Titans' division-clinching victory. Combined with DaQuan Jones to stuff David Johnson for no gain on a short pass in the third stanza.
- Against Baltimore (1/10), started at linebacker and posted five tackles and a quarterback pressure. Teamed with Harold Landry III to stop J.K. Dobbins for no gain on a rush off left tackle early in the second quarter.
- **2019** (14/0, 3/1): Played in 14 games as a reserve during his rookie campaign and notched 15 tackles, two stops for loss, a pass defensed, a forced fumble and two special teams tackles. Was inactive for two games. Saw action in all three postseason contests with a start at linebacker and collected 16 tackles, two stops for loss and a special teams tackle. Tied for the team lead in passes defensed once (at HOU). Tied for the team lead in special teams tackles twice (vs. TB, at OAK). Appeared in his first career NFL contest against Indianapolis (9/15/19).
- Against Indianapolis (9/15), made his NFL debut as a reserve on special teams.
- Against L.A. Chargers (10/20), saw action as a reserve at linebacker and posted a tackle for loss. Shot through the line and stonewalled Melvin Gordon for a four-yard loss on a screen pass late in the first quarter.
- Against Kansas City (11/10), played as a reserve at linebacker and registered 11 tackles and a forced fumble. Forced a Damien Williams' fumble that was scooped up by Rashaan Evans and returned 53 yards for a touchdown in the second stanza.
- At Oakland (12/8), saw action as a reserve at linebacker and amassed two tackles, including a stop for loss. Tied for the team lead with a special teams tackle on coverage units. Stonewalled DeAndré Washington for a six-yard loss on a short pass in the fourth quarter.
- At Houston (12/29), played as a reserve on special teams and at linebacker late in the game. Recorded a tackle and a pass defensed on defense. Broke up a pass intended for Jordan Akins late in the fourth quarter.
- At New England (1/4), made his postseason debut as a reserve at linebacker and posted five tackles.
- At Baltimore (1/11), made his first career start at linebacker and recorded eight tackles. Stuffed Gus Edwards for no gain on a rush off right guard in the first quarter. Halted a Ravens' drive by stonewalling Lamar Jackson for no gain on a fourth-and-one rush off right guard on the first play of the second quarter.
- At Kansas City (1/19), played as a reserve at linebacker and registered three tackles, including two stops for loss. Notched a special teams tackle on coverage units. Stuffed Damien Williams for two-yard losses on backto-back rushing plays in the fourth quarter.

COLLEGE:

• During a three-year career at West Virginia, played in 34 games with 31 starts and totaled 252 tackles, 14 sacks and 40 career tackles for loss which tied for third place on West Virginia's all-time list. In his final campaign in

- 2018, tied for the single-season program record with 19 tackles for loss.
- As a junior (2018), started all 12 games at Will linebacker and named Big 12 Defensive Player of the Year by the coaches and the Associated Press. Garnered second-team All-America honors by the Associated Press and first-team All-Big 12 first-team accolades by the Associated Press. Led the team with 111 tackles, eight sacks and 19 tackles for loss. Finished with 10 or more tackles in six games.
- As a sophomore (2017), started nine games at Will linebacker after missing the first four games after sustaining preseason knee injury. Was the team's third-leading tackler with 76 stops, including four sacks, a teambest 16.5 tackles for loss, four passes defensed and a fumble recovery.
 Selected All-Big 12 Conference first team by ESPN, All-Big 12 Conference second team by Athlon Sports and All-Big 12 Conference honorable mention by the Coaches. Also named WVU Defensive Player of the Year.
- As a redshirt freshman (2016), played in 13 games with 10 starts and notched 65 tackles, two sacks, 4.5 tackles for loss and a forced fumble.
- As a freshman (2015), redshirted.
- Graduated in December 2018 with a multidisciplinary studies degree from West Virginia.

- Attended Winton Woods (Cincinnati, Ohio) High School and finished his career with 283 career tackles, six sacks and six interceptions.
- Selected Associated Press All-Ohio Division II honorable mention and Associated Press Southwest All-District First Team Division II linebacker.
- As a senior, tallied 110 tackles, 16 tackles for loss and three sacks.
- As a junior, totaled 88 tackles, one interception and one fumble recovery.
- As a sophomore, registered 81 tackles, a sack, two fumble recoveries and an interception.
- List of favorites: (TV show) "All American"; (movies) "Remember the Titans"; (musician) Lil Wayne; (meal) pasta; (dessert) lemon cake; (childhood sports team) LeBron James' teams Cavaliers and Heat; and (hidden talent) Beatboxing.
- Follow Long on Twitter at @David_Long.
- Follow Long on Instagram at @davidlongir___
- Born David Lamont Long Jr. on Oct. 12, 1996 in Cincinnati, Ohio.

	DAVID LONG JR.'S GA P Tennessee Titans														ME	:	BY-	G/	N	ΙE																	
2019 Ten	nessee '	Titans	3																Nov 29	@ Ind	W	D	3	2	1	0.0	0.0	1	0	0	0	0	1	0	0	0	0
Date	Opp	W/L	P/S	Tot S	Solo A	Asst	Sk	- Yds	QBP	TFL	Int-	/ds -	TD F	ו סי	FF F	R - Y	ds s	SpT	Dec 6	Cle	L	Ś	6	3	3	0.0	0.0	0	0	0	0	0	0	0	0	0	0
Sept 8	@ Cle	W	IA															-	Dec 13	@ Jax	W	S	5	2	3	0.0	0.0	0	0	0	0	0	0	0	0	0	0
Sept 15	Ind	L	р	0	0	0	0.0	0.0	0	0	0	0	0	0	0	0	0	0	Dec 20	Det	W	S	12	6	6	0.0	0.0	0	0	0	0	0	1	0	0	0	0
Sept 19	@ Jax	L	p	0	0	0	0.0	0.0	0	0	0	0	0	0	0	0	0	0	Dec 27	@ GB	L	S	9	8	1	0.0	0.0	0	1	0	0	0	0	0	0	0	0
Sept 29	@ Atl	W	ΙÀ																Jan 3	@ Hou	W	S	8	3	5	0.0	0.0	0	0	0	0	0	0	0	0	0	0
Oct 6	Buf	L	р	0	0	0	0.0	0.0	0	0	0	0	0	0	0	0	0	0	Totals			14/5	50	28	22	0.0	0.0	1	2	0	0	0	2	0	0	0	4
Oct 13	@ Den	L	p	0	0	0	0.0	0.0	0	0	0	0	0	0	0	0	0	0	Playoffs	;							•••	-	_	-		•	_	-	-	•	-
Oct 20	LAC	W	p	1	1	0	0.0	0.0	0	1	0	0	0	0	0	0	0	0	Jan 10	Bal	L	S	5	4	1	0.0	0.0	1	0	0	0	0	0	0	0	0	0
Oct 27	TB	W	p	0	0	0	0.0	0.0	0	0	0	0	0	0	0	0	0	1	Totals		0-1		5	4	1	0.0	0.0	1	0	0	0	0	0		0	0	0
Nov 3	@ Car	L	p	0	0	0	0.0	0.0	0	0	0	0	0	0	0	0	0	0	10																		
Nov 10	KC	W	p	11	5	6	0.0	0.0	0	0	0	0	0	0	1	0	0	0	2021 Te	nnessee	Titan	s															
Nov 24	Jax	W	p	0	0	0	0.0	0.0	0	0	0	0	0	0	0	0	0	0	Date	QqQ		P/S	Tot S	Solo	Asst	Sk	- Yds	QBP	TFL	Int-	Yds	-TD	PD	FF F	-R - Y	ds S	Τα
Dec 1	@ Ind	W	p	0	0	0	0.0	0.0	0	0	0	0	0	0	0	0	0	0	Sept 12	- 1-1-	L	IA				-											
Dec 8	@ Oak	W	p	2	1	1	0.0	0.0	0	1	0	0	0	0	0	0	0	1		@ Sea	W	S	6	2	4	0.0	0.0	0	1	0	0	0	0	0	0	0	0
Dec 15	Hou	L	p	0	0	0	0.0	0.0	0	0	0	0	0	0	0	0	0	0	Sept 26		W	S	8	5	3	0.0	0.0	2	1	0	0	0	0	0	0	0	0
Dec 22	NO	L	p	0	0	0	0.0	0.0	0	0	0	0	0	0	0	0	0	0	Oct 3	@ NYJ	L	S	3	2	1	0.0	0.0	0	0	0	0	0	0	0	0	0	0
Dec 29	@ Hou	W	p	1	1	0	0.0	0.0	0	0	0	0	0	1	0	0	0	0	Oct 10	@ Jax	W	S	12	10	2	0.0	0.0	0	1	0	0	0	0	0	0	0	0
Totals		9-7	14/0	15	8	7	0.0	0.0	0	2	0	0	0	1	1	0	0	2	Oct 18	Buf	W	S	14	9	5	0.0	0.0	0	0	0	0	0	0	0	0	0	0
Playoffs																			Oct 24	KC	W	S	8	6	2	0.0	0.0	0	1	0	0	0	2	0	0	0	0
Jan 4	@ NE	W	р	5	4	1	0.0	0.0	0	0	0	0	0	0	0	0	0	0	Oct 31	@ Ind	W	S	9	6	3	0.0	0.0	2	0	0	0	0	1	0	0	0	0
Jan 11	@ Bal	W	S	8	5	3	0.0	0.0	0	0	0	0	0	0	0	0	0	0	Nov 7	@ LAR	W	S	6	2	4	0.0	0.0	2	0	1	6	0	2	0	0	0	0
Jan 19	@ KC	L	р	3	2	1	0.0	0.0	0	2	0	0	0	0	0	0	0	1	Nov 14	NO	W	IA															
Totals		2-1	3/1	16	11	5	0.0	0.0	0	2	0	0	0	0	0	0	0	1	Nov 21	Hou	L	IA															
																			Nov 28	@ NE	L	IA															
2020 Ten	nessee '	Γitans	6																Dec 12	Jax	W	IA															
Date	Opp	W/L	P/S	Tot S	Solo A	Asst	Sk	- Yds	QBP	TFL	Int-	/ds -	TD F	ו סי	FF F	R - Y	ds :	SpT	Dec 19	@ Pit	L	IA															
Sept 14	@ Den	W	р	3	2	1	0.0	0.0	0	1	0	0	0	0	0	0	0	0	Dec 23	SF																	
Sept 20	Jax	W	p	0	0	0	0.0	0.0	0	0	0	0	0	0	0	0	0	0	Jan 2	Mia																	
Sept 27	@ Min	W	p	0	0	0	0.0	0.0	0	0	0	0	0	0	0	0	0	0	Jan 9	@ Hou																	
Oct 13	Buf	W	p	2	1	1	0.0	0.0	0	0	0	0	0	0	0	0	0	2	Totals		9-5	8/8	66	42	24	0.0	0.0	6	4	1	6	0	5	0	0	0	0
Oct 18	Hou	W	p	0	0	0	0.0	0.0	0	0	0	0	0	0	0	0	0	0																			
Oct 25	Pit	L	ΙÀ																																		
Nov 1	@ Cin	L	р	0	0	0	0.0	0.0	0	0	0	0	0	0	0	0	0	0																			
Nov 8	Chi	W	p	0	0	0	0.0	0.0	0	0	0	0	0	0	0	0	0	1																			
Nov 12	Ind	Ĺ	р	2	1	1	0.0	0.0	0	0	0	0	0	0	0	0	0	1																			
Nov 22	@ Bal		R/C							-		-	-		-	-	-																				
																			I																		

					DAV	ID L	ONG	JR.	'S N	FL S	TAT	ISTI	CS						
REGU	LAR SEASON	l		TAC	KLES						INT	ERCE	PTIO	NS		FUN	/IBLE	S	
Year	Team	GP	GS	Tot	Solo	Asst	Sk	Yds	QBP	TFL	No	Yds	Lg	TD	PD	FF	FR	Yds	SpT
2019	Tennessee	14	0	15	8	7	0.0	0.0	0	2	0	0	Ö	0	1	1	0	0	2
2020	Tennessee	14	5	50	28	22	0.0	0.0	1	2	0	0	0	0	2	0	0	0	4
2021	Tennessee	8	8	66	42	24	0.0	0.0	6	4	1	6	6	0	5	0	0	0	0
NFL T	otals	36	13	131	78	53	0.0	0.0	7	8	1	6	6	0	8	1	0	0	6
PLAY	OFFS			TAC	KLES						INT	ERCE	PTIO	NS		FUN	/IBLE	S	
Year	Team	GP	GS	Tot	Solo	Asst	Sk	Yds	QBP	TFL	No	Yds	Lg	TD	PD	FF	FR	Yds	SpT
2019	Tennessee	3	1	16	11	5	0.0	0.0	0	2	0	0	0	0	0	0	0	0	1
2020	Tennessee	1	1	5	4	1	0.0	0.0	1	0	0	0	0	0	0	0	0	0	0
NFL T	otals	4	2	21	15	6	0.0	0.0	1	2	0	0	0	0	0	0	0	0	1

Single-Game Highs

Tackles - 14 vs. Buffalo (10/18/21)

Tackle For Loss - 1 (Eight times, last vs. Kansas City 10/24/21)

Interceptions - 1 at L.A. Rams (11/7/21)

Quarterback Pressures - 2 (Three times, last at L.A. Rams 11/7/21)

Passes Defensed - 2 (Twice, last at L.A. Rams 11/7/21)

Forced Fumbles - 1 vs. Kansas City (11/10/19)

Special Teams Tackles - 2 vs. Buffalo (10/13/20)

Playoff Single-Game Highs

Tackles - 8 at Baltimore (1/11/20)

Tackle For Loss - 2 at Kansas City (1/19/20)

Special Teams Tackles - 1 at Kansas City (1/19/20)

Additional Statistics

Special Teams Forced Fumble - 1 (2020)



30 MABIN

CORNERBACK • 6'2" • 200 LBS • COLLEGE: IOWA

ACQUIRED: FREE AGENT - 2021 • NFL EXPERIENCE (NFL/TITANS): 5/1

HOMETOWN: FORT LAUDERDALE, FLA.

GAMES PLAYED/GAMES STARTED: 38/7 (PLAYOFFS: 0/0)

PRO: The Titans originally signed veteran cornerback Greg Mabin to the practice squad during Week 3 of the 2020 season to bring experience to the secondary. The University of Iowa product was brought back to the Titans' active roster in Week 7 of 2021 season for the same reason. The 6-foot-2-inch, 200-pounder originally signed with the Tampa Bay Buccaneers as a rookie free agent following the 2017 NFL Draft and has also spent time with the Buffalo Bills, San Francisco 49ers, Cincinnati Bengals, Jacksonville Jaguars and Arizona Cardinals. The Fort Lauderdale, Fla., native has appeaed in 34 games with five starts and totaled 34 tackles, six passes defensed, one forced fumble and one fumble recovery in his career.

CAREER HIGHLIGHTS:

 In 2018, appeared in a career-high 13 games and made his first career start for the San Francisco 49ers. Totaled a career-best 11 tackles, one forced fumble and one fumble recovery on the season.

TITANS TIDBITS:

- Mabin initially accepted a scholarship to Iowa to play wide receiver. After his freshman season, Kirk Ferentz called Mabin into his office to propose a position change to cornerback. "He said my skillset would probably transition better for cornerback rather than a receiver," Mabin said.
- Mabin's father, Dr. Wesley Mabin, played cornerback at Nebraska from 1968-71 and played on two national championship teams in 1970 and 1971.
- Mabin's cousin, Jordan Mabin, player cornerback at Northwestern (2008-11) and went on to spend time with the Baltimore Ravens, Cleveland Browns, Atlanta Falcons and San Diego Chargers from 2012-15.
- Mabin's cousin, Dorin Dickerson, played tight end in the NFL from 2010-15, spending time with the Houston Texans, New England Patriots, Buffalo Bills, Detroit Lions, Pittsburgh Steelers as well as the Titans (2014-15).

CAREER TRANSACTIONS:

- The Fort Lauderdale, Fla., native was signed by the Tampa Bay Buccaneers as an undrafted free agent on May 5, 2017.
- Waived by the Buccaneers on May 8, 2017.
- Signed by the Buffalo Bills on June 1, 2017.
- Waived by the Bills on Sept. 12, 2017.
- Signed by the Bills to the team's practice squad on Sept. 14, 2017.
- Signed by the Bills to their active roster from the practice squad on Oct. 7, 2017.
- Waived by the Bills on Oct. 16, 2017.
- Signed by the San Francisco 49ers to the team's practice squad on Oct. 18, 2017.
- Signed by the 49ers to their active roster from the practice squad on Nov.
- Waived by the 49ers on Oct. 30, 2018.
- Signed by the 49ers to the team's practice squad on Nov. 1, 2018.
- Signed by the 49ers to their active roster from the practice squad on Nov. 8, 2018.
- · Waived injured by the 49ers on Aug. 16, 2019.
- Signed by the Cincinnati Bengals to the team's practice squad on Sept. 24, 2019.
- Signed by the Bengals to their active roster from the practice squad on Sept. 25, 2019.
- Waived by the Bengals on Oct. 7, 2019.
- Signed by the Bengals to the team's practice squad on Oct. 9, 2019.
- Signed by the Bengals to their active roster from the practice squad on

Oct. 30, 2019.

- Waived by the Bengals on Sept. 5, 2020.
- Signed by the Titans to the team's practice squad on Sept. 21, 2020.
- Released by the Titans from their practice squad on Oct. 20, 2020.
- Signed by the Titans to the team's practice squad on Nov. 9, 2020.
- Signed by the Titans to their active roster from the team's practice squad on Nov. 21. 2020.
- Released by the Titans on Nov. 24, 2020.
- Claimed off waivers by the Jacksonville Jaguars on Nov. 25, 2020.
- Signed by the Titans as a free agent on May 6, 2021.
- Released by the Titans on Aug. 10, 2021.
- Signed by the Arizona Cardinals to their practice squad on Oct. 6, 2021.
- Signed by the Titans to their active roster from the Cardinals' practice squad on Oct. 20, 2021.

SEASON RECAPS:

2021 (4/2 - Tennessee): Has tied for the team lead in passes defensed once in 2021 (at PIT).

- Against Kansas City (10/24), started at cornerback in his Titans debut and collected three tackles.
- At Indianapolis (10/31), started at cornerback and posted five tackles.
- At L.A. Rams (11/7), was inactive.
- Against New Orleans (11/14), was inactive.
- Against Houston (11/21), was inactive.
- At New England (11/28), was inactive.
- Against Jacksonville (12/12), returned to the lineup as a reserve at cornerback and posted two tackles in the shutout victory.
- At Pittsburgh (12/19), played as a reserve at cornerback and notched a pass defensed. Ended the Steelers' opening drive by breaking up a deep ball intended for Chase Claypool down the right sideline in the first quarter.

2020 (0/0 - Tennessee; 5/4 - Jacksonville): Dressed in one game with the Titans but did not play. Acquired off waivers by the Jaguars on Nov. 25. Saw action in five games with four starts at cornerback for the Jaguars and collected 21 tackles and three passes defensed.

• Against Chicago (12/27), registered a career-high 10 tackles.

2019 (9/0 - Cincinnati): Saw action in nine games for Cincinnati and totaled one tackle and one pass defensed. Played in Weeks 4 and 9-16. Was inactive for one contest.

• At Cleveland (12/8), posted one tackle.

2018 (13/1 - San Francisco): Played in 13 games and made one start for San Francisco. Was inactive for two contests. Recorded 11 tackles, one pass defensed, one forced fumble and one fumble recovery.

- At Los Angeles Chargers (9/30), notched a career-best four tackles and forced one fumble, the first of his career.
- Against Chicago (12/23), posted his first career fumble recovery.

2017 (1/0 - Buffalo; 6/0 San Francisco): Appeared in seven games as a rookie, including one for Buffalo and six for San Francisco. Saw action in the last six of eight games of the season for the 49ers. Totaled one tackle and one pass defensed.

- At Cincinnati (10/8), made his NFL debut and had one pass defensed while with the Buffalo Bills.
- At Los Angeles Rams (12/31), tallied one tackle.

COLLEGE:

• Played in 36 games with 35 starts over five seasons (2012-16) at lowa.

Totaled 144 tackles, 2.5 tackles for loss, 19 passes defensed, three | • Attended Calvary Christian Academy (Fla), where caught 52 passes for interceptions, two forced fumbles and two fumble recoveries.

- As a senior (2016), started nine games and recorded 37 tackles, three passes defensed and one forced fumble. Earned honorable mention All-Big Ten recognition by the league's coaches. Awarded the defensive Coaches Appreciaion Award.
- As a junior (2015), started all 14 games and totaled 54 tackles, 0.5 tackle for loss, two interceptions, one forced fumble and ranked second on the team with eight passes defensed.
- As a sophomore (2014), played in all 13 games and made 12 starts. Amassed 53 tackles, 2.0 tackles for loss, one interception, five passes defensed and two fumble recoveries.
- As a redshirt freshman (2013), did not see game action.
- Redshirted in 2012.
- Majored in health and human physiology at Iowa.

- 877 yards and 15 touchdowns as a senior.
- Also lettered in basketball and track.
- Son of Dr. Wesley and Arlette Mabin.
- Follow Mabin on Twitter and Instagram @mrmaybach13.
- Born Gregory Mabin on June 25, 1994 in Fort Lauderdale, Fla.

| ## Composition of Composition Composition | | | |

 | |
 | |

 | | | | |

 |

 | Ŀ | 11, | 3
 | GAI | /IE-L | 5 Y | - G | ΑN | ΠE
 | | | | | | ļ., | | | | | | | |
|---|--|--|---
--
--
--
--|---|--|--
--
--
--
--|--|---|--
--
--
--
--
--
---|--------|---|--|--|--|---
--|----------------|---|---|--|-------|-----|-----|---|-------|---|---|-------
---|--------------|-----|
| | | | |

 | |
 | |

 | | | | |

 |

 | | |
 | Nov 10 | | | р | 0 | 0
 | 0 | 0.0 | 0.0 | 0 | 0 | 0 | 0 | 0 | 0 | 0 | 0 | 0 | 0 |
| | | | Tot S | iolo A

 | sst | Sk
 | - Yds | QBP

 | TFL | Int - | Yds - | TD I | PD I

 | F I

 | FR - Y | ds S | SpT
 | | | | | • | ٠
 | - | | | 0 | • | • | 0 | • | 0 | • | • | • | - |
| | | | |

 | |
 | |

 | | | | |

 |

 | | |
 | | | | | - | -
 | - | | | • | • | • | 0 | • | - | • | • | • | 0 |
| | | | |

 | |
 | |

 | | | | |

 |

 | | | | | | | | | | | | | |
 | | | | г | • |
 | | | | • | • | • | 0 | 0 | - | 0 | • | • | 0 |
| _ | | | 0 | ٥

 | ۸ | 0.0
 | 0.0 | 0

 | ٥ | 0 | ۸ | ٥ | 4

 | ٥

 | ^ | ٨ | 0
 | | | | | | | | | | | | | |
 | ٠ | | | - | - | • | 0 | 0 | • | 0 | • | • | 0 |
| @ UIII | L | þ | |

 | |
 | |

 | | | | |

 |

 | | | U
 | | | _ | | - | -
 | - | | | - | - | - | 0 | • | 0 | - | - | - | 0 |
| Dal | 1 | PS | JI | yneu

 | Dy Oc | ali i ia
 | 11015001 | .0 1116 16

 | aiiis | Jiaciic | c squ | iau u | 111 00

 | . 10

 | , 201 | 1 |
 | | | | | - | -
 | - | | | | | - | • | • | ١ | • | | | 0 |
| | | | |

 | |
 | |

 | | | | |

 |

 | | | | | | | | | | | | | |
 | | Cie | | _ | |
 | _ | | | | | _ | | | | _ | • | • | 1 |
| - | | | 0 | ٥

 | ٥ | 0.0
 | 0.0 | 0

 | 0 | 0 | 0 | 0 | 0

 | 0

 | 0 | ٥ | 0
 | TOTALS | | 2-11 | 9/0 | 1 | 1
 | U | 0.0 | 0.0 | U | U | U | U | U | 1 | U | U | U | |
| | | F | - | -

 | - |
 | | -

 | - | - | - | - | -

 | -

 | - | - | -
 | 2020 To | nnoccoo | Titan | | |
 | | | | | | | | | | | | | |
| | | r | - |

 | |
 | | •

 | • | 0 | 0 | • | -

 | -

 | 0 | |
 | | | | | Tot 9 | Solo /
 | leet | Sk | - Yds | ORP | TFI | Int - | 2hY | .TD ! | ז חפ | EE E' | R . Vo | le S | 'nT |
| | | D | |

 | 0 |
 | | -

 | | 0 | 0 | - |

 | -

 | 0 | | 0
 | | | | | 101 | , OIO 7
 | 1001 | OK | ius | QDI | | IIIC | Tus | וטו | | | | <i>1</i> 5 0 | þ. |
| @ Hou | | D | 0 | 0

 | 0 | 0.0
 | 0.0 | 0

 | 0 | 0 | 0 | 0 | 0

 | 0

 | 0 | 0 | 0
 | | e Dui | | | 0 | 0
 | 0 | 0.0 | 0.0 | 0 | 0 | 0 | 0 | 0 | 0 | 0 | 0 | 0 | 0 |
| Ten | W | ΙÁ | - |

 | - |
 | |

 | - | | | - | -

 |

 | - | - | -
 | | | . • | 0,0 | • | •
 | • | | | • | • | ٠ | • | ٠ | • | • | - | • | • |
| Jax | W | IA | |

 | |
 | |

 | | | | |

 |

 | | | | | | | | | | | | | |
 | 2020 Ja | cksonvill | e Jaq | uars | |
 | | | | | | | | | | | | | |
| @ LAR | W | р | 1 | 0

 | 1 | 0.0
 | 0.0 | 0

 | 0 | 0 | 0 | 0 | 0

 | 0

 | 0 | 0 | 0
 | Date | Opp | | | Tot S | Solo A
 | Asst | Sk | - Yds | QBP | TFL | Int- | Yds - | TD F | PD F | FF FF | R - Yo | ds S | σT |
| | 8-6 | 7/0 | 1 | 0

 | 1 | 0.0
 | 0.0 | 0

 | 0 | 0 | 0 | 0 | 0

 | 0

 | 0 | 0 | 1
 | Dec 6 | @ Min | L | S | 3 | 3
 | 0 | 0.0 | 0.0 | 0 | 0 | 0 | 0 | 0 | 1 | 0 | 0 | 0 | 0 |
| | | | |

 | |
 | |

 | | | | |

 |

 | | |
 | Dec 13 | Ten | L | р | 3 | 2
 | 1 | 0.0 | 0.0 | 0 | 0 | 0 | 0 | 0 | 1 | 0 | 0 | 0 | 0 |
| | | | |

 | |
 | |

 | | | | |

 |

 | | |
 | Dec 20 | @ Bal | L | S | 2 | 2
 | 0 | 0.0 | 0.0 | 0 | 0 | 0 | 0 | 0 | 1 | 0 | 0 | 0 | 0 |
| | W/L | P/S | Tot S | iolo A

 | sst |
 | |

 | TFL | | Yds - | | PD I

 |

 | FR - Y | ds S | SpT
 | Dec 27 | Chi | L | S | 10 | 10
 | 0 | 0.0 | 0.0 | 0 | 0 | 0 | 0 | 0 | 0 | 0 | 0 | 0 | 0 |
| - | L | р | 0 | 0

 | 0 |
 | | -

 | 0 | | 0 | | 0

 | -

 | 0 | 0 | 0
 | Jan 3 | @ Ind | L | | 3 | 3
 | 0 | 0.0 | 0.0 | 0 | 0 | | 0 | 0 | | 0 | | 0 | 0 |
| | | | 0 | 0

 | 0 | 0.0
 | 0.0 | 0

 | 0 | 0 | 0 | 0 | 0

 | 0

 | 0 | 0 | 0
 | Totals | | 0-5 | 5/4 | 21 | 20
 | 1 | 0.0 | 0.0 | 0 | 0 | 0 | 0 | 0 | 3 | 0 | 0 | 0 | 0 |
| | | | |

 | |
 | |

 | | | | |

 |

 | | | | | | | | | | | | | |
 | | | | | |
 | | | | | | | | | | | | | |
| | | ۳ | |

 | 1 |
 | | •

 | • | • | 0 | - | 0

 | 1

 | 0 | • | -
 | | | | | | | | | | | | | |
 | | | | | | | | | | | | | |
| | _ | F | _ |

 | 1 |
 | | -

 | - | - | • | • | 1

 | -

 | • | - | -
 | | | | | | | | | | | | | |
 | | | | _ | | | | | | | | | |
| | | | |

 | |
 | | -

 | - | - | - | |

 | -

 | - | | -
 | | | | | • | •
 | - | | | - | - | - | • | - | - | - | - | • | 0 |
| | | | 1 | - 1

 | U | 0.0
 | 0.0 | U

 | U | U | U | U | U

 | U

 | U | U | U
 | | | | | 5 | 4
 | 1 | 0.0 | 0.0 | 0 | 0 | 0 | 0 | 0 | 0 | 0 | 0 | 0 | 0 |
| | | | |

 | |
 | |

 | | | | |

 |

 | | | | | | | | | | | | | |
 | | - | | | |
 | | | | | | | | | | | | | |
| | | | ٥ | Λ

 | Λ | ٥٥
 | 0.0 | ٥

 | ٥ | ٥ | ۸ | ٥ | ٥

 | Λ

 | Λ | ٨ | Λ
 | 1 | | | | | | | | | | | | |
 | | | | | | | | | | | | | |
| | | | |

 | - |
 | | -

 | - | • | ٥ | - | -

 | -

 | • | | | | | | | | | | | | |
 | | | | | |
 | | | | | | | | | | | | | |
| - | | | • | -

 | • |
 | | •

 | • | • | 0 | • | •

 | •

 | • | - |
 | | - | | | 2 | 2
 | ٨ | 0.0 | 0.0 | ٥ | ٥ | ۸ | ٥ | ٥ | Λ | ٥ | Λ | ٥ | 0 |
| | | D | 0 | 0

 | 0 |
 | 0.0 | 0

 | 0 | 0 | 0 | 0 | 0

 | 0

 | 0 | 0 | 1
 | | | | | _ | _
 | - | | | | | | - | - | | - | | - | 0 |
| | | I- | 0 | 0

 | 0 | 0.0
 | 0.0 | 0

 | 0 | 0 | 0 | 0 | 0

 | 0

 | 0 | 0 | 1
 | | | - | ۲ | J | U
 | U | 0.0 | 0.0 | J | U | U | U | U | | J | • | J | U |
| Chi | Ĺ | D | 0 | 0

 | 0 | 0.0
 | 0.0 | 0

 | 0 | 0 | 0 | 0 | 0

 | 0

 | 1 | 2 | 0
 | | | | | |
 | | | | | | | | | | | | | |
| @ LAR | | р | 1 | 1

 | 0 | 0.0
 | 0.0 | 0

 | 0 | 0 | 0 | 0 | 0

 | 0

 | 0 | 0 | 0
 | Jan 9 | | | | |
 | | | | | | | | | | | | | |
| | 4-12 | 13/1 | 11 | 9

 | 2 | 0.0
 | 0.0 | 0

 | 0 | 0 | 0 | 0 | 1

 | 1

 | 1 | 2 | 3
 | Totals | | 5-3 | 4/2 | 10 | 9
 | 1 | 0.0 | 0.0 | 0 | 0 | 0 | 0 | 0 | 1 | 0 | 0 | 0 | 0 |
| | | | |

 | |
 | |

 | | | | |

 |

 | | |
 | | | | | | •
 | | | ••• | | | • | • | • | - | • | - | • | - |
| cinnati B | enga | ıls | |

 | |
 | |

 | | | | |

 |

 | | | | | | | | | | | | | |
 | | | | | |
 | | | | | | | | | | | | | |
| Орр | W/L | P/S | Tot S | olo A

 | sst |
 | |

 | TFL | | Yds - | | PD I

 | F

 | FR - Y | 'ds S | SpT
 | | | | | |
 | | | | | | | | | | | | | |
| @ Pit | L | | 0 | 0

 | 0 | 0.0
 | 0.0 | 0

 | 0 | 0 | 0 | 0 | 0

 | 0

 | 0 | 0 | 0
 | | | | | | | | | | | | | |
 | | | | | | | | | | | | | |
| Ari | | | |

 | |
 | |

 | | | | |

 |

 | | | | | | | | | | | | | |
 | | | | | |
 | | | | | | | | | | | | | |
| | | | |

 | |
 | |

 | | | | |

 |

 | | | | | | | | | | | | | |
 | | | | | |
 | | | | | | | | | | | | | |
| Jax | | | |

 | |
 | |

 | | | | |

 |

 | | | | | | | | | | | | | |
 | | | | | |
 | | | | | | | | | | | | | |
| @ LAR | L | PS | |

 | |
 | |

 | | | | |

 |


 | | | | | | | | | | | | | |
 | l | | | | |
 | | | | | | | | | | | | | |
| | Opp @ Car Den @ Atl @ Cin Dal @ Phi Ari NYG Sea @ Chi @ Hou Ten Jax @ LAR Francis Opp Min Det @ KC @ LAC Ari @ GB LAR @ Ari Oak NYG © Sea Chi @ LAC Chi Rac Chi | Opp W/L @ Car L Den W @ Cin L Bal L @ Phi L Ari L NYG W @ Chi W @ Hou W Jax W 8-6 Francisco 45 Opm M L B Chi L L Ari L C L Ari L C L Ari L C B C L C L C L C L C L C B C L C B C B C B C B C B C B C | Opp W/L P/S © Car L PS © Atl W PS © Atl W PS © Atl W PS © Phi L PS © Phi L PS Ari L P Sea L P © Chi W P General W P Hou W P General L P Ari L P General L P | Opp W/L P/S Tot S © Car L PS Den W PS @ Atl W PS @ Cin L p 0 Si Dal L PS @ Phi L PS - Ari L P 0 SYG W P 0 @ Chi W P 0 @ Hou W P 0 @ Hou W P 0 @ LAR W P 1 B-6 70 1 1 Francisco 49ers Opp W/L P/S Tot 5 Q MI P/S Tot 5 0 Q M P 0 0 Q KC L IA 0 Q CB L P 0 Q CB L P 0 Q CB D </td <td>Opp W/L P/S Tot Solo A @ Car L PS @ Ctr L PS @ Ctr L PS @ Ctr p 0 0 Dal L PS @ Print L PS Ari L PS 0 0 NYG W P 0 0 @ Chi W P 0 0 @ Hou W P 0 0 @ Hou W P 0 0 @ Hou W P 0 0 @ LAR W P 0 0 @ LAR W P 0 0 Pop N/L P/S Tot Solo A 0 Q EAR W P 0 0 Q EAR P P/S Tot Solo A 0 Q EAR L P/S Tot Solo A</td> <td>Opp W/L P/S Tot Solo Asst @ Car L PS Den W PS @ Atl W PS @ Atl W PS @ Cin L P 0 0 0 Bal L PS Signed by St St @ Phi L PS Signed by St St Ari L PS 0 0 0 NYG W P 0 0 0 0 WO Chi W P 0<</td> <td>Opp W/L P/S Tot Solo Asst Sk @ Car L PS Den W PS @ Atl W PS @ Atl W PS @ Cin L P 0 0 0 0 Berlin L PS Signed by San Fra Fra Fra Fra Berlin Fra Berlin Fra Berlin Fra Berlin Berlin</td> <td>Opp W/L P/S Tot Solo Asst Sk - Yds @ Car L PS @ Atl W PS @ Cin L PS @ Cin L PS @ Cin L PS Bal L PS @ Phi L PS Ari L PS 0 0 0 0 0 Sea L P 0<td>Opp W/L P/S Tot Solo Asst Sk - Yds QBP @ Car L PS S S - Yds QBP @ Atl W PS Signed by San Francisco to the term Signed by San Francisco to the term Signed by San Francisco to the term Signed by San Francisco to the term Signed by San Francisco to the term Signed by San Francisco to the term Signed by San Francisco to the term Signed by San Francisco to the term Signed by San Francisco to the term Signed by San Francisco to the term Signed by San Francisco to the term Signed by San Francisco to the term Signed by San Francisco to the term Signed by San Francisco to the term Signed by San Francisco to
the term Signed by San Francisco to the term</td><td>Opp W/L P/S Tot Solo Asst Sk -Yds QBP TFL @ Car L PS @ Atl W PS @ Cin L PS @ Cin L PS B Cin L PS B PS San Francisco to the team's particular to the te</td><td>Opp W/L P/S Tot Solo Asst Sk - Yds QBP TFL Int-Year @ Car L PS S Sk - Yds QBP TFL Int-Year @ Cin L PS Signed by San Francisco to the team's practic Dal L PS Signed by San Francisco to the team's practic @ Phi L PS Signed by San Francisco to the team's practic @ Phi L PS Signed by San Francisco to the team's practic @ Phi L PS Signed by San Francisco to the team's practic @ Phi L PS Signed by San Francisco to the team's practic @ Phi L PS Signed by San Francisco to the team's practic @ Phi L PS Signed by San Francisco to the team's practic @ Phi L PS Signed by San Francisco to the team's practic @ Phi L PS Signed by San Francisco to the team's practic @ Phi L PS Signed by San San San San San San San San San San</td><td>Opp W/L P/S Tot Solo Asst Sk - Yds QBP TFL Int- Yds - QBP @ Car L PS PS</td><td>Opp W/L P/S Tot Solo Asst Sk - Yds QBP TFL Int- Yds - TD @ Car L PS @ Atl W PS @ Atl W PS @ Cin L p 0<td>Opp W/L P/S Tot Solo Asst Sk - Yds QBP TFL Int-Yds-TD PD I @ Car L PS @ Atl W PS @ Atl W PS @ Cin L P 0 0 0.0 0.0 0<td> Opp</td><td>Opp W/L P/S Tot Solo Asst Sk - Yds QBP TFL Int- Yds - TD PD FF PR - Yd @ Car L PS B H W PS B H W PS B H B B H B B H B B B H B</td><td>Ope W/L P/S Tot Solo Asst Sk - Yds QBP TFL Int- Yds - TD PD FF FR - Yds - S © Car L PS Den W PS @ Cin L PS Section Signed by San Francisco to the team's practice squad on Oct. 18, 2017 BC In L PS Signed by San Francisco to the team's practice squad on Oct. 18, 2017 BC Phi L PS Section Signed by San Francisco to the team's practice squad on Oct. 18, 2017 Ari L PS Section Signed by San Francisco to the team's practice squad on Oct. 18, 2017 Ari L PS Section Signed by San Francisco to the team's practice squad on Oct. 18, 2017 Ari L PS Section Signed by San Francisco to the team's practice squad on Oct. 18, 2017 Ari L PS O 0<</td><td>Opp W/L P/S Tot Solo Asst Sk - Yds QBP TFL Int-Yds -TD PD FF FR-Yds SpT © Car L PS W PS Beneal Beneal L PS Beneal Beneal L PS Beneal <</td><td> Opp W/L P/S Tot Solo Asst Sk - Yds QBP TFL Int- Yds - TD PD FF FR - Yds SpT Nov 17 Nov 24 Dec 1 Dec 8 QE M W PS Dec 9 Dec 18 Dec</td><td> Opp W/L P/S Tot Solo Asst Sk - Yds OBP TFL Int - Yds - TD PD FF FR - Yds SpT Nov 17 Q Oak Nov 17 Q Oak Nov 17 Q Oak Nov 17 Q Oak Nov 18 OBP /td><td> Opp W L P/S Tot Solo Asst Sk - Yds OBP TFL Int - Yds - TD PD FF FR - Yds SpT Nov 17 Opp Nov 17 Opp Nov 18 Opp Opp Opp Opp Opp Opp Opp Op</td><td> Opp W P S</td><td> Opp WIL P/S Tot Solo Asst Sk - Yds OBP TFL Int- Yds - TD PD FF FR - Yds SPT Nov 24 PTL L P O Den W PS OCID Nov 24 PTL L P O Den W PS OCID OCID</td><td> Opp WIL PIS Tot Solo Asst Sk - Yds QBP TFL Int - Yds - TD PD FF FR - Yds SpT Nov 24 Pit L P 0 0 0 0 0
 0 0 0 0</td><td>Opp WIL PIS Tot Solo Asst Sk Yds QBP TFL Int- Yds -TD PD FFR- Yds SpT Nov 17 © Osk L p 0</td><td> Opp</td><td> Opp</td><td> Opp</td><td> Opp Wil. P/S Tot Solo Asst Sk - Yds OBP TFL Int-Yds - TD PD FF FR-Yds SpT Nov - YF OR Nov - YF OR OR OR OR OR OR OR O</td><td> Opp</td><td> One One</td><td> One One</td><td> Opp</td><td> No. No.</td><td> Ope</td><td> Ope</td></td></td></td> | Opp W/L P/S Tot Solo A @ Car L PS @ Ctr L PS @ Ctr L PS @ Ctr p 0 0 Dal L PS @ Print L PS Ari L PS 0 0 NYG W P 0 0 @ Chi W P 0 0 @ Hou W P 0 0 @ Hou W P 0 0 @ Hou W P 0 0 @ LAR W P 0 0 @ LAR W P 0 0 Pop N/L P/S Tot Solo A 0 Q EAR W P 0 0 Q EAR P P/S Tot Solo A 0 Q EAR L P/S Tot Solo A | Opp W/L P/S Tot Solo Asst @ Car L PS Den W PS @ Atl W PS @ Atl W PS @ Cin L P 0 0 0 Bal L PS Signed by St St @ Phi L PS Signed by St St Ari L PS 0 0 0 NYG W P 0 0 0 0 WO Chi W P 0< | Opp W/L P/S Tot Solo Asst Sk @ Car L PS Den W PS @ Atl W PS @ Atl W PS @ Cin L P 0 0 0 0 Berlin L PS Signed by San Fra Fra Fra Fra Berlin Fra Berlin Fra Berlin Fra Berlin Berlin | Opp W/L P/S Tot Solo Asst Sk - Yds @ Car L PS @ Atl W PS @ Cin L PS @ Cin L PS @ Cin L PS Bal L PS @ Phi L PS Ari L PS 0 0 0 0 0 Sea L P 0 <td>Opp W/L P/S Tot Solo Asst Sk - Yds QBP @ Car L PS S S - Yds QBP @ Atl W PS Signed by San Francisco to the term</td> <td>Opp W/L P/S Tot Solo Asst Sk -Yds QBP TFL @ Car L PS @ Atl W PS @ Cin L PS @ Cin L PS B Cin L PS B PS San Francisco to the team's particular to the te</td> <td>Opp W/L P/S Tot Solo Asst Sk - Yds QBP TFL Int-Year @ Car L PS S Sk - Yds QBP TFL Int-Year @ Cin L PS Signed by San Francisco to the team's practic Dal L PS Signed by San Francisco to the team's practic @ Phi L PS Signed by San Francisco to the team's practic @ Phi L PS Signed by San Francisco to the team's practic @ Phi L PS Signed by San Francisco to the team's practic @ Phi L PS Signed by San Francisco to the team's practic @ Phi L PS Signed by San Francisco to the team's practic @ Phi L PS Signed by San Francisco to the team's practic @ Phi L PS Signed by San Francisco to the team's practic @ Phi L PS Signed by San Francisco to the team's practic @ Phi L PS Signed by San San San San San San San San San San</td> <td>Opp W/L P/S Tot Solo Asst Sk - Yds QBP TFL Int- Yds - QBP @ Car L PS PS</td> <td>Opp W/L P/S Tot Solo Asst Sk
- Yds QBP TFL Int- Yds - TD @ Car L PS @ Atl W PS @ Atl W PS @ Cin L p 0<td>Opp W/L P/S Tot Solo Asst Sk - Yds QBP TFL Int-Yds-TD PD I @ Car L PS @ Atl W PS @ Atl W PS @ Cin L P 0 0 0.0 0.0 0<td> Opp</td><td>Opp W/L P/S Tot Solo Asst Sk - Yds QBP TFL Int- Yds - TD PD FF PR - Yd @ Car L PS B H W PS B H W PS B H B B H B B H B B B H B</td><td>Ope W/L P/S Tot Solo Asst Sk - Yds QBP TFL Int- Yds - TD PD FF FR - Yds - S © Car L PS Den W PS @ Cin L PS Section Signed by San Francisco to the team's practice squad on Oct. 18, 2017 BC In L PS Signed by San Francisco to the team's practice squad on Oct. 18, 2017 BC Phi L PS Section Signed by San Francisco to the team's practice squad on Oct. 18, 2017 Ari L PS Section Signed by San Francisco to the team's practice squad on Oct. 18, 2017 Ari L PS Section Signed by San Francisco to the team's practice squad on Oct. 18, 2017 Ari L PS Section Signed by San Francisco to the team's practice squad on Oct. 18, 2017 Ari L PS O 0<</td><td>Opp W/L P/S Tot Solo Asst Sk - Yds QBP TFL Int-Yds -TD PD FF FR-Yds SpT © Car L PS W PS Beneal Beneal L PS Beneal Beneal L PS Beneal <</td><td> Opp W/L P/S Tot Solo Asst Sk - Yds QBP TFL Int- Yds - TD PD FF FR - Yds SpT Nov 17 Nov 24 Dec 1 Dec 8 QE M W PS Dec 9 Dec 18 Dec</td><td> Opp W/L P/S Tot Solo Asst Sk - Yds OBP TFL Int - Yds - TD PD FF FR - Yds SpT Nov 17 Q Oak Nov 17 Q Oak Nov 17 Q Oak Nov 17 Q Oak Nov 18 OBP /td><td> Opp W L P/S Tot Solo Asst Sk - Yds OBP TFL Int - Yds - TD PD FF FR - Yds SpT Nov 17 Opp Nov 17 Opp Nov 18 Opp Opp Opp Opp Opp Opp Opp Op</td><td> Opp W P S</td><td> Opp WIL P/S Tot Solo Asst Sk - Yds OBP TFL Int- Yds - TD PD FF FR - Yds SPT Nov 24 PTL L P O Den W PS OCID Nov 24 PTL L P O Den W PS OCID OCID</td><td> Opp WIL PIS Tot Solo Asst Sk - Yds QBP TFL Int - Yds - TD PD FF FR - Yds SpT Nov 24 Pit L P 0 0 0 0 0 0 0 0 0</td><td>Opp WIL PIS Tot Solo Asst Sk Yds QBP TFL Int- Yds -TD PD FFR- Yds SpT Nov 17 © Osk L p 0</td><td> Opp</td><td> Opp</td><td> Opp</td><td> Opp Wil. P/S Tot Solo Asst Sk - Yds OBP TFL Int-Yds - TD PD FF FR-Yds SpT Nov - YF OR Nov - YF OR OR OR OR OR OR OR O</td><td> Opp</td><td> One One</td><td> One One</td><td> Opp</td><td> No. No.</td><td> Ope</td><td> Ope</td></td></td> | Opp W/L P/S Tot Solo Asst Sk - Yds QBP @ Car L PS S S - Yds QBP @ Atl W PS Signed by San Francisco to the term | Opp W/L P/S Tot Solo Asst Sk -Yds QBP TFL @ Car L PS @ Atl W PS @ Cin L PS @ Cin L PS B Cin L PS B PS San Francisco to the team's particular to the team's
particular to the team's particular to the te | Opp W/L P/S Tot Solo Asst Sk - Yds QBP TFL Int-Year @ Car L PS S Sk - Yds QBP TFL Int-Year @ Cin L PS Signed by San Francisco to the team's practic Dal L PS Signed by San Francisco to the team's practic @ Phi L PS Signed by San Francisco to the team's practic @ Phi L PS Signed by San Francisco to the team's practic @ Phi L PS Signed by San Francisco to the team's practic @ Phi L PS Signed by San Francisco to the team's practic @ Phi L PS Signed by San Francisco to the team's practic @ Phi L PS Signed by San Francisco to the team's practic @ Phi L PS Signed by San Francisco to the team's practic @ Phi L PS Signed by San Francisco to the team's practic @ Phi L PS Signed by San San San San San San San San San San | Opp W/L P/S Tot Solo Asst Sk - Yds QBP TFL Int- Yds - QBP @ Car L PS PS | Opp W/L P/S Tot Solo Asst Sk - Yds QBP TFL Int- Yds - TD @ Car L PS @ Atl W PS @ Atl W PS @ Cin L p 0 <td>Opp W/L P/S Tot Solo Asst Sk - Yds QBP TFL Int-Yds-TD PD I @ Car L PS @ Atl W PS @ Atl W PS @ Cin L P 0 0 0.0 0.0 0<td> Opp</td><td>Opp W/L P/S Tot Solo Asst Sk - Yds QBP TFL Int- Yds - TD PD FF PR - Yd @ Car L PS B H W PS B H W PS B H B B H B B H B B B H B</td><td>Ope W/L P/S Tot Solo Asst Sk - Yds QBP TFL Int- Yds - TD PD FF FR - Yds - S © Car L PS Den W PS @ Cin L PS Section Signed by San Francisco to the team's practice squad on Oct. 18, 2017 BC In L PS Signed by San Francisco to the team's practice squad on Oct. 18, 2017 BC Phi L PS Section Signed by San Francisco to the team's practice squad on Oct. 18, 2017 Ari L PS Section Signed by San Francisco to the team's practice squad on Oct. 18, 2017 Ari L PS Section Signed by San Francisco to the team's practice squad on Oct. 18, 2017 Ari L PS Section Signed by San Francisco to the team's practice squad on Oct. 18, 2017 Ari L PS O 0<</td><td>Opp W/L P/S Tot Solo Asst Sk - Yds QBP TFL Int-Yds -TD PD FF FR-Yds SpT © Car L PS W PS Beneal Beneal L PS Beneal Beneal L PS Beneal <</td><td> Opp W/L P/S Tot Solo Asst Sk - Yds QBP TFL Int- Yds - TD PD FF FR - Yds SpT Nov 17 Nov 24 Dec 1 Dec 8 QE M W PS Dec 9 Dec 18 Dec</td><td> Opp W/L P/S Tot Solo Asst Sk - Yds OBP TFL Int - Yds - TD PD FF FR - Yds SpT Nov 17 Q Oak Nov 17 Q Oak Nov 17 Q Oak Nov 17 Q Oak Nov 18 OBP /td><td> Opp W L P/S Tot Solo Asst Sk - Yds OBP TFL Int - Yds - TD PD FF FR - Yds SpT Nov 17 Opp Nov 17 Opp Nov 18 Opp Opp Opp Opp Opp Opp Opp Op</td><td> Opp W P S</td><td> Opp WIL P/S Tot Solo Asst Sk - Yds OBP TFL Int- Yds - TD PD FF FR - Yds SPT Nov 24 PTL L P O Den W PS OCID Nov 24 PTL L P O Den W PS OCID OCID</td><td> Opp WIL PIS Tot Solo Asst Sk - Yds QBP TFL Int - Yds - TD PD FF FR - Yds SpT Nov 24 Pit L P 0 0 0 0 0 0 0 0 0</td><td>Opp WIL PIS Tot Solo Asst Sk Yds QBP TFL Int- Yds -TD PD FFR- Yds SpT Nov 17 © Osk L p 0</td><td> Opp</td><td> Opp</td><td> Opp</td><td> Opp Wil. P/S Tot Solo Asst Sk - Yds OBP TFL Int-Yds - TD PD FF FR-Yds SpT Nov - YF OR Nov - YF OR OR OR OR OR OR OR O</td><td> Opp</td><td> One One</td><td> One One</td><td> Opp</td><td> No. No.</td><td> Ope</td><td> Ope</td></td> | Opp W/L P/S Tot Solo Asst Sk - Yds QBP TFL Int-Yds-TD PD I @ Car L PS @ Atl W PS @ Atl W PS @ Cin L P 0 0 0.0 0.0 0
0 0 <td> Opp</td> <td>Opp W/L P/S Tot Solo Asst Sk - Yds QBP TFL Int- Yds - TD PD FF PR - Yd @ Car L PS B H W PS B H W PS B H B B H B B H B B B H B</td> <td>Ope W/L P/S Tot Solo Asst Sk - Yds QBP TFL Int- Yds - TD PD FF FR - Yds - S © Car L PS Den W PS @ Cin L PS Section Signed by San Francisco to the team's practice squad on Oct. 18, 2017 BC In L PS Signed by San Francisco to the team's practice squad on Oct. 18, 2017 BC Phi L PS Section Signed by San Francisco to the team's practice squad on Oct. 18, 2017 Ari L PS Section Signed by San Francisco to the team's practice squad on Oct. 18, 2017 Ari L PS Section Signed by San Francisco to the team's practice squad on Oct. 18, 2017 Ari L PS Section Signed by San Francisco to the team's practice squad on Oct. 18, 2017 Ari L PS O 0<</td> <td>Opp W/L P/S Tot Solo Asst Sk - Yds QBP TFL Int-Yds -TD PD FF FR-Yds SpT © Car L PS W PS Beneal Beneal L PS Beneal Beneal L PS Beneal <</td> <td> Opp W/L P/S Tot Solo Asst Sk - Yds QBP TFL Int- Yds - TD PD FF FR - Yds SpT Nov 17 Nov 24 Dec 1 Dec 8 QE M W PS Dec 9 Dec 18 Dec</td> <td> Opp W/L P/S Tot Solo Asst Sk - Yds OBP TFL Int - Yds - TD PD FF FR - Yds SpT Nov 17 Q Oak Nov 17 Q Oak Nov 17 Q Oak Nov 17 Q Oak Nov 18 OBP /td> <td> Opp W L P/S Tot Solo Asst Sk - Yds OBP TFL Int - Yds - TD PD FF FR - Yds SpT Nov 17 Opp Nov 17 Opp Nov 18 Opp Opp Opp Opp Opp Opp Opp Op</td> <td> Opp W P S</td> <td> Opp WIL P/S Tot Solo Asst Sk - Yds OBP TFL Int- Yds - TD PD FF FR - Yds SPT Nov 24 PTL L P O Den W PS OCID Nov 24 PTL L P O Den W PS OCID OCID</td> <td> Opp WIL PIS Tot Solo Asst Sk - Yds QBP TFL Int - Yds - TD PD FF FR - Yds SpT Nov 24 Pit L P 0 0 0 0 0 0 0 0 0</td> <td>Opp WIL PIS Tot Solo Asst Sk Yds QBP TFL Int- Yds -TD PD FFR- Yds SpT Nov 17 © Osk L p 0</td> <td> Opp</td> <td> Opp</td> <td> Opp</td> <td> Opp Wil. P/S Tot Solo Asst Sk - Yds OBP TFL Int-Yds - TD PD FF FR-Yds SpT Nov - YF OR Nov - YF OR OR OR OR OR OR OR O</td> <td> Opp</td> <td> One One</td> <td> One One</td> <td> Opp</td> <td> No. No.</td> <td> Ope</td> <td> Ope</td> | Opp | Opp W/L P/S Tot Solo Asst Sk - Yds QBP TFL Int- Yds - TD PD FF PR - Yd @ Car L PS B H W PS B H W PS B H B B H B B H B B B H B | Ope W/L P/S Tot Solo Asst Sk - Yds QBP TFL Int- Yds - TD PD FF FR - Yds - S © Car L PS Den W PS @ Cin L PS Section Signed by San Francisco to the team's practice squad on Oct. 18, 2017 BC In L PS Signed by San Francisco to the team's practice squad on Oct. 18, 2017 BC Phi L PS Section Signed by San Francisco to the team's practice squad on Oct. 18, 2017 Ari L PS Section Signed by San Francisco to the team's practice squad on Oct. 18, 2017 Ari L PS Section Signed by San Francisco to the team's practice squad on Oct. 18, 2017 Ari L PS Section Signed by San Francisco to the team's practice squad on Oct. 18, 2017 Ari L PS O 0< | Opp W/L P/S Tot Solo Asst Sk - Yds QBP TFL Int-Yds -TD PD FF FR-Yds SpT © Car L PS W PS Beneal Beneal L PS Beneal Beneal L PS Beneal < | Opp W/L P/S Tot Solo Asst Sk - Yds QBP TFL Int- Yds - TD PD FF FR - Yds SpT Nov 17 Nov 24 Dec 1 Dec 8 QE M W PS Dec 9 Dec 18 Dec | Opp W/L P/S Tot Solo Asst Sk - Yds OBP TFL Int - Yds - TD PD FF FR - Yds SpT Nov 17 Q Oak Nov 17 Q Oak Nov 17 Q Oak Nov 17 Q Oak Nov 18 OBP Opp W L P/S Tot Solo Asst Sk - Yds OBP TFL Int - Yds - TD PD FF FR - Yds SpT Nov 17 Opp Nov 17 Opp Nov 18 Opp Opp Opp Opp Opp Opp Opp Op | Opp W P S | Opp WIL P/S Tot Solo Asst Sk - Yds OBP TFL Int- Yds - TD PD FF FR - Yds SPT Nov 24 PTL L P O Den W PS OCID Nov 24 PTL L P O Den W PS OCID Opp WIL PIS Tot Solo Asst Sk - Yds QBP TFL Int - Yds - TD PD FF FR - Yds SpT Nov 24 Pit L P 0 0 0 0 0 0 0 0 0 | Opp WIL PIS Tot Solo Asst Sk Yds QBP TFL Int- Yds -TD PD FFR- Yds SpT Nov 17 © Osk L p 0
 0 0 | Opp | Opp | Opp | Opp Wil. P/S Tot Solo Asst Sk - Yds OBP TFL Int-Yds - TD PD FF FR-Yds SpT Nov - YF OR Nov - YF OR OR OR OR OR OR OR O | Opp | One One | One One | Opp | No. No. | Ope | Ope |

					GR	EG N	ЛАВ	IN'S	NF	L ST/	ATIS	TIC	5						
REGUI	LAR SEASON	l		TAC	KLES						INT	ERCE	PTIOI	NS		FUN	/IBLE	S	
Year	Team	GP	GS	Tot	Solo	Asst	Sk	Yds	QBP	TFL	No	Yds	Lg	TD	PD	FF	FR	Yds	SpT
2017	BUF/SF	7	0	1	1	0	0.0	0.0	0	0	0	0	Ō	0	1	0	0	0	1
2018	San Franciso	co 13	1	11	9	2	0.0	0.0	0	0	0	0	0	0	1	1	1	2	3
2019	Cincinnati	9	0	1	1	0	0.0	0.0	0	0	0	0	0	0	1	0	0	0	1
2020	TEN/JAX	5	4	21	20	1	0.0	0.0	0	0	0	0	0	0	3	0	0	0	0
2021	Tennessee	4	2	10	9	1	0.0	0.0	0	0	0	0	0	0	1	0	0	0	0
NFL To	otals	38	7	44	40	4	0.0	0.0	0	0	0	0	0	0	7	1	1	2	5

Single-Game Highs
Tackles - 10 vs. Chicago (12/27/20)
Passes Defensed - 1 (Seven times, last at Pittsburgh 12/19/21)
Forced Fumble - 1 at Los Angeles Chargers (9/30/18)

Fumble Recovery - 1 against Chicago (12/23/18)

Special Teams Tackles - 1 (Five times, last at Miami 12/22/19)



RACEY MCMATH

WIDE RECEIVER • 6'3" • 217 LBS • COLLEGE: LOUISIANA STATE ACQUIRED: 6TH ROUND - 2021 • NFL EXPERIENCE: ROOKIE

HOMETOWN: NEW ORLEANS, LA.

GAMES PLAYED/GAMES STARTED: 6/0 (PLAYOFFS: 0/0)

PRO: The Titans selected Racey McMath with the 205th overall pick in the sixth round of the 2021 NFL Draft. The 6-foot-3 inch, 217-pound wide receiver possesses tremendous size and explosion for the position. He gained valuable experience as a special teams standout during his career at Louisiana State University, which allows him to compete immediately for a spot on the gameday roster. A native of New Orleans, La., he spent four seasons at LSU, appearing in 34 total games with six starts. He was a key contributor during the Tigers' 2019 national championship campaign.

TITANS TIDBITS:

- McMath's roommate at Louisiana State in 2019 was current Titans cornerback Kristian Fulton.
- After he was drafted, McMath listed wide receiver Julio Jones as his football role model. Less than two weeks later, the two became teammates when the Titans traded with the Atlanta Falcons to acquire Jones.
- His parents named him Racey due to the fact that during his mom's pregnancy, he never stayed still. "It felt like he was just racing in my stomach," said his mom, Pam, "so we said, 'OK, that's going to be his name—let's call him Racey."

CAREER TRANSACTIONS:

• The New Orleans, La., native was selected by the Titans in the sixth round (205th overall) of the 2021 NFL Draft.

SEASON RECAPS:

2021 (6/0): Has tied for the team lead in special teams tackles once in 2021 (vs. IND). Made his NFL debut against Arizona (9/12/21). Placed on injured reserve on Nov. 13. Activated from injured reserve designated to return on Dec. 11.

- Against Arizona (9/12), saw action in his first NFL contest as a reserve on special teams.
- At Seattle (9/19), played as a reserve on special teams and collected a special teams stop on coverage units.
- Against Indianapolis (9/26), saw action as a reserve on special teams and at wide receiver. Tied for the team lead with a special teams tackle on coverage units.
- At N.Y. Jets (10/3), played as a reserve at wide receiver and on special teams
- Against Jacksonville (12/12), returned to the lineup as a reserve at wide receiver and posted his first career catch for nine yards. Registered his first career reception on a jet sweep shovel pass during the Titans' final touchdown drive in the third quarter.
- At Pittsburgh (12/19), played as a reserve at wide receiver and registered a reception. Notched a special teams tackle on coverage units.

COLLEGE:

 During four seasons at Louisiana State, McMath appeared in 34 games with six starts. His career totals included 33 receptions for 522 yards and four touchdowns. He also served as a key contributor on special teams, collecting six special teams tackles and forced a fumble.

AS A SENIOR (2020), started all six games in which he appeared and caught 14 passes for 195 yards and one touchdown. Added a pair of special teams tackles and a forced fumble.

- At Missouri (10/10), forced a fumble on punt coverage in the second quarter, which led to an LSU touchdown one play later.
- At Auburn (10/31), produced five catches for 51 yards. His five receptions tied his career high.
- At Arkansas (11/21), caught a 30-yard touchdown pass in the second

quarter.

AS A JUNIOR (2019), developed into a key contributor among LSU's fleet of wide receivers, appearing in 14 games during a national championship season. Produced career highs with 17 receptions, 285 receiving yards and three touchdowns. Caught at least one pass in five of LSU's final six games. Added two special teams tackles.

- At Vanderbilt (9/21), established a career high with five receptions for 48 yards, including a six-yard touchdown.
- At Mississippi State (10/19), finished with three receptions for 78 yards.
 Outran defenders on a 60-yard touchdown reception from Joe Burrow.
- Against Texas A&M (11/30), caught two passes for 67 yards, including a 58-yard touchdown reception.

AS A SOPHOMORE (2018), played in 12 games and caught two passes for 42 yards. Also contributed two tackles on special teams.

 Against Ole Miss (9/29), posted two receptions for 42 yards, including a long of 23 yards.

AS A FRESHMAN (2017), played in the first two games of the season against Brigham Young and Chattanooga.

• Majored in interdisciplinary studies at Louisiana State.

- Attended Edna Karr (New Orleans, La.) High School, where he helped lead the Cougars to state championship games as both a junior and senior. Rated a three-star recruit by 247Sports, Rivals, ESPN, and Scout and listed as a Top 30 overall prospect in Louisiana by 247Sports, Rivals, and ESPN
- As a senior in 2016, caught a pair of touchdown passes in helping Karr to a perfect 14-0 mark and the 4A state title in 2016. Named first team 4A by the Louisiana Sports Writers Association.
- Also ran track in high school and helped the relay team to a third-place finish in the 4x200 relay in spring 2016.
- Follow McMath on Twitter at @ohrae17_ and on Instagram at @ohrae17.
- Son of Pam and James McMath.
- Born Racey James McMath on June 14, 1999 in New Orleans, La.

RACEY McMATH'S COLLEGE STATISTICS RECEIVING RUSHING Year Team GS No Yds TD Att Yds Avg TD Avg Lg Lg 2017 Louisiana State 2 0 0 0 0 0 0 0 2018 Louisiana State 12 2 42 21.0 23 0 0 0 0 0 2019 Louisiana State 14 17 285 60t 0 0 0 0 16.8 3 2020 Louisiana State 6 15.8 30t 6 14 195 1 0 0 0 **Totals** 34 33 522 15.8 60t 4 0 0 6

Single-Game Highs

Receptions - 5 (Twice, last at Auburn, 10/31/20)
Receiving Yards - 76 at Mississippi State (10/19/19)
Long Reception - 60t at Mississippi State (10/19/19)
Receiving Touchdowns - 1 (Four times, last vs. Arkansas, 11/21/20)

Additional Statistics

Special Teams Tackles - 6 (Total), 2 (2020), 2 (2019), 2 (2018)

Special Teams Forced Fumbles - 1 (2020)

						RAC	EY N	IcM.	ATH'	S GAI	ИE	-BY-	GAI	ME					
2021 Ten	nesse	e Titans			RE	CEIVING				Nov 28	@	NE	L	IR					
Date		Opp.	W/L	P/S	No	Yds	Avg	Lg	TD	Dec 12		Jax	W	р	1	9	9.0	9	0
Sept 12		Ari	L	р	0	0		0	0	Dec 19	@	Pit	L	p	1	-1	-1.0	-1	0
Sept 19	@	Sea	W	р	0	0	-	0	0	Dec 23		SF							
Sept 26		Ind	W	p p	0	0	-	0	0	Jan 2		Mia							
Oct 3	@	NYJ	L	p p	0	0	-	0	0	Jan 9	@	Hou							
Oct 10	@	Jax	W	IR						Totals			9-5	6/0	2	8	4.0	9	0
Oct 18		Buf	W	IR						1									
Oct 24		KC	W	IR						1									
Oct 31	@	Ind	W	IR															
Nov 7	@	LAR	W	IR															
Nov 14		NO	W	IR															
Nov 21		Hou	L	IR															
										<u> </u>									


				RAC	EY Mc	MATH	'S NF	L STAT	ISTIC	5				
REGU	LAR SEASON				RECI	EIVING				RUSH	ING			
Year	Team	GP	GS	No	Yds	Avg	Lg	TD	Att	Yds	Avg	Lg	TD	
2021	Tennessee	6	0	2	8	4.0	9	0	0	0	-	0	0	
NFL T	otals	6	0	2	8	4.0	9	0	0	0	-	0	0	

Single-Game Highs

Receptions - 1 (Twice, last at Pittsburgh 12/19/21)
Receiving Yards - 9 vs. Jacksonville (12/12/21)
Long Reception - 9 vs. Jacksonville (12/12/21)

Additional Career Statistics

Special Teams Tackles - 2 (2021) Misc. Tackles - 1 (2021)



28 McNICHOLS

RUNNING BACK • 5'9" • 205 LBS • COLLEGE: BOISE STATE

ACQUIRED: FREE AGENT - 2020 • NFL EXPERIENCE (NFL/TITANS): 2/2

HOMETOWN: SANTA MARGARITA, CALIF.

GAMES PLAYED/GAMES STARTED: 32/0 (PLAYOFFS: 1/0)

PRO: The Titans brought back Jeremy McNichols during 2020 training camp to add depth and competition to the running back corps and he paid immediate dividends appearing in all 16 games and registering 204 rushing yards. The Titans originally signed McNichols from the Denver Broncos' practice squad in December 2018. The 5-foot-9-inch, 205-pounder is a versatile back that also contributes on special teams units. The Boise State product was originally a 2017 fifth-round selection of the Tampa Bay Buccaneers. He has also spent time with the San Francisco 49ers, Indianapolis Colts, Chicago Bears and Jacksonville Jaguars in his NFL career.

CAREER HIGHLIGHTS:

 In 2020, McNichols saw action in all 16 games for the Titans and rushed the ball 47 times for 204 yards with a touchdown while catching 12 passes for 55 yards out of the backfield.

TITANS TIDBITS:

 McNichols was coached by hip-hop artist Snoop Dogg while playing youth football in the Snoop Youth Football League in Los Angeles, Calif.
 McNichols played both alongside and against numerous NFL players. The SYFL serves children between the ages of five and 13 years old, teaching them the values of teamwork, good sportsmanship, discipline, and selfrespect, while also stressing the importance of academics.

CAREER TRANSACTIONS:

- The Santa Margarita, Calif., native was originally selected by the Tampa Bay Buccaneers in the fifth round (162nd overall) of the 2017 NFL Draft.
- Waived by the Buccaneers on Sept. 2, 2017.
- Signed by the San Francisco 49ers to the team's practice squad on Sept. 4, 2017.
- Signed by the 49ers to their active roster from the practice squad on Nov. 29, 2017.
- Waived by the 49ers on Sept. 1, 2018.
- Signed by the Indianapolis Colts to the team's practice squad on Sept. 4, 2018.
- Released by the Colts from their practice squad Sept. 13, 2018 and signed back to the Colts' practice squad on Sept. 19, 2018.
- Signed by the Colts to their active roster from the practice squad on Sept. 28, 2018.
- Waived by the Colts on Oct. 2, 2018.
- Signed by the Denver Broncos to the team's practice squad on Oct. 10, 2018.
- Signed by the Titans to their active roster from the Denver Broncos' practice squad on Dec. 3, 2018.
- Waived by the Titans on Aug. 31, 2019.
- Signed by the Chicago Bears to the team's practice squad on Nov. 20, 2019.
- Released by the Bears from their practice squad Dec. 11, 2019.
- Signed by the Jacksonville Jaguars to the team's practice squad on Dec. 18, 2019.
- Signed by the Jaguars to their active roster from the practice squad on Dec. 28, 2019.
- Waived by the Jaguars on May 4, 2020.
- Signed by the Titans as a free agent on Aug. 26, 2020.
- Waived by the Titans on Sept. 5, 2020 and signed to the team's practice squad a day later.
- Activated from the practice squad to the active roster standard elevation on Sept. 14, 2020.
- Activated from the practice squad to the active roster standard elevation on Sept. 19, 2020.

• Signed by the Titans to their active roster from the practice squad on Sept. 23, 2020.

SEASON RECAPS:

2021 (12/0 - Tennessee): Ranks third on the team with 28 receptions. Has led the team in receptions once in 2021 (at NYJ). Has led the team in receiving yards once in 2021 (at NYJ).

- Against Arizona (9/12), played as a reserve at running back and rushed twice for nine yards. Added three catches for 24 yards out of the backfield.
- At Seattle (9/19), saw action as a reserve at running back and snared three receptions for 26 yards. Rushed once for three yards.
- Against Indianapolis (9/26), rushed twice for six yards and grabbed a 10-yard touchdown reception, his first career receiving score. Returned two kickoffs for 31 yards. Increased the Titans' advantage to 22-13 with a 10-yard touchdown reception on third-and-goal early in the fourth quarter
- At N.Y. Jets (10/3), led the team with a career-high eight receptions and a career-best 74 receiving yards out of the backfield. Rushed once for 11 yards. Kept the Titans' first scoring drive alive with a 27-yard cach-and-run reception on third-and-21 in the first stanza.
- At Jacksonville (10/10), saw action as a reserve at running back and snared two receptions for 26 yards. Rushed once for nine yards. Extended the Titans' initial touchdown drive with a 25-yard reception on third-and-six in the first quarter.
- Against Buffalo (10/18), saw limited action as a reserve at running back before leaving the game in the first quarter with an injury.
- Against Kansas City (10/24), played as a reserve at running back and caught one pass for 10 yards. Extended the Titans' second touchdown drive with a 10-yard reception on a screen on third-and-nine in the opening
- At Indianapolis (10/31), saw action as a reserve at running back and snared three receptions for 33 yards.
- At L.A. Rams (11/7), rushed seven times for 24 yards and caught three passes for 11 yards.
- Against New Orleans (11/14), played as a reserve at running back and carried the ball four times for seven yards. Caught one pass for a yard.
- Against Houston (11/21), was inactive.
- At New England (11/28), was inactive.
- Against Jacksonville (12/12), returned to the lineup as a reserve at running back and carried the ball eight times for 16 yards.
- At Pittsburgh (12/19), played as a reserve at running back and rushed six times for 26 yards. Snared three receptions for 25 yards out of the backfield. Extended the Titans' opening touchdown drive with an 11-yard catch on third-and-eight in the first quarter.

2020 (16/0, 1/0 - Tennessee): Played in all 16 games for the first time in his career and rushed the ball 47 times for 204 yards with a touchdown. Caught 12 passes for 55 yards out of the backfield. Saw action as a reserve in the postseason contest and rushed once for four yards. Scored his first career touchdown against Cleveland (12/6/20).

- Against Buffalo (10/13), saw significant action as a reserve at running back and carried the ball a career-high nine times for a career-best 28 yards. Caught one pass for three yards out of the backfield. Kept the Titans' initial fourth quarter touchdown drive alive with a seven-yard run on third-and-two.
- Against Houston (10/18), saw significant action as a reserve at running back and set a career-high with 51 rushing yards on five carries. Caught two passes for 11 yards out of the backfield. Recorded a career-long 20-yard rushing attempt in the third quarter. Posted a 17-yard run up the middle during the Titans' game-winning touchdown drive in overtime.

- At Cincinnati (11/1), saw action as a reserve at running back and carried the ball four times for 49 yards. Helped set up the Titans' second touchdown with a 17-yard run to the Bengals' nine-yard line in the fourth quarter.
- Against Chicago (11/8), played as a reserve at running back and rushed twice for 10 yards. Kept the Titans' opening scoring drive alive with a fiveyard run on third-and-three in the first quarter.
- Against Indianapolis (11/12), saw action as a reserve at running back and rushed three times for 26 yards. Caught one pass for eight yards out of the backfield.
- At Indianapolis (11/29), saw action as a reserve at running back and rushed eight times for 20 yards.
- Against Cleveland (12/6), played as a reserve at running back and rushed twice for two yards with his first career touchdown. Made it a twopossession game with his first career touchdown on a one-yard rushing plunge late in the fourth quarter.
- At Jacksonville (12/13), saw action as a reserve at running back and rushed 11 times for nine yards. Caught one pass out of the backfield.
- Against Baltimore (1/10), saw action as a reserve at running back and on special teams in his postseason debut.

2019 (0/0 - Chicago; 1/0 - Jacksonville): Spent three weeks on the Bears' practice squad before being released. Spent one week on the Jaguars' practice squad before being signed to the team's active roster. Played as a reserve in one contest for the Jaguars.

2018 (1/0 - Indianapolis; 0/0 - Tennessee): Was inactive for three games and did not play in another contest for the Titans after being signed off the Broncos' practice squad on Dec. 3. Appeared in one contest with the Colts and carried the ball twice for four yards.

2017 (2/0 - San Francisco): Spent the first 11 weeks on the practice squad. Activated from the 49ers' practice squad on Nov. 29. Appeared in two games and registered a special teams tackle. Was inactive for three games.

COLLEGE:

- Played in 34 games, while starting the final 25 contests at Boise State (2014-16) and rushed 571 times for 3,205 yards (5.6 avg.) and 44 touchdowns. Caught 103 passes for 1,089 yards and 11 touchdowns. Also returned 28 kickoffs for 554 yards (19.8 avg.).
- Earned second team All-Mountain West in both 2016 and 2015. Declared for the draft following his junior season (2016).
- As a junior (2016), started all 13 games and rushed 314 times for 1,709 yards (5.4 avg.) and 23 touchdowns. Posted 37 receptions for 474 yards (12.8 avg.) and four touchdowns.

- His 1,709 rushing yards and 27 total touchdowns were the third-most in a single season in Boise State history, while his 23 rushing touchdowns were the fourth-most in school history. He ranked second in the NCAA in total touchdowns, while standing third in rushing touchdowns.
- As a sophomore (2015), started 12 games and rushed 240 times for 1,337 yards (5.6 avg.) for 20 touchdowns, while catching 52 passes for 460 yards and six touchdowns.
- His 26 total touchdowns ranked second in the country and he set a Mountain West record for consecutive games with a rushing touchdown (12).
- As a true freshman (2014), played in nine games and rushed 17 times for 159 yards (9.4 avg.) and one touchdown. Snared 15 catches for 155 yards and one touchdown. Returned 19 kickoffs for 393 yards.

- Attended Santa Margarita (Calif.) High School where he registered 173 carries for 877 yards and nine touchdowns. Also hauled in 72 receptions for 934 yards and 10 touchdowns.
- As a senior (2013), had 163 carries for 798 yards and eight touchdowns and 17 receptions for 191 yards and two touchdowns, earning first-team all-league, all-region and all-state honors.
- As a junior (2012), rushed for 37 yards and a touchdown on three carries and caught 25 passes for 329 yards and three touchdowns.
- As a sophomore (2011), caught 30 passes for 414 yards and five touchdowns and rushed three times for 42 yards.
- · Follow McNichols on Twitter and Instagram at @JeremyMcNichols.
- Born Jeremy Theron McNichols on Dec. 26, 1995 in Long Beach, Calif.

								JE	RE	M'	Y M	IcN	IC	HO	LS' G	A	ME	-B)	/-G	AM	E
2017 Sar	n Fr	ancisco	o 49ers	5		RU	SHING				R	ECEIVI	NG		Nov 29	@	Ind	W	р	8	20
Date		Орр	W/L	P/S	Att	Yds	Avg	Lg	TD	No	Yds	Avg	Lg	TD	Dec 6		Cle	L	p	2	2
Dec 3	@	Chi	W	IA									Ĭ		Dec 13	@	Jax	W	p	11	9
Dec 10	@	Hou	W	IA											Dec 20		Det	W	p	0	0
Dec 17		Ten	W	р	0	0	-	0	0	0	0	-	0	0	Dec 27	@	GB	L	p	0	0
Dec 24		Jax	W	p p	0	0	-	0	0	0	0	-	0	0	Jan 3	@	Hou	W	p p	0	0
Dec 31	@	LAR	W	ΙÀ											Totals			11-5	16/0	47	204
Totals			5-0	2/0	0	0		0	0	0	0		0	0	Playoffs	3					
															Jan 10		Bal	L	р	1	4
2018 Ind	iana	apolis (Colts			RU:	SHING				R	ECEIVI	NG		Totals			0-1	1/0	1	4
Date		Орр	W/L	P/S	Att	Yds	Avg	Lg	TD	No	Yds	Avg	Lg	TD							
Sept 30		Hou	L	р	2	4	2.0	7	0	0	0	-	0	0	2021 Te	nnes	see Ti	tans			RI
Totals			0-1	1/0	2	4	2.0	7	0	0	0	-	0	0	Date		Opp	W/L	P/S	Att	Yds
															Sept 12		Ari	L	р	2	9
2018 Ten	nnes	see Ti	tans			RU:	SHING				R	ECEIVI	NG		Sept 19	@	Sea	W	p	1	3
Date		Орр	W/L	P/S	Att	Yds	Avg	Lg	TD	No	Yds	Avg	Lg	TD	Sept 26		Ind	W	p	2	6
Dec 6		Jax	W	IA											Oct 3	@	NYJ	L	р	1	11
Dec 16	@	NYG	W	IA											Oct 10	@	Jax	W	р	1	9
Dec 22		Was	W E	ONP											Oct 18		Buf	W	р	0	0
Dec 30		Ind	L	IA											Oct 24		KC	W	р	0	0
Totals			3-1	0/0	0	0	-	0	0	0	0	-	0	0	Oct 31	@	Ind	W	р	0	0
															Nov 7	@	LAR	W	р	7	24
2019 Jac	ckso	nville .	Jaguar			RU:	SHING				R	ECEIVI	NG		Nov 14		NO	W	р	4	7
Date		Орр	W/L	P/S	Att	Yds	Avg	Lg	TD	No	Yds	Avg	Lg	TD	Nov 21		Hou	L	IA		
Dec 29		Ind	W	р	0	0	-	0	0	0	0	-	0	0	Nov 28	@	NE	L	IA		
Totals			1-0	1/0	0	0	-	0	0	0	0	-	0	0	Dec 12		Jax	W	р	8	16
															Dec 19	@	Pit	L	р	6	26
2020 Ten	nnes	see Ti	tans			RU:	SHING				R	ECEIVI	NG		Dec 23		SF				
Date		Орр	W/L	P/S	Att	Yds	Avg	Lg	TD	No	Yds	Avg	Lg	TD	Jan 2		Mia				
Sept 14	@	Den	W	p	0	0	-	0	0	0	0	-	0	0	Jan 9	@	Hou				
Sept 20		Jax	W	р	2	7	3.5	4	0	0	0	-	0	0	Totals			9-5	12/0	32	111
Sept 27	@	Min	W	p	0	0	-	0	0	1	5	5.0	5	0							
Oct 13		Buf	W	p	9	28	3.1	7	0	1	3	3.0	3	0							
Oct 18		Hou	W	p	5	51	10.2	20	0	2	11	5.5	9	0							
Oct 25		Pit	L	p	1	2	2.0	2	0	0	0	-	0	0							
Nov 1	@	Cin	L	p	4	49	12.3	17	0	0	0	-	0	0							
Nov 8		Chi	W	p	2	10	5.0	5	0	0	0	-	0	0							
Nov 12		Ind	L	р	3	26	8.7	16	0	1	8	8.0	8	0							
Nov 22	@	Bal	W	p	0	0	-	0	0	1	2	2.0	2	0							
															•						

Nov 29	@	Ind	W	р	8	20	2.5	6	0	0	0	-	0	0	
Dec 6		Cle	L	p	2	2	1.0	1t	1	3	15	5.0	8	0	
Dec 13	@	Jax	W	p	11	9	0.8	6	0	1	0	0.0	0	0	
Dec 20		Det	W	p	0	0	-	0	0	1	5	5.0	5	0	
Dec 27	@	GB	L	p	0	0	-	0	0	1	6	6.0	6	0	
Jan 3	@	Hou	W	р	0	0	-	0	0	0	0	-	0	0	
Totals			11-5	16/0	47	204	4.3	20	1	12	55	4.6	9	0	
Playoffs															
Jan 10		Bal	L	р	1	4	4.0	4	0	0	0	-	0	0	
Totals			0-1	1/0	1	4	4.0	4	0	0	0		0	0	
2021 Ter	nes	see Tit	ans			RUS	SHING				R	ECEIVIN	١G		
Date		Onn	W/I	P/S	Δtt	Vde	Δva	l۵	TD	No	νde	Δva	lα	TD	

2021 Ter	nnes	see Tit	ans			RU:	SHING				R	ECEIVI	NG	
Date		Орр	W/L	P/S	Att	Yds	Avg	Lg	TD	No	Yds	Avg	Lg	TD
Sept 12		Ari	L	р	2	9	4.5	8	0	3	24	8.0	9	0
Sept 19	@	Sea	W	р	1	3	3.0	3	0	3	26	8.7	12	0
Sept 26		Ind	W	р	2	6	3.0	5	0	1	10	10.0	10t	1
Oct 3	@	NYJ	L	р	1	11	11.0	11	0	8	74	9.3	27	0
Oct 10	@	Jax	W	р	1	9	9.0	9	0	2	26	13.0	25	0
Oct 18		Buf	W	р	0	0	-	0	0	0	0	-	0	0
Oct 24		KC	W	р	0	0	-	0	0	1	10	10.0	10	0
Oct 31	@	Ind	W	p	0	0	-	0	0	3	33	11.0	13	0
Nov 7	@	LAR	W	р	7	24	3.4	14	0	3	11	3.7	9	0
Nov 14		NO	W	р	4	7	1.8	4	0	1	1	1.0	1	0
Nov 21		Hou	L	IA										
Nov 28	@	NE	L	IA										
Dec 12		Jax	W	р	8	16	2.0	12	0	0	0	-	0	0
Dec 19	@	Pit	L	р	6	26	4.3	9	0	3	25	8.3	11	0
Dec 23		SF												
Jan 2		Mia												
Jan 9	@	Hou												
Totals			9-5	12/0	32	111	3.5	14	0	28	240	8.6	27	1

			J	JEREN	IY Mc	NICHO	DLS' N	IFL ST	ATISTI	CS				
REGU	LAR SEASON				RUS	HING				RECE	IVING			
Year	Team	GP	GS	No	Yds	Avg	Lg	TD	Att	Yds	Avg	Lg	TD	
2017	San Francisco	2	0	0	0	-	0	0	0	0	-	0	0	
2018	IND/TEN	1	0	2	4	2.0	7	0	0	0	-	0	0	
2019	Jacksonville	1	0	0	0	-	0	0	0	0	-	0	0	
2020	Tennessee	16	0	47	204	4.3	20	1	12	55	4.6	9	0	
2021	Tennessee	12	0	32	111	3.5	14	0	28	240	8.6	27	1	
NFL T	otals	32	0	81	319	3.9	20	1	40	295	7.4	27	1	
PLAY	OFFS				RUSI	HING				RECE	IVING			
<u>Year</u>	Team	GP	GS	No	Yds	Avg	Lg	TD	Att	Yds	Avg	Lg	TD	
2020	Tennessee	1	0	1	4	4.0	4	0	0	0	-	0	0	
NFL To	otals	1	0	1	4	4.0	4	0	0	0	-	0	0	

Single-Game Highs

Rushes - 11 at Jacksonville (12/13/20)

Rushing Yards - 51 vs. Houston (10/18/20)

Long Rush - 20 vs. Houston (10/18/20)

Rushing Touchdowns - 1 vs. Cleveland (12/6/20)

Receptions - 8 at N.Y. Jets (10/3/21)

Receiving Yards - 74 at N.Y. Jets (10/3/21)

Long Reception - 27 at N.Y. Jets (10/3/21)

Receiving Touchdown - 1 vs. Indianapolis (9/26/21)

Playoff Single-Game Highs

Rushes - 1 vs. Baltimore (1/10/21)


Rushing Yards - 4 vs. Baltimore (1/10/21)

Long Rush - 4 vs. Baltimore (1/10/21)

Additional Statistics

Special Teams Tackles - 1 (2017)

Kickoff Returns - 2 for 31 yards (2021)



24 MOLDEN

CORNERBACK • 5'10" • 192 LBS • COLLEGE: WASHINGTON ACQUIRED: 3RD ROUND - 2021 • NFL EXPERIENCE: ROOKIE

HOMETOWN: WEST LINN, ORE.

GAMES PLAYED/GAMES STARTED: 14/6 (PLAYOFFS: 0/0)

PRO: The Titans selected Elijah Molden in the third round (100th overall) of the 2021 NFL Draft. The 5-foot-10 inch, 192-pounder is a savvy and physical defender capable of playing multiple spots on defense and becoming a key contributor on special teams. An instinctive player with a nose for the football, he totaled 153 tackles, five interceptions, 25 passes defensed, four forced fumbles and two fumble recoveries in 44 games at the University of Washington.

CAREER HIGHLIGHTS:

- In 2020, Washington's football season was limited to four games due to the COVID-19 pandemic. Molden started all four contests and finished third on the squad with 26 tackles to go with one interception and two passes defensed.
- In June 2021, Molden was named by the Pac-12 as a Tom Hansen Conference Medal recipient. The prestigious honor is awarded annually to each Pac-12 member institution's outstanding senior male and female student-athlete based on the combination of performance and achievement in scholarship, athletics and leadership. This followed Molden winning the Washington football team's Guy Flaherty Award, which is given to the team's most inspirational player as voted by the players.
- In 2019, Molden set career highs with a team-high 79 tackles, four interceptions and three forced fumbles.

TITANS TIDBITS:

- Molden comes from a football family. His father, Alex Molden, was inducted to the University of Oregon Hall of Fame and was an eight-year NFL cornerback with the Saints, Chargers and Lions after being selected by the Saints with the 11th overall draft pick in 1996. Elijah's older brother, Isaiah, played defensive line at Western Oregon.
- Molden is the second-oldest of eight children in his family. He has four brothers and three sisters.
- He is an avid reader and lists "Shoe Dog" by Phil Knight, "Tattoos on the Heart" by Greg Boyle, and "The Alchemist" by Paulo Coelho as three of his favorite books. He prefers hard copies of books as opposed to digital versions so that he can make notes and keep them in the books."

CAREER TRANSACTIONS:

 The West Linn, Ore., native was selected by the Titans in the third round (100th overall) of the 2021 NFL Draft.

SEASON RECAPS:

2021 (14/6): Has tied for the team lead in tackles once in 2021 (vs. KC). Has led the team in quarterback pressures twice in 2021 (vs. HOU, at PIT). Has tied for the team lead in passes defensed once in 2021 (vs. HOU). Has tied for the team lead in special teams tackles once in 2021 (vs. BUF). Made his NFL debut against Arizona (9/12/21). Made his first career start against Buffalo (10/18/21).

- Against Arizona (9/12), saw action in his first NFL contest as a reserve at nickelback and collected two tackles.
- At Seattle (9/19), played as a reserve at cornerback and posted two tackles. Teamed with Rashaan Evans to stuff Chris Carson for no gain on a rush off right end in the first quarter.
- Against Indianapolis (9/26), saw action as a reserve on special teams and at defensive back. Tallied a tackle on defense.
- At N.Y. Jets (10/3), played as a reserve on special teams.
- At Jacksonville (10/10), saw action as a reserve at cornerback and compiled three tackles and a forced fumble. Forced a Dan Arnold fumble that was recovered by Kevin Byard and returned 30 yards for a touchdown early in the first quarter.

- Against Buffalo (10/18), made his first career start at cornerback and notched eight tackles, including a stop for loss. Registered a special teams tackle on coverage units. Stuffed Zack Moss for a three-yard loss on a rush off left end in the first quarter.
- Against Kansas City (10/24), started at cornerback and tied for the team lead with eight tackles.
- At Indianapolis (10/31), started at cornerback and posted two tackles and two passes defensed, including an interception return for a touchdown. Broke up a pass intended for Nyheim Hines in the fourth quarter. Gave the Titans a 31-24 lead with two-yard interception return for a touchdown off of Carson Wentz late in the fourth quarter.
- At L.A. Rams (11/7), started at cornerback and finished second on the team with eight tackles.
- Against New Orleans (11/14), played as a reserve at cornerback and collected four tackles with a quarterback pressure. Registered a special teams stop on coverage units.
- Against Houston (11/21), saw action as a reserve at cornerback and totaled six tackles, a team-best two quarterback pressures and a pass defensed. Ended a Texans' drive by breaking up a third-and-nine pass intended for Brevin Jordan along the sideline in the third quarter. Combined with Jayon Brown to stop Rex Burkhead for a two-yard loss on a rush up the middle in the third stanza.
- At New England (11/28), started at nickelback.
- Against Jacksonville (12/12), started as the nickelback and posted five tackles in the shutout victory.
- At Pittsburgh (12/19), saw significant action as a reserve at cornerback and notched four tackles, including a stop for loss and a team-high three quarterback pressures. Stonewalled Najee Harris for a five-yard loss on a rush off right tackle in the final stanza.

COLLEGE:

- In four seasons at the University of Washington, Molden appeared in 44 games with 20 starts. His totals included 153 tackles, seven tackles for loss, five interceptions, 25 passes defensed, four forced fumbles and two fumble recoveries. He earned first team All-Pac-12 honors on defense as a junior and senior and was named second team All-Pac-12 as an all-purpose/special teams player as a sophomore.
- AS A SENIOR (2020), started all four of the team's games in a shortened season due to the COVID-19 pandemic. Ranked third on the squad with 26 tackles and added one interception and two passes defensed. Earned first team All-Pac-12 honors for the second consecutive season. Named the university's male recipient of the Pac-12's Tom Hansen Conference Medal as well as the football team's defensive MVP and Guy Flaherty Award recipient as the team's most inspirational player. Honors also included second team All-American by Pro Football Focus, which also named him Pac-12 Player of the Year. He was a semifinalist for the Lott IMPACT Trophy.
- Against Utah (11/28), registered eight tackles, including a tackle for loss, and added a 24-yard interception return in a comeback victory. Named the UW coaches' Defensive Player of the Game.
- AS A JUNIOR (2019), started all 13 games and led the team with 79 tackles, four interceptions, 17 passes defensed and three forced fumbles (tied). Added 5.5 tackles for loss and a fumble recovery. Honors included first team All-Pac-12, CoSIDA Academic All-District 8 team, second team Pro Football Focus All-America, first team Pro Football Focus All-Pac-12, first team Associated Press All-Pac-12 and Pac-12 Academic Honor Roll. Won the Husky Excellence Award and the 101 Club Academic Award.

- At Brigham Young (9/21), recorded a career-high four passes defensed and added four tackles.
- Against Southern California (9/28), registered his first career interception and added six tackles and a half tackle for loss. Named the team's defensive player of the week by the coaches.
- Against Washington State (11/29), set a career high with 14 tackles, including a tackle for loss, and added an interception.
- Against Boise State (12/21), named the MVP of the Las Vegas Bowl after totaling nine tackles, a half tackle for loss, a forced fumble and an interception in the win.

AS A SOPHOMORE (2018), played in all 14 games with three starts and totaled 29 tackles, five passes defensed, one forced fumble and one fumble recovery. Won the team's Most Outstanding Special Teams Player award and earned second team All-Pac-12 honors as an all-purpose/special teams player. Also named first team Academic All-Pac-12.

- Against Stanford (11/3), registered his first collegiate start and recorded seven tackles. Named the UW coaches' special teams player of the week for the win over the Cardinal.
- Against Utah (11/30), started in the Pac-12 Championship Game, finishing with two tackles.
- Against Ohio State (1/1), appeared in the Rose Bowl and recorded a pair of tackles.

AS A TRUE FRESHMAN (2017), played in all 13 games and registered 19 tackles, 0.5 tackles for loss and one pass defensed.

- Against Montana (9/9), notched five tackles, including half of a tackle for loss.
- Graduated from Washington in December 2020 with a degree in communications.

PERSONAL:

- Attended West Linn (Ore.) High School, where he was named first team 6A All-State at cornerback and second team at running back as a senior in 2016. Also first team All-Three Rivers League at both positions and first team USA Today All-Oregon at defensive back, he helped lead the Lions to a 14-0 record, including five wins in the 6A state playoffs. Rushed for 702 yards and 10 touchdowns, caught 19 passes for 249 yards and six touchdowns, and added three interceptions.
- Listed by ESPN.com as the No. 213 overall prospect and as the No. 19 cornerback in the country, and as the No. 2 prospect in Oregon. Ranked the No. 151 overall recruit and No. 17 cornerback in the country by Scout.com, while 247sports.com listed him at No. 2 in Oregon, No. 25 in the nation at cornerback and No. 193 overall.
- As a junior in 2015, earned first team All-Three Rivers League on both

- sides of the ball.
- Follow Molden on Twitter and on Instagram at @e_mold3n.
- Son of Christin and Alex Molden.
- Born Elijah Monroe Molden on Jan. 30, 1999 in New Orleans, La.

				ELI	JAH	MO	LDE	N'S	COL	LEG	E S	TATI:	STIC	CS					
SEAS	ON			TAC	KLES						INT	ERCE	PTIO	NS		FUN	/IBLE	S	
Year	Team	GP	GS	Tot	Solo	Asst	Sk	Yds	QBP	TFL	No	Yds	Lg	TD	PD	FF	FR	Yds	
2017	Washington	13	0	19	10	9	0.0	0.0	0	0.5	0	0	-	0	1	0	0	0	
2018	Washington	14	3	29	20	9	0.0	0.0	0	0.0	0	0	-	0	5	1	1	0	
2019	Washington	13	13	79	49	30	0.0	0.0	0	5.5	4	45	31	0	17	3	1	0	
2020	Washington	4	4	26	21	5	0.0	0.0	0	1.0	1	24	24	0	2	0	0	0	
Totals		44	20	153	100	53	0.0	0.0	0	7.0	5	69	31	0	25	4	2	0	

Single-Game Highs

Tackles - 14 vs. Washington State (11/29/19)

Interceptions - 1 (Five times, last vs. Utah 11/28/20)

Passes Defensed - 4 at Brigham Young (9/21/19)

										ΕL	IJ	Aŀ	1	M	0	LD	E	N'	S GA	ME	-	BY-	G/	N	=												
2021 Ten	nessee '	Titans																	Nov 28	@ NE	L	S	0	0	0	0.0	0.0	0	0	0	0	0	0	0 0	0	(0
Date	Орр	W/L	P/S	Tot S	olo A	sst	Sk	- Yds	QBP	TFL	Int-	Yds -	TD I	D F	FF	R - Y	ds S	SpT	Dec 12	Jax	W	S	5	2	3	0.0	0.0	0	0	0	0	0	0	0 0	0	(0
Sept 12	Ari	L	р	2	2	0	0.0	0.0	0	0	0	0	0	0	0	0	0	0	Dec 19	@ Pit	L	р	4	3	1	0.0	0.0	3	1	0	0	0	0	0 0	0	(D
Sept 19	@ Sea	W	р	2	0	2	0.0	0.0	0	0	0	0	0	0	0	0	0	0	Dec 23	SF																	
Sept 26	Ind	W	р	1	1	0	0.0	0.0	0	0	0	0	0	0	0	0	0	0	Jan 2	Mia																	
Oct 3	@ NYJ	L	р	0	0	0	0.0	0.0	0	0	0	0	0	0	0	0	0	0	Jan 9	@ Hou																	
Oct 10	@ Jax	W	р	3	3	0	0.0	0.0	0	0	0	0	0	0	1	0	0	0	Totals		9-5	14/6	53	35	18	0.0	0.0	6	2	1	2	1	3	1 0	0	:	2
Oct 18	Buf	W	S	8	6	2	0.0	0.0	0	1	0	0	0	0	0	0	0	1																			
Oct 24	KC	W	S	8	6	2	0.0	0.0	0	0	0	0	0	0	0	0	0	0																			
Oct 31	@ Ind	W	S	2	2	0	0.0	0.0	0	0	1	2	1	2	0	0	0	0																			
Nov 7	@ LAR	W	S	8	6	2	0.0	0.0	0	0	0	0	0	0	0	0	0	0																			
Nov 14	NO	W	р	4	1	3	0.0	0.0	1	0	0	0	0	0	0	0	0	1																			
Nov 21	Hou	L	p	6	3	3	0.0	0.0	2	0	0	0	0	1	0	0	0	0																			
																			I																		

					ELIJ	AH N	IOL	DEN	'S N	FL S	TAT	ISTI	CS						
REGU	LAR SEASON			TAC	KLES						INT	ERCE	PTIO	NS		FUN	/BLE	S	
Year	Team	GP	GS	Tot	Solo	Asst	Sk	Yds	QBP	TFL	No	Yds	Lg	TD	PD	FF	FR	Yds	SpT
2021	Tennessee	14	6	53	35	18	0.0	0.0	6	2	1	2	2t	1	3	1	0	0	2
NFL T	otals	14	6	53	35	18	0.0	0.0	6	2	1	2	2t	1	3	1	0	0	2

Single-Game Highs

Tackles - 8 (Three times, last at L.A. Rams 11/7/21)

Interceptions - 1 at Indianapolis (10/31/21)

Passes Defensed - 2 at Indianapolis (10/31/21)

Tackles For Loss - 1 (Twice, last at Pittsburgh 12/19/21)


Forced Fumbles - 1 at Jacksonville (10/10/21)

Quarterback Pressures - 3 at Pittsburgh (12/19/21)

Special Teams Tackles - 1 (Twice, last vs. New Orleans 11/14/21)

Additional Statistics

Touchdowns - 1 (30-yard fumble return at Jacksonville, 10/10/21)



52 MUNYER

CENTER • 6'1" • 305 LBS • COLLEGE: COLORADO

ACQUIRED: FREE AGENT - 2019 • NFL EXPERIENCE (NFL/TITANS): 4/2

HOMETOWN: HARBOR CITY, CALIF.

GAMES PLAYED/GAMES STARTED: 19/1 (PLAYOFFS: 1/0)

PRO: Offensive lineman Daniel Munyer originally joined the Titans as a member of the practice squad during the 2019 season. He spent most of the next two seasons on the practice squad and active roster with the Titans, appearing in three games in 2020. The 6-foot-1-inch, 305-pounder originally signed with the Kansas City Chiefs as a rookie free agent following the 2015 NFL Draft. The Harbor City, Calif., native has also spent time with the Arizona Cardinals and Indianapolis Colts, appearing in 16 career games with one start at right guard prior to his arrival in Tennessee. Munyer was a three-year starter at Colorado where he saw action in 43 games and made 39 starts at right guard and center.

TITANS TIDBITS:

 As a senior at Colorado, Munyer was awarded the department of communication's Academic Leadership Award for his dedication to learning and strong positive presence in the classroom.

CAREER TRANSACTIONS:

- The Harbor City, Calif., native was signed by the Kansas City Chiefs as a rookie free agent on May 19, 2015.
- · Waived by the Chiefs on Sept. 5, 2015.
- Signed by the Chiefs to the team's practice squad on Sept. 8, 2015.
- Waived by the Chiefs on Oct. 13, 2015.
- Signed by the Chiefs to the team's practice squad on Nov. 30, 2015.
- Signed by the Chiefs to the active roster off of the practice squad on Dec. 2, 2015.
- Waived by the Chiefs on Dec. 8, 2015.
- Signed by the Chiefs to the team's practice squad on Dec. 10, 2015.
- Signed by the Chiefs to the active roster off of the practice squad on Jan. 5, 2016.
- Waived by the Chiefs on Sept. 3, 2016.
- Signed by the Chiefs to the team's practice squad on Sept. 5, 2016 and waived a day later.
- Signed by the Chiefs to the team's practice squad on Sept. 20, 2016.
- Waived by the Chiefs on Sept. 24, 2016.
- Signed by the Chiefs to the team's practice squad on Sept. 27, 2016.
- Waived by the Chiefs on Oct. 1, 2016.
- Signed by the Arizona Cardinals to the team's practice squad on Dec. 28, 2016.
- Signed by the Cardinals to a future's contract on Jan. 3, 2017.
- · Re-signed by the Cardinals on March 22, 2018.
- Signed by the Indianapolis Colts as a free agent on July 24, 2019.
- Waived by the Colts on Aug. 31, 2019.
- Signed by the Titans to the team's practice squad on Oct. 8, 2019.
- Waived by the Titans on Nov. 5, 2019.
- Signed by the Titans to the team's practice squad on Nov. 13, 2019.
- Re-signed by the Titans on Jan. 20, 2020.
- Waived by the Titans on Nov. 7, 2020.
- Signed by the Titans to the team's practice squad on Nov. 10, 2020.
- Activated from the practice squad to the active roster standard elevation on Dec. 19, 2020.
- Activated from the practice squad to the active roster COVID-19 replacement on Jan. 9, 2021.
- Re-signed by the Titans on Jan. 11, 2021.
- Waived by the Titans on Nov. 4, 2021 and signed to the team's practice

squad two days later.

• Activated from the practice squad to the active roster standard elevation on Dec. 18, 2021.

SEASON RECAPS:

2021 (0/0 - Tennessee): Placed on injured reserve on Sept. 2. Activated from injured reserve designated to return on Nov. 1.

• At Pittsburgh (12/19), was inactive.

2020 (3/0, 0/0 - Tennessee): Appeared as a reserve in the first three games. Was inactive for five games. Spent seven weeks on the team's practice squad. Was elevated to the active roster from the practice squad on gameday twice. Dressed but did not play in the postseason contest.

- At Denver (9/14), saw action as a reserve on special teams.
- Against Jacksonville (9/20), played as a reserve on special teams.
- At Minnesota (9/27), saw action as a reserve on special teams.

2019 (0/0, 0/0 - Tennessee): Spent a total of 10 weeks during the regular season and three weeks during the postseason on the practice squad.

2018 (14/1 - Arizona): Saw action in a career-high 14 games for the Cardinals and made his first career start at right guard.

• Against Denver (10/18), made his first career start.

2017 (1/0 - Arizona): Appeared in one game on the season as a reserve on the offensive line before being placed on injured reserve on Nov. 6. Dressed but did not play in four contests.

2016 (0/0 - Kansas City): Spent part of the season on the Chiefs practice squad.

2015 (1/0; 1/0 - Kansas City): Appeared in one regular season game and one postseason contest as a rookie.

- At Oakland (12/6), made his NFL debut on special teams.
- At Houston (1/9/16), saw action as a reserve at center on Wild Card Weekend.

COLLEGE:

- In four seasons at Colorado (2011-14), Munyer played in 43 games with 39 starts, including 36 consecutive starts over his final three seasons. 30 of his starts came at right guard and he made six starts at center.
- As a senior (2014), started all 12 games at right guard and earned honorable mention All-Pac-12 and first-team All-Colorado honors from the National Football Foundation.
- As a junior (2013), started all 12 games at right guard.
- As a sophomore (2012), started all 12 games and earned honorable mention All-Pac-12 recognition. Made six starts at center.
- As a redshirt freshman (2011), appeared in seven games and made three starts.
- Redshirted in 2010.
- Graduated from Colorado with a degree in communications.

PERSONAL:

 Attended Notre Dame (Calif.) High School where he earned all-state, allarea, all-league and all-conference honors as a senior.

- Was a three-year starter on the offensive line and started one season on the defensive line.
- Also lettered in track and field.
- Follow Munyer on Instagram at @bigmuney52.
 Born Daniel Munyer on March 4, 1992 in Harbor City, Calif.

DANIEL MUNYER'S NFL STATISTICS


REGU	LAR SEASON											
Year												
2015	2015 Kansas City 1 0											
2017												
2018	Arizona	14	1									
2020	Tennessee	3	0									
2021	Tennessee	0	0									
NFL T	NFL Totals 19 1											

PLAYOFFS

Year	Team	GP	GS	
2015	Kansas City	1	0	
2020	Tennessee	0	0	
NFI T	otals	1	0	

Starts Breakdown:

2018 - 1 RG

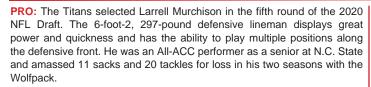


91 MURCHISON

DEFENSIVE LINEMAN • 6'2" • 297 LBS • COLLEGE: NORTH CAROLINA STATE ACQUIRED: 5TH ROUND - 2019 • NFL EXPERIENCE: 2/2

HOMETOWN: ELIZABETHTOWN, N.C.

GAMES PLAYED/GAMES STARTED: 20/4 (PLAYOFFS: 1/0)



CAREER HIGHLIGHTS:

 As a rookie in 2020, played in 10 games and totaled five tackles and a stop for loss. Appeared in the team's postseason contest.

TITANS TIDBITS:

- Since entering the NFL, Murchison has made an effort to make a difference in the lives of those in his hometown of Elizabethtown, N.C. In December 2020, during Murchison's rookie season, he provided new winter coats, toys, and holiday presents to children of single-parent households. In July 2021, he hosted his First Annual Community Fun Day for over 500 children and parents. The event included various activities for children such as TikTok dance competitions. A number of NFL players attended the event in support of Murchison, including fellow defensive lineman Teair Tart.
- Larrell's fraternal brother, Farrell, who played running back at Winston Salem State, was diagnosed with testicular cancer in 2018. Larrell supported him through the treatment and recovery. "My role was to stay strong for him. We're extremely close, and it was hard. But we got through it, and he's now cancer free and about to graduate."
- Murchison grew up working with his mother at her restaurant in Elizabethtown called Glenda's Just Desserts and Lunch Counter, which she has owned for more than 10 years. He would work doing whatever needed to be done – mopping floors, sweeping, waiting tables and taking orders. "Everything is good, but if you go I'd say start with the fried pork chops, mac and cheese and cabbage."
- Murchison loves everything music and enjoys playing the drums. His dad played drums in the church when he was younger, and he just followed in his footsteps.

CAREER TRANSACTIONS:

• The Elizabethtown, N.C., native was selected by the Titans in the fifth round (174th overall) of the 2020 NFL Draft.

SEASON RECAPS:

2021 (10/4): Placed on injured reserve on Oct. 1. Activated from injured reserve designated to return on Oct. 23. Made his first career start against Arizona (9/12/21).

- Against Arizona (9/12), made his first career start at defensive end and collected a tackle. Teamed with Derick Roberson to bring down James Conner for no gain on a rush off left tackle in the second quarter.
- At Seattle (9/19), started at defensive end and posted a tackle for loss.
 Stuffed Russell Wilson for a three-yard loss on a rush up the middle in the third quarter.
- Against Indianapolis (9/26), played as a reserve at defensive end and tallied a tackle.
- Against Kansas City (10/24), returned to the lineup as a reserve on the defensive front.
- At Indianapolis (10/31), saw action as a reserve on the defensive front and posted a tackle and a quarterback pressure.
- At L.A. Rams (11/7), played as a reserve on the defensive front and tallied a tackle.
- Against New Orleans (11/14), started at defensive end.

- Against Houston (11/21), started at defensive end and totaled two tackles.
- At New England (11/28), played as a reserve at defensive end.
- Against Jacksonville (12/12), saw limited action as a reserve on the defensive front in the shutout victory.
- At Pittsburgh (12/19), was inactive.

2020 (10/0, 1/0): Played in 10 games as a rookie and registered five tackles, including a stop for loss. Was inactive for six games. Appeared as a reserve in the postseason contest and notched a tackle. Made his NFL debut against Jacksonville (9/20/20).

- Against Jacksonville (9/20), played as a reserve on the defensive front in his first NFL contest and posted a tackle.
- Against Buffalo (10/13), played as a reserve on the defensive front and tallied two tackles, including a stop for loss. Combined with Chris Jackson to stuff Devin Singletary for a three-yard loss on a rush up the middle in the first quarter.
- Against Indianapolis (11/12), saw limited action as a reserve on the defensive front before leaving the game late in the first quarter with an injury.
- At Jacksonville (12/13), returned to the lineup as a reserve on the defensive front and notched a tackle. Teamed with David Long Jr. to stuff Devine Ozigbo for a two-yard loss on a short pass late in the fourth quarter.
- At Houston (1/3), played as a reserve at defensive end and notched a tackle in the Titans' division-clinching victory.
- Against Baltimore (1/10), saw action as a reserve on the defensive front and posted a tackle in his postseason debut.

COLLEGE:

- During a two-year stint as a defensive tackle at North Carolina State, Murchison started in all 25 contests. He finished his Wolfpack career with 85 tackles, 11 sacks, 20 tackles for loss, five quarterback hits, an interception, three passes defensed and three fumble recoveries. He started his collegiate career at Louisburg College and was named a NJCAA junior-college honorable mention All-American.
- As a senior (2019), started all 12 games at defensive tackle and registered 51 tackles. Led the Wolfpack with 12 tackles for loss and seven sacks.Named second-team All-ACC choice by the league and honorable mention All-ACC by Pro Football Focus. Ranked sixth in the ACC in sacks with 0.58 per game - the No. 52 mark in the FBS.
- As a redshirt junior (2018), started all 13 games at defensive tackle and posted 34 tackles, four sacks, eight tackles for loss, an interception, two passes defensed and a fumble recovery. Ranked second on the team with four sacks. Earned the team's Cary Brewbaker Award for Defensive Lineman of the Year, as well as the Alpha Wolf Rising Award, which is given to the Most Improved Player.
- As a junior (2017), redshirted the season after transferring from Louisburg College
- As a sophomore (2016), posted 41 tackles, 17.5 tackles for loss and 5.5 sacks for a Louisburg team that finished with 9-0 record. Named a NJCAA junior-college honorable mention All-American and was ranked the No. 42 JUCO nationally according to Scout.com.
- As a freshman (2015), attended Louisburg College in North Carolina and tallied 18 tackles, 1.5 sacks and six tackles for loss.
- Graduated in the summer of 2019 with a degree in sport management from North Carolina State.

- Attended East Bladen (Elizabethtown, N.C.) High School and was a three-year starter at fullback and defensive end.
- As a senior, rushed for 545 yards with five touchdowns while averaging 7.7 yards per carry. Recorded 83 total tackles, including 31 solo stops on defense.
- Was named first team all-area at defensive line and second team all-area at fullback.
- Also played basketball and baseball where he was an outfielder and catcher.
- Son of Glenda and Milton Murchison and has two brothers and two sisters.
- Follow Murchison on Twitter at @Murchboy92.
- Follow Murchison on Instagram at @thraxrell1.
- Born Larrell Montale Murchison on April 24, 1997, in Elizabethtown, N.C.

2020 Ter	noccco	Titana																	Tann	T	:4au -																
Zuzu ren Date	Opp	W/L		Tot S	مام ۸	cct	Sr.	- Yds	OPD	TFL	Int -	Vdc -	TD	חם		ED . 1	/de 9	nT	Tennes				T-4 C	.I. A		CI.	V-I-	ODD	TC:	I()	V-I-	TD 1	DD 1		n v		07
	@ Den		IA	1013	UIU A	ວວເ	JK.	- Ius	QDF	III	IIIL-	ius -	עו	ΓD	ГГ	rn-	ius c	η	. Op		VV/L		Tot So	OIO A	SST			QBP	TFL	Int - \	ras -	ו עו	ו טי	^	K - 10	ıs c	•
Sept 14	Jax	W	IA D	4	٥	4	0.0	0.0	۸	۸	۸	٥	٥	٥	٥	٥	0	0	12 Ari		L	S	1	0	1	0.0	0.0	0	0	0	0	0	0	0	0	0	0
Sept 20			þ	1	0	١	0.0		0	0	0	0	0	0	0	0	0	0		Sea	VV	5	1	1	0	0.0	0.0	0	1	0	0	0	0	0	0	0	0
Sept 27 Oct 13	@ Min Buf	W	р	0	4	4	0.0	0.0	0	4	0	0	0	0	0	0	0	0	26 Ind		W	р	1	1	0	0.0	0.0	0	0	0	0	0	0	0	0	0	0
Oct 18	Hou	W	þ	2	1	١	0.0	0.0	0	1	0	0	0	0	0	0	0	0		NYJ	L	IR															
Oct 25	Pit	VV	p n	0	0	0	0.0	0.0	0	0	0	0	0	0	0	0	0	0		Jax	W	IR															
Nov 1	@ Cin	L	p n	0	0	0	0.0	0.0	0	0	0	0	0	0	0	0	0	0	18 Bu		W	IR	0	٥	۸	0.0	0.0		^	0	0	٥	0	٥	^	^	
Nov 8	@ Cili	W	þ	0	0	0	0.0	0.0	0	0	0	0	0	0	0	0	0	0	24 KC		W	р	0	0	0	0.0	0.0	0	0	0	0	0	0	0	0	0	0
Nov 12	Ind	VV	p n	0	0	0	0.0	0.0	0	0	0	0	0	0	0	0	0	0		Ind	W	р	1	1	0	0.0	0.0	1	0	0	0	0	0	0	0	0	0
Nov 22	@ Bal	W	IA	U	U	U	0.0	0.0	U	U	U	U	U	U	U	U	U	U		LAR	W	p	1	0	1	0.0	0.0	0	0	0	0	0	0	0	0	0	0
Nov 29	@ Ind	W	IA																14 NC		W	S	0	0	0	0.0	0.0	0	0	0	0	0	0	0	0	0	0
Dec 6	@ ind Cle	VV	IA IA																21 Ho		L	8	2	1	1	0.0	0.0	0	0	0	0	0	0	0	0	0	0
Dec 13	@ Jax	W	n n	4	0	4	0.0	0.0	0	٥	٥	0	٥	٥	٥	0	0	0		NE	L	р	0	0	0	0.0	0.0	0	0	0	0	0	0	0	0	0	0
Dec 13	@ Jax Det	W	IA	ı	U	ı	0.0	0.0	U	U	U	U	U	U	U	0	0	U	12 Ja:		W	р	0	0	0	0.0	0.0	0	0	0	0	0	0	0	0	0	0
Dec 27	@ GB	VV	IA IA																19 @		L	IA															
Jan 3	@ Hou	W	IA D	4	0	4	0.0	0.0	٥	٥	٥	٥	٥	٥	0	٥	0	٥	23 SF																		
Totals	⊌ ⊓ou	11-5	10/0	5	1	4	0.0	0.0	0	1	0	0	0	0	0	0	0	0	2 Mia	a Hou																	
Playoffs		11-3	10/0	3	1	+	0.0	0.0	U	'	U	U	U	U	U	U	U	U	9 @ Is		0 E	40/4	7	4	2	0.0	0.0	4	4	0	_	0	^	^	^	^	_
Jan 10	Bal	- 1	n	4	٥	1	0.0	0.0	0	٥	٥	٥	0	0	0	0	0	٥	15		9-5	10/4	1	4	3	0.0	0.0	1	1	U	U	U	U	U	U	U	0
Totals	Dal	0-1	1/0	4	0	4	0.0	0.0	0	0	0	0	0	0	0	0	0	0																			

				LAI	RRE	LL M	UR	CHIS	ON'	S NF	LS	TATI	STI	CS					
REGU	LAR SEASON	l		TAC	KLES						INT	ERCE	PTIOI	NS		FUN	/BLE	S	
Year	Team	GP	GS	Tot	Solo	Asst	Sk	Yds	QBP	TFL	No	Yds	Lg	TD	PD	FF	FR	Yds	SpT
2020	Tennessee	10	0	5	1	4	0.0	0.0	0	1	0	0	Ō	0	0	0	0	0	0
2021	Tennessee	10	4	7	4	3	0.0	0.0	1	1	0	0	0	0	0	0	0	0	0
NFL T	otals	20	4	12	5	7	0.0	0.0	1	2	0	0	0	0	0	0	0	0	0
PLAY	OFFS			TAC	CKLES	i					INT	ERCE	PTIOI	NS		FUN	/BLE	S	
Year	Team	GP	GS	Tot	Solo	Asst	Sk	Yds	QBP	TFL	No	Yds	Lg	TD	PD	FF	FR	Yds	SpT
2020	Tennessee	1	0	1	0	1	0.0	0.0	0	0	0	0	Ō	0	0	0	0	0	0
NFL T	otals	1	0	1	0	1	0.0	0.0	0	0	0	0	0	0	0	0	0	0	0
Single	-Game Highs								Plav	off Si	nale-	Game	Hiah	S					

Tackles - 2 (Twice, last vs. Buffalo 11/21/21)

Tackles For Loss - 1 (Twice, last at Seattle 9/19/21)

Tackles - 1 vs. Baltimore (1/10/21)



95 PEKO

DEFENSIVE TACKLE • 6'1" • 305 LBS • COLLEGE: OREGON STATE ACQUIRED: FREE AGENT - 2021 • NFL EXPERIENCE (NFL/TITANS): 3/1

HOMETOWN: LA HABRA, CALIF.

GAMES PLAYED/GAMES STARTED: 18/2 (PLAYOFFS: 0/0)

PRO: The Titans signed free agent Kyle Peko during the 2021 offseason to add depth to the defensive line rotation. The 6-foot-1-inch, 305-pounder has appeared in 13 regualr season games and amassed 13 tackles during three NFL seasons (2016-19) with the Denver Broncos and Buffalo Bills. He has also spent time with the Indianapolis Colts. The La Habra, Calif., native originally signed with the Broncos as an undrafted free agent following the 2016 NFL Draft.

CAREER HIGHLIGHTS:

 In 2017, Peko appeared in a career-best six games and totaled a careerhigh six tackles.

TITANS TIDBITS:

- · Peko is athletic for his size and is able to do a backflip.
- Peko is the younger cousin of nose tackle Domata Peko, who was drafted by the Cincinnati Bengals in 2006 and the two became teammates on the Denver Broncos in 2017.
- In his spare time, Peko enjoys playing cards with his friends and spending time with his family, including his son, Kai, and daughter, Evangeline.

CAREER TRANSACTIONS:

- The La Habra, Calif., native originally signed with the Denver Broncos as a college free agent following the 2016 NFL Draft.
- Waived by the Broncos on Sept. 20, 2016 and signed to the team's practice squad two days later.
- Signed by the Broncos to the team's active roster off of the practice squad on Dec. 28, 2016.
- · Waived by the Broncos on Sept. 2, 2017.
- Signed by the Broncos on Sept. 3, 2017.
- Waived by the Broncos on Sept. 9, 2017.
- Signed by the Broncos to their practice squad on Sept. 12, 2017.
- Signed by the Broncos to the team's active roster off of the practice squad Sept. 16, 2017.
- Waived by the Broncos on Oct. 21, 2017.
- Signed by the Broncos to the team's practice squad on Oct. 24, 2017.
- Signed by the Broncos to the team's active roster off of the practice squad on Nov. 25, 2017.
- Waived by the Broncos on Sept.1, 2018 and added to the practice squad a day later.
- Waived by the Broncos on Sept. 11, 2018.
- Signed by the Buffalo Bills to the team's practice squad on Sept. 12, 2018.
- Signed by the Bills to the team's active roster off of the practice squad on Dec. 31, 2018.
- · Waived by the Bills on Aug. 31, 2019.
- Signed by the Bills to the team's practice squad on Sept. 1, 2019.
- Signed by the Bills to the team's active roster off of the practice squad Sept. 24, 2019.
- Waived by the Bills on Nov. 2, 2019.
- Claimed by the Indianapolis Colts off waivers from the Bills on Nov. 4, 2019.
- Waived by the Colts on Nov. 9, 2019.
- Signed by the Colts to the team's practice squad on Nov. 11, 2019.
- Signed to the Broncos active roster off of the Colts practice squad on Dec. 14, 2019.
- Waived by the Broncos on Feb. 18, 2021.
- Signed by the Titans on July 26, 2021.
- Waived injured by the Titans on Sept. 4, 2021
- Signed by the Titans to the team's practice squad on Oct. 13, 2021.

- Activated from the practice squad to the active roster standard elevation on Nov. 13, 2021.
- Signed by the Titans to their active roster from the practice squad on Nov. 17, 2021.

SEASON RECAPS:

2021 (5/2 - Tennessee): Made his first career NFL start at New England (11/28/21).

- Against New Orleans (11/14), made his Titans debut as a reserve on the defensive front and collected a career-high three tackles with a quarterback pressure.
- Against Houston (11/21), saw action as a reserve on the defensive front.
- At New England (11/28), made his first career NFL start at nose tackle.
- Against Jacksonville (12/12), saw action as a reserve on the defensive front and posted a quarterback pressure in the shutout victory.
- At Pittsburgh (12/19), started on the defensive front and notched a tackle and a quarterback pressure. Stonewalled Ben Roethlisberger for no gain on a second-and-goal sneak from the one-yard line in the third quarter.

2020: Opted out of the season during the COVID-19 pandemic.

2019 (4/0 - Buffalo; 2/0 Denver): Played in four games as a reserve with the Bills and notched four tackles. Spent the first three games of the season on the Bills' practice squad. Waived by the Bills on Nov. 2 and claimed by the Indianapolis Colts off waivers on Nov. 4. Was inactive for one game with the Colts and spent four weeks on the team's practice squad. Signed to the Broncos active roster off of the Colts practice squad on Dec. 14. Appeared in two games with the Bills and registered a tackle. Was inactive for the regular season finale.

2018 (0/0 - Denver; 0/0 - Buffalo): Spent time on the practice squads of the Denver Broncos (first week) and Buffalo Bills (final 15 weeks).

2017 (6/0 - Denver): Saw action in six games with the Broncos tallying six tackles. Was inactive for four games and spent five weeks on the team's practice squad.

• Against N.Y. Jets (12/10), tallied two tackles, which tied his career high.

2016 (1/0 - Denver): Appeared in one game and recorded two tackles with the Broncos. Was inactive for the first two games of the season. Spent weeks 3-15 on the practice squad.

 Made his NFL debut vs. Oakland on Jan. 1, 2017 and finished with two tackles.

COLLEGE:

- Started 12 games during his lone season at Oregon State and posted 45 tackles, two sacks, 4.5 tackles-for-loss, and two blocked kicks.
- Transferred to Oregon State before the 2015 season from Cerritos Community College where he recorded 85 tackles, 11 sacks, and 11.5 tackles for loss over two seasons (2012-2013).
- As a senior (2015), started in 12 games at nose tackle and totaled 45 tackles, two sacks and 4.5 tackles for loss.
- Sat out his junior year (2014) after transferring to Oregon State in September of 2014 from Cerritos Community College.
- As a sophomore (2013), recorded 46 tackles, three sacks and 11.5 tackles for loss at Cerritos Community College.
- As a freshman (2012), tallied 39 tackles and eight sacks
- Majored in human development and family sciences while at Oregon State.

PERSONAL:


- Attended La Habra (Calif.) High School where he earned the League's Lineman of the Year award two years in a row.
- \bullet Was listed as the No. 52 top junior college prospect in the nation by Rivals.
- Son of Puna and Michelle Peko.
- Married his wife, Giuliana, in December of 2014 and they have two children, a son, Kai, and a daughter, Evangeline.
- Follow Peko on Instagram at @kyle_peko90.
- Born Kyle Peko on July 23, 1993 in La Habra, Calif.

KYLE PEKO'S (GAME-BY-GAME
Date Opp W/L P/S Tot Solo Asst Sk - Yds QBP TFL Int- Yds - TD PD FF FR- Yds SpT	Oct 7
Dec 4	2019 Buffalo Bills Date Opp W/L P/S Tot Solo Asst Sk - Yds QBP TFL Int - Yds - TD PD FF FR - Yds SpT Sept. 29 NE L p 1 0 0.0 0.0 0 0 0 0 0 0
Sept. 11 Lac W PS Sept. 17 Dal W p 0 0 0 0.0 0 0 0 0 0 0 0 0 0 0 0 0 0 0	2019 Denver Broncos Date Opp W/L P/S Tot Solo Asst Sk - Yds QBP TFL Int- Yds - TD PD FF FR- Yds SpT
Nov. 12 NE L PS Nov. 26 @ Oak L PS Nov. 26 Oak L IA Dec. 3 @ Mia L p 2 1 1 0.0 0 0 0 0 0 0 0 0 0 0 0 0 Dec. 10 NYJ W p 2 2 0 0.0 0 0 0 0 0 0 0 0 0 0 0 0 Dec. 4 @ Ind W p 0 0 0 0.0 0 0 0 0 0 0 0 0 0 0 0 Dec. 24 @ Was L p 1 0 1 0.0 0 0 0 0 0 0 0 0 0 0 0	2021 Tennessee Titans
Dec. 21 KC L p 1 1 0 0.0 0.0 0.0 0 0 0 0 0 0 0 0 0 0 0	Nov14 NO W p 3 1 2 0.0 0.0 1 0
Waived by the Broncos on Sept. 11, 2018 and signed to the Bills practice squad on Sept. 12, 2018 Sept. 16 LAC L PS Sept. 23 @ Min W PS Sept. 30 @ GB L PS	Jan 9 @ Hou Totals 6-3 5/2 4 2 2 0.0 0.0 3 0 0 0 0 0 0 0 0

					K	YLE	PEK	0'5	NFL	STA	IISI	ics							
REGU	LAR SEASON			TAC	KLES						/IBLE	IBLES							
Year	Team	GP	GS	Tot	Solo	Asst	Sk	Yds	QBP	TFL	No	Yds	Lg	TD	PD	FF	FR	Yds	SpT
2016	Denver	1	0	2	2	0	0.0	0.0	0	0	0	0	0	0	0	0	0	0	0
2017	Denver	6	0	6	4	2	0.0	0.0	0	0	0	0	0	0	0	0	0	0	0
2018	DEN/BUF	0	0				F	ractice	e Squa	d									
2019	BUF/DEN	6	0	5	1	4	0.0	0.0	0	0	0	0	0	0	0	0	0	0	0
2020	Denver)pt Οι	ıt - CC	VID-19	9									
2021	Tennessee	5	2	4	2	2	0.0	0.0	3	0	0	0	0	0	0	0	0	0	0
NFL Totals		18	2	17	9	8	0.0	0.0	3	0	0	0	0	0	0	0	0	0	0
a																•			

Single-Game Highs

Tackles - 3 vs. New Orleans (11/14/21)



85 PRUITT

TIGHT END • 6'2" • 245 LBS • COLLEGE: SOUTHERN ILLINOIS

ACQUIRED: FREE AGENT - 2018 • NFL EXPERIENCE (NFL/TITANS): 6/4

HOMETOWN: SOUTH BEND, IND.

GAMES PLAYED/GAMES STARTED: 77/25 (PLAYOFFS: 5/2)

PRO: The Titans signed MyCole Pruitt from the Houston Texans' practice squad following Week 1 of the 2018 season. In his first two seasons with the club, he became an increasingly important member of the offense's tight end rotation, primarily excelling as a blocker. The 6-foot-2-inch, 245-pounder appeared in 31 games with 11 starts from 2018 through 2019 and totaled 15 receptions for 192 yards and two touchdowns. The Southern Illinois product was originally selected by the Minnesota Vikings in the fifth round of the 2015 NFL Draft and has also spent time with the Chicago Bears, Buffalo Bills and Houston Texans.

CAREER HIGHLIGHTS:

- In 2019, he played in all 16 games for the second time in his career and set a career high with 10 starts. He posted six receptions for 90 yards and one touchdown, and he added four catches for 28 yards in three playoff games (one start).
- In his first season with the Titans in 2018, Pruitt tallied nine catches for a career-best 102 yards with a touchdown.
- As a rookie in 2015, Pruitt saw action in all 16 games and grabbed 10 receptions for 89 yards.

TITANS TIDBITS:

• The name MyCole has a unique origin. Pruitt's mother's name is Colette. Cole means "people's victory" in Greek baby names. She named him MyCole for My-Victory. MyCole is his mother's victory.

CAREER TRANSACTIONS:

- The South Bend, Ind., native was originally selected by the Minnesota Vikings in the fifth round (143rd overall) of the 2015 NFL Draft.
- Waived by the Vikings on Nov. 8, 2016 and signed to the team's practice squad two days later.
- Signed by the Chicago Bears to their active roster from the Vikings' practice squad on Dec. 13, 2016.
- Waived by the Bears on Sept. 2, 2017.
- Signed by the Buffalo Bills to their practice squad on Sept. 4, 2017.
- Waived from the Bills practice squad on Sept. 14, 2017.
- Signed by the Houston Texans to their practice squad on Sept. 16, 2017.
- Signed by the Texans to their active roster from the practice squad on Dec. 5, 2017.
- Waived by the Texans on Sept. 2, 2018 and signed to the team's practice squad two days later.
- Signed by the Titans to their active roster from the Texans' practice squad on Sept. 10, 2018.
- Signed by the Titans to their practice squad on Sept. 3, 2021.
- Activated from the practice squad to the active roster standard elevation on Sept. 11, 2021.
- Signed to the Titans active roster from the practice squad on Sept. 13,

SEASON RECAPS:

2021 (14/7 - Tennessee): Tied for the team lead with a career-best three receiving touchdowns. Has tied for the team lead in special teams tackles once in 2021 (at NYJ).

- Against Arizona (9/12), started at tight end.
- At Seattle (9/19), played as a reserve at tight end and posted careerhighs with three receptions and 43 receiving yards.
- Against Indianapolis (9/26), saw action as a reserve at tight end and caught one pass for seven yards. Kept the Titans' final scoring drive alive with a seven-yard reception on third-and-four in the final quarter.

- At N.Y. Jets (10/3), started at tight end and caught one pass for 14 yards. Also added a two-point conversion reception. Registered a special teams tackle on coverage units. Made the score 17-10 with a two-point conversion reception in the fourth quarter.
- At Jacksonville (10/10), played as a reserve at tight end and snared a 14-yard touchdown reception. Increased the Titans' advantage to 21-13 with a 14-yard touchdown catch over the middle in the second quarter.
- Against Buffalo (10/18), saw action as a reserve at tight end and on special teams.
- Against Kansas City (10/24), played as a reserve at tight end and caught two passes for 27 yards with a touchdown. Gave the Titans an early 7-0 lead with a five-yard touchdown catch from Derrick Henry in the first quarter. Helped set up a Titans' field goal with a 22-yard catch over the middle in the second quarter.
- At Indianapolis (10/31), started at tight end and snared two receptions for 22 yards.
- At L.A. Rams (11/7), started at tight end.
- Against New Orleans (11/14), started at tight end and hauled in a touchdown reception. Hauled in a two-yard touchdown toss to give the Titans a 20-6 lead early in the third stanza.
- Against Houston (11/21), started at tight end.
- At New England (11/28), played as a reserve at tight end and snared one reception for 10 yards.
- Against Jacksonville (12/12), saw action as a reserve at tight end and caught one pass for five yards.
- At Pittsburgh (12/19), started at tight end and caught one pass for one vard.

2020 (11/4, 1/0 - Tennessee): Played in 11 games with four starts at tight end and caught five passes for 49 yards with two touchdowns. Added another touchdown on a fumble recovery. Was inactive for three games. Missed two games while on the reserve/COVID-19 list. Saw action as a reserve in the postseason contest.

- At Denver (9/14), started at tight end and snared a one-yard touchdown reception. Evened the score at 7-7 with an acrobatic one-yard touchdown grab from Ryan Tannehill in the second quarter.
- At Minnesota (9/27), saw action as a reserve at tight end and tied a career-best with two catches for 16 yards.
- Against Cleveland (12/6), started at tight end and hauled in a 22-yard touchdown reception. Scored another touchdown on a fumble recovery. Scored two touchdowns in a game for the first time in his career. Got open over the middle and hauled in a 22-yard touchdown pass early in the third quarter. Scooped up an A.J. Brown fumble and rumbled three yards for a touchdown in the third stanza.
- At Jacksonville (12/13), played as a reserve at tight end and helped open holes for Titans' rushers to gain 249 yards on the ground, including a 215-yard performace by Derrick Henry.
- At Houston (1/3), saw action as a reserve at tight end and blocked for Derrick Henry to gain a franchise-record 250 rushing yards in the Titans' division-clinching victory and in the process become the eighth player in NFL history to eclipse 2,000 rushing yards in a season.

2019 (16/10, 3/1 - Tennessee): Played in all 16 games with 10 starts at at tight end and collected six receptions for 90 yards with a touchdown. Registered a special teams tackle on coverage units. Played in all three postseason contests with a start at tight end and notched four catches for 28 yards. Tied for the team lead in receptions once (at NE). Tied for the team lead in special teams tackles once (vs. BUF).

• Against Buffalo (10/6), started at tight end. Notched a special teams

tackle on coverage units.

- Against L.A. Chargers (10/20), started at tight end and helped the offense amass 403 total yards.
- Against Kansas City (11/10), started at tight end and helped open holes for Titans' rushers to gain 225 yards on the ground.
- Against Jacksonville (11/24), saw action as a reserve at tight end and snared one pass for 20 yards.
- At Oakland (12/8), started at tight end and hauled in one pass for a career-long 42 yards. Set up a Titans touchdown by getting open down the seam and hauling in a 42-yard reception in the third stanza.
- Against Houston (12/15), started at tight end and helped open holes for Titans' rushers to gain 163 yards on the ground.
- Against New Orleans (12/22), started at tight end and caught two passes for 15 yards.
- At Houston (12/29), played as a reserve at tight end and caught two passes for 13 yards with a touchdown. Gave the Titans a 14-7 lead with a one-vard touchdown grab early in the second quarter.
- At New England (1/4), tied for the team lead with two catches for four yards.
- At Baltimore (1/11), started at tight end and grabbed one pass for 15 yards.
- At Kansas City (1/19), played as a reserve at tight end and snared one pass for nine yards.
- **2018 (15/1 Tennessee):** Played in 15 games with one start at tight end in his first season with the Titans. Registered nine receptions for a careerbest 102 yards with a touchdown. Joined the Titans in Week 2 from the Texans' practice squad. Registered his first career touchdown reception against Washington (12/22/18).
- At Indianapolis (11/18), played as a reserve at tight end and caught one pass for 19 yards. Set up the Titans' touchdown with an acrobatic 19-yard catch down to the Colts' one-yard line in the fourth quarter.
- At Houston (11/26), saw action as a reserve at tight end and caught one pass for 13 yards.
- Against N.Y. Jets (12/2), played as a reserve at tight end and caught one pass for four yards.
- Against Jacksonville (12/6), saw action as a reserve at tight end and snared one reception for nine yards.
- At N.Y. Giants (12/16), played as a reserve at tight end and hauled in one reception for two yards.
- Against Washington (12/22), started at tight end and snared two receptions for 29 yards with a touchdown. Kickstarted a Titans' scoring drive with a 27-yard catch over the middle late in the third quarter. Gave the Titans a 19-16 lead with his first career touchdown catch, a two-yard play-action reception for the winning score, in the final stanza.
- Against Indianapolis (12/30), played as a reserve at tight end and caught two passes for 26 yards.
- 2017 (1/0 Houston): Saw action in one game as a reserve tight end. Was inactive for one contest before being placed on injured reserve on Dec. 19, 2017. Spent 10 weeks on the Texans' practice squad. Spent the first week on the Buffalo Bills' practice squad.
- 2016 (2/0 Minnesota; 2/0 Chicago): Appeared in two games as a reserve with the Vikings and caught one pass for seven yards. Was inactive for six games. Spent five weeks on the Vikings' practice squad before signing to the Bears' active roster. Saw action in two games as a reserve with the Bears and snared one reception for six yards. Was inactive for one contest.
- Against N.Y. Giants (10/3), caught one pass for a seven-yard gain as a member of the Vikings.
- At Minnesota (1/1), recorded one reception for six yards in the season finale as a member of the Bears.

2015 (16/3, 1/1 - Minnesota): Played in all 16 games as a rookie and logged three starts. Hauled in 10 receptions for 89 yards. Started his first career postseason game and amassed two receptions for 22 yards.

 At Arizona (12/10), tied a career-high two receptions for a career-high 36 receiving yards.

COLLEGE:

- Played four seasons (2011-14) at Southern Illinois and finished his career as the Missouri Valley Football Conferences' all-time leader in career receptions (211), receiving yards (2,601) and receiving touchdowns (25) among tight ends. Named the best tight end in the history of the Missouri Valley Football Conference as part of the conference's 30-year anniversary.
- Named a consensus First-Team All-American following the 2013 and 2014 seasons. Was twice named the CFPA's FCS Tight End of the Year (2013, 2014).
- Holds the Southern Illinois career record with 221 receptions and the Southern Illinois single-season record with 81 receptions.
- As a senior (2014), named first-team All-American by the Associated Press, AFCA, ADA, The Sports Network and Walter Camp Foundation and was a first-team All-MVFC selection. Posted a school record and led the MVFC with 81 receptions. Had 13 touchdown receptions, including at least one in every MVFC game.
- As a junior (2013), started 10 games, but missed the final two games
 of the season after playing the second half against Missouri State with a
 broken leg. Led the MVFC and was third in the nation with 48 receptions by
 a tight end. Led the MVFC and was second in the nation with 601 receiving
 yards by a tight end. Finished third in the MVFC with 4.8 receptions per
 game.
- As a sophomore (2012), started all 11 games at tight end and led the team with 49 receptions, 577 receiving yards and four touchdown receptions.
- As a redshirt freshman (2011), started eight games, including the final seven games of the season and led the team in receptions, receiving yards and receiving touchdowns.
- Graduated in December 2014 from Southern Illinois with a bachelor's degree in industrial technology.

- Attended Kirkwood (Mo.) High School and named all-conference three times as a defensive end and as a tight end as a senior.
- As a senior, caught 30 passes for 397 yards and six touchdowns and posted 50 tackles, 14 tackles for a loss and six sacks.
- His team advanced to the second round of the playoffs in his junior season, and went 10-1 and made the state playoffs during his sophomore year.
- Played volleyball, track and field and basketball in high school, leading his basketball team to a 2008-09 district title.
- Follow Pruitt on Twitter and on Instagram at @flyycole_x4.
- Born MyCole Pruitt on March 24, 1992 in South Bend, Ind.

					My	/COLI	E PRI	UITT	"S TI	TANS	G/	ME	-BY	-GAN	ИE				
2018 Ten	nesse	e Titans			RE	CEIVING				2020 Ten	nesse	e Titans			RE	CEIVING			
Date		Орр.	W/L	P/S	No	Yds	Avg	Lg	TD	Date		Орр.	W/L	P/S	No	Yds	Avg	Lg	TD
Sept 16		Hou	W	р	0	0	-	0	0	Sept 14	@	Den	W	S	1	1	1.0	1	1
Sept 23	@	Jax	W	p	0	0	-	0	0	Sept 20		Jax	W	р	0	0	-	0	0
Sept 30		Phi	W	р	0	0	-	0	0	Sept 27	@	Min	W	р	2	16	8.0	10	0
Oct 7	@	Buf	L	р	0	0	-	0	0	Oct 13		Buf	W	R/C					
Oct 14		Bal	L	р	0	0	-	0	0	Oct 18		Hou	W	R/C					
Oct 21	@	LAC	L	р	0	0	-	0	0	Oct 25		Pit	L	S	0	0	-	0	0
Nov 5	@	Dal	W	р	0	0	-	0	0	Nov 1	@	Cin	L	S	0	0	-	0	0
Nov 11		NE	W	р	0	0	-	0	0	Nov 8		Chi	W	р	0	0	-	0	0
Nov 18	@	Ind	L	р	1	19	19.0	19	0	Nov 12		Ind	L	IA					
Nov 26	@	Hou	L	р	1	13	13.0	13	0	Nov 22	@	Bal	W	IA					
Dec 2		NYJ	W	р	1	4	4.0	4	0	Nov 29	@	Ind	W	IA					
Dec 6		Jax	W	р	1	9	9.0	9	0	Dec 6		Cle	L	S	1	22	22.0	22t	1
Dec 16	@	NYG	W	р	1	2	2.0	2	0	Dec 13	@	Jax	W	р	0	0	-	0	0
Dec 22		Was	W	S	2	29	14.5	27	1	Dec 20		Det	W	р	1	10	10.0	10	0
Dec 30		Ind	L	р	2	26	13.0	17	0	Dec 27	@	GB	L	р	0	0	-	0	0
Totals			9-6	15/1	9	102	11.3	27	1	Jan 3	@	Hou	W	р	0	0	-	0	0
		_								Totals			11-5	11/4	5	49	9.8	22t	2
2019 Ten	nesse					CEIVING				Playoffs								_	
Date	_	Opp.	W/L	P/S	No	Yds	Avg	Lg	TD	<u>Jan 10</u>		Bal	L	p	0	0	-	0	0
Sept 8	@	Cle	W	p	0	0	-	0	0	Totals			0-1	1/0	0	0	0.0	0	0
Sept 15	_	Ind	L	S	0	0	-	0	0	0004 T		- T'			DE.	0511/11/0			
Sept 19	@	Jax	L	р	0	0	-	0	0	2021 Ten	nesse		W/L	D/C		CEIVING	A	1	TD
Sept 29	@	Atl	W	p	0	0	-	0	0	Date Cart 40		Opp.		P/S	No	Yds	Avg	Lg	TD_
Oct 6		Buf	L	S	0	0	•	0	0	Sept 12	@	Ari	L W	S	0	0	-	0	0
Oct 13	@	Den	L	S	0	0	-	0	0	Sept 19	@	Sea	W	р	3 1	43 7	14.3	22 7	0
Oct 20		LAC TB	W	S S	0	0	-	0	0	Sept 26 Oct 3	@	Ind NYJ		p S	1	7 14	7.0 14.0	7 14	0
Oct 27	@				•	•	•	•	•		@		L W		1				
Nov 3	@	Car KC	L	S S	0	0	-	0	0	Oct 10	w	Jax	W	р		14	14.0	14t	1
Nov 10 Nov 24			W		0 1	20	20.0	0 20	0	Oct 18 Oct 24		Buf KC	W	р	0 2	0 27	13.5	0 22	0 1
Dec 1	@	Jax Ind	W	p	0	0	20.0	0	0	Oct 24	@	Ind	W	p S	2	22	11.0	14	0
Dec 1	@	Oak	W	p S	1	42	42.0	42	0	Nov 7	@	LAR	W	S	0	0	11.0	0	0
Dec 8	w	Hou	VV L	S	0	0	42.0	0	0	Nov 14	w	NO	W	S	1	2	2.0	2t	1
Dec 13		NO	L	S	2	15	7.5	10	0	Nov 21		Hou	VV L	S	0	0	2.0	0	0
Dec 22 Dec 29	@	Hou	W	D	2	13	6.5	12	1	Nov 21	@	NE	Ĺ	D	1	10	10.0	10	0
Totals	w.	Hou	9-7	16/10	6	90	15.0	42	1	Dec 12	۳	Jax	W	p p	1	5	5.0	5	0
Playoffs			3-1	10/10	U	30	13.0	74	'	Dec 12	@	Pit	L VV	S	1	1	1.0	1	0
	@	NE	W	р	2	4	2.0	4	0	Dec 23		SF	-	Ü			1.0		•
.lan 4	9	Bal	W	S	1	15	15.0	15	0	Jan 2		Mia							
Jan 4 Jan 11	@			_							_								
Jan 11	@ @		ï	n	1	9	9.0	9	0	Jan 9	(a)	Hou							
Jan 11 Jan 19	@	KC	2-1	р 3/1		9 28	9.0 7.0	9 15	0	Jan 9 Totals	@	Hou	9-5	14/7	14	145	10.4	22	3
Jan 11			2-1	р 3/1	4	9 28	9.0 7.0	9 15	0	Jan 9 Totals	@	Hou	9-5	14/7	14	145	10.4	22	3

MyCOLE PRUITT'S NFL STATISTICS REGULAR SEASON RECEIVING RUSHING Year Team GP GS No Yds TD Att Yds Avg TD Avq Lg Lg Minnesota 8.9 MIN/CHI 6.5 Houston Tennessee 11.3 Tennessee 15.0 Tennessee 9.8 22t Tennessee 10.4 **NFL Totals** 10.6 **PLAYOFFS RECEIVING RUSHING** GP TD Year Team GS No Yds TD Att Yds Avg Lg Avg Lg Minnesota 11.0 Tennessee 7.0 Tennessee **NFL Totals** 8.3

Single-Game Highs

Receptions - 3 at Seattle (9/19/21)

Receiving Yards - 43 at Seattle (9/19/21)

Long Reception - 42 at Oakland (12/8/19)

Touchdowns - 1 (Seven times, last vs. New Orleans 11/14/21)

Playoff Single-Game Highs

Receptions - 2 (Twice, last at New England 1/4/20)

Receiving Yards - 22 vs. Seattle (1/10/16) Long Reception - 18 vs. Seattle (1/10/16)


Additional Statistics

Special Teams Tackles - 1 (2015), 1 (2016), 1 (2019), 1 (2021)

Kickoff Returns - 1 for 12 vards (2015)

Fumble Recovery For Touchdown - 1 vs. Cleveland (12/6/20)

Two-Point Conversion Reception - 1 at N.Y. Jets (10/3/21)



72 DAVID QUESSENBERRY

OFFENSIVE LINEMAN • 6'5" • 305 LBS • COLLEGE: SAN JOSE STATE ACQUIRED: FREE AGENT - 2018 • NFL EXPERIENCE (NFL/TITANS): 3/2

HOMETOWN: LA JOLLA, CALIF.

GAMES PLAYED/GAMES STARTED: 32/20 (PLAYOFFS: 1/1)

PRO: The Titans signed offensive lineman David Quessenberry to the practice squad during Week 2 of the 2018 season. The 6-foot-5-inch, 305-pounder enjoyed his most successful season in 2020 when he appeared in 12 games with six starts at left tackle. The San Jose State product was originally drafted by the Houston Texans in the sixth round (176th overall) of the 2013 NFL Draft. He spent his rookie season on injured reserve, and spent the 2014-16 seasons on reserve/non-football illness list after being diagnosed with non-Hodgkin's lymphoma in June 2014. He was medically cleared and returned to action in 2017 as a member of the Texans practice squad. He was signed to the active roster on Dec. 19, 2017 and appeared in two contests for Houston. Quessenberry spent majority of the 2018 season on the Titans' practice squad, and in 2019 he spent time on the team's active roster and practice squad. The La Jolla, Calif., native appeared in four games in 2019 and caught his first career touchdown.

CAREER HIGHLIGHTS:

- In 2020, Quessenberry saw action in a career-high 12 games with a career-best six starts at left tackle and helped open holes for Derrick Henry become the eighth player in NFL history to surpass 2,000 rushing yards in a season.
- In 2019, Quessenberry appeared in a then career-high four games for the Titans and caught his first career touchdown on a one-yard catch.

TITANS TIDBITS:

- Quessenberry was diagnosed with non-Hodgkin's lymphoma in June 2014. He returned to Houston's practice squad in 2017 and made his NFL debut in Week 16 of the 2017 season.
- Won the Professional Football Writers of America's 2017 George Halas Award, given to a player, coach or staff member in the NFL who overcomes adversity to succeed.
- His father, David Sr., graduated from the Naval Academy in 1980 where he played football for the Midshipmen.
- His younger brother, Paul, played defensive end and linebacker for Navy.
- His youngest brother, Scott, was an offensive lineman at UCLA and currently plays for the Los Angeles Chargers.

CAREER TRANSACTIONS:

- The La Jolla, Calif., native was selected by the Houston Texans in the sixth round (176th overall) of the 2013 NFL Draft.
- Placed on reserve/non-football illness list on Aug. 25, 2014.
- Placed on reserve/non-football illness list on Sept. 1, 2015.
- Placed on reserve/non-football illness list on May 31, 2016.
- Reinstated by the Texans on Feb. 7, 2017.
- Waived by the Texans on Sept. 2, 2017 and added to the team's practice squad a day later.
- Signed to the Texans active roster from the practice squad on Dec. 19, 2017.
- Waived by the Texans on Sept. 1, 2018.
- Signed by the Titans to the practice squad on Sept. 11, 2018.
- Signed by the Titans to a future's contract on Jan. 1, 2019.
- Waived by the Titans on Oct. 7, 2019 and signed to the team's practice squad a day later.
- Signed by the Titans to a future's contract on Jan. 20, 2020.
- Waived by the Titans on Sept. 5, 2020 and signed to the team's practice squad a day later.
- Activated from the practice squad to the active roster COVID-19 replacement on Oct. 13, 2020.

- Activated from the practice squad to the active roster standard elevation on Oct. 24, 2020.
- Signed to the Titans active roster from the practice squad on Oct. 27, 2020.

SEASON RECAPS:

2021 (14/14 - Tennessee):

- Against Arizona (9/12), started at right tackle.
- At Seattle (9/19), started at right tackle and helped open holes for Derrick Henry to rush for 182 yards.
- Against Indianapolis (9/26), started at right tackle and blocked for Titans' rushers to gain 180 yards on the ground.
- At N.Y. Jets (10/3), started at right tackle.
- At Jacksonville (10/10), started at right tackle and helped block for Derrick Henry to amass 130 yards on the ground with three rushing touchdowns.
- Against Buffalo (10/18), started at right tackle and was a part of an offensive front that did not allow a sack on 29 pass attempts. Helped open holes for Derrick Henry to amass 143 rushing yards and three scores on 23 carries
- Against Kansas City (10/24), started at right tackle and helped block for an offense that registered 369 total yards while only allowing one sack on 28 pass attempts.
- At Indianapolis (10/31), started at right tackle and helped the offense amass 340 total yards in the victory.
- At L.A. Rams (11/7), started at right tackle.
- Against New Orleans (11/14), started at right tackle.
- Against Houston (11/21), started at right tackle.
- At New England (11/28), started at right tackle and opened holes for Titans ball carriers to amass 270 yards on the ground, including two 100yard rushers.
- · Against Jacksonville (12/12), started at right tackle.
- At Pittsburgh (12/19), started at right tackle and helped block for Titans' ball carriers to amass 201 rushing yards.

2020 (12/6, 1/1 - Tennessee): Played in a career-high 12 games with a career-best six starts at left tackle and helped Derrick Henry become the eighth player in NFL history to eclipse 2,000 rushing yards in a season. Spent four weeks on the team's practice squad. Was elevated to the active roster from the practice squad on gameday twice. Started the postseason contest at left tackle. Started his first career NFL contest at Indianapolis (11/29/20).

- At Baltimore (11/22), entered the game as a reserve at left tackle in the fourth quarter after Ty Sambrailo left the game with an injury.
- At Indianapolis (11/29), made his first career NFL start at left tackle and blocked for Titans' rushers to gain 229 yards on 45 carries. Member of an offensive front that allowed just one sack on 22 pass attempts.
- At Jacksonville (12/13), started at left tackle and helped open holes for Titans' rushers to gain 249 yards on the ground, including a 215-yard performace by Derrick Henry.
- Against Detroit (12/20), started at left tackle and helped block for Titans' ball carriers to gain 195 yards and score three touchdowns on the ground.
- At Houston (1/3), started at left tackle and blocked for Derrick Henry to gain a franchise-record 250 rushing yards in the Titans' division-clinching victory and in the process become the eighth player in NFL history to eclipse 2,000 rushing yards in a season.
- Against Baltimore (1/10), made his first career postseason start at left tackle in his playoff debut.

2019 (4/0 - Tennessee): Played in a career-high four games as a reserve

and snared a touchdown reception. Was inactive for one contest. Spent the final 14 weeks, including all three postseason contests, on the Titans' practice squad.

- At Cleveland (9/8), made his Titans debut as a reserve on special teams.
- Against Indianapolis (9/15), played as a reserve and hauled in his first career touchdown reception. Evened the score at 7-7 with his first career reception, a one-yard touchdown catch, on the first play of the second quarter.
- At Jacksonville (9/19), saw limited action as an extra tight end.
- At Atlanta (9/29), played as a reserve on special teams and as an extra tight end.

2018 (0/0 - Tennessee): Spent the final 15 games of the season with the Titans on the practice squad.

2017 (2/0 - Houston): Spent majority of the season on the practice squad before being signed to the active roster Week 16. Appeared in the final two contests

- Against Pittsburgh (12/25), made his NFL debut three years after being diagnosed with lymphoma and served as a team captain.
- At Indianapolis (12/31), saw action as an extra tackle.

2016 (0/0 - Houston): Spent the entire season on the reserve/non-football illness list.

2015 (0/0 - Houston): Spent the entire season on the reserve/non-football illness list.

2014 (0/0 - Houston): Spent the entire season on the reserve/non-football illness list.

2013 (0/0 - Houston): Was inactive for the season opener at San Diego (9/9) before being placed on injured reserve Sept. 10.

COLLEGE:

- In four seasons at San Jose State (2009-12), Quessenberry appeared in 49 games, starting the final 37 contests he appeared in at left tackle.
- As a senior (2012), started all 12 games at left tackle and earned All-Western Athletic Conference first-team honors. Became the first offensive lineman in program history to play in the Senior Bowl after recording 32 touchdown-resulting blocks. Named a finalist for the Burlsworth Trophy, given to the top FBS player that began his career as a non-scholarship player.
- As a junior (2011), started all 12 games at left tackle and earned secondteam All-WAC honors as a junior.
- As a sophomore (2010), started all 13 games after taking over left tackle duties. Also contributed on special teams as a punt protector and lineman on kick-scoring tries. Placed on scholarship prior to the beginning of the season after walking on as a freshman.
- As a redshirt freshman (2009), played in all 12 games as a reserve offensive tackle and extra tight end.
- · As a freshman (2008), redshirted.
- Graduated from San Jose State in December 2012 with a degree in history.

PERSONAL:

- Attended La Costa Canyon (Calif.) High School where he helped lead the Mavericks to a 7-4 record as a senior.
- As a junior, the 6-foot-3 inch, 190-pounder helped the Mavericks reach a 9-3 record. He grew two inches and added 35 pounds to his frame following his junior season.
- · Also lettered in lacrosse.
- Follow Quessenberry on Twitter and Instagram at @davidqberry.
- Born David Quessenberry on Aug. 24, 1990 in La Jolla, Calif.

DAVID QUESSENBERRY'S NFL STATISTICS

REGU	LAR SEASON			
Year	Team	GP	GS	
2017	Houston	2	0	
2019	Tennessee	4	0	
2020	Tennessee	12	6	
2021	Tennessee	14	14	
NFL T	otals	32	20	

PLAYOFFS

Year	Team	GP	GS	
2020	Tennessee	1	1	
NFL T	otals	1	1	

Starts Breakdown:

2020 - LT 6 (Playoffs - LT 1); 2021 - RT 14

Additional Career Statistics

Misc. Tackles - 2 (2021)

Receptions - 1-yard touchdown (vs. Indianapolis 9/15/19) Forced Fumbles - 1 (2021)



75 RADUNZ

OFFENSIVE LINEMAN • 6'6" • 301 LBS • COLLEGE: NORTH DAKOTA STATE ACQUIRED: 2ND ROUND - 2021 • NFL EXPERIENCE (NFL/TITANS): ROOKIE

HOMETOWN: BECKER, MINN.

GAMES PLAYED/GAMES STARTED: 9/0 (PLAYOFFS: 0/0)

PRO: The Titans used their second-round selection in the 2021 NFL Draft on technically-sound offensive lineman Dillon Radunz with the expectation that he would compete for playing time along the offensive front as a rookie. The 6-foot-6-inch, 301-pounder brings athleticism and versatility to the position group. A native of Becker, Minn., Radunz declared for the NFL Draft after North Dakota State's lone fall game his senior season, choosing to forego the Bisons' spring football schedule. He started 32 collegiate games at NDSU and was a member of four Missouri Valley Football Conference championship teams and three NCAA Division I football national championships.

TITANS TIDBITS:

- Radunz has a long history with the jersey number 75. At Becker (Minn.) High School, No. 75 was passed down from the previous player of the year to him. After he won the player of the year award, he passed it on to the next winner. Then he was issued the number at North Dakota State and later passed it on to his younger brother, Nick.
- The community fellowship program Alcoholics Anonymous has a special place in Radunz's life due to his father's struggles with alcoholism. His father, Jeff, passed away at the age of 45 in an alcohol-related incident when Dillon was 12.
- During the COVID-19 pandemic in 2020-21, Radunz took up golfing and went hog hunting for the first time in Oklahoma. He is also trying to learn how to play the guitar.

CAREER TRANSACTIONS:

 The Becker, Minn., native was selected by the Titans in the second round (53rd overall) of the 2021 NFL Draft.

SEASON RECAPS:

2021 (9/0): Made his NFL debut at Seattle (9/19/21).

- Against Arizona (9/12), was inactive.
- At Seattle (9/19), saw action in his first NFL contest on special teams.
- Against Indianapolis (9/26), was inactive.
- At N.Y. Jets (10/3), was inactive.
- At Jacksonville (10/10), played as a reserve on special teams.
- Against Buffalo (10/18), saw action as a reserve on special teams.
- Against Kansas City (10/24), saw significant action at left guard after Rodger Saffold III left the game with an injury. Played limited snaps at right guard after Nate Davis left the game briefly with an injury. Helped block for an offense that registered 369 total yards while only allowing one sack on 28 pass attempts.
- At Indianapolis (10/31), entered the game at right guard late in the third quarter after Nate Davis left with an injury.
- At L.A. Rams (11/7), saw action on special teams and as an extra tight end in jumbo sets.
- Against New Orleans (11/14), was inactive.
- Against Houston (11/21), saw limited action as a reserve on special teams.
- At New England (11/28), played as a reserve at left guard for the final series.
- Against Jacksonville (12/12), was inactive.
- At Pittsburgh (12/19), saw action as a reserve on special teams.

COLLEGE:

 Played parts of four seasons at North Dakota State and saw action in 33 career games with 32 starts. Was a member of four Missouri Valley Football Conference championship teams and three NCAA Division I

football national championships. Selected as a two-time FCS All-American and 2019 consensus first-team pick.

AS A SENIOR (2020), made his 32nd consecutive and final start at left tackle for the Bison in the Oct. 3 season opener against Central Arkansas and helped the Bison rush for 276 yards in the 39-28 victory. Received his 2021 Reese's Senior Bowl invitation in the postgame locker room. Announced during fall camp that he would graduate in December and pursue a professional football career rather than returning for the spring Missouri Valley Football Conference schedule.

AS A JUNIOR (2019), was a consensus first team All-American by the Associated Press, AFCA, STATS, HERO Sports, FCS Athletic Directors Association, Walter Camp Football Foundation, Phil Steele and Athlon Sports. Named All-Missouri Valley Football Conference first team after starting all 16 games at left tackle. In 12 regular season games, played 682 snaps with 63 knockdowns and zero sacks allowed. NDSU rushed for a school-record 4,601 yards and ranked fourth in the FCS with 287.6 rushing yards per game while leading the FCS in tackles for loss allowed (3.56/game). Was a part of an extra point unit that scored three two-point conversions.

- At Youngstown State (11/2), named Missouri Valley Conference Offensive Lineman of the Week after having zero missed assignments or pressures allowed as the Bison rushed for 251 yards and 7.4 yards per carry.
- Against South Dakota (11/16), named Missouri Valley Conference Offensive Lineman of the Week after grading 100 percent with eight knockdowns and zero sacks as the Bison put up 700 total yards, including 419 yards on the ground.

AS A SOPHOMORE (2018), named All-Missouri Valley Football Conference second team after starting all 15 games at left tackle. Selected HERO Sports FCS sophomore All-American. In 11 regular season games, played 626 snaps with 27 knockdowns and three sacks allowed. Helped block for the No. 1 rushing attack in the Missouri Valley averaging 286.2 yards per game and 6.4 yards per carry. The Bison also led the conference and were Top 10 in FCS for fewest tackles for loss allowed (3.60/game) and sacks allowed (0.8/game).

• Against Delaware (9/22), named Missouri Valley Conference Offensive Lineman of the Week after helping North Dakota State put up 527 yards of total offense in a 38-10 win over eventual playoff participant Delaware. Earned a coaching grade of 97 percent on assignment and 82 percent technique against the Blue Hens.

AS A REDSHIRT FRESHMAN (2017), played 15 snaps in the opening game against Mississippi Valley State before suffering a season-ending knee injury. Dominated the line of attack and helped the Bison roll up 175 rushing yards and a 30-0 lead in the first quarter.

AS A TRUE FRESHMAN (2016), redshirted.

• Graduated in December 2020 with a bachelor's degree in industrial engineering and management from North Dakota State.

- Attended Becker (Minn.) High School and was a two-year starting left tackle for the back-to-back Minnesota Class 4A state champions in 2014 and 2015. His team went 25-1 over the two title-winning seasons.
- As a senior (2015), was a Top 10 finalist for Mr. Football in Minnesota while helping pave the way for a team that rushed for 3,091 yards and

passed for 2,251 yards with 77 touchdowns.

- In 2015, was a team captain and district MVP who earned all-state recognition from the Associated Press, KARE-11 TV and Minnesota Vikings along with all-conference and all-metro honors.
- As a defensive lineman finished his high school career with 99 solo tackles and 64 assisted tackles, including 14 quarterback sacks.
- Was named all-conference in basketball, where he was a three-year starter.
- Also competed in track and field and was a sixth-place finisher in the shot put at the 2015 Class 2A state meet.
- Has an older sister, Danielle, and a younger brother, Nick, who is an offensive lineman who joined the North Dakota State football program in spring 2020.
- Last name is pronounced RAY-dinz.
- Follow Radunz on Twitter at @DillonRadunz.
- Follow Radunz on Instagram at @dillon.radunz.
- Born Dillon Jeffrey Radunz on March 28, 1998 in St. Cloud, Minn.

DILLON RADUNZ'S COLLEGE STATISTICS

REGULAR SEASON

Year	Team	GP	GS	
2016	North Dakota State	Reds	hirted	
2017	North Dakota State	1	0	
2018	North Dakota State	15	15	
2019	North Dakota State	16	16	
2020	North Dakota State	1	1	
Colleg	e Totals	33	32	

Starts Breakdown:

2018 - LT 15; 2019 - LT 16; 2020 - LT 1

DILLON RADUNZ'S NFL STATISTICS

REGULAR SEASON

Year	Team	GP	GS	
2021	Tennessee	9	0	
NFI T	otals	9	0	

Additional Career Statistics

Misc. Tackles - 1 (2021)

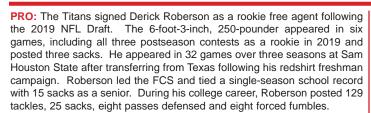


50 DERICK ROBERSON

OUTSIDE LINEBACKER • 6'3" • 250 LBS • COLLEGE: SAM HOUSTON STATE ACQUIRED: FREE AGENT - 2019 • NFL EXPERIENCE (NFL/TITANS): 3/3

HOMETOWN: SAN ANTONIO, TEXAS

GAMES PLAYED/GAMES STARTED: 16/1 (PLAYOFFS: 3/0)



CAREER HIGHLIGHTS:

- In 2020, Roberson saw action in eight games and made his first career start. He set career-highs in tackles (six), quarterback pressures (four), passes defensed (one) and forced fumbles (one).
- In 2019, Roberson played as a reserve outside linebacker in three regular season games as a rookie and collected three sacks, including two of Drew Brees.

TITANS TIDBITS:

- Roberson enjoys both painting and designing sneakers and cleats.
- Roberson is unsure how many tattoos he has at this point, but he has drawn and designed some of the ones he has inked on his body.

CAREER TRANSACTIONS:

- The San Antonio, Texas, native was signed by the Titans as a rookie free agent on May 10, 2019.
- Waived by the Titans on Aug. 31, 2019 and signed to the team's practice squad a day later.
- Signed by the Titans to their active roster from the practice squad on Oct. 19. 2019.
- Waived by the Titans on Oct. 22, 2019 and signed to the team's practice squad two days later.
- Signed by the Titans to their active roster from the practice squad on Nov. 26, 2019.

SEASON RECAPS:

2021 (5/0): Has tied for the team lead in sacks once in 2021 (vs. JAX). Has tied for the team lead in quarterback pressures once in 2021 (at NE). Has tied for the team lead in special teams tackles once in 2021 (vs. JAX). Placed on injured reserve on Sept. 28. Activated from injured reserve designated to return on Nov. 16.

- Against Arizona (9/12), played as a reserve at outside linebacker and collected a career-best three tackles. Teamed with Larrell Murchison to bring down James Conner for no gain on a rush off left tackle in the second quarter.
- At Seattle (9/19), was inactive.
- Against Indianapolis (9/26), was inactive.
- Against Houston (11/21), returned to the lineup as a reserve at outside linebacker and on special teams.
- At New England (11/28), played as a reserve at outside linebacker and recorded a career-high four tackles, including a half sack and two stops for loss. Stuffed Damien Harris for a one-yard loss on a rush up the middle in the third quarter. Stonewalled Rhamondre Stevenson for a one-yard loss on a rush off right tackle in the fourth quarter. Combined with Naquan Jones to sack Mac Jones for a 10-yard loss in the final stanza.
- Against Jacksonville (12/12), saw action as a reserve at outside linebacker and posted three tackles, including a sack and two quarterback pressures in the shutout victory. Tied for the team lead with a special teams tackle on coverage units. Dropped Trevor Lawrence for a 20-yard sack on third-and-four in the fourth quarter.

• At Pittsburgh (12/19), played as a reserve at outside linebacker.

2020 (8/1, 0/0): Appeared in eight games with one start at outside linebacker and registered six tackles, four quarterback pressures, a pass defensed, a forced fumble and three special teams stops. Was inactive for eight regular season games and the postseason contest. Tied for the team lead in quarterback pressures once at 2020 (at BAL). Led the team in special teams tackles once in 2020 (at IND). Made his first career NFL start at Baltimore (11/22/20).

- Against Houston (10/18), made his season debut as a reserve at outside linebacker.
- Against Chicago (11/8), returned to the lineup as a reserve at outside linebacker and tallied three tackles, a quarterback pressure and a pass defensed. Notched a special teams tackle on coverage units. Batted down a pass intended at the line of scrimmage that was intended for Darnell Mooney late in the third quarter.
- Against Indianapolis (11/12), played as a reserve at outside linebacker.
- At Baltimore (11/22), made his first career start at outside linebacker and totaled a tackle and a quarterback pressure.
- At Indianapolis (11/29), saw action as a reserve at outside linebacker and recorded a quarterback pressure. Led the team with two special teams tackles on coverage units.
- Against Cleveland (12/6), played as a reserve at outside linebacker and tallied a tackle.
- At Jacksonville (12/13), saw action as a reserve at outside linebacker and notched a quarterback pressure.
- Against Detroit (12/20), played as a reserve at outside linebacker and produced a tackle and a forced fumble. Forced a T.J. Hockenson fumble that was recovered by Jeffery Simmons in the third quarter.

2019 (3/0, 3/0): Saw action as a reserve in three games during his rookie campaign and collected four tackles, including three sacks. Notched a special teams tackle on coverage units. Was inactive for three games. Spent the first six weeks on the Titans' practice squad before being elevated to the active roster in Week 7. Spent Weeks 8-12 on the practice squad before being signed to the active roster prior to Week 13. Played in all three postseason contests and posted two tackles, three quarterback pressures, a stop for loss and two special teams tackles. Led or tied for the team lead in sacks twice in 2019 (vs. NO, at HOU). Tied for the team lead in quarterback pressures once in 2019 (at KC). Tied for the team lead in special teams tackles twice in 2019 (vs. HOU, at KC). Played in his first career NFL contest against Houston (12/15/19).

- Against Houston (12/15), made his NFL debut as a reserve on special teams and collected a tackle on coverage units.
- Against New Orleans (12/22), played as a reserve at outside linebacker and produced two sacks. Collected his first career sack by dropping Drew Brees for a seven-yard loss on third-and-18 in the first quarter. Shot up the middle and sacked Brees for an eight-yard loss on third-and-10 in the final quarter. Became the first Titans rookie with two or more sacks in a game since linebacker Avery Williamson accomplished the feat as a rookie against the Pittsburgh Steelers on Nov. 17, 2014.
- At Houston (12/29), saw action as a reserve at outside linebacker and recorded two tackles, including a sack. Halted a Texans' first quarter drive by sacking A.J. McCarron for an eight-yard loss on third-and-four.
- At New England (1/4), played as a reserve at outside linebacker in his postseason debut and posted a tackle for loss. Halted a Patriots' drive by stuffing James White for a four-yard loss on a third-and-15 screen pass in the third quarter.
- At Baltimore (1/11), saw action as a reserve at outside linebacker and

recorded a tackle and a quarterback pressure.

 At Kansas City (1/19), played as a reserve at outside linebacker and registered two quarterback pressures. Tied for the team lead with two special teams tackles on coverage units.

COLLEGE:

- As a senior (2018), appeared in 11 games with seven starts at Sam Houston State and recorded 68 tackles, 20.5 tackles for loss, 15 sacks, two passes defensed and five forced fumbles.
- As a junior (2017), started 13 contests for Sam Houston State and tallied 40 tackles, eight tackles for loss, 4.5 sacks, five passes defensed, one interception and one forced fumble.
- As a sophomore (2016), saw action in eight games for Sam Houston State after transferring from Texas following the 2015 season. Totaled 15 tackles, 3.5 sacks, one pass defensed and one forced fumble.
- As a redshirt freshman (2015), appeared in 10 games at Texas and registered six tackles, two sacks and one forced fumble.
- Redshirted at Texas in 2014.

- Attended Brennan (Texas) High School where he was named 4A Defensive Player of the Year and first team All-State by the Associated Press as a senior.
- Chosen as the All-Area Defensive Player of the Year by San Antonio Express-News. Ranked as the No. 9 defensive end and No. 57 overall player by Scout.com and as the No. 8 defensive end and No. 78 overall player by ESPN.

- Tallied 111 tackles, 39 tackles for loss, 20 sacks, four passes defensed, one forced fumble and three fumble recoveries as a senior.
- Follow Roberson on Twitter @DerickJRoberson.
- Born Derick Roberson on Nov. 15, 1995 in San Antonio, Texas.

									D	ΞR	RIC	K	R	0	В	Ξ	RS	60 1	V'S (GAN	ΛE	-B	Y- (GA	M	ΙE										
2019 Ten Date Sept 8 Sept 15 Sept 19 Sept 29	opp @ Cle Ind @ Jax @ Atl		P/S PS PS PS	Tot S	olo A	Asst	Sk	- Yds	QBP	TFL	Int-	Yds -	TD I	ו סי	FF	R - Y	ds S	3рТ_	Nov 8 Nov 12 Nov 22 Nov 29 Dec 6 Dec 13	Chi Ind @ Bal @ Ind Cle @ Jax	W L W W L	p p S p	3 0 1 0	2 0 1 0 1	1 0 0 0 0	0.0 0.0 0.0 0.0 0.0	0.0 0.0 0.0 0.0 0.0	1 0 1 1 0	0 0 0 0	0 0 0 0	0 0 0 0	0 0 0 0	1 (0 0 (0 0 (0 0 (0	0 0 0 0 0 0 0 0 0 0 0 0 0 0 0 0 0 0 0 0	0 0 0 0	1 0 0 2 0
Oct 6 Oct 13 Oct 20 Oct 27 Nov 3	Buf @ Den LAC TB @ Car	L W W L	PS PS IA PS																Dec 20 Dec 27 Jan 3 Totals	Det @ GB @ Hou	W		6	0 0	1	0.0	0.0	4	0	0	0	0	1 1	1 0	0	3
Nov 10	KC	W	PS																Playoffs Jan 10	Bal	L	IA														
Nov 24 Dec 1 Dec 8	Jax @ Ind @ Oak	W W W	IA																Totals 2021 Ter	nnessee '	0-1 Titans	0/0	0	0	0	0.0	0.0	0	0	0	0	0	0 0	0 0	0	0
Dec 15	Hou	L	D	0	0	0	0.0	0.0	0	0	0	0	0	0	0	0	0	1	Date	Орр		P/S	Tot S	Solo A	sst	Sk	- Yds	QBP	TFL	Int -	Yds -	TD P	D FF	FR-	Yds	SnT
Dec 22	NO	L	p	2	2	0	2.0	15.0	0	0	0	0	0	0	0	0	0	0			L	D	3	2	1	0.0	0.0	0	0	0	0		0 0		0	0
Dec 29	@ Hou	W	p.	2	2	0	1.0	8.0	0	0	0	0	0	0	0	0	0	0	Sept 19		W	ΙÁ	•	_	·		• • •	-	-	•	-	•			-	•
Totals		9-7	3/0	4	4	0	3.0	23.0	0	0	0	0	0	0	0	0	0	1	Sept 26	Ind		IA														
Playoffs																			Oct 3	@ NYJ		IR														
Jan 4	@ NE	W	р	1	1	0	0.0	0.0	0	1	0	0	0	0	0	0	0	0	Oct 10	@ Jax	W	IR														
Jan 11	@ Bal	W	p	1	1	0	0.0	0.0	1	0	0	0	0	0	0	0	0	0	Oct 18	Buf	W	IR														
Jan 19	@ KC	L	p	0	0	0	0.0	0.0	2	0	0	0	0	0	0	0	0	2	Oct 24	KC	W	IR														
Totals		2-1		2	2	0	0.0	0.0	3	1	0	0	0	0	0	0	0	2	Oct 31 Nov 7	@ Ind @ LAR	W	IR														
2020 Ten				T. (^			01	V I	000	T E1	1.7	v 1.							Nov 14	NO	W	IR	_	_	_					_			_			
Date	Opp		P/S	Tot S	010 A	ASSt	Sk	- Yds	UBP	IFL	ınt -	ras -	ו עו	ו עי	+ +	K-Y	as S	p I	Nov 21	Hou	L	р	0	0	0	0.0	0.0	0	0	0	0	0	0 () 0	0	0
	@ Den	W																	Nov 28	@ NE	L	р	4	3	1	0.5	5.0	2	2	0	0	0	0 () 0	0	0
Sept 20	Jax	W																	Dec 12	Jax	W	р	3	1	2	1.0	20.0	2	1	0	0	0	0 () 0	0	1
Sept 27	@ Min	W																	Dec 19	@ Pit	L	р	0	0	0	0.0	0.0	0	0	0	0	0	0 0	0 0	0	0
Oct 13	Buf	W		0	0	0	0.0	0.0	0	0	٥	۸	٥	٥	٥	٥	٥	٥	Dec 23	SF																
Ont 10			р	()		()	U.U	0.0	U	U	U	U	U	U	U	U	0	0	Jan 2	Mia																
Oct 18	Hou			•	٠	•	• • •													@ II																
Oct 18 Oct 25 Nov 1	Pit @ Cin	L L	ΙÀ	Ů	Ü	Ü													Jan 9 Totals	@ Hou	9-5	5/0	10	6	4	4.5	25.0	-	3	0	•	0	0 0) ()	0	1

				D	ERIC	KR	OBE	RSC	N'S	NFL	. ST	ATIS	TIC	S					
REGU	LAR SEASON			TAC	KLES						INT	ERCE	PTIO	NS		FUN	/IBLE	S	
Year	Team	GP	GS	Tot	Solo	Asst	Sk	Yds	QBP	TFL	No	Yds	Lg	TD	PD	FF	FR	Yds	SpT
2019	Tennessee	3	0	4	4	0	3.0	23.0	0	0	0	0	0	0	0	0	0	0	1
2020	Tennessee	8	1	6	4	2	0.0	0.0	4	0	0	0	0	0	1	1	0	0	0
2021	Tennessee	5	0	10	6	4	1.5	25.0	4	3	0	0	0	0	0	0	0	0	0
NFL T	otals	16	1	20	14	6	4.5	48.0	8	3	0	0	0	0	1	1	0	0	0


PLAY	OFFS			TAC	KLES						INT	ERCE	PTIO	NS		, FUN	/IBLE	S	
Year	Team	GP	GS	Tot	Solo	Asst	Sk	Yds	QBP	TFL	No	Yds	Lg	TD	PD	FF	FR	Yds	SpT
2019	Tennessee	3	0	2	2	0	0.0	0.0	3	1	0	0	0	0	0	0	0	0	2
2020	Tennessee	0	0	0	0	0	0.0	0.0	0	0	0	0	0	0	0	0	0	0	0
NFL T	otals	3	0	2	2	0	0.0	0.0	3	1	0	0	0	0	0	0	0	0	2

Tackles - 4 at New England (11/28/21) Sacks - 2 vs. New Orleans (12/22/19) Forced Fumbles - 1 vs. Detroit (12/20/20) Pass Defensed - 1 vs. Chicago (11/8/20)

Special Teams Tackles - 2 at Indianapolis (11/29/20)

Playoff Single-Game Highs

Tackles - 1 (Twice, last at Baltimore 1/11/20)
Tackles For Loss - 1 at New England (1/4/20)
Quarterback Pressures - 2 at Kansas City (1/19/20)
Special Teams Tackles - 2 at Kansas City (1/19/20)



ROGERS

WIDE RECEIVER • 6'0" • 184 LBS • COLLEGE: GRAMBLING STATE ACQUIRED: FREE AGENT - 2020 • NFL EXPERIENCE (NFL/TITANS): 5/1

HOMETOWN: HUNTSVILLE, ALA.

GAMES PLAYED/GAMES STARTED: 66/23 (PLAYOFFS: 2/1)

PRO: Veteran Chester Rogers joined the Titans as a member of their practice squad in September 2020, adding depth and versatility the wide receiver corps and punt return game. He spent the remainder of the 2020 campaign on the practice squad. The Grambling State product entered the NFL as a rookie free agent with the Indianapolis Colts in 2016. In four seasons with the Colts, Rogers caught 111 passes for 1,221 yards and four touchdowns and returned 60 punt returns for a 9.2-yard average. Before joining the Titans, he had a stint with the Miami Dolphins.

CAREER HIGHLIGHTS:

- In 2019, he appeared in 12 games with six starts for the Colts and posted 16 receptions for 179 yards and two touchdowns.
- In 2018, Rogers appeared in all 16 games for the Colts and amassed career-highs with 53 receptions, 485 receiving yards and two touchdowns.

TITANS TIDRITS:

- Rogers started acting when he was 10 years old with the stage name of Tre Rogers. His first movie, Constellation, was filmed in his hometown of Huntsville, Ala., where he played a younger version of the character played by actor Billy Dee Williams. Afterwards, Chester and his mom decided to pursue acting, and move out to California for four years. During that time, he also was in Madea's Family Reunion, Re-Animated on Cartoon Network, and Dirty with Cuba Gooding Jr.
- During the 2020 offseason, Rogers gave out free meals for families and children in Huntsville, Ala. Rogers and his team of volunteers also brought meals to local first responders to say thank you for all of their hard work during the pandemic.

CAREER TRANSACTIONS:

- The Huntsville, Ala., native was originally signed by the Indianapolis Colts as an undrafted free agent on May 2, 2016.
- Signed by the Miami Dolphins as a free agent on Aug. 9, 2020.
- Released by the Dolphins on Sept. 2, 2020.
- Signed by the Titans to their practice squad on Sept. 21, 2020.
- Re-signed by the Titans on Jan. 11, 2021.

SEASON RECAPS:

2021 (13/1 - Tennessee): Ranks fifth in the NFL with a 10.5 punt return avg. Ranks fourth on the team with 281 receiving yards. Has led the team in receiving yards once in 2021 (vs. ARI). Has tied for the team lead in receptions twice in 2021 (vs. ARI, at PIT).

- Against Arizona (9/12), made his Titans debut as a reserve at wide receiver and tied for the team lead with four receptions for a team-best 62 receiving yards. Returned one kickoff for 14 yards. Kickstarted the Titans' opening touchdown drive with a 39-yard reception on a flea-flicker in the second quarter.
- At Seattle (9/19), saw action as a reserve at wide receiver and snared two receptions for 22 yards. Returned career-high six kickoffs for 100 yards and three punts for 32 yards.
- Against Indianapolis (9/26), played as a reserve at wide receiver and caught a six-yard touchdown pass. Returned three punt returns for 44 yards, including returns of 12 yards and 18 yards in the first quarter and 14 yards in the third quarter. Gave the Titans an early 7-0 lead with a six-yard touchdown grab on third-and-goal in the first quarter.
- At N.Y. Jets (10/3), saw significant action as a reserve at wide receiver and snared five passes for 63 yards. Returned three punts for 44 yards with a long return of 22 yards. Kept the Titans' game-tying touchdown drive alive by drawing a pass interference penalty on fourth-and-10 late in the

fourth quarter.

- At Jacksonville (10/10), played as a reserve at wide receiver and snared one reception for 26 yards and rushed once for nine yards. Helped set up the Titans' field goal before halftime with a 26-yard reception to the Jaguars' 16-yard line.
- Against Buffalo (10/18), started at wide receiver and caught one pass for seven yards.
- Against Kansas City (10/24), was inactive.
- At Indianapolis (10/31), played as a reserve at wide receiver and as the punt returner bringing back two punts for 21 yards. Gave the Titans' offense some breathing room by fielding a punt at his own seven-yard line and returning it 19 yards in the fourth quarter.
- At L.A. Rams (11/7), returned one punt for 11 yards.
- Against New Orleans (11/14), caught one pass for nine yards and returned one punt for nine yards.
- Against Houston (11/21), hauled in four receptions for 41 yards. Returned four punts for 20 yards with a fumble.
- At New England (11/28), returned two kickoffs for 46 yards and caught one pass for two yards.
- Against Jacksonville (12/12), played as a reserve at wide receiver and caught one pass for 13 yards. Returned three punts for 13 yards and one kickoff for 25 yards.
- At Pittsburgh (12/19), tied for the team lead with four receptions for 30 yards. Returned two punts for 48 yards, including a career-long 55-yard return. Brought back two kickoffs for 40 yards. Set up the Titans' first touchdown with a career-best 55-yard punt return to the Steelers' 35-yard line in the first quarter.

2020 (0/0, 0/0 - Tennessee): Spent the final 14 games of the regular season and one postseason game on Tennessee's practice squad after spending portions of training camp and preseason with the Indianapolis Colts and Miami Dolphins.

2019 (12/6 - Indianapolis): Appeared in 12 games with six starts and had 16 receptions for 179 yards and two touchdowns. Also returned 14 punts for 137 yards. Was placed on injured reserve on Dec. 3, 2019 and missed the final four games of the regular season.

- Against Oakland (9/29), had three receptions for 48 yards and his first touchdown of the season. Hauled in a four-yard touchdown pass from Jacoby Brissett in the final stanza.
- At Pittsburgh (11/3), started at wide receiver and grabbed three passes for 22 yards with a score. Snared a four-yard touchdown toss from Brian Hoyer midway through the fourth quarter.

2018 (16/10, 2/1 - Indianapolis): Appeared in all 16 games with 10 starts and notched career-highs with 53 receptions, 485 receiving yards and two touchdowns as well as 23 punt returns for 215 yards. He also had one kickoff return for 10 yards. Appeared in two postseason games with one start and had nine receptions for 76 yards, as well as two punt returns for 20 yards.

- Against Houston (9/30), played as a reserve at wide receiver and caught eight passes for 85 yards.
- At New England (10/4), started at wide receiver and snagged eight passes for 66 yards.
- At N.Y. Jets (10/14), posted four receptions for 55 yards with a touchdown. Caught a 17-yard touchdown pass from Andrew Luck late in the fourth quarter.
- Against N.Y. Giants (12/23), notched seven catches for 54 yards with a score. Gave the Colts a 28-27 victory with a one-yard touchdown reception

from Andrew Luck with 59 seconds remaining in the game.

2017 (11/4 - Indianapolis): Participated in 11 games with four starts and caught 23 passes for 284 yards and one touchdown while contributing three rushes for eight yards. Also totaled 10 punt returns for 80 yards and one kickoff return for five yards. Was inactive for the first five games of the season.

- Against Pittsburgh (11/12), snared six receptions for a career-best 104 yards with a touchdown. Hauled in his first career score, a 61-yard touchdown pass from Jacoby Brissett in the third quarter.
- At Jacksonville (12/3), posted four catches for 35 yards.

2016 (14/2 - Indianapolis): Saw action in 14 games with two starts during his rookie season and finished with 19 catches for 273 yards while adding 13 punt returns for 119 yards (9.2 avg.). Was inactive for two games.

- At Houston (10/16), made his first career NFL start and hauled in four receptions for 63 yards.
- Against Jacksonville (1/1), collected four catches for 72 yards.

COLLEGE:

- Played in 40 games at Grambling State and finished with 155 receptions for 2,257 yards and 17 touchdowns. Also had seven carries for 72 yards, two kickoff returns for 61 yards and eight punt returns for 70 yards and one touchdown.
- As a senior (2015), saw action in 12 games and finished second on the team with 48 receptions for 732 yards and a single-season career-high eight touchdowns. Also registered four punt returns for 70 yards and one touchdown.
- As a junior (2014), played in 12 games and led the team in receiving for

the second consecutive season after catching a single-season career-high 53 passes for 712 yards and four touchdowns.

- As a sophomore (2013), appeared in 11 games and led the team in receiving after totaling 48 receptions for a single-season career-high 735 yards and five touchdowns.
- As a freshman (2012), saw action in five games and caught six passes for 78 yards.
- Graduated with a bachelor's degree in business management from Grambling State.

- Attended Lee (Huntsville, Ala.) High School.
- The son of Temeca and Chester Rogers Sr. and has one brother, Chase Robinson.
- Follow Rogers on Twitter at @ChesterRogers80.
- · Follow Rogers on Instagram at @trippp.
- Born Chester Rogers Jr. on Jan. 12, 1994 in Hunstville, Ala.

						CHE	STER	RO	GER	s' GA	ME	E-BY	-GA	ME					
2016 Indi	anano	olis Colts			RF	CEIVING				Nov 18		Ten	W	WR	2	9	4.5	11	0
Date	unup	Opp.	W/L	P/S	No	Yds	Avg	Lg	TD	Nov 25		Mia	W	WR	3	49	16.3	34	0
Sept 11		Det	L	IA	0	0	- 7.1.9	_ _	0	Dec 2	@	Jax	L	р	0	0	-	-	0
Sept 18	@	Den	Ĺ	р	0	0	-	-	0	Dec 9	@	Hou	W	WR	5	36	7.2	11	0
Sept 25		SD	W	p	0	0	-	-	0	Dec 16		Dal	W	WR	1	10	10.0	10	0
Oct 2	@	Jax	L	p	2	39	19.5	23	0	Dec 23		NYG	W	р	7	54	7.7	15	1
Oct 9		Chi	W	p	3	24	8	19	0	Dec 30	@	Ten	W	WR	3	32	10.7	17	0
Oct 16	@	Hou	L	WR	4	63	15.8	36	0	Totals			10-6	16/10	53	485	9.2	34	2
Oct 23	@	Ten	W	WR	2	30	15	21	0	Playoffs									
Oct 30		KC	L	IA	0	0	-	-	0	Jan 5	@	Hou	W	р	4	46	11.5	16	0
Nov 6	@	GB	W	р	0	0	-	-	0	Jan 12	@	KC	L	р	5	30	6.0	12	0
Nov 20		Ten	W	р	0	0	-	-	0	Totals			1-1	2/0	9	76	8.4	16	0
Nov 24		Pit	L	р	0	0	-	-	0										
Dec 5	@	NYJ	W	р	0	0	-	-	0	2019 Indi	anapo			D/0		CEIVING			
Dec 11	@	Hou	L	р	1	21	21	21	0	Date Cart 0	@	Opp.	W/L	P/S	No	Yds	Avg	Lg	TD_
Dec 18	@	Min	W	p	3	24	8	9	0	Sept 8	@	LAC	L W	р	0 3	0	- 0.0	15	0
Dec 24	w	Oak	L	р	0 4	0	- 10	- 04	0	Sept 15	@	Ten Atl	W	p WR	0	24 0	8.0	10	0
Jan 1 Totals		Jax	W 8-8	р 14/2	19	72 273	18 14.4	21 36	0	Sept 22 Sept 29		Oak	L VV		3	48	16.0	27	1
TOLAIS			0-0	14/2	19	213	14.4	30	U	Oct 6	@	KC	W	p WR	0	0	10.0	-	0
2017 Indi	anano	olis Colts	:		RF	CEIVING				Oct 20	•	Hou	W	p	2	24	12.0	19	0
Date	απαρι	Opp.	W/L	P/S	No	Yds	Avg	Lg	TD	Oct 27		Den	W	WR	1	7	7.0	7	0
Sept 10	@	LAR	L	IA	0	0	Arg	-9	0	Nov 3	@	Pit	Ľ	WR	3	22	7.3	14	1
Sept 17	•	Ari	Ĺ	ΙA	0	0	_	_	0	Nov 10	0	Mia	Ĺ	WR	2	31	15.5	20	0
Sept 24		Cle	W	IA	0	0	-	-	0	Nov 17		Jax	W	WR	1	11	11.0	11	0
Oct 1	@	Sea	Ĺ	IA	0	0	-	-	0	Nov 21	@	Hou	L	р	1	12	12.0	12	0
Oct 8		SF	W	IA	0	0	-	-	0	Dec 1		Ten	L	p p	0	0	-	-	0
Oct 16	@	Ten	L	р	0	0	-	-	0					Plac	ed on Injured	Reserve on	Dec. 3		
Oct 22		Jax	L	p p	2	21	10.5	15	0	Totals			6-6	12/6	16	179	11.2	27	2
Oct 29	@	Cin	L	p	2	9	4.5	9	0										
Nov 5	@	Hou	W	р	1	17	17.0	17	0	2021 Ten	nesse	e Titans			RE	CEIVING			
Nov 12		Pit	L	р	6	104	17.3	61t	1	Date		Орр.	W/L	P/S	No	Yds	Avg	Lg	TD
Nov 26		Ten	L	p	3	34	11.3	19	0	Sept 12	_	Ari	L	р	4	62	15.5	39	0
Dec 3	@	Jax	L	р	4	35	8.8	15	0	Sept 19	@	Sea	W	р	2	22	11.0	12	0
Dec 10	@	Buf	L	WR	2	6	3.0	6	0	Sept 26	_	Ind	W	р	1	6	6.0	6t	1
Dec 14	_	Den	L	WR	0	0	-	-	0	Oct 3	@	NYJ	L	р	5	63	12.6	20	0
Dec 23	@	Bal	L	WR	1	19	19.0	19	0	Oct 10	@	Jax	W	p	1	26	26.0	26	0
Dec 31		Hou	W 2-9	WR	2 23	39 284	19.5	22	<u> </u>	Oct 18 Oct 24		Buf KC	W	S IA	1	7	7.0	7	0
Totals			2-9	11/4	23	204	12.3	61t	ı	Oct 24 Oct 31	@	Ind	W		0	0	_	_	0
2018 Indi	anan	olis Colts	:		PE	CEIVING				Nov 7	@	LAR	W	p p	0	0		-	0
Date	ωπαρι	Opp.	W/L	P/S	No	Yds	Avg	Lg	TD	Nov 14	٣	NO	W	p p	1	9	9.0	9	0
Sept 9		Cin		D D	3	18	6.0	- <u>-</u> 9	0	Nov 21		Hou	ï	p	4	41	10.3	12	0
Sept 16	@	Was	W	WR	3	17	5.7	6	0	Nov 28	@	NE	Ĺ	p	1	2	2.0	2	0
Sept 23	@	Phi	Ľ	D	2	14	7.0	8	0	Dec 12	-	Jax	W	p	1	13	13.0	13	0
Sept 30	-	Hou	Ĺ	р	8	85	10.6	22	0	Dec 19	@	Pit	L	р	4	30	7.5	13	0
Oct 4	@	NE	L	WR	8	66	8.3	24	0	Dec 23		SF		'					
Oct 14	@	NYJ	L	WR	4	55	13.8	21	1	Jan 2		Mia							
Oct 21		Buf	W	р	4	40	10.0	29	0	Jan 9	@	Hou							
Oct 28	@	Oak	W	WR	0	0	-	-	0	Totals			9-5	13/1	25	281	11.2	39	1
Nov 11		Jax	W	WR	0	0	-	-	0										
										I									

				CHES	STER F	ROGEI	RS' NI	FL STA	TISTIC	S				
REGU	LAR SEASON				RECI	EIVING				RUSH	ING			
Year	Team	GP	GS	No	Yds	Avg	Lg	TD	Att	Yds	Avg	Lg	TD	
2016	Indianapolis	14	2	19	273	14.4	36	0	0	0	-	Ō	0	
2017	Indianapolis	11	4	23	284	12.3	61t	1	3	8	2.7	7	0	
2018	Indianapolis	16	10	53	485	9.2	34	2	1	-4	-4.0	-4	0	
2019	Indianapolis	12	6	16	179	11.2	27	2	1	18	18.0	18	0	
2020	Tennessee	0	0		Pı	actice So	quad							
2021	Tennessee	13	1	25	281	11.2	39	1	1	9	9.0	9	0	
NFL T	otals	66	23	136	1,502	11.0	61t	6	6	31	5.2	18	0	
				•					•					
REGU	LAR SEASON			JNT RET	URNS			KIC	KOFF RE	TURNS				
Year	Team	No	FC	Yds	Avg	Lg	TD	No	Yds	Avg	Lg	TD		
2016	Indianapolis	13	12	119	9.2	30	0	0	0	-	0	0		
2017	Indianapolis	10	5	80	8.0	30	0	1	5	5.0	5	0		
2018	Indianapolis	23	28	215	9.3	51	0	1	10	10.0	10	0		
2019	Indianapolis	14	17	137	9.8	21	0	3	27	9.0	13	0		
2020	Tennessee			Pr	actice Sq	uad								
2021	Tennessee	23	18	242	10.5	55	0	12	225	18.8	30	0		
NFL T	otals	83	80	793	9.6	55	0	17	267	15.7	30	0		
PLAY	OFFS				RECI	EIVING				RUSH	ING			
Year	Team	GP	GS	No	Yds	Avg	Lg	TD	Att	Yds	Avq	Lq	TD	
2018	Indianapolis	2	1	9	76	8.4	16	0	0	0		0	0	
NFL T		2	1	9	76	8.4	16	0	0	0	-	0	0	
PLAY	OFFS		Pl	JNT RET	URNS			KIC	KOFF RE	TURNS				
Year	Team	No	FC	Yds	Avg	Lg	TD	No	Yds	Avg	Lg	TD		
2018	Indianapolis	2	4	20	10.0	14	0	0	0	-	0	0		
NFL T	otals	2	4	20	10.0	14	0	0	0	-	0	0		

Receptions - 8 (Twice, last at New England 10/4/18)

Receiving Yards - 104 vs. Pittsburgh (11/12/17)

Long Reception - 61t vs. Pittsburgh (11/12/17)

Touchdowns - 1 (Six times, last vs. Indianapolis 9/26/21)

Rushes - 1 (Six times, last at Jacksonville 10/10/21)

Rushing Yards - 18 vs. Jacksonville (11/17/19)

Long Rush - 18 vs. Jacksonville (11/17/19)

Kickoff Returns - 6 at Seattle (9/19/21)

Kickoff Return Yards - 100 at Seattle (9/19/21)

Kickoff Return Long - 30 at New England (11/28/21)

Punt Returns - 5 at Houston (12/9/18)

Punt Return Yards - 65 vs. Tennessee (11/18/18)

Punt Return Long - 55 at Pittsburgh (12/19/21)

Playoff Single-Game Highs

Receptions - 5 at Kansas City (1/12/19)

Receiving Yards - 46 at Houston (1/5/19)

Long Reception - 16 at Houston (1/5/19)

Punt Returns - 2 at Houston (1/5/19)


Punt Return Yards - 20 at Houston (1/5/19)

Punt Return Long - 14 at Houston (1/5/19)

Additional Career Statistics

Misc. Tackles - 1 (2016)

Special Teams Fumble Recovery - 2 (2021)



76 RODGER SAFFOLD III

GUARD • 6'5" • 325 LBS • COLLEGE: INDIANA
ACQUIRED: UNRESTRICTED FREE AGENT (LOS ANGELES RAMS) - 2019
NFL EXPERIENCE (NFL/TITANS): 12/3 • HOMETOWN: BEDFORD, OHIO
GAMES PLAYED/GAMES STARTED: 158/155 (PLAYOFFS: 8/8)

PRO: The Titans signed Rodger Saffold III early in the 2019 free agency period to bring veteran leadership and experience to the interior of the offensive front. In his first two seasons with the Titans, he started all but one game at left guard. The 6-foot-5-inch, 325-pounder was originally selected by the St. Louis Rams in the second round (33rd overall) of the 2010 NFL Draft. The Indiana University product is a versatile player, having started contests at both guard and both tackle spots in his NFL career. Entering 2021, Saffold's 142 career starts rank seventh among all active NFL offensive linemen.

CAREER HIGHLIGHTS:

- In 2020, Saffold started 15 games in the regular season and one game in the postseason at left guard for the NFL's second-ranked offense (396.4 yards per game). He helped pave the way for Derrick Henry to produce the NFL's eighth all-time 2,000-yard rushing season (2,027).
- In 2019, Saffold started all 16 games and all three postseason contests at left guard for the second consecutive season and in his first season with the Titans. Helped open holes for Derrick Henry to lead the NFL with 1,540 rushing yards in 2019.
- In 2018, Saffold started all 16 games for the Rams and all three postseason contests on L.A.'s march to Super Bowl LIII. He helped open holes for Todd Gurley II to gain 1,251 rushing yards and 17 touchdowns on the ground.
- In 2017, Saffold started 15 games at left guard and blocked for Todd Gurley's 1,305-yard rushing campaign that included 13 rushing scores.
- In 2010, Saffold was named All-Rookie by Pro Football Weekly and the Pro Football Writers of America after finishing the season as the only NFL rookie to start all of his team's games at left tackle.

TITANS TIDBITS:

- Saffold is the co-owner and CEO of Rise Nation, a professional esports organization that competes in VALORANT, Gears of War and FIFA. He has been invested in the esports industry since April 2014.
- Saffold's expertise in football, esports and fashion has led him to being featured in non-sports publications such as Forbes, Black Enterprise and Delug.
- His late father, Rodger II, played football at the University of Iowa in the mid-1970s.

CAREER TRANSACTIONS:

- A native of Bedford, Ohio, Saffold was selected by the St. Louis Rams in the second round (33rd overall) of the 2010 NFL Draft.
- Signed by the Titans as an unrestricted free agent on March 15, 2019.

SEASON RECAPS:

2021 (13/13 - Tennessee):

- Against Arizona (9/12), started at left guard.
- At Seattle (9/19), started at left guard and helped open holes for Derrick Henry to rush for 182 yards. Left the game in the third quarter with an injury.
- Against Indianapolis (9/26), started at left guard and blocked for Titans' rushers to gain 180 yards on the ground.
- At N.Y. Jets (10/3), started at left guard.
- At Jacksonville (10/10), started at left guard in his 150th career game and helped block for Derrick Henry to amass 130 yards on the ground with three rushing touchdowns. Left the game in the third quarter with an injury.
- Against Buffalo (10/18), started at left guard and was a part of an offensive front that did not allow a sack on 29 pass attempts. Helped open

holes for Derrick Henry to amass 143 rushing yards and three scores on 23 carries.

- Against Kansas City (10/24), started at left guard and helped block for an offense that registered 369 total yards while only allowing one sack on 28 pass attempts. Left the game in the second half with an injury.
- At Indianapolis (10/31), played at left guard in his 150th career NFL start and helped the offense amass 340 total yards in the victory.
- At L.A. Rams (11/7), started at left guard.
- Against New Orleans (11/14), started at left guard.
- Against Houston (11/21), started at left guard.
- At New England (11/28), started at left guard and opened holes for Titans ball carriers to amass 270 yards on the ground, including two 100-yard rushers.
- Against Jacksonville (12/12), started at left guard before leaving the game in the first and third quarters with an injury.
- At Pittsburgh (12/19), was inactive.

2020 (15/15, 1/1 - Tennessee): Started 15 games at left guard and helped Derrick Henry become the eighth player in NFL history to eclipse 2,000 rushing yards in a season. Was inactive for one contest. Started the postseason contest at left guard.

- At Denver (9/14), started at left guard and was a part of an offensive front that allowed the Titans to amass 377 total yards. Member of a line that allowed just one sack on 43 pass attempts.
- Against Jacksonville (9/20), started at left guard and helped the offense post 354 total yards.
- Against Buffalo (10/13), started at left guard and was a part of an offensive line that blocked for Titans' rushers to gain 139 yards on the ground while not allowing a sack on 28 pass attempts.
- Against Houston (10/18), started at left guard and helped the offense become the first unit in NFL history to have a passer reach 350 yards (364 by Ryan Tannehill) and a rusher reach 200 yards (212 by Derrick Henry) in a game.
- At Baltimore (11/22), was inactive for the first time since joining the Titans due to injury.
- At Indianapolis (11/29), started at left guard and blocked for Titans' rushers to gain 229 yards on 45 carries. Member of an offensive front that allowed just one sack on 22 pass attempts.
- At Jacksonville (12/13), started at left guard and helped open holes for Titans' rushers to gain 249 yards on the ground, including a 215-yard performance by Derrick Henry.
- At Houston (1/3), started at left guard and blocked for Derrick Henry to gain a franchise-record 250 rushing yards in the Titans' division-clinching victory and in the process become the eighth player in NFL history to eclipse 2,000 rushing yards in a season. Left the game in the third quarter with an injury.

2019 (16/16, 3/3 - Tennessee): Started all 16 games at left guard in his first season with the Titans and helped Derrick Henry lead the NFL with 1,540 rushing yards. Started all three postseason contests at left guard.

- At Cleveland (9/8), started at left guard in his Titans debut and opened holes for Titans' ball carriers to gain 123 yards on the ground.
- At Atlanta (9/29), started at left guard and was a part of an offensive front that did not allow a sack on 27 pass attempts, while opening holes for Titans' ball carriers to gain 138 yards on the ground.
- Against L.A. Chargers (10/20), started at left guard and helped the offense amass 403 total yards.
- Against Kansas City (11/10), started at left guard and helped open holes for Titans' rushers to gain 225 yards on the ground.

- Against Jacksonville (11/24), started at left guard and blocked for Titans' ball carriers to gain 219 rushing yards.
- At Indianapolis (12/1), started at left guard and helped open holes for Derrick Henry to collect 149 rushing yards on 26 carries.
- At Oakland (12/8), started at left guard and was a part of an offensive front that blocked for Titans' ball carriers to gain 161 yards on the ground, while also not allowing a sack on 27 pass attempts.
- Against Houston (12/15), started at left guard and was a member of an offensive line that opened holes for Titans' rushers to gain 163 yards on the ground.
- Against New Orleans (12/22), started at left guard and helped the Titans amass 149 rushing yards on 26 carries.
- At Houston (12/29), started at left guard and was a part of an offensive front that blocked for Derrick Henry to amass 211 yards on the ground and become the NFL's leading rusher in 2019.
- At New England (1/4), started at left guard and was a member of an offensive front that opened holes for Derrick Henry to collect 182 yards on the ground.
- At Baltimore (1/11), started at left guard and was a part of an offensive line that blocked for Derrick Henry to collect a franchise postseason record 195 rushing yards.
- **2018 (16/16, 3/3 Los Angeles Rams):** Started all 16 regular season games and all three postseason contests at left guard. Was a member of an offensive front that blocked for the NFL's second ranked offense, including the third ranked ground game and fifth ranked passing attack.
- Against Arizona (9/16), started at left guard in his 100th career game and helped open holes for Todd Gurley II's three rushing touchdowns.
- Against Minnesota (9/27), played in all 55 offensive plays at left guard and helped the offense total 556 yards.
- At Denver (10/14), started at left guard and helped paved the way for Todd Gurley II to set a new career-high in rushing yards with 208 yards.
- Against Green Bay (10/28), appeared in all 78 offensive plays and blocked for Todd Gurley II to gain 195 yards from scrimmage.
- At New Orleans (11/4), started at left guard and played all 60 offensive plays and helped give Jared Goff time to throw for 391 yards and three touchdowns.
- Against Dallas (1/12), appeared in all 79 offensive plays and paved the way for Todd Gurley II to rush for 115 yards and one touchdown in the Divisional Round.
- At New Orleans (1/20), started at left guard and played all 69 offensive plays and protected Jared Goff to throw for 297 yards.
- Against New England in Super Bowl LIII (2/3), started at left guard and played all 65 offensive snaps.
- **2017 (15/15, 1/1 Los Angeles Rams):** Started 15 games at left guard plus one playoff start. Played a key role on the top-ranked scoring team in the league. Did not play in the regular season finale.
- At Dallas (10/1), played all 69 offensive snaps and paved the way for 168 total rushing yards.
- Against Arizona (10/22), played all 80 offensive snaps and opened running lanes for Todd Gurley II who notched his fourth 100-plus yard rushing game of the season.
- Against Houston (11/12), allowed Jared Goff to have time in the pocket to throw for a career-high 355 yards.
- At Tennessee (12/24), helped protect Jared Goff who recorded 301 passing yards and four touchdowns.
- Against Atlanta (1/6), made first-career postseason start at left guard in the Wild Card matchup. Helped give Jared Goff time to throw for 259 yards and one touchdown.
- 2016 (15/15 Los Angeles Rams): Started 15 games at various positions along the line including left guard, left tackle, and right tackle. Started 12 games at left guard, two games at left tackle and the regular season finale at right tackle. Was inactive for one contest.
- At Tampa Bay (9/25), started at left guard and opened up running lanes for Todd Gurley to rush for two touchdowns.
- At New Orleans (11/27), started at left tackle for the first time since late in the 2012 campaign. Left the game in the second quarter and did not return.
- **2015 (5/5 St. Louis):** Started the first five games of the season at right guard before being placed on injured reserve on Oct. 15.
- At Arizona (10/4), part of an offensive line that helped produce 164 rushing yards.

- **2014** (16/16 St. Louis): Started 16 games. Started 13 games at left guard and three contests at right guard. Saw action at both tackle positions.
- Against Dallas (9/21), started at left guard and helped block for an offense that produced 448 total yards.
- Against Denver (11/16), started at left guard and helped block for the offense to register a 100-yard rusher and 100-yard receiver.
- Against Oakland (11/30), started at left guard and was a member of an offensive front that helped the offense score 38 points in the first half, which is tied for second-most in franchise history.
- **2013 (12/9 St. Louis):** Played in 12 games with nine starts. Started three games at right tackle, five at right guard and one at left tackle. Was inactive for four games.
- Against Arizona (9/8), started at right tackle and was a part of an offensive line that helped block for Sam Bradford allowing him to throw for 299 yards and two touchdowns.
- At Indianapolis (11/10), marked his first career start at right guard. Helped block for the Rams' backs to run for 140 yards, the team's third straight 100 yard rushing game.
- Against Chicago (11/24), started at right guard and was a part of an offensive line that helped block for the Rams rushing corps to run for 258 yards, the team's highest single game total of the season.
- Against Tampa Bay (12/22), started at right guard and moved to left tackle for Jake Long who left in the first quarter with an injury. Helped block for two rushing touchdowns.
- **2012 (10/10 St. Louis):** Started 10 games at left tackle, including the final eight contests of the season. Helped Steven Jackson reach 1,000 yards for the eighth-straight season. Was inactive for six games.
- At San Francisco (11/11), started at left tackle and helped the Rams put up 458 total yards on offense.
- At Arizona (11/25), started at left tackle and helped Steven Jackson notch 139 yards on the ground.
- At Seattle (12/30), started at left tackle and was a part of an offensive line that allowed zero sacks.
- **2011 (9/9 St. Louis):** Started all nine games he played at left tackle from Weeks 1-10. Placed on injured reserve on Nov. 19 missing the final seven games of the campaign.
- **2010 (16/16 St. Louis):** Named All-Rookie by Pro Football Weekly and the Pro Football Writers of America. Finished the season as the only NFL rookie to start all of his team's games at left tackle. Allowed only three sacks in 590 pass attempts and was a part of an offensive line that helped Steven Jackson surpass the 1,000-yard mark for a sixth consecutive year.

COLLEGE:

- Started 41 of 42 games at Indiana. Never left the starting lineup after sliding in at left tackle midway through his true freshman campaign. While in the starting lineup the Hoosiers rushed over 100 yards in 29 games. In his last two seasons, registered 171 knockdowns and 20 touchdown-resulting blocks.
- As a senior (2009), named a team captain and started all 12 games at left tackle. Selected second team All-Big Ten by the conference coaches and named honorable mention by the league's media. Anchored an offensive line that allowed just 16 sacks on the season, a total that ranked second in the Big Ten and shared 28th nationally. The front five surrendered one sack per 27.5 pass attempts, which ranked second in the Big Ten. Saffold allowed just one sack on the year. Hoosiers rushed for over 180 yards on four occasions, including 197 yards at No. 23 Michigan and 196 yards against Purdue.
- As a junior (2008), started 10 games at left tackle. Battled a back injury the entire season and missed two games with a knee injury. The Hoosiers broke the 2,000-yard rushing mark (2,003) for the second straight year, the first time since 2000 and 2001 an Indiana team produced back-to-back 2,000-yard rushing seasons. Indiana averaged 4.5 yards per carry and posted 19 rushing scores, its best numbers since 2001. The team rushed for over 250 yards four times with a season-best 297 yards in the season-opening win over Western Kentucky.
- As a sophomore (2007), started all 13 games at left tackle. Helped the Hoosiers average 157.4 yards per game on the ground and 393.8 yards

of total offense, the highest averages in each category since 2001. The Hoosiers also set a new school record with 412 points and finished second in school history averaging 31.7 points per game. A key component of an Indiana rushing attack that went over 100 yards nine times and over 200 yards five times.

- As a freshman (2006), played in seven games starting six times. Started at left tackle for six straight contests, beginning with the Hoosiers' game against Wisconsin. In those six starts, the Hoosier running game topped 100 yards five times and averaged 138.5 per contest.
- Graduated in May 2010 with a public affairs management degree from Indiana.

PERSONAL:

- Was a two-way lineman at Bedford (Ohio) High School and was rated a two-star prospect by Rivals.com.
- As a senior, earned first team All-Lake Erie League, All-District and honorable mention All-State honors after recording 18 tackles as a defensive end and notching a 94-percent blocking efficiency on the offensive front. Also played in 2006 Ohio North-South All-Star game.
- Follow Saffold on Twitter at @Rodger_Saffold.
- · Follow Saffold on Instagram at @rsaff76.
- Born Rodger P. Saffold III on June 6, 1988 in Bedford, Ohio.

RODGER SAFFOLD'S NFL STATISTICS

REGUI	LAR SEASON		
Year	Team	GP	GS
2010	St. Louis Rams	16	16
2011	St. Louis Rams	9	9
2012	St. Louis Rams	10	10
2013	St. Louis Rams	12	9
2014	St. Louis Rams	16	16
2015	St. Louis Rams	5	5
2016	L.A. Rams	15	15
2017	L.A. Rams	15	15
2018	L.A. Rams	16	16
2019	Tennessee	16	16
2020	Tennessee	15	15
2021	Tennessee	13	13
NFL To	otals	158	155

PLAYOFFS

Year	Team	GP	GS	
2017	L.A. Rams	1	1	
2018	L.A. Rams	3	3	
2019	Tennessee	3	3	
2020	Tennessee	1	1	
NFI T	otals	8	8	

Starts Breakdown:

2010 - LT 16; 2011 - LT 9; 2012 - LT 10; 2013 - RT 3, RG 5, LT 1; 2014 - LG 13, RG 3; 2015 - RG 5; 2016 - LG 12, LT 2, RT 1; 2017 - LG 15 (Playoffs - LG 1); 2018 - LG 16 (Playoffs - LG 3); 2019 - LG 16 (Playoffs - LG 3); 2020 - LG 15 (Playoffs - LG 1); 2021 - LG 13

Additional Career Statistics

Misc. Tackles - 1 (2011), 1 (2013), 2 (2014), 1 (2015), 1 (2016)

Fumble Recoveries - 1 (2012), 1 (2019)



98 SIMMONS

DEFENSIVE TACKLE • 6'4" • 305 LBS • COLLEGE: MISSISSIPPI STATE ACQUIRED: 1ST ROUND - 2019 • NFL EXPERIENCE (NFL/TITANS): 3/3

HOMETOWN: MACON, MISS.

GAMES PLAYED/GAMES STARTED: 38/36 (PLAYOFFS: 4/1)



Captain: 2021

PRO: The Titans selected Jeffery Simmons with the 19th overall pick in the 2019 NFL Draft. Simmons began his rookie season on the non-football injury list due to a serious knee injury he suffered during training in February 2019. He missed the first six games of the season but was added to the 53-man roster in Week 7. He played a total of nine games (three starts) during the regular season and all three games in the playoffs. The Mississippi State product enjoyed a strong second campaign for the Titans in 2020 when he finished second on the club with three sacks and 20 quarterback pressures and tied for the NFL lead with three defensive fumble recoveries. The 6-foot-4, 305-pound defensive lineman provides a rare blend of size, power and quickness. He was a first-team All-SEC selection as a sophomore and junior, adding second-team All-American honors as a junior. Following his junior season, he declared for the NFL Draft.

CAREER HIGHLIGHTS:

- In 2020, Simmons started 15 games at defensive tackle for the Titans and tied for the NFL lead with three defensive fumble recoveries. He also ranked second on the team with three sacks and 20 quarterback pressures.
- As a rookie in 2019, Simmons totaled 40 tackles, two sacks, two tackles for loss, 14 quarterback pressures and one pass defensed in nine games (seven starts). He added four tackles, three quarterback pressures and a fumble recovery in three playoff contests.
- As a junior in 2018, Simmons was named first team All-SEC and second team All-American after totaling 63 tackles, 17 tackles for loss and two sacks. His 17 tackles for loss led the team, ranked fourth in the SEC and were the third-most in single-season school history.

TITANS TIDBITS:

- During college Simmons was a two-time member of the SEC Academic Honor Roll.
- Simmons' brother, Dylan Bradley, played football at Southern Miss and then spent time with the Minnesota Vikings. His uncle, Jason Hatcher, played 10 total seasons with the Dallas Cowboys and Washington Football Team.
- · Away from football, Simmons enjoys fishing and spending time outdoors.

CAREER TRANSACTIONS:

 The Macon, Miss., native was selected by the Titans in the first round (19th overall) of the 2019 NFL Draft.

SEASON RECAPS:

2021 (14/14): Leads the team with 48 quarterback pressures. Ranks second on the squad with 7.5 sacks and 11 tackles for loss. Has led or tied for the team lead in sacks three times in 2021 (vs. ARI, at LAR, vs. NO). Has led the team in quarterback pressures five times in 2021 (at SEA, vs. BUF, at IND, at LAR, vs. NO). Has tied for the team lead in passes defensed twice in 2021 (vs. HOU, at PIT). Registered a career-high three sacks at L.A. Rams (11/7/21).

- Against Arizona (9/12), started at defensive tackle and collected five tackles, including a sack and two quarterback pressures. Stuffed Chase Edmonds for no gain on a rush up the middle early in the first stanza. Halted a Cardinals' drive by sacking Kyler Murray for a seven-yard loss on third-and-10 in the third quarter.
- At Seattle (9/19), started at defensive tackle and posted a half sack and a team-high four quarterback pressures. Halted a Seahawks' drive by combining with Denico Autry for a seven-yard sack of Russell Wilson on third-and-14 in the second quarter.

- Against Indianapolis (9/26), started at defensive tackle and tallied three tackles, three quarterback pressures and a pass defensed. Batted down a pass at the line of scrimmage that was intended for Michael Pittman Jr.
- At N.Y. Jets (10/3), started at defensive tackle and notched four tackles, including a stop for loss and two quarterback pressures. Stonewalled Ty Johnson for a two-yard loss on a rush up the middle late in the third quarter.
 Stuffed Michael Carter for no gain on a rush off right tackle in the fourth quarter.
- At Jacksonville (10/10), started at defensive tackle and compiled three tackles, including a stop for loss, three quarterback pressures and a pass defensed. Stuffed James Robinson for a one-yard loss on a rush up the middle in the second quarter. Deflected a pass intended for Jamal Agnew in the second stanza.
- Against Buffalo (10/18), started at defensive tackle and registered five tackles, a sack and led the team with seven quarterback pressures. Dropped Josh Allen for a seven-yard sack midway through the fourth quarter. Sealed the victory by stonewalling Allen for no gain on a fourth-and-one quarterback sneak inside the Titans' five-yard line with less than 30 seconds remaining in the game.
- Against Kansas City (10/24), started at defensive tackle and collected two tackles and four quarterback pressures.
- At Indianapolis (10/31), started at defensive tackle and posted a tackle and a team-best six quarterback pressures.
- At L.A. Rams (11/7), tallied six tackles, including a career-best three sacks, to go along with a career-high and team-best 10 quarterback pressures. Became the first Titans player with three sacks in a game since Dec. 21, 2008 (3.5, Jason Jones). Became the only Titans/Oilers players with three sacks in the first half of a game since individual sacks became an official NFL statistic in 1982. Sacked Matthew Stafford for a seven-yard loss on the Rams' opening drive. Pressured Stafford in the end zone resulting in an interception by David Long Jr. which was returned to the Rams' two-yard line in the second quarter. Halted a Rams' drive by dropping Stafford for a 10-yard sack on third-and-five in the second quarter. Notched his third sack of the evening by bringing down Stafford for a nine-yard loss late in the second stanza. Combined with Chris Jackson to stop Sony Michel for no gain on a rush off left tackle late in the third quarter.
- Against New Orleans (11/14), collected four tackles, including a teamhigh two sacks, a team-best three quarterback pressures to go along with a pass defensed. Recorded multiple sacks in consecutive games for the first time in his career. Sacked Trevor Siemian for an eight-yard loss in the opening quarter. Registered his second consecutive multiple-sack game by dropping Siemian for four-yard loss late in the second quarter. Batted down a pass intended for Mark Ingram in the third stanza. Stuffed Ingram for no gain on a rush off right tackle in the fourth quarter.
- Against Houston (11/21), totaled five tackles, including a stop for loss and a pass defensed. Ended a Texans' drive by batting down a third-and-12 pass intended for David Johnson late in the third quarter. Stopped Rex Burkhead for a one-yard loss on a rush off right tackle late in the fourth quarter.
- At New England (11/28), recorded six tackles.
- Against Jacksonville (12/12), posted three tackles, including a stop for loss, three quarterback pressures and a pass defensed in the shutout victory. Stuffed James Robinson for a one-yard loss on a rush up the middle early in the third quarter. Combined with Rashaan Evans to stonewall Robinson for no gain on a rush off left tackle in the third stanza. Batted down a pass intended for Carlos Hyde in the final quarter.
- At Pittsburgh (12/19), notched two tackles, a quarterback pressure and a pass defensed. Batted down a pass intended for Ray Ray McCloud in the first quarter.

2020 (15/15, 1/1): Started 15 games at defensive tackle and finished second on the club with three sacks and 20 quarterback pressures. Tied for the NFL lead with three defensive fumble recoveries in 2020. Registered 49 tackles, including three stops for loss, five passes defensed and a forced fumble. Missed one game on the reserve/COVID-19 list. Started the postseason contest at defensive tackle and collected three tackles, including a stop for loss. Led or tied for the team lead in sacks three times in 2020 (at MIN, vs. HOU, at IND). Led or tied for the team lead in quarterback pressures eight times in 2020 (at MIN, vs. HOU, vs. PIT, at CIN, at BAL, at IND, vs. CLE, at GB). Tied for the team lead in passes defensed once in 2020 (vs. IND).

- At Denver (9/14), started at defensive tackle and collected four tackles and a fumble recovery. Gave the Titans offense great field position by recovering a Melvin Gordon III fumble that was forced by Kevin Byard at the Broncos' 23-yard line early in the second quarter. Finished off the Titans' goal-line stand in the second quarter by stuffing Jake Butt for no gain on a short pass on fourth down.
- · Against Jacksonville (9/20), started at defensive tackle and posted three tackles and a pass defensed. Sealed the victory by deflecting a Gardner Minshew II pass that was intercepted by Harold Landry III with 47 seconds remaining in the game.
- At Minnesota (9/27), started at defensive tackle and registered five tackles, including a sack and a team-best five quarterback pressures. Ended a Vikings' drive by dropping Kirk Cousins for a six-yard sack on third-and-eight in the first quarter.
- Against Houston (10/18), started at defensive tackle and produced six tackles, including a sack and two quarterback pressures. Teamed with DaQuan Jones to stuff David Johnson for a one-yard loss on a rush off left tackle in the first quarter. Combined with Rashaan Evans to stuff David Johnson for no gain on a goalline rush in the second quarter. Halted a Texans' drive by dropping Deshaun Watson for a 12-yard sack on thirdand-eight in the fourth quarter. Made a critical play by batting down a twopoint conversion attempt intended to Randall Cobb that would have made it a two-score game late in the fourth quarter.
- · Against Pittsburgh (10/25), started at defensive tackle and registered three tackles, a team-high two quarterback pressures and a pass defensed. Pounced on James Conner for a 10-yard loss after Ben Roethlisberger pitched him the ball in the first quarter. Stuffed Conner for no gain on a rush up the middle in the third stanza. Batted a Roethlisberger pass that was then intercepted by Jayon Brown late in the third quarter.
- Against Chicago (11/8), named AFC Defensive Player of the Week after starting at defensive tackle and tallying three tackles, a forced fumble, a fumble recovery and a pass defensed. Forced a David Montgomery fumble that was scooped up by Desmond King II and returned 63 yards for a touchdown in the third quarter. Deflected a pass intended for Anthony Miller in the final stanza. Recovered a Miller fumble that was forced by Jayon Brown in the fourth quarter.
- · At Indianapolis (11/29), started at defensive tackle and recorded four tackles, a sack, two quarterback pressures and a pass defensed. Halted a Colts' drive by dropping Philip Rivers for a six-yard sack on third-and-six in the third quarter. Batted down a pass intended for T.Y. Hilton late in the third stanza. Stuffed Nyheim Hines for no gain on a rush up the middle late in the fourth quarter.
- · Against Cleveland (12/6), started at defensive tackle and tallied a careerhigh seven tackles with a quarterback pressure. Combined with David Long Jr. to stuff Nick Chubb for no gain on a rush off left guard in the first quarter. Teamed with Rashaan Evans to stonewall Kareem Hunt for a oneyard loss on a rush up the middle in the opening stanza. Stopped Hunt for no gain on a rush off right tackle in the second quarter.
- · Against Detroit (12/20), started at defensive tackle and produced two tackles, two quarterback pressures and a fumble recovery. Recovered a T.J. Hockenson fumble that was forced by Derick Roberson in the third
- Against Baltimore (1/10), started at defensive tackle and posted three tackles and a quarterback pressure. Stuffed Lamar Jackson for a one-yard loss on a rush up the middle in the third quarter.

2019 (9/7, 3/0): Played in nine games with seven starts during his rookie campaign and collected 40 tackles, two sacks, 14 guarterback pressures, two tackles for loss and a pass defensed. Spent the first six weeks of the season on the non-football injury list. Saw action in all three postseason contests and notched four tackles, three quarterback pressures and a fumble recovery. Led or tied for the team lead in sacks twice (vs. LAC, at OAK). Tied for the team lead in quarterback pressures once (at HOU). Saw | • Has a son, Jeffery Jr.

action in his first career game and registered his first career sack against the L.A. Chargers (10/20/19). Made his first career start against Tampa Bay (10/27/19).

- · Against L.A. Chargers (10/20), made his NFL debut as a reserve at defensive end and posted six tackles, including a sack, a stop for loss and two quarterback pressures. Teamed with Harold Landry to stonewall Melvin Gordon for a one-yard loss on a rush off right tackle in the opening quarter. Collected his first career sack by dropping Philip Rivers for a three-yard loss in the third quarter. Combined with Rashaan Evans to stop Gordon for no gain on first-and-goal during the final goal-line stand.
- Against Tampa Bay (10/27), notched his first career NFL start at defensive end and tallied four tackles and two quarterback pressures. Stonewalled Peyton Barber for no gain on a first-and-goal rush off right guard in the first quarter.
- At Indianapolis (12/1), started at defensive end and posted five tackles and three quarterback pressures. Teamed with Kamalei Correa to stuff Jonathan Williams for a two-yard loss on a rush off left end in the opening
- At Oakland (12/8), started at defensive end and amassed five tackles, including a sack and a stop for loss. Stuffed DeAndré Washington for a two-yard loss on a rush off left end late in the first quarter. Halted a Raiders' drive by sacking Derek Carr for a four-yard loss on third-and-two in the third quarter.
- Against Houston (12/15), started at defensive end and totaled four tackles, two quarterback pressures and a pass defensed. Halted a potential Texans' scoring drive by deflecting a Deshaun Watson pass at the line of scrimmage that was then intercepted by Jayon Brown in the end zone.
- At Houston (12/29), played as a reserve on the defensive front and recorded three tackles and three quarterback pressures.
- At New England (1/4), saw action as a reserve on the defensive front in his first career postseason contest and posted two tackles and a quarterback pressure.
- At Baltimore (1/11), played as a reserve at defensive end and recorded two tackles, a fumble recovery and two quarterback pressures. Set up the Titans' final touchdown by recovering a Lamar Jackson fumble after a Jurrell Casey strip-sack midway through the third quarter.

- During a three-year career as a defensive tackle at Mississippi State, Simmons appeared in 38 contests with 28 starts. He finished his career ranked sixth in school history with 32.5 in tackles for loss. He also tied for sixth in MSU annals with five forced fumbles and tied for fourth with three blocked kicks. His totals also included 163 tackles, seven sacks, seven passes defensed and two defensive touchdowns. He was one of two players in the nation to be named a Bednarik Award Semifinalist in both 2017 and 2018.
- As a junior (2018), appeared in 13 games with 12 starts. Led the team and ranked fourth in the SEC with 17 tackles for loss, which made up the third-highest total in school history. Tied for second in the SEC among defensive linemen with 63 total tackles and added a pair of sacks, one forced a fumble and four passes defensed. Collected two or more tackles for loss in six different games and had at least one in nine contests. Named a Bednarik Award Semifinalist and won the 2018 Conerly Trophy by the Mississippi Sports Hall of Fame and Museum as the top player in Mississippi. Also named second team All-American (AP, The Athletic) and first team All-SEC (AP, Coaches).
- As a sophomore (2017), started all 13 games and tallied 60 tackles, five sacks, 12 tackles for loss, 41 quarterback pressures, two forced fumbles, two fumble recoveries and one pass defensed. With three total blocked kicks and punts, became the first SEC player since 2004 to lead the nation in the category. Named first team All-SEC (AP, Coaches, PFF) and was a Bednarik Award Semifinalist. Added 2017 SEC Academic Honor Roll recognition.
- As a freshman (2016), played in 12 games with three starts at defensive tackle and finished with 40 tackles, 3.5 tackles for loss and four quarterback hurries. Led all SEC freshman and tied for the team lead with two forced fumbles. Became the first MSU defensive lineman to earn Freshman All-SEC honors since Chris Jones in 2013. Named to the SEC First-Year Academic Honor Roll.
- · Majored in human development at Mississippi State.

- Attended Noxubee County (Macon, Miss.) High School, where he was named the nation's No. 10 overall player and the No. 2 defensive end by Scout.com. Named a five-star prospect by Rivals.com and Scout.com and a four-star prospect by 247Sports.com and ESPN.com. Named the top-rated player in Mississippi by Rivals.com and 247Sports.com.
- As a high school senior in 2015, helped Noxubee County win its second straight MHSAA Class 4A State Championship with a 12-4 overall record. Finished second on the team with 105 tackles. Led the Tigers with 20.5 tackles for loss, 18.5 sacks, 21 quarterback hurries, three blocked field goals and two blocked punts. Also forced two fumbles, recovered two fumbles, broke up five passes and recorded an interception.
- His mother is Brenda Bradley. He has one brother, Dylan, and two sisters, Brooke and Ashley.
- List of favorites: (movie) "The Blind Side"; (TV show) "Martin"; (song on your pregame playlist) "The Man" by Aloe Blacc; (meal) chicken alfredo; (dessert) Pecan Pie; and (sports team as a child) L.A. Lakers with Kobe Bryant.
- Follow Simmons on Twitter at @grindsimmons94 and on Instagram at @jsimmons_94.
- Born Jeffery Bernard Simmons Jr. on July 28, 1997, in Lasalle, La.

									J	Εŀ		Ξ;	?	' §		MI	M	ON	S' G	AM	E-	BY	-G	A	M	Ξ											
2019 Ten	noccoo '	Titane																	Nov 22	@ Bal	W	c	2	4	2	0.0	0.0	4	٥	۸	٥	٥	0	۸	0 /	`	n
Date	Opp	W/L		Tot S	ala /	\cct	٩٧	- Yds	OPD	TEI	Int-	Vdc .	TD	חם	CC	ED . 1	Vdc !	enT	Nov 29	@ Ind	W	S S	3	1	2	0.0	0.0 6.0	1	0	0	0	0	4	0	0 (,	0
Sept 8	@ Cle	WI		100	OIU F	1331	JK	- 1u5	QDF	IFL	IIIL-	ius -	עו	ΓU	ГГ	LV-	ius	op i	1 1	Cle	VV	S	4	2	4	0.0	0.0	4	1	0	0	0	1	0	0 (-
	Ind	LI																	Dec 6		W	S	1	3	0			1	0	0	0	0	0	0	0 ()	•
Sept 19	@ Jax	LI																	Dec 13 Dec 20	@ Jax Det	W	S	1	1	2	0.0	0.0	1	0	0	0	0	0	0	0 (,	•
Sept 19	@ Atl	W																	Dec 20	@ GB	VV	S	2	0		0.0	0.0	4	0	0	0	0	0	0	0 /		0
Oct 6	Buf	LI																		@ Hou	W	-	2	1	1			1	0	0	0	0	0	0	0 (-
Oct 13	@ Den	LI																	Jan 3 Totals	@ Hou		S	- 40	0	0	0.0	0.0	2	3	0	0		5	4	0 (0_
Oct 13	LAC	W	מרו D	6	_	4	1.0	3.0	2	4	٥	٥	٥	٥	٥	٨	٥	۸			11-5	15/15	49	24	25	3.0	24.0	20	3	U	U	U	5	1	3 (,	0
Oct 20	TB	W	F	0	o o	1		0.0	2	1	U n	0	0	0	0	U n	0	0	Playoffs			0	^		,	0.0	0.0			^	^	٥	0	^	,		0
Nov 3	@ Car		S S	4	3	1	0.0		2	0	U	0	0	0	0	U	U	0		Bal	L	S	3	2	1	0.0	0.0	0	1	U	0	0			0 (
	@ Car KC	L W		4	1	3	0.0	0.0	1	0	U	U	U	U	0	U	U	0	Totals		0-1	1/1	3	2	1	0.0	0.0	0	1	0	0	0	0	0	0 () (0
Nov 10			S	3	1	2	0.0	0.0	1	0	0	0	0	0	0	0	0	0																			
Nov 24	Jax	W	S S	6 5	3	3	0.0	0.0	U	U	U	U	U	U	U	U	0	0	2021 Te				_								.,.						
Dec 1	@ Ind		-	-		2	0.0	0.0	3	0	0	0	0	0	0	0	0	U	Date	Opp		P/S		Solo			- Yds		TFL	Int-	Yds -	TD I	PD F	FF FI	R - Yds	-	
Dec 8	@ Oak	W	S	5	4	1	1.0	4.0	0	1	0	0	0	0	0	0	0	0	Sept 12		L	S	5	5	0	1.0	7.0	2	1	0	0	0	0	0	0 (•	0
Dec 15	Hou	L	S	4	3	1	0.0	0.0	2	0	0	0	0	1	0	0	0	0	Sept 19			S	1	0	1	0.5	3.5	4	0	0	0	0	0	0	0 (•	0
Dec 22	NO	_	IA																Sept 26	Ind	W	S	3	2	1	0.0	0.0	3	0	0	0	0	1	0	0 () (~
Dec 29	@ Hou	W	p	3	2	1	0.0	0.0	3	0	0	0	0	0	0	0	0	0_	Oct 3	@ NYJ		S	4	4	0	0.0	0.0	2	1	0	0	0	0	0	0 (•	•
Totals		9-7	9/7	40	25	15	2.0	7.0	14	2	0	0	0	1	0	0	0	0	Oct 10	@ Jax	W	S	3	3	0	0.0	0.0	3	1	0	0	0	1	0	0 () (•
Playoffs	a			_							_	_	_	_	_		_	_	Oct 18	Buf	W	S	5	3	2	1.0	7.0	7	1	0	0	0	0	0	0 () (~
Jan 4	@ NE	W	р	2	1	1	0.0	0.0	1	0	0	0	0	0	0	1	0	0	Oct 24	KC	W	S	2	1	1	0.0	0.0	4	0	0	0	0	0	0	0 ())
Jan 11	@ Bal	W	р	2	2	0	0.0	0.0	2	0	0	0	0	0	0	1	0	0	Oct 31	@ Ind	W	S	1	1	0	0.0	0.0	6	0	0	0	0	0	0	0 ())
Jan 19	@ KC	L	р	0	0	0	0.0	0.0	0	0	0	0	0	0	0	0	0	0_	Nov 7	@ LAR	W	S	6	3	3	3.0	26.0	10	3	0	0	0	0	0	0 () ()
Totals		2-1	3/0	4	3	1	0.0	0.0	3	0	0	0	0	0	0	1	0	0	Nov 14	NO	W	S	4	4	0	2.0	12.0	3	2	0	0	0	1	0	0 ())
																			Nov 21	Hou	L	S	5	4	1	0.0	0.0	0	1	0	0	0	1	0	0 ())
2020 Ten																			Nov 28	@ NE	L	S	6	4	2	0.0	0.0	0	0	0	0	0	0	0	0 ())
Date		W/L		Tot S		Asst		- Yds		TFL	Int-	Yds -	TD	PD	FF	FR - `	Yds	-	Dec 12	Jax	W	S	3	3	0	0.0	0.0	3	1	0	0	0	1	0	0 ())
	@ Den	W	S	4	3	1	0.0	0.0	0	0	0	0	0	0	0	1	0	0	Dec 19	@ Pit	L	S	2	1	1	0.0	0.0	1	0	0	0	0	1	0	0 ()	0
Sept 20	Jax	W	S	3	0	3	0.0	0.0	0	0	0	0	0	1	0	0	0	0	Dec 23	SF																	
Sept 27	@ Min	W	S	5	3	2	1.0	6.0	5	1	0	0	0	0	0	0	0	0	Jan 2	Mia																	
Oct 13	Buf	W	R/C																Jan 9	@ Hou																	
Oct 18	Hou	W	S	6	4	2	1.0	12.0	2	1	0	0	0	0	0	0	0	0	Totals		9-5	14/14	50	38	12	7.5	55.5	48	11	0	0	0	6	0	0 ()	0
Oct 25	Pit	L	S	3	1	2	0.0	0.0	2	0	0	0	0	1	0	0	0	0	1																		
Nov 1	@ Cin	L	S	4	2	2	0.0	0.0	1	0	0	0	0	0	0	0	0	0	1																		
Nov 8	Chi	W	S	3	3	0	0.0	0.0	0	0	0	0	0	1	1	1	0	0	1																		
Nov 12	Ind	L	S	2	0	2	0.0	0.0	0	0	0	0	0	1	0	0	0	0	1																		
																			•																		

				J	EFFI	ERY	SIM	MO	NS' I	NFL:	STA	TIST	ICS						
REGU	LAR SEASON			TAC	KLES						INT	ERCE	PTIOI	NS		FUN	/IBLE	S	
Year	Team	GP	GS	Tot	Solo	Asst	Sk	Yds	QBP	TFL	No	Yds	Lg	TD	PD	FF	FR	Yds	SpT
2019	Tennessee	9	7	40	25	15	2.0	7.0	14	2	0	0	0	0	1	0	0	0	0
2020	Tennessee	15	15	49	24	25	3.0	24.0	20	3	0	0	0	0	5	1	3	0	0
2021	Tennessee	14	14	50	38	12	7.5	55.5	48	11	0	0	0	0	6	0	0	0	0
NFL T	otals	38	36	139	87	52	12.5	86.5	82	16	0	0	0	0	12	1	3	0	0
PI AY	OFFS			TAC	KI FS						INT	FRCF	PTIOI	NS		FUN	/BLF	s	

PLAY	OFFS			TAC	KLES						INT	ERCE	PTIO	NS		FUN	/IBLE	S	
Year	Team	GP	GS	Tot	Solo	Asst	Sk	Yds	QBP	TFL	No	Yds	Lg	TD	PD	FF	FR	Yds	SpT
2019	Tennessee	3	0	4	3	1	0.0	0.0	3	0	0	0	0	0	0	0	1	0	0
2020	Tennessee	1	1	3	2	1	0.0	0.0	0	1	0	0	0	0	0	0	0	0	0
NFL T	otals	4	1	7	5	2	0.0	0.0	3	1	0	0	0	0	0	0	1	0	0

Tackles - 7 vs. Cleveland (12/6/20) Sacks - 3 at L.A. Rams (11/7/21)

Quarterback Pressures - 10 at L.A. Rams (11/7/21)

Tackles For Loss - 3 at L.A. Rams (11/7/21)

Fumble Recovery - 1 (Three times, last vs. Detroit 12/20/20)

Fumble Recovery - 1 vs. Chicago (11/8/20)

Passes Defensed - 1 (11 times, last vs. Jacksonville 12/12/21)

Playoff Single-Game Highs

Tackles - 3 vs. Baltimore (1/10/21)

Quarterback Pressures - 2 at Baltimore (1/11/20) Fumble Recovery - 1 at Baltimore (1/11/20)



38 SKRINE

CORNERBACK • 5'9" • 187 LBS • COLLEGE: CHATTANOOGA

ACQUIRED: FREE AGENT - 2021

NFL EXPERIENCE (NFL/TITANS): 11/1 • HOMETOWN: WOODSTOCK, GA.

GAMES PLAYED/GAMES STARTED: 155/94 (PLAYOFFS: 0/0)

PRO: The Titans signed veteran cornerback Buster Skrine as a free agent on Nov. 23, 2021 to add experience and depth to the secondary. The 5-foot-9-inch, 187-pounder arrives in Tennessee having collected nine interceptions, 85 pass defensed and 539 tackles in 11 seasons with the Cleveland Browns (2011-14), New York Jets (2015-18), Chicago Bears (2019-20) and San Francisco 49ers (2021). Skrine entered the NFL as a fifth-round pick of the Browns (137th overall) in the 2011 NFL Draft.

CAREER HIGHLIGHTS:

- Skrine appeared in every game for five consecutive years (2011-2015) while with the Cleveland Browns and the New York Jets.
- In 2014, Skrine recorded career highs with four interceptions and 18 passes defensed.

TITANS TIDBITS:

- His given name is Daryl Frank Skrine II. He was originally nicknamed Buster by his grandmother to differentiate him from his father Daryl "Butch" Skrine
- Skrine was a three-time Georgia state wrestling champion in high school and also competed in track, winning the county championship in the triple jump.

CAREER TRANSACTIONS:

- The Woodstock, Ga., native was originally selected by the Cleveland Browns in the fifth round (137th overall) of the 2011 NFL Draft.
- Signed by the New York Jets as an unrestricted free agent on March 11, 2015.
- Signed by the Chicago Bears as an unrestricted free agent on March 13, 2019.
- Waived by the Bears on March 17, 2021.
- Signed by the San Francisco 49ers as a free agent on Sept. 29, 2021.
- Waived by the 49ers on Oct. 11, 2021.
- Signed by the Titans as a free agent on Nov. 23, 2021.

SEASON RECAPS:

2021 (1/0 - San Francisco; 3/2 - Tennessee): Appeared in one game for the 49ers against Seattle on Oct. 3 before being released on Oct. 11. Signed by the Titans as a free agent on Nov. 23. Has tied for the team lead in passes defensed once in 2021 (vs. JAX).

- At New England (11/28), made his Titans debut as a reserve at cornerback and recorded two tackles.
- Against Jacksonville (12/12), made his first start at cornerback for the Titans and posted four tackles, an interception and another pass defensed in the shutout victory. Batted down a pass intended for Marvin Jones Jr. late in the second quarter. Intercepted a Trevor Lawrence pass intended for Laquon Treadwell and returned it 17 yards to the Jaguars' 14-yard line in the fourth quarter.
- At Pittsburgh (12/19), started at cornerback and notched three tackles.

2020 (12/3 - Chicago): Appeared in 12 games with three starts and totaled 66 tackles, three pass defensed and one forced fumble.

- At Detroit (9/13), tallied four tackles and a season-high two passes defensed.
- Against New Orleans (11/1), picked up five tackles and a forced fumble.
- At Green Bay (11/29), recorded a career-high 13 tackles to go along with one pass defensed.

2019 (16/4 - Chicago): Played in all 16 games with four starts and recorded 47 tackles, five pass defensed and two forced fumbles.

- At Washington (9/23), posted a season-high seven tackles.
- At L.A. Rams (11/17), recorded two forced fumbles in a single game for the first time in his career.

2018 (14/11 - N.Y. Jets): Appeared in 14 games with 11 starts and posted 57 tackles, eight pass defensed, a forced fumble, a fumble recovery and a half sack.

- At Detroit (9/10), totaled a season-high seven tackles.
- Against Miami (9/16), matched his season-high with seven stops.
- At Cleveland (9/20), recorded a half sack to go along with two tackles.
- At Jacksonville (9/30), registered two tackles, a forced fumble, a fumble recovery and a pass defensed.
- At New England (12/30), matched his season-high seven tackles and set a season-high with two passes defensed.

2017 (15/15 - N.Y. Jets): Started all 15 games he appeared in, posting 63 tackles, a sack, an interception and 10 pass defensed, which ranked second on the team. Tied for the team lead in both forced fumbles and fumble recoveries with two. Was one of only two cornerbacks to have multiple forced fumbles and fumble recoveries.

- At Oakland (9/17), posted four tackles and his first career forced fumble.
- Against Miami (9/24), tallied a season-high eight tackles and one sack.
- Against New England (10/25), set a season-high with three pass defensed while also recovering his first fumble of the season to go along with two tackles
- At New Orleans (12/17), recorded five tackles, forced and recovered a fumble in the opponents red zone and one pass defensed.
- At New England (12/31), matched his season-high with eight tackles.

2016 (14/14 - N.Y. Jets): Started all 14 games he played in, recording 47 tackles, a sack, eight pass defensed and one interception. He also set a new career-long with a 51-yard interception return.

- Against Seattle (10/2), picked up his second career sack for 14 yards to go along with four tackles.
- Against Baltimore (10/23), tallied a season-high six tackles and one interception which he took back for a career-long 51 yards.
- At New England (12/24), matched his season-high six tackles.

2015 (16/8 - N.Y. Jets): Appeared in all 16 games with eight starts and logged 54 tackles, which were the most by a Jets cornerback, one interception and eight passes defensed while seeing action at both inside and outside cornerback.

- At Indianapolis (9/21), led the defense in tackles collecting eight, including a tackle for loss which set up for an interception.
- At Miami (10/4), registered four tackles, one quarterback hit and two pass defensed in the victory at Wembley Stadium in London.
- Against Tennessee (12/13), tallied his seventh career interception and led the defense in tackles with eight, including one tackle for loss and one pass defensed.

2014 (16/16 - Cleveland): Started all 16 games for the first time in his career and amassed 66 tackles, 18 passes defensed and a career-high four interceptions.

- At Pittsburgh (10/12), set a career-high with four passes defensed and also had an interception and three tackles.
- At Jacksonville (10/19), totaled three tackles and one interception. It was the first time in his career he recorded an interception in back-to-back games.
- Against Tampa Bay (11/2), tallied a season-high nine tackles.

- At Cincinnati (11/6), recorded a career-high two interceptions in one game, one of which he took back for a then career-long 30 yards.
- Against Indianapolis (12/7), registered five tackles and three pass defensed.

2013 (16/15 - Cleveland): Appeared in 16 games with 15 starts and totaled 63 tackles, an interception, a sack and 17 pass defensed.

- At Baltimore (9/15), totaled a season-high nine tackles.
- At Minnesota (9/22), recorded two passes defensed, both in the end zone to prevent potential Vikings' touchdowns.
- Against Cincinnati (9/29), registered his second career interception to go along with three pass defensed and two tackles.
- Against Buffalo (10/3), tallied his first career sack as well as six tackles and two pass defensed.

2012 (16/6 - Cleveland): Played in all 16 regular season games with six starts and posted a career-high 73 tackles and 11 passes defensed, which ranked second on the team. Added a fumble recovery and 11 stops on special teams, second-most on the club.

- At Cincinnati (9/16), made his first career NFL start and posted seven tackles.
- Against Cincinnati (10/14), tallied a then career-high 10 tackles.
- Against Pittsburgh (11/25), recovered a fumble, which was one of eight turnovers forced by the Browns and added three tackles.

2011 (16/0 - Cleveland): Saw action in all 16 games during his rookie campaign and recorded nine tackles, an interception, two pass defensed and nine special team tackles, a figure that was third on the squad.

• At Arizona (12/18), recorded his first career interception.

COLLEGE:

- Appeared in 42 games with 30 starts at the University of Tennessee-Chattanooga (2007-10). Totaled 155 career tackles and five interceptions including a 46-yard return for a touchdown. Also returned 40 kickoffs for 891 yards (22.3 avg.). Was named to the All-Southern Conference first team as a junior and senior.
- As a senior (2010), saw action in 10 games with eight starts and totaled 39 tackles, a tackle for loss, a fumble recovery, an interception and eight pass defensed.
- As a junior (2009), started all 11 games and tallied 45 tackles, two interceptions, a tackle for loss and eight pass defensed.
- As a sophomore (2008), appeared in 10 games with eight starts and recorded 48 tackles, a fumble recovery, a tackle for loss and four pass defensed.
- As a freshman (2007), played in all 11 games with two starts and registered 23 tackles, two interceptions, three tackles for loss and a pass defensed.
- Majored in business management at Chattanooga.

PERSONAL:

- Attended Etowah (Ga) High School and earned all-county, all-region and all-state honors.
- As a senior, was named the Cherokee County Player of the Year.
- · As a junior, named all-county at defensive back and was selected as the

team's MVP after recording 61 tackles and two interceptions.

- Won the county championship in triple jump and finished second in long jump and earned All-County honors in track and field.
- Follow Skrine on Twitter and Instagram at @busterskrine.
- Born Darryl Frank "Buster" Skrine Jr. on April 26, 1989 in Decatur, Ga.

								:	US	T	₽R	S	K	R	IN	ΙE	'S	TI
2021 Ter	nessee '	Titans	;															
Date	Орр	W/L	P/S	Tot S	olo /	Asst	Sk	- Yds	QBP	TFL	Int-	Yds ·	-TD	PD	FF	FR - '	Yds	SpT
Nov 28	@ NE	L	р	2	2	0	0.0	0.0	0	0	0	0	0	0	0	0	0	0
Dec 12	Jax	W	S	4	3	1	0.0	0.0	0	0	1	17	0	2	0	0	0	0
Dec 19	@ Pit	L	S	3	2	1	0.0	0.0	0	0	0	0	0	0	0	0	0	0
Dec 23	SF																	
Jan 2	Mia																	
Jan 9	@ Hou																	
Totals		1-2	3/2	9	7	2	0.0	0.0	0	0	1	17	0	2	0	0	0	0

					BUS	TER	SKF	RINE	'S N	FL S	TAT	ISTI	CS						
REGU	LAR SEASON			TAC	KLES						INT	ERCE	PTION	NS		FUN	1BLE	S	
Year	Team	GP	GS	Tot	Solo	Asst	Sk	Yds	QBP	TFL	No	Yds	Lg	TD	PD	FF	FR	Yds	SpT
2011	Cleveland	16	0	9	7	2	0.0	0.0	0	0	1	5	5	0	1	0	0	0	9
2012	Cleveland	16	6	73	65	8	0.0	0.0	1	3	0	0	0	0	10	0	1	0	12
2013	Cleveland	16	15	63	54	9	1.0	1.0	1	2	1	5	5	0	17	0	0	0	2
2014	Cleveland	16	16	66	55	11	0.0	0.0	0	0	4	34	30	0	18	0	0	0	1
2015	N.Y. Jets	16	8	54	44	10	0.0	0.0	2	2	1	9	9	0	7	0	0	0	2
2016	N.Y. Jets	14	14	47	39	8	1.0	14.0	1	1	1	51	51	0	6	0	0	0	0
2017	N.Y. Jets	15	15	63	56	7	1.0	12.0	2	2	1	0	0	0	9	2	2	8	0
2018	N.Y. Jets	14	11	57	51	6	0.5	4.5	2	4	0	0	0	0	8	1	1	0	1
2019	Chicago	16	4	47	39	8	0.0	0.0	2	1	0	0	0	0	5	2	0	0	1
2020	Chicago	12	3	66	52	14	0.0	0.0	2	1	0	0	0	0	3	1	0	0	0
2021	San Francis	co 1	0	0	0	0	0.0	0.0	0	0	0	0	0	0	0	0	0	0	0
2021	Tennessee	3	2	9	7	2	0.0	0.0	0	0	1	17	17	0	2	0	0	0	0
NFL T	otals	155	94	554	469	85	3.5	31.5	11	16	10	121	51	0	87	6	4	8	28

Tackles - 13 at Green Bay (11/29/20) Interceptions - 2 at Cincinnati (11/6/14)

Interception Long - 51 vs. Baltimore (10/23/16) Pass Defensed - 4 vs. Pittsburgh (10/12/14)

Sacks - 1 (Three times, last vs. Miami 9/24/17)

Forced Fumbles - 2 at Los Angeles Rams (11/17/19)

Fumble Recoveries - 1 (Four times, last at Jacksonville 9/30/18)

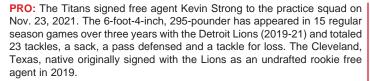


97 STRONG

DEFENSIVE END • 6'4" • 295 LBS • COLLEGE: TEXAS-SAN ANTONIO ACQUIRED: FREE AGENT - 2021 • NFL EXPERIENCE (NFL/TITANS): 3/1

HOMETOWN: CLEVELAND, TEXAS

GAMES PLAYED/GAMES STARTED: 18/1 (PLAYOFFS: 0/0)



CAREER HIGHLIGHTS:

 Strong recorded multi-tackle games in all of his six appearances during the 2020 season.

TITANS TIDBITS:

 In high school, Strong was a dual sport athlete who thrived in football, basketball and track and field. Strong earned first-team all-district honors as a basketball player and was a regional qualifier in track & field participating in the shot put.

CAREER TRANSACTIONS:

- The Cleveland, Texas, native originally signed with the Detroit Lions as an undrafted rookie free agent on March 10, 2019.
- Waived by the Lions on Sept. 5, 2020 and signed to the team's practice squad a day later.
- Signed to the Lions active roster from their practice squad on Sept. 19, 2020.
- Signed to the Lions practice squad on Sept. 21, 2020.
- Waived by the Lions on Nov. 11, 2020.
- Signed to the Lions practice squad on Dec. 1, 2020.
- Signed to the Lions active roster from their practice squad on Dec. 2, 2020.
- Waived by the Lions on Nov. 20, 2021.
- Signed by the Titans to their practice squad on Nov. 23, 2021.
- Activated from the practice squad to the active roster standard elevation on Nov. 27, 2021.
- Activated from the practice squad to the active roster standard elevation on Dec. 11, 2021.
- Activated from the practice squad to the active roster COVID-19 replacement on Dec. 18, 2021.

SEASON RECAPS:

2021 (1/0 - Detroit; 3/0 - Tennessee): Appeared in one game for the Lions and posted three tackles against San Francisco (9/12). Was inactive for one contest before being on injured reserve on Sept. 25. Activated from injured reserve designated to return on Nov. 2. Was inactive for an additional game before being released by the Lions on Nov. 20.

- At New England (11/28), made his Titans debut as a reserve on the defensive front.
- Against Jacksonville (12/12), saw action as a reserve on the defensive front in the shutout victory.
- At Pittsburgh (12/19), played as a reserve at defensive end and notched two tackles. Combined with Rashaan Evans to stuff Najee Harris for no gain on a rush off left tackle in the third quarter.

2020 (6/1 - Detroit): Saw action in six games with one start and totaled 15 tackles and one sack.

- At Green Bay (9/20), set a career high with four tackles.
- At Tennessee (12/20), made his first career NFL start and posted two tackles.
- Against Minnesota (1/3), recorded three tackles and picked up his first NFL sack.

2019 (8/0 Detroit): Appeared in eight contests recording five tackles and one pass defensed in his rookie campaign.

- Against the Los Angeles Chargers (9/8), collected his first career tackle.
- At Philadelphia (9/22), tallied a tackle and a pass defensed.
- Against Minnesota (10/20), recorded his first multi-tackle game when he posted two tackles.

COLLEGE:


- Played in 47 career games with 40 starts at the University of Texas San Antonio and totaled 106 tackles, 26.5 tackles for loss, 7.5 sacks, two forced fumbles and two blocked field goals. Owns the UTSA record with two career blocked kicks and ranks second all-time with 26.5 career tackles for loss.
- As a senior (2018), started all 12 games and tallied 24 tackles, 6.5 tackles for loss, a sack and a safety. Was named honorable mention All-Conference USA by the league's head coaches.
- As a junior (2017), started all 11 games and registered 27 tackles, seven tackles for loss, three sacks and four quarterback hurries. Garnered second-team All-Conference USA accolades.
- As a sophomore (2016), saw action in 12 games with 10 starts and posted 24 tackles, 6.5 tackles for loss, a sack, two forced fumbles and a fumble recovery. He also blocked a field goal at Louisiana Tech (11/12) and an extra point at New Mexico in the Gildan New Mexico Bowl (12/17).
- As a redshirt freshman (2015), played in all 12 games with seven starts and recorded 31 tackles, 6.5 tackles for loss, 2.5 sacks and a pair of pass breakups.
- Earned a degree in multidisciplinary studies from UTSA.

- Attended and played at Cleveland (Texas) High School where he was named a unanimous first-team All-District 22-3A honoree as a senior after racking up 51 tackles, 13 tackles for loss and seven sacks.
- · Son of Tanisha and Kevin Strong.
- Has a son, Cannon Noah Strong.
- Follow Strong on Instagram @young_grinda54_
- Born Kevin Strong on Aug. 5, 1996 in Houston, Texas.

								(E)	/	!	S T	R	0	N	G'	S	Ш
nessee '	Titans																
Орр	W/L	P/S	Tot S	olo A	sst	Sk	- Yds	QBP	TFL	Int-	Yds	-TD	PD	FF	FR-	Yds	SpT
@ NE	L	р	0	0	0	0.0	0.0	0	0	0	0	0	0	0	0	0	0
Jax	W	p	0	0	0	0.0	0.0	0	0	0	0	0	0	0	0	0	0
@ Pit	L	p	2	1	1	0.0	0.0	0	0	0	0	0	0	0	0	0	0
SF																	
Mia																	
@ Hou																	
	1-2	3/0	2	1	1	0.0	0.0	0	0	0	0	0	0	0	0	0	0
	Opp @ NE Jax @ Pit SF Mia	Opp W/L @ NE L Jax W @ Pit L SF Mia @ Hou	@ NE L p Jax W p @ Pit L p SF Mia @ Hou	Opp W/L P/S Tot S @ NE L p 0 Jax W p 0 @ Pit L p 2 SF Mia @ Hou Hou	Opp W/L P/S Tot Solo A @ NE L p 0 0 Jax W p 0 0 @ Pit L p 2 1 SF Mia @ Hou	Opp W/L P/S Tot Solo Asst @ NE L p 0 0 0 Jax W p 0 0 0 @ Pit L p 2 1 1 SF Mia @ Hou W F W	Opp W/L P/S Tot Solo Asst Sk @ NE L p 0 0 0 0 Jax W p 0 0 0 0 0 @ Pit L p 2 1 1 0.0 SF Mia @ Hou Hous H	New York New York	New York Color C	New York Color C	New York Color C	No	No	New York Color C	New York Color C	No continue	Opp W/L P/S Tot Solo Asst Sk - Yds QBP TFL Int- Yds - TD PD FF FR- Yds @ NE L p 0

					KEV	IN S	TRO	NG'	S Ni	LS	ATI	STIC	S						
REGU	LAR SEASON			TAC	KLES						INT	ERCE	PTIOI	NS		FUN	/IBLE	S	
Year	Team	GP	GS	Tot	Solo	Asst	Sk	Yds	QBP	TFL	No	Yds	Lg	TD	PD	FF	FR	Yds	SpT
2019	Detroit	8	0	5	3	2	0.0	0.0	0	0	0	0	Ō	0	1	0	0	0	0
2020	Detroit	6	1	15	10	5	1.0	9.0	2	1	0	0	0	0	0	0	0	0	0
2021	Detroit	1	0	3	3	0	0.0	0.0	0	0	0	0	0	0	0	0	0	0	0
2021	Tennessee	3	0	2	1	1	0.0	0.0	0	0	0	0	0	0	0	0	0	0	0
NFL T	otals	18	1	25	17	8	1.0	9.0	2	1	0	0	0	0	1	0	0	0	0

Single-Game Highs
Tackles - 4 at Green Bay (9/20/20)
Sacks - 1 vs. Minnesota (1/3/21)
Pass Defensed - 1 at Philadelphia (9/22/19)
Tackles For Loss - 1 vs. Minnesota Vikings (1/3/21)



87 SWAIM

TIGHT END • 6'4" • 260 LBS • COLLEGE: TEXAS

ACQUIRED: FREE AGENT - 2020 • NFL EXPERIENCE (NFL/TITANS): 7/2

HOMETOWN: CHICO, CALIF.

GAMES PLAYED/GAMES STARTED: 66/41 (PLAYOFFS: 1/1)

PRO: The Titans signed Geoff Swaim as a free agent during the 2020 training camp to add competition and experience to the tight end room. The 6-foot-4-inch, 260-pounder is known for his toughness and physicality at the line of scrimmage. He was originally drafted by the Dallas Cowboys in the seventh round (246th overall) of the 2015 NFL Draft. Swaim appeared in 37 games with 18 starts and caught 35 passes for 336 yards and one touchdown in his four seasons with the Cowboys. The Chico, Calif., native spent the 2019 season with the Jacksonville Jaguars and totaled 13 catches for 65 yards before being placed on injured reserve.

CAREER HIGHLIGHTS:

- In 2020, Swaim saw action in 10 games with eight starts for the Titans and hauled in nine receptions for 83 yards with a score. He also helped open holes for Derrick Henry to become the eighth player in NFL history to eclipse 2,000 rushing yards in a season.
- In 2018, Swaim set career marks in receptions (26), receiving yards (242) and receiving touchdowns (1).

TITANS TIDBITS:

• Swaim's brother, Mycal, played safety at Eastern Michigan. Mycal signed as a rookie free agent with the Tampa Bay Buccaneers following the 2014 NFL Draft.

CAREER TRANSACTIONS:

- The Chico, Calif., native was selected by the Dallas Cowboys in the seventh round (246th overall) of the 2015 NFL Draft.
- Signed by the Jacksonville Jaguars as a free agent on May 15, 2019.
- Released by the Jaguars on March 17, 2020.
- Signed by the Titans as a free agent on Aug. 19, 2020.

SEASON RECAPS:

2021 (13/13 - Tennessee): Has led the team in receiving yards once in 2021 (vs. JAX).

- Against Arizona (9/12), started at tight end.
- At Seattle (9/19), started at tight end and hauled in two receptions for 10 yards.
- Against Indianapolis (9/26), started at tight end and caught three passes for 27 yards. Snared a 26-yard reception in the second quarter.
- At N.Y. Jets (10/3), started at tight end.
- At Jacksonville (10/10), started at tight end.
- Against Buffalo (10/18), started at tight end and snared one pass for eight yards.
- Against Kansas City (10/24), started at tight end and caught one pass for eight yards.
- At Indianapolis (10/31), started at tight end and snared four receptions for 23 yards with a touchdown. Cut the Colts' lead to 14-7 with a six-yard touchdown grab on third-and-three in the second stanza.
- At L.A. Rams (11/7), started at tight end and grabbed four receptions for 29 yards with a touchdown. Gave the Titans a 7-3 lead with a two-yard touchdown catch early in the second quarter.
- Against New Orleans (11/14), started at tight end and snared four passes for 26 yards. Extended the Titans' final scoring drive by converting a critical third-and-one with a two-yard catch early in the fourth quarter.
- Against Houston (11/21), was inactive.
- At New England (11/28), started at tight end and snared one reception for eight yards.
- Against Jacksonville (12/12), started at tight end and led the team with 45 receiving yards on three catches. Helped set up the Titans' final touchdown with a 24-yard reception on a screen in the third quarter.
- At Pittsburgh (12/19), started at tight end and caught one pass for five

yards.

2020 (10/8, 1/1 - Tennessee): Played in 10 games with eight starts at tight end in his first season with the Titans and caught nine passes for 83 yards with a touchdown. Was inactive for six games. Started the postseason contest at tight end and snared one reception for five yards. Tied the team lead in special teams tackles once in 2020 (vs. HOU).

- Against Buffalo (10/13), started at tight end in his Titans debut and helped open holes for Titans' rushers to gain 139 yards on the ground.
- Against Houston (10/18), saw significant action as a reserve at tight end and caught two passes for 10 yards. Posted a special teams tackle on coverage units.
- At Baltimore (11/22), started at tight end and hauled in one reception for nine yards.
- At Indianapolis (11/29), started at tight end and caught three passes for 30 yards. Helped block for Titans' rushers to gain 229 yards on 45 carries. Extended the Titans' opening touchdown drive with an eight-yard catch to the Colts' 12-yard line on third-and-one in the first quarter.
- At Jacksonville (12/13), started at tight end and caught three passes for 34 yards with a touchdown. Helped open holes for Titans' rushers to gain 249 yards on the ground, including a 215-yard performace by Derrick Henry. Got open in the end zone for a five-yard touchdown catch and a 24-3 advantage early in the third quarter. Set up the Titans final touchdown with a 16-yard catch down to the Jaguars' one-yard line in the third stanza.
- At Houston (1/3), started at tight end and blocked for Derrick Henry to gain a franchise-record 250 rushing yards in the Titans' division-clinching victory and in the process become the eighth player in NFL history to eclipse 2,000 rushing yards in a season.
- Against Baltimore (1/10), started at tight end and caught one pass for five yards in his postseason debut.

2019 (6/2 - Jacksonville): Saw action in six games with two starts and caught 13 passes for 65 yards before being placed on injured reserve on Oct. 22, 2019.

• Against Kansas City (9/8), made four receptions for 17 yards.

2018 (9/9 - Dallas): Started nine games and tallied career-highs with 26 catches for 242 yards and one touchdown. Placed on injured reserve on Dec. 22, 2018.

- At Seattle (9/23), made a career-high five receptions for 47 yards.
- Against Detroit (9/30), caught three passes for 39 yards and his first career touchdown.
- At Houston (10/7), totaled a career-high 55 receiving yards on three catches, including a career-long 43-yard reception.

2017 (15/2 - Dallas): Played in 15 games and made two starts. Caught two passes for 25 yards.

2016 (9/6 - Dallas): Saw action in nine games with six starts and made six catches for 69 yards. Placed on injured reserve on Nov. 16, 2016.

- Against N.Y. Giants (9/11), caught one pass for 21 yards.
- At Washington (9/18), made two catches for 29 yards.

2015 (4/0 - Dallas): Appeared in four games and totaled one reception for no gain.

COLLEGE:

• In two seasons at Texas (2013-14), Swaim played in 26 games with 22 starts and totaled 13 catches for 84 yards and one touchdown. Transferred

to Texas from Butte College (Calif.) where he played two seasons.

- As a senior (2014), started all 13 games for the Longhorns and totaled 10 receptions for 60 yards and one touchdown.
- As a junior (2013), played in all 13 games with nine starts at Texas and posted three catches for 14 yards. Earned honorable mention All-Big 12 recognition by the league's coaches.
- Transferred to Texas from Butte College (Calif.) where he helped Butte to back-to-back bowl wins and the 2012 Nor Cal Conference Championship.
- Majored in corporate communications at Texas.

- Attended Pleasant Valley (Calif.) High School where he earned an all-city selection and all-league honors at linebacker after totaling 124 tackles, six sacks and one interception as a senior.
- · Also played basketball.
- Son of Casey and Kathy Swaim.
- · Has three siblings.
- Born Geoff Swaim on Sept. 16, 1993 in Chico, Calif.

						GE	OLL 3		71IML, 2	GAM	1-9	36	GAI	ME					
2015 Dall	as Co	owboys			RE	CEIVING				2019 Jac	ksonv	ille Jagu	iars		R	ECEIVING			
Date		Орр.	W/L	P/S	No	Yds	Avg	Lg	TD	Date		Орр.	W/L	P/S	No	Yds	Avg	Lg	TD
Sept 13		NYG	W	IA						Sept 8		KC	L	р	4	17	4.3	5	0
Sept 20	@	Phi	W	р	1	0	0.0	0	0	Sept 15	@	Hou	L	р	3	14	4.7	9	0
Sept 27		Atl	L	IA						Sept 19		Ten	W	р	1	8	8.0	8	0
Oct 4	@	NO	L	IA						Sept 29	@	Den	W	S	3	17	5.7	9	0
Oct 11		NE	L	S	0	0	-	0	0	Oct 6	@	Car	L	р	1	4	4.0	4	0
Oct 25	@	NYG	L	IA						Oct 13		NO	L	S	1	5	5.0	5	0
Nov 1		Sea	L	IA						Oct 20	@	Cin	W	IA			_		
Nov 8	_	Phi	L	IA												d reserve on (
Nov 15	@	TB	L	IA						Totals			3-4	6/2	13	65	5.0	9	0
Nov 22	@	Mia	W	IA						2020 Ten		. Titana				ECEIVING			
Nov 26 Dec 7	@	Car Was	L W	IA IA						Date	nesse	Opp.	W/L	P/S	No	Yds	Avg	Lg	TD
Dec 13	@	GB	L VV	IA						Sept 14	@	Den	W	IA	140	ius	Avy	Lg	- 10
Dec 13	w	NYJ	Ĺ	IA						Sept 14 Sept 20	<u>@</u>	Jax	W	IA					
Dec 13	@	Buf	Ĺ	p	0	0	_	0	0	Sept 27	@	Min	W	IA					
Jan 1		Was	ī	D	0	0	_	0	0	Oct 13	Ŭ	Buf	W	S	0	0	-	0	0
Totals		1100	4-12	4/1	1	0		0	0	Oct 18		Hou	W	р	2	10	5.0	8	0
										Oct 25		Pit	L	р	0	0	-	0	0
2016 Dall	as Co	owboys			RE	CEIVING				Nov 1	@	Cin	L	ΙÀ					
Date		Opp.	W/L	P/S	No	Yds	Avg	Lg	TD	Nov 8		Chi	W	IA					
Sept 11		NYG	L	S	1	21	21.0	21	0	Nov 12		Ind	L	S	0	0	-	0	0
Sept 18	@	Was	W	р	2	29	14.5	28	0	Nov 22	@	Bal	W	S	1	9	9.0	9	0
Sept 25		Chi	W	S	0	0	-	0	0	Nov 29	@	Ind	W	S	3	30	10.0	12	0
Oct 2	@	SF	W	p	0	0	-	0	0	Dec 6	_	Cle	L	S	0	0	-	0	0
Oct 9	_	Cin	W	S	0	0	-	0	0	Dec 13	@	Jax	W	S	3	34	11.3	16	1
Oct 16	@	GB	W	S	0	0	-	0	0	Dec 20		Det	W	IA	0	0		0	0
Oct 30	@	Phi	W	p	1	8	8.0	8	0	Dec 27	@ @	GB Hou	L W	S S	0	0	-	0	0
Nov 6 Nov 13	@	Cle Pit	W	S S	2	11 0	5.5	8 0	0	Jan 3 Totals	w	пои	11-5	10/8	0 9	0 83	9.2	16	0 1
1404 13	w.	1 11	VV	-	ced on injured	-	Nov 16 201	-	U	Playoffs			11-5	10/0	3	05	3.2	10	'
Totals			8-1	9/6	6	69	11.5	28	0	Jan 10		Bal	L	S	1	5	5.0	5	0
			• .	0,0	•	••			·	Totals			0-1	1/1	1	5	5.0	5	0
2017 Dall	as Co				RE	CEIVING													
															_				
Date		Opp.	W/L	P/S	No	Yds	Avg	Lg	TD	2021 Ten	nesse			D/C		ECEIVING	A	1	TD
Sept 10	<u> </u>	NYG	W	р	0	0	-	0	0	Date	nesse	Орр.	W/L	P/S	No	Yds	Avg	Lg	TD_
Sept 10 Sept 17	@	NYG Den	W L	p p	0	0		0	0	Date Sept 12		Opp. Ari	W/L L	S	No 0	Yds 0	-	0	0
Sept 10 Sept 17 Sept 25	@	NYG Den Ari	W L W	р р р	0 0 0	0 0 0		0 0 0	0 0 0	Date Sept 12 Sept 19	nesse @	Opp. Ari Sea	W/L L W	S S	No 0 2	Yds 0 10	5.0	0 5	0
Sept 10 Sept 17 Sept 25 Oct 1		NYG Den Ari LAR	W L W L	р р р	0 0 0 0	0 0 0 0	-	0 0 0 0	0 0 0	Date Sept 12 Sept 19 Sept 26	@	Opp. Ari Sea Ind	W/L L W W	\$ \$ \$	0 2 3	9 0 10 27	-	0 5 26	0 0 0
Sept 10 Sept 17 Sept 25 Oct 1 Oct 8	@	NYG Den Ari LAR GB	W L W L	р р р р	0 0 0	0 0 0 0	- - -	0 0 0	0 0 0 0	Date Sept 12 Sept 19 Sept 26 Oct 3		Opp. Ari Sea Ind NYJ	W/L L W	\$ \$ \$ \$	No 0 2	Yds 0 10	5.0 9.0	0 5 26 0	0 0 0 0
Sept 10 Sept 17 Sept 25 Oct 1 Oct 8 Oct 22	@	NYG Den Ari LAR GB SF	W L W L L	р р р	0 0 0 0	0 0 0 0 0 0 7	- - - - 7.0	0 0 0 0 0 0 7	0 0 0	Date Sept 12 Sept 19 Sept 26 Oct 3 Oct 10	@	Opp. Ari Sea Ind	W/L L W W L	\$ \$ \$ \$ \$	No 0 2 3 0	7ds 0 10 27 0	5.0 9.0	0 5 26	0 0 0 0
Sept 10 Sept 17 Sept 25 Oct 1 Oct 8	@	NYG Den Ari LAR GB SF Was	W L W L	p p p p	0 0 0 0 0	0 0 0 0	- - -	0 0 0 0	0 0 0 0 0	Date Sept 12 Sept 19 Sept 26 Oct 3	@	Opp. Ari Sea Ind NYJ Jax Buf	W/L W W L W	S S S S S	No 0 2 3 0	7ds 0 10 27 0 0	5.0 9.0 -	0 5 26 0	0 0 0 0
Sept 10 Sept 17 Sept 25 Oct 1 Oct 8 Oct 22 Oct 29	@	NYG Den Ari LAR GB SF	W L W L L W	p p p p p	0 0 0 0 0 0	0 0 0 0 0 7 18	7.0 18.0	0 0 0 0 0 0 7 18	0 0 0 0 0	Date Sept 12 Sept 19 Sept 26 Oct 3 Oct 10 Oct 18	@	Opp. Ari Sea Ind NYJ Jax	W/L W W L W	\$ \$ \$ \$ \$	No 0 2 3 0 0 1	Yds 0 10 27 0 0	5.0 9.0 - - 8.0 8.0 5.8	0 5 26 0 0	0 0 0 0 0
Sept 10 Sept 17 Sept 25 Oct 1 Oct 8 Oct 22 Oct 29 Nov 5 Nov 12 Nov 19	@ @	NYG Den Ari LAR GB SF Was KC Atl Phi	W L W L L W	p p p p p	0 0 0 0 0 0	0 0 0 0 0 7 18	7.0 18.0	0 0 0 0 0 0 7 18	0 0 0 0 0	Date Sept 12 Sept 19 Sept 26 Oct 3 Oct 10 Oct 18 Oct 24 Oct 31 Nov 7	@ @	Ari Sea Ind NYJ Jax Buf KC Ind LAR	W/L W W L W W W W W W	5555555555	No 0 2 3 0 0 1 1 1	7ds 0 10 27 0 0 8 8 23 29	5.0 9.0 - - 8.0 8.0 5.8 7.3	0 5 26 0 0 8 8 7	0 0 0 0 0
Sept 10 Sept 17 Sept 25 Oct 1 Oct 8 Oct 22 Oct 29 Nov 5 Nov 12 Nov 19 Nov 23	@ @	NYG Den Ari LAR GB SF Was KC Atl Phi LAC	W L W L W W L L	p p p p p p	0 0 0 0 0 1 1 1 0	0 0 0 0 0 7 18 0	7.0 18.0	0 0 0 0 0 0 7 18 0	0 0 0 0 0 0	Date Sept 12 Sept 19 Sept 26 Oct 3 Oct 10 Oct 18 Oct 24 Oct 31 Nov 7 Nov 14	@ @ @	Ari Sea Ind NYJ Jax Buf KC Ind LAR NO	W/L W W L W W W W W W W	55555555555	No 0 2 3 0 0 1 1 1 4 4	7ds 0 10 27 0 0 8 8 23	5.0 9.0 - - 8.0 8.0 5.8	0 5 26 0 0 8 8 7	0 0 0 0 0 0 0
Sept 10 Sept 17 Sept 25 Oct 1 Oct 8 Oct 22 Oct 29 Nov 5 Nov 12 Nov 19 Nov 23 Nov 30	@ @ @	NYG Den Ari LAR GB SF Was KC Atl Phi LAC Was	W L W L W W L L	p p p p p p p	0 0 0 0 0 1 1 1 0	0 0 0 0 0 7 18 0	7.0 18.0	0 0 0 0 0 0 7 18 0	0 0 0 0 0 0 0 0	Date Sept 12 Sept 19 Sept 26 Oct 3 Oct 10 Oct 18 Oct 24 Oct 31 Nov 7 Nov 14 Nov 21	0 0 0	Ari Sea Ind NYJ Jax Buf KC Ind LAR NO Hou	W/L W W L W W W W L W L L L L W L L L L	S S S S S S S S S S A	No 0 2 3 0 0 1 1 1 4 4 4 4 4	9 Yds 0 10 27 0 0 8 8 8 23 29 26	5.0 9.0 9.0 8.0 8.0 5.8 7.3 6.5	0 5 26 0 0 8 8 8 7 11	0 0 0 0 0 0 0 1 1
Sept 10 Sept 17 Sept 25 Oct 1 Oct 8 Oct 22 Oct 29 Nov 5 Nov 12 Nov 19 Nov 23 Nov 30 Dec 10	@ @ @ @	NYG Den Ari LAR GB SF Was KC Atl Phi LAC Was NYG	W L W W W W L L	P P P P P P IA P P	0 0 0 0 0 1 1 1 0	0 0 0 0 0 7 18 0	7.0 18.0	0 0 0 0 0 0 7 18 0	0 0 0 0 0 0 0 0	Date Sept 12 Sept 19 Sept 26 Oct 3 Oct 10 Oct 18 Oct 24 Oct 31 Nov 7 Nov 14 Nov 21 Nov 28	@ @ @	Ari Sea Ind NYJ Jax Buf KC Ind LAR NO Hou NE	W/L W W L W W W W L L L L	S S S S S S S S A S	No 0 2 3 0 0 0 1 1 4 4 4 4 1 1	7ds 0 10 27 0 0 8 8 8 23 29 26	5.0 9.0 - - 8.0 8.0 5.8 7.3 6.5	0 5 26 0 0 8 8 7 11 16	0 0 0 0 0 0 0 1 1 0
Sept 10 Sept 17 Sept 25 Oct 1 Oct 8 Oct 22 Oct 29 Nov 5 Nov 12 Nov 19 Nov 23 Nov 30 Dec 10 Dec 17	@ @ @	NYG Den Ari LAR GB SF Was KC Atl Phi LAC Was NYG Oak	W L W W W U L L W	P P P P P P P IA P P P P S	0 0 0 0 0 1 1 1 0	0 0 0 0 0 7 18 0	7.0 18.0	0 0 0 0 0 0 7 18 0	0 0 0 0 0 0 0 0	Date Sept 12 Sept 19 Sept 26 Oct 3 Oct 10 Oct 18 Oct 24 Oct 31 Nov 7 Nov 14 Nov 21 Nov 28 Dec 12	0 0 0 0	Ari Sea Ind NYJ Jax Buf KC Ind LAR NO Hou NE Jax	W/L W W W W W W W W W W W W W	\$ \$ \$ \$ \$ \$ \$ \$ \$ \$ \$ \$ \$ \$ \$	No 0 2 3 0 0 0 1 1 4 4 4 4 4 1 3 3	9 Yds 0 10 27 0 0 8 8 8 23 29 26 8 45	5.0 9.0 - 8.0 8.0 5.8 7.3 6.5 8.0 15.0	0 5 26 0 0 8 8 7 11 16	0 0 0 0 0 0 0 1 1 1 0
Sept 10 Sept 17 Sept 25 Oct 1 Oct 8 Oct 22 Oct 29 Nov 5 Nov 12 Nov 19 Nov 23 Nov 30 Dec 10 Dec 17 Dec 24	@ @ @	NYG Den Ari LAR GB SF Was KC Atl Phi LAC Was NYG Oak Sea	W L W W W L L W W	P P P P P P IA P P P S P	0 0 0 0 0 1 1 1 0	0 0 0 0 0 7 18 0	7.0 18.0	0 0 0 0 0 0 7 18 0 0 0 0 0 0	0 0 0 0 0 0 0 0	Sept 12 Sept 19 Sept 26 Oct 3 Oct 10 Oct 18 Oct 24 Oct 31 Nov 7 Nov 14 Nov 21 Nov 22 Dec 19	0 0 0	Opp. Ari Sea Ind NYJ Jax Buf KC Ind LAR NO Hou NE Jax Pit	W/L W W L W W W W L L L L	S S S S S S S S A S	No 0 2 3 0 0 0 1 1 4 4 4 4 1 1	7ds 0 10 27 0 0 8 8 8 23 29 26	5.0 9.0 - - 8.0 8.0 5.8 7.3 6.5	0 5 26 0 0 8 8 7 11 16	0 0 0 0 0 0 0 1 1 0
Sept 10 Sept 17 Sept 25 Oct 1 Oct 8 Oct 22 Oct 29 Nov 5 Nov 12 Nov 19 Nov 23 Nov 30 Dec 10 Dec 17 Dec 24 Dec 31	@ @ @ @	NYG Den Ari LAR GB SF Was KC Atl Phi LAC Was NYG Oak	W L W W W L L W W	P P P P P P IA P P P S S	0 0 0 0 0 1 1 1 0	0 0 0 0 7 18 0 0 0 0 0	7.0	0 0 0 0 0 7 18 0 0 0 0 0	0 0 0 0 0 0 0 0 0	Date Sept 12 Sept 19 Sept 26 Oct 3 Oct 10 Oct 18 Oct 24 Oct 31 Nov 7 Nov 14 Nov 21 Nov 28 Dec 12 Dec 19 Dec 23	0 0 0 0	Opp. Ari Sea Ind NYJ Jax Buf KC Ind LAR NO Hou NE Jax Pit SF	W/L W W W W W W W W W W W W W	\$ \$ \$ \$ \$ \$ \$ \$ \$ \$ \$ \$ \$ \$ \$	No 0 2 3 0 0 0 1 1 4 4 4 4 4 1 3 3	9 Yds 0 10 27 0 0 8 8 8 23 29 26 8 45	5.0 9.0 - 8.0 8.0 5.8 7.3 6.5 8.0 15.0	0 5 26 0 0 8 8 7 11 16	0 0 0 0 0 0 0 1 1 1 0
Sept 10 Sept 17 Sept 25 Oct 1 Oct 8 Oct 22 Oct 29 Nov 5 Nov 12 Nov 19 Nov 23 Nov 30 Dec 10 Dec 17 Dec 24	@ @ @	NYG Den Ari LAR GB SF Was KC Atl Phi LAC Was NYG Oak Sea	W L W W W L L W W	P P P P P P IA P P P S P	0 0 0 0 0 1 1 1 0	0 0 0 0 0 7 18 0	7.0 18.0	0 0 0 0 0 0 7 18 0 0 0 0 0 0	0 0 0 0 0 0 0 0	Sept 12 Sept 19 Sept 26 Oct 3 Oct 10 Oct 18 Oct 24 Oct 31 Nov 7 Nov 14 Nov 21 Nov 22 Dec 19	0 0 0 0	Opp. Ari Sea Ind NYJ Jax Buf KC Ind LAR NO Hou NE Jax Pit SF Mia	W/L W W W W W W W W W W W W W	\$ \$ \$ \$ \$ \$ \$ \$ \$ \$ \$ \$ \$ \$ \$	No 0 2 3 0 0 0 1 1 4 4 4 4 4 1 3 3	9 Yds 0 10 27 0 0 8 8 8 23 29 26 8 45	5.0 9.0 - 8.0 8.0 5.8 7.3 6.5 8.0 15.0	0 5 26 0 0 8 8 7 11 16	0 0 0 0 0 0 0 1 1 1 0
Sept 10 Sept 17 Sept 25 Oct 1 Oct 8 Oct 22 Oct 29 Nov 5 Nov 12 Nov 19 Nov 23 Nov 30 Dec 10 Dec 17 Dec 24 Dec 31	0 0 0 0	NYG Den Ari LAR GB SF Was KC Atl Phi LAC Was NYG Oak Sea Phi	W L W W W W L L W W W W P-7	P P P P P IA P P P S P S S 15/2	0 0 0 0 0 1 1 1 0 0 0 0 0 0 0 0 0 0 0 0	0 0 0 0 0 7 18 0 0 0 0 0 0 0 0 25	7.0	0 0 0 0 0 7 18 0 0 0 0 0	0 0 0 0 0 0 0 0 0 0 0 0	Date Sept 12 Sept 19 Sept 26 Oct 3 Oct 10 Oct 18 Oct 24 Oct 31 Nov 7 Nov 14 Nov 21 Nov 28 Dec 12 Dec 19 Dec 23 Jan 2	0 0 0 0	Opp. Ari Sea Ind NYJ Jax Buf KC Ind LAR NO Hou NE Jax Pit SF	W/L W W W W W W W W W W W W W	\$ \$ \$ \$ \$ \$ \$ \$ \$ \$ \$ \$ \$ \$ \$	No 0 2 3 0 0 0 1 1 4 4 4 4 4 1 3 3	9 Yds 0 10 27 0 0 8 8 8 23 29 26 8 45	5.0 9.0 - 8.0 8.0 5.8 7.3 6.5 8.0 15.0	0 5 26 0 0 8 8 7 11 16	0 0 0 0 0 0 0 1 1 1 0
Sept 10 Sept 17 Sept 25 Oct 1 Oct 8 Oct 22 Oct 29 Nov 5 Nov 12 Nov 19 Nov 23 Nov 30 Dec 10 Dec 17 Dec 24 Dec 31 Totals	@ @ @ @ as Cc	NYG Den Ari LAR GB SF Was KC Atl Phi LAC Was NYG Oak Sea Phi Dwboys Opp.	W L W W W L L W W W P-7	P P P P P P IA P P P S S	0 0 0 0 0 1 1 1 0 0 0 0 0 0 0 0 0 2 7	0 0 0 0 0 7 18 0 0 0 0 0 0 0 0 25	7.0 18.0 -	0 0 0 0 0 7 18 0 0 0 0 0 0 0 0 1 8	0 0 0 0 0 0 0 0 0 0 0 0 0 0 0 0 0 0 0	Date Sept 12 Sept 19 Sept 26 Oct 3 Oct 10 Oct 18 Oct 24 Oct 31 Nov 7 Nov 14 Nov 21 Nov 22 Dec 19 Dec 23 Jan 2 Jan 9	0 0 0 0	Opp. Ari Sea Ind NYJ Jax Buf KC Ind LAR NO Hou NE Jax Pit SF Mia	W/L W W W W W W W L L W L	S S S S S S S S A S S S	No 0 2 3 0 0 1 1 4 4 4 4 1 3 3 1	Yds 0 10 27 0 0 8 8 23 29 26 8 45 5	5.0 9.0 8.0 8.0 5.8 7.3 6.5 8.0 15.0	0 5 26 0 0 8 8 7 11 16 8 24 5	0 0 0 0 0 0 0 1 1 0
Sept 10 Sept 17 Sept 25 Oct 1 Oct 8 Oct 22 Oct 29 Nov 5 Nov 12 Nov 19 Nov 23 Nov 30 Dec 10 Dec 17 Dec 24 Dec 31 Totals	0 0 0 0	NYG Den Ari LAR GB SF Was KC Atl Phi LAC Was NYG Oak Sea Phi Dwboys Opp. Car	W L W W W L L W W W W W W W W W W W W W	P P P P P IA P P P S P S S 15/2	0 0 0 0 0 1 1 1 0 0 0 0 0 0 0 0 0 0 0 0	0 0 0 0 0 7 18 0 0 0 0 0 0 0 0 25 ECEIVING Yds	7.0 18.0	0 0 0 0 0 0 7 18 0 0 0 0 0 0 0 0 7	0 0 0 0 0 0 0 0 0 0 0 0 0 0 0 0 0 0 0	Date Sept 12 Sept 19 Sept 26 Oct 3 Oct 10 Oct 18 Oct 24 Oct 31 Nov 7 Nov 14 Nov 21 Nov 22 Dec 19 Dec 23 Jan 2 Jan 9	0 0 0 0	Opp. Ari Sea Ind NYJ Jax Buf KC Ind LAR NO Hou NE Jax Pit SF Mia	W/L W W W W W W W L L W L	S S S S S S S S A S S S	No 0 2 3 0 0 1 1 4 4 4 4 1 3 3 1	Yds 0 10 27 0 0 8 8 23 29 26 8 45 5	5.0 9.0 8.0 8.0 5.8 7.3 6.5 8.0 15.0	0 5 26 0 0 8 8 7 11 16 8 24 5	0 0 0 0 0 0 0 1 1 0
Sept 10 Sept 17 Sept 25 Oct 1 Oct 8 Oct 22 Oct 29 Nov 5 Nov 12 Nov 19 Nov 23 Nov 30 Dec 10 Dec 17 Dec 24 Dec 31 Totals 2018 Dall Date Sept 9 Sept 16	@ @ @ @ @ @ @ @ @ @ @ @ @ @ @ @ @ @ @	NYG Den Ari LAR GB SF Was KC Atl Phi LAC Was NYG Oak Sea Phi Dwboys Opp. Car NYG	W L W W W L L W W W W L L W W W L L W W W L L W W W L L W W 9-7	P P P P P IA P P P S P S S 15/2	0 0 0 0 0 1 1 1 0 0 0 0 0 0 0 0 2 2 RE	0 0 0 0 0 7 18 0 0 0 0 0 0 0 25 ECEIVING Yds	7.0 18.0 - - - 12.5	0 0 0 0 0 0 7 18 0 0 0 0 0 0 0 0 0 0 1 8 0 0 0 0 0 0	0 0 0 0 0 0 0 0 0 0 0 0 0 0 0 0 0 0 0	Date Sept 12 Sept 19 Sept 26 Oct 3 Oct 10 Oct 18 Oct 24 Oct 31 Nov 7 Nov 14 Nov 21 Nov 22 Dec 19 Dec 23 Jan 2 Jan 9	0 0 0 0	Opp. Ari Sea Ind NYJ Jax Buf KC Ind LAR NO Hou NE Jax Pit SF Mia	W/L W W W W W W W L L W L	S S S S S S S S A S S S	No 0 2 3 0 0 1 1 4 4 4 4 1 3 3 1	Yds 0 10 27 0 0 8 8 23 29 26 8 45 5	5.0 9.0 8.0 8.0 5.8 7.3 6.5 8.0 15.0	0 5 26 0 0 8 8 7 11 16 8 24 5	0 0 0 0 0 0 0 1 1 0
Sept 10 Sept 17 Sept 25 Oct 1 Oct 8 Oct 22 Oct 29 Nov 5 Nov 12 Nov 19 Nov 23 Nov 30 Dec 10 Dec 17 Dec 24 Dec 31 Totals 2018 Dall Date Sept 9 Sept 16 Sept 23	@ @ @ @ as Cc	NYG Den Ari LAR GB SF Was KC Atl Phi LAC Was NYG Oak Sea Phi Dwboys Opp. Car NYG Sea	W L W W W L L W W W W L L W W W L L W W W L L W W L L W W L L W L L W L L W L L L W L L L W L L L W L W	P P P P P IA P P P S P S S 15/2	0 0 0 0 0 1 1 1 0 0 0 0 0 0 0 0 0 0 0 0	0 0 0 0 0 7 18 0 0 0 0 0 0 0 0 25 ECEIVING Yds 18 0	7.0 18.0 - - - 12.5 Avg 6.0	0 0 0 0 0 0 7 18 0 0 0 0 0 0 0 0 0 18 18	0 0 0 0 0 0 0 0 0 0 0 0 0 0 0 0 0 0 0	Date Sept 12 Sept 19 Sept 26 Oct 3 Oct 10 Oct 18 Oct 24 Oct 31 Nov 7 Nov 14 Nov 21 Nov 22 Dec 19 Dec 23 Jan 2 Jan 9	0 0 0 0	Opp. Ari Sea Ind NYJ Jax Buf KC Ind LAR NO Hou NE Jax Pit SF Mia	W/L W W W W W W W L L W L	S S S S S S S S A S S S	No 0 2 3 0 0 1 1 4 4 4 4 1 3 3 1	Yds 0 10 27 0 0 8 8 23 29 26 8 45 5	5.0 9.0 8.0 8.0 5.8 7.3 6.5 8.0 15.0	0 5 26 0 0 8 8 7 11 16 8 24 5	0 0 0 0 0 0 0 1 1 0
Sept 10 Sept 17 Sept 25 Oct 1 Oct 8 Oct 22 Oct 29 Nov 5 Nov 12 Nov 19 Nov 23 Nov 30 Dec 10 Dec 17 Dec 24 Dec 31 Totals 2018 Dall Date Sept 9 Sept 16 Sept 23 Sept 30	@ @ @ @ @ @ @ @ @ @ @ @ @ @ @ @ @ @ @	NYG Den Ari LAR GB SF Was KC Atl Phi LAC Was NYG Oak Sea Phi Dowboys Opp. Car NYG Sea Det	W L W W W L L W W W W L L W W W L L W W W L L W W W L L W W D-7	P P P P P IA P P P S P S S 15/2	0 0 0 0 0 1 1 1 0 0 0 0 0 0 0 0 0 0 0 0	0 0 0 0 0 7 18 0 0 0 0 0 0 0 0 0 25 ECEIVING Yds 18 0 47 39	7.0 18.0 - - - 12.5 Avg 6.0 - 9.4 13.0	0 0 0 0 0 7 18 0 0 0 0 0 0 0 0 0 18 11 	0 0 0 0 0 0 0 0 0 0 0 0 0 0 0 0 0 0 0	Date Sept 12 Sept 19 Sept 26 Oct 3 Oct 10 Oct 18 Oct 24 Oct 31 Nov 7 Nov 14 Nov 21 Nov 22 Dec 19 Dec 23 Jan 2 Jan 9	0 0 0 0	Opp. Ari Sea Ind NYJ Jax Buf KC Ind LAR NO Hou NE Jax Pit SF Mia	W/L W W W W W W W L L W L	S S S S S S S S A S S S	No 0 2 3 0 0 1 1 4 4 4 4 1 3 3 1	Yds 0 10 27 0 0 8 8 23 29 26 8 45 5	5.0 9.0 8.0 8.0 5.8 7.3 6.5 8.0 15.0	0 5 26 0 0 8 8 7 11 16 8 24 5	0 0 0 0 0 0 0 1 1 0
Sept 10 Sept 17 Sept 25 Oct 1 Oct 8 Oct 22 Oct 29 Nov 5 Nov 12 Nov 19 Nov 23 Nov 30 Dec 10 Dec 17 Dec 24 Dec 31 Totals 2018 Dall Date Sept 9 Sept 16 Sept 23 Sept 30 Oct 7	@ @ @ @ @ @ @ @ @ @ @ @ @ @ @ @ @ @ @	NYG Den Ari LAR GB SF Was KC Atl Phi LAC Was NYG Oak Sea Phi Dowboys Opp. Car NYG Sea Det Hou	W L W W W L L W W W L L W W W L L W W L L W W L L W W L L W L W L L W L L W L L W L L W L L W L L W L L W L L W L L W L L W L W L L W L L W L L W L L W L L W L L W L L W L L W L L W L L W L W L L W L L W L L W L L W L L W L L W L L W L L W L L W L L W L W L W L	P P P P P IA P P P S P S S 15/2	0 0 0 0 0 1 1 1 0 0 0 0 0 0 0 0 0 0 0 0	0 0 0 0 0 7 18 0 0 0 0 0 0 0 0 0 25 ECEIVING Yds 18 0 47 39 55	7.0 18.0 - - - - - - - - - - - - - - - - - - -	0 0 0 0 0 0 7 18 0 0 0 0 0 0 0 0 0 0 18 11 	0 0 0 0 0 0 0 0 0 0 0 0 0 0 0 0 0 0 0	Date Sept 12 Sept 19 Sept 26 Oct 3 Oct 10 Oct 18 Oct 24 Oct 31 Nov 7 Nov 14 Nov 21 Nov 22 Dec 19 Dec 23 Jan 2 Jan 9	0 0 0 0	Opp. Ari Sea Ind NYJ Jax Buf KC Ind LAR NO Hou NE Jax Pit SF Mia	W/L W W W W W W W L L W L	S S S S S S S S A S S S	No 0 2 3 0 0 1 1 4 4 4 4 1 3 3 1	Yds 0 10 27 0 0 8 8 23 29 26 8 45 5	5.0 9.0 8.0 8.0 5.8 7.3 6.5 8.0 15.0	0 5 26 0 0 8 8 7 11 16 8 24 5	0 0 0 0 0 0 0 1 1 0
Sept 10 Sept 17 Sept 25 Oct 1 Oct 8 Oct 22 Oct 29 Nov 5 Nov 12 Nov 19 Nov 23 Nov 30 Dec 10 Dec 17 Dec 24 Dec 31 Totals 2018 Dall Date Sept 9 Sept 16 Sept 23 Sept 30 Oct 7 Oct 14	@ @ @ @ @ @ @ @ @ @ @ @ @ @ @ @ @ @ @	NYG Den Ari LAR GB SF Was KC Atl Phi LAC Was NYG Oak Sea Phi Dwboys Opp. Car NYG Sea Det Hou Jax	W L W W W L L W W W L L W W L L W W L L W W L W L W L W L W L W L W L W L W L W L W L W L W W L W W L W W L W W L W W L W W L W W L W W L W W L W W L W W M W M	P P P P P IA P P P S P S S 15/2	0 0 0 0 0 1 1 1 0 0 0 0 0 0 0 0 0 0 0 0	0 0 0 0 0 7 18 0 0 0 0 0 0 0 0 0 0 25 ECEIVING Yds 18 0 47 39 55 21	7.0 18.0 - - - - 12.5 Avg 6.0 - 9.4 13.0 18.3 10.5	0 0 0 0 0 7 18 0 0 0 0 0 0 0 0 0 0 18 18 11 	0 0 0 0 0 0 0 0 0 0 0 0 0 0 0 0 0 0 0	Date Sept 12 Sept 19 Sept 26 Oct 3 Oct 10 Oct 18 Oct 24 Oct 31 Nov 7 Nov 14 Nov 21 Nov 22 Dec 19 Dec 23 Jan 2 Jan 9	0 0 0 0	Opp. Ari Sea Ind NYJ Jax Buf KC Ind LAR NO Hou NE Jax Pit SF Mia	W/L W W W W W W W L L W L	S S S S S S S S A S S S	No 0 2 3 0 0 1 1 4 4 4 4 1 3 3 1	Yds 0 10 27 0 0 8 8 23 29 26 8 45 5	5.0 9.0 8.0 8.0 5.8 7.3 6.5 8.0 15.0	0 5 26 0 0 8 8 7 11 16 8 24 5	0 0 0 0 0 0 0 1 1 0
Sept 10 Sept 17 Sept 25 Oct 1 Oct 8 Oct 22 Oct 29 Nov 5 Nov 12 Nov 19 Nov 23 Nov 30 Dec 10 Dec 17 Dec 24 Dec 31 Totals 2018 Dall Date Sept 9 Sept 16 Sept 23 Sept 30 Oct 7 Oct 14 Oct 21	@ @ @ @ @ @ @ @ @ @ @ @ @ @ @ @ @ @ @	NYG Den Ari LAR GB SF Was KC Atl Phi LAC Was NYG Oak Sea Phi Dwboys Opp. Car NYG Sea Det Hou Jax Was	W L W W W L L W W W L L W W W L W L W L	P P P P P P P P P P P P P P P P P P P	0 0 0 0 0 1 1 1 0 0 0 0 0 0 0 0 0 0 0 0	0 0 0 0 0 7 18 0 0 0 0 0 0 0 0 0 25 ECEIVING Yds 18 0 47 39 55	7.0 18.0 - - - - - - - - - - - - - - - - - - -	0 0 0 0 0 0 7 18 0 0 0 0 0 0 0 0 0 0 18 11 	0 0 0 0 0 0 0 0 0 0 0 0 0 0 0 0 0 0 0	Date Sept 12 Sept 19 Sept 26 Oct 3 Oct 10 Oct 18 Oct 24 Oct 31 Nov 7 Nov 14 Nov 21 Nov 22 Dec 19 Dec 23 Jan 2 Jan 9	0 0 0 0	Opp. Ari Sea Ind NYJ Jax Buf KC Ind LAR NO Hou NE Jax Pit SF Mia	W/L W W W W W W W L L W L	S S S S S S S S A S S S	No 0 2 3 0 0 1 1 4 4 4 4 1 3 3 1	Yds 0 10 27 0 0 8 8 23 29 26 8 45 5	5.0 9.0 8.0 8.0 5.8 7.3 6.5 8.0 15.0	0 5 26 0 0 8 8 7 11 16 8 24 5	0 0 0 0 0 0 0 1 1 0
Sept 10 Sept 17 Sept 25 Oct 1 Oct 8 Oct 22 Oct 29 Nov 5 Nov 12 Nov 19 Nov 23 Nov 30 Dec 10 Dec 17 Dec 24 Dec 31 Totals 2018 Dall Date Sept 9 Sept 16 Sept 23 Sept 30 Oct 7 Oct 14 Oct 21 Nov 5	@ @ @ @ @ @ @ @ @ @ @ @ @ @ @ @ @ @ @	NYG Den Ari LAR GB SF Was KC Atl Phi LAC Was NYG Oak Sea Phi Dwboys Opp. Car NYG Sea Det Hou Jax Was Ten	W L W W W L L W W W L L W W W L W W L W L W L W L W L L W L L W L L L W L L L W L L L W L L L W L L L L W L L L L W L L L L L W L L L L L W L	P P P P P IA P P P S P S S 15/2	0 0 0 0 0 1 1 1 0 0 0 0 0 0 0 0 0 0 0 0	0 0 0 0 0 7 18 0 0 0 0 0 0 0 0 0 0 0 25 ECEIVING Yds 18 0 47 39 55 21 25	7.0 18.0 - - - 12.5 Avg 6.0 - 9.4 13.0 18.3 10.5 8.3	0 0 0 0 0 0 7 18 0 0 0 0 0 0 0 0 0 0 18 11 	0 0 0 0 0 0 0 0 0 0 0 0 0 0 0 0 0 0 0	Date Sept 12 Sept 19 Sept 26 Oct 3 Oct 10 Oct 18 Oct 24 Oct 31 Nov 7 Nov 14 Nov 21 Nov 22 Dec 19 Dec 23 Jan 2 Jan 9	0 0 0 0	Opp. Ari Sea Ind NYJ Jax Buf KC Ind LAR NO Hou NE Jax Pit SF Mia	W/L W W W W W W W L L W L	S S S S S S S S A S S S	No 0 2 3 0 0 1 1 4 4 4 4 1 3 3 1	Yds 0 10 27 0 0 8 8 23 29 26 8 45 5	5.0 9.0 8.0 8.0 5.8 7.3 6.5 8.0 15.0	0 5 26 0 0 8 8 7 11 16 8 24 5	0 0 0 0 0 0 0 1 1 0
Sept 10 Sept 17 Sept 25 Oct 1 Oct 8 Oct 22 Oct 29 Nov 5 Nov 12 Nov 19 Nov 23 Nov 30 Dec 10 Dec 17 Dec 24 Dec 31 Totals 2018 Dall Date Sept 9 Sept 16 Sept 23 Sept 30 Oct 7 Oct 14 Oct 21 Nov 5 Nov 11	@ @ @ @ @ @ @ @ @ @ @ @ @ @ @ @ @ @ @	NYG Den Ari LAR GB SF Was KC Atl Phi LAC Was NYG Oak Sea Phi Dwboys Opp. Car NYG Sea Det Hou Jax Was	W L W W W L L W W W L L W W W L W L W L	P P P P P P P P P P P P P P P P P P P	0 0 0 0 0 1 1 1 0 0 0 0 0 0 0 0 0 0 0 0	0 0 0 0 0 7 18 0 0 0 0 0 0 0 0 0 0 25 ECEIVING Yds 18 0 47 39 55 21	7.0 18.0 - - - - - - - - - - - - - - - - - - -	0 0 0 0 0 0 7 18 0 0 0 0 0 0 0 0 0 0 18 11 	0 0 0 0 0 0 0 0 0 0 0 0 0 0 0 0 0 0 0	Date Sept 12 Sept 19 Sept 26 Oct 3 Oct 10 Oct 18 Oct 24 Oct 31 Nov 7 Nov 14 Nov 21 Nov 22 Dec 19 Dec 23 Jan 2 Jan 9	0 0 0 0	Opp. Ari Sea Ind NYJ Jax Buf KC Ind LAR NO Hou NE Jax Pit SF Mia	W/L W W W W W W W L L W L	S S S S S S S S A S S S	No 0 2 3 0 0 1 1 4 4 4 4 1 3 3 1	Yds 0 10 27 0 0 8 8 23 29 26 8 45 5	5.0 9.0 8.0 8.0 5.8 7.3 6.5 8.0 15.0	0 5 26 0 0 8 8 7 11 16 8 24 5	0 0 0 0 0 0 0 1 1 0
Sept 10 Sept 17 Sept 25 Oct 1 Oct 8 Oct 22 Oct 29 Nov 5 Nov 12 Nov 19 Nov 23 Nov 30 Dec 10 Dec 17 Dec 24 Dec 31 Totals 2018 Dall Date Sept 9 Sept 16 Sept 23 Sept 30 Oct 7 Oct 14 Oct 21 Nov 5	@ @ @ @ @ @ @ @	NYG Den Ari LAR GB SF Was KC Atl Phi LAC Was NYG Oak Sea Phi Dwboys Opp. Car NYG Sea Det Hou Jax Was Ten Phi	W L W W W L L W W W L L W W L W L W L W	P P P P P IA P P P S S P S S 15/2 P/S	0 0 0 0 0 1 1 1 0 0 0 0 0 0 0 0 0 0 0 0	0 0 0 0 0 7 18 0 0 0 0 0 0 0 0 0 0 25 25 25 21 25	7.0 18.0 - - - - - - - - - - - - - - - - - - -	0 0 0 0 0 0 7 18 0 0 0 0 0 0 0 0 0 0 0 18 11 	0 0 0 0 0 0 0 0 0 0 0 0 0 0 0 0 0 0 0	Date Sept 12 Sept 19 Sept 26 Oct 3 Oct 10 Oct 18 Oct 24 Oct 31 Nov 7 Nov 14 Nov 21 Nov 22 Dec 19 Dec 23 Jan 2 Jan 9	0 0 0 0	Opp. Ari Sea Ind NYJ Jax Buf KC Ind LAR NO Hou NE Jax Pit SF Mia	W/L W W W W W W W L L W L	S S S S S S S S A S S S	No 0 2 3 0 0 1 1 4 4 4 4 1 3 3 1	Yds 0 10 27 0 0 8 8 23 29 26 8 45 5	5.0 9.0 8.0 8.0 5.8 7.3 6.5 8.0 15.0	0 5 26 0 0 8 8 7 11 16 8 24 5	0 0 0 0 0 0 0 1 1 0
Sept 10 Sept 17 Sept 25 Oct 1 Oct 8 Oct 22 Oct 29 Nov 5 Nov 12 Nov 19 Nov 23 Nov 30 Dec 10 Dec 17 Dec 24 Dec 31 Totals 2018 Dall Date Sept 9 Sept 16 Sept 23 Sept 30 Oct 7 Oct 14 Oct 21 Nov 5 Nov 11	@ @ @ @ @ @ @ @	NYG Den Ari LAR GB SF Was KC Atl Phi LAC Was NYG Oak Sea Phi Dwboys Opp. Car NYG Sea Det Hou Jax Was Ten Phi	W L W W W L L W W W L L W W L W L W L W	P P P P P IA P P P S S P S S 15/2 P/S	0 0 0 0 0 1 1 1 0 0 0 0 0 0 0 0 0 0 0 0	0 0 0 0 0 7 18 0 0 0 0 0 0 0 0 0 0 25 25 25 21 25	7.0 18.0 - - - - - - - - - - - - - - - - - - -	0 0 0 0 0 0 7 18 0 0 0 0 0 0 0 0 0 0 0 18 11 	0 0 0 0 0 0 0 0 0 0 0 0 0 0 0 0 0 0 0	Date Sept 12 Sept 19 Sept 26 Oct 3 Oct 10 Oct 18 Oct 24 Oct 31 Nov 7 Nov 14 Nov 21 Nov 22 Dec 19 Dec 23 Jan 2 Jan 9	0 0 0 0	Opp. Ari Sea Ind NYJ Jax Buf KC Ind LAR NO Hou NE Jax Pit SF Mia	W/L W W W W W W W L L W L	S S S S S S S S A S S S	No 0 2 3 0 0 1 1 4 4 4 4 1 3 3 1	Yds 0 10 27 0 0 8 8 23 29 26 8 45 5	5.0 9.0 8.0 8.0 5.8 7.3 6.5 8.0 15.0	0 5 26 0 0 8 8 7 11 16 8 24 5	0 0 0 0 0 0 0 1 1 0
Sept 10 Sept 17 Sept 25 Oct 1 Oct 8 Oct 22 Oct 29 Nov 5 Nov 12 Nov 19 Nov 23 Nov 30 Dec 10 Dec 17 Dec 24 Dec 31 Totals 2018 Dall Date Sept 9 Sept 16 Sept 23 Sept 30 Oct 7 Oct 14 Oct 21 Nov 5 Nov 11 Nov 18	@ @ @ @ @ @ @ @	NYG Den Ari LAR GB SF Was KC Atl Phi LAC Was NYG Oak Sea Phi Dwboys Opp. Car NYG Sea Det Hou Jax Was Ten Phi	W L W W W L L W W W L L W W L W L W L W	P P P P P P P P P P P P P P P P P P P	0 0 0 0 0 1 1 1 0 0 0 0 0 0 0 0 0 2 RE No 3 3 2 3 3 4 4 ced on injured	0 0 0 0 0 7 18 0 0 0 0 0 0 0 0 0 0 0 0 0 0 0 0 0 0	7.0 18.0	0 0 0 0 0 0 7 18 0 0 0 0 0 0 0 0 0 0 0 18 11 	0 0 0 0 0 0 0 0 0 0 0 0 0 0 0 0 0 0 0	Date Sept 12 Sept 19 Sept 26 Oct 3 Oct 10 Oct 18 Oct 24 Oct 31 Nov 7 Nov 14 Nov 21 Nov 22 Dec 19 Dec 23 Jan 2 Jan 9	0 0 0 0	Opp. Ari Sea Ind NYJ Jax Buf KC Ind LAR NO Hou NE Jax Pit SF Mia	W/L W W W W W W W L L W L	S S S S S S S S A S S S	No 0 2 3 0 0 1 1 4 4 4 4 1 3 3 1	Yds 0 10 27 0 0 8 8 23 29 26 8 45 5	5.0 9.0 8.0 8.0 5.8 7.3 6.5 8.0 15.0	0 5 26 0 0 8 8 7 11 16 8 24 5	0 0 0 0 0 0 0 1 1 0

				GEC	OFF S\	WAIM'	S NFI	_ STAT	ISTICS					
REGU	LAR SEASON				RECI	EIVING				RUSH	ING			
Year	Team	GP	GS	No	Yds	Avg	Lg	TD	Att	Yds	Avg	Lg	TD	
2015	Dallas	4	1	1	0	0.0	0	0	0	0	-	Ō	0	
2016	Dallas	9	6	6	69	11.5	28	0	0	0	-	0	0	
2017	Dallas	15	2	2	25	12.5	18	0	0	0	-	0	0	
2018	Dallas	9	9	26	242	9.3	43	1	0	0	-	0	0	
2019	Jacksonville	6	2	13	65	5.0	9	0	0	0	-	0	0	
2020	Tennessee	10	8	9	83	9.2	16	1	0	0	-	0	0	
2021	Tennessee	13	13	24	189	7.9	26	2	0	0	-	0	0	
NFL T	otals	66	41	81	673	8.3	43	4	0	0	-	0	0	
PLAY	OFFS				RECI	EIVING				RUSH	ING			
Year	Team	GP	GS	No	Yds	Avg	Lg	TD	Att	Yds	Avg	Lg	TD	
2020	Tennessee	1	1	1	5	5.0	5	0	0	0	-	0	0	
NFL T	otals	1	1	1	5	5.0	5	0	0	0	-	0	0	

Receptions - 5 at Seattle (9/23/18)

Receiving Yards - 55 at Houston (10/7/18)

Long Reception - 43 at Houston (10/7/18)

Touchdowns - 1 (Four times, last at L.A. Rams 11/7/21)

Additional Statistics

Special Teams Tackles - 1 (2020)

Misc Tackles - 2 (2021)

Playoff Single-Game Highs

Receptions - 1 vs. Baltimore (1/10/21)

Receiving Yards - 5 vs. Baltimore (1/10/21)

Long Reception - 5 vs. Baltimore (1/10/21)



TANNEHILL

QUARTERBACK • 6'4" • 217 LBS • COLLEGE: TEXAS A&M

ACQUIRED: TRADE (MIA) - 2019

NFL EXPERIENCE (NFL/TITANS): 10/3 • HOMETOWN: BIG SPRING, TEXAS

GAMES PLAYED/GAMES STARTED: 130/128 (PLAYOFFS: 4/4)



Pro Bowl: 2019



Captain: 2020, 2021

PRO: The Titans traded for Ryan Tannehill in the 2019 offseason, bringing an experienced, veteran leader to the team. He took control as the team's starting guarterback by midseason and subsequently led the Titans to the playoffs and an AFC championship game appearance. In the process, he set single-season franchise records and led the NFL with a 117.5 passer rating and a passing average of 9.6 yards per attempt. His play led to his first career Pro Bowl appearance. He was rewarded with a multi-year contract extension in March 2020. Tannehill excelled again in his second season with the club, registering a career-best 33 touchdown passes while leading the Titans to a second consecutive postseason appearance. Tannehill spent his first seven seasons as a member of the Miami Dolphins after being selected in the first round of the 2012 NFL Draft. He started 88 games over six seasons in South Florida and accumulated 20,434 passing yards and 123 touchdown passes. The Texas A&M product has also shown mobility as a signal caller, having rushed for 1,661 career yards and 17 touchdowns through 2020.

CAREER HIGHLIGHTS:

- In 2020, Tannehill finished fifth in the NFL with a 106.5 passer rating and tied for seventh in the NFL with a career-high 33 touchdown tosses. He passed for 3,819 yards and rushed for 266 yards with a career-high seven rushing touchdowns. In the process, he set a franchise record with 40 combined touchdowns in a season.
- In his first season in Tennessee, Tannehill led the Titans to a 9-4 combined record as a starter in the regular season and playoffs and won the NFL Comeback Player of the Year Award. He earned his first Pro Bowl invitation after leading the NFL in passer rating (117.5) and passing average (9.6 yards per attempt) and ranking third in completion percentage (70.3). He set club records in all three categories.
- He was named AFC Offensive Player of the Month for December 2019 after completing 90 of 132 passes for 1,322 yards with 12 touchdowns and two interceptions. His passer rating for the calendar month was 124.6, which led the AFC.
- Tannehill made his first career playoff appearance at the conclusion of the 2019 campaign and helped lead the Titans to a wild card win at New England and a divisional round victory at Baltimore.
- During his seven seasons (2012-18) in Miami, Tannehill passed for at least 3,000 yards four times and more than 4,000 yards twice. He totaled 16 career 300-yard passing games, which is the second-most in Dolphins history.
- Tannehill engineered 17 career fourth-quarter comebacks during the first eight seasons of his career.
- In 2015, Tannehill posted 4,208 passing yards with 24 touchdowns and set a then-NFL record with 25 consecutive completions. His 4,208 passing yards was the fifth-highest single-season total in Dolphins history and most by a Dolphins guarterback other than Dan Marino.
- In 2014, Tannehill passed for 4,045 yards with 27 touchdowns for a 92.8 passer rating. He registered a career-best 311 rushing yards with a touchdown. His 392 completions were the most in Dolphins history.

TITANS TIDBITS:

- Ryan founded the Tannehill's A.C.E.S. (Achieving Community Educations Success) program with wife, Lauren, which consisted of 17 sophomores from American Senior High School and is focused on awarding scholarships to the participating students who strive for good grades and took on an active role in their community by hosting monthly events to reward the students and help them give back to the community.
- Ryan's father, Tim, played wide receiver at Texas Tech from 1985-87.

CAREER TRANSACTIONS:

- The Big Spring, Texas, native was originally selected by the Miami Dolphins in the first round (eighth overall) of the 2012 NFL Draft.
- Traded by the Dolphins to the Titans along with a 2019 sixth-round pick for a 2019 seventh-round draft pick and a 2020 fourth-round draft choice on March 15, 2019.

SEASON RECAPS:

2021 (14/14 - Tennessee): Has engineered 25 career game-winning drives (including the playoffs), defined as when the team trailed or was tied in the fourth quarter or overtime, including three in 2021 (at SEA, vs. BUF, at IND). Has registered 24 career games with at least 300 passing yards, including two in 2021 (at SEA, vs. HOU). Has posted 43 career games with a 100.0 or better passer rating, including three in 2021 (vs. JAX, vs. KC, vs. NO). Has registered 14 career games with at least one passing touchdown and at least one rushing touchdown, including four in 2021 (vs. ARI, vs. KC, at LAR, vs. NO). Eclipsed 30,000 career passing yards, becoming the 51st player in NFL history to reach the mark at Pittsburgh (12/19/21).

- Against Arizona (9/12), completed 21 of 35 passes for 212 yards with one touchdown and one interception. Rushed twice for 17 yards with a touchdown. Kickstarted the Titans' opening touchdown drive with a 39-yard connection to Chester Rogers on a flea-flicker in the second quarter. Set up the Titans' first touchdown with a 10-yard pass to Nick Westbrook-Ikhine down to the Cardinals' one-yard line on third-and-10 in the second quarter. Cut the Cardinals lead to 17-6 with a one-yard touchdown run on third-and-goal. He became the first quarterback in franchise history to rush for at least one touchdown in four consecutive contests. Found A.J. Brown in the end zone for a 13-yard touchdown strike early in the third quarter. With a streak that dates back to the end of the 2020 campaign, he became the first player for the franchise and only the third NFL player since 1970 to register four consecutive games with at least one touchdown pass and at least one rushing touchdown.
- At Seattle (9/19), completed 27 of 40 passes for 347 yards for a 94.5 passer rating. Rushed four times for 27 yards. Recorded his 23rd career game-winning drive. It was his 10th game-winning drive since joining the Titans in 2019, which leads all NFL quarterbacks during the past three seasons. Kept the Titans' initial scoring drive alive with a pair of third-down conversions: a 14-yard pass to Tommy Hudson on third-and-three and a 17-yard connection with Julio Jones on third-and-five. Kickstarted the Titans' second scoring drive with a 51-yard bomb to Jones to the Seattle 25-yard line in the second stanza.
- Against Indianapolis (9/26), connected on 18 of 27 passes for 197 yards with three touchdowns and two interceptions for a 94.2 passer rating. Tied a career-high with 56 rushing yards on five carries. Kept the Titans' opening touchdown drive alive with a 17-yard scamper on third-and-three in the first quarter. Extended the opening touchdown drive with a 15-yard connection to Julio Jones on fourth-and-four in the first stanza. Gave the Titans an early 7-0 lead with a six-yard touchdown strike to Chester Rogers on third-and-goal. Found Nick Westbrook-Ikhine for an 18-yard touchdown pass and a 14-7 lead in the second quarter. Increased the Titans' advantage to 22-13 with a 10-yard touchdown toss to Jeremy McNichols on third-and-goal early in the fourth quarter. Kept the Titans' final scoring drive alive with a seven-yard pass to MyCole Pruitt on third-and-four in the final quarter.
- At N.Y. Jets (10/3), completed 30 of 49 passes for 298 yards with a touchdown. Rushed three times for nine yards. Kept the Titans' first scoring drive alive with a pair of third-down conversions: a 27-yard swing pass to Jeremy McNichols on third-and-21 and a two-yard sneak on thirdand-one in the first stanza. Extended the Titans' second scoring drive with

an 11-yard connection to Josh Reynolds on third-and-four late in the first quarter. Evened the score at 24-24 with a two-yard touchdown strike to Cameron Batson with 16 seconds remaining in the fourth quarter.

- At Jacksonville (10/10), connected on 14 of 22 passes for 197 yards with a touchdown pass for a 107.6 passer rating. Rushed three times for 21 yards. Extended the Titans' initial touchdown drive with a pair of third-down conversions: a 25-yard pass to Jeremy McNichols on third-and-six and a 10-yard connection to Marcus Johnson on third-and-10 in the first quarter. Increased the Titans' advantage to 21-13 with a 14-yard touchdown toss to MyCole Pruitt in the second quarter. Kept the Titans' third-quarter touchdown drive alive with a pair of third-down conversions: a 20-yard pass to Johnson on third-and-four and a six-yard pass to A.J. Brown on third-and-four.
- Against Buffalo (10/18), completed 18 of 29 passes for 216 yards with an interception. Rushed for a touchdown. In the second half, connected on 14 of 17 passes for 145 yards with no interceptions (102.2 passer rating). Extended the Titans' second scoring drive with a 48-yard pass to Julio Jones on third-and-eight in the second quarter. Gave the Titans a 17-13 lead with a four-yard touchdown scamper in the second quarter. Kept the Titans' third-quarter touchdown drive alive with a 14-yard pass to A.J. Brown on fourth-and-two. Converted a key third-and-five with a 13-yard strike to Brown during a Titans' scoring drive early in the fourth quarter. Completed all five of his pass attempts for 58 total yards during the go-ahead drive in the fourth quarter. Found Nick Westbrook-Ikhine for an eight-yard grab on third-and-six during the Titans' game-winning touchdown drive.
- Against Kansas City (10/24), completed 21 of 27 passes for 270 yards with a touchdown and an interception for a 105.2 passer rating. Rushed twice for six yards with a score. Registered his second game of 2021 and his 12th career game in which he had at least one passing touchdown and at least one rushing touchdown. Extended the Titans' second touchdown drive with a 10-yard pass to Jeremy McNichols on third-and-nine in the opening quarter. Set up the Titans' second touchdown with a 46-yard bomb to A.J. Brown down the left sideline. Increased the Titans' lead to 14-0 with 24-yard touchdown strike to Brown on third-and-seven late in the first stanza. Kept a Titans' scoring drive alive with a four-yard run on third-and-four early in the second quarter. Gave the Titans a 24-0 advantage with a two-yard touchdown run in the second quarter.
- At Indianapolis (10/31), completed 23 of 33 passes for 265 yards with three touchdowns and two interceptions for a 98.7 passer rating. Registered his second game of 2021 with three (or more) touchdown passes and the 24th such performance of his career. Rushed twice for 26 yards. Extended the Titans' opening touchdown drive with a pair of third-down conversions: an eight-yard pass to Anthony Firkser on third-and-three and a 13-yard scamper on third-and-one. Cut the Colts' lead to 14-7 with a six-yard touchdown toss to Geoff Swaim on third-and-three in the second stanza. Evened the score at 14-14 with a 57-yard touchdown pass to A.J. Brown in the second quarter. Kept the Titans' third-quarter touchdown drive alive with a 13-yard connection to A.J. Brown on third-and-three, a 13-yard rush on fourth-and-one and a 10-yard pass to Brown on third-and-eight. Gave the Titans a 21-17 lead with a five-yard touchdown connection with Nick Westbrook-Ikhine on third-and-four in the third stanza.
- At L.A. Rams (11/7), completed 19 of 27 passes for 143 yards with a touchdown and an interception. Rushed twice for three yards with a score. Gave the Titans a 7-3 lead with a two-yard touchdown toss to Geoff Swaim early in the second quarter. Extended the Titans' second touchdown drive with a pair of conversions: a 14-yard connection to Nick Westbrook-Ikhine on third-and-four and a two-yard quarterback sneak on fourth-and-one in the second quarter. Increased the Titans lead to 21-3 with a one-yard touchdown run on a fourth-and-goal bootleg late in the second stanza.
- Against New Orleans (11/14), connected on 19 of 27 passes for 213 yards with a touchdown for a 105.9 passer rating. Posted a rushing touchdown. Set up the Titans' first field goal of the day with a 50-yard pass to Marcus Johnson over the middle in the first quarter. Posted a one-yard touchdown run on a quarterback sneak to give the Titans a 13-6 lead late in the first half. Kept the Titans' second touchdown drive alive with a 10-yard connection to Johnson on third-and-two in the third quarter. Found MyCole Pruitt for a two-yard touchdown toss and a 20-6 lead early in the third stanza. Extended the Titans' final scoring drive by converting a critical third-and-one with a two-yard pass to Geoff Swaim early in the fourth quarter.
- Against Houston (11/21), tied a career-high with 35 completions on 52 attempts for 323 yards with a touchdown and four interceptions. Surpassed the 4,000-yard mark in pass attempts for his career. Converted three first downs during the Titans' touchdown drive in the third quarter: an

- 11-yard connection to A.J. Brown on third-and-four, a 16-yard pass to Nick Westbrook-Ikhine on third-and-nine and a five-yard pass to Dontrell Hilliard on fourth-and-three. Found Dez Fitzpatrick for an 18-yard touchdown pass late in the third stanza. Extended the Titans' final scoring drive with a five-yard pass to Fitzpatrick on third-and-four in the fourth quarter.
- At New England (11/28), completed 11 of 21 passes for 93 yards with a touchdown and an interception. Rushed five times for 24 yards. In the first half, he was 10-of-13 passing for 79 yards and one touchdown for a 117.1 passer rating. Extended the Titans first touchdown drive with a two-yard sneak on fourth-and-one in the first quarter. Cut the Patriots lead to 7-6 with a one-yard touchdown pass to Nick Westbrook-Ikhine on third-and-one early in the second quarter.
- Against Jacksonville (12/12), completed 20 of 31 passes for 191 yards. Rushed four times for 29 yards with a score. Extended the Titans' first touchdown drive with a 17-yard scamper on third-and-seven in the opening quarter. Kept the Titans' second scoring drive alive with a pair of third-down connections to Anthony Firkser: a five-yard hookup on third-and-three and an eight-yard pass on third-and-three in the second stanza. Converted a pair of third downs during the Titans' final touchdown drive: a 10-yard pass to Firkser on third-and-nine and a two-yard sneak on third-and-one in the third quarter. Gave the Titans a commanding 17-0 lead with a five-yard touchdown run on third-and-goal in the third stanza.
- At Pittsburgh (12/19), completed 23 of 32 passes for 153 yards with an interception. Rushed five times for 18 yards with a score. Extended the Titans' opening touchdown drive with an 11-yard pass to Jeremy McNichols on third-and-eight in the first quarter. Gave the Titans a 7-0 lead with a one-yard touchdown plunge in the first stanza. With his seventh rushing touchdown of the season, tied the career high he set in 2020. Kept the Titans' second scoring drive alive with a two-yard sneak on third-and-one in the first quarter. Converted a pair of third downs during the Titans' final scoring drive: a five-yard pass to Cody Hollister on third-and-four and an 11-yard strike to Anthony Firkser on third-and-seven in the second stanza.
- 2020 (16/16, 1/1 Tennessee): Started all 16 games at quarterback and finished fifth in the NFL with a 106.5 passer rating and tied for seventh in the NFL with a career-high 33 touchdown passes. Completed 315 of 481 passes for 3,819 yards. Rushed 43 times for 266 yards and set a career-high with seven rushing touchdowns. Set a franchise record with 40 combined touchdowns (33 passing and seven rushing) in a season. With 3,819 passing yards in 2020, he moved into third place on the franchise single-season passing list. Started the postseason contest and completed 8 of 26 passes for 165 yards with a touchdown. Has registered 22 career games with three or more touchdown passes, including five in 2020 (vs. JAX, vs. BUF, vs. HOU, vs. CLE, vs. DET). Became the third player in franchise history to pass for 30 touchdowns in a season. Set a franchise record with his fifth consecutive game with a passer rating of at least 100.0 (11/22-12/20), breaking the record he established in 2019.
- Against Jacksonville (9/20), made his 100th career regular season start at quarterback and completed 18 of 24 passes for 239 yards with a careerhigh tying four touchdown passes for a 145.7 passer rating. Marked his second-highest career passer rating in a game with a minimum of 20 attempts. Rushed four times for 12 yards. Opened the game with a 63-yard play-action toss to Jonnu Smith down the left sideline on the first play from scrimmage. Gave the Titans an early 7-0 lead with a 13-yard touchdown pass to Smith early in the first stanza. Increased the lead to 14-0 with a nine-yard touchdown pass to Corey Davis in the first stanza. Found Smith for a four-yard touchdown connection on third-and-four late in the second quarter. Reached 150 career touchdown passes on his third touchdown pass of the day. Stood in the pocket and took a hit to deliver an 18-yard touchdown pass to Adam Humphries on third-and-nine late in the third quarter.
- Against Buffalo (10/13), started at quarterback and completed 21 of 28 passes for 195 yards with three touchdowns for a 129.3 passer rating. Rushed four times for 42 yards with a score on the ground. Recorded the second game of his career with at least three passing touchdowns and at least one rushing touchdown. Got the Titans on the board early in the first quarter with a 16-yard touchdown strike to A.J. Brown. Gave the Titans a 21-10 halftime lead with a 10-yard touchdown run with 16 seconds left in the second quarter. Extended the Titans' lead to 28-10 with a four-yard touchdown pass to Jonnu Smith late in the third quarter. Capped the scoring with a seven-yard touchdown toss to Smith to make the score 42-16 late in the final quarter.
- Against Houston (10/18), started at quarterback and completed 30 of 41 passes for 366 yards with four touchdowns and one interception for a passer rating of 122.6. His yardage total was the fifth-highest number of

his career and his second-highest figure in a Titans uniform. Registered his 20th career game-winning drive and his seventh in a Titans uniform. It was his fourth game-winning drive of 2020. Completed his final 10 passes of the game in the fourth quarter and overtime. Gave the Titans a 7-0 lead with a seven-yard touchdown pass to Anthony Firkser in the opening stanza. Increased the Titans lead to 14-0 with a six-yard touchdown toss to A.J. Brown late in the opening quarter. Found Humphries down the left sideline for a 22-yard touchdown and a 21-7 lead. Increased the Titans' lead to 29-23 with a two-point conversion pass to Nick Westbrook-Ikhine in the back of the endzone in the fourth quarter. Sent the game to overtime with a seven-yard touchdown pass to Brown with four seconds left to play in regulation. Kickstarted the Titans' game-winning drive with a 53-yard catch-and-run pass to Derrick Henry down the right sideline in overtime.

- Against Pittsburgh (10/25), started at quarterback and completed 18 of 30 passes for 220 yards with two touchdowns for a 104.9 passer rating. Rushed twice for five yards. Got the Titans on the scoreboard with a four-yard touchdown pass to Corey Davis on third-and-goal in the second quarter. Found A.J. Brown for a 73-yard catch-and-run touchdown in the third quarter.
- Against Chicago (11/8), started at quarterback and completed 10 of 21 passes for 158 yards with two touchdowns for a 104.9 passer rating. Rushed three times for three yards. Reached the 25,000-yard career passing mark during the first quarter. Found A.J. Brown down the left sideline for a 40-yard touchdown strike and a 10-0 advantage in the second stanza. Increased the Titans lead to 24-3 with a two-yard touchdown toss to Jonnu Smith in the fourth quarter.
- At Baltimore (11/22), connected on 22 of 31 passes for 259 yards with two touchdowns and an interception for a 104.1 passer rating. Rushed four times for 35 yards. Gave the Titans an early 7-0 lead with a one-yard touchdown toss to Jonnu Smith in the first quarter. Found A.J. Brown for a 14-yard touchdown on third-and-10 with 2:26 remaining in the fourth quarter. Made the Titans' lead 24-21 with a two-point conversion run.
- At Indianapolis (11/29), completed 13 of 22 passes for 221 yards with a touchdown for a 108.3 passer rating. Rushed twice for three yards with a rushing score. Extended the Titans' opening touchdown drive with an eight-yard pass to Geoff Swaim on third-and-one in the first quarter. Gave the Titans a 14-7 advantage by finding A.J. Brown over the middle for a 69-yard catch-and-run touchdown late in the opening stanza. Set up the Titans' fifth and final touchdown of the first half with a 37-yard strike to Corey Davis down to the Colts' one-yard line late in the second quarter. Extended the Titans' lead to 35-14 with a one-yard touchdown run on a zone read with 20 seconds remaining in the first half.
- Against Cleveland (12/6), completed 29 of 45 passes for 389 yards with three touchdowns and an interception for a 104.8 passer rating. Got the Titans on the scoreboard with a 17-yard touchdown toss to Corey Davis in the second stanza. Found MyCole Pruitt for a 22-yard touchdown pass early in the third quarter. Connected with Cameron Batson for an eightyard touchdown pass with less than a minute remaining in the contest.
- At Jacksonville (12/13), completed 19 of 24 passes for 212 yards with two touchdowns for a 131.2 passer rating. On his first pass of the game, a 13-yard completion to tight end Geoff Swaim, he passed the 3,000-yard passing mark for the fifth time in his career and for the first time since 2015. Gave the Titans an early 7-0 lead with a 37-yard touchdown connection to A.J. Brown on a flea-flicker in the first quarter. Found Geoff Swaim for a five-yard touchdown toss and a 24-3 advantage early in the third quarter.
- · Against Detroit (12/20), completed 21 of 27 passes for 273 yards with three touchdowns for a 145.8 passer rating. Rushed three times for 21 yards with two touchdowns on the ground. Registered the first game of his career with five combined passing and rushing touchdowns. His 145.8 passer rating was the second best of his career in a qualifying game (min. 20 attempts) and his best in a Titans uniform. Joined Michael Vick (Nov. 15, 2010) and Jack Kemp (Dec. 4, 1960) as the only players in NFL history with at least three passing touchdowns, at least two rushing touchdowns and a 145.8 or higher passer rating in a single game. Extended the Titans' opening touchdown drive with a six-yard pass to A.J. Brown on third-andtwo in the first quarter. Answered the Lions' opening touchdown in the first stanza with a 75-yard touchdown pass to Corey Davis on the first play from scrimmage following the Detroit score. Gave the Titans a 21-7 advantage with a 17-yard touchdown scamper in which he dove for the left pylon in the second guarter. Increased the Titans' lead to 32-18 with a three-yard touchdown run early in the fourth quarter. Found Brown for a two-yard touchdown pass and a 39-18 lead in the fourth quarter. Gave the Titans a 46-25 lead with a three-yard pass to Darrynton Evans late in the final stanza.
- At Houston (1/3), connected on 18 of 27 passes for 216 yards with a

touchdown for a 103.3 passer rating in the Titans' division-clinching victory. Rushed seven times for 38 yards with two touchdowns on the ground. Increased the Titans lead to 17-6 with a four-yard touchdown toss to A.J. Brown in the second quarter. Gave the Titans a 31-15 lead with a five-yard touchdown scramble in the third quarter. Helped the Titans regain the lead at 38-35 with a five-yard touchdown run on a zone read in the fourth quarter. Set up the Titans' game-winning field goal with a 52-yard deep bomb to A.J. Brown down to the Texans' 23-yard line with 10 seconds remaining in the game.

• Against Baltimore (1/10), completed 18 of 26 passes for 165 yards with a touchdown and an interception. Rushed twice for six yards. Gave the Titans an early 7-0 lead with a 10-yard touchdown pass to A.J. Brown in the opening quarter.

2019 (12/10, 3/3 - Tennessee): Named to his first career Pro Bowl. Named the NFL's Comeback Player of the Year. Played in 12 games with 10 starts at quarterback and led the NFL with a 117.5 passer rating and ranked third in the NFL with a 70.3 completion percentage. Established the fourth-highest single-season passer rating in NFL history. Completed 201 of 286 passes for 2,742 yards with 22 touchdowns and six interceptions. Became the third qualifying passer in NFL history to have a season with at least a 70.0 completion percentage and an average of at least 9.0 yards per attempt, joining Sammy Baugh and Joe Montana. Established new franchise singleseason records for completion percentage (70.7) and yards per attempt (9.6). Rushed 43 times for 185 yards with four rushing touchdowns. Did not play in four games. Started all three postseason contests and connected on 36 of 60 passes for 369 yards with fve touchdowns and an interception for a 98.5 passer rating. Rushed 13 times for 35 yards with a rushing score. Named the AFC Offensive Player of the Month for December, after completing 90 of 132 passes for 1,322 yards with 12 touchdowns and two interceptions. His passer rating for the calendar month was 124.6, which

- At Denver (10/13), entered the game in the third quarter and completed 13 of 16 passes for 144 yards with an interception. Rushed once for six yards.
 Against L.A. Chargers (10/20), started at quarterback and completed 23 of 29 passes for 312 yards with two touchdowns and an interception for a 120.1 passer rating. Rushed five times for seven yards. Set a new career-high by completing 79.3 percent of his passes. Evened the score at 10-10 with an eight-yard touchdown strike to Corey Davis late in the second quarter. Extended the Titans' second touchdown drive with a pair of conversions: a two-yard sneak on third-and-two and a 14-yard pass to Adam Humphries on third-and-11. Gave the Titans a 16-10 lead with a five-yard touchdown pass to Tajaé Sharpe in the back of the end zone on third-and-goal early in the fourth quarter. Kept the Titans' final touchdown drive alive with a 38-yard completion to Corey Davis on third-and-one in the final stanza.
- Against Tampa Bay (10/27), connected on 21 of 33 passes for 193 yards with three touchdowns for a 109.8 passer rating. Gave the Titans a 7-3 lead with a five-yard touchdown strike to Jonnu Smith in the first quarter. Increased the Titans lead to 14-3 with a six-yard touchdown pass to Tajaé Sharpe on third-and-goal late in the first stanza. Gave the Titans a 27-23 lead with an eight-yard touchdown strike to A.J. Brown on third-and-eight midway through the fourth quarter.
- At Carolina (11/3), completed 27 of 39 passes for 331 yards with a touchdown and two interceptions. Rushed four times for 38 yards with a score. Extended the Titans' second touchdown drive with a pair of third-down conversions: a 25-yard pass to Adam Humphries on third-and-two and a 35-yard bomb to A.J. Brown on third-and-seven. Found Derrick Henry for a 23-yard touchdown reception on a screen in the fourth quarter. Cut the Panthers' lead to 30-20 with a 10-yard touchdown run with less than three minutes remaining in the game.
- Against Kansas City (11/10), completed 13 of 19 passes for 181 yards with two touchdowns for a 133.9 passer rating. Rushed three times for 37 yards. Added a two-point conversion rushing score. Kickstarted the Titans' initial scoring drive with a deep 52-yard pass to Kalif Raymond to the Kansas City 21-yard line in the second quarter. Found Anthony Firkser for a nine-yard touchdown pass in the second quarter. Extended a Titans' touchdown drive with a 12-yard run on third-and-10 early in the fourth quarter. Gave the Titans the lead by finding Adam Humphries for a 23-yard touchdown strike with 23 seconds remaining in the fourth quarter. Increased the lead to 35-32 with an extra effort, two-point conversion run.
- Against Jacksonville (11/24), completed 14 of 18 passes for 259 yards with two touchdowns for a 155.8 passer rating. Rushed seven times for 40 yards with a career-best two rushing scores. Extended the Titans' opening

touchdown drive with a six-yard pass to Adam Humphries on third-and-four in the second quarter. Gave the Titans a 7-0 lead with a 21-yard touchdown run on a bootleg in the second stanza. Kickstarted the Titans' touchdown drive to open the second half with a 35-yard pass to A.J. Brown. Extended the Titans' lead to 14-3 with a one-yard touchdown toss to Dennis Kelly early in the third quarter. Increased the Titans lead to 35-3 with a 65-yard touchdown strike to Brown in the third stanza. Collected his career-best second rushing touchdown with a three-yard score on third-and-one in the fourth quarter.

- At Indianapolis (12/1), completed 17 of 22 passes for 182 yards with two touchdowns for a 131.2 passer rating. Rushed four times for five yards. Evened the score at 7-7 with a 13-yard touchdown pass to Adam Humphries on third-and-eight in the opening stanza. Sealed the victory with a 40-yard touchdown strike to Kalif Raymond on third-and-six late in the fourth quarter.
- At Oakland (12/8), named AFC Offensive Player of the Week after completing 21 of 27 passes for 391 yards with three touchdowns and an interception for a 140.4 passer rating. Rushed four times for 19 yards. His passer rating of 140.4 was the second-best single-game mark of his career in a contest in which he attempted at least 20 passes. Gave the Titans a 14-7 advantage with a career-long 91-yard touchdown bomb to A.J. Brown early in the second quarter. Gave the Titans a 21-14 lead with a 16-yard touchdown pass to Brown on third-and-13 in the second quarter. Found Jonnu Smith in the back of the end zone for a 17-yard touchdown and a 35-21 lead early in the fourth quarter.
- Against Houston (12/15), completed 22 of 36 passes for 279 yards with two touchdowns and an interception. Rushed three times for 10 yards with a score. Connected with A.J. Brown for a 60-yard reception down the right sideline in the opening quarter. Cut the Texans' lead to 14-7 with a one-yard touchdown run on fourth-and-goal in the third quarter. Evened the score at 14-14 with a five-yard touchdown strike to Brown early in the fourth quarter. Found Dion Lewis for an 11-yard touchdown toss late in the final stanza.
- Against New Orleans (12/22), completed 17 of 27 passes for 272 yards with three touchdowns for a 133.6 passer rating. Gave the Titans a 7-0 lead with a 41-yard touchdown strike to Jonnu Smith in the first quarter. Cut the Saints lead to 24-21 with a 36-yard touchdown pass to Tajaé Sharpe on third-and-one in the third quarter. Found Sharpe in the back of the end zone for a seven-yard touchdown on third-and-two midway through the fourth quarter.
- At Houston (12/29), started at quarterback in his 100th career game and completed 13 of 20 passes for 198 yards with two touchdowns for a 130.8 passer rating. Registered his seventh consecutive game with at least two touchdown passes, the best streak of his career. Rushed five times for 20 yards. Evened the score at 7-7 with a 51-yard touchdown toss to A.J. Brown on third-and-five in the opening quarter. Extended the Titans' second touchdown drive with three third-down conversions: a 12-yard connection to Corey Davis on third-and-nine, a 13-yard completion to Tajaé Sharpe on third-and-eight and a five-yard strike to Davis on third-and-two. Gave the Titans a 14-7 lead with a one-yard touchdown pass to MyCole Pruitt early in the second quarter. Set up the Titans' fourth touchdown with a 47-yard bomb to Brown down to the Houston one-yard line early in the fourth quarter.
- At New England (1/4), started at quarterback in his postseason debut and completed eight of 15 passes for 72 yards with a touchdown and an interception. Rushed four times for 11 yards. Gave the Titans a 7-3 lead with a 12-yard touchdown strike to Anthony Firkser on third-and-10 in the first quarter. Converted a key third-and-eight with an 11-yard toss to Firkser along the sideline allowing the offense to run more clock late in the fourth quarter.
- At Baltimore (1/11), connected on seven of 14 passes for 88 yards with two touchdowns for a 109.5 passer rating. Rushed six times for 13 yards with a score. Gave the Titans a 7-0 lead with a 12-yard touchdown connection to Jonnu Smith in the corner of the end zone on third-and-12 in the first quarter. Increased the Titans lead to 14-0 with a 45-yard touchdown bomb to Kalif Raymond early in the second quarter. Found the end zone for a one-yard touchdown run on an option play in the third stanza.
- At Kansas City (1/19), started at quarterback and completed 21 of 31 passes for 209 yards with two touchdowns for a 108.1 passer rating. Rushed three times for 11 yards. Kickstarted the Titans' first scoring drive with a 37-yard connection to A.J. Brown on the second play from scrimmage. Kept the Titans' first touchdown drive alive with a three-yard pass to Adam Humphries on fourth-and-two in the first stanza. Increased the Titans lead to 17-7 with a one-yard touchdown toss to Dennis Kelly in

the second stanza. Cut the Chiefs' lead to 35-24 with a 22-yard scoring connection to Anthony Firkser in the final quarter.

2018 (10/10 - Miami): Started 10 games and completed 158 of 243 passes for 1,832 yards with 17 touchdowns. Tallied 30 carries for 136 yards. Was inactive for five games. Served as a season-long team captain.

- Against Tennessee (9/9), connected on 20 of 28 passes for 230 yards with two touchdowns. Completed a 75-yard pass to Kenny Stills in the fourth quarter to give Miami a 24-10 lead. It was the second-longest completion of his career.
- Against Oakland (9/23), completed 17 of 23 passes for 289 yards with three touchdowns for a 155.3 passer rating.
- Against New England (12/2), completed 14 of 19 passes for 265 yards with three touchdowns for a 155.2 passer rating. Eclipsed 20,000 career passing yards, becoming the third quarterback in Dolphins history to accomplish the feat. Led his 14th career fourth quarter comeback, connecting on a 69-yard pass that was double-lateraled to Kenyan Drake for a game-winning touchdown on the final play of the game known as "The Miami Miracle."

2017 (0/0 - Miami): Missed the entire season after being placed on injured reserve on Aug. 12.

- **2016 (13/13 Miami):** Started 13 games and completed 261 of 389 passes for 2,995 yards with 19 touchdowns. Produced 39 carries for 164 yards with a touchdown. Was inactive for three games. His 67.1 completion percentage was the second-highest single-season completion percentage in franchise history.
- Against Buffalo (10/23), made good on 15 of 25 passes for 204 yards with a touchdown. Completed a 66-yard touchdown pass to Kenny Stills with 2:24 left to give Miami a two-score lead.
- At Los Angeles Rams (11/20), completed 24 of 34 passes for 172 yards with two touchdowns. Registered two carries for 19 yards. Hit DeVante Parker for a nine-yard touchdown pass to give Miami the lead with 36 seconds left. Marked the 13th come-from-behind win of his career. In Miami's final two drives, completed 12 of 13 passes for 115 yards and two scores. Became the franchise's all-time leading rusher as a quarterback, surpassing Hall of Fame quarterback Bob Griese (994).
- Against San Francisco (11/27), connected on 20 of 30 passes for 285 yards with three touchdowns for a 130.6 passer rating.
- At Pittsburgh (1/8), was inactive for the Wild Card matchup.

2015 (16/16 - Miami): Started all 16 games and completed 363 of 586 passes for 4,208 yards with 24 touchdowns. Set a then NFL record with 25 consecutive completions on Oct. 18 (at Tennessee) and Oct. 25 (vs. Houston). His 4,208 passing yards was the fifth-highest single-season total in team history and most by a Dolphins quarterback other than Dan Marino. His 24 touchdown passes marked the third straight season he passed for 20 or more touchdowns, joining Marino as the only Dolphins quarterback to accomplish the feat.

- At Jacksonville (9/20), connected on 30 of 44 passes for 359 yards with two touchdowns for a 108.0 passer rating.
- Against Buffalo (9/27), completed 26 of 49 passes for 297 yards and two touchdowns. Set a team record with 160 consecutive passes without an interception, breaking Dan Marino's mark.
- Against Houston (10/25), named AFC Offensive Player of the Week and FedEx Air NFL Player of the Week by completing 18 of 19 passes for 282 yards with four touchdowns for a perfect 158.3 passer rating. His 94.7 completion percentage was a single-game team record. Became the first NFL quarterback since Randall Cunningham in 1998 to complete three 50-yard touchdown passes in the first half of a game.

2014 (16/16 - Miami): Started all 16 games and completed 392 of 590 passes for 4,045 yards with 27 touchdowns for a 92.8 passer rating. Registered 56 carries for 311 yards with a touchdown. His 392 completions were the most in team history and his 590 pass attempts were the fourthmost in team history. Completed 70 percent of passes in five consecutive games (Nov. 2 to Dec. 1), setting a team record. His 27 touchdown passes were the sixth-most in team history and the most by anyone other than Dan Marino.

- Against San Diego (11/2), connected on 24 of 34 passes for 288 yards with three touchdowns for a season-high 125.6 passer rating.
- At N.Y. Jets (12/1), completed 25 of 35 passes for 235 yards. Engineered a game-winning drive that led to a 26-yard field goal with 1:57 left to give Miami the 16-13 victory.

• Against Minnesota (12/21), connected on 35 of 47 passes for 396 yards with four touchdowns for a 118.8 passer rating. His 396 passing yards marked the eighth 300-yard game of his career, moving him into second place in team history in the category.

2013 (16/16 - Miami): Started all 16 games and completed 355 of 588 passes for 3,913 yards with 24 touchdowns for an 81.7 passer rating. Tallied 40 carries for 238 yards with a touchdown.

- At Atlanta (9/22), completed 24 of 35 passes for 236 yards with two touchdowns. Led the team on a 13-play, 75-yard drive that culminated in a one-yard touchdown pass to Dion Sims with 38 seconds left to win the game. Completed nine of 12 passes for 69 yards with a touchdown on the game-winning drive.
- At N.Y. Jets (12/1), connected on 28 of 43 passes for 331 yards with two touchdowns. Marked his second consecutive 300-yard passing game, the first back-to-back 300-yard games of his career.
- Against New England (12/15), completed 25 of 37 passes for 312 yards with three touchdowns for a 120.6 passer rating. It was his second straight three plus touchdown performance as he became the first Dolphins quarterback since Dan Marino in 1994 to accomplish the feat. Led the team on a nine-play, 60-yard drive capped off by a 14-yard touchdown pass to Marcus Thigpen with 1:15 left to win the game.

2012 (16/16 - Miami): Started all 16 games as a rookie and completed 282 of 484 passes for 3,294 yards with 12 touchdowns for a 76.1 passer rating. Carried the ball 49 times for 211 yards and two touchdowns. Set franchise rookie records in completions (282), attempts (484) and passing yards (3,294). His 58.3 completion percentage was second-best among rookies in team history.

- At Houston (9/9), made his NFL debut and his first NFL start and completed 20 of 36 passes for 219 yards. Became the first rookie quarterback in team history to start a season opener.
- Against Oakland (9/16), collected his first win by completing 18 of 30 passes for 200 yards and a touchdown. Scored his first NFL rushing touchdown with a two-yard run in the first quarter. Threw his first NFL touchdown with a 14-yard pass to Anthony Fasano in the fourth quarter.
- At Arizona (9/30), connected on 26 of 41 passes for 431 yards with a touchdown. His 26 completions were the most in team history by a rookie and his 431 passing yards was the third-highest single-game total by a rookie in NFL history, the most by a rookie in Dolphins history and tied for the sixth-most in any game in team history.

COLLEGE:

- Was a four-year letterman (2008-11) and two-year starter as a quarterback and wide receiver at Texas A&M.
- Played in 50 games with 25 starts and completed 484 of 774 passes for 5,450 yards with 42 touchdowns. Hauled in 112 receptions for 1,596 yards with 10 touchdowns. Rushed 115 times for 369 yards with five touchdowns.
- Started 19 games at quarterback and six contests at wide receiver, while playing both quarterback and wide receiver in five games.
- As a senior (2011), started all 13 games and completed 327 of 531 passes for 3,744 yards and 29 touchdowns. Notched 58 carries for 306 yards and four touchdowns.

- In his final collegiate campaign, was named honorable mention All-American, a finalist for the Johnny Unitas Golden Arm Award (nation's top quarterback), a semifinalist for the Davey O'Brien Award (nation's top quarterback) and a finalist for the William V. Campbell Trophy (nation's best scholar-athlete).
- As a junior (2010), played in all 13 games with six starts at quarterback and connected on 152 of 234 passes for 1,638 yards and 13 touchdowns. As a wide receiver registered 11 receptions for 143 yards with a touchdown. Rushed 51 times for 76 yards and a score. Saw action at wide receiver for the first seven games of the season. Took over starting quarterback duties for the final six games and posted a 5-1 record.
- As a sophomore (2009), played in all 13 games and was named honorable mention All-Big 12. Collected 46 receptions for 609 yards and four touchdowns. Completed four of eight passes for 60 yards. Notched four carries for minus five yards.
- As a redshirt freshman (2008), played in 11 games with six starts at wide receiver. Battled for the starting quarterback spot in camp but moved to receiver at the start of the season. Tallied 55 receptions for 844 yards with five touchdowns. Completed his only pass for eight yards. Notched two carries for minus eight yards. His 55 receptions, 844 receiving yards and five receiving touchdowns were school freshman records. Received honorable mention Freshman All-American honors and was voted school's offensive MVP by his teammates.
- · Redshirted in 2007.
- · Majored in biology at Texas A&M.

- Married to Lauren and the couple has two children.
- Attended Big Spring (Texas) High School and played defensive back, punter, wide receiver and quarterback.
- As a senior (2006), passed for 1,258 yards and rushed for 617 yards. Hauled in three receptions for 62 yards. Posted a 39.2-yard punt return average. Received first-team All-CIF honors.
- As a junior (2005), notched 62 receptions for 1,500 yards and 17 touchdowns.
- · Also lettered in basketball, baseball, golf and track and field.
- Follow Tannehill on Twitter at @ryantannehill1.
- Follow Tannehill on Instagram at @rtannehill17.
- Born Ryan Timothy Tannehill on July 27, 1988 in Lubbock, Texas.

							RY	'AN	TAN	INE	НП	LL'S	GA	ME	-BY-	GA	ME					
2012 Mia	mi D	olphins					Р	ASSING									RI	USHING			COMBINE	D RUSH + PASS
Date		Орр	W/L	P/S	Att	Cmp	Pct		/ds/Att	TD	Int	Lg	Sk	Lst	Rating	Att	Yds	Avq	Lq	TD	Yards	Touchdowns
Sept 9	@	Hou	L	S	36	20	55.6	219	6.1	0	3	34	2	20	39.0	3	-4	-1.3	0	0	215	
Sept 16		Oak	W	S	30	18	60.0	200	6.7	1	0	25	1	11	91.0	3	14	4.7	13	1	214	2r, 14
Sept 23		NYJ	L	S	36	16	44.4	196	5.4	0	1	41	0	0	50.2	3	3	1.0	5	0	199	
Sept 30	@	Ari	L	S	41	26	63.4	431	10.5	1	2	80t	4	37	86.5	1	0	0.0	0	0	431	80
Oct 7	@	Cin	W	S	26	17	65.4	223	8.6	0	0	30	2	12	92.3	4	-4	-1.0	-1	0	219	
Oct 14	_	StL	W	S	29	21	72.4	185	6.4	2	0	29t	3	29	112.0	4	16	4.0	10	0	201	29, 1
Oct 28	@	NYJ	W	S	5	2	40.0	18	3.6	0	0	12	1	9	50.4	0	0	0.0	-	0	18	0.4
Nov 4	@	Ind	L	S	38	22	57.9	290	7.6	1	0	35	2	9	90.9	1	-1	-1.0	-1	0	289	31
Nov 11 Nov 15	@	Ten Buf	L	S S	39	23 14	59.0	217	5.6	0 1	3 2	17	3	8 17	42.4	1 1	-1 7	-1.0 7.0	-1 7	0	216	2
Nov 25	w	Sea	W	S	28 26	18	50.0 69.2	141 253	5.0 9.7	1	1	19 39	ა 1	7	46.9 97.1	4	33	8.3	19	0	148 286	29
Dec 2		NE	1	S	29	13	44.8	186	6.4	0	0	28	3	10	66.2	5	19	3.8	9	1	205	2r
Dec 9	@	SF	Ĺ	S	33	17	51.5	150	4.5	1	0	28	2	17	74.1	3	25	8.3	20	0	175	3
Dec 16	_	Jax	W	S	28	22	78.6	220	7.9	2	0	37	1	11	123.2	8	52	6.5	30	0	272	4, 2
Dec 23		Buf	W	S	25	13	52.0	130	5.2	2	0	30	2	11	93.8	6	44	7.3	31	0	174	17, 12
Dec 30	@	NE	L	S	35	20	57.1	235	6.7	0	1	22	7	26	65.8	2	8	4.0	8	0	243	·
Totals			7-9	16/16	484	282	58.3	3,294	6.8	12	13	80t	35	234	76.1	49	211	4.3	31	2	3,505	
2013 Mia	mi D	olphins					P	ASSING									R	USHING			COMBINE	D RUSH + PASS
Date		Орр	W/L	P/S	Att	Cmp	Pct	Yds	/ds/Att	TD	Int	Lg	Sk	Lst	Rating	Att	Yds	Avg	Lg	TD	Yards	Touchdowns
Sept 8	@	Cle	W	S	38	24	63.2	272	7.2	1	1	34t	4	17	82.3	5	3	0.6	3	0	275	34
Sept 15	@	Ind	W	S	34	23	67.6	319	9.4	1	0	67	5	22	107.4	4	1	0.3	2	0	320	18
Sept 22		Atl	W	S	35	24	68.6	236	6.7	2	1	21	5	41	94.5	2	7	3.5	8	0	243	18, 1
Sept 30	@	NO	L	S	35	22	62.9	249	7.1	1	3	50	4	33	57.9	4	48	12.0	26	0	297	3
Oct 6		Bal	L	S	40	21	52.5	307	7.7	1	0	49	6	35	86.1	2	6	3.0	6	0	313	9
Oct 20	@	Buf	L	S	37	19	51.4	194	5.2	3	2	46	2	21	71.2	3	5	1.7	3	0	199	7, 13, 4
Oct 27 Oct 31	@	NE Cin	W	S S	42 28	22 20	52.4 71.4	192 208	4.6 7.4	2	2	25 40	6 3	47 20	60.8 92.6	1 1	12 1	12.0	12 1	0 1	204 209	4, 5
Nov 11	@	TB	L	S	42	27	64.3	200	5.5	2	1	40 19t	2	18	84.3		2	1.0 2.0	2	0	209	1r 6, 19
Nov 17	w.	SD	W	S	35	22	62.9	268	7.7	1	1	39t	4	29	84.0	4	21	5.3	10	0	289	39
Nov 24		Car	Ľ	S	42	28	66.7	310	7.4	1	1	57	3	30	86.4	4	36	9.0	19	0	346	53
Dec 1	@	NYJ	W	S	43	28	65.1	331	7.7	2	1	31t	1	3	94.2	3	22	7.3	18	0	353	31, 28
Dec 8	@	Pit	W	S	33	20	60.6	200	6.1	3	1	40	2	14	95.5	3	56	18.7	48	0	256	6, 4, 12
Dec 15		NE	W	S	37	25	67.6	312	8.4	3	0	39t	4	23	120.6	1	-1	-1.0	-1	0	311	39, 2, 14
Dec 22	@	Buf	L	S	27	10	37.0	82	3.0	0	0	13	7	46	45.6	0	0	0.0	-	0	82	
Dec 29		NYJ	L	S	40	20	50.0	204	5.1	1	3	25	0	0	42.1	2	19	9.5	20	0	223	5
Totals			8-8	16/16	588	355	60.4	3,913	6.7	24	17	67	58	399	81.7	40	238	6.0	48	1	4,151	
2014 Mia	mi D	olphins					P	ASSING									R	USHING			COMBINE	D RUSH + PASS
Date		Орр	W/L	P/S	Att	Cmp	Pct		/ds/Att	TD	Int	Lg	Sk	Lst	Rating	Att	Yds	Avg	Lg	TD	Yards	Touchdowns
Sept 7	_	NE	W	S	32	18	56.3	178	5.6	2	1	24	1	9	79.9	3	-2	-0.7	0	0	176	4, 14
Sept 14	@	Buf	L	S	49	31	63.3	241	4.9	1	1	18	4	31	73.6	4	11	2.8	6	0	252	7
Sept 21	@	KC	L \^/	S	43	21	48.8	205	4.8	1	0	30	4	14	70.4	1	9	9.0	9	0	214	1
Sept 28	@	Oak	W	S	31	23	74.2	278	9.0	2	1	35 25	0	0	109.3	5	35 40	7.0	18	0	313	13, 18
Oct 12 Oct 19	@	GB Chi	W	S S	31 32	20 25	64.5 78.1	244 277	7.9 8.7	2	2	25 26	1 4	7 21	83.3 123.6	3 6	49 48	16.3 8.0	40 30	0	293 325	11, 5 13, 10
Oct 19	@	Jax	W	S	29	25 16	55.2	196	6.8	1	1	50	3	18	73.3	5	48	9.6	30	0	244	3
Nov 2	٣	SD	W	S	34	24	70.6	288	8.5	3	0	38	0	0	125.6	4	47	11.8	22	0	335	6, 21, 14
Nov 9	@	Det	L	S	38	27	71.1	207	5.4	1	1	20	3	29	81.8	2	0	0.0	3	0	207	3
Nov 13	-	Buf	W	S	34	26	76.5	240	7.1	2	0	32	5	35	114.8	4	16	4.0	15	0	256	7, 8
Nov 23	@	Den	L	S	36	26	72.2	228	6.3	3	1	21	1	12	104.9	4	15	3.8	8	1	243	1r, 10, 5, 1
Dec 1	@	NYJ	W	S	35	25	71.4	235	6.7	0	1	25	2	18	77.7	4	13	3.3	10	0	248	
Dec 7		Bal	L	S	33	23	69.7	227	6.9	1	0	27	6	41	98.9	2	6	3.0	7	0	233	3
Dec 14	@	NE	L	S	47	29	61.7	346	7.4	1	2	50	4	38	73.5	3	21	7.0	15	0	367	32
Dec 21		Min	W	S	47	35	74.5	396	8.4	4	1	41	1	13	118.8	6	-5	-0.8	5	0	391	14, 16, 7, 3
Dec 28		NYJ	L	S 16/16	39	23	59.0	259	6.6	27	12	33 50	7	51 227	87.4	0	211	0.0	- 40	0	259	23
Totals			8-8	16/16	590	392	66.4	4,045	6.9	27	12	50	46	337	92.8	56	311	5.6	40	1	4,356	

						RY	ΆN	1AT	INE	HIL	L'S	GA	ME	-BY	-GAI	ME	CO	NT.				
2015 Mia	ami Do	olphins					P	ASSING									R	USHING			COMBINED	RUSH + PASS
Date		Орр	W/L	P/S	Att	Cmp	Pct		ds/Att	TD	Int	Lg	Sk	Lst	Rating	Att	Yds	Avg	Lg	TD	Yards	Touchdowns
Sept 13	@	Was	W	S	34	22	64.7	226	6.6	1	0	27	3	44	93.5	3	7	2.3	5	0	233	3
Sept 20 Sept 27	@	Jax Buf	L	S S	44 49	30 26	68.2 53.1	359 297	8.2 6.1	2	0 3	48 46t	2	15 8	108.0 59.7	3	17 -1	5.7 -1.0	9 -1	0	376 296	10, 5 21, 46
Oct 4		NYJ	Ĺ	S	44	19	43.2	198	4.5	2	2	42	3	31	53.0	1	4	4.0	4	0	202	8, 10
Oct 18	@	Ten	W	S	29	22	75.9	266	9.2	2	2	38	2	12	97.8	2	14	7.0	10	0	280	2, 12
Oct 25		Hou	W	S	19	18	94.7	282	14.8	4	0	54t	4	41	158.3	1	3	3.0	3	0	285	53, 50, 10, 54
Oct 29 Nov 8	@	NE Buf	L	S S	44 35	28 26	63.6 74.3	300 307	6.8 8.8	0	2	29 46	5 2	45 27	64.6 100.5	2 2	-1 3	-0.5 1.5	0	0	299 310	
Nov 15	@	Phi	W	S	36	21	58.3	217	6.0	2	0	43	4	27	94.3	2	-2	-1.0	-1	0	215	13, 4
Nov 22		Dal	L	S	24	13	54.2	188	7.8	2	1	47	3	48	90.3	3	13	4.3	7	0	201	12, 29
Nov 29	@	NYJ	L	S	58	33	56.9	351	6.1	3	1	40	3	30	84.8	0	0	0.0	-	0	351	5, 5, 33
Dec 6 Dec 14		Bal NYG	W	S S	19 41	9 25	47.4 61.0	86 236	4.5 5.8	1	0	38t 47t	1	4 1	78.0 85.0	1 4	11 24	11.0 6.0	11 12	0	97 260	38 47
Dec 14 Dec 20	@	SD	L	S	34	20	58.8	216	6.4	0	0	35	3	29	77.6	3	4	1.3	2	1	220	47 1r
Dec 27		Ind	Ĺ	S	38	26	68.4	329	8.7	0	1	49	6	50	84.2	1	28	28.0	28	0	357	
Jan 3		NE	W	S	38	25	65.8	350	9.2	2	0	46	1	8	112.8	3	17	5.7	19	0	367	15, 2
Totals			6-10	16/16	586	363	61.9	4,208	7.2	24	12	54t	45	420	88.7	32	141	4.4	28	1	4,349	
2016 Mia	pt 11 Sea L S 29 16 55.2 186 6.4 0 0 50 5 36 74.8 5 17 3.4 11 1 203 2r															RUSH + PASS						
Date															-				_			
Sept 11																1				-		
Sept 18 Sept 25		NE Cle	L W	S S	45 39	32 25	71.1 64.1	387 319	8.6 8.2	2	2 2	33 42t	0 1	0 8	93.5 93.9	6	35 2	5.8 2.0	17 2	0	422 321	24,12 26, 42, 10
Sept 29		Cin	L	S	25	15	60.0	189	7.6	1	1	74t	5	29	80.3	0	0	0.0	-	0	189	74
Oct 9		Ten	L	S	18	12	66.7	191	10.6	0	2	58	6	42	62.3	0	0	0.0	-	0	191	
Oct 16		Pit	W	S	32	24	75.0	252	7.9	0	0	53	0	0	97.4	2	3	1.5	4	0	255	00
Oct 23 Nov 6		Buf NYJ	W	S S	25 28	15 17	60.0 60.7	204 149	8.2 5.3	1	0	66t 24	1	6 12	99.4 86.8	6 2	21 -3	3.5 -1.5	13 -1	0	225 146	66 1
Nov 13		SD	W	S	24	17	70.8	240	10.0	2	0	56	1	9	130.6	3	16	5.3	18	0	256	39, 18
Nov 20		LAR	W	S	34	24	70.6	172	5.1	2	1	15	4	30	89.3	2	19	9.5	10	0	191	10, 9
Nov 27		SF	W	S	30	20	66.7	285	9.5	3	0	46	2	22	130.6	6	34	5.7	17	0	319	16, 43, 15
Dec 4 Dec 11		Bal Ari	L W	S S	40 20	29 15	72.5 75.0	226 195	5.7 9.8	1	3 1	26 71	2	11 11	63.1 124.0	1 5	0 20	0.0 4.0	0 12	0	226 215	8 28, 7, 3
Dec 17	@	NYJ	W	IA	20	13	75.0	190	9.0	3	'	/ 1	,	11	124.0)	20	4.0	12	U	213	20, 1, 3
Dec 24	@	Buf	W	IA																		
Jan 1		NE	L	1A	200	004	C7.4	0.005	7.7	40	40	744	20	040	00.5	20	404	4.0	40		0.450	
Totals Playoffs			10-6	13/13	389	261	67.1	2,995	7.7	19	12	74t	29	216	93.5	39	164	4.2	18	1	3,159	
Jan 8	@	Pit	L	IA																		
Totals			0-1	0/0	0	0	0.0	0	0.0	0	0	0	0	0	0.0	0	0	0.0	0	0	0	
2017 Mia	ami Do	olphins					P	ASSING								ı	R	USHING			COMBINED	RUSH + PASS
Date		Орр	W/L	P/S	Att	Cmp	Pct	Yds \	ds/Att	TD	Int	Lg	Sk	Lst	Rating	Att	Yds	Avg	Lg	TD	Yards	Touchdowns
Totals			0-0	0/0	0	0	0.0	0	0.0	jured R	eserve_ 0	0	0	0	0.0	0	0	0.0	0	0	0	
					-	-				•	-	-		-					-	•		BUAU TICE
2018 Mia Date	ımı Do	olphins Opp	W/L	P/S	Att	Cmp	P. Pct	ASSING Yds \	'ds/Att	TD	Int	Lg	Sk	Lst	Rating	Att	R! Yds	USHING Avg	Lg	TD	COMBINED Yards	RUSH + PASS Touchdowns
Sept 9		Ten	W	S	28	20	71.4	230	8.2	2	2	75t	1	8	89.9	4	4	1.0	4	0	234	10, 75
Sept 16		NYJ	W	S	23	17	73.9	168	7.3	2	0	29t	4	46	123.1	8	44	5.5	20	0	212	29, 19
Sept 23		Oak	W	S	23	17	73.9	289	12.6	3	0	74t	1	9	155.3	3	26	8.7	18	0	315	34, 18, 74
Sept 30 Oct 7		NE Cin	L L	S S	20 35	11 20	55.0 57.1	100 185	5.0 5.3	0 1	1 2	22 22t	2	19 16	47.9 57.4	1 3	0 17	0.0 5.7	0 9	0	100 202	22
Oct 14		Chi	W	IA	55	20	31.1	100	0.0	1	2	۷۷۱	J	10	J1.4		17	5.1	J	U	202	22
Oct 21		Det	L	IA																		
Oct 25	@	Hou	L	IA																		
Nov 4 Nov 11	@	NYJ GB	W L	IA IA																		
Nov 25	w	Ind	L	S	25	17	68.0	204	8.2	2	0	74	1	3	119.4	3	14	4.7	9	0	218	33, 74
Dec 2		Buf	W	S	24	16	66.7	137	5.7	3	1	18	3	22	103.6	3	-5	-1.7	-1	0	132	18, 3, 13
Dec 9		NE	W	S	19	14	73.7	265	13.9	3	0	69	4	36	155.2	1	13	13.0	13	0	278	7, 23, 69
Dec 16		Min	L	S S	24	11 15	45.8	108	4.5	0	0	18	9	71 25	59.0	1	1	1.0	1	0	109	A
Dec 23 Dec 30		Jax Buf	L L	S S	22 31	15 18	68.2 58.1	146 147	6.6 4.7	1	1 2	31 19	3 4	25 24	82.8 43.3	3 2	22 9	7.3 4.5	12 12	0	168 156	4
Totals			7-9	11/11	274	176	64.2	1,979	7.2	17	9	75t	35	279	92.7	32	145	4.5	20	0	2,124	

RYAN TANNEHILL'S GAME-BY-GAME CONT. 2019 Tennessee Titans PASSING RUSHING														NT.								
2019 Tenr	ness	ee Titans	3				Р	ASSING									RI	USHING			COMBINED	RUSH + PASS
Date Sept 8 Sept 15 Sept 19	@	Opp Cle Ind Jax	W/L W L L	P/S p DNP DNP	Att 0	Cmp 0	Pct -	Yds Y	/ds/Att	TD 0	Int 0	Lg 0	Sk 0	Lst 0	Rating -	Att 2	Yds -2	Avg -1.0	Lg -1	TD 0	Yards -2	Touchdowns
Sept 19 Sept 29 Oct 6 Oct 13	@	Atl Buf Den	W L L	DNP DNP p	16	13	81.3	144	9.0	0	1	25	4	35	78.1	1	6	6.0	6	0	150	
Oct 20 Oct 27 Nov 3	@	LAC TB Car	W W L W	S S	29 33 39	23 21 27	79.3 63.6 69.2	312 193 331	10.8 5.8 8.5	2 3 1	1 0 2	38 26 35	2 3 4	17 19 21	120.1 109.8 82.3	5 4 4	7 -3 38	1.4 -0.8 9.5	6 1 25	0 0 1	319 190 369	8, 5 5, 6, 8 23, 10r
Nov 10 Nov 24 Dec 1 Dec 8	@	KC Jax Ind Oak	W W W	\$ \$ \$ \$	19 18 22 27	13 14 17 21	68.4 77.8 77.3 77.8	181 259 182 391	9.5 14.4 8.3 14.5	2 2 2 3	0 0 0 1	52 65t 40t 91t	4 1 6 0	35 7 44 0	133.9 155.8 131.3 140.4	3 7 4 4	37 40 5 19	12.3 5.7 1.3 4.8	18 21t 8 10	0 2 0 0	218 299 187 410	9, 23 21r, 1, 65, 3r 13, 40 91, 16, 17
Dec 15 Dec 22 Dec 29	@	Hou NO Hou	L L W	S S S	36 27 20	22 17 13	61.1 63.0 65.0	279 272 198	7.8 10.1 9.9	2 3 2	1 0 0	60 41t 51t	2 5 0	10 24 0	92.2 133.6 130.8	3 1 5	10 8 20	3.3 8.0 4.0	10 8 19	1 0 0	289 280 218	1r, 5 41, 36, 7 51, 1
Totals Playoffs	•		9-7	12/10	286	201	70.3	2,742	9.6	22	6	91t	31	212	117.5	43	185	4.3	25	4	2,927	
Jan 4 Jan 11 Jan 19	@	NE Bal KC	W W L	\$ \$ \$	15 14 31	8 7 21	53.3 50.0 67.7	72 88 209	4.8 6.3 6.7	1 2 2	1 0 0	22 45t 37	1 1 3 5	5 8 27	61.0 109.5 108.1	4 6 3	11 13 11	2.8 2.2 3.7	5 9 6	0 1 0	83 101 220	12 12, 45, 1r 1, 22
Totals		Titau	2-1	3/3	60	36	60.0	369	6.2	5	1	45t	5	40	98.5	13	35	2.7	9	1	404 COMBINED	DUCU - DACC
2020 Teni Date		Орр	W/L	P/S	Att	Стр	Pct		/ds/Att	TD	Int	Lg	Sk	Lst	Rating	Att	Yds	USHING Avg	Lg	TD	Yards	RUSH + PASS Touchdowns
Sept 14 Sept 20	@	Den Jax	W	S S	43 24	29 18	67.4 75.0	249 239	5.8 10.0	2 4	0	23 63	1	2 8	97.9 145.7	3 4	14 12	4.7 3.0	11 8	0	263 251	1, 1 13, 9, 4, 18
Sept 27	@	Min	W	S	37	23	62.2	321	8.7	0	1	61	1	11	78.8	4	9	2.3	10	0	330	
Oct 13 Oct 18		Buf Hou	W	S S	28 41	21 30	75.0 73.2	195 366	7.0 8.9	3 4	0	20 53	0 2	0 22	129.3 122.6	4 0	42 0	10.5	23	1	237 366	16, 10r, 4, 7 7, 6, 22, 7
Oct 25		Pit	Ĺ	S	30	18	60.0	220	7.3	2	0	73t	2	10	104.9	2	5	2.5	4	0	225	4,73
Nov 1	@	Cin	L	S	30	18	60.0	233	7.8	2	1	27	1	10	92.8	2	20	10.0	15	0	253	9, 12
Nov 8 Nov 12		Chi Ind	W L	S S	21 27	10 15	47.6 55.6	158 147	7.5 5.4	2 1	0	40 21	3 1	22 10	104.9 83.4	3 2	3 9	1.0 4.5	5 5	0	161 156	40, 2 5
Nov 22	@	Bal	W	S	31	22	71.0	259	8.4	2	1	50	2	16	104.1	4	35	8.8	21	0	294	1, 14
Nov 29	@	Ind Cle	W L	S S	22 45	13 29	59.1	221 389	10.0	1	0	69t	1	1 20	108.3	2 0	3	1.5	2	1	224 389	69, 1r
Dec 6 Dec 13	@	Jax	W	S	45 24	29 19	64.4 79.2	212	8.6 8.8	3 2	0	43 37t	3 1	20 7	104.8 131.3	0	0	-	0	0	212	17, 22, 8 37, 5
Dec 20		Det	W	S	27	21	77.8	273	10.1	3	0	75t	1	5	145.8	3	21	7.0	17t	2	294	75, 17r, 3r, 2, 3
Dec 27 Jan 3	@	GB Hou	L W	S S	24 27	11 18	45.8 66.7	121 216	5.0 8.0	1	2	19 52	2	17 12	40.5 103.3	3	55 38	18.3 5.4	45t 11	1	176 254	12, 45r 4, 5r, 5r
Totals	w	Hou	11-5	16/16	481	315	65.5	3,819	7.9	33	7	75t	24	173	106.5	43	266	6.2	45t	7	4,085	4, 31, 31
Playoffs Jan 10 Totals		Bal	L 0-1	S 1/1	26 26	18 18	69.2 69.2	165 165	6.3 6.3	1	1 1	35 35	1	7 7	83.0 83.0	2 2	6 6	3.0 3.0	4	0	171 171	
		Titau		1/1	20	10			0.3	'		33	'	,	03.0	1 2	•		4	U		DUCIL - DACC
2021 Teni Date	1622	ee ritans Opp	W/L	P/S	Att	Cmp	Pct	ASSING Yds \	/ds/Att	TD	Int	Lg	Sk	Lst	Rating	Att	Yds	USHING Avg	Lg	TD	Yards	RUSH + PASS Touchdowns
Sept 12	6	Ari	L	S	35	21	60.0	212	6.1	1	1	39	6	56	74.9	2	17	8.5	16	1	229	1r, 13
Sept 19 Sept 26	@	Sea Ind	W	S S	40 27	27 18	67.5 66.7	347 197	8.7 7.3	0 3	0 2	51 26	3 1	27 9	94.5 94.2	4 5	27 56	6.8 11.2	19 28	0	374 253	6, 18, 10
Oct 3	@	NYJ	L	S	49	30	61.2	298	6.1	1	0	27	7	45	85.2	3	9	3.0	7	0	307	2
Oct 10	@	Jax	W	S	22	14	63.6	197	9.0	1	0	26	3	13	107.6	3	21	7.0	8	0	218	14
Oct 18 Oct 24		Buf KC	W	S S	29 27	18 21	62.1 77.8	216 270	7.4 10.0	0 1	1 1	48 46	0 1	0 9	70.5 105.2	2 2	3 6	1.5 3.0	4t 4	1 1	219 276	4r 24, 2r
Oct 31	@	Ind	W	S	33	23	69.7	265	8.0	3	2	57t	3	18	98.7	2	26	13.0	13	0	291	6, 57, 5
Nov 7 Nov 14	@	LAR NO	W	S S	27 27	19 19	70.4 70.4	143 213	5.3 7.9	1	1	16 50	3	18 15	79.7 105.9	2 5	3 1	1.5 0.2	2	1 1	146 214	2, 1r 1r, 2
Nov 14 Nov 21		Hou	L	S	52	35	67.3	323	6.2	1	4	46	2	6	58.4	2	3	1.5	3	0	326	11, 2
Nov 28	@	NE	L	S	21	11	52.4	93	4.4	1	1	24	2	8	60.2	5	24	4.8	11	0	117	1
Dec 12 Dec 19	@	Jax Pit	W L	S S	31 32	20 23	64.5 71.9	191 153	6.2 4.8	0	0	24 18	4 4	30 36	81.5 68.9	4 5	29 18	7.3 3.6	17 11	1 1	220 171	5r 1r
Dec 19 Dec 23 Jan 2	ঙ	SF Mia	L	J	JL	۷۵	11.0	100	7.0	U	1	10	7	30	00.3		10	0.0	11	1	171	"
Jan 9 Totals	@	Hou	9-5	14/14	452	299	66.2	3,118	6.9	14	14	57t	41	290	83.4	46	243	5.3	28	7	3,361	

					RYAI	NAT V	NEHIL	L'S	NFL	STA	ATIS	TICS						
REGULA	AR SI	EASON				PASSII	NG								RUS	SHING		
Year To	eam	GP/GS	Att	Cmp	Pct	Yds	Yd/Att	TD	INT	Lg	Sk	Yds	Rat	Att	Yds	Avg	Lg	TD
2012 M	11A	16/16	484	282	58.3	3,294	6.8	12	13	80t	35	234	76.1	49	211	4.3	31	2
2013 M	11A	16/16	588	355	60.4	3,913	6.7	24	17	67	58	399	81.7	40	238	6.0	48	1
2014 M	11A	16/16	590	392	66.4	4,045	6.9	27	12	50	46	337	92.8	56	311	5.6	40	1
2015 M	11A	16/16	586	363	61.9	4,208	7.2	24	12	54t	45	420	88.7	32	141	4.4	28	1
2016 M	11A	13/13	389	261	67.1	2,995	7.7	19	12	74t	29	216	93.5	39	164	4.2	18	1
2017 M	11A	0/0					Ir	njured	Reser	ve								
2018 M	11A	11/11	274	176	64.2	1,979	7.2	17	9	75t	35	279	92.7	32	145	4.5	20	0
2019 T	ΕN	12/10	286	201	70.3	2,742	9.6	22	6	91t	31	212	117.5	43	185	4.3	25	4
2020 T	EN	16/16	481	315	65.5	3,819	7.9	33	7	75t	24	173	106.5	43	266	6.2	45t	7
2021 T	EN	14/14	452	299	66.2	3,118	6.9	14	14	57t	41	290	83.4	46	243	5.3	28	7_
NFL Tot	als	130/128	4,130	2,644	64.0	30,113	7.3	192	102	91t	344	2,560	91.0	380	1,904	5.0	48	24
Regular	Seas	son Care	er reco	ord as s	tarter:	69-59 (.5	39); Pla y	offs:	2-2 (.5	500)								

PLAY	OFFS					PASSI	NG								RUS	SHING		
Year	Team	GP/GS	Att	Cmp	Pct	Yds	Yd/Att	TD	INT	Lg	Sk	Yds	Rat	Att	Yds	Avg	Lg	TD
2019	TEN	3/3	60	36	60.0	369	6.2	5	1	45t	5	40	98.5	13	35	2.7	9	1
2020	TEN	1/1	26	18	69.2	165	6.3	1	1	35	1	7	83.0	2	6	3.0	4	0
NFL 1	Totals	4/4	86	54	62.8	534	6.2	6	2	45t	6	47	93.8	15	41	2.7	9	<u> </u>

Attempts - 58 at N.Y. Jets (11/29/15)

Completions - 35 (Twice, last vs. Houston 11/21/21)

Passing Yards - 431 at Arizona (9/30/12)

Touchdown Passes - 4 (Four times, last vs. Houston 10/18/20)

Long Completion - 91t at Oakland (12/8/19)

Completion Percentage - 79.3 vs. L.A. Chargers (10/20/19)

Passer Rating - 155.3 - vs. Oakland (9/23/18)

Rushes - 8 (Twice, last at N.Y. Jets 9/16/18)

Rushing Yards - 56 (Twice, last vs. Indianapolis 9/26/21)

Long Rush - 48 at Pittsburgh (12/8/13)

Rushing Touchdowns - 2 (Three times, last at Houston 1/3/21)

Additional Statistics

Receptions - 1 for -4 yards (2014), 1 for 9 yards (2015), 1 for 0 yards (2020)

Misc. Tackles - 1 (2012), 2 (2013), 3 (2014), 4 (2015), 1 (2018), 2 (2019), 3 (2021)

Fumble Recoveries - 1 (2012), 3 (2013), 4 (2014), 5 (2015), 3 (2016), 1 (2019), 3 (2020), 1 (2021)

Two-Point Conversions - 1 rush (2019), 1 pass, 1 rush (2020)

Playoff Single-Game Highs

Attempts - 31 at Kansas City (1/19/20)

Completions - 21 at Kansas City (1/19/20)

Passing Yards - 209 at Kansas City (1/19/20)

Touchdown Passes - 2 (Twice, last at Kansas City 1/19/20)

Long Completion - 45t at Baltimore (1/11/20)

Rushes - 6 at Baltimore (1/11/20)


Rushing Yards - 13 at Baltimore (1/11/20)

Long Rush - 9 at Baltimore (1/11/20)

Rushing Touchdowns - 1 at Baltimore (1/11/20)

Additional Playoff Statistics

Fumble Recoveries - 1 (2019)

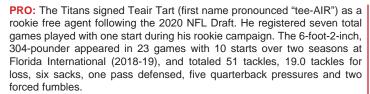


93 TART

DEFENSIVE TACKLE • 6'2" • 304 LBS • COLLEGE: FLORIDA INTERNATIONAL ACQUIRED: FREE AGENT - 2020 • NFL EXPERIENCE (NFL/TITANS): 2/2

HOMETOWN: PHILADELPHIA, PA.

GAMES PLAYED/GAMES STARTED: 16/10 (PLAYOFFS: 0/0)



TITANS TIDBITS:

- Tart traveled an unlikely road to the NFL. He played two years of high school basketball in his hometown of Philadelphia, Pa., at Palmer Leadership Learning Partners Charter School—a school that did not have a football program. Prior to his junior year, West Philadelphia High School's defensive coordinator, Karl Patrick, saw Tart playing in a basketball tournament and eventually convinced him to transfer and begin playing football for the first time in his life. Two years later, Tart continued his football career at ASA College in New York but left six games into his first season after an older brother, Rasheed Spencer, was tragically killed in a motorcycle accident. Time passed, and Tart headed to Valley Forge (Pa.) Military Academy, followed by stops at East Mississippi Community College and Ellsworth (lowa) Community College before finding a home for his final two collegiate campaigns at Florida International.
- Tart is the second youngest of 11 children in his family.

CAREER TRANSACTIONS:

- The Philadelphia, Pa., native was signed by the Titans as a rookie free agent on May 7, 2020.
- Waived by the Titans on Sept. 5, 2020 and signed to the practice squad a day later.
- Signed by the Titans to their active roster from the practice squad on Nov.
 7, 2020.

SEASON RECAPS:

2021 (9/9):

- Against Arizona (9/12), started at nose tackle and collected two tackles.
- At Seattle (9/19), started at nose tackle and posted two tackles. Teamed with David Long Jr. to stonewall Chris Carson for a one-yard loss on a rush off right tackle in the third quarter.
- Against Indianapolis (9/26), started at nose tackle and tallied a tackle with a quarterback pressure.
- At N.Y. Jets (10/3), started at nose tackle and notched two tackles, including a stop for loss and a quarterback pressure. Stuffed Tevin Coleman for a one-yard loss on a rush off left tackle late in the second quarter.
- At Jacksonville (10/10), started at nose tackle. Shot through the line and disrupted Carlos Hyde resulting in a three-yard loss on a fourth-and-goal rush from the one-yard line in the fourth quarter.
- Against Buffalo (10/18), started at nose tackle and registered a tackle and a quarterback pressure.
- Against Kansas City (10/24), started at nose tackle and collected two tackles.
- At Indianapolis (10/31), was inactive.
- At L.A. Rams (11/7), started at nose tackle and tallied two tackles. Combined with Nick Dzubnar to stuff Sony Michel for no gain on a rush up the middle late in the fourth quarter.
- Against New Orleans (11/14), was inactive.
- Against Houston (11/21), started at nose tackle and totaled three tackles, including a stop for loss and a quarterback pressure. Stonewalled David Johnson for a three-yard loss on a rush up the middle in the second stanza.

Teamed with Jayon Brown to stuff Rex Burkhead for no gain on a rush up the middle in the third quarter.

- At New England (11/28), was inactive.
- Against Jacksonville (12/12), was inactive.
- At Pittsburgh (12/19), was inactive.

2020 (7/1, 0/0): Played in seven games with one start at defensive end as a rookie and registered five tackles, two quarterback pressures, a stop for loss and a pass defensed. Was suspended by the league for one contest. Missed two games, including the postseason contest while on the reserve/COVID-19 list. Spent the first seven weeks of the season on the team's practice squad. Tied for the team lead in passes defensed once in 2020 (vs. IND). Made his NFL debut against Chicago (11/8/20). Made his first career NFL start on the defensive front at Green Bay (12/27/20).

- Against Chicago (11/8), saw action in his first NFL contest as a reserve at defensive tackle and tallied a quarterback pressure.
- Against Indianapolis (11/12), played as a reserve at defensive tackle and collected a pass defensed. Tipped a pass intended for Nyheim Hines at the line of scrimmage in the second quarter.
- At Indianapolis (11/29), played as a reserve at defensive tackle and recorded a tackle and a quarterback pressure. Shot through the line and dropped Nyheim Hines for no gain on a rush off right tackle in the fourth quarter.
- Against Detroit (12/20), played as a reserve on the defensive front and produced a tackle for loss. Stuffed Matthew Stafford for a one-yard loss after a botched shotgun snap in the fourth quarter.
- At Green Bay (12/27), made his first career NFL start at defensive end and registered two tackles. Combined with Matt Dickerson to stop Aaron Jones for no gain on a rush off right guard in the third stanza.

COLLEGE:

- Appeared in 23 games with 10 starts over two seasons at Florida International and totaled 51 tackles, 19.0 tackles for loss, six sacks, one pass defensed, five quarterback pressures and two forced fumbles. Played at Ellsworth (lowa) Community College in 2017 and ASA (N.Y.) College in 2016
- As a senior (2019), appeared in 11 games and made eight starts. Tallied 32 tackles, a team-leading 12.0 tackles for loss, two sacks and one forced fumble.
- As a junior (2018), saw action in 12 games and made two starts. Posted 19 tackles, a team-high-tying seven tackles for loss, a team-leading four sacks, one pass defensed and one forced fumble.
- As a sophomore (2017), appeared in two games for Ellsworth (Iowa)
 Community College and tallied five tackles, two tackles for loss and a sack.
- As a freshman (2016), saw action in six games for ASA (N.Y.) College and amassed 12 tackles. 7.5 tackles for loss and five sacks.
- Graduated from Florida International in December 2019 with a degree in liberal studies.

- Attended West Philadelphia (Pa.) High School where he was a first team All-Public and second team Daily News All-City Selection in 2014.
- Played offensive and defensive line and helped guide his team to its first PIAA 3A title.
- Son of Louise and Gary Spencer.
- Follow Tart on Instagram @teair215 and on Twitter @speedboy_te715.
- Born Teair Tart on Feb. 28, 1997 in Philadelphia, Pa.


	TEAIR TART'S GAME-E															E-B	Y- (GA	M	Ξ																		
2020 Ten	nessee	Titans	5																2021	Ten	nessee T	itans	6															
Date	Орр	W/L	P/S	Tot S	olo A	sst	Sk	- Yds	QBP	TFL	Int-	Yds -	TD	PD	FF	FR -	Yds	SpT	Date)	Opp	W/L	P/S	Tot S	olo A	sst	Sk	- Yds	QBP	TFL	Int-	Yds	-TD	PD	FF F	R - Y	ds S	Τq
Sept 14	@ Den	W	PS																Sept	12	Ari	L	S	2	1	1	0.0	0.0	0	0	0	0	0	0	0	0	0	0
Sept 20	Jax	W	PS																Sept	19	@ Sea	W	S	2	0	2	0.0	0.0	0	0	0	0	0	0	0	0	0	0
Sept 27	@ Min	W	PS																Sept		Ind	W	S	1	0	1	0.0	0.0	1	0	0	0	0	0	0	0	0	0
Oct 13	Buf	W	PS																Oct	3	@ NYJ	L	S	2	2	0	0.0	0.0	0	1	0	0	0	0	0	0	0	0
Oct 18	Hou	W	PS																Oct	10	@ Jax	W	S	0	0	0	0.0	0.0	0	0	0	0	0	0	0	0	0	0
Oct 25	Pit	L	PS																Oct	18	Buf	W	S	1	1	0	0.0	0.0	1	0	0	0	0	0	0	0	0	0
Nov 1	@ Cin	L	PS																Oct	24	KC	W	S	2	2	0	0.0	0.0	0	0	0	0	0	0	0	0	0	0
Nov 8	Chi	W	р	0	0	0	0.0	0.0	1	0	0	0	0	0	0	0	0	0	Oct	31	@ Ind	W	IA															
Nov 12	Ind	L	р	0	0	0	0.0	0.0	0	0	0	0	0	1	0	0	0	0	Nov	7	@ LAR	W	S	2	1	1	0.0	0.0	0	0	0	0	0	0	0	0	0	0
Nov 22	@ Bal	W	р	1	0	1	0.0	0.0	0	0	0	0	0	0	0	0	0	0	Nov	14	NO	W	IA															
Nov 29	@ Ind	W	р	1	1	0	0.0	0.0	1	0	0	0	0	0	0	0	0	0	Nov	21	Hou	L	S	3	3	0	0.0	0.0	1	1	0	0	0	0	0	0	0	0
Dec 6	Cle	L	р	0	0	0	0.0	0.0	0	0	0	0	0	0	0	0	0	0	Nov	28	@ NE	L	IA															
Dec 13	@ Jax	WS	US																Dec	12	Jax	W	IA															
Dec 20	Det	W	р	1	1	0	0.0	0.0	0	1	0	0	0	0	0	0	0	0	Dec	19	@ Pit	L	IA															
Dec 27	@ GB	L	S	2	0	2	0.0	0.0	0	0	0	0	0	0	0	0	0	0	Dec	23	SF																	
Jan 3	@ Hou	W	R/C																Jan	2	Mia																	
Totals		11-5	7/1	5	2	3	0.0	0.0	2	1	0	0	0	1	0	0	0	0	Jan	9	@ Hou																	
Playoffs																			Tota	ls		9-5	9/9	15	10	5	0.0	0.0	3	2	0	0	0	0	0	0	0	0
Jan 10	Bal	L	R/C																1																			
Totals		0-1	0/0	0	0	0	0.0	0.0	0	0	0	0	0	0	0	0	0	0	1																			
																			1																			

					TE	AIR	TAR	RT'S	NFL	STA	TIS	rics							
REGU	LAR SEASON	I		TAC	KLES						INT	ERCE	PTIOI	NS		FUN	/BLE	S	
Year	Team	GP	GS	Tot	Solo	Asst	Sk	Yds	QBP	TFL	No	Yds	Lg	TD	PD	FF	FR	Yds	SpT
2020	Tennessee	7	1	5	2	3	0.0	0.0	2	1	0	0	0	0	1	0	0	0	0
2021	Tennessee	9	9	15	10	5	0.0	0.0	3	2	0	0	0	0	0	0	0	0	0
NFL T	otals	16	10	20	12	8	0.0	0.0	5	3	0	0	0	0	1	0	0	0	0
PLAY	OFFS			TAC	KLES						INT	ERCE	PTIOI	NS		FUN	IBLE:	S	
<u>Year</u>	Team	GP	GS	Tot	Solo	Asst	Sk	Yds	QBP	TFL	No	Yds	Lg	TD	PD	FF	FR	Yds	SpT
2020	Tennessee	0	0	0	0	0	0.0	0.0	0	0	0	0	Ō	0	0	0	0	0	0
NFL T	otals	0	0	0	0	0	0.0	0.0	0	0	0	0	0	0	0	0	0	0	0

Tackles - 3 vs. Houston (11/21/21)

Tackles For Loss - 1 (Three times, last vs. Houston 11/21/21)
Quarterback Pressures - 1 (Five times, last vs. Houston (11/21/21)

Passes Defensed - 1 vs. Indianapolis (11/12/20)



WESTBROOK-IKHINE

WIDE RECEIVER • 6'2" • 211 LBS • COLLEGE: INDIANA

ACQUIRED: FREE AGENT - 2020 • NFL EXPERIENCE (NFL/TITANS): 2/2

HOMETOWN: LAKE MARY, FLA.

GAMES PLAYED/GAMES STARTED: 27/7 (PLAYOFFS: 1/0)

PRO: The Titans signed Nick Westbrook-Ikhine as a rookie free agent following the 2020 NFL Draft. The 6-foot-2-inch, 211-pounder appeared in 14 games with one start as a rookie in 2020 and caught three passes for 33 yards. The Lake Mary, Fla., native appeared in 52 games with 36 starts and totaled 144 receptions for 2,226 yards with 16 touchdowns over four seasons at Indiana. He ranked sixth in school history in catches, seventh in yardage and touchdowns, and tied for seventh in 100-yard receiving games (six), and became the seventh Hoosier to reach 125 receptions and 2,000 yards.

CAREER HIGHLIGHTS:

 As a rookie in 2020, Westbrook-Ikhine saw action in 14 games with one start and collected three receptions for 33 yards.

CAREER TRANSACTIONS:

- The Lake Mary, Fla., native was signed by the Titans as a rookie free agent on May 7, 2020.
- Waived by the Titans on Sept. 5, 2020 and signed to the practice squad a day later.
- Activated from the practice squad to the active roster standard elevation on Sept. 14, 2020.
- Signed by the Titans from the practice squad to the active roster on Sept. 16, 2020.

SEASON RECAPS:

2021 (13/6): Tied for the team lead with a career-best three receiving touchdowns. Ranks second on the team with 32 receptions and third on the squad with 360 receiving yards. Has led or tied for the team lead in receptions three times in 2021 (vs. IND, at NE, at PIT). Has led the team in receiving yards four times in 2021 (vs. IND, vs. HOU, at NE, at PIT). Has tied for the team lead in special teams tackles once in 2021 (vs. BUF).

- Against Arizona (9/12), played as a reserve at wide receiver and on special teams. Set up the Titans' first touchdown with a 10-yard catch down to the Cardinals' one-yard line on third-and-10 in the second quarter.
- At Seattle (9/19), saw action as a reserve at wide receiver and on special teams. Caught one pass for six yards. Posted a special teams tackle on coverage units.
- Against Indianapolis (9/26), started at wide receiver and led the with a
 career-high four catches and a career-best 53 receiving yards with his first
 career touchdown. Corralled his first career touchdown reception on an
 18-yard slant to give the Titans a 14-7 lead in the second quarter. Drew a
 30-yard pass interference penalty during the Titans' third touchdown drive
 early in the fourth quarter.
- At N.Y. Jets (10/3), started at wide receiver and caught three passes for 29 yards.
- At Jacksonville (10/10), was inactive.
- Against Buffalo (10/18), saw action as a reserve at wide receiver and caught three passes for 27 yards. Registered a special teams stop on coverage units. Hauled in all three receptions for 27 yards, including an eight-yard grab on third-and-six during the Titans' game-winning touchdown drive in the fourth quarter.
- Against Kansas City (10/24), saw action as a reserve at wide receiver and on special teams.
- At Indianapolis (10/31), played as a reserve at wide receiver and caught two passes for 16 yards with a touchdown. Posted a special teams tackle on coverage units. Gave the Titans a 21-17 lead with a five-yard touchdown catch on third-and-four in the third stanza.
- At L.A. Rams (11/7), saw action as a reserve at wide receiver and caught one pass for 14 yards. Extended the Titans' second touchdown drive with

- a 14-yard grab on third-and-four in the second quarter.
- Against New Orleans (11/14), started at wide receiver and hauled in one reception for 10 yards. Recovered the Saints' onside kick late in the fourth quarter which sealed the victory.
- Against Houston (11/21), led the team with a career-high 107 receiving yards on a career-best seven receptions. Kept the Titans' touchdown drive alive in the third quarter with an 16-yard reception on third-and-nine.
- At New England (11/28), started at wide receiver and tied for the team lead with two receptions for a team-high 25 yards with a touchdown. Cut the Patriots lead to 7-6 with a one-yard touchdown catch from Ryan Tannehill on third-and-one early in the second quarter.
- Against Jacksonville (12/12), started at wide receiver and posted three catches for 31 yards.
- At Pittsburgh (12/19), started at wide receiver and tied for the team lead with four catches for a team-best 32 receiving yards.

2020 (14/1, 1/0): Appeared in 14 games with one start at wide receiver as a rookie and caught three passes for 33 yards. Collected two special teams tackles on coverage units. Was inactive for two games. Saw action as a reserve in the postseason contest and caught two passes for 17 yards and led the team with a special teams tackle. Led or tied for the team lead in special teams tackles twice in 2020 (at HOU, vs. BAL). Made his NFL debut against Jacksonville (9/20/20). Made his first career start against Houston (10/18/20).

- Against Jacksonville (9/20), played as a reserve on special teams and at wide receiver in his first NFL contest.
- Against Buffalo (10/13), played significant snaps as a reserve at wide receiver and notched his first career NFL reception for seven yards.
- Against Houston (10/18), made his first career start at wide receiver and hauled in a two-point conversion in the fourth quarter. Increased the Titans' lead to 29-23 with a two-point conversion grab in the back of the endzone in the fourth quarter.
- At Baltimore (11/22), played as a reserve on special teams and caught one pass from Logan Woodside for seven yards on a fake punt in the second quarter.
- Against Detroit (12/20), played as a reserve on special teams. Notched a tackle on defense and a special teams stop on coverage units. Raced down the field as a gunner and stonewalled Jamal Agnew for a one-yard loss on a punt return in the third quarter. Sniffed out a fake punt and stuffed C.J. Moore one yard short of the first down in the fourth quarter.
- At Green Bay (12/27), saw action as a reserve at wide receiver and on special teams. Hauled in one pass for 19 yards.
- At Houston (1/3), played as a reserve at wide receiver and on special teams in the Titans' division-clinching victory. Notched a special teams tackle on coverage units.
- Against Baltimore (1/10), saw action as a reserve at wide receiver and caught two passes for 17 yards in his postseason debut. Registered a special teams tackle on coverage units.

COLLEGE:

- Appeared 52 games with 36 starts and totaled 144 receptions for 2,226 yards with 16 touchdowns over four seasons at Indiana. Ranked sixth in school history in catches, seventh in yardage and touchdowns, and tied for seventh in 100-yard receiving games (six). Became the seventh Hoosier to reach 125 receptions and 2,000 yards.
- As a senior (2019), appeared in all 13 games and made 12 starts. Caught 42 passes for 572 yards and a team-high five touchdowns. Named as a William V. Campbell Trophy semifinalist.
- As a redshirt junior (2018), started all 12 games and made 42 catches for

a team-leading 590 yards and four touchdowns. Named to the Biletnikoff receptions for 1,853 yards and 21 touchdowns. Award Watch List.

- · As a junior (2017), received a medical redshirt after suffering a seasonending injury in the season opener.
- As a sophomore (2016), saw action in all 13 games and made 12 starts. Made 54 receptions for 995 yards and six touchdowns, all of which were career-high marks. His 995 yards led the team and ranked seventh on Indiana's single-season list.
- As a freshman (2015), appeared in all 13 games and made six receptions for 69 yards and one touchdown.
- · Graduated in December 2019 with a business marketing degree from Indiana.

PERSONAL:

• Attended Lake Mary (Fla.) High School where he was named first team all-state, all-district and All-Central Florida as a senior after he recorded 84

- Caught 52 passes for 826 yards and 13 scores as a junior.
- · Also lettered in track and field and lacrosse.
- · Son of Amy and Jeff Nickel.
- Follow Westbrook-Ikhine on Twitter @nick_west15 and on Instagram @nickwestbrook15.
- Born Nicholas Westbrook-Ikhine on March 21, 1997 in Lake Mary, Fla.

2020 Ten	nesse	e Titans			RE	CEIVING				2021 Ten	nesse	e Titans			RE	CEIVING			
Date		Орр.	W/L	P/S	No	Yds	Avg	Lg	TD	Date		Opp.	W/L	P/S	No	Yds	Avg	Lg	TD
Sept 14	@	Den	W	IA				_		Sept 12		Ari	L	р	1	10	10.0	10	0
Sept 20		Jax	W	р	0	0	-	0	0	Sept 19	@	Sea	W	p	1	6	6.0	6	0
Sept 27	@	Min	W	p	0	0	-	0	0	Sept 26		Ind	W	Ś	4	53	13.3	18t	1
Oct 13		Buf	W	p p	1	7	7.0	7	0	Oct 3	@	NYJ	L	S	3	29	9.7	18	0
Oct 18		Hou	W	Š	0	0	-	0	0	Oct 10	@	Jax	W	IA					
Oct 25		Pit	L	р	0	0	-	0	0	Oct 18		Buf	W	р	3	27	9.0	14	0
Nov 1	@	Cin	L	p	0	0	-	0	0	Oct 24		KC	W	р	0	0	-	0	0
Nov 8		Chi	W	p	0	0	-	0	0	Oct 31	@	Ind	W	p	2	16	8.0	11	1
Nov 12		Ind	L	p	0	0	-	0	0	Nov 7	@	LAR	W	р	1	14	14.0	14	0
Nov 22	@	Bal	W	p	1	7	7.0	7	0	Nov 14		NO	W	S	1	10	10.0	10	0
Nov 29	@	Ind	W	р	0	0	-	0	0	Nov 21		Hou	L	р	7	107	15.3	46	0
Dec 6		Cle	L	IA						Nov 28	@	NE	L	S	2	25	12.5	24	1
Dec 13	@	Jax	W	р	0	0	-	0	0	Dec 12		Jax	W	S	3	31	10.3	15	0
Dec 20		Det	W	р	0	0	-	0	0	Dec 19	@	Pit	L	S	4	32	8.0	12	0
Dec 27	@	GB	L	р	1	19	19.0	19	0	Dec 23		SF							
Jan 3	@	Hou	W	р	0	0	-	0	0	Jan 2		Mia							
Totals			11-5	14/1	3	33	11.0	19	0	Jan 9	@	Hou							
Playoffs										Totals			9-5	13/6	32	360	11.3	46	3
Jan 10		Bal	L	р	2	17	8.5	12	0										
Totals			0-1	1/0	2	17	8.5	12	0										

			NIC	K WES	STBRO	OK-IK	HINE	'S NFL	STATI	STICS	;			
REGU	LAR SEASON				RECI	EIVING				RUSH	IING			
Year	Team	GP	GS	No	Yds	Avg	Lg	TD	Att	Yds	Avg	Lg	TD	
2020	Tennessee	14	1	3	33	11.0	19	0	0	0	-	0	0	
2021	Tennessee	13	6	32	360	11.3	46	3	0	0	-	0	0	
NFL T	otals	27	7	35	393	11.2	46	3	0	0	-	0	0	_
PLAY	OFFS				RECI	EIVING				RUSH	IING			
<u>Year</u>	Team	GP	GS	No	Yds	Avg	Lg	TD	Att	Yds	Avg	Lg	TD	
2020	Tennessee	1	0	2	17	8.5	12	0	0	0	-	0	0	
NFL T	otals	1	0	2	17	8.5	12	0	0	0	-	0	0	_

Single-Game Highs

Receptions - 7 vs. Houston (11/21/21)

Receiving Yards - 107 vs. Houston (11/21/21)

Long Reception - 46 vs. Houston (11/21/21)

Receiving Touchdown - 1 (Three times, last at New England 11/28/21)

Additional Career Statistics

Tackles - 1 (2020)

Special Teams Tackles - 2 (2020), 3 (2021)

Misc. Tackles - 1 (2020)

Two-Point Conversions - 1 reception (2020)

Playoff Single-Game Highs


Receptions - 2 vs. Baltimore (1/10/21)

Receiving Yards - 17 vs. Baltimore (1/10/21)

Long Reception - 12 vs. Baltimore (1/10/21)

Additional Career Playoff Statistics

Special Teams Tackles - 1 (2020)



5 WOODSIDE

QUARTERBACK • 6'1" • 213 LBS • COLLEGE: TOLEDO

ACQUIRED: FREE AGENT - 2018 • NFL EXPERIENCE (NFL/TITANS): 2/2

HOMETOWN: FRANKFORT, KY.

GAMES PLAYED/GAMES STARTED: 10/0 (PLAYOFFS: 0/0)

PRO: Quarterback Logan Woodside spent the first three weeks of the 2018 season with the Titans on the practice squad, and he re-signed with the club during the 2019 offseason following a stint with the Alliance of American Football League's San Antonio Commanders. The 6-foot-1 inch, 213-pounder was originally drafted by the Cincinnati Bengals in the seventh round (249th overall) of the 2018 NFL Draft. A native of Frankfort, Ky., he established program records at Toledo in passing yards (10,514), touchdowns (93), passing efficiency (162.87) and 300-yard games (17) during a four-year career. His 93 touchdown passes ranks fifth all-time in MAC history.

CAREER HIGHLIGHTS:

 In 2020, Woodside made his NFL debut as a reserve at quarterback and appeared in six contests on the season. He completed one seven-yard pass on a fake punt.

TITANS TIDBITS:

- In his free time, he enjoys playing golf and fishing in his home state of Kentucky.
- · His hometown of Frankfort, Ky., is a three-hour drive from Nashville.
- During the 2019 offseason, Woodside played for the Alliance of American Football League's San Antonio Commanders. In seven AAF games, he completed 116 of 201 passes for 1,385 yards and seven touchdowns.

CAREER TRANSACTIONS:

- The Frankfort, Ky., native was originally selected by the Cincinnati Bengals in the seventh round (249th overall) of the 2018 NFL Draft.
- Waived by the Bengals on Sept. 1, 2018.
- Signed by the Titans to the practice squad on Sept. 3, 2018.
- Released by the Titans from the practice squad on Sept. 25, 2018.
- · Re-signed by the Titans on April 8, 2019.
- Waived by the Titans on Aug. 31, 2019, and signed to the team's practice squad a day later.
- Signed by the Titans to a future's contract on Jan. 20, 2020.

SEASON RECAPS:

2021 (4/0):

- Against Arizona (9/12), did not play as the backup quarterback.
- At Seattle (9/19), did not play as the backup quaterback.
- Against Indianapolis (9/26), did not play as the backup quarterback.
- At N.Y. Jets (10/3), did not see action as the backup quarterback.
- At Jacksonville (10/10), did not play as the backup quarterback.
- Against Buffalo (10/18), did not play as the backup quarterback.
- Against Kansas City (10/24), entered the game as a reserve for the final drive and knelt down once.
- At Indianapolis (10/31), took the final snap of regulation, a kneel down, after Ryan Tannehill left the game briefly with an injury.
- At L.A. Rams (11/7), took the final kneel down snap on the last play of the name
- Against New Orleans (11/14), did not play as the backup quarterback.
- Against Houston (11/21), did not play as the backup quarterback.
- Against Jacksonville (12/12), saw action as the backup quarterback for the final three kneel downs.
- At Pittsburgh (12/19), did not play as the backup quarterback.

2020 (6/0, 0/0): Saw action as a reserve at quarterback in six games and completed one of three passes for seven yards. Rushed seven times for 10 yards. Did not play as the backup quarterback in 10 regular season games and the postseason contest. Appeared in his first career NFL

contest against Indianapolis (11/12/20).

- Against Indianapolis (11/12), made his NFL debut as a reserve late in the fourth quarter but did not attempt a pass.
- At Baltimore (11/22), completed his first career pass on a fake punt with a seven-yard connection to Nick Westbrook-Ikhine in the second quarter.
- At Indianapolis (11/29), entered the game as a reserve for the final series and kneeled three times for minus five yards.
- At Jacksonville (12/13), entered the game at quarterback for the final drive and rushed once for 18 yards on a third-and-one bootleg.
- Against Detroit (12/20), played as a reserve for the final series and kneeled three times for minus three yards.
- At Green Bay (12/27), entered the game for the final drive of the game and attempted two passes.

2019 (0/0, 0/0): Began the season on the practice squad and was placed on the practice squad injured list in Week 1.

COLLEGE:

- Appeared in 43 games over four seasons at Toledo and set program records for passing yards (10,514), touchdowns (93), passing efficiency (162.87) and 300-yard games (17). He tied for fourth in completion percentage (65.1). Woodside ranks fifth all-time in MAC history with 93 touchdown passes. Completed 759 of 1,166 passes for 10,514 yards and 93 touchdowns, averaging 244.5 yards per game, and also carried the ball 146 times for 88 yards and four touchdowns. Went 29-9 as a starter over four seasons.
- As a senior (2017), appeared in 14 contests and completed 264 of 411 passes for 3,882 yards with 28 touchdowns and eight interceptions. Led the MAC in completion percentage (64.2), passing efficiency (162.2), touchdowns (28), passing yards (3,882), yards per completion (14.7), and yards per attempt (9.45). Named MAC Offensive Player of the Year, earned Vern Smith Leadership Award (MAC MVP), first team All-MAC, and named MAC West Offensive Player of the Week three times. Also named official contender for the Heisman Trophy by the Heisman Trophy Trust. Had six 300-yard passing games as a senior, including one 400-yard game against Tulsa (9/16).
- As a junior (2016), saw action in 13 games and was a first-team All-MAC selection. Completed 289 of 418 passes for 4,129 yards with 45 touchdowns and nine interceptions. His 45 touchdowns led the nation and broke the previous Toledo record of 29. Led the MAC and ranked sixth in the nation in passing yards per game (317.6), second in the MAC and fourth in the nation in completion percentage (69.1) and threw at least three touchdown passes in 12 of 13 games. Named a Heisman Trophy contender by the Heisman Trophy Trust.
- Redshirted in 2015 and retained junior eligibility.
- As a sophomore (2014), appeared in 12 contests and completed 185 of 296 passes for 2,263 yards with 19 touchdowns and eight interceptions. Ranked fourth in the MAC in passing efficiency (142.5) and completion percentage (62.5).
- As a freshman (2013), played in four games with one start as a true freshman. Completed 21 of 41 attempts for 240 yards and one touchdown.
- Graduated from Toledo in 2016 with a degree in marketing.

- Attended Franklin County (Ky.) High School and earned first-team allstate honors from MaxPreps as a senior.
- As a senior, completed 138 of 212 passes for 2,951 yards and a school record 41 touchdowns. Led his school to a 12-1 record and advanced to the third round of state playoffs. Rushed for 428 yards and nine touchdowns,

and added 65.5 tackles, five interceptions and 13 passes defensed on defense.

- As a junior, threw for 2,560 yards and 29 touchdowns. Rushed for 417 yards and seven touchdowns.
- Son of Jason Woodside and Emily Cleveland.
- Has one step-brother, Tyler Cleveland.
 Born Logan Miles Woodside on Jan. 27, 1995 in Frankfort, Ky.

							LOG	AN	WC)OL	SI	DE'	5 G	AM	E-BY	-GA	11/1					
2020 Tennessee Titans				PASSING												RUSHING				COMBINED RUSH + PASS		
Date		Орр	W/L	P/S	Att	Cmp	Pct	Yds Y	ds/Att	TD	Int	Lg	Sk	Lst	Rating	Att	Yds	Avg	Lg	TD	Yards	Touchdowns
	@	Den	W	DNP																		
Sept 20		Jax	W	DNP																		
Sept 27	@	Min	W	DNP																		
Oct 13		Buf	W	DNP																		
Oct 18		Hou	W	DNP																		
Oct 25		Pit	L	DNP																		
Nov 1	@	Cin	L	DNP																		
Nov 8	•	Chi	W	DNP																		
Nov 12		Ind	Ĺ	р	0	0	_	0	_	0	0	0	0	0	_	0	0	_	0	0	0	
Nov 22	@	Bal	W	р	1	1	100.0	7	7.0	0	0	7	0	0	95.8	0	0		0	0	7	
Nov 29	@	Ind	W	p	0	0	100.0	0	1.0	0	0	0	0	0	-	3	-5	-1.7	-1	0	-5	
Dec 6	٣	Cle	L	DNP	U	U	-	U	-	U	U	U	U	U	-		-0	-1.7	-1	U	-5	
Dec 13	@	Jax	W		0	0		0	_	0	0	0	0	0	_	1	18	18.0	10	0	10	
Dec 13 Dec 20	w		W	р			-	0	-		0	0			-		-3		18		18	
	_	Det		р	0	0	-			0			0	0		3		-1.0	-1	0	-3	
Dec 27	@	GB	L	р	2	0	0.0	0	0.0	0	0	0	0	0	39.6	0	0	-	0	0	0	
Jan 3	@	Hou	W	DNP												_						
Totals			11-5	6/0	3	1	33.3	7	2.3	0	0	7	0	0	42.4	7	10	1.4	18	0	17	
Playoffs																						
Jan 10		Bal	L	DNP																		
Totals			0-1	0/0	0	0	0.0	0	0.0	0	0	0	0	0	0.0	0	0	0.0	0	0	0	
2021 Tenn	nesse	e Titans																				
Date			;				P.A	SSING									RI	JSHING			COMBINED	RUSH + PASS
-410		Орр	W/L	P/S	Att	Cmp	PA Pct	SSING Yds Y	ds/Att	TD	Int	Lg	Sk	Lst	Rating	Att	R! Yds	JSHING Avg	Lg	TD	COMBINED Yards	RUSH + PASS Touchdowns
Sept 12		Opp Ari		P/S DNP	Att	Стр			ds/Att	TD	Int	Lg	Sk	Lst	Rating	Att			Lg	TD		
Sept 12	@		W/L		Att	Cmp			ds/Att	TD	Int	Lg	Sk	Lst	Rating	Att			Lg	TD		
Sept 12 Sept 19	@	Ari	W/L L	DNP	Att	Cmp			ds/Att	TD	Int	Lg	Sk	Lst	Rating	Att			Lg	TD		
Sept 12 Sept 19 Sept 26		Ari Sea Ind	W/L L W W	DNP DNP DNP	Att	Cmp			ds/Att	TD	Int	Lg	Sk	Lst	Rating	Att			Lg	TD		
Sept 12 Sept 19 Sept 26 Oct 3	@	Ari Sea Ind NYJ	W/L L W W L	DNP DNP DNP DNP	Att	Стр			ds/Att	TD	Int	Lg	Sk	Lst	Rating	Att			Lg	TD		
Sept 12 Sept 19 Sept 26 Oct 3 Oct 10		Ari Sea Ind NYJ Jax	W/L L W W L	DNP DNP DNP DNP DNP	Att	Стр			ds/Att	TD	Int	Lg	Sk	Lst	Rating	Att			Lg	TD		
Sept 12 Sept 19 Sept 26 Oct 3 Oct 10 Oct 18	@	Ari Sea Ind NYJ Jax Buf	W/L W W L W W	DNP DNP DNP DNP DNP DNP		·		Yds Y	ds/Att						v		Yds	Avg	Ĭ		Yards	
Sept 12 Sept 19 Sept 26 Oct 3 Oct 10 Oct 18 Oct 24	@	Ari Sea Ind NYJ Jax Buf KC	W/L W W L W W W	DNP DNP DNP DNP DNP DNP	0	0		Yds Y	-	0	0	0	0	0		1	Yds -1	Avg -1.0	-1	0	Yards	
Sept 12 Sept 19 Sept 26 Oct 3 Oct 10 Oct 18 Oct 24 Oct 31	@ @	Ari Sea Ind NYJ Jax Buf KC Ind	W/L W W L W W W W	DNP DNP DNP DNP DNP DNP P	0 0	0 0		Yds Y		0 0	0	0 0	0 0	0 0	-	1 1	Yds -1 -1	-1.0 -1.0	-1 -1	0 0	-1 -1	
Sept 12 Sept 19 Sept 26 Oct 3 Oct 10 Oct 18 Oct 24 Oct 31 Nov 7	@	Ari Sea Ind NYJ Jax Buf KC Ind LAR	W/L W W L W W W W W W	DNP DNP DNP DNP DNP DNP P P	0	0		Yds Y	-	0	0	0	0	0		1	Yds -1	Avg -1.0	-1	0	Yards	
Sept 12 Sept 19 Sept 26 Oct 3 Oct 10 Oct 18 Oct 24 Oct 31 Nov 7 Nov 14	@ @	Ari Sea Ind NYJ Jax Buf KC Ind LAR NO	W/L L W W L W W W W W	DNP DNP DNP DNP DNP DNP DNP DNP P P DNP	0 0	0 0		Yds Y	-	0 0	0	0 0	0 0	0 0	-	1 1	Yds -1 -1	-1.0 -1.0	-1 -1	0 0	-1 -1	
Sept 12 Sept 19 Sept 26 Oct 3 Oct 10 Oct 18 Oct 24 Oct 31 Nov 7 Nov 14 Nov 21	0 0 0	Ari Sea Ind NYJ Jax Buf KC Ind LAR NO Hou	W/L L W W L W W W W L	DNP DNP DNP DNP DNP DNP DNP DNP P DNP DN	0 0	0 0		Yds Y	-	0 0	0	0 0	0 0	0 0	-	1 1	Yds -1 -1	-1.0 -1.0	-1 -1	0 0	-1 -1	
Sept 12 Sept 19 Sept 26 Oct 3 Oct 10 Oct 18 Oct 24 Oct 31 Nov 7 Nov 14 Nov 21 Nov 28	@ @	Ari Sea Ind NYJ Jax Buf KC Ind LAR NO Hou NE	W/L L W W L W W W W L L L L L	DNP DNP DNP DNP DNP DNP DNP P DNP DNP R/C	0 0 0	0 0 0		7ds Y	-	0 0 0	0 0 0	0 0 0	0 0 0	0 0 0	-	1 1 1	-1 -1 -1	-1.0 -1.0 -1.0	-1 -1 -1	0 0 0	-1 -1 -1	
Sept 12 Sept 19 Sept 26 Oct 3 Oct 10 Oct 18 Oct 24 Oct 31 Nov 7 Nov 14 Nov 21 Nov 28 Dec 12	0 0 0 0	Ari Sea Ind NYJ Jax Buf KC Ind LAR NO Hou NE Jax	W/L L W W L W W W W W W W W W W	DNP DNP DNP DNP DNP DNP P P DNP DNP P R/C P	0 0	0 0		Yds Y	-	0 0	0	0 0	0 0	0 0	-	1 1	Yds -1 -1	-1.0 -1.0	-1 -1	0 0	-1 -1	
Sept 12 Sept 19 Sept 26 Oct 3 Oct 10 Oct 18 Oct 24 Oct 31 Nov 7 Nov 14 Nov 21 Nov 28 Dec 12 Dec 19	0 0 0	Ari Sea Ind NYJ Jax Buf KC Ind LAR NO Hou NE Jax Pit	W/L L W W L W W W W L L L L L	DNP DNP DNP DNP DNP DNP DNP P DNP DNP R/C	0 0 0	0 0 0		7ds Y	-	0 0 0	0 0 0	0 0 0	0 0 0	0 0 0	-	1 1 1	-1 -1 -1	-1.0 -1.0 -1.0	-1 -1 -1	0 0 0	-1 -1 -1	
Sept 12 Sept 19 Sept 26 Oct 3 Oct 10 Oct 18 Oct 24 Oct 31 Nov 7 Nov 14 Nov 21 Nov 28 Dec 12 Dec 19 Dec 23	0 0 0 0	Ari Sea Ind NYJ Jax Buf KC Ind LAR NO Hou NE Jax Pit SF	W/L L W W L W W W W W W W W W W	DNP DNP DNP DNP DNP DNP P P DNP DNP P R/C P	0 0 0	0 0 0		7ds Y	-	0 0 0	0 0 0	0 0 0	0 0 0	0 0 0	-	1 1 1	-1 -1 -1	-1.0 -1.0 -1.0	-1 -1 -1	0 0 0	-1 -1 -1	
Sept 12 Sept 19 Sept 26 Oct 3 Oct 10 Oct 18 Oct 24 Oct 31 Nov 7 Nov 14 Nov 21 Nov 28 Dec 12 Dec 19	0 0 0 0	Ari Sea Ind NYJ Jax Buf KC Ind LAR NO Hou NE Jax Pit	W/L L W W L W W W W W W W W W W	DNP DNP DNP DNP DNP DNP P P DNP DNP P R/C P	0 0 0	0 0 0		7ds Y	-	0 0 0	0 0 0	0 0 0	0 0 0	0 0 0	-	1 1 1	-1 -1 -1	-1.0 -1.0 -1.0	-1 -1 -1	0 0 0	-1 -1 -1	
Sept 12 Sept 19 Sept 26 Oct 3 Oct 10 Oct 18 Oct 24 Oct 31 Nov 7 Nov 14 Nov 21 Nov 28 Oct 12 Oct 19 Oct 19 Oct 24	0 0 0 0	Ari Sea Ind NYJ Jax Buf KC Ind LAR NO Hou NE Jax Pit SF	W/L L W W L W W W W W W W W W W	DNP DNP DNP DNP DNP DNP P P DNP DNP P R/C P	0 0 0	0 0 0		7ds Y	-	0 0 0	0 0 0	0 0 0	0 0 0	0 0 0	-	1 1 1	-1 -1 -1	-1.0 -1.0 -1.0	-1 -1 -1	0 0 0	-1 -1 -1	

	LOGAN WOODSIDE'S NFL STATISTICS																	
REGULA	AR SE	EASON				PASSII	NG								RUS	HING		
Year To	eam	GP/GS	Att	Cmp	Pct	Yds	Yd/Att	TD	INT	Lg	Sk	Yds	Rat	Att	Yds	Avg	Lg	TD
2020 TI	ΈN	6/0	3	1	33.3	7	2.3	0	0	7	0	0	42.4	7	10	1.4	18	0
2021 TI	ΈN	4/0	0	0	-	0	-	0	0	0	0	0	-	6	-6	-1.0	-1	0
NFL Tot	tals	10/0	3	1	33.3	7	2.3	0	0	7	0	0	42.4	13	4	0.3	18	0
PLAYOF	FFS					PASSII	NG								RUS	SHING		
Year To	eam	GP/GS	Att	Cmp	Pct	Yds	Yd/Att	TD	INT	Lg	Sk	Yds	Rat	Att	Yds	Avg	Lg	TD
2020 TI	EN	0/0	0	0	0.0	0	0.0	0	0	0	0	0	0.0	0	0	-	0	0
NFL Tot	tals	0/0	0	0	0.0	0	0.0	0	0	0	0	0	0.0	0	0	-	0	0

Single-Game Highs

Attempts - 2 at Green Bay (12/27/20) Completions - 1 at Baltimore (11/22/20) Passing Yards - 7 at Baltimore (11/22/20) Touchdown Passes -

Long Completion - 7 at Baltimore (11/22/20)

Completion Percentage -

Passer Rating -

Rushes - 3 (Twice, last vs. Detroit 12/20/20) Rushing Yards - 18 at Jacksonville (12/13/20) Long Rush - 18 at Jacksonville (12/13/20)



NFL STATISTICS

AFC / LEADING PASSERS											
Diameter Manual	7	a	Pct	37-J	Ave	_	Pct	T	T t-		Rating
Player, Team		Comp	_	Yds		n TD		Long			Points
Burrow, Cin.	435 542		68.7 66.4			7 26 9 32	5.9	82t 72t	14 12	2.2	100.7 99.1
Herbert, LA-C Allen, Buf.	528		65.2				5.9		12	2.2	95.1
Mahomes, K.C.	549		65.6				5.5		13	2.3	95.8
Carr, L.V.	496		68.3			2 18	3.6		10	2.4	95.7
Wentz, Ind.	432		62.7			6 23		76t	6	1.4	95.3
Bridgewater, Den.	426		66.9					2 64	7	1.6	94.9
*M. Jones, N.E.	429		69.0			8 18		2 75t	10	2.3	94.6
Tagovailoa, Mia.	302	211	69.9	2141		9 14	4.6	65t	8	2.6	94.3
Roethlisberger, Pit.	480	313	65.2	3214	6.7	0 19	4.0	59	7	1.5	91.4
Mayfield, Cle.	344	216	62.8	2603	7.5	7 13	3.8	71t	7	2.0	90.1
L. Jackson, Bal.	382	246	64.4	2882	7.5	4 16	4.2	2 49t	13	3.4	87.0
Tannehill, Ten.	452		66.2			0 14		. 57t	14	3.1	83.4
*Mills, Hou.	302		65.6			4 10		67t	9	3.0	82.2
Brissett, Mia.	225		62.7					2 52	4	1.8	78.1
*Lawrence, Jac.	504		58.1					58	14	2.8	69.3
*Z. Wilson, NY-J	308	173	56.2	1911	6.2	0 6	1.9	54	11	3.6	66.4
AFC / LEADING PASSERS, RA	NKS										
Player, Team	Δ++	Comp	Pct	Yds	Avg	g n TD	Pct	Long	Tnt		Rating Points
Burrow, Cin.	8	COMP 6t	3	5	Ga11	4	1	-0119	15t	15	1
Herbert, LA-C	2	1t	6	1	5		2		11t	7	2
Allen, Buf.	3	3	11	4	10	2	3		11t	8	3
Mahomes, K.C.	1	1t	8	2	7		4		13t	10	4
Carr, L.V.	5	4	4	3	2		12		8t	5	5
Wentz, Ind.	9	11	14	10	11		5		2	1	6
Bridgewater, Den.	11	10	5	9	8	7t	7		3t	3	7
*M. Jones, N.E.	10	8	2	7	6	7t	8		8t	9	8
Tagovailoa, Mia.	15t	14	1	14	9	11t	6		6	11	9
Roethlisberger, Pit.	6	5	10	6	13	6	10		3t	2	10
Mayfield, Cle.	13	13	13	13	3	13	11		3t	6	11
L. Jackson, Bal.	12	12	12	12	4	10	9		13t	16	12
Tannehill, Ten.	7	6t	7	8	12	11t	14		15t	14	13
*Mills, Hou.	15t	15	9	15	14	14	13		7	13	14
Brissett, Mia.	17	17	15	17	17	17t	15		1	4	15
*Lawrence, Jac.	4	9	16	11	16	15	17		15t	12	16
*Z. Wilson, NY-J	14	16	17	16	15	16	16		10	17	17
AFC / FOURTH-OUARTER PASS	TNG I	EADER	2S								
AFC / FOURTH-QUARTER PASS				mp% Y	ards	YPA	TD	TD%	Int.	Int.%	Rating
Rank Player, Team	At	t Com	np Cor	mp% Y 5.7		YPA 8.01		TD%			Rating
Rank Player, Team 1) Mahomes, K.C.	At 10	t Com 8 7	np Cor 71 6!	5.7	865	8.01		TD% 10.2 6.7	Int 2 0	1.9	116.5
Rank Player, Team 1) Mahomes, K.C. 2) Allen, Buf.	At 10 11	t Com 8 7 9 8	np Cor 71 6! 34 7!	5.7 0.6	865 886	8.01 7.45	11 8	10.2	2	1.9 0.0	116.5 114.3
Rank Player, Team 1) Mahomes, K.C. 2) Allen, Buf. 3) Roethlisberger, Pit.	At 10 11	t Com 8 7 9 8 0 11	np Cor 71 6! 84 70	5.7 0.6	865	8.01	11 8	10.2	2	1.9 0.0 0.6	116.5
Rank Player, Team 1) Mahomes, K.C. 2) Allen, Buf. 3) Roethlisberger, Pit.	At 10 11 16	t Com 8 7 9 8 0 11 5 5	np Cor 71 6! 84 70 11 6!	5.7 0.6 9.4	865 886 1233	8.01 7.45 7.71	11 8 10	10.2 6.7 6.3	2 0 1	1.9 0.0 0.6	116.5 114.3 110.2
Rank Player, Team 1) Mahomes, K.C. 2) Allen, Buf. 3) Roethlisberger, Pit. 4) Tagovailoa, Mia.	At 10 11 16 7	t Com 8 7 9 8 0 11 5 5	np Cor 71 6! 34 70 11 6! 55 7:	5.7 0.6 9.4 3.3	865 886 1233 624	8.01 7.45 7.71 8.32	11 8 10 7	10.2 6.7 6.3 9.3	2 0 1 4	1.9 0.0 0.6 5.3	116.5 114.3 110.2 106.7 99.7
Rank Player, Team 1) Mahomes, K.C. 2) Allen, Buf. 3) Roethlisberger, Pit. 4) Tagovailoa, Mia. 5) *M. Jones, N.E.	At 10 11 16 7	t Com 8 7 9 8 0 11 5 5 1 6	np Cor 71 6! 84 70 11 6! 55 7: 55 64	5.7 0.6 9.4 3.3 4.4 8.9	865 886 1233 624 706	8.01 7.45 7.71 8.32 6.99	11 8 10 7 7 8	10.2 6.7 6.3 9.3 6.9	2 0 1 4 2	1.9 0.0 0.6 5.3 2.0	116.5 114.3 110.2 106.7 99.7 99.4
Rank Player, Team 1) Mahomes, K.C. 2) Allen, Buf. 3) Roethlisberger, Pit. 4) Tagovailoa, Mia. 5) *M. Jones, N.E. 6) Bridgewater, Den.	At 10 11 16 7 10	t Com 8 7 9 8 0 11 5 5 1 6 2 8 7 9	71 69 71 69 84 70 11 69 55 73 55 66 84 68	5.7 0.6 9.4 3.3 4.4 8.9 2.6	865 886 1233 624 706 928	8.01 7.45 7.71 8.32 6.99 7.61	11 8 10 7 7 8	10.2 6.7 6.3 9.3 6.9 6.6	2 0 1 4 2 4	1.9 0.0 0.6 5.3 2.0 3.3	116.5 114.3 110.2 106.7 99.7 99.4 96.5
Rank Player, Team 1) Mahomes, K.C. 2) Allen, Buf. 3) Roethlisberger, Pit. 4) Tagovailoa, Mia. 5) *M. Jones, N.E. 6) Bridgewater, Den. 7) Herbert, LA-C	At 10 11 16 7 10 12	t Com 8 7 9 8 0 11 5 5 1 6 2 8 7 9	71 69 71 69 84 70 11 69 55 73 65 64 84 68 92 63	5.7 0.6 9.4 3.3 4.4 8.9 2.6	865 886 1233 624 706 928 1192	8.01 7.45 7.71 8.32 6.99 7.61 8.11	11 8 10 7 7 8 10	10.2 6.7 6.3 9.3 6.9 6.6 6.8	2 0 1 4 2 4 5	1.9 0.0 0.6 5.3 2.0 3.3 3.4	116.5 114.3 110.2 106.7 99.7 99.4 96.5 94.3
Rank Player, Team 1) Mahomes, K.C. 2) Allen, Buf. 3) Roethlisberger, Pit. 4) Tagovailoa, Mia. 5) *M. Jones, N.E. 6) Bridgewater, Den. 7) Herbert, LA-C 8) Carr, L.V.	At 10 11 16 7 10 12 14	t Com 8 7 9 8 0 11 5 5 1 6 2 8 7 9 3 9	71 6934 701 695 775 695 693 693 693 593 593	5.7 0.6 9.4 3.3 4.4 8.9 2.6 9.9	865 886 1233 624 706 928 1192 1142	8.01 7.45 7.71 8.32 6.99 7.61 8.11 8.59	11 8 10 7 7 8 10 3	10.2 6.7 6.3 9.3 6.9 6.6 6.8 2.3	2 0 1 4 2 4 5 3	1.9 0.0 0.6 5.3 2.0 3.3 3.4 2.3 0.0 6.1	116.5 114.3 110.2 106.7 99.7 99.4 96.5 94.3 93.2 89.2
Rank Player, Team 1) Mahomes, K.C. 2) Allen, Buf. 3) Roethlisberger, Pit. 4) Tagovailoa, Mia. 5) *M. Jones, N.E. 6) Bridgewater, Den. 7) Herbert, LA-C 8) Carr, L.V. 9) White, NY-J	At 10 11 16 7 10 12 14 13	t Com 8 7 9 8 0 11 5 5 1 6 2 8 7 9 3 9 9 2	mp Con 71 69 84 70 11 69 55 77 55 66 84 68 92 63 93 69 93 69 93 69	5.7 0.6 9.4 3.3 4.4 8.9 2.6 9.9	865 886 1233 624 706 928 1192 1142 233	8.01 7.45 7.71 8.32 6.99 7.61 8.11 8.59 5.97	11 8 10 7 7 8 10 3 2	10.2 6.7 6.3 9.3 6.9 6.6 6.8 2.3 5.1	2 0 1 4 2 4 5 3 0	1.9 0.0 0.6 5.3 2.0 3.3 3.4 2.3 0.0	116.5 114.3 110.2 106.7 99.7 99.4 96.5 94.3 93.2 89.2
Rank Player, Team 1) Mahomes, K.C. 2) Allen, Buf. 3) Roethlisberger, Pit. 4) Tagovailoa, Mia. 5) *M. Jones, N.E. 6) Bridgewater, Den. 7) Herbert, LA-C 8) Carr, L.V. 9) White, NY-J 10) Burrow, Cin.	At 10 11 16 7 10 12 14 13 3	t Com 8 7 9 8 0 11 5 5 1 6 2 8 7 9 3 9 9 2 9 6 0 3	mp Con 71 694 70 11 695 73 55 6684 68 92 63 93 693 693 552 633 66	5.7 0.6 9.4 3.3 4.4 8.9 2.6 9.9	865 886 1233 624 706 928 1192 1142 233 790	8.01 7.45 7.71 8.32 6.99 7.61 8.11 8.59 5.97 7.98	11 8 10 7 7 8 10 3 2 8 2	10.2 6.7 6.3 9.3 6.9 6.6 6.8 2.3 5.1 8.1	2 0 1 4 2 4 5 3 0 6	1.9 0.0 0.6 5.3 2.0 3.3 3.4 2.3 0.0 6.1	116.5 114.3 110.2 106.7 99.7 99.4 96.5 94.3 93.2 89.2 87.9
Rank Player, Team 1) Mahomes, K.C. 2) Allen, Buf. 3) Roethlisberger, Pit. 4) Tagovailoa, Mia. 5) *M. Jones, N.E. 6) Bridgewater, Den. 7) Herbert, LA-C 8) Carr, L.V. 9) White, NY-J 10) Burrow, Cin. 11) Brissett, Mia. 12) L. Jackson, Bal. 13) Huntley, Bal.	At 10 11 16 7 10 12 14 13 3 9	t Com 8 7 9 8 0 11 5 5 1 6 2 8 7 9 3 9 9 2 9 6 0 3	mp Con 71 6571 6584 70 655 7355 6684 6892 623 552 633 6052 652 652 652 652 652 652 652 652 652 6	5.7 0.6 9.4 3.3 4.4 8.9 2.6 9.9 9.0 2.6 6.0	865 886 1233 624 706 928 1192 1142 233 790 310 724 346	8.01 7.45 7.71 8.32 6.99 7.61 8.11 8.59 5.97 7.98 6.20	11 8 10 7 7 8 10 3 2 8 2	10.2 6.7 6.3 9.3 6.9 6.6 6.8 2.3 5.1 8.1 4.0 5.0 1.8	2 0 1 4 2 4 5 3 0 6	1.9 0.0 0.6 5.3 2.0 3.3 3.4 2.3 0.0 6.1 2.0	116.5 114.3 110.2 106.7 99.7 99.4 96.5 94.3 93.2 89.2 87.9 83.9
Rank Player, Team 1) Mahomes, K.C. 2) Allen, Buf. 3) Roethlisberger, Pit. 4) Tagovailoa, Mia. 5) *M. Jones, N.E. 6) Bridgewater, Den. 7) Herbert, LA-C 8) Carr, L.V. 9) White, NY-J 10) Burrow, Cin. 11) Brissett, Mia. 12) L. Jackson, Bal. 13) Huntley, Bal. 14) Wentz, Ind.	At 10 11 16 7 10 12 14 13 3 9 5	t Com 8 7 9 8 0 11 5 5 1 6 2 8 7 9 3 9 9 6 0 3 0 6	TO CONTROL OF THE PROPERTY OF	5.7 0.6 9.4 3.3 4.4 8.9 2.6 9.9 9.0 2.6 6.0 2.0 7.9	865 886 1233 624 706 928 1192 1142 233 790 310 724 346 761	8.01 7.45 7.71 8.32 6.99 7.61 8.11 8.59 5.97 7.98 6.20 7.24 6.18 7.61	11 8 10 7 7 8 10 3 2 8 2 5 1	10.2 6.7 6.3 9.3 6.9 6.6 6.8 2.3 5.1 4.0 5.0 1.8 3.0	2 0 1 4 2 4 5 3 0 6 1 4 1 3	1.9 0.0 0.6 5.3 2.0 3.3 3.4 2.3 0.0 6.1 2.0 4.0 1.8 3.0	116.5 114.3 110.2 106.7 99.7 99.4 96.5 94.3 93.2 89.2 87.9 83.9 82.9 81.3
Rank Player, Team 1) Mahomes, K.C. 2) Allen, Buf. 3) Roethlisberger, Pit. 4) Tagovailoa, Mia. 5) *M. Jones, N.E. 6) Bridgewater, Den. 7) Herbert, LA-C 8) Carr, L.V. 9) White, NY-J 10) Burrow, Cin. 11) Brissett, Mia. 12) L. Jackson, Bal. 13) Huntley, Bal. 14) Wentz, Ind. 15) *Mills, Hou.	At 10 11 16 7 10 12 14 13 3 9 5 10 5	t Com 8	TOTAL CONTROL OF THE PROPERTY	5.7 0.6 9.4 3.3 4.4 8.9 2.6 9.9 9.0 2.0 7.9 0.0 2.5	865 886 1233 624 706 928 1192 1142 233 790 310 724 346 761 761	8.01 7.45 7.71 8.32 6.99 7.61 8.11 8.59 5.97 7.98 6.20 7.24 6.18	11 8 10 7 7 8 10 3 2 8 2 5 1 3 4	10.2 6.7 6.3 9.3 6.9 6.6 6.8 2.3 5.1 4.0 5.0 1.8 3.0 3.3	2 0 1 4 2 4 5 3 0 6 1 4 1 3 4	1.9 0.0 0.6 5.3 2.0 3.3 3.4 2.3 0.0 6.1 2.0 4.0 1.8 3.0 3.3	116.5 114.3 110.2 106.7 99.7 99.4 96.5 94.3 93.2 89.2 87.9 83.9 82.9 81.3 77.8
Rank Player, Team 1) Mahomes, K.C. 2) Allen, Buf. 3) Roethlisberger, Pit. 4) Tagovailoa, Mia. 5) *M. Jones, N.E. 6) Bridgewater, Den. 7) Herbert, LA-C 8) Carr, L.V. 9) White, NY-J 10) Burrow, Cin. 11) Brissett, Mia. 12) L. Jackson, Bal. 13) Huntley, Bal. 14) Wentz, Ind. 15) *Mills, Hou. 16) *Z. Wilson, NY-J	At 10 11 16 7 10 12 14 13 3 9 5 10 5	t Com 8	TOTAL CONTROL OF THE PROPERTY	5.7 0.6 9.4 3.3 4.4 8.9 2.6 9.9 9.0 2.0 7.9 0.0 2.5 5.6	865 886 1233 624 706 928 1192 1142 233 790 310 724 346 761 761 807	8.01 7.45 7.71 8.32 6.99 7.61 8.11 8.59 5.97 7.98 6.20 7.24 6.18 7.61	11 8 10 7 7 8 10 3 2 8 2 5 1	10.2 6.7 6.3 9.3 6.9 6.6 6.8 2.3 5.1 4.0 5.0 1.8 3.0	2 0 1 4 2 4 5 3 0 6 1 4 1 3	1.9 0.0 0.6 5.3 2.0 3.3 3.4 2.3 0.0 6.1 2.0 4.0 1.8 3.0	116.5 114.3 110.2 106.7 99.7 99.4 96.5 94.3 93.2 89.2 87.9 83.9 82.9 81.3 77.8 75.0
Rank Player, Team 1) Mahomes, K.C. 2) Allen, Buf. 3) Roethlisberger, Pit. 4) Tagovailoa, Mia. 5) *M. Jones, N.E. 6) Bridgewater, Den. 7) Herbert, LA-C 8) Carr, L.V. 9) White, NY-J 10) Burrow, Cin. 11) Brissett, Mia. 12) L. Jackson, Bal. 13) Huntley, Bal. 14) Wentz, Ind. 15) *Mills, Hou.	At 10 11 16 7 10 12 14 13 3 9 5 10 5	t Com 8	TOTAL CONTROL OF THE PROPERTY	5.7 0.6 9.4 3.3 4.4 8.9 9.0 2.6 9.0 2.0 9.0 6.0 2.5 6.7	865 886 1233 624 706 928 1192 1142 233 790 310 724 346 761 761	8.01 7.45 7.71 8.32 6.99 7.61 8.11 8.59 5.97 7.98 6.20 7.24 6.18 7.61 6.34	11 8 10 7 7 8 10 3 2 8 2 5 1 3 4	10.2 6.7 6.3 9.3 6.9 6.6 6.8 2.3 5.1 4.0 5.0 1.8 3.0 3.3	2 0 1 4 2 4 5 3 0 6 1 4 1 3 4	1.9 0.0 0.6 5.3 2.0 3.3 3.4 2.3 0.0 6.1 2.0 4.0 1.8 3.0 3.3	116.5 114.3 110.2 106.7 99.7 99.4 96.5 94.3 93.2 89.2 87.9 83.9 81.3 77.8 75.0 72.6
Rank Player, Team 1) Mahomes, K.C. 2) Allen, Buf. 3) Roethlisberger, Pit. 4) Tagovailoa, Mia. 5) *M. Jones, N.E. 6) Bridgewater, Den. 7) Herbert, LA-C 8) Carr, L.V. 9) White, NY-J 10) Burrow, Cin. 11) Brissett, Mia. 12) L. Jackson, Bal. 13) Huntley, Bal. 14) Wentz, Ind. 15) *Mills, Hou. 16) *Z. Wilson, NY-J 17) Tannehill, Ten. 18) Mayfield, Cle.	At 10 11 16 7 10 12 14 13 3 9 5 10 5 10 12 11 11	t Com 8	71 6534 764 655 774 6640 554 6650 555 6650 6655 5574 6640 555 774 6640 555 774 6640 555 774 6650 575 6650 555 555 5574 6640 555 555 5574 6640 555 555 5574 6640 555 555 5574 6640 555 555 5574 6640 555 555 555 5574 6640 555 555 5574 6640 555 555 5574 6640 555 555 5574 6640 555 555 555 5574 6640 555 555 555 555 555 5574 6640 555 555 555 555 555 555 555 555 555 5	5.7 0.6 9.4 3.3 4.4 8.9 2.6 9.9 9.0 2.6 6.0 2.5 6.7 2.6	865 886 1233 624 706 928 1192 1142 233 790 310 724 346 761 761 807 738	8.01 7.45 7.71 8.32 6.99 7.61 8.11 8.59 5.97 7.98 6.20 7.24 6.18 7.61 6.34 6.90 6.65	11 8 10 7 7 8 10 3 2 8 2 5 1 3 4 3 2	10.2 6.7 6.3 9.3 6.9 6.6 6.8 2.3 5.1 4.0 5.0 1.8 3.0 3.3 2.6 1.8	2 0 1 4 2 4 5 3 0 6 1 4 1 3 4 3 5	1.9 0.0 0.6 5.3 2.0 3.3 3.4 2.3 0.0 6.1 2.0 4.0 1.8 3.0 3.3 2.6 4.5	116.5 114.3 110.2 106.7 99.7 99.4 96.5 94.3 93.2 89.2 87.9 83.9 82.9 81.3 77.8 75.0 72.6
Rank Player, Team 1) Mahomes, K.C. 2) Allen, Buf. 3) Roethlisberger, Pit. 4) Tagovailoa, Mia. 5) *M. Jones, N.E. 6) Bridgewater, Den. 7) Herbert, LA-C 8) Carr, L.V. 9) White, NY-J 10) Burrow, Cin. 11) Brissett, Mia. 12) L. Jackson, Bal. 13) Huntley, Bal. 14) Wentz, Ind. 15) *Mills, Hou. 16) *Z. Wilson, NY-J 17) Tannehill, Ten.	At 10 11 16 7 10 12 14 13 3 9 5 10 5 10 12 11	t Com 8	71 6534 764 655 774 6640 554 6650 555 6650 6655 5574 6640 555 774 6640 555 774 6640 555 774 6650 575 6650 555 555 5574 6640 555 555 5574 6640 555 555 5574 6640 555 555 5574 6640 555 555 5574 6640 555 555 555 5574 6640 555 555 5574 6640 555 555 5574 6640 555 555 5574 6640 555 555 555 5574 6640 555 555 555 555 555 5574 6640 555 555 555 555 555 555 555 555 555 5	5.7 0.6 9.4 3.3 4.4 8.9 9.0 2.6 9.0 2.0 9.0 6.0 2.5 6.7	865 886 1233 624 706 928 1192 1142 233 790 310 724 346 761 761 807 738	8.01 7.45 7.71 8.32 6.99 7.61 8.11 8.59 5.97 7.98 6.20 7.24 6.18 7.61 6.34 6.90 6.65	11 8 10 7 7 8 10 3 2 8 2 5 1 3 4 3 2	10.2 6.7 6.3 9.3 6.9 6.6 6.8 2.3 5.1 4.0 5.0 1.8 3.0 3.3 2.6 1.8	2 0 1 4 2 4 5 3 0 6 1 4 1 3 4 3 5	1.9 0.0 0.6 5.3 2.0 3.3 3.4 2.3 0.0 6.1 2.0 4.0 1.8 3.0 3.3 2.6 4.5	116.5 114.3 110.2 106.7 99.7 99.4 96.5 94.3 93.2 89.2 87.9 83.9 82.9 81.3 77.8 75.0 72.6
Rank Player, Team 1) Mahomes, K.C. 2) Allen, Buf. 3) Roethlisberger, Pit. 4) Tagovailoa, Mia. 5) *M. Jones, N.E. 6) Bridgewater, Den. 7) Herbert, LA-C 8) Carr, L.V. 9) White, NY-J 10) Burrow, Cin. 11) Brissett, Mia. 12) L. Jackson, Bal. 13) Huntley, Bal. 14) Wentz, Ind. 15) *Mills, Hou. 16) *Z. Wilson, NY-J 17) Tannehill, Ten. 18) Mayfield, Cle. 19) *Lawrence, Jac. AFC / THIRD-DOWN PASSING	At 10 11 16 7 10 12 14 13 3 9 5 10 5 10 12 11 11 7 7	t Com 8	mp Cot 71	5.7 0.6 9.4 3.3 4.4 8.9 2.6 9.9 9.0 2.6 6.0 7.9 0.0 2.5 6.7 2.6 5.4	865 886 1233 624 706 928 1192 1142 233 790 310 724 346 761 761 807 738 471 963	8.01 7.45 7.71 8.32 6.99 7.61 8.11 8.59 5.97 7.98 6.20 7.24 6.18 7.61 6.34 6.90 6.65	11 8 10 7 7 8 10 3 2 8 2 5 1 3 4 3 2	10.2 6.7 6.3 9.3 6.9 6.6 6.8 2.3 5.1 4.0 5.0 1.8 3.0 3.3 2.6 1.1	2 0 1 4 2 4 5 3 0 6 1 4 1 3 4 3 5	1.9 0.0 0.6 5.3 2.0 3.3 3.4 2.3 0.0 6.1 2.0 4.0 1.8 3.0 3.3 2.6 4.5	116.5 114.3 110.2 106.7 99.7 99.4 96.5 94.3 93.2 89.2 87.9 83.9 82.9 81.3 77.8 75.0 72.6 69.6 63.1
Rank Player, Team 1) Mahomes, K.C. 2) Allen, Buf. 3) Roethlisberger, Pit. 4) Tagovailoa, Mia. 5) *M. Jones, N.E. 6) Bridgewater, Den. 7) Herbert, LA-C 8) Carr, L.V. 9) White, NY-J 10) Burrow, Cin. 11) Brissett, Mia. 12) L. Jackson, Bal. 13) Huntley, Bal. 14) Wentz, Ind. 15) *Mills, Hou. 16) *Z. Wilson, NY-J 17) Tannehill, Ten. 18) Mayfield, Cle. 19) *Lawrence, Jac. AFC / THIRD-DOWN PASSING Rank Player, Team	At 10 11 16 7 10 12 14 13 3 9 5 10 5 10 12 11 11 7 17 LEADE	t Com 8	71 697 697 697 697 697 697 697 697 697 697	5.7 0.6 9.4 3.3 4.4 8.9 2.6 9.9 0.0 2.5 6.0 2.5 6.7 2.6 5.4	865 886 1233 624 706 928 1192 1142 233 790 310 724 346 761 761 807 738 471 963	8.01 7.45 7.71 8.32 6.99 7.61 8.11 8.59 5.97 7.98 6.20 7.24 6.18 7.61 6.34 6.90 6.65	11 8 10 7 7 8 10 3 2 8 2 5 1 3 4 3 2 2 5 1 7	10.2 6.7 6.3 9.3 6.9 6.6 6.8 2.3 5.1 8.1 4.0 5.0 1.8 3.0 3.3 2.6 1.1	2 0 1 4 2 4 5 3 0 6 1 4 1 3 4 3 5 5 5 1	1.9 0.0 0.6 5.3 2.0 3.3 3.4 2.3 0.0 6.1 2.0 4.0 1.8 3.0 3.3 2.6 4.5	116.5 114.3 110.2 106.7 99.7 99.4 96.5 94.3 93.2 89.2 87.9 83.9 82.9 81.3 77.8 75.0 72.6 69.6 63.1 Rating
Rank Player, Team 1) Mahomes, K.C. 2) Allen, Buf. 3) Roethlisberger, Pit. 4) Tagovailoa, Mia. 5) *M. Jones, N.E. 6) Bridgewater, Den. 7) Herbert, LA-C 8) Carr, L.V. 9) White, NY-J 10) Burrow, Cin. 11) Brissett, Mia. 12) L. Jackson, Bal. 13) Huntley, Bal. 14) Wentz, Ind. 15) *Mills, Hou. 16) *Z. Wilson, NY-J 17) Tannehill, Ten. 18) Mayfield, Cle. 19) *Lawrence, Jac. AFC / THIRD-DOWN PASSING Rank Player, Team 1) Herbert, LA-C	At 10 11 16 7 10 12 14 13 3 9 5 10 5 10 12 11 11 11 17 LEADE	t Com 8	71 6:34 70 11 6:55 7:55 6:46 22 6:33 6:23 6:33 6:46 33 6:52 6:55 6:55 5:55 6:55 5:55 6:55 5:55 6:55 5:55 5:55 5:55 6:55 5:55 5:55 6:55 5:55 6	5.7 0.6 9.4 3.3 4.4 8.9 2.6 9.0 2.6 6.0 2.0 7.9 0.0 2.5 6.7 2.6 6.7 2.6 4.0 4.0 4.0 4.0 4.0 4.0 4.0 4.0	865 886 1233 624 706 928 1192 1142 233 790 310 724 346 761 761 807 738 471 963	8.01 7.45 7.71 8.32 6.99 7.61 8.11 8.59 5.97 7.98 6.20 7.24 6.18 7.61 6.34 6.65 6.20 5.50	11 8 10 7 7 8 10 3 2 8 2 5 1 3 4 3 2 2 5 1 7	10.2 6.7 6.3 9.3 6.9 6.6 6.8 2.3 5.1 4.0 5.0 1.8 3.0 3.3 2.6 1.1 TD% 8.8	2 0 1 4 2 4 5 3 0 6 1 4 1 3 4 3 5 5 5 1	1.9 0.0 0.6 5.3 2.0 3.3 3.4 2.3 0.0 6.1 2.0 4.0 1.8 3.0 3.3 2.6 4.5	116.5 114.3 110.2 106.7 99.7 99.4 96.5 94.3 93.2 89.2 87.9 83.9 82.9 81.3 77.8 75.0 72.6 69.6 63.1 Rating 107.0
Rank Player, Team 1) Mahomes, K.C. 2) Allen, Buf. 3) Roethlisberger, Pit. 4) Tagovailoa, Mia. 5) *M. Jones, N.E. 6) Bridgewater, Den. 7) Herbert, LA-C 8) Carr, L.V. 9) White, NY-J 10) Burrow, Cin. 11) Brissett, Mia. 12) L. Jackson, Bal. 13) Huntley, Bal. 14) Wentz, Ind. 15) *Mills, Hou. 16) *Z. Wilson, NY-J 17) Tannehill, Ten. 18) Mayfield, Cle. 19) *Lawrence, Jac. AFC / THIRD-DOWN PASSING Rank Player, Team 1) Herbert, LA-C 2) Burrow, Cin.	At 10 11 16 7 10 12 14 13 3 9 5 10 5 10 12 11 11 7 17 LEADE At 13	t Com 8	np Cor., 71 6:34 7:4 6:55 7:55 6:38 6:38 6:38 6:46 6:55 5:55 6:55 6:55 6:55 6:55 6:55	5.7 0.6 9.4 3.3 4.4 8.9 2.6 9.9 9.0 2.0 7.9 0.0 2.5 6.7 2.6 6.7 2.6 4.0 3.3 4.4 8.9 9.9 9.0 9.0 9.0 9.0 9.0 9.0 9	865 886 1233 624 706 928 1192 1142 233 790 310 724 346 761 761 807 738 471 963	8.01 7.45 7.71 8.32 6.99 7.61 8.11 8.59 5.97 7.98 6.20 7.24 6.18 7.61 6.34 6.34 6.65 6.20 5.50 YPA 8.27 9.18	11 8 10 7 7 8 10 3 2 8 2 5 1 3 4 3 2 2 TD 12 7	10.2 6.7 6.3 9.3 6.9 6.6 6.8 2.3 5.1 4.0 5.0 1.8 3.0 3.3 2.6 1.1 TD% 8.8 6.0	2 0 1 4 2 4 5 3 0 6 1 4 1 3 4 3 5 5 5 1 4 5 5 5 5 1 1 1 1 1 1 1 1 1 1 1 1	1.9 0.0 0.6 5.3 2.0 3.3 3.4 2.3 0.0 6.1 2.0 4.0 1.8 3.0 3.3 2.6 2.9 Int% 2.9 4.3	116.5 114.3 110.2 106.7 99.7 99.4 96.5 94.3 93.2 87.9 83.9 82.9 81.3 77.8 75.0 72.6 63.1 Rating 107.0 103.6
Rank Player, Team 1) Mahomes, K.C. 2) Allen, Buf. 3) Roethlisberger, Pit. 4) Tagovailoa, Mia. 5) *M. Jones, N.E. 6) Bridgewater, Den. 7) Herbert, LA-C 8) Carr, L.V. 9) White, NY-J 10) Burrow, Cin. 11) Brissett, Mia. 12) L. Jackson, Bal. 13) Huntley, Bal. 14) Wentz, Ind. 15) *Mills, Hou. 16) *Z. Wilson, NY-J 17) Tannehill, Ten. 18) Mayfield, Cle. 19) *Lawrence, Jac. AFC / THIRD-DOWN PASSING Rank Player, Team 1) Herbert, LA-C 2) Burrow, Cin. 3) Wentz, Ind.	At 10 11 16 7 10 12 14 13 3 9 5 10 5 10 12 11 11 7 17 LEADE At 13 11	t Com 8 9 8 9 8 9 9 11 5 5 5 1 6 6 6 8 8 1 6 6 8 1	np Cor 71 6:34 70 11 6:55 7:55 6:34 6:32 6:33 6:33 6:33 6:33 6:35 6:35 6:35 6:35	5.7 0.6 9.4 3.3 4.4 8.9 2.6 9.9 9.0 2.0 7.9 0.0 2.5 6.7 2.6 6.7 2.6 4.0 3.3 4.0 4.0 4.0 4.0 4.0 4.0 4.0 4.0	865 886 1233 624 706 928 1192 1142 233 790 310 724 346 761 761 807 738 471 963 ards 1125 1065 823	8.01 7.45 7.71 8.32 6.99 7.61 8.11 8.59 5.97 7.98 6.20 7.24 6.18 7.61 6.34 6.90 6.65 6.20 5.50 YPA 8.27 9.18 7.41	11 8 10 7 7 8 10 3 2 8 2 5 1 3 4 3 2 2 7 7	10.2 6.7 6.3 9.3 6.9 6.6 6.8 2.3 5.1 4.0 5.0 1.8 3.0 3.3 2.6 1.1 TD% 8.8 6.0 6.3	2 0 1 4 2 4 5 3 0 6 1 4 1 3 4 3 5 5 5 1	1.9 0.0 0.6 5.3 2.0 3.3 3.4 2.3 0.0 6.1 2.0 4.0 3.3 2.6 4.5 2.9 Int% 2.9 4.3 0.9	116.5 114.3 110.2 106.7 99.7 99.4 96.5 94.3 93.2 89.2 87.9 83.9 81.3 77.8 75.0 72.6 69.6 63.1 Rating 107.0 103.6 98.3
Rank Player, Team 1) Mahomes, K.C. 2) Allen, Buf. 3) Roethlisberger, Pit. 4) Tagovailoa, Mia. 5) *M. Jones, N.E. 6) Bridgewater, Den. 7) Herbert, LA-C 8) Carr, L.V. 9) White, NY-J 10) Burrow, Cin. 11) Brissett, Mia. 12) L. Jackson, Bal. 13) Huntley, Bal. 14) Wentz, Ind. 15) *Mills, Hou. 16) *Z. Wilson, NY-J 17) Tannehill, Ten. 18) Mayfield, Cle. 19) *Lawrence, Jac. AFC / THIRD-DOWN PASSING Rank Player, Team 1) Herbert, LA-C 2) Burrow, Cin. 3) Wentz, Ind. 4) Bridgewater, Den.	At 10 11 16 7 10 12 14 13 3 9 5 10 5 10 12 11 11 7 17 LEADE At 13 11 11	t Com 8	771 65771 6584 776 655 774 6687 6687 6687 6687 6687 6687 6687	5.7 0.6 9.4 3.3 4.4 8.9 9.0 2.6 9.0 2.6 6.7 2.6 6.7 2.6 5.4 mp% Y 4.0 3.3 7.7 6.1	865 886 1233 624 706 928 1192 1142 233 790 310 724 346 761 761 807 738 471 963 ards 1125 1065 823 802	8.01 7.45 7.71 8.32 6.99 7.61 8.11 8.59 5.97 7.98 6.20 7.24 6.18 7.61 6.34 6.90 6.65 6.20 5.50 YPA 8.27 9.18 7.41 6.63	11 8 10 7 7 8 10 3 2 8 2 5 1 3 4 3 2 2 7 7 7 6	10.2 6.7 6.3 9.3 6.9 6.6 6.8 2.3 5.1 4.0 5.0 1.8 3.0 3.3 2.6 1.1 TD% 8.8 6.0 6.3 5.0	2 0 1 4 2 4 5 3 0 6 1 4 1 3 4 3 5 5 5 5 5 1 1 2 5 5 5 1 1 1 2 5 1 1 1 1	1.9 0.0 0.6 5.3 2.0 3.3 3.4 2.3 0.0 4.0 1.8 3.0 3.3 2.6 4.5 2.9 Int% 2.9 4.3 0.9 1.7	116.5 114.3 110.2 106.7 99.7 99.4 96.5 94.3 93.2 89.2 87.9 81.3 77.8 75.0 72.6 69.6 63.1 Rating 107.0 103.6 98.3 94.4
Rank Player, Team 1) Mahomes, K.C. 2) Allen, Buf. 3) Roethlisberger, Pit. 4) Tagovailoa, Mia. 5) *M. Jones, N.E. 6) Bridgewater, Den. 7) Herbert, LA-C 8) Carr, L.V. 9) White, NY-J 10) Burrow, Cin. 11) Brissett, Mia. 12) L. Jackson, Bal. 13) Huntley, Bal. 14) Wentz, Ind. 15) *Mills, Hou. 16) *Z. Wilson, NY-J 17) Tannehill, Ten. 18) Mayfield, Cle. 19) *Lawrence, Jac. AFC / THIRD-DOWN PASSING Rank Player, Team 1) Herbert, LA-C 2) Burrow, Cin. 3) Wentz, Ind. 4) Bridgewater, Den. 5) Allen, Buf.	At 10 11 16 7 10 12 14 13 3 9 5 10 5 10 12 11 11 7 17 LEADE At 13 11 11 12 12	t Com 8 9 8 8 9 8 9 9 6 9 9 9 9 9 9 9 9 9 9 9	TOTAL CONTROL OF THE PROPERTY	5.7 0.6 9.4 3.3 4.4 8.9 2.6 9.0 2.6 6.7 2.6 6.7 2.6 5.4 mp% Y 4.5	865 886 1233 624 706 928 1192 1142 233 790 310 724 346 761 807 738 471 963 ards 1125 1065 823 802 815	8.01 7.45 7.71 8.32 6.99 7.61 8.11 8.59 5.97 7.98 6.20 7.24 6.18 7.61 6.34 6.90 6.65 6.20 5.50 YPA 8.27 9.18 7.41 6.63 6.63	11 8 10 7 7 8 10 3 2 8 2 5 1 3 4 3 2 2 7 7 7 6 12	10.2 6.7 6.3 9.3 6.9 6.6 6.8 2.3 5.1 4.0 5.0 1.8 3.0 3.3 2.6 1.1 TD% 8.8 6.0 6.3 5.0 9.8	2 0 1 4 2 4 5 3 0 6 1 4 1 3 4 3 5 5 5 5 1 1 4 2 5 5 5 1 1 1 1 1 1 1 1 1 1 1 1 1 1 1 1	1.9 0.0 0.6 5.3 2.0 3.3 3.4 2.3 0.0 6.1 2.0 4.0 1.8 3.0 3.3 2.6 4.5 2.9 Int% 2.9 4.3 0.9 1.7 3.3	116.5 114.3 110.2 106.7 99.7 99.4 96.5 94.3 93.2 89.2 87.9 83.9 81.3 77.8 75.0 72.6 69.6 63.1 Rating 107.0 103.6 98.3 94.4 94.1
Rank Player, Team 1) Mahomes, K.C. 2) Allen, Buf. 3) Roethlisberger, Pit. 4) Tagovailoa, Mia. 5) *M. Jones, N.E. 6) Bridgewater, Den. 7) Herbert, LA-C 8) Carr, L.V. 9) White, NY-J 10) Burrow, Cin. 11) Brissett, Mia. 12) L. Jackson, Bal. 13) Huntley, Bal. 14) Wentz, Ind. 15) *Mills, Hou. 16) *Z. Wilson, NY-J 17) Tannehill, Ten. 18) Mayfield, Cle. 19) *Lawrence, Jac. AFC / THIRD-DOWN PASSING Rank Player, Team 1) Herbert, LA-C 2) Burrow, Cin. 3) Wentz, Ind. 4) Bridgewater, Den. 5) Allen, Buf. 6) Roethlisberger, Pit.	At 10 11 16 7 10 12 14 13 3 9 5 10 12 11 11 7 17 LEADE At 13 11 12 12 14	t Com 8 9 8 8 9 8 9 8 9 9 8 9 9 8 9 9 9 9 9 9	71 6534 7634 6637 54 6	5.7 0.6 9.4 3.3 4.4 8.9 2.6 9.0 2.6 6.7 2.6 5.4 mp% Y 4.0 3.3 7.7 6.1 4.5 3.4	865 886 1233 624 706 928 1192 1142 233 790 310 724 346 761 761 807 738 471 963 ards 1125 1065 823 802 815 958	8.01 7.45 7.71 8.32 6.99 7.61 8.11 8.59 5.97 7.98 6.20 7.24 6.18 7.61 6.34 6.90 6.65 6.20 5.50 YPA 8.27 9.18 7.41 6.63 6.63 6.75	11 8 10 7 7 8 10 3 2 8 2 5 1 3 4 3 2 2 7 7 6 12 8	10.2 6.7 6.3 9.3 6.9 6.6 6.8 2.3 5.1 8.1 4.0 5.0 1.8 3.3 2.6 1.8 2.6 1.1 TD% 8.8 6.0 6.3 5.0 9.8 5.0	2 0 1 4 2 4 5 3 0 6 1 4 1 3 5 5 5 5 5 1 4 2 5 5 5 1 1 1 2 5 1 1 1 1 1 2 1 1 1 1 1	1.9 0.0 0.6 5.3 2.0 3.3 3.4 2.3 0.0 6.1 2.0 4.0 1.8 3.0 3.3 2.6 4.5 2.9 4.3 0.9 1.7 3.3 2.1	116.5 114.3 110.2 106.7 99.7 99.4 96.5 94.3 93.2 89.2 87.9 83.9 81.3 77.8 75.0 72.6 69.6 63.1 Rating 107.0 103.6 98.3 94.4 94.1 93.0
Rank Player, Team 1) Mahomes, K.C. 2) Allen, Buf. 3) Roethlisberger, Pit. 4) Tagovailoa, Mia. 5) *M. Jones, N.E. 6) Bridgewater, Den. 7) Herbert, LA-C 8) Carr, L.V. 9) White, NY-J 10) Burrow, Cin. 11) Brissett, Mia. 12) L. Jackson, Bal. 13) Huntley, Bal. 14) Wentz, Ind. 15) *Mills, Hou. 16) *Z. Wilson, NY-J 17) Tannehill, Ten. 18) Mayfield, Cle. 19) *Lawrence, Jac. AFC / THIRD-DOWN PASSING Rank Player, Team 1) Herbert, LA-C 2) Burrow, Cin. 3) Wentz, Ind. 4) Bridgewater, Den. 5) Allen, Buf. 6) Roethlisberger, Pit. 7) Mahomes, K.C.	At 10 11 16 7 10 12 14 13 3 9 5 10 12 11 11 7 17 LEADE At 13 11 12 12 14 12 14 12	t Com 8 9 8 8 9 8 9 11 5 5 5 1 6 8 9 9 6 9 9 6 9 9 9 9 9 9 9 9 9 9 9 9	TOTAL CONTROL OF THE PROPERTY	5.7 0.6 9.4 3.3 4.4 8.9 9.0 2.6 9.0 2.5 6.7 2.6 5.4 Mp% Y 4.5 4.5 4.5 4.5 4.5 4.5 4.5 4.5	865 886 1233 624 706 928 1192 1142 233 790 310 724 346 761 761 807 738 471 963 ards 1125 1065 823 802 815 958 1058	8.01 7.45 7.71 8.32 6.99 7.61 8.11 8.59 5.97 7.98 6.20 7.24 6.18 7.61 6.34 6.90 5.50 YPA 8.27 9.18 7.41 6.63 6.63 6.75 8.53	11 8 10 7 7 8 10 3 2 8 2 5 1 3 4 3 2 2 2 7 7 6 12 8 10	10.2 6.7 6.3 9.3 6.9 6.6 6.8 2.3 5.1 8.1 4.0 5.0 1.8 3.3 2.6 1.1 TD% 8.8 6.0 6.3 5.0 9.8 5.6 8.1	2 0 1 4 2 4 5 3 0 6 1 4 1 3 5 5 5 5 1 1 2 4 5 5 1 1 1 1 2 1 2 1 1 1 2 1 1 2 1 2 1 1 2 2 1 2 2 2 4 3 1 2 1 2 2 2 4 3 1 2 2 3 2 3 2 3 2 3 2 3 1 2 2 4 3 3 3 3 3 3 3 3 3 3 3 3 3 3 3 3 3	1.9 0.0 0.6 5.3 2.0 3.3 3.4 2.3 0.0 4.0 1.8 3.0 3.3 2.6 4.5 2.9 Int% 2.9 4.3 0.9 1.7 3.3 2.1 6.5	116.5 114.3 110.2 106.7 99.7 99.4 96.5 94.3 93.2 89.2 87.9 81.3 77.8 75.0 72.6 69.6 63.1 Rating 107.0 103.6 98.3 94.4 94.1 93.0 92.7
Rank Player, Team 1) Mahomes, K.C. 2) Allen, Buf. 3) Roethlisberger, Pit. 4) Tagovailoa, Mia. 5) *M. Jones, N.E. 6) Bridgewater, Den. 7) Herbert, LA-C 8) Carr, L.V. 9) White, NY-J 10) Burrow, Cin. 11) Brissett, Mia. 12) L. Jackson, Bal. 13) Huntley, Bal. 14) Wentz, Ind. 15) *Mills, Hou. 16) *Z. Wilson, NY-J 17) Tannehill, Ten. 18) Mayfield, Cle. 19) *Lawrence, Jac. AFC / THIRD-DOWN PASSING Rank Player, Team 1) Herbert, LA-C 2) Burrow, Cin. 3) Wentz, Ind. 4) Bridgewater, Den. 5) Allen, Buf. 6) Roethlisberger, Pit. 7) Mahomes, K.C. 8) *M. Jones, N.E.	At 10 11 16 7 10 12 14 13 3 9 5 10 12 11 11 17 17 LEADE At 13 11 11 12 12 14 12 11	t Com 8 9 8 8 9 8 9 8 9 9 8 9 9 9 9 9 9 9 9 9	TOTAL CONTROL OF THE PROPERTY	5.7 0.6 9.4 3.3 4.4 8.9 9.0 2.6 9.0 2.5 6.7 2.6 5.4 4.0 3.7 7.1 5.5 6.5 9.5 9.5 9.6 9.7 9.7 9.7 9.7 9.7 9.7 9.7 9.7	865 886 1233 624 706 928 1192 1142 233 790 310 724 346 761 761 807 738 471 963 ards 1125 1065 823 802 815 958 1058 818	8.01 7.45 7.71 8.32 6.99 7.61 8.11 8.59 5.97 7.98 6.20 7.24 6.18 7.61 6.34 6.90 6.65 6.20 5.50 YPA 8.27 9.18 7.41 6.63 6.63 6.75 8.53 7.24	11 8 10 7 7 8 10 3 2 8 2 5 1 3 4 3 2 2 2 7 7 6 12 8 10 12 7 7 7 7 7 7 7 7 7 7 7 7 7 7 7 7 7 7	10.2 6.7 6.3 9.3 6.9 6.6 6.8 2.3 5.1 8.1 4.0 5.0 1.8 3.3 2.6 1.8 2.6 1.1 TD% 8.8 6.3 5.0 6.3 5.0 6.3 5.0 6.3 6.3 6.3 6.3 6.3 6.3 6.3 6.3 6.3 6.3	2 0 1 4 2 4 5 3 0 6 1 4 1 3 5 5 5 5 1 1 2 4 5 5 1 1 2 4 3 5 1 1 2 4 3 1 2 4 3 1 2 4 3 1 2 4 3 3 4 3 4 3 4 3 4 3 4 3 3 4 3 4 3 3 3 4 3 3 3 3 3 3 4 3	1.9 0.0 0.6 5.3 2.0 3.3 3.4 2.3 0.0 4.0 1.8 3.0 4.5 2.6 2.9 Int% 2.9 4.3 0.9 1.7 3.3 2.5 3.5 3.5	116.5 114.3 110.2 106.7 99.7 99.4 96.5 94.3 93.2 89.2 87.9 83.9 82.9 81.3 77.8 75.0 72.6 69.6 63.1 Rating 107.0 103.6 98.3 94.1 93.0 92.7 92.7
Rank Player, Team 1) Mahomes, K.C. 2) Allen, Buf. 3) Roethlisberger, Pit. 4) Tagovailoa, Mia. 5) *M. Jones, N.E. 6) Bridgewater, Den. 7) Herbert, LA-C 8) Carr, L.V. 9) White, NY-J 10) Burrow, Cin. 11) Brissett, Mia. 12) L. Jackson, Bal. 13) Huntley, Bal. 14) Wentz, Ind. 15) *Mills, Hou. 16) *Z. Wilson, NY-J 17) Tannehill, Ten. 18) Mayfield, Cle. 19) *Lawrence, Jac. AFC / THIRD-DOWN PASSING Rank Player, Team 1) Herbert, LA-C 2) Burrow, Cin. 3) Wentz, Ind. 4) Bridgewater, Den. 5) Allen, Buf. 6) Roethlisberger, Pit. 7) Mahomes, K.C. 8) *M. Jones, N.E. 9) Tagovailoa, Mia.	At 10 11 16 7 10 12 14 13 3 9 5 10 12 11 17 17 LEADE At 13 11 12 12 14 12 11 7	t Com 8 9 8 8 9 8 9 8 9 9 8 9 9 9 9 9 9 9 9 9	TOTAL CONTROL OF THE PROPERTY	5.7 0.6 9.4 3.3 4.4 8.9 9.0 2.6 9.0 2.6 5.4 1.5 1.5 1.5	865 886 1233 624 706 928 1192 1142 233 790 310 724 346 761 761 807 738 471 963 ards 1125 1065 823 802 815 958 1058 818 503	8.01 7.45 7.71 8.32 6.99 7.61 8.11 8.59 5.97 7.98 6.20 7.24 6.18 7.61 6.34 6.90 6.65 6.20 5.50 YPA 8.27 9.18 7.41 6.63 6.63 6.75 8.53 7.24 6.45	11 8 10 7 7 8 10 3 2 8 2 5 1 3 4 3 2 2 2 7 7 7 6 12 8 10 12 7 7 7 7 7 7 7 7 7 7 7 7 7 7 7 7 7 7	10.2 6.7 6.3 9.3 6.9 6.6 6.8 2.3 5.1 8.1 4.0 5.0 1.8 3.3 2.6 1.8 2.6 1.1 TD% 8.8 6.3 5.0 6.3 5.0 6.3 5.0 6.3 6.3 6.3 6.3 6.4 6.3 6.3 6.3 6.4 6.4 6.5 6.6 6.6 6.3 6.6 6.6 6.6 6.6 6.6 6.6 6.6	2 0 1 4 2 4 5 3 0 6 1 4 1 3 5 5 5 1 1 2 4 5 5 1 1 2 4 5 1 1 2 4 3 5 1 1 2 4 3 5 1 1 2 4 3 1 2 4 3 3 8 4 3 3 8 4 3 3 3 3 3 4 3 3 3 3 3	1.9 0.0 0.6 5.3 2.0 3.3 3.4 2.3 0.0 6.1 2.0 4.0 1.8 3.0 3.3 2.6 2.9 Int% 2.9 4.3 0.9 1.7 3.3 2.1 6.5 3.8	116.5 114.3 110.2 106.7 99.7 99.4 96.5 94.3 93.2 89.2 87.9 83.9 82.9 81.3 77.8 75.0 72.6 69.6 63.1 Rating 107.0 103.6 98.3 94.1 93.0 92.7 92.7 85.6
Rank Player, Team 1) Mahomes, K.C. 2) Allen, Buf. 3) Roethlisberger, Pit. 4) Tagovailoa, Mia. 5) *M. Jones, N.E. 6) Bridgewater, Den. 7) Herbert, LA-C 8) Carr, L.V. 9) White, NY-J 10) Burrow, Cin. 11) Brissett, Mia. 12) L. Jackson, Bal. 13) Huntley, Bal. 14) Wentz, Ind. 15) *Mills, Hou. 16) *Z. Wilson, NY-J 17) Tannehill, Ten. 18) Mayfield, Cle. 19) *Lawrence, Jac. AFC / THIRD-DOWN PASSING Rank Player, Team 1) Herbert, LA-C 2) Burrow, Cin. 3) Wentz, Ind. 4) Bridgewater, Den. 5) Allen, Buf. 6) Roethlisberger, Pit. 7) Mahomes, K.C. 8) *M. Jones, N.E. 9) Tagovailoa, Mia. 10) *Mills, Hou.	At 10 11 16 7 10 12 14 13 3 9 5 10 12 11 17 7 17 LEADE At 13 11 12 12 14 12 14 12 11 7 8	t Com 8 9 8 8 9 8 9 8 9 9 8 9 9 9 9 9 9 9 9 9	TOTAL CONTROL OF THE PROPERTY	5.7 0.6 9.4 3.3 4.4 8.9 9.0 6.0 9.0 6.0 7.0 2.6 5.4 1.5 1.5 1.5 1.5 1.5 1.5	865 886 1233 624 706 928 1192 1142 233 790 310 724 346 761 761 807 738 471 963 ards 1125 1065 823 802 815 958 1058 818 503 565	8.01 7.45 7.71 8.32 6.99 7.61 8.11 8.59 5.97 7.98 6.20 7.24 6.18 7.61 6.34 6.65 5.50 YPA 8.27 9.18 7.41 6.63 6.63 6.75 8.53 7.24 6.45 6.45 6.73	11 8 10 7 7 8 10 3 2 8 2 5 1 3 4 3 2 2 2 7 7 6 12 8 10 7 7 7 6 10 10 10 10 10 10 10 10 10 10 10 10 10	10.2 6.7 6.3 9.3 6.9 6.6 6.8 2.3 5.1 8.1 4.0 5.0 1.8 3.3 2.6 1.1 TD% 8.8 6.3 5.0 6.3 5.0 9.8 6.0 6.3 5.0 6.3 6.0 6.3 6.0 6.0 6.0 6.0 6.0 6.0 6.0 6.0 6.0 6.0	2 0 1 4 2 4 5 3 0 6 1 4 1 3 4 3 5 5 1 1 2 4 5 1 1 2 4 5 1 1 2 4 3 1 2 4 3 1 2 4 3 1 2 4 4 3 3 8 4 4 3 3 8 4 4 3 4 3 4 3 4 4 3 3 8 4 4 3 8 3 8	1.9 0.0 0.6 5.3 2.0 3.3 3.4 2.3 0.0 6.1 2.0 4.0 1.8 3.0 3.3 2.6 2.9 Int% 2.9 4.3 0.9 1.7 3.3 2.1 6.5 3.8 4.8	116.5 114.3 110.2 106.7 99.7 99.4 96.5 94.3 93.2 89.2 87.9 83.9 82.9 81.3 77.8 75.0 72.6 69.6 63.1 Rating 107.0 103.6 98.3 94.1 93.0 92.7 92.7 85.6 84.7
Rank Player, Team 1) Mahomes, K.C. 2) Allen, Buf. 3) Roethlisberger, Pit. 4) Tagovailoa, Mia. 5) *M. Jones, N.E. 6) Bridgewater, Den. 7) Herbert, LA-C 8) Carr, L.V. 9) White, NY-J 10) Burrow, Cin. 11) Brissett, Mia. 12) L. Jackson, Bal. 13) Huntley, Bal. 14) Wentz, Ind. 15) *Mills, Hou. 16) *Z. Wilson, NY-J 17) Tannehill, Ten. 18) Mayfield, Cle. 19) *Lawrence, Jac. AFC / THIRD-DOWN PASSING Rank Player, Team 1) Herbert, LA-C 2) Burrow, Cin. 3) Wentz, Ind. 4) Bridgewater, Den. 5) Allen, Buf. 6) Roethlisberger, Pit. 7) Mahomes, K.C. 8) *M. Jones, N.E. 9) Tagovailoa, Mia. 10) *Mills, Hou. 11) Carr, L.V.	At 10 11 16 7 10 12 14 13 3 9 5 10 12 11 11 7 7 17 LEADE At 13 11 12 12 14 12 11 7 8 10 10	t Com 8 9 8 8 8 9 11 5 5 5 5 1 6 6 8 9 9 6 9 9 9 9 9 9 9 9 9 9 9 9 9 9	TOTAL CONTROL OF THE PROPERTY	5.7 0.6 9.4 3.3 4.4 8.9 9.0 6.0 9.0 6.0 7.0 6.7 2.6 4.5 5.5 6.5 9.8 Y	865 886 1233 624 706 928 1192 1142 233 790 310 724 346 761 761 807 738 471 963 ards 1125 1065 823 802 815 958 1058 818 503 565 932	8.01 7.45 7.71 8.32 6.99 7.61 8.11 8.59 5.97 7.98 6.20 7.24 6.18 7.61 6.34 6.90 5.50 YPA 8.27 9.18 7.41 6.63 6.63 6.75 8.53 7.24 6.45 6.45 6.73 8.71	11 8 10 7 7 8 10 3 2 8 2 5 1 3 4 3 2 2 2 2 7 7 6 12 8 10 7 7 7 6 10 10 10 10 10 10 10 10 10 10 10 10 10	10.2 6.7 6.3 9.3 6.9 6.6 6.8 2.3 5.1 8.1 4.0 5.0 1.8 3.0 3.3 2.6 1.1 TD% 8.8 6.3 5.6 1.1 4.0 6.3 5.6 1.1 4.0 6.3 6.3 6.3 6.3 6.3 6.3 6.3 6.3 6.3 6.3	2 0 1 4 2 4 5 3 0 6 1 4 1 3 4 3 5 5 1 1 2 4 5 1 2 4 5 1 2 4 5 1 2 4 5 1 2 4 5 1 2 4 5 1 2 4 5 1 2 4 5 1 2 4 5 1 2 4 5 1 2 4 5 5 1 2 4 5 5 1 2 4 5 5 1 2 4 5 5 1 2 4 5 5 1 5 1 2 4 5 5 1 2 4 5 5 1 2 4 5 1 2 4 5 1 2 4 5 1 2 4 5 1 2 4 5 1 2 4 5 1 2 4 5 1 2 4 3 5 1 2 4 5 1 2 4 3 5 1 2 4 3 5 1 2 4 5 1 2 4 3 5 1 2 4 4 5 1 2 4 4 3 5 1 2 4 4 5 1 2 4 4 5 1 2 4 4 5 1 2 4 3 5 1 2 4 4 5 1 5 1 2 4 3 1 2 4 4 3 3 8 4 3 4 3 3 3 3 3 3 3 3 3 4 3 3 3 3	1.9 0.0 0.6 5.3 2.0 3.3 3.4 2.3 0.0 6.1 2.0 4.0 1.8 3.0 3.3 2.6 2.9 Int% 2.9 4.3 0.9 1.7 3.3 2.1 6.5 3.8 4.8 4.7	116.5 114.3 110.2 106.7 99.7 99.4 96.5 94.3 93.2 89.2 87.9 81.3 77.8 75.0 72.6 69.6 63.1 Rating 107.0 103.6 98.3 94.1 93.0 92.7 92.7 85.6 84.7 84.3
Rank Player, Team 1) Mahomes, K.C. 2) Allen, Buf. 3) Roethlisberger, Pit. 4) Tagovailoa, Mia. 5) *M. Jones, N.E. 6) Bridgewater, Den. 7) Herbert, LA-C 8) Carr, L.V. 9) White, NY-J 10) Burrow, Cin. 11) Brissett, Mia. 12) L. Jackson, Bal. 13) Huntley, Bal. 14) Wentz, Ind. 15) *Mills, Hou. 16) *Z. Wilson, NY-J 17) Tannehill, Ten. 18) Mayfield, Cle. 19) *Lawrence, Jac. AFC / THIRD-DOWN PASSING Rank Player, Team 1) Herbert, LA-C 2) Burrow, Cin. 3) Wentz, Ind. 4) Bridgewater, Den. 5) Allen, Buf. 6) Roethlisberger, Pit. 7) Mahomes, K.C. 8) *M. Jones, N.E. 9) Tagovailoa, Mia. 10) *Mills, Hou. 11) Carr, L.V. 12) L. Jackson, Bal.	At 10 11 16 7 10 12 14 13 3 9 5 10 12 11 11 7 7 17 LEADE At 13 11 12 12 14 12 11 7 8 8 10 8	t Com 8 9 11 5 1 2 8 9 9 6 6 6 7 7 3 9 9 0 0 6 6 6 7 7 8 7 7 8 7 7 8 7 8 8 8 8 8 8 8	TOTAL COLORS OF THE PROPERTY O	5.7 0.6 9.3 4.4 8.9 9.0 6.0 9.0 6.7 2.6 4.3 7.1 5.5 6.5 7.0 4.5 4.5 5.5 8.9 7.0 8.9 9.0 9.0 9.0 9.0 9.0 9.0 9.0 9	865 886 1233 624 706 928 1192 1142 233 790 310 724 346 761 761 807 738 471 963 ards 1125 1065 823 802 815 958 1058 818 503 565 932 558	8.01 7.45 7.71 8.32 6.99 7.61 8.11 8.59 5.97 7.98 6.20 7.24 6.18 7.61 6.34 6.65 6.20 5.50 YPA 8.27 9.18 7.41 6.63 6.63 6.75 8.53 7.24 6.45 6.45 6.45 6.45 6.45 6.45 6.45 6.4	11 8 10 7 7 8 10 3 2 8 2 5 1 3 4 3 2 2 2 2 7 7 6 12 8 10 7 7 7 6 12 7 7 7 6 12 7 7 7 7 7 7 7 7 7 7 7 7 7 7 7 7 7 7	10.2 6.7 6.3 9.3 6.9 6.6 6.8 2.3 5.1 4.0 5.0 1.8 3.0 3.3 2.6 1.1 TD% 8.8 6.3 5.1 1.1 8.6 6.3 5.6 1.1 5.0 6.3 6.3 6.3 6.3 6.3 6.3 6.3 6.3 6.3 6.3	2 0 1 4 2 4 5 3 0 6 1 4 1 3 4 3 5 5 1 1 2 4 5 1 2 4 5 1 2 4 3 8 4 5 1 2 4 5 1 2 4 4 5 1 2 4 4 5 5 1 2 4 4 5 5 5 6 5 6 7 8 7 8 7 8 7 8 7 8 7 8 7 8 7 8 7 8 7	1.9 0.0 0.6 5.3 2.0 3.3 3.4 2.3 0.0 6.1 2.0 4.0 1.8 3.0 3.3 2.6 2.9 Int% 2.9 4.3 0.9 1.7 3.3 2.1 6.5 3.5 3.8 4.7 7.0	116.5 114.3 110.2 106.7 99.7 99.4 96.5 94.3 93.2 89.2 87.9 83.9 82.9 81.3 77.8 75.0 72.6 69.6 63.1 Rating 107.0 103.6 98.3 94.4 94.1 93.0 92.7 92.7 85.6 84.7 84.3 66.9
Rank Player, Team 1) Mahomes, K.C. 2) Allen, Buf. 3) Roethlisberger, Pit. 4) Tagovailoa, Mia. 5) *M. Jones, N.E. 6) Bridgewater, Den. 7) Herbert, LA-C 8) Carr, L.V. 9) White, NY-J 10) Burrow, Cin. 11) Brissett, Mia. 12) L. Jackson, Bal. 13) Huntley, Bal. 14) Wentz, Ind. 15) *Mills, Hou. 16) *Z. Wilson, NY-J 17) Tannehill, Ten. 18) Mayfield, Cle. 19) *Lawrence, Jac. AFC / THIRD-DOWN PASSING Rank Player, Team 1) Herbert, LA-C 2) Burrow, Cin. 3) Wentz, Ind. 4) Bridgewater, Den. 5) Allen, Buf. 6) Roethlisberger, Pit. 7) Mahomes, K.C. 8) *M. Jones, N.E. 9) Tagovailoa, Mia. 10) *Mills, Hou. 11) Carr, L.V. 12) L. Jackson, Bal. 13) Tannehill, Ten.	At 10 11 16 7 10 12 14 13 3 9 5 10 12 11 11 7 7 17 LEADE At 13 11 12 12 14 12 11 7 8 10 8 13 11 10 18 11 11 11 11 11 11 11 11 11 11 11 11	t Com 8 9 0 11 1 2 7 3 9 9 0 0 6 0 0 7 7 1 6 5 8 5 Com 1 6 5 8 5 Com 2 6 6 1 1 3 2 4 3 8 4 4 7 6 2 8 8 4 7 6 2 8 8 8 8 4 7 6 2 8 8 8 8 8 8 8 8 8 8 8 8 8 8 8 8 8 8	TOTAL COLORS OF THE COLORS OF	5.7 0.6 9.3 4.4 8.9 9.0 6.0 9.0 6.7 2.6 7.0 2.6 7.0 6.5 7.1 6.5 6.5 7.6 6.5 7.6 7.6 7.6 7.6 7.6 7.6 7.6 7.6	865 886 1233 624 706 928 1192 1142 233 790 310 724 346 761 761 807 738 471 963 ards 1125 1065 823 802 815 958 1058 818 505 932 558 813	8.01 7.45 7.71 8.32 6.99 7.61 8.11 8.59 5.97 7.98 6.20 7.24 6.18 7.61 6.34 6.65 6.20 5.50 YPA 8.27 9.18 7.41 6.63 6.75 8.53 7.24 6.45 6.73 8.71 6.49 6.49	11 8 10 7 7 8 10 3 2 8 2 5 1 3 4 3 2 2 2 2 7 7 6 12 8 10 7 7 6 10 10 10 10 10 10 10 10 10 10 10 10 10	10.2 6.7 6.3 9.3 6.6 6.8 2.3 5.1 8.1 4.0 5.0 1.8 3.3 2.6 1.1 TD% 8.8 6.3 5.1 1.1 8.6 6.3 5.6 1.1 4.0 6.3 6.3 6.4 6.3 6.4 6.3 6.4 6.5 6.6 6.3 6.6 6.6 6.3 6.6 6.6 6.6 6.6 6.6	2 0 1 4 2 4 5 3 0 6 1 4 1 3 4 3 5 5 1 1 2 4 5 1 2 4 5 1 2 4 3 8 3 8	1.9 0.0 0.6 5.3 2.0 3.3 3.4 2.3 0.0 6.1 2.0 4.0 1.8 3.0 3.3 2.6 2.9 Int% 2.9 4.3 0.9 1.7 3.3 2.1 6.5 3.8 4.7 7.0 7.6	116.5 114.3 110.2 106.7 99.7 99.4 96.5 94.3 93.2 89.2 87.9 83.9 82.9 81.3 77.8 75.0 72.6 69.6 63.1 Rating 107.0 103.6 98.3 94.4 94.1 93.0 92.7 92.7 85.6 84.7 84.3 66.9 65.6
Rank Player, Team 1) Mahomes, K.C. 2) Allen, Buf. 3) Roethlisberger, Pit. 4) Tagovailoa, Mia. 5) *M. Jones, N.E. 6) Bridgewater, Den. 7) Herbert, LA-C 8) Carr, L.V. 9) White, NY-J 10) Burrow, Cin. 11) Brissett, Mia. 12) L. Jackson, Bal. 13) Huntley, Bal. 14) Wentz, Ind. 15) *Mills, Hou. 16) *Z. Wilson, NY-J 17) Tannehill, Ten. 18) Mayfield, Cle. 19) *Lawrence, Jac. AFC / THIRD-DOWN PASSING Rank Player, Team 1) Herbert, LA-C 2) Burrow, Cin. 3) Wentz, Ind. 4) Bridgewater, Den. 5) Allen, Buf. 6) Roethlisberger, Pit. 7) Mahomes, K.C. 8) *M. Jones, N.E. 9) Tagovailoa, Mia. 10) *Mills, Hou. 11) Carr, L.V. 12) L. Jackson, Bal. 13) Tannehill, Ten. 14) *Z. Wilson, NY-J	At 10 11 16 7 10 12 14 13 3 9 5 10 12 11 11 7 17 17 LEADE 11 11 12 12 14 12 11 7 7 8 10 8 13 7	t Con 7	TOTAL CONTROL OF THE PROPERTY	5.7 0.6 9.4 3.3 4.9 9.0 6.0 9.0 6.0 9.0 6.0 9.0 6.0 9.0 6.0 9.0 6.0 9.0 6.0 9.0 6.0 9.0 6.0 9.0 6.0 9.0 6.0 9.0 6.0 9.0 6.0 9.0 6.0 9.0 6.0 9.0 6.0 9.0 6.0 9.0 9.0 9.0 9.0 9.0 9.0 9.0 9	865 886 1233 624 706 928 1192 1142 233 790 310 724 346 761 807 738 471 963 ards 1125 1065 823 802 815 958 1058 818 503 565 932 5813 439	8.01 7.45 7.71 8.32 6.99 7.61 8.11 8.59 5.97 7.98 6.20 7.24 6.18 7.61 6.34 6.90 6.65 6.20 5.50 YPA 8.27 9.18 7.41 6.63 6.75 8.53 7.24 6.63 6.75 8.53 7.24 6.63 6.75 8.53 7.24 6.75 8.53 7.24 6.75 8.53 7.24 6.75 8	11 8 10 7 7 8 10 3 2 8 2 5 1 3 4 3 2 2 2 7 7 6 12 8 10 7 7 6 10 10 10 10 10 10 10 10 10 10 10 10 10	10.2 6.7 6.3 9.3 6.9 6.6 6.8 2.3 5.1 4.0 5.0 3.3 2.6 1.8 2.6 1.1 TD% 8.8 6.0 6.3 5.6 8.1 6.2 6.4 6.2 6.4 6.7 5.8 4.5 6.2	2 0 1 4 2 4 5 3 0 6 1 4 1 3 4 3 5 5 5 1 1 2 4 5 1 2 4 3 8 4 3 8 4 3 8 4 3 8 4 3 8 4 3 8 4 3 8 4 3 8 4 3 8 4 4 3 8 4 3 8 4 3 8 4 3 8 4 3 8 3 8	1.9 0.0 0.6 5.3 2.0 3.3 3.4 2.3 0.0 4.0 1.8 3.0 3.3 2.6 4.5 2.9 Int% 2.9 1.7 3.3 2.1 6.5 3.8 4.7 7.0 7.6 4.0 4.0	116.5 114.3 110.2 106.7 99.7 99.4 96.5 94.3 93.2 89.2 87.9 83.9 81.3 77.8 75.0 72.6 69.6 63.1 Rating 107.0 103.6 98.3 94.4 94.1 93.0 92.7 92.7 85.6 84.3 66.9 65.6 59.8
Rank Player, Team 1) Mahomes, K.C. 2) Allen, Buf. 3) Roethlisberger, Pit. 4) Tagovailoa, Mia. 5) *M. Jones, N.E. 6) Bridgewater, Den. 7) Herbert, LA-C 8) Carr, L.V. 9) White, NY-J 10) Burrow, Cin. 11) Brissett, Mia. 12) L. Jackson, Bal. 13) Huntley, Bal. 14) Wentz, Ind. 15) *Mills, Hou. 16) *Z. Wilson, NY-J 17) Tannehill, Ten. 18) Mayfield, Cle. 19) *Lawrence, Jac. AFC / THIRD-DOWN PASSING Rank Player, Team 1) Herbert, LA-C 2) Burrow, Cin. 3) Wentz, Ind. 4) Bridgewater, Den. 5) Allen, Buf. 6) Roethlisberger, Pit. 7) Mahomes, K.C. 8) *M. Jones, N.E. 9) Tagovailoa, Mia. 10) *Mills, Hou. 11) Carr, L.V. 12) L. Jackson, Bal. 13) Tannehill, Ten. 14) *Z. Wilson, NY-J 15) *Lawrence, Jac.	At 10 11 16 7 10 12 14 13 3 9 5 10 12 11 11 7 17 17 LEADE 11 11 12 12 14 12 11 7 8 8 10 8 13 7 12	t 8 9 0 1 1 5 5 6 8 8 9 9 0 0 6 0 0 7 7 1 6 5 8 5 Const. St. Const	TOTAL CONTROL OF THE PROPERTY	5.7 0.6 9.3 4.4 8.9 9.0 6.0 9.0 6.0 9.0 6.0 9.0 6.0 9.0 6.0 9.0 6.0 9.0 6.0 9.0 6.0 9.0 6.0 9.0 6.0 9.0 6.0 9.0 6.0 9.0 6.0 9.0 6.0 9.0 6.0 9.0 6.0 9.0 6.0 9.0 9.0 9.0 9.0 9.0 9.0 9.0 9	865 886 1233 624 706 928 1192 1142 233 790 310 724 346 761 761 807 738 471 963 ards 1125 1065 823 802 815 958 1058 818 5055 932 558 813 439 661	8.01 7.45 7.71 8.32 6.99 7.61 8.11 8.59 5.97 7.98 6.20 7.24 6.18 7.61 6.34 6.65 6.20 5.50 YPA 8.27 9.18 7.41 6.63 6.75 8.53 7.24 6.45 6.73 8.71 6.49 6.16 5.85 5.25	11 8 10 7 7 8 10 3 2 8 2 5 1 1 3 4 3 2 2 2 7 7 6 12 8 10 7 7 7 6 6 6 7 7 7 7 6 6 7 7 7 7 7 7 7	10.2 6.7 6.3 9.3 6.9 6.6 6.8 2.3 5.1 4.0 5.0 3.3 2.6 4.0 3.3 2.6 1.1 TD% 8.8 6.0 6.3 5.6 8.1 6.2 6.4 6.0 4.7 5.8 4.5 6.0 6.0 6.0 6.0 6.0 6.0 6.0 6.0 6.0 6.0	2 0 1 4 2 4 5 3 0 6 1 4 1 3 4 3 5 5 5 1 1 2 4 3 8 4 3 8 4 3 8 4 3 8 4 3 8 4 3 8 4 3 8 4 3 8 4 3 8 4 3 8 4 3 8 4 3 8 4 3 8 4 3 3 8 4 3 3 8 4 3 8 4 3 3 8 4 3 3 8 4 3 3 3 3	1.9 0.0 0.6 5.3 2.0 3.3 3.4 2.3 0.0 6.1 2.0 4.0 3.3 2.6 2.9 Int% 2.9 2.9 Int% 2.9 1.7 3.3 2.1 6.5 3.3 4.7 7.0 7.6 4.0 1.6	116.5 114.3 110.2 106.7 99.4 96.5 94.3 93.2 89.2 87.9 83.9 82.9 81.3 77.8 75.0 72.6 69.6 63.1 Rating 107.0 103.6 98.3 94.4 94.1 93.0 92.7 92.7 85.6 84.7 84.3 66.9 65.6
Rank Player, Team 1) Mahomes, K.C. 2) Allen, Buf. 3) Roethlisberger, Pit. 4) Tagovailoa, Mia. 5) *M. Jones, N.E. 6) Bridgewater, Den. 7) Herbert, LA-C 8) Carr, L.V. 9) White, NY-J 10) Burrow, Cin. 11) Brissett, Mia. 12) L. Jackson, Bal. 13) Huntley, Bal. 14) Wentz, Ind. 15) *Mills, Hou. 16) *Z. Wilson, NY-J 17) Tannehill, Ten. 18) Mayfield, Cle. 19) *Lawrence, Jac. AFC / THIRD-DOWN PASSING Rank Player, Team 1) Herbert, LA-C 2) Burrow, Cin. 3) Wentz, Ind. 4) Bridgewater, Den. 5) Allen, Buf. 6) Roethlisberger, Pit. 7) Mahomes, K.C. 8) *M. Jones, N.E. 9) Tagovailoa, Mia. 10) *Mills, Hou. 11) Carr, L.V. 12) L. Jackson, Bal. 13) Tannehill, Ten. 14) *Z. Wilson, NY-J	At 10 11 16 7 10 12 14 13 3 9 5 10 12 11 11 7 17 17 LEADE 11 11 12 12 14 12 11 7 7 8 10 8 13 7	t 8 9 0 1 1 5 5 6 8 8 9 9 0 0 6 0 0 7 7 1 6 5 8 5 Const. St. Const	TOTAL CONTROL OF THE PROPERTY	5.7 0.6 9.4 3.3 4.9 9.0 6.0 9.0 6.0 9.0 6.0 9.0 6.0 9.0 6.0 9.0 6.0 9.0 6.0 9.0 6.0 9.0 6.0 9.0 6.0 9.0 6.0 9.0 6.0 9.0 6.0 9.0 6.0 9.0 6.0 9.0 6.0 9.0 6.0 9.0 9.0 9.0 9.0 9.0 9.0 9.0 9	865 886 1233 624 706 928 1192 1142 233 790 310 724 346 761 807 738 471 963 ards 1125 1065 823 802 815 958 1058 818 503 565 932 5813 439	8.01 7.45 7.71 8.32 6.99 7.61 8.11 8.59 5.97 7.98 6.20 7.24 6.18 7.61 6.34 6.90 6.65 6.20 5.50 YPA 8.27 9.18 7.41 6.63 6.75 8.53 7.24 6.63 6.75 8.53 7.24 6.63 6.75 8.53 7.24 6.75 8.53 7.24 6.75 8.53 7.24 6.75 8	11 8 10 7 7 8 10 3 2 8 2 5 1 3 4 3 2 2 2 7 7 6 12 8 10 7 7 6 10 10 10 10 10 10 10 10 10 10 10 10 10	10.2 6.7 6.3 9.3 6.9 6.6 6.8 2.3 5.1 4.0 5.0 3.3 2.6 1.8 2.6 1.1 TD% 8.8 6.0 6.3 5.6 8.1 6.2 6.4 6.2 6.4 6.7 5.8 4.5 6.2	2 0 1 4 2 4 5 3 0 6 1 4 1 3 4 3 5 5 5 1 1 2 4 5 1 2 4 3 8 4 3 8 4 3 8 4 3 8 4 3 8 4 3 8 4 3 8 4 3 8 4 3 8 4 4 3 8 4 3 8 4 3 8 4 3 8 4 3 8 3 8	1.9 0.0 0.6 5.3 2.0 3.3 3.4 2.3 0.0 4.0 1.8 3.0 3.3 2.6 4.5 2.9 Int% 2.9 1.7 3.3 2.1 6.5 3.8 4.7 7.0 7.6 4.0 4.0	116.5 114.3 110.2 106.7 99.7 99.4 96.5 94.3 93.2 89.2 87.9 83.9 81.3 77.8 75.0 72.6 69.6 63.1 Rating 107.0 103.6 98.3 94.4 94.1 93.0 92.7 92.7 85.6 84.7 84.3 66.9 65.6 59.8

	/ LEADING RUSHERS					
	Player, Team	Att	Yards			
	Taylor, Ind.	270				17
2)	Mixon, Cin.	262				
3)	Henry, Ten.	219	937	4.3	76t	10
4)	Chubb, Cle.	167	926	5.5	70t	6
5)	*Harris, Pit.	249	891	3.6	23	6
6)	*J. Williams, Den.	170	815	4.8	49	3
7)	Ekeler, LA-C	173	789	4.6	28	10
8)	Gordon, Den.	174	769	4.4	70t	7
9)	L. Jackson, Bal. (QB)	133	767	5.8	31	2
10)	J. Robinson, Jac.	161		4.7		8
11)	Harris, N.E.	164	754	4.6	64t	9
12)	Singletary, Buf.	134	633	4.7	46t	3
13)	Gaskin, Mia.	164		3.5		3
14)	Allen, Buf. (QB)	90	555	6.2	34	4
15)	Jacobs, L.V.	133	496	3.7	21	7
16)	Edwards-Helaire, K.C.	110	490	4.5	17	3
17)	*Stevenson, N.E.	110	465	4.2	21	3
18)	Freeman, Bal.	108		4.3		4
19)	*Michael Carter, NY-J	119	448	3.8	39	4
20)	Darre. Williams, K.C.	112	398	3.6	21	4
21)	Hunt, Cle.	78	386	4.9	33	5
22)	Foreman, Ten.	77	348	4.5	30	1
23)	D. Johnson, Cle.	65	342	5.3	24	2
24)	Murray, Bal.	87	308	3.5	16	
25)	Mahomes, K.C. (QB)	55	302	5.5	32	2
26)	Coleman, NY-J	65	293	4.5	20	0
27)	Moss, Buf.	83	286	3.4	17	4
28)	Herbert, LA-C (QB)	53	284	5.4	36	3
29)	*Lawrence, Jac. (QB)	55	264	4.8	12	2
30)	Hines, Ind.	51	261	5.1	34t	2
31)	Drake, L.V.	63	254	4.0	21	2
32)	Hyde, Jac.	72	253	3.5	18	1
33)	Tannehill, Ten. (QB)	46	243	5.3	28	7
34)	Perine, Cin.	54	242	4.5	46t	1
35)	Jackson, LA-C	42		5.7	75	0
36)	Hilliard, Ten.	34	228	6.7	68t	1

AFC / THIRD-AND-ONE RUSHING LEADERS

Rank	Player, Team	Att	FD	Pct
1t)	Burton, K.C.	6	6	100.0
1t)	Bridgewater, Den.	5	5	100.0
1t)	Harris, N.E.	5	5	100.0
1t)	Herbert, LA-C	4	4	100.0
5)	Henry, Ten.	9	8	88.9
6)	Tannehill, Ten.	8	7	87.5
7)	*M. Jones, N.E.	7	6	85.7
8t)	Taylor, Ind.	15	12	80.0
8t)	Carr, L.V.	5	4	80.0
8t)	J. Robinson, Jac.	5	4	80.0
11)	Burkhead, Hou.	7	5	71.4
12)	Mixon, Cin.	8	5	62.5
13)	*J. Williams, Den.	7	4	57.1
1 4 \	*Harris, Pit.	11	5	45.5

AFC ,	/ LEADERS IN RECEPTIONS					
Rank	Player, Team			a Avg		
1)	Hill, K.C.			11.5		
	Allen, LA-C			10.9		
	D. Johnson, Pit.			12.0		
	Renfrow, L.V.			10.2		
	*Waddle, Mia. Andrews, Bal. (TE)	85		9.9 2 12.5		
	Kelce, K.C. (TE)	83		12.8		
	Diggs, Buf.	82	1007	12.3	61	8
	Cooks, Hou.	8.0	945	11 8	52	5
9t)	Brown, Bal.	80	909	11.4	49t	. 6
	Beasley, Buf.			8.4		
12)	Pittman, Ind.			13.1		
	Meyers, N.E.			10.2		
	Williams, LA-C			15.1		
	Gesicki, Mia. (TE)			10.7		
	Ekeler, LA-C (RB) *Harris, Pit. (RB)			9.0		
	*Chase, Cin.			6.5		
	Boyd, Cin.			11.8		
20)	Higgins, Cin.	59	835	14.2	54	
21)	Fant, Den. (TE)			9.2		
	M. Jones, Jac.	56	624	11.1		
22t)	Shenault, Jac.			9.7		
	Waller, L.V. (TE)			12.1		
	Sutton, Den.			13.4		
	Crowder, NY-J	50		8.6		
	*Freiermuth, Pit. (TE)	49		8.6		
	Claypool, Pit. Hardman, K.C.	47	/65 E06	16.3 10.8	59 40	1 1
	A.J. Brown, Ten.			13.4		
	Bourne, N.E.			14.8		
	T. Patrick, Den.			13.8		
	Gaskin, Mia. (RB)					
31L)	Gaskill, Mia. (Kb)	45	217	4.8	24t	. 4
		45	217	4.8	24t	. 4
AFC ,	/ RECEIVING YARDAGE LEADERS					
AFC Rank	/ RECEIVING YARDAGE LEADERS Player, Team	Yards	Rec	Avg 1	Long	TD
AFC Rank	/ RECEIVING YARDAGE LEADERS Player, Team Hill, K.C.	Yards 1178	Rec 102	Avg 1	Long 75t	TD 9
AFC Rank	/ RECEIVING YARDAGE LEADERS Player, Team Hill, K.C. Kelce, K.C. (TE)	Yards 1178 1066	Rec 102 83	Avg 11.5 12.8	Long 75t 69	TD 9 7
AFC Rank	/ RECEIVING YARDAGE LEADERS Player, Team Hill, K.C.	Yards 1178	Rec 102 83 85	Avg 1	Long 75t 69 43	TD 9
AFC Rank 1) 2) 3)	/ RECEIVING YARDAGE LEADERS Player, Team Hill, K.C. Kelce, K.C. (TE) Andrews, Bal. (TE)	Yards 1178 1066 1062	Rec 102 83 85 61	Avg 11.5 12.8 12.5	Long 75t 69 43	TD 9 7 8
AFC Rank 1) 2) 3) 4)	/ RECEIVING YARDAGE LEADERS Player, Team Hill, K.C. Kelce, K.C. (TE) Andrews, Bal. (TE) *Chase, Cin.	Yards 1178 1066 1062 1038	Rec 102 83 85 61 86 92	Avg 11.5 12.8 12.5 17.0 12.0	Long 75t 69 43 82t	TD 9 7 8 10 6
AFC Rank 1) 2) 3) 4) 5) 6t) 6t)	/ RECEIVING YARDAGE LEADERS Player, Team Hill, K.C. Kelce, K.C. (TE) Andrews, Bal. (TE) *Chase, Cin. D. Johnson, Pit. Allen, LA-C Diggs, Buf.	Yards 1178 1066 1062 1038 1028 1007	Rec 102 83 85 61 86 92 82	Avg 11.5 12.8 12.5 17.0 12.0 10.9 12.3	Long 75t 69 43 82t 50t 42 61	TD 9 7 8 10 6 5
AFC Rank 1) 2) 3) 4) 5) 6t) 6t) 8)	/ RECEIVING YARDAGE LEADERS Player, Team Hill, K.C. Kelce, K.C. (TE) Andrews, Bal. (TE) *Chase, Cin. D. Johnson, Pit. Allen, LA-C Diggs, Buf. Williams, LA-C	Yards 1178 1066 1062 1038 1028 1007 1007	Rec 102 83 85 61 86 92 82 64	Avg 11.5 12.8 12.5 17.0 12.0 10.9 12.3 15.1	Long 75t 69 43 82t 50t 42 61 72t	TD 9 7 8 10 6 5 8 7
AFC / Rank 1) 2) 3) 4) 5) 6t) 6t) 8) 9)	Player, Team Hill, K.C. Kelce, K.C. (TE) Andrews, Bal. (TE) *Chase, Cin. D. Johnson, Pit. Allen, LA-C Diggs, Buf. Williams, LA-C Cooks, Hou.	Yards 1178 1066 1062 1038 1028 1007 1007 964 945	Rec 102 83 85 61 86 92 82 64 80	Avg 11.5 12.8 12.5 17.0 12.0 10.9 12.3 15.1 11.8	Long 75t 69 43 82t 50t 42 61 72t 52	TD 9 7 8 10 6 5 8 7 5
AFC Rank 1) 2) 3) 4) 5) 6t) 6t) 8) 9)	Player, Team Hill, K.C. Kelce, K.C. (TE) Andrews, Bal. (TE) *Chase, Cin. D. Johnson, Pit. Allen, LA-C Diggs, Buf. Williams, LA-C Cooks, Hou. Brown, Bal.	Yards 1178 1066 1062 1038 1028 1007 1007 964 945	Rec 102 83 85 61 86 92 82 64 80	Avg 11.5 12.8 12.5 17.0 12.0 10.9 12.3 15.1 11.8	Long 75t 69 43 82t 50t 42 61 72t 52 49t	TD 9 7 8 10 6 5 8 7 5 6
AFC Rank 1) 2) 3) 4) 5) 6t) 6t) 8) 9) 10) 11)	Player, Team Hill, K.C. Kelce, K.C. (TE) Andrews, Bal. (TE) *Chase, Cin. D. Johnson, Pit. Allen, LA-C Diggs, Buf. Williams, LA-C Cooks, Hou. Brown, Bal. Pittman, Ind.	Yards 1178 1066 1062 1038 1028 1007 1007 964 945 909 889	Rec 102 83 85 61 86 92 82 64 80 80	Avg 11.5 12.8 12.5 17.0 12.0 10.9 12.3 15.1 11.8 11.4 13.1	Long 75t 69 43 82t 50t 42 61 72t 52 49t 57	TD 9 7 8 10 6 5 8 7 5 6 5
AFC Rank 1) 2) 3) 4) 5) 6t) 6t) 8) 9) 10) 11) 12)	Player, Team Hill, K.C. Kelce, K.C. (TE) Andrews, Bal. (TE) *Chase, Cin. D. Johnson, Pit. Allen, LA-C Diggs, Buf. Williams, LA-C Cooks, Hou. Brown, Bal. Pittman, Ind. Renfrow, L.V.	Yards 1178 1066 1062 1038 1028 1007 1007 964 945 909 889 877	Rec 102 83 85 61 86 92 82 64 80 80 68	Avg 11.5 12.8 12.5 17.0 12.0 10.9 12.3 15.1 11.8 11.4 13.1	Long 75t 69 43 82t 50t 42 61 72t 52 49t 57	TD 9 7 8 10 6 5 8 7 5 6 5 5
AFC , Rank 1) 2) 3) 4) 5) 6t) 6t) 8) 9) 10) 11) 12) 13)	Player, Team Hill, K.C. Kelce, K.C. (TE) Andrews, Bal. (TE) *Chase, Cin. D. Johnson, Pit. Allen, LA-C Diggs, Buf. Williams, LA-C Cooks, Hou. Brown, Bal. Pittman, Ind. Renfrow, L.V. *Waddle, Mia.	Yards 1178 1066 1062 1038 1028 1007 1007 964 945 909 889 877 849	Rec 102 83 85 61 86 92 82 64 80 80 68 86 86	Avg 11.5 12.8 12.5 17.0 12.0 10.9 12.3 15.1 11.8 11.4 13.1 10.2 9.9	Long 75t 69 43 82t 50t 42 61 72t 52 49t 57 54	TD 9 7 8 10 6 5 8 7 5 6 5 5 4
AFC Rank 1) 2) 3) 4) 5) 6t) 6t) 8) 9) 10) 11) 12) 13) 14)	Player, Team Hill, K.C. Kelce, K.C. (TE) Andrews, Bal. (TE) *Chase, Cin. D. Johnson, Pit. Allen, LA-C Diggs, Buf. Williams, LA-C Cooks, Hou. Brown, Bal. Pittman, Ind. Renfrow, L.V. *Waddle, Mia. Higgins, Cin.	Yards 1178 1066 1062 1038 1028 1007 1007 964 945 909 889 877 849 835	Rec 102 83 85 61 86 92 82 64 80 80 68 86 86	Avg 1 11.5 12.8 12.5 17.0 12.0 10.9 12.3 15.1 11.8 11.4 13.1 10.2 9.9 14.2	Long 75t 69 43 82t 50t 42 61 72t 52 49t 57 54 57	TD 9 7 8 10 6 5 8 7 5 6 5 5 4 4
AFC , Rank 1) 2) 3) 4) 5) 6t) 6t) 8) 9) 10) 11) 12) 13)	Player, Team Hill, K.C. Kelce, K.C. (TE) Andrews, Bal. (TE) *Chase, Cin. D. Johnson, Pit. Allen, LA-C Diggs, Buf. Williams, LA-C Cooks, Hou. Brown, Bal. Pittman, Ind. Renfrow, L.V. *Waddle, Mia. Higgins, Cin. Claypool, Pit.	Yards 1178 1066 1062 1038 1028 1007 1007 964 945 909 889 877 849	Rec 102 83 85 61 86 92 82 64 80 88 86 86 86 59	Avg 11.5 12.8 12.5 17.0 12.0 10.9 12.3 15.1 11.8 11.4 13.1 10.2 9.9	Long 75t 69 43 82t 50t 42 61 72t 52 49t 57 54	TD 9 7 8 10 6 5 8 7 5 6 5 5 4 4 1
AFC / Rank 1) 2) 3) 4) 5) 6t) 6t) 8) 9) 10) 11) 12) 13) 14) 15)	Player, Team Hill, K.C. Kelce, K.C. (TE) Andrews, Bal. (TE) *Chase, Cin. D. Johnson, Pit. Allen, LA-C Diggs, Buf. Williams, LA-C Cooks, Hou. Brown, Bal. Pittman, Ind. Renfrow, L.V. *Waddle, Mia. Higgins, Cin.	Yards 1178 1066 1062 1038 1028 1007 1007 964 945 909 889 877 849 835 765	Rec 102 83 85 61 86 92 82 64 80 68 86 59 47	Avg 11.5 12.8 12.5 17.0 12.0 10.9 12.3 15.1 11.8 11.4 13.1 10.2 9.9 14.2 16.3	Long 75t 69 43 82t 50t 42 61 72t 57 54 57 54	TD 9 7 8 10 6 5 8 7 5 6 5 5 4 4
AFC / Rank 1) 2) 3) 4) 5) 6t) 6t) 8) 9) 10) 11) 12) 13) 14) 15) 16) 17) 18)	Player, Team Hill, K.C. Kelce, K.C. (TE) Andrews, Bal. (TE) *Chase, Cin. D. Johnson, Pit. Allen, LA-C Diggs, Buf. Williams, LA-C Cooks, Hou. Brown, Bal. Pittman, Ind. Renfrow, L.V. *Waddle, Mia. Higgins, Cin. Claypool, Pit. Boyd, Cin.	Yards 1178 1066 1062 1038 1028 1007 1007 964 945 909 889 877 849 835 765 707 685 670	Rec 102 83 85 61 86 92 82 64 80 88 86 59 47 60 64 50	Avg 11.5 12.8 12.5 17.0 12.0 10.9 12.3 15.1 11.8 11.4 13.1 10.2 9.9 14.2 16.3 11.8 10.7 13.4	Long 75t 69 43 82t 50t 42 61 72t 57 54 57 54 59 56t 40 55	TD 9 7 8 10 6 5 8 7 5 6 5 5 4 4 1 3 2 2
AFC Rank 1) 2) 3) 4) 5) 6t) 6t) 8) 9) 10) 11) 12) 13) 14) 15) 16) 17) 18) 19)	Player, Team Hill, K.C. Kelce, K.C. (TE) Andrews, Bal. (TE) *Chase, Cin. D. Johnson, Pit. Allen, LA-C Diggs, Buf. Williams, LA-C Cooks, Hou. Brown, Bal. Pittman, Ind. Renfrow, L.V. *Waddle, Mia. Higgins, Cin. Claypool, Pit. Boyd, Cin. Gesicki, Mia. (TE) Sutton, Den. Bourne, N.E.	Yards 1178 1066 1062 1038 1028 1007 1007 964 945 909 889 877 849 835 765 707 685 670 667	Rec 102 83 85 61 86 92 64 80 80 68 86 86 59 47 60 64 50 45	Avg 11.5 12.8 12.5 17.0 12.0 10.9 12.3 15.1 11.8 11.4 13.1 10.2 9.9 14.2 16.3 11.8 10.7 13.4	Long 75t 69 43 82t 50t 42 61 72t 57 54 57 54 59 56 40 55 75t	TD 9 7 8 10 6 5 8 7 5 6 5 5 4 4 1 3 2 2 5
AFC Rank 1) 2) 3) 4) 5) 6t) 6t) 8) 10) 11) 12) 13) 14) 15) 16) 17) 18) 19) 20)	Player, Team Hill, K.C. Kelce, K.C. (TE) Andrews, Bal. (TE) *Chase, Cin. D. Johnson, Pit. Allen, LA-C Diggs, Buf. Williams, LA-C Cooks, Hou. Brown, Bal. Pittman, Ind. Renfrow, L.V. *Waddle, Mia. Higgins, Cin. Claypool, Pit. Boyd, Cin. Gesicki, Mia. (TE) Sutton, Den. Bourne, N.E. Meyers, N.E.	Yards 1178 1066 1062 1038 1028 1007 1007 964 945 909 889 877 849 835 765 707 685 670 667	Rec 102 83 85 61 86 92 82 64 80 88 86 86 86 59 47 60 64 50 45 65	Avg 11.5 12.8 12.5 17.0 12.0 10.9 12.3 15.1 11.8 11.4 13.1 10.2 9.9 14.2 16.3 11.8 10.7 13.4 14.8	Long 75t 69 43 82t 50t 42 61 72t 57 54 57 54 59 55 40 55 75t 38	TD 9 7 8 10 6 5 8 7 5 6 5 5 4 4 1 3 2 2 5 1
AFC Rank 1) 2) 3) 4) 5) 6t) 6t) 8) 9) 10) 11) 12) 13) 14) 15) 16) 17) 18) 19) 20) 21)	Player, Team Hill, K.C. Kelce, K.C. (TE) Andrews, Bal. (TE) *Chase, Cin. D. Johnson, Pit. Allen, LA-C Diggs, Buf. Williams, LA-C Cooks, Hou. Brown, Bal. Pittman, Ind. Renfrow, L.V. *Waddle, Mia. Higgins, Cin. Claypool, Pit. Boyd, Cin. Gesicki, Mia. (TE) Sutton, Den. Bourne, N.E. Meyers, N.E. Waller, L.V. (TE)	Yards 1178 1066 1062 1038 1028 1007 1007 964 945 909 889 877 849 835 765 707 685 670 664 643	Rec 102 83 85 61 86 92 82 64 80 88 86 86 86 47 60 64 50 65 53	Avg 11.5 12.8 12.5 17.0 12.0 10.9 12.3 15.1 11.8 11.4 13.1 10.2 9.9 14.2 16.3 11.8 10.7 13.4 14.8 10.2	Long 75t 69 43 82t 50t 42 61 72t 57 54 57 54 55 40 55 75t 38 33	TD 9 7 8 10 6 5 8 7 5 6 5 5 4 4 1 3 2 2 5 1 2
AFC Rank 1) 2) 3) 4) 5) 6t) 6t) 8) 9) 10) 11) 12) 13) 14) 15) 16) 17) 18) 19) 20) 21) 22)	Player, Team Hill, K.C. Kelce, K.C. (TE) Andrews, Bal. (TE) *Chase, Cin. D. Johnson, Pit. Allen, LA-C Diggs, Buf. Williams, LA-C Cooks, Hou. Brown, Bal. Pittman, Ind. Renfrow, L.V. *Waddle, Mia. Higgins, Cin. Claypool, Pit. Boyd, Cin. Gesicki, Mia. (TE) Sutton, Den. Bourne, N.E. Meyers, N.E. Waller, L.V. (TE) Beasley, Buf.	Yards 1178 1066 1062 1038 1028 1007 1007 964 945 909 889 877 849 835 765 707 685 670 664 643 640	Rec 102 83 85 61 86 92 82 64 80 88 86 86 86 59 47 60 64 50 65 53 76	Avg 11.5 12.8 12.5 17.0 12.0 10.9 12.3 15.1 11.8 11.4 13.1 10.2 9.9 14.2 16.3 11.8 10.7 13.4 14.8 10.2 12.1 8.4	Long 75t 69 43 82t 50t 42 61 72t 57 54 57 54 59 55 40 55 57 51 38 33 29t	TD 9 7 8 10 6 5 8 7 5 6 5 5 4 4 1 3 2 2 5 1 2 1
AFC Rank 1) 2) 3) 4) 5) 6t) 6t) 8) 9) 10) 11) 12) 13) 14) 15) 16) 17) 18) 19) 20) 21) 22) 23)	Player, Team Hill, K.C. Kelce, K.C. (TE) Andrews, Bal. (TE) *Chase, Cin. D. Johnson, Pit. Allen, LA-C Diggs, Buf. Williams, LA-C Cooks, Hou. Brown, Bal. Pittman, Ind. Renfrow, L.V. *Waddle, Mia. Higgins, Cin. Claypool, Pit. Boyd, Cin. Gesicki, Mia. (TE) Sutton, Den. Bourne, N.E. Meyers, N.E. Waller, L.V. (TE) Beasley, Buf. M. Jones, Jac.	Yards 1178 1066 1062 1038 1028 1007 1007 964 945 909 889 877 849 835 765 707 685 670 664 643 640 624	Rec 102 83 85 61 86 92 82 64 80 86 86 59 47 60 64 55 53 76 56	Avg 1 11.5 12.8 12.5 17.0 12.0 10.9 12.3 15.1 11.8 11.4 13.1 10.2 9.9 14.2 16.3 11.8 10.7 13.4 14.8 10.2 12.1 8.4 11.1	Long 75t 69 43 82t 50t 42 61 72t 57 54 57 54 59 40 55 75t 38 33 29t 33	TD 9 7 8 10 6 5 8 7 5 6 5 5 4 4 1 3 2 2 5 1 2 1 3
AFC Rank 1) 2) 3) 4) 5) 6t) 8) 9) 10) 11) 12) 13) 14) 15) 16) 17) 18) 19) 20) 21) 22) 23) 24)	Player, Team Hill, K.C. Kelce, K.C. (TE) Andrews, Bal. (TE) *Chase, Cin. D. Johnson, Pit. Allen, LA-C Diggs, Buf. Williams, LA-C Cooks, Hou. Brown, Bal. Pittman, Ind. Renfrow, L.V. *Waddle, Mia. Higgins, Cin. Claypool, Pit. Boyd, Cin. Gesicki, Mia. (TE) Sutton, Den. Bourne, N.E. Meyers, N.E. Waller, L.V. (TE) Beasley, Buf. M. Jones, Jac. T. Patrick, Den.	Yards 1178 1066 1062 1038 1028 1007 1007 964 945 909 889 877 849 835 765 707 685 670 664 643 640 624 621	Rec 102 83 85 61 86 92 82 64 80 80 68 86 59 47 60 64 55 53 76 55 45	Avg 1 11.5 12.8 12.5 17.0 12.0 10.9 12.3 15.1 11.8 11.4 13.1 10.2 9.9 14.2 16.3 11.8 10.7 13.4 14.8 10.2 12.1 8.4 11.1 13.8	Long 75t 69 43 82t 50t 42 57 54 57 54 59 40 55 40 55 43 33 29t 33 44t	TD 9 7 8 10 6 5 8 7 5 6 5 5 4 4 1 3 2 2 5 1 2 1 3 5
AFC Rank 1) 2) 3) 4) 5) 6t) 8) 9) 10) 11) 12) 13) 14) 15) 16) 17) 18) 19) 20) 21) 22) 23) 24) 25)	Player, Team Hill, K.C. Kelce, K.C. (TE) Andrews, Bal. (TE) *Chase, Cin. D. Johnson, Pit. Allen, LA-C Diggs, Buf. Williams, LA-C Cooks, Hou. Brown, Bal. Pittman, Ind. Renfrow, L.V. *Waddle, Mia. Higgins, Cin. Claypool, Pit. Boyd, Cin. Gesicki, Mia. (TE) Sutton, Den. Bourne, N.E. Meyers, N.E. Waller, L.V. (TE) Beasley, Buf. M. Jones, Jac. T. Patrick, Den. A.J. Brown, Ten.	Yards 1178 1066 1062 1038 1028 1007 1007 964 945 909 889 877 849 835 765 707 685 670 664 643 624 621 615	Rec 102 83 85 61 86 92 82 64 80 86 86 59 47 60 64 55 65 45 46 45 65 46	Avg 1 11.5 12.8 12.5 17.0 12.0 10.9 12.3 15.1 11.8 11.4 13.1 10.2 9.9 14.2 16.3 11.8 10.7 13.4 14.8 10.2 12.1 8.4 11.1 13.8 13.4	Long 75t 69 43 82t 52 49 57 54 57 54 55 40 55 40 55 43 44t 57 45 45 45 45 45 45 45 45 45 45 45 45 45	TD 9 7 8 10 6 5 8 7 5 6 5 5 4 4 1 3 2 2 5 1 2 1 3 5 3
Rank 1) 2) 3) 4) 5) 6t) 6t) 8) 9) 10) 11) 12) 13) 14) 15) 16) 17) 18) 19) 20) 21) 22) 23) 24) 25)	Player, Team Hill, K.C. Kelce, K.C. (TE) Andrews, Bal. (TE) *Chase, Cin. D. Johnson, Pit. Allen, LA-C Diggs, Buf. Williams, LA-C Cooks, Hou. Brown, Bal. Pittman, Ind. Renfrow, L.V. *Waddle, Mia. Higgins, Cin. Claypool, Pit. Boyd, Cin. Gesicki, Mia. (TE) Sutton, Den. Bourne, N.E. Meyers, N.E. Waller, L.V. (TE) Beasley, Buf. M. Jones, Jac. T. Patrick, Den. A.J. Brown, Ten.	Yards 1178 1066 1062 1038 1028 1007 1007 964 945 909 889 877 849 835 765 707 685 670 667 664 643 640 624 621 615	Rec 102 83 85 61 86 92 82 64 80 80 68 86 59 47 60 64 55 64 45 65 46 45 46 40	Avg 1 11.5 12.8 12.5 17.0 12.0 10.9 12.3 15.1 11.8 11.4 13.1 10.2 9.9 14.2 16.3 11.8 10.7 13.4 14.8 10.7 13.4 14.8 10.2 12.1 8.4 11.1 13.8 13.4	Long 75t 69 43 82t 50t 42 57 54 57 54 59 40 55 40 55 43 33 29t 33 44t	TD 9 7 8 0 6 5 8 7 5 6 5 5 4 4 1 3 2 2 5 1 2 1 3 5 3 4
AFC Rank 1) 2) 3) 4) 5) 6t) 8) 9) 10) 11) 12) 13) 14) 15) 16) 17) 18) 19) 20) 21) 22) 23) 24) 25)	Player, Team Hill, K.C. Kelce, K.C. (TE) Andrews, Bal. (TE) *Chase, Cin. D. Johnson, Pit. Allen, LA-C Diggs, Buf. Williams, LA-C Cooks, Hou. Brown, Bal. Pittman, Ind. Renfrow, L.V. *Waddle, Mia. Higgins, Cin. Claypool, Pit. Boyd, Cin. Gesicki, Mia. (TE) Sutton, Den. Bourne, N.E. Meyers, N.E. Waller, L.V. (TE) Beasley, Buf. M. Jones, Jac. T. Patrick, Den. A.J. Brown, Ten.	Yards 1178 1066 1062 1038 1028 1007 1007 964 945 909 889 877 849 835 765 707 685 670 664 643 624 621 615	Rec 102 83 85 61 86 92 82 64 80 80 68 86 59 47 60 64 50 65 53 76 45 45 46 40 62	Avg 1 11.5 12.8 12.5 17.0 12.0 10.9 12.3 15.1 11.8 11.4 13.1 10.2 9.9 14.2 16.3 11.8 10.7 13.4 14.8 10.2 12.1 8.4 11.1 13.8 13.4	Long 75t 69 43 82t 50t 42 61 72t 57 54 57 59 56t 40 55 75t 38 32 44t 57 41	TD 9 7 8 10 6 5 8 7 5 6 5 5 4 4 1 3 2 2 5 1 2 1 3 5 3
Rank 1) 2) 3) 4) 5) 6t) 8) 9) 10) 11) 12) 13) 14) 15) 16) 17) 18) 19) 20) 21) 22) 23) 24) 25) 26) 27)	Player, Team Hill, K.C. Kelce, K.C. (TE) Andrews, Bal. (TE) *Chase, Cin. D. Johnson, Pit. Allen, LA-C Diggs, Buf. Williams, LA-C Cooks, Hou. Brown, Bal. Pittman, Ind. Renfrow, L.V. *Waddle, Mia. Higgins, Cin. Claypool, Pit. Boyd, Cin. Gesicki, Mia. (TE) Sutton, Den. Bourne, N.E. Meyers, N.E. Waller, L.V. (TE) Beasley, Buf. M. Jones, Jac. T. Patrick, Den. A.J. Brown, Ten. Sanders, Buf. Ekeler, LA-C (RB)	Yards 1178 1066 1062 1038 1028 1007 1007 964 945 909 889 877 849 835 765 707 685 670 664 643 640 624 621 606 558	Rec 102 83 85 61 86 92 82 64 80 86 86 59 47 60 64 50 55 53 76 65 55 55 56 45 56 56 56	Avg 1 11.5 12.8 12.5 17.0 12.0 10.9 12.3 15.1 11.8 11.4 13.1 10.2 9.9 14.2 16.3 11.8 10.7 13.4 14.8 10.2 12.1 8.4 11.1 13.8 13.4 15.2 9.0	Tong 75t 69 43 82t 52 49t 57 45 56 5 56 57 58 33 44t 57t 41 34 58 62t	TD 9 7 8 0 6 5 8 7 5 6 5 5 4 4 1 3 2 2 5 1 2 1 3 5 3 4 7
Rank 1) 2) 3) 4) 5) 6t) 6t) 8) 9) 10) 11) 12) 13) 14) 15) 16) 17) 18) 19) 20) 21) 22) 23) 24) 25) 26) 27) 28)	Player, Team Hill, K.C. Kelce, K.C. (TE) Andrews, Bal. (TE) *Chase, Cin. D. Johnson, Pit. Allen, LA-C Diggs, Buf. Williams, LA-C Cooks, Hou. Brown, Bal. Pittman, Ind. Renfrow, L.V. *Waddle, Mia. Higgins, Cin. Claypool, Pit. Boyd, Cin. Gesicki, Mia. (TE) Sutton, Den. Bourne, N.E. Meyers, N.E. Waller, L.V. (TE) Beasley, Buf. M. Jones, Jac. T. Patrick, Den. A.J. Brown, Ten. Sanders, Buf. Ekeler, LA-C (RB) Shenault, Jac.	Yards 1178 1066 1062 1038 1028 1007 1007 964 945 909 889 877 849 835 765 707 685 670 664 624 621 606 558 544	Rec 102 83 85 61 86 92 82 64 80 68 86 59 47 60 64 50 55 53 76 55 45 45 46 40 62 56 43	Avg 1 11.5 12.8 12.5 17.0 12.0 10.9 12.3 15.1 11.8 11.4 13.1 10.2 9.9 14.2 16.3 11.8 10.7 13.4 14.8 10.2 12.1 8.4 11.1 13.8 13.4 15.2 9.0 9.7 12.5	Tong 75t 69 43 82t 52 49t 57 54 55 56t 38 32 44t 57t 34 58	TD 9 7 8 0 6 5 8 7 5 6 5 5 4 4 1 3 2 2 5 1 2 1 3 5 3 4 7 0

AFC / THIRD-DOWN RECEIVING LEADERS

		DEKO				
Rank	Player, Team	Rec	Yards	Avg L	ong T	'D
1)	Hill, K.C.	29	419	14.4		3
2t)	Allen, LA-C	27		13.9		
2t)	Renfrow, L.V.	27	283	10.5	25	2
2t)	*Waddle, Mia.	27				1
5)	Cooks, Hou.	26		15.5	52	4
	D. Johnson, Pit.	25	352	14.1	50t	3
7)	Pittman, Ind.	23	354	15.4	57	1
8)	Boyd, Cin.	22	275	12.5	32	2
9)	Meyers, N.E.	21	239	11.4	27	0
10t)	*Chase, Cin.	19	326	17.2	82t	2
10t)	Kelce, K.C. (TE)	19	258	13.6	69	2
12t)	Andrews, Bal. (TE)	18		14.3	43	1
12t)	*Freiermuth, Pit. (TE)	18	121	6.7	14	2
14)	Brown, Bal.	17	169	9.9	42t	2
15t)	Claypool, Pit.	16	259	16.2	40	1
15t)	Diggs, Buf.	16	204	12.8	61	3
15t)	Shenault, Jac.	16	170	10.6	24	0
15t)	*Harris, Pit. (RB)	16	129	8.1	25t	2
15t)	Fant, Den. (TE)	16	121	7.6	12	1
20t)	Gesicki, Mia. (TE)	15	164			0
20t)	Bolden, N.E. (RB)	15	159	10.6	28	1
20t)	Beasley, Buf.	15	151	10.1	29t	1
	McNichols, Ten. (RB)	15	145	9.7	27	1
24t)	A.J. Brown, Ten.	14	142			1
24t)	Henry, N.E. (TE)	14				4
24t)	Firkser, Ten. (TE)	14	108	7.7	14	0
	Williams, LA-C	13		18.7	72t	2
	Higgins, Cin.	13		14.1		0
27t)	Cook, LA-C (TE)	13	147	11.3	23	3
27t)	T. Johnson, NY-J (RB)	13	126		22t	1
	Crowder, NY-J	12	109	9.⊥	21	0
31t)	Perine, Cin. (RB)	12	101	8.4	23	0
31t)	Ekeler, LA-C (RB)	12	83		14	1
34t)	M. Jones, Jac.	11	178	16.2	25t	1
34t)	T. Patrick, Den.	11	131	11.9	31	0
34t)	Arnold, CarJac. (TE)	11	124	11.3	28	0
34t)	*J. Williams, Den. (RB)	11	95	8 6		2
34t)	D. Johnson, Hou. (RB)	11		7.0		1
34t)	Gordon, Den. (RB)	11	74	6.7	21	1

	/ LEADING SCORERS, NONKICKER	_	D la	D	D - +	77.0	D+
Rank 1)	Player, Team Taylor, Ind. (RB)	19	Rush 17	Rec 2	Ret 0	X2 0	Pts 114
2)	Ekeler, LA-C (RB)	17		7	0	1	104
3)	Mixon, Cin. (RB)	14	12	2	0	0	84
4)	Henry, Ten. (RB)	10	10	0	0	1	62
	*Chase, Cin. (WR)	10	0	10	0	0	60
6t)	Gordon, Den. (RB)	9	7	2	0	0	54
	Harris, N.E. (RB) *Harris, Pit. (RB)	9 9	9 6	0 3	0	0 0	54 54
-	Henry, N.E. (TE)	9	0	9	0	0	54
	Hill, K.C. (WR)	9	0	9	0	0	54
	Andrews, Bal. (TE)	8	0	8	0	2	52
	Diggs, Buf. (WR) Kelce, K.C. (TE)	8 8	0 1	8 7	0	0	48
	Knox, Buf. (TE)	8	0	8	0	0 0	48 48
	J. Robinson, Jac. (RB)	8	8	0	0	0	48
16t)	*Freiermuth, Pit. (TE)	7	0	7	0	1	44
	Williams, LA-C (WR)	7	0	7	0	1	44
	Chubb, Cle. (RB)	7 7	6 3	1 4	0	0	42 42
	Gaskin, Mia. (RB) Jacobs, L.V. (RB)	7	3 7	0	0	0 0	42
	Tannehill, Ten. (QB)	7	7	0	0	0	42
	D. Johnson, Pit. (WR)	6	0	6	0	1	38
	Brown, Bal. (WR)	6	0	6	0	0	36
	Davis, Buf. (WR) *Moore, NY-J (WR)	6 6	0 1	6 5	0	0 0	36 36
	Darre. Williams, K.C. (RB)	6	4	2	0	0	36
	*J. Williams, Den. (RB)	6	3	3	0	0	36
	Edwards-Helaire, K.C. (RB)	5	3	2	0	1	32
28t)	Hunt, Cle. (RB)	5	5	0	0	1	32
AFC ,	/ LEADING SCORERS, KICKERS						
	Player, Team	PA'				Long	
1) 2t)	Folk, N.E. Bass, Buf.		35 34 42 24	•	.919		
,	Tucker, Bal.		42 24 27 29		.935		114
,	*McPherson, Cin.		39 24		.857		
5t)	Boswell, Pit.	23/	25 28		.903	56	107
5t)	Butker, K.C.		43 22		.880	56	107
5t) 8)	Carlson, L.V. Hopkins, WasLA-C		26 28 37 24		.903	56 50	107 105
	Bullock, Ten.	32/	37 2 1 35 22	/26		51	98
	McManus, Den.		29 21		.840		91
-	Sanders, Mia.		30 18		.750	51	83
12) 13)	Badgley, TenInd. McLaughlin, Cle.		37 13 30 15		.813	45 57	75 74
	*Ammendola, NY-J		30 13 15 13		.684		53
	Fairbairn, Hou.	10/	13 14	/17	.824		52
16)	Wright, Jac.	10/	12 13	/16	.813	56	49
	Blankenship, Ind.			/14			
	Vizcaino, LA-C Pineiro, NY-J			/ 7 / 4 1			
	Lambo, JacPit.				.000		
	*Kessman, NY-J			/ 0			0
AFC	/ TOUCHBACKS ON KICKOFFS						
	Player, Team	T	В				
1)	Hopkins, WasLA-C	5					
2)	McManus, Den.	5					
3) 4)	*McPherson, Cin. Butker, K.C.	5 5					
	Sanders, Mia.	4					
	Bass, Buf.	4	3				
7)	Sanchez, Ind.	4					
	Tucker, Bal.	4					
	Bullock, Ten. Carlson, L.V.	3	_				
11)	Boswell, Pit.	3					
12)	Bailey, N.E.	3					
	*Ammendola, NY-J	2					
14) 15)	McLaughlin, Cle. Fairbairn, Hou.	2 1					
16)	Vizcaino, LA-C	1					
17)	Cooke, Jac.	1	0				
	Mann, NY-J		8				
	Lambo, JacPit.		7				
	Folk, N.E. Badgley, TenInd.		4 2				
	Wright, Jac.		2				
23)	*Kessman, NY-J		1				

AFC / MOST YARDS FROM SCRIMMAGE

AFC	/ MOST YARDS FROM SCRIMMAGE		_			Receiving				
_ ,			Total	_		shing	-			_
	Player, Team		Att+Rec	_	Yards		_	Yards		Avg
1)	Taylor, Ind. (RB)	1854	306		1518		5.6	336	36	9.3
2)	Ekeler, LA-C (RB)	1347	235	5.7		173	4.6	558	62	9.0
3)	Mixon, Cin. (RB)	1298	291	4.5	1094		4.2		29	7.0
4)	*Harris, Pit. (RB)	1296	311	4.2		249	3.6	405	62	6.5
5)	Hill, K.C. (WR)	1272		11.6	94		11.8	1178		11.5
6)	*J. Williams, Den. (RB)	1103	208	5.3		170	4.8	288	38	7.6
7)	Henry, Ten. (RB)	1091	237	4.6		219	4.3		18	8.6
8)	D. Johnson, Pit. (WR)	1081		11.9	53	5		1028		12.0
9)	Kelce, K.C. (TE)	1070		12.7	4	1	4.0	1066		12.8
10)	Andrews, Bal. (TE)	1062		12.5	0	0		1062		12.5
11)	*Chase, Cin. (WR)	1059		15.6	21	7	3.0	1038		17.0
12)	Chubb, Cle. (RB)	1038	182	5.7			5.5	112	15	7.5
•	Allen, LA-C (WR)	1007		10.9	0	0		1007		10.9
	Diggs, Buf. (WR)	1007		12.3	0	0		1007		12.3
15)	J. Robinson, Jac. (RB)	979	192	5.1		161	4.7	222	31	7.2
16)	Cooks, Hou. (WR)	966		11.8	21	2	10.5	945	80	11.8
17)	Williams, LA-C (WR)	964	64	15.1	0	0		964	64	15.1
18)	Gordon, Den. (RB)	943	197	4.8	769	174	4.4	174	23	7.6
19)	Pittman, Ind. (WR)	930	72	12.9	41	4	10.3	889	68	13.1
20)	Brown, Bal. (WR)	914	81	11.3	5	1	5.0	909	80	11.4
21)	Renfrow, L.V. (WR)	884	88	10.0	7	2	3.5	877	86	10.2
22)	*Waddle, Mia. (WR)	852	88	9.7	3	2	1.5	849	86	9.9
23)	Harris, N.E. (RB)	838	177	4.7	754	164	4.6	84	13	6.5
24)	Higgins, Cin. (WR)	835	59	14.2	0	0		835	59	14.2
25)	Claypool, Pit. (WR)	828	58	14.3	63	11	5.7	765	47	16.3
26)	Singletary, Buf. (RB)	798	167	4.8	633	134	4.7	165	33	5.0
27)	Gaskin, Mia. (RB)	797	209	3.8	580	164	3.5	217	45	4.8
28)	Jacobs, L.V. (RB)	778	177	4.4	496	133	3.7	282	44	6.4
29)	Darre. Williams, K.C. (RB)	771	150	5.1	398	112	3.6	373	38	9.8
30t)	Bourne, N.E. (WR)	767	54	14.2	100	9	11.1	667	45	14.8
30t)	L. Jackson, Bal. (QB)	767	133	5.8	767	133	5.8	0	0	

AFC / LEADERS IN FIRST DOWNS Rank Player, Team

AFC / LEADERS IN FIRST DOWNS			
Rank Player, Team	Rush	Rec	Tot
1) Taylor, Ind. (RB)	93	10	103
2t) Ekeler, LA-C (RB)	46	27	73
2t) Hill, K.C. (WR)	4	69	73
4) *Harris, Pit. (RB)	50	19	69
5t) Andrews, Bal. (TE)	0	62	62
5t) Mixon, Cin. (RB)	53	9	62
7) *J. Williams, Den. (RB)	47	12	59
8t) Allen, LA-C (WR)	0	58	58
8t) Kelce, K.C. (TE)	1	57	58
10) Henry, Ten. (RB)	49	7	56
11) Diggs, Buf. (WR)	0	52	52
12t) Chubb, Cle. (RB)	45	6	51
12t) D. Johnson, Pit. (WR)	2	49	51
12t) *Waddle, Mia. (WR)	1	50	51
15t) Gordon, Den. (RB)	43	7	50
15t) J. Robinson, Jac. (RB)		9	
17) L. Jackson, Bal. (QB)	48	0	48
18) Pittman, Ind. (WR)	1	44	45
19) *Chase, Cin. (WR)	2	42	44
20t) Darre. Williams, K.C. (RB)	29	14	43
20t) Williams, LA-C (WR)	0	43	43
22) Cooks, Hou. (WR)	1	41	42
23t) Harris, N.E. (RB)	38	2	40
23t) Renfrow, L.V. (WR)	0	40	40
25t) Allen, Buf. (QB)	39	0	39
25t) *Michael Carter, NY-J (RB)	22	17	39
25t) Higgins, Cin. (WR)	0	39	39
28t) Gaskin, Mia. (RB)	25	12	37
28t) Jacobs, L.V. (RB)	28	9	
30t) Claypool, Pit. (WR)	4	32	36
30t) Singletary, Buf. (RB)	30	6	36

AFC / LEADING PUNTERS

AFC ,	/ LEADING PUNIERS												
										Opp	Ret	In	Net
Rank	Player, Team	No	Yards	Lg	Avg	TB	Blk	Dwn	OB	Ret	Yds	20	Avg
1)	Cole, L.V.	52	2655	71	51.1	6	0	3	5	25	317	22	42.7
2)	Bailey, N.E.	42	1980	71	47.1	5	3	6	7	12	101	20	39.5
3)	Cooke, Jac.	63	2967	68	47.1	1	1	8	8	20	161	28	43.5
4)	Huber, Cin.	56	2635	61	47.1	5	0	7	8	22	183	21	42.0
5)	Johnston, Hou.	75	3514	69	46.9	3	0	9	7	37	299	32	42.1
6)	Martin, Den.	56	2578	68	46.0	3	0	7	6	20	138	22	42.5
7)	Long, LA-C	40	1814	69	45.4	2	1	4	5	24	287	9	36.3
8)	Sanchez, Ind.	49	2211	79	45.1	1	0	7	5	24	155	21	41.6
9)	Koch, Bal.	58	2609	60	45.0	4	0	7	9	26	165	20	40.8
10)	Palardy, Mia.	64	2878	65	45.0	5	0	8	4	22	187	25	40.5
11)	Haack, Buf.	45	1993	63	44.3	6	1	6	7	15	91	16	38.7
12)	Gillan, Cle.	42	1842	65	43.9	1	0	3	7	19	162	15	39.5
13)	*Harvin, Pit.	62	2684	64	43.3	3	0	5	14	26	261	22	38.1

AFC / LEADING PUNTERS, NET AVERAGE

AFC	/ LEADING PUNTERS, NET	AVERA	AGE										
										Opp	Ret	In	Net
Rank	Player, Team	No	Yards	Lg	Avg	TB	Blk	Dwn	OB	Ret	Yds	20	Avg
1)	Cooke, Jac.	63	2967	68	47.1	1	1	8	8	20	161	28	43.5
2)	Cole, L.V.	52	2655	71	51.1	6	0	3	5	25	317	22	42.7
3)	Martin, Den.	56	2578	68	46.0	3	0	7	6	20	138	22	42.5
4)	Johnston, Hou.	75	3514	69	46.9	3	0	9	7	37	299	32	42.1
5)	Huber, Cin.	56	2635	61	47.1	5	0	7	8	22	183	21	42.0
6)	Sanchez, Ind.	49	2211	79	45.1	1	0	7	5	24	155	21	41.6
7)	Koch, Bal.	58	2609	60	45.0	4	0	7	9	26	165	20	40.8
8)	Palardy, Mia.	64	2878	65	45.0	5	0	8	4	22	187	25	40.5
9)	Bailey, N.E.	42	1980	71	47.1	5	3	6	7	12	101	20	39.5
10)	Gillan, Cle.	42	1842	65	43.9	1	0	3	7	19	162	15	39.5
11)	Haack, Buf.	45	1993	63	44.3	6	1	6	7	15	91	16	38.7
12)	*Harvin, Pit.	62	2684	64	43.3	3	0	5	14	26	261	22	38.1
13)	Long, LA-C	40	1814	69	45.4	2	1	4	5	24	287	9	36.3

AFC / PUNT RETURN LEADERS

Rank	Player, Team	Ret	FC	Yards	Avg	Long	TD
1)	Duvernay, Bal.	25	17	360	14.4	42	0
2)	Olszewski, N.E.	24	6	289	12.0	27	0
3)	Rogers, Ten.	23	18	242	10.5	55	0
4)	McCloud, Pit.	30	10	274	9.1	19	0
5)	Renfrow, L.V.	20	17	170	8.5	21	0
6)	D. Spencer, Den.	24	11	202	8.4	25	0
7)	Hines, Ind.	22	14	163	7.4	16	0
8)	*Felton, Cle.	32	2	227	7.1	24	0
9)	Phillips, Cin.	25	12	177	7.1	17	0

AFC / KICKOFF RETURN LEADERS

Rank	Player, Team	Ret	Yards	Avg	Long	TD
1)	Berrios, NY-J	23	659	28.7	79	0
2)	Pringle, K.C.	21	525	25.0	39	0
3)	Roberts, HouLA-C	33	815	24.7	75	0
4)	Duvernay, Bal.	22	541	24.6	47	0
5)	McKenzie, Buf.	24	584	24.3	75	0
6)	Agnew, Jac.	22	525	23.9	102t	1
7)	McCloud, Pit.	29	649	22.4	40	0

AFC .	/ LEADERS IN INTERCEPTIONS					
Rank	Player, Team	Int	Yards	Avg	Long	TD
1)	J. Jackson, N.E.	7	92	13.1	88t	1
2t)	Poyer, Buf.	5	87	17.4	26	0
2t)	Simmons, Den.	5	76	15.2	35	0
2t)	Byard, Ten.	5	66	13.2	24t	1
5t)	K. Moore, Ind.	4	78	19.5	32	0
5t)	*Surtain II, Den.	4	70	17.5	70t	1
5t)	Phillips, N.E.	4	39	9.8	26t	1
5t)	L. Wilson, Cin.	4	31	7.8	18	0
5t)	Howard, Mia.	4	17	4.3	16	0
10t)	D. Ward, Cle.	3	103	34.3	99t	1
10t)	Dugger, N.E.	3	80	26.7	37	0
10t)	Mathieu, K.C.	3	56	18.7	34t	1
10t)	L. Johnson, Hou.	3	47	15.7	32	0
10t)	Hyde, Buf.	3	37	12.3	26t	1
10t)	J. Johnson, Cle.	3	31	10.3	31	0
10t)	D. McCourty, N.E.	3	22	7.3	22	0
10t)	Averett, Bal.	3	21	7.0	21	0
10t)	Leonard, Ind.	3	5	1.7	4	0

AFC / LEADERS IN SACKS

AFC /	/ LEADERS IN SACKS	
Rank	Player, Team	Sacks
1)	T. Watt, Pit. (LB)	17.5
2)	Garrett, Cle. (DE)	15.0
3)	Hendrickson, Cin. (DE)	13.0
4)	Judon, N.E. (LB)	12.5
	Landry, Ten. (LB)	11.0
6)		9.5
7)	Ngakoue, L.V. (DE)	9.0
8)	*Phillips, Mia. (LB)	8.5
	Greenard, Hou. (DE)	8.0
	Hubbard, Cin. (DE)	7.5
	Simmons, Ten. (DE)	7.5
	Autry, Ten. (DE)	7.0
12t)	Heyward, Pit. (DE)	7.0
	Jones, K.C. (DE)	7.0
12t)	Ogbah, Mia. (DE)	7.0
12t)	Ogunjobi, Cin. (DT)	7.0
17)	Buckner, Ind. (DT)	6.5
	Bowser, Bal. (LB)	6.0
	Franklin-Myers, NY-J (DE)	
	Quinn. Williams, NY-J (DT)	
	Wormley, Pit. (DE)	6.0
22t)	J. Allen, Jac. (LB)	5.5
22t)	B. Hill, Cin. (DE)	5.5
22t)	D. Jones, Den. (DE)	5.5
25t)	Clowney, Cle. (DE)	5.0
25t)	Crosby, L.V. (DE)	5.0
25t)	Muhammad, Ind. (DE)	5.0
25t)	*Oweh, Bal. (LB)	5.0
25t)	Reed, Den. (LB)	5.0
25t)	Smoot, Jac. (DE)	5.0
25t)	Turay, Ind. (DE)	5.0
32)	Houston, Bal. (LB)	4.5
33t)	Addison, Buf. (DE)	4.0
33t)	Br. Jones, Mia. (DB)	4.0
33t)	Martin, Hou. (DE)	4.0
33t)	Nwosu, LA-C (LB)	4.0
33t)	Van Noy, N.E. (LB)	4.0

AFC / FUMBLE RECOVERIES			
Rank Player, Team	TotRec	OffRec	DefRec
lt) Carr, L.V.	4	4	0
<pre>1t) *Felton, Cle.</pre>	4	4	0
lt) Roethlisberger, Pit.	4	4	0
4t) Dulin, Ind.	3	1	2
4t) Firkser, Ten.	3	2	1
4t) *Holland, Mia.	3	3	0
4t) Leonard, Ind.	3	1	2
4t) *Mills, Hou.	3	3	0
4t) Simpson, L.V.	3	3	0
4t) T. Watt, Pit.	3	0	3
11t) Allen, Buf.	2	2	0
11t) Brissett, Mia.	2	2	0
11t) *Michael Carter, NY-J	2	0	2
11t) Davis, LA-C	2	0	2
11t) Duvernay, Bal.	2	2	0
11t) *Eichenberg, Mia.	2	2	0
11t) Howard, Mia.	2	0	2
11t) Hubbard, Cin.	2	0	2
11t) Hyde, Buf.	2	0	2
11t) L. Jackson, Bal.	2	2	0
11t) Br. Jones, Mia.	2	0	2
11t) Jones, LA-C	2	0	2
11t) Kirksey, Hou.	2	0	2
11t) *Lawrence, Jac.	2	2	0
11t) Leavitt, L.V.	2	1	1
11t) Mahomes, K.C.	2	2	0
11t) Mathieu, K.C.	2	0	2
11t) Milano, Buf.	2	0	2
11t) Mixon, Cin.	2	2	0
11t) Niemann, K.C.	2	0	2
11t) *Oweh, Bal.	2	0	2
11t) *Paye, Ind.	2	0	2
11t) Perryman, L.V.	2	0	2
11t) Philon, L.V.	2	0	2
11t) Pratt, Cin.	2	0	2
11t) Rankins, NY-J	2	0	2
11t) Rogers, Ten.	2	2	0
11t) Sieler, Mia.	2	0	2
11t) Singletary, Buf.	2	2	0
11t) J. Smith, N.E.	2	2	0
11t) Tagovailoa, Mia.	2	2	0
11t) Taylor, Ind.	2	2	0
11t) T. Taylor, Hou.	2	2	0
11t) *Z. Wilson, NY-J	2	2	0

	/ OFFENSIVE FUMBLE RECOVER:		,	_	_	
	Player, Team		Yards	_	_	
•	Carr, L.V.	4		0.0		0
	*Felton, Cle.	4		0.0		0
1t)	Roethlisberger, Pit.	4	0	0.0	0	0
4t)	*Holland, Mia.	3	3	1.0	3	0
4t)	*Mills, Hou.	3	0	0.0	0	0
4t)	Simpson, L.V.	3	0	0.0	0	0
7t)	Duvernay, Bal.	2	2	1.0	2t	1
7t)	Allen, Buf.	2	0	0.0	0	0
7t)	Brissett, Mia.	2	0	0.0	0	0
7t)	*Eichenberg, Mia.	2	0	0.0	0	0
7t)	L. Jackson, Bal.	2	0	0.0	0	0
7t)	*Lawrence, Jac.	2	0	0.0	0	0
7t)	Mahomes, K.C.	2	0	0.0	0	0
7t)	Mixon, Cin.	2	0	0.0	0	0
7t)	Rogers, Ten.	2	0	0.0	0	0
7t)	Singletary, Buf.	2	0	0.0	0	0
7t)	J. Smith, N.E.	2	0	0.0	0	0
7t)	Tagovailoa, Mia.	2	0	0.0	0	0
7t)	Taylor, Ind.	2	0	0.0	0	0
7t)	T. Taylor, Hou.	2	0	0.0	0	0
	*Z. Wilson, NY-J	2	0	0.0	0	0
	Firkser, Ten.	2	-7	-3.5	0t	1
AFC /	/ DEFENSIVE FUMBLE RECOVER:	[ES				
Rank	Player, Team	Ret	Yards	Avg	Long	TD
1)	T. Watt, Pit.	3	0	0.0	0	0
2t)	Howard, Mia.	2	49	24.5	49t	1
2t)	Hubbard, Cin.	2	43	21.5	43	0
2t)	Davis, LA-C	2	34	17.0	20	0
2+)	Leonard Ind	2	29	14 5	21	Λ

AFC	/ DEFENSIVE FUMBLE RECOVERI	ES					
Rank	Player, Team	Ret	Yards	Avg	Long	\mathtt{TD}	
1)	T. Watt, Pit.	3	0	0.0	0	0	
2t)	Howard, Mia.	2	49	24.5	49t	1	
2t)	Hubbard, Cin.	2	43	21.5	43	0	
2t)	Davis, LA-C	2	34	17.0	20	0	
2t)	Leonard, Ind.	2	29	14.5	21	0	
2t)	Hyde, Buf.	2	16	8.0	16	0	
2t)	Mathieu, K.C.	2	14	7.0	14	0	
2t)	Br. Jones, Mia.	2	3	1.5	3	0	
2t)	Perryman, L.V.	2	2	1.0	1	0	
2t)	Philon, L.V.	2	2	1.0	2	0	
2t)	*Michael Carter, NY-J	2	0	0.0	0	0	
2t)	Dulin, Ind.	2	0	0.0	0t	1	
2t)	Jones, LA-C	2	0	0.0	0	0	
2t)	Milano, Buf.	2	0	0.0	0	0	
2t)	Niemann, K.C.	2	0	0.0	0	0	
2t)	*Oweh, Bal.	2	0	0.0	0	0	
2t)	*Paye, Ind.	2	0	0.0	0	0	
2t)	Pratt, Cin.	2	0	0.0	0	0	
2t)	Rankins, NY-J	2	0	0.0	0	0	
2t)	Sieler, Mia.	2	0	0.0	0	0	
2t)	Kirksey, Hou.	2	-1	-0.5	0	0	

NFC / LEADING PASSERS										
Dlarrow Hoom	7++ Co		Pct	Av	_	Pct	Tona	T == +		Rating
Player, Team Aa. Rodgers, G.B.	Att Co 441 2	-	omp Yd 7.8 348		n TD 1 30		Long 3 75t	int 4		Points 110.4
Stafford, LA-R			7.3 389		3 33		1 79t	9		108.4
Wilson, Sea.			6.6 230		2 16	5.6		4		103.7
Cousins, Min.			6.9 356		8 27		7 64t	5		103.5
K. Murray, Ariz	361 2	52 69	9.8 303	89 8.4	2 20	5.5	5 77t	10	2.8	102.3
Garoppolo, S.F.	374 2	52 6'	7.4 317	2 8.4	8 18	4.8	3 83	8	2.1	100.7
Brady, T.B.			7.1 434		2 36	6.0	0 62t	11	1.8	100.4
Prescott, Dal.			8.5 359		1 25		L 51	10	2.0	98.1
Ryan, Atl.			7.5 334		6 18		3 64	11	2.3	90.3
Goff, Det.			7.0 300		8 17		7 63t	8	1.7	90.0
Heinicke, Was.			6.5 293 4.3 242		1 19	4.5		12 7	2.9 1.9	89.9 84.8
D. Jones, NY-G Hurts, Phi.			4.3 242 0.1 243		4 13		7 91	8	2.3	83.9
Darnold, Car.			9.5 198			2.3		11	3.6	71.3
*Fields, Chi.			7.6 158				5 64	10	4.3	69.3
NFC / LEADING PASSERS, I	RANKS									
			Pct	Av		Pct	T	T t-		Rating
Player, Team Aa. Rodgers, G.B.		mp Co 7	omp Yd		n TD	TD 2	Long	Int 1t	Int 1	Points 1
Stafford, LA-R		, 5	6 2			1		8	6	2
Wilson, Sea.	14 1		10 13		. 11	5		1t	3	3
Cousins, Min.		4	9 4			4		3	2	4
K. Murray, Ariz		9t	1 8	3 2	6	6		9t	12	5
Garoppolo, S.F.		9t	5 7			8		5t	9	6
Brady, T.B.		1	7 1	_		3		12t	5	7
Prescott, Dal.		2	2 3		_	7		9t	8	8
Ryan, Atl.		3	4 6			10		12t	11	9
Goff, Det.		6	8 9	_	10	12		5t	4	10
Heinicke, Was.		_	11 10			9		15 4	13 7	11
D. Jones, NY-G Hurts, Phi.	10t 1 12 1		12 12 13 11		14	13 11		4 5t	10	12 13
Darnold, Car.	13 1		13 11 $14 14$. 13 : 16	15		12t	14	13 14
*Fields, Chi.	15 1		15 15		17t	14		9t	15	15
,										
NFC / FOURTH-QUARTER PAS										
Rank Player, Team	Att				YPA	TD	TD%	Int		Rating
Rank Player, Team 1) Stafford, LA-R	Att 105	Comp 73	69.5	802	7.64	8	7.6	0	0.0	117.2
Rank Player, Team 1) Stafford, LA-R 2) Siemian, N.O.	Att 105 65	Comp 73 45	69.5 69.2	802 461	7.64 7.09	8 6	7.6 9.2	0 1	0.0 1.5	117.2 113.7
Rank Player, Team 1) Stafford, LA-R 2) Siemian, N.O. 3) Aa. Rodgers, G.B.	Att 105 65 82	Comp 73 45 51	69.5 69.2 62.2	802 461 696	7.64 7.09 8.49	8 6 6	7.6 9.2 7.3	0 1 0	0.0 1.5 0.0	117.2 113.7 113.7
Rank Player, Team 1) Stafford, LA-R 2) Siemian, N.O. 3) Aa. Rodgers, G.B. 4) K. Murray, Ariz	Att 105 65 82 77	Comp 73 45 51 54	69.5 69.2 62.2 70.1	802 461 696 677	7.64 7.09 8.49 8.79	8 6 6 3	7.6 9.2 7.3 3.9	0 1 0 1	0.0 1.5 0.0 1.3	117.2 113.7 113.7 104.7
Rank Player, Team 1) Stafford, LA-R 2) Siemian, N.O. 3) Aa. Rodgers, G.B. 4) K. Murray, Ariz 5) Hurts, Phi.	Att 105 65 82 77 94	Comp 73 45 51 54 56	69.5 69.2 62.2 70.1 59.6	802 461 696 677 660	7.64 7.09 8.49 8.79 7.02	8 6 6 3 5	7.6 9.2 7.3 3.9 5.3	0 1 0 1 0	0.0 1.5 0.0 1.3 0.0	117.2 113.7 113.7 104.7 98.7
Rank Player, Team 1) Stafford, LA-R 2) Siemian, N.O. 3) Aa. Rodgers, G.B. 4) K. Murray, Ariz 5) Hurts, Phi. 6) Wilson, Sea.	Att 105 65 82 77 94 77	Comp 73 45 51 54 56 50	69.5 69.2 62.2 70.1 59.6 64.9	802 461 696 677 660 560	7.64 7.09 8.49 8.79 7.02 7.27	8 6 6 3 5 4	7.6 9.2 7.3 3.9 5.3 5.2	0 1 0 1 0	0.0 1.5 0.0 1.3 0.0	117.2 113.7 113.7 104.7 98.7 98.4
Rank Player, Team 1) Stafford, LA-R 2) Siemian, N.O. 3) Aa. Rodgers, G.B. 4) K. Murray, Ariz 5) Hurts, Phi. 6) Wilson, Sea. 7) Cousins, Min.	Att 105 65 82 77 94	Comp 73 45 51 54 56	69.5 69.2 62.2 70.1 59.6 64.9 66.4	802 461 696 677 660 560 1089	7.64 7.09 8.49 8.79 7.02 7.27 7.62	8 6 6 3 5	7.6 9.2 7.3 3.9 5.3 5.2 3.5	0 1 0 1 0	0.0 1.5 0.0 1.3 0.0 1.3	117.2 113.7 113.7 104.7 98.7 98.4 95.0
Rank Player, Team 1) Stafford, LA-R 2) Siemian, N.O. 3) Aa. Rodgers, G.B. 4) K. Murray, Ariz 5) Hurts, Phi. 6) Wilson, Sea. 7) Cousins, Min. 8) Brady, T.B.	Att 105 65 82 77 94 77 143	Comp 73 45 51 54 56 50 95	69.5 69.2 62.2 70.1 59.6 64.9	802 461 696 677 660 560	7.64 7.09 8.49 8.79 7.02 7.27	8 6 3 5 4 5	7.6 9.2 7.3 3.9 5.3 5.2	0 1 0 1 0 1 2	0.0 1.5 0.0 1.3 0.0	117.2 113.7 113.7 104.7 98.7 98.4
Rank Player, Team 1) Stafford, LA-R 2) Siemian, N.O. 3) Aa. Rodgers, G.B. 4) K. Murray, Ariz 5) Hurts, Phi. 6) Wilson, Sea. 7) Cousins, Min. 8) Brady, T.B.	Att 105 65 82 77 94 77 143	Comp 73 45 51 54 56 50 95	69.5 69.2 62.2 70.1 59.6 64.9 66.4 64.9	802 461 696 677 660 560 1089 943	7.64 7.09 8.49 8.79 7.02 7.27 7.62 7.04	8 6 6 3 5 4 5 6	7.6 9.2 7.3 3.9 5.3 5.2 3.5 4.5 3.7	0 1 0 1 0 1 2 2 2 3	0.0 1.5 0.0 1.3 0.0 1.3 1.4 1.5 3.7	117.2 113.7 113.7 104.7 98.7 98.4 95.0 94.2
Rank Player, Team 1) Stafford, LA-R 2) Siemian, N.O. 3) Aa. Rodgers, G.B. 4) K. Murray, Ariz 5) Hurts, Phi. 6) Wilson, Sea. 7) Cousins, Min. 8) Brady, T.B. 9) Garoppolo, S.F. 10) Prescott, Dal. 11) Darnold, Car.	Att 105 65 82 77 94 77 143 134 81 115	73 45 51 54 56 50 95 87 53 75	69.5 69.2 62.2 70.1 59.6 64.9 66.4 64.9 65.4	802 461 696 677 660 560 1089 943 675 833 529	7.64 7.09 8.49 8.79 7.02 7.27 7.62 7.04 8.33 7.24 6.96	8 6 6 3 5 4 5 6 3 5	7.6 9.2 7.3 3.9 5.3 5.2 3.5 4.5 3.7 4.3 3.9	0 1 0 1 0 1 2 2 2 3	0.0 1.5 0.0 1.3 0.0 1.3 1.4 1.5 3.7	117.2 113.7 113.7 104.7 98.7 98.4 95.0 94.2 88.2 86.6 84.8
Rank Player, Team 1) Stafford, LA-R 2) Siemian, N.O. 3) Aa. Rodgers, G.B. 4) K. Murray, Ariz 5) Hurts, Phi. 6) Wilson, Sea. 7) Cousins, Min. 8) Brady, T.B. 9) Garoppolo, S.F. 10) Prescott, Dal. 11) Darnold, Car. 12) Smith, Sea.	Att 105 65 82 77 94 77 143 134 81 115 76 38	Comp 73 45 51 54 56 50 95 87 53 75 47 25	69.5 69.2 62.2 70.1 59.6 64.9 66.4 64.9 65.4 65.2 61.8 65.8	802 461 696 677 660 560 1089 943 675 833 529 242	7.64 7.09 8.49 8.79 7.02 7.27 7.62 7.04 8.33 7.24 6.96 6.37	8 6 6 3 5 4 5 6 3 5 3	7.6 9.2 7.3 3.9 5.3 5.2 3.5 4.5 3.7 4.3 3.9 2.6	0 1 0 1 0 1 2 2 2 3	0.0 1.5 0.0 1.3 0.0 1.3 1.4 1.5 3.7 3.5 2.6 2.6	117.2 113.7 113.7 104.7 98.7 98.4 95.0 94.2 88.2 86.6 84.8 81.3
Rank Player, Team 1) Stafford, LA-R 2) Siemian, N.O. 3) Aa. Rodgers, G.B. 4) K. Murray, Ariz 5) Hurts, Phi. 6) Wilson, Sea. 7) Cousins, Min. 8) Brady, T.B. 9) Garoppolo, S.F. 10) Prescott, Dal. 11) Darnold, Car. 12) Smith, Sea. 13) Ryan, Atl.	Att 105 65 82 77 94 77 143 134 81 115 76 38	Comp 73 45 51 54 56 50 95 87 53 75 47 25 80	69.5 69.2 62.2 70.1 59.6 64.9 66.4 64.9 65.4 65.2 61.8 65.8 67.8	802 461 696 677 660 560 1089 943 675 833 529 242 869	7.64 7.09 8.49 8.79 7.02 7.27 7.62 7.04 8.33 7.24 6.96 6.37 7.36	8 6 6 3 5 4 5 6 3 5 4 5 6 3	7.6 9.2 7.3 3.9 5.3 5.2 3.5 4.5 3.7 4.3 3.9 2.6 3.4	0 1 0 1 0 1 2 2 3 4 2 1 6	0.0 1.5 0.0 1.3 0.0 1.3 1.4 1.5 3.7 3.5 2.6 2.6 5.1	117.2 113.7 113.7 104.7 98.7 98.4 95.0 94.2 88.2 86.6 84.8 81.3 79.4
Rank Player, Team 1) Stafford, LA-R 2) Siemian, N.O. 3) Aa. Rodgers, G.B. 4) K. Murray, Ariz 5) Hurts, Phi. 6) Wilson, Sea. 7) Cousins, Min. 8) Brady, T.B. 9) Garoppolo, S.F. 10) Prescott, Dal. 11) Darnold, Car. 12) Smith, Sea. 13) Ryan, Atl. 14) Heinicke, Was.	Att 105 65 82 77 94 77 143 134 81 115 76 38 118 126	Comp 73 45 51 54 56 50 95 87 53 75 47 25 80 82	69.5 69.2 62.2 70.1 59.6 64.9 66.4 64.9 65.4 65.2 61.8 65.8 67.8 65.1	802 461 696 677 660 560 1089 943 675 833 529 242 869 864	7.64 7.09 8.49 8.79 7.02 7.27 7.62 7.04 8.33 7.24 6.96 6.37 7.36 6.86	8 6 6 3 5 4 5 6 3 5 4 5 6 3 5	7.6 9.2 7.3 3.9 5.3 5.2 3.5 4.5 3.7 4.3 3.9 2.6 3.4 4.0	0 1 0 1 0 1 2 2 3 4 2 1 6 6	0.0 1.5 0.0 1.3 0.0 1.3 1.4 1.5 3.7 3.5 2.6 2.6 5.1 4.8	117.2 113.7 113.7 104.7 98.7 98.4 95.0 94.2 88.2 86.6 84.8 81.3 79.4 78.3
Rank Player, Team 1) Stafford, LA-R 2) Siemian, N.O. 3) Aa. Rodgers, G.B. 4) K. Murray, Ariz 5) Hurts, Phi. 6) Wilson, Sea. 7) Cousins, Min. 8) Brady, T.B. 9) Garoppolo, S.F. 10) Prescott, Dal. 11) Darnold, Car. 12) Smith, Sea. 13) Ryan, Atl. 14) Heinicke, Was. 15) Goff, Det.	Att 105 65 82 77 94 77 143 134 81 115 76 38 118 126 173	Comp 73 45 51 54 56 50 95 87 53 75 47 25 80 82 113	69.5 69.2 62.2 70.1 59.6 64.9 66.4 64.9 65.4 65.2 61.8 65.8 65.8 65.1 65.3	802 461 696 677 660 560 1089 943 675 833 529 242 869 864 1061	7.64 7.09 8.49 8.79 7.02 7.27 7.62 7.04 8.33 7.24 6.96 6.37 7.36 6.86 6.13	8 6 6 3 5 4 5 6 3 5 3 1 4 5 3	7.6 9.2 7.3 3.9 5.3 5.2 3.5 4.5 3.7 4.3 3.9 2.6 3.4 4.0 1.7	0 1 0 1 0 1 2 2 3 4 2 1 6 6 5	0.0 1.5 0.0 1.3 0.0 1.3 1.4 1.5 3.7 3.5 2.6 2.6 5.1 4.8 2.9	117.2 113.7 113.7 104.7 98.7 98.4 95.0 94.2 88.2 86.6 84.8 81.3 79.4 78.3 75.8
Rank Player, Team 1) Stafford, LA-R 2) Siemian, N.O. 3) Aa. Rodgers, G.B. 4) K. Murray, Ariz 5) Hurts, Phi. 6) Wilson, Sea. 7) Cousins, Min. 8) Brady, T.B. 9) Garoppolo, S.F. 10) Prescott, Dal. 11) Darnold, Car. 12) Smith, Sea. 13) Ryan, Atl. 14) Heinicke, Was. 15) Goff, Det. 16) D. Jones, NY-G	Att 105 65 82 77 94 77 143 134 81 115 76 38 118 126 173 111	Comp 73 45 51 54 56 50 95 87 53 75 47 25 80 82 113 62	69.5 69.2 62.2 70.1 59.6 64.9 66.4 64.9 65.4 65.2 61.8 65.8 67.8 65.1 65.3 55.9	802 461 696 677 660 560 1089 943 675 833 529 242 869 864 1061 591	7.64 7.09 8.49 8.79 7.02 7.62 7.04 8.33 7.24 6.96 6.37 7.36 6.86 6.13 5.32	8 6 6 3 5 4 5 6 3 1 4 5 3 2	7.6 9.2 7.3 3.9 5.3 5.2 3.5 4.5 3.7 4.3 3.9 2.6 3.4 4.0 1.7 1.8	0 1 0 1 0 1 2 2 3 4 2 1 6 6 5 1	0.0 1.5 0.0 1.3 0.0 1.3 1.4 1.5 3.7 3.5 2.6 2.6 5.1 4.8 2.9 0.9	117.2 113.7 113.7 104.7 98.7 98.4 95.0 94.2 86.6 84.8 81.3 79.4 78.3 75.8 73.1
Rank Player, Team 1) Stafford, LA-R 2) Siemian, N.O. 3) Aa. Rodgers, G.B. 4) K. Murray, Ariz 5) Hurts, Phi. 6) Wilson, Sea. 7) Cousins, Min. 8) Brady, T.B. 9) Garoppolo, S.F. 10) Prescott, Dal. 11) Darnold, Car. 12) Smith, Sea. 13) Ryan, Atl. 14) Heinicke, Was. 15) Goff, Det. 16) D. Jones, NY-G 17) Dalton, Chi.	Att 105 65 82 77 94 77 143 134 81 115 76 38 118 126 173 111 55	73 45 51 54 56 50 95 87 53 75 47 25 80 81 113 62 30	69.5 69.2 62.2 70.1 59.6 64.9 66.4 64.9 65.2 61.8 65.8 65.8 65.1 65.3 55.9 54.5	802 461 696 677 660 560 1089 943 675 833 529 242 869 864 1061 591 311	7.64 7.09 8.49 8.79 7.02 7.62 7.04 8.33 7.24 6.96 6.37 7.36 6.86 6.13 5.32 5.65	8 6 6 3 5 4 5 6 3 1 4 5 3 2 2	7.6 9.2 7.3 3.9 5.3 5.2 3.5 4.5 3.7 4.3 3.9 2.6 3.4 4.0 1.7 1.8 3.6	0 1 0 1 0 1 2 2 3 4 2 1 6 6 5 1 2	0.0 1.5 0.0 1.3 0.0 1.3 1.4 1.5 3.7 3.5 2.6 2.6 5.1 4.8 2.9 0.9 3.6	117.2 113.7 113.7 104.7 98.7 98.4 95.0 94.2 88.2 86.6 84.8 81.3 79.4 78.3 75.8 73.1 68.1
Rank Player, Team 1) Stafford, LA-R 2) Siemian, N.O. 3) Aa. Rodgers, G.B. 4) K. Murray, Ariz 5) Hurts, Phi. 6) Wilson, Sea. 7) Cousins, Min. 8) Brady, T.B. 9) Garoppolo, S.F. 10) Prescott, Dal. 11) Darnold, Car. 12) Smith, Sea. 13) Ryan, Atl. 14) Heinicke, Was. 15) Goff, Det. 16) D. Jones, NY-G 17) Dalton, Chi. 18) *Fields, Chi.	Att 105 65 82 77 94 77 143 134 81 115 76 38 118 126 173 111 55 66	Comp 73 45 51 54 56 50 95 87 53 75 47 25 80 81 31 62 30 38	69.5 69.2 70.1 59.6 64.9 66.4 64.9 65.2 61.8 65.8 65.8 65.1 65.3 55.9 54.5	802 461 696 677 660 560 1089 943 675 833 529 242 869 864 1061 591 311 415	7.64 7.09 8.49 8.79 7.02 7.62 7.04 8.33 7.24 6.96 6.37 7.36 6.86 6.13 5.32 5.65 6.29	8 6 6 3 5 4 5 6 3 1 4 5 3 2 2 2 2	7.6 9.2 7.3 3.9 5.3 5.2 3.5 4.5 3.7 4.3 3.9 2.6 3.4 4.0 1.7 1.8 3.6 3.0	0 1 0 1 0 1 2 2 3 4 2 1 6 6 5 1 2 4	0.0 1.5 0.0 1.3 0.0 1.3 1.4 1.5 3.7 3.5 2.6 2.6 5.1 4.8 2.9 0.9 3.6 6.1	117.2 113.7 113.7 104.7 98.7 98.4 95.0 94.2 88.2 86.6 84.8 81.3 79.4 78.3 75.8 73.1 68.1 61.1
Rank Player, Team 1) Stafford, LA-R 2) Siemian, N.O. 3) Aa. Rodgers, G.B. 4) K. Murray, Ariz 5) Hurts, Phi. 6) Wilson, Sea. 7) Cousins, Min. 8) Brady, T.B. 9) Garoppolo, S.F. 10) Prescott, Dal. 11) Darnold, Car. 12) Smith, Sea. 13) Ryan, Atl. 14) Heinicke, Was. 15) Goff, Det. 16) D. Jones, NY-G 17) Dalton, Chi.	Att 105 65 82 77 94 77 143 134 81 115 76 38 118 126 173 111 55	73 45 51 54 56 50 95 87 53 75 47 25 80 81 113 62 30	69.5 69.2 70.1 59.6 64.9 66.4 64.9 65.2 61.8 65.8 65.8 65.1 65.3 55.9 54.5 57.6 39.5	802 461 696 677 660 560 1089 943 675 833 529 242 869 864 1061 591 311	7.64 7.09 8.49 8.79 7.02 7.62 7.04 8.33 7.24 6.96 6.37 7.36 6.86 6.13 5.32 5.65	8 6 6 3 5 4 5 6 3 1 4 5 3 2 2	7.6 9.2 7.3 3.9 5.3 5.2 3.5 4.5 3.7 4.3 3.9 2.6 3.4 4.0 1.7 1.8 3.6	0 1 0 1 0 1 2 2 3 4 2 1 6 6 5 1 2	0.0 1.5 0.0 1.3 0.0 1.3 1.4 1.5 3.7 3.5 2.6 2.6 5.1 4.8 2.9 0.9 3.6	117.2 113.7 113.7 104.7 98.7 98.4 95.0 94.2 88.2 86.6 84.8 81.3 79.4 78.3 75.8 73.1 68.1
Rank Player, Team 1) Stafford, LA-R 2) Siemian, N.O. 3) Aa. Rodgers, G.B. 4) K. Murray, Ariz 5) Hurts, Phi. 6) Wilson, Sea. 7) Cousins, Min. 8) Brady, T.B. 9) Garoppolo, S.F. 10) Prescott, Dal. 11) Darnold, Car. 12) Smith, Sea. 13) Ryan, Atl. 14) Heinicke, Was. 15) Goff, Det. 16) D. Jones, NY-G 17) Dalton, Chi. 18) *Fields, Chi. 19) Walker, Car. 20) Glennon, NY-G	Att 105 65 82 77 94 77 143 134 81 115 76 38 118 126 173 111 55 66 38 49	Comp 73 45 51 54 56 50 95 87 53 75 47 25 80 82 113 62 30 38 15	69.5 69.2 70.1 59.6 64.9 66.4 64.9 65.2 61.8 65.8 65.1 65.3 55.9 54.5 57.6 39.5	802 461 696 677 660 560 1089 943 675 833 529 242 869 864 1061 591 311 415 196	7.64 7.09 8.49 8.79 7.02 7.62 7.04 8.33 7.24 6.96 6.37 7.36 6.86 6.13 5.32 5.65 6.29 5.16	8 6 6 3 5 4 5 6 3 1 4 5 3 2 2 2 1	7.6 9.2 7.3 3.9 5.3 5.2 3.5 4.5 3.7 4.3 3.9 2.6 3.4 4.0 1.7 1.8 3.6 3.0 2.6	0 1 0 1 2 2 2 3 4 2 1 6 6 5 1 2 4 1	0.0 1.5 0.0 1.3 0.0 1.3 1.4 1.5 3.7 3.5 2.6 2.6 5.1 4.8 2.9 0.9 3.6 6.1 2.6	117.2 113.7 113.7 104.7 98.7 98.4 95.0 94.2 88.2 86.6 84.8 81.3 79.4 78.3 75.8 73.1 68.1 61.1 54.3
Rank Player, Team 1) Stafford, LA-R 2) Siemian, N.O. 3) Aa. Rodgers, G.B. 4) K. Murray, Ariz 5) Hurts, Phi. 6) Wilson, Sea. 7) Cousins, Min. 8) Brady, T.B. 9) Garoppolo, S.F. 10) Prescott, Dal. 11) Darnold, Car. 12) Smith, Sea. 13) Ryan, Atl. 14) Heinicke, Was. 15) Goff, Det. 16) D. Jones, NY-G 17) Dalton, Chi. 18) *Fields, Chi. 19) Walker, Car. 20) Glennon, NY-G	Att 105 65 82 77 94 77 143 134 81 115 76 38 118 126 173 111 55 66 38 49	Comp 73 45 51 54 56 50 95 87 53 75 47 25 80 82 113 62 30 38 15 26	69.5 69.2 70.1 59.6 64.9 66.4 64.9 65.2 61.8 65.8 65.8 65.1 65.3 55.9 54.5 57.6 39.5 53.1	802 461 696 677 660 560 1089 943 675 833 529 242 869 864 1061 591 311 415 196 266	7.64 7.09 8.49 8.79 7.02 7.27 7.62 7.04 8.33 7.24 6.96 6.37 7.36 6.86 6.13 5.32 5.65 6.29 5.16 5.43	8 6 6 3 5 4 5 6 3 1 4 5 3 2 2 2 2 1 2	7.6 9.2 7.3 3.9 5.3 5.2 3.5 4.5 3.7 4.3 3.9 2.6 3.4 4.0 1.7 1.8 3.6 3.6 4.1	0 1 0 1 2 2 3 4 2 1 6 6 5 1 2 4	0.0 1.5 0.0 1.3 0.0 1.3 1.4 1.5 3.7 3.5 2.6 2.6 5.1 4.8 2.9 0.9 3.6 6.1 2.6 8.2	117.2 113.7 113.7 104.7 98.7 98.4 95.0 94.2 88.2 86.6 84.8 81.3 79.4 78.3 75.8 73.1 68.1 61.1 54.3 48.5
Rank Player, Team 1) Stafford, LA-R 2) Siemian, N.O. 3) Aa. Rodgers, G.B. 4) K. Murray, Ariz 5) Hurts, Phi. 6) Wilson, Sea. 7) Cousins, Min. 8) Brady, T.B. 9) Garoppolo, S.F. 10) Prescott, Dal. 11) Darnold, Car. 12) Smith, Sea. 13) Ryan, Atl. 14) Heinicke, Was. 15) Goff, Det. 16) D. Jones, NY-G 17) Dalton, Chi. 18) *Fields, Chi. 19) Walker, Car. 20) Glennon, NY-G NFC / THIRD-DOWN PASSING Rank Player, Team	Att 105 65 82 77 94 77 143 134 81 115 76 38 118 126 173 111 55 66 38 49 G LEADERS Att	Comp 73 45 51 54 56 50 95 87 53 75 47 25 80 82 113 62 30 38 15 26	69.5 69.2 62.2 70.1 59.6 64.9 65.4 65.2 61.8 65.8 65.3 55.9 54.5 57.6 39.5 53.1	802 461 696 677 660 560 1089 943 675 833 529 242 869 864 1061 591 311 415 196 266	7.64 7.09 8.49 8.79 7.02 7.27 7.62 7.04 8.33 7.24 6.96 6.37 7.36 6.86 6.13 5.32 5.65 6.29 5.16 5.43	8 6 6 3 5 4 5 6 3 1 4 5 3 2 2 2 2 1 2	7.6 9.2 7.3 3.9 5.3 5.2 3.5 4.5 3.7 4.3 3.9 2.6 3.4 4.0 1.7 1.8 3.6 3.6 4.1	0 1 0 1 2 2 3 4 2 1 6 6 5 1 2 4 1 4	0.0 1.5 0.0 1.3 0.0 1.3 1.4 1.5 3.7 3.5 2.6 5.1 4.8 2.9 0.9 3.6 6.1 2.6 8.2	117.2 113.7 113.7 104.7 98.7 98.4 95.0 94.2 86.6 84.8 81.3 79.4 78.3 75.8 73.1 68.1 61.1 54.3 48.5
Rank Player, Team 1) Stafford, LA-R 2) Siemian, N.O. 3) Aa. Rodgers, G.B. 4) K. Murray, Ariz 5) Hurts, Phi. 6) Wilson, Sea. 7) Cousins, Min. 8) Brady, T.B. 9) Garoppolo, S.F. 10) Prescott, Dal. 11) Darnold, Car. 12) Smith, Sea. 13) Ryan, Atl. 14) Heinicke, Was. 15) Goff, Det. 16) D. Jones, NY-G 17) Dalton, Chi. 18) *Fields, Chi. 19) Walker, Car. 20) Glennon, NY-G NFC / THIRD-DOWN PASSING Rank Player, Team 1) K. Murray, Ariz	Att 105 65 82 77 94 77 143 134 81 115 76 38 118 126 173 111 55 66 38 49	73 45 51 54 56 50 95 87 53 75 47 25 80 82 113 62 30 38 15 26	69.5 69.2 70.1 59.6 64.9 66.4 64.9 65.4 65.2 61.8 65.8 65.1 65.3 55.9 54.5 57.6 39.5 53.1	802 461 696 677 660 560 1089 943 675 833 529 242 869 864 1061 591 311 415 196 266	7.64 7.09 8.49 8.79 7.02 7.62 7.04 8.33 7.24 6.96 6.37 7.36 6.86 6.13 5.32 5.65 6.29 5.16 5.43	8 6 6 3 5 6 3 5 3 1 4 5 3 2 2 2 1 2	7.6 9.2 7.3 3.9 5.3 5.2 3.5 4.5 3.7 4.3 3.9 2.6 3.4 4.0 1.7 1.8 3.6 3.6 4.1	0 1 0 1 0 1 2 2 3 4 2 1 6 6 5 1 2 4 1 4 1	0.0 1.5 0.0 1.3 0.0 1.3 1.4 1.5 3.7 3.5 2.6 5.1 4.8 2.9 0.9 3.6 6.1 2.6 8.2	117.2 113.7 113.7 104.7 98.7 98.4 95.0 94.2 86.6 84.8 81.3 79.4 78.3 75.8 73.1 68.1 61.1 54.3 48.5
Rank Player, Team 1) Stafford, LA-R 2) Siemian, N.O. 3) Aa. Rodgers, G.B. 4) K. Murray, Ariz 5) Hurts, Phi. 6) Wilson, Sea. 7) Cousins, Min. 8) Brady, T.B. 9) Garoppolo, S.F. 10) Prescott, Dal. 11) Darnold, Car. 12) Smith, Sea. 13) Ryan, Atl. 14) Heinicke, Was. 15) Goff, Det. 16) D. Jones, NY-G 17) Dalton, Chi. 18) *Fields, Chi. 19) Walker, Car. 20) Glennon, NY-G NFC / THIRD-DOWN PASSING Rank Player, Team 1) K. Murray, Ariz 2) Brady, T.B.	Att 105 65 82 77 94 77 143 134 81 115 76 38 118 126 173 111 55 66 38 49 G LEADERS Att	Comp 73 45 51 54 56 50 95 87 53 75 47 25 80 82 113 62 30 38 15 26	69.5 69.2 70.1 59.6 64.9 66.4 64.9 65.4 65.2 61.8 65.8 67.8 65.1 65.3 55.9 54.5 57.6 39.5 57.6 39.5 53.1	802 461 696 677 660 560 1089 943 675 833 529 242 869 864 1061 591 311 415 196 266	7.64 7.09 8.49 8.79 7.02 7.62 7.04 8.33 7.24 6.96 6.37 7.36 6.86 6.13 5.32 5.65 6.29 5.16 5.43 YPA 9.65 7.47	8 6 6 3 5 6 3 5 3 1 4 5 3 2 2 2 1 2 TD 16	7.6 9.2 7.3 3.9 5.3 5.2 3.5 4.5 3.7 4.3 3.9 2.6 3.4 4.0 1.7 1.8 3.6 3.0 2.6 4.1	0 1 0 1 2 2 3 4 2 1 6 6 5 1 2 4 1 4	0.0 1.5 0.0 1.3 0.0 1.3 1.4 1.5 3.7 3.5 2.6 2.6 5.1 4.8 2.9 0.9 3.6 6.1 2.6 8.2 Int% 2.5 2.3	117.2 113.7 113.7 104.7 98.7 98.4 95.0 94.2 88.2 86.6 84.8 81.3 79.4 78.3 75.8 73.1 68.1 61.1 54.3 48.5 Rating 127.2 114.8
Rank Player, Team 1) Stafford, LA-R 2) Siemian, N.O. 3) Aa. Rodgers, G.B. 4) K. Murray, Ariz 5) Hurts, Phi. 6) Wilson, Sea. 7) Cousins, Min. 8) Brady, T.B. 9) Garoppolo, S.F. 10) Prescott, Dal. 11) Darnold, Car. 12) Smith, Sea. 13) Ryan, Atl. 14) Heinicke, Was. 15) Goff, Det. 16) D. Jones, NY-G 17) Dalton, Chi. 18) *Fields, Chi. 19) Walker, Car. 20) Glennon, NY-G NFC / THIRD-DOWN PASSING Rank Player, Team 1) K. Murray, Ariz	Att 105 65 82 77 94 77 143 134 81 115 76 38 118 126 173 111 55 66 38 49 ELEADERS Att 81 131	Comp 73 45 51 54 56 50 95 87 53 75 47 25 80 82 113 62 30 38 15 26	69.5 69.2 70.1 59.6 64.9 66.4 64.9 65.8 65.8 65.8 65.1 65.3 55.9 54.5 57.6 39.5 57.6 39.5 53.1	802 461 696 677 660 560 1089 943 675 833 529 242 869 864 1061 591 311 415 196 266	7.64 7.09 8.49 8.79 7.02 7.62 7.04 8.33 7.24 6.96 6.37 7.36 6.86 6.13 5.32 5.65 6.29 5.16 5.43	8 6 6 3 5 6 3 5 3 1 4 5 3 2 2 2 1 2 TD 16	7.6 9.2 7.3 3.9 5.3 5.2 3.5 4.5 3.7 4.3 3.9 2.6 3.4 4.0 1.7 1.8 3.6 3.6 4.1	0 1 0 1 0 1 2 2 3 4 2 1 6 6 5 1 2 4 1 4 1	0.0 1.5 0.0 1.3 0.0 1.3 1.4 1.5 3.7 3.5 2.6 2.6 5.1 4.8 2.9 0.9 3.6 6.1 2.6 8.2 Int% 2.5 2.3 1.7	117.2 113.7 113.7 104.7 98.7 98.4 95.0 94.2 86.6 84.8 81.3 79.4 78.3 75.8 73.1 68.1 61.1 54.3 48.5 Rating 127.2
Rank Player, Team 1) Stafford, LA-R 2) Siemian, N.O. 3) Aa. Rodgers, G.B. 4) K. Murray, Ariz 5) Hurts, Phi. 6) Wilson, Sea. 7) Cousins, Min. 8) Brady, T.B. 9) Garoppolo, S.F. 10) Prescott, Dal. 11) Darnold, Car. 12) Smith, Sea. 13) Ryan, Atl. 14) Heinicke, Was. 15) Goff, Det. 16) D. Jones, NY-G 17) Dalton, Chi. 18) *Fields, Chi. 19) Walker, Car. 20) Glennon, NY-G NFC / THIRD-DOWN PASSING Rank Player, Team 1) K. Murray, Ariz 2) Brady, T.B. 3) Aa. Rodgers, G.B.	Att 105 65 82 77 94 77 143 134 81 115 76 38 118 126 173 111 55 66 38 49 ELEADERS Att 81 131 115	Comp 73 45 51 54 56 50 95 87 25 80 82 113 62 30 38 15 26 Comp 54 81 70	69.5 69.2 70.1 59.6 64.9 66.4 64.9 65.8 65.8 65.8 65.1 65.3 55.9 54.5 57.6 39.5 57.6 39.5 53.1	802 461 696 677 660 560 1089 943 675 833 529 242 869 864 1061 591 311 415 196 266 Yards 782 978 935	7.64 7.09 8.49 8.79 7.02 7.62 7.04 8.33 7.24 6.96 6.37 7.36 6.86 6.13 5.32 5.65 6.29 5.16 5.43 YPA 9.65 7.47 8.13	8 6 6 3 5 6 3 1 4 5 3 2 2 2 1 2 TD 10 16 10	7.6 9.2 7.3 3.9 5.3 5.2 3.5 4.5 3.7 4.3 3.9 2.6 3.4 4.0 1.7 1.8 3.6 3.0 2.6 4.1	0 1 0 1 0 1 2 2 3 4 2 1 6 6 5 1 2 4 1 4 1	0.0 1.5 0.0 1.3 0.0 1.3 1.4 1.5 3.7 3.5 2.6 2.6 5.1 4.8 2.9 0.9 3.6 6.1 2.6 8.2 Int% 2.5 2.3 1.7 2.9	117.2 113.7 113.7 104.7 98.7 98.4 95.0 94.2 88.2 86.6 84.8 81.3 79.4 78.3 75.8 73.1 68.1 61.1 54.3 48.5 Rating 127.2 114.8 108.4
Rank Player, Team 1) Stafford, LA-R 2) Siemian, N.O. 3) Aa. Rodgers, G.B. 4) K. Murray, Ariz 5) Hurts, Phi. 6) Wilson, Sea. 7) Cousins, Min. 8) Brady, T.B. 9) Garoppolo, S.F. 10) Prescott, Dal. 11) Darnold, Car. 12) Smith, Sea. 13) Ryan, Atl. 14) Heinicke, Was. 15) Goff, Det. 16) D. Jones, NY-G 17) Dalton, Chi. 18) *Fields, Chi. 19) Walker, Car. 20) Glennon, NY-G NFC / THIRD-DOWN PASSING Rank Player, Team 1) K. Murray, Ariz 2) Brady, T.B. 3) Aa. Rodgers, G.B. 4) Stafford, LA-R	Att 105 65 82 77 94 77 143 134 81 115 76 38 118 126 173 111 55 66 38 49 ELEADERS Att 81 131 115	Comp 73 45 51 54 56 50 95 87 25 80 82 113 62 30 38 15 26 Comp 54 81 70 63	69.5 69.2 70.1 59.6 64.9 66.4 65.2 61.8 65.8 65.3 55.9 54.5 57.6 39.5 53.1 Comp% 66.7 61.8 60.9 61.2 63.0	802 461 696 677 660 560 1089 943 675 833 529 242 869 864 1061 591 311 415 196 266 Yards 782 978 935 941	7.64 7.09 8.49 8.79 7.02 7.62 7.04 8.33 7.24 6.96 6.37 7.36 6.86 6.13 5.32 5.65 6.29 5.16 5.43 YPA 9.65 7.47 8.13 9.14	8 6 6 3 5 6 3 1 4 5 3 2 2 2 1 2 TD 10 16 10 9	7.6 9.2 7.3 3.9 5.3 5.2 3.5 4.5 3.7 4.3 3.9 2.6 3.4 4.0 1.7 1.8 3.6 3.0 2.6 4.1 TD% 12.3 12.2 8.7 8.7	0 1 0 1 0 1 2 2 3 4 2 1 6 6 5 1 2 4 1 4 1 4 1 4 1 1 1 1 1 1 1 1 1 1 1	0.0 1.5 0.0 1.3 0.0 1.3 1.4 1.5 3.7 3.5 2.6 2.6 5.1 4.8 2.9 0.9 3.6 6.1 2.6 8.2 Int% 2.5 2.3 1.7 2.9 0.7	117.2 113.7 113.7 104.7 98.7 98.4 95.0 94.2 88.2 86.6 84.8 81.3 79.4 78.3 75.8 73.1 68.1 61.1 54.3 48.5 Rating 127.2 114.8 108.4 108.1
Rank Player, Team 1) Stafford, LA-R 2) Siemian, N.O. 3) Aa. Rodgers, G.B. 4) K. Murray, Ariz 5) Hurts, Phi. 6) Wilson, Sea. 7) Cousins, Min. 8) Brady, T.B. 9) Garoppolo, S.F. 10) Prescott, Dal. 11) Darnold, Car. 12) Smith, Sea. 13) Ryan, Atl. 14) Heinicke, Was. 15) Goff, Det. 16) D. Jones, NY-G 17) Dalton, Chi. 18) *Fields, Chi. 19) Walker, Car. 20) Glennon, NY-G NFC / THIRD-DOWN PASSING Rank Player, Team 1) K. Murray, Ariz 2) Brady, T.B. 3) Aa. Rodgers, G.B. 4) Stafford, LA-R 5) Cousins, Min. 6) Ryan, Atl. 7) Garoppolo, S.F.	Att 105 65 82 77 94 77 143 134 81 115 76 38 118 126 173 111 55 66 38 49 S LEADERS Att 81 131 115 103 135 103 136 95	Comp 73 45 51 54 56 50 95 87 25 80 81 33 62 30 38 15 26 Comp 54 81 70 63 85 94 58	69.5 69.2 70.1 59.6 64.9 66.4 64.9 65.4 65.2 61.8 65.8 67.8 65.1 65.3 55.9 54.5 57.6 39.5 53.1 Comp% 66.7 61.8 60.9 61.2 63.0 69.1 61.1	802 461 696 677 660 560 1089 943 675 833 529 242 869 864 1061 591 311 415 196 266 Yards 782 978 935 941 1027 1007 854	7.64 7.09 8.49 8.79 7.02 7.62 7.04 8.33 7.24 6.96 6.37 7.36 6.86 6.13 5.32 5.65 6.29 5.16 5.43 YPA 9.65 7.47 8.13 9.14 7.61 7.40 8.99	8 6 6 3 5 4 5 6 3 1 4 5 3 2 2 2 1 2 TD 10 10 10 10 10 10 10 10 10 10 10 10 10	7.6 9.2 7.3 3.9 5.3 5.2 3.5 4.5 3.4 4.0 1.7 1.8 3.6 3.0 2.6 4.1 TD% 12.3 12.2 8.7 6.7 5.9 6.3	0 1 0 1 2 2 3 4 2 1 6 6 5 1 2 4 1 4 1 4 1 4 1 3 2 3 4 1 4 1 4 1 4 1 4 1 4 1 4 1 4 1 4 1 4	0.0 1.5 0.0 1.3 0.0 1.3 1.4 1.5 3.7 3.5 2.6 2.6 5.1 4.8 2.9 0.9 3.6 6.1 2.6 8.2 Int% 2.5 2.3 1.7 2.9 0.7 2.2 4.2	117.2 113.7 113.7 104.7 98.7 98.4 95.0 94.2 88.2 86.6 84.8 81.3 79.4 78.3 75.8 73.1 68.1 61.1 54.3 48.5 Rating 127.2 114.8 108.4 108.4 105.4 100.9 93.9
Rank Player, Team 1) Stafford, LA-R 2) Siemian, N.O. 3) Aa. Rodgers, G.B. 4) K. Murray, Ariz 5) Hurts, Phi. 6) Wilson, Sea. 7) Cousins, Min. 8) Brady, T.B. 9) Garoppolo, S.F. 10) Prescott, Dal. 11) Darnold, Car. 12) Smith, Sea. 13) Ryan, Atl. 14) Heinicke, Was. 15) Goff, Det. 16) D. Jones, NY-G 17) Dalton, Chi. 18) *Fields, Chi. 19) Walker, Car. 20) Glennon, NY-G NFC / THIRD-DOWN PASSING Rank Player, Team 1) K. Murray, Ariz 2) Brady, T.B. 3) Aa. Rodgers, G.B. 4) Stafford, LA-R 5) Cousins, Min. 6) Ryan, Atl. 7) Garoppolo, S.F. 8) Prescott, Dal.	Att 105 65 82 77 94 77 143 134 81 115 76 38 118 126 173 111 55 66 38 49 3 LEADERS Att 81 131 115 103 135 103 135 136 95	Comp 73 45 51 54 56 50 95 87 25 80 82 113 62 30 38 15 26 Comp 54 81 70 63 85 94 58	69.5 69.2 70.1 59.6 64.9 66.4 64.9 65.4 65.2 61.8 65.8 65.3 55.9 54.5 57.6 39.5 53.1 Comp% 66.7 61.8 60.9 61.2 63.0 69.1 61.1	802 461 696 677 660 560 1089 943 675 833 529 242 869 864 1061 591 311 415 196 266 Yards 782 978 935 941 1027 1007 854	7.64 7.09 8.49 8.79 7.02 7.27 7.62 7.04 8.33 7.24 6.96 6.37 7.36 6.86 6.13 5.32 5.65 6.29 5.16 5.43 YPA 9.65 7.47 8.13 9.14 7.61 7.40 8.99	8 6 6 3 5 4 5 6 3 5 3 1 4 5 3 2 2 2 1 2 TD 16 10 9 9 8 6 6	7.6 9.2 7.3 3.9 5.3 5.2 3.5 4.5 3.7 4.3 3.9 2.6 3.4 4.0 1.7 1.8 3.6 3.0 2.6 4.1 TD% 12.3 12.2 8.7 6.7 5.9 6.3	0 1 0 1 0 1 2 2 3 4 2 1 6 6 5 1 2 4 1 4 Int 2 3 2 3 1 3 4 2	0.0 1.5 0.0 1.3 0.0 1.3 1.4 1.5 3.7 3.5 2.6 2.6 5.1 4.8 2.9 0.9 3.6 6.1 2.6 8.2 Int% 2.5 2.3 1.7 2.9 0.7 2.2 4.2	117.2 113.7 113.7 104.7 98.7 98.4 95.0 94.2 88.2 86.6 84.8 81.3 79.4 78.3 75.8 73.1 68.1 61.1 54.3 48.5 Rating 127.2 114.8 108.4 108.4 109.9 93.9 92.4
Rank Player, Team 1) Stafford, LA-R 2) Siemian, N.O. 3) Aa. Rodgers, G.B. 4) K. Murray, Ariz 5) Hurts, Phi. 6) Wilson, Sea. 7) Cousins, Min. 8) Brady, T.B. 9) Garoppolo, S.F. 10) Prescott, Dal. 11) Darnold, Car. 12) Smith, Sea. 13) Ryan, Atl. 14) Heinicke, Was. 15) Goff, Det. 16) D. Jones, NY-G 17) Dalton, Chi. 18) *Fields, Chi. 19) Walker, Car. 20) Glennon, NY-G NFC / THIRD-DOWN PASSING Rank Player, Team 1) K. Murray, Ariz 2) Brady, T.B. 3) Aa. Rodgers, G.B. 4) Stafford, LA-R 5) Cousins, Min. 6) Ryan, Atl. 7) Garoppolo, S.F. 8) Prescott, Dal. 9) D. Jones, NY-G	Att 105 65 82 77 94 77 143 134 81 115 76 38 118 126 173 111 55 66 38 49 S LEADERS Att 81 131 115 103 135 136 95	Comp 73 45 51 54 56 50 95 87 25 82 113 62 30 38 15 26 Comp 54 81 70 63 85 94 55 55	69.5 69.2 70.1 59.6 64.9 66.4 64.9 65.4 65.2 61.8 65.3 55.9 54.5 57.6 39.5 53.1 Comp% 66.7 61.8 60.9 61.2 63.0 69.1 61.5 56.7	802 461 696 677 660 560 1089 943 675 833 529 242 869 864 1061 591 311 415 196 266 Yards 782 978 935 941 1027 1007 854 864 733	7.64 7.09 8.49 8.79 7.02 7.27 7.62 7.04 8.33 7.24 6.96 6.37 7.36 6.86 6.13 5.32 5.65 6.29 5.16 5.43 YPA 9.65 7.47 8.13 9.14 7.61 7.40 8.99 7.08 7.08 7.56	8 6 6 3 5 4 5 6 3 5 3 1 4 5 3 2 2 2 1 2 TD 10 16 10 9 9 8 6 6 2	7.6 9.2 7.3 3.9 5.3 5.2 3.5 4.5 3.7 4.3 3.9 2.6 3.4 4.0 1.7 1.8 3.6 3.0 2.6 4.1 TD% 12.3 12.2 8.7 6.7 5.9 6.3	0 1 0 1 2 2 3 4 2 1 6 6 5 1 2 4 1 4 1 4 2 3 3 2 4 1 4 1 4 1 2 3 3 3 4 1 4 1 4 1 4 1 1 4 1 1 4 1 1 3 1 3	0.0 1.5 0.0 1.3 0.0 1.3 1.4 1.5 3.7 3.5 2.6 2.6 5.1 4.8 2.9 0.9 3.6 6.1 2.6 8.2 Int% 2.5 2.3 1.7 2.9 0.7 2.2 4.2	117.2 113.7 113.7 104.7 98.7 98.4 95.0 94.2 88.2 86.6 84.8 81.3 79.4 78.3 75.8 73.1 68.1 61.1 54.3 48.5 Rating 127.2 114.8 108.4 108.4 109.9 93.9 92.4 87.7
Rank Player, Team 1) Stafford, LA-R 2) Siemian, N.O. 3) Aa. Rodgers, G.B. 4) K. Murray, Ariz 5) Hurts, Phi. 6) Wilson, Sea. 7) Cousins, Min. 8) Brady, T.B. 9) Garoppolo, S.F. 10) Prescott, Dal. 11) Darnold, Car. 12) Smith, Sea. 13) Ryan, Atl. 14) Heinicke, Was. 15) Goff, Det. 16) D. Jones, NY-G 17) Dalton, Chi. 18) *Fields, Chi. 19) Walker, Car. 20) Glennon, NY-G NFC / THIRD-DOWN PASSING Rank Player, Team 1) K. Murray, Ariz 2) Brady, T.B. 3) Aa. Rodgers, G.B. 4) Stafford, LA-R 5) Cousins, Min. 6) Ryan, Atl. 7) Garoppolo, S.F. 8) Prescott, Dal. 9) D. Jones, NY-G 10) Wilson, Sea.	Att 105 65 82 77 94 77 143 134 81 115 76 38 118 126 173 111 55 66 38 49 G LEADERS Att 81 131 115 103 135 136 95 122 97 65	Comp 73 45 51 54 56 50 95 87 25 80 82 113 62 30 38 15 26 Comp 54 81 70 63 85 94 55 31	69.5 69.2 70.1 59.6 64.9 66.4 64.9 65.4 65.2 61.8 65.8 65.3 55.9 54.5 57.6 39.5 53.1 Comp% 66.7 61.8 60.9 61.2 63.0 69.1 61.5 56.7 47.7	802 461 696 677 660 560 1089 943 675 833 529 242 869 864 1061 591 311 415 196 266 Yards 782 978 935 941 1027 1007 854 733 459	7.64 7.09 8.49 8.79 7.02 7.27 7.62 7.04 8.33 7.24 6.96 6.37 7.36 6.86 6.13 5.32 5.65 6.29 5.16 5.43 YPA 9.65 7.47 8.13 9.14 7.61 7.40 8.99	8 6 6 3 5 4 5 6 3 1 4 5 3 2 2 2 1 2 TD 10 16 10 9 9 8 6 6 2 5	7.6 9.2 7.3 3.9 5.3 5.2 3.5 4.5 3.7 4.3 3.9 2.6 3.4 4.0 1.7 1.8 3.6 3.0 2.6 4.1 TD% 12.3 12.2 8.7 6.7 5.9 6.3	0 1 0 1 2 2 3 4 2 1 6 6 5 1 2 4 1 4 1 4 2 3 2 4 1 4 2 3 2 4 1 4 1 2 3 2 4 1 4 1 4 1 2 3 2 3 2 3 4 4 4 2 3 2 3 2 3 4 4 4 4 2 3 3 2 3 3 4 4 4 4	0.0 1.5 0.0 1.3 0.0 1.3 1.4 1.5 3.7 3.5 2.6 2.6 5.1 4.8 2.9 0.9 3.6 6.1 2.6 8.2 Int% 2.5 2.3 1.7 2.9 0.7 2.2 4.2	117.2 113.7 113.7 104.7 98.7 98.4 95.0 94.2 88.2 86.6 84.8 81.3 79.4 78.3 75.8 73.1 68.1 61.1 54.3 48.5 Rating 127.2 114.8 108.4 108.4 109.9 92.4 87.7 84.1
Rank Player, Team 1) Stafford, LA-R 2) Siemian, N.O. 3) Aa. Rodgers, G.B. 4) K. Murray, Ariz 5) Hurts, Phi. 6) Wilson, Sea. 7) Cousins, Min. 8) Brady, T.B. 9) Garoppolo, S.F. 10) Prescott, Dal. 11) Darnold, Car. 12) Smith, Sea. 13) Ryan, Atl. 14) Heinicke, Was. 15) Goff, Det. 16) D. Jones, NY-G 17) Dalton, Chi. 18) *Fields, Chi. 19) Walker, Car. 20) Glennon, NY-G NFC / THIRD-DOWN PASSING Rank Player, Team 1) K. Murray, Ariz 2) Brady, T.B. 3) Aa. Rodgers, G.B. 4) Stafford, LA-R 5) Cousins, Min. 6) Ryan, Atl. 7) Garoppolo, S.F. 8) Prescott, Dal. 9) D. Jones, NY-G 10) Wilson, Sea. 11) Goff, Det.	Att 105 65 82 77 94 77 143 134 81 115 76 38 118 126 173 111 55 66 38 49 G LEADERS Att 81 131 115 103 135 136 95 122 97 65 108	Comp 73 45 51 54 56 50 95 87 25 80 82 113 62 30 82 15 26 Comp 54 81 70 63 85 95 87 81 75 63 85 95 87 87 80 80 80 80 80 80 80 80 80 80 80 80 80	69.5 69.2 70.1 59.6 64.9 66.4 64.9 65.4 65.2 61.8 65.8 65.3 55.9 54.5 57.6 39.5 53.1 Comp% 66.7 61.8 60.9 61.2 63.0 69.1 61.5 56.7 47.7 63.9	802 461 696 677 660 560 1089 943 675 833 529 242 869 864 1061 591 311 415 196 266 Yards 782 978 935 941 1027 1007 854 733 459 688	7.64 7.09 8.49 8.79 7.02 7.62 7.04 8.33 7.24 6.96 6.37 7.36 6.86 6.13 5.32 5.65 6.29 5.16 5.43 YPA 9.65 7.47 8.13 9.14 7.61 7.40 8.99 7.08 7.08 7.06 6.37	8 6 6 3 5 4 5 6 3 5 3 1 4 5 3 2 2 2 1 2 TD 10 16 10 9 9 8 6 6 2 5 4	7.6 9.2 7.3 3.9 5.3 5.2 3.5 4.5 3.7 4.3 3.9 2.6 3.4 4.0 1.7 1.8 3.6 3.0 2.6 4.1 TD% 12.3 12.2 8.7 6.7 5.9 6.7 5.9 6.7 7.7 7.7 7.7 7.7 7.7	0 1 0 1 2 2 3 4 2 1 6 6 5 1 2 4 1 4 1 4 2 3 2 3 3 1 3 2 3 3 4 2 3 3 3 4 4 4 4 2 3 3 3 4 4 4 4	0.0 1.5 0.0 1.3 0.0 1.3 1.4 1.5 3.7 3.5 2.6 2.6 5.1 4.8 2.9 0.9 3.6 6.1 2.6 8.2 Int% 2.5 2.3 1.7 2.9 0.7 2.2 4.2	117.2 113.7 113.7 104.7 98.7 98.4 95.0 94.2 88.2 86.6 84.8 81.3 79.4 78.3 75.8 73.1 68.1 61.1 54.3 48.5 Rating 127.2 114.8 108.4 108.4 108.1 105.4 100.9 93.9 92.4 87.7 84.1 82.6
Rank Player, Team 1) Stafford, LA-R 2) Siemian, N.O. 3) Aa. Rodgers, G.B. 4) K. Murray, Ariz 5) Hurts, Phi. 6) Wilson, Sea. 7) Cousins, Min. 8) Brady, T.B. 9) Garoppolo, S.F. 10) Prescott, Dal. 11) Darnold, Car. 12) Smith, Sea. 13) Ryan, Atl. 14) Heinicke, Was. 15) Goff, Det. 16) D. Jones, NY-G 17) Dalton, Chi. 18) *Fields, Chi. 19) Walker, Car. 20) Glennon, NY-G NFC / THIRD-DOWN PASSING Rank Player, Team 1) K. Murray, Ariz 2) Brady, T.B. 3) Aa. Rodgers, G.B. 4) Stafford, LA-R 5) Cousins, Min. 6) Ryan, Atl. 7) Garoppolo, S.F. 8) Prescott, Dal. 9) D. Jones, NY-G 10) Wilson, Sea. 11) Goff, Det. 12) Hurts, Phi.	Att 105 65 82 77 94 77 143 134 81 115 76 38 118 126 173 111 55 66 38 49 G LEADERS Att 81 131 115 103 135 136 95 122 97 65 108 83	Comp 73 45 51 54 56 50 95 72 80 82 113 62 30 815 26 Comp 85 47 63 85 94 55 16 95 87 81 81 85 85 85 86 86 87 87 87 87 87 87 87 87 87 87 87 87 87	69.5 69.2 70.1 59.6 64.9 66.4 64.9 65.4 65.2 61.8 65.8 65.8 65.8 65.1 65.3 55.9 54.5 57.6 39.5 53.1 Comp% 66.7 61.8 60.9 61.2 63.0 69.1 61.5 56.7 47.7 63.9 50.6	802 461 696 677 660 560 1089 943 675 833 529 242 869 864 1061 591 311 415 196 266 Yards 782 978 935 941 1027 1007 854 733 459 688 584	7.64 7.09 8.49 8.79 7.02 7.62 7.04 8.33 7.24 6.96 6.37 7.36 6.86 6.13 5.32 5.65 6.29 5.16 5.43 YPA 9.65 7.47 8.13 9.14 7.61 7.40 8.99 7.08 7.06 7.06 7.06	8 6 6 3 5 4 5 6 3 1 4 5 3 2 2 2 1 2 TD 10 16 10 9 9 8 6 6 2 5 4 4	7.6 9.2 7.3 3.9 5.3 5.2 3.5 4.5 3.7 4.3 3.9 2.6 3.4 4.0 1.7 1.8 3.6 3.0 2.6 4.1 TD% 12.3 12.2 8.7 6.7 5.9 6.3 4.9 17.7 18.9 18.7 18.7 18.7 18.7 18.7 18.7 18.7 18.7	0 1 0 1 2 2 3 4 2 1 6 6 5 1 2 4 1 4 1 4 2 3 2 3 3 1 3 2 3 3 2 3 3 3 2 3 3 4 3 2 3 3 3 3 3 3	0.0 1.5 0.0 1.3 0.0 1.3 1.4 1.5 3.7 3.5 2.6 2.6 5.1 4.8 2.9 0.9 3.6 6.1 2.6 8.2 Int% 2.5 2.3 1.7 2.9 0.7 2.2 4.2 1.6 0.0 3.1 2.9	117.2 113.7 113.7 104.7 98.7 98.4 95.0 94.2 86.6 84.8 81.3 79.4 78.3 75.8 73.1 68.1 61.1 54.3 48.5 Rating 127.2 114.8 108.4 105.4 100.9 93.9 92.4 87.7 84.1 82.6 79.6
Rank Player, Team 1) Stafford, LA-R 2) Siemian, N.O. 3) Aa. Rodgers, G.B. 4) K. Murray, Ariz 5) Hurts, Phi. 6) Wilson, Sea. 7) Cousins, Min. 8) Brady, T.B. 9) Garoppolo, S.F. 10) Prescott, Dal. 11) Darnold, Car. 12) Smith, Sea. 13) Ryan, Atl. 14) Heinicke, Was. 15) Goff, Det. 16) D. Jones, NY-G 17) Dalton, Chi. 18) *Fields, Chi. 19) Walker, Car. 20) Glennon, NY-G NFC / THIRD-DOWN PASSING Rank Player, Team 1) K. Murray, Ariz 2) Brady, T.B. 3) Aa. Rodgers, G.B. 4) Stafford, LA-R 5) Cousins, Min. 6) Ryan, Atl. 7) Garoppolo, S.F. 8) Prescott, Dal. 9) D. Jones, NY-G 10) Wilson, Sea. 11) Goff, Det. 12) Hurts, Phi. 13) Heinicke, Was.	Att 105 65 82 77 94 77 143 134 81 115 76 38 118 126 173 111 55 66 38 49 G LEADERS Att 81 131 115 103 135 136 95 122 97 65 108 83 104	Comp 73 45 51 54 56 50 95 72 80 82 113 62 30 815 26 Comp 85 47 63 85 94 55 63 64 63 64 64 65 65 66 66 67 67 67 67 67 67 67 67 67 67 67	69.5 69.2 70.1 59.6 64.9 66.4 64.9 65.4 65.2 61.8 65.8 65.8 65.8 65.1 65.3 55.9 54.5 57.6 39.5 53.1 Comp% 66.7 61.8 60.9 61.2 63.0 69.1 61.5 56.7 47.7 63.9 50.6 58.7	802 461 696 677 660 560 1089 943 675 833 529 242 869 864 1061 591 311 415 196 266 Yards 782 978 935 941 1027 1007 854 688 584 669	7.64 7.09 8.49 8.79 7.02 7.62 7.04 8.33 7.24 6.96 6.37 7.36 6.86 6.13 5.32 5.65 6.29 5.16 5.43 YPA 9.65 7.47 8.13 9.14 7.61 7.08 7.06 8.99 7.06 8.99 7.06 8.13 9.14 7.01 8.99 7.01 8.13 9.14 7.01 8.15 7.01 8.15 8.15 8.15 8.15 8.15 8.15 8.15 8.1	8 6 6 3 5 4 5 6 3 5 3 1 4 5 3 2 2 2 1 2 TD 10 16 10 9 9 8 6 6 2 5 4 4 5	7.6 9.2 7.3 3.9 5.3 5.2 3.5 4.5 3.7 4.3 3.9 2.6 3.4 4.0 1.7 1.8 3.6 3.0 2.6 4.1 TD% 12.3 12.2 8.7 6.7 5.9 6.3 4.8 4.8	0 1 0 1 2 2 3 4 2 1 6 6 5 1 2 4 1 4 1 4 2 3 2 3 3 1 3 2 3 3 4 2 3 3 4 4 2 3 3 4 4 4 2 3 3 4 4 4 4	0.0 1.5 0.0 1.3 0.0 1.3 1.4 1.5 3.7 3.5 2.6 2.6 5.1 4.8 2.9 0.9 3.6 6.1 2.6 8.2 Int% 2.5 2.3 1.7 2.9 0.7 2.2 4.2 1.6 0.0 1.3	117.2 113.7 113.7 113.7 104.7 98.7 98.4 95.0 94.2 86.6 84.8 81.3 79.4 78.3 75.8 73.1 68.1 61.1 54.3 48.5 Rating 127.2 114.8 108.4 108.1 105.4 100.9 93.9 92.4 87.7 84.1 82.6 79.6 73.8
Rank Player, Team 1) Stafford, LA-R 2) Siemian, N.O. 3) Aa. Rodgers, G.B. 4) K. Murray, Ariz 5) Hurts, Phi. 6) Wilson, Sea. 7) Cousins, Min. 8) Brady, T.B. 9) Garoppolo, S.F. 10) Prescott, Dal. 11) Darnold, Car. 12) Smith, Sea. 13) Ryan, Atl. 14) Heinicke, Was. 15) Goff, Det. 16) D. Jones, NY-G 17) Dalton, Chi. 18) *Fields, Chi. 19) Walker, Car. 20) Glennon, NY-G NFC / THIRD-DOWN PASSING Rank Player, Team 1) K. Murray, Ariz 2) Brady, T.B. 3) Aa. Rodgers, G.B. 4) Stafford, LA-R 5) Cousins, Min. 6) Ryan, Atl. 7) Garoppolo, S.F. 8) Prescott, Dal. 9) D. Jones, NY-G 10) Wilson, Sea. 11) Goff, Det. 12) Hurts, Phi.	Att 105 65 82 77 94 77 143 134 81 115 76 38 118 126 173 111 55 66 38 49 G LEADERS Att 81 131 115 103 135 136 95 122 97 65 108 83	Comp 73 45 51 54 56 50 95 72 80 82 113 62 30 815 26 Comp 85 47 63 85 94 55 16 95 87 81 81 85 85 85 86 86 87 87 87 87 87 87 87 87 87 87 87 87 87	69.5 69.2 70.1 59.6 64.9 66.4 64.9 65.8 65.8 65.3 55.9 54.5 57.6 39.5 57.6 39.5 53.1 Comp% 66.7 61.8 60.9 61.2 63.0 69.1 61.5 56.7 47.7 63.9 50.6 58.7 53.8	802 461 696 677 660 560 1089 943 675 833 529 242 869 864 1061 591 311 415 196 266 Yards 782 978 935 941 1027 1007 854 733 459 688 584	7.64 7.09 8.49 8.79 7.02 7.62 7.04 8.33 7.24 6.96 6.37 7.36 6.86 6.13 5.32 5.65 6.29 5.16 5.43 YPA 9.65 7.47 8.13 9.14 7.61 7.40 8.99 7.08 7.06 7.06 7.06	8 6 6 3 5 4 5 6 3 1 4 5 3 2 2 2 1 2 TD 10 16 10 9 9 8 6 6 2 5 4 4	7.6 9.2 7.3 3.9 5.3 5.2 3.5 4.5 3.7 4.3 3.9 2.6 3.4 4.0 1.7 1.8 3.6 3.0 2.6 4.1 TD% 12.3 12.2 8.7 6.7 5.9 6.3 4.9 17.7 18.9 18.7 18.7 18.7 18.7 18.7 18.7 18.7 18.7	0 1 0 1 2 2 3 4 2 1 6 6 5 1 2 4 1 4 1 4 2 3 2 3 3 1 3 2 3 3 2 3 3 3 2 3 3 4 3 2 3 3 3 3 3 3	0.0 1.5 0.0 1.3 0.0 1.3 1.4 1.5 3.7 3.5 2.6 2.6 5.1 4.8 2.9 0.9 3.6 6.1 2.6 8.2 Int% 2.5 2.3 1.7 2.9 0.7 2.2 4.2 1.6 0.0 3.1 2.9	117.2 113.7 113.7 104.7 98.7 98.4 95.0 94.2 88.2 86.6 84.8 81.3 79.4 78.3 75.8 73.1 68.1 61.1 54.3 48.5 Rating 127.2 114.8 108.4 108.4 105.4 100.9 93.9 92.4 87.7 84.1 82.6 79.6

NFC .	/ LEADING RUSHERS					
Rank	Player, Team	Att	Yards	Avg	Long	TD
	Cook, Min.	198	978	4.9	66	6
2)	Elliott, Dal.	201	862	4.3	47	9
3)	Gibson, Was.	216	836	3.9	27	5
4)	Fournette, T.B.	180	812	4.5	47t	8
5)	*Mitchell, S.F.	165	759	4.6	39	5
6)	Conner, Ariz	187	700	3.7	35	14
7)	Hurts, Phi. (QB)	122	695	5.7	31	8
8)	Pollard, Dal.	119	676	5.7	58t	2
9)	Kamara, N.O.	184	668	3.6	23t	4
10)	Jones, G.B.	151	657	4.4	57	4
11)	Henderson, LA-R	142	648	4.6	29	
12)	Dillon, G.B.	150	636	4.2	36	3
13)	Montgomery, Chi.	144	608	4.2	41	4
14)	Sanders, Phi.	112	578	5.2	34	0
15)	Patterson, Atl.	133	565	4.2	39	5
16)	Swift, Det.	140	555	4.0	57t	4
17)	Ingram, HouN.O.	156	537	3.4	28	2
18)	Booker, NY-G	113	506	4.5	31	2
19)	Michel, LA-R	123	505	4.1	25	2
20)	*Hubbard, Car.	140	500	3.6	26	4
21)	Edmonds, Ariz	82	483	5.9	54	1
22)	J. Williams, Det.	110	459	4.2	20	2
23)	McCaffrey, Car.	99	442	4.5	18	1
24)	Mattison, Min.	116	432	3.7	48	2
25)	Barkley, NY-G	115	429	3.7	41	2
26)	Collins, Sea.	108	411	3.8	25	2
27)	M. Davis, Atl.	117	403	3.4	18	2
28)	*Herbert, Chi.	95	392	4.1	29	1
29)	*Fields, Chi. (QB)	65	385	5.9	22t	2
30)	R. Jones, T.B.	71	337	4.7	30	3

NFC / THIRD-AND-ONE RUSHING LEADERS

Rank	Player, Team	Att	FD	Pct
1t)	Garoppolo, S.F.	6	6	100.0
1t)	Penny, NY-G	5	5	100.0
1t)	Carson, Sea.	4	4	100.0
1t)	Mattison, Min.	4	4	100.0
1t)	McKissic, Was.	4	4	100.0
6)	Dillon, G.B.	8	7	87.5
7t)	Hurts, Phi.	7	6	85.7
7t)	J. Williams, Det.	7	6	85.7
9)	Fournette, T.B.	11	9	81.8
10t)	Gibson, Was.	15	12	80.0
10t)	Darnold, Car.	5	4	80.0
10t)	Pollard, Dal.	5	4	80.0
13)	Elliott, Dal.	9	7	77.8
14)	Conner, Ariz	18	13	72.2
15)	Newton, Car.	6	4	66.7
16)	Ingram, HouN.O.	7	4	57.1

NFC	/ LEADERS IN RECEPTIONS					
Rank	Player, Team	Rec	Yards	Avg	Long	TD
1)	Kupp, LA-R	113	1489	13.2	59	12
	Godwin, T.B.			11.3		
	Adams, G.B.			13.0		
4)	Jefferson, Min.		1288	15.2	56	8
5)	D.J. Moore, Car.	78	986	12.6	64	4
6)	Lamb, Dal. Fournette, T.B. (RB)	70	940	13.4	49t	6
7)	Fournette, T.B. (RB)	69	454	6.6	23	2
8)	*St. Brown, Det.			9.2		
	Evans, T.B.			14.0		
	Thielen, Min.			10.7 13.5		
	Kittle, S.F. (TE) Lockett, Sea.			16.5		
	Kirk, Ariz			13.1		
	Samuel, S.F.	61	1088	17.8	83	5
	McLaurin, Was.	61	808	13.2	40t	5
	Schultz, Dal. (TE)	61	651	10.7	32t	5
	Hockenson, Det. (TE)	61	583	9.6	33	4
18)	*K. Pitts, Atl. (TE)	58	847	14.6	49	1
19t)	Metcalf, Sea.	56	753	13.4	84t	8
19t)	Swift, Det. (RB)			7.7		
21)	*Moore, Ariz			8.1		
	Cooper, Dal.			12.9		
	Mooney, Chi.	52	740	14.2	64	3
	Ertz, PhiAriz (TE)	52	584	: 11.2	47t	5
	*Smith, Phi.	50	701	14.0	37	
	Gage, Atl.			11.1		
	Conklin, Min. (TE)			10.0		
	Patterson, Atl. (RB)			10.9		
	Green, Ariz			15.6		
30)	Woods, LA-R	43	330	12.4	20	4
NFC	/ RECEIVING YARDAGE LEADERS					
Rank	Player, Team			Avg 1	_	
Rank 1)	Player, Team Kupp, LA-R	1489	113	13.2	59	12
Rank 1) 2)	Player, Team Kupp, LA-R Jefferson, Min.	1489 1288	113 85	13.2 15.2	59 56	12 8
Rank 1) 2) 3)	Player, Team Kupp, LA-R Jefferson, Min. Adams, G.B.	1489 1288 1248	113 85 96	13.2 15.2 13.0	59 56 59	12 8 8
Rank 1) 2) 3) 4)	Player, Team Kupp, LA-R Jefferson, Min. Adams, G.B. Godwin, T.B.	1489 1288 1248 1103	113 85 96 98	13.2 15.2 13.0 11.3	59 56 59 44	12 8 8 5
Rank 1) 2) 3) 4)	Player, Team Kupp, LA-R Jefferson, Min. Adams, G.B. Godwin, T.B. Samuel, S.F.	1489 1288 1248 1103 1088	113 85 96 98 61	13.2 15.2 13.0 11.3	59 56 59 44 83	12 8 8 5 5
Rank 1) 2) 3) 4) 5) 6)	Player, Team Kupp, LA-R Jefferson, Min. Adams, G.B. Godwin, T.B. Samuel, S.F. Lockett, Sea.	1489 1288 1248 1103 1088 1023	113 85 96 98 61	13.2 15.2 13.0 11.3 17.8	59 56 59 44 83 69t	12 8 8 5 5 5
Rank 1) 2) 3) 4) 5) 6)	Player, Team Kupp, LA-R Jefferson, Min. Adams, G.B. Godwin, T.B. Samuel, S.F. Lockett, Sea. D.J. Moore, Car.	1489 1288 1248 1103 1088 1023 986	113 85 96 98 61 62 78	13.2 15.2 13.0 11.3 17.8 16.5 12.6	59 56 59 44 83 69t 64	12 8 8 5 5 4
Rank 1) 2) 3) 4) 5) 6) 7) 8)	Player, Team Kupp, LA-R Jefferson, Min. Adams, G.B. Godwin, T.B. Samuel, S.F. Lockett, Sea. D.J. Moore, Car. Lamb, Dal.	1489 1288 1248 1103 1088 1023 986 940	113 85 96 98 61 62 78 70	13.2 15.2 13.0 11.3 17.8 16.5 12.6 13.4	59 56 59 44 83 69t 64 49t	12 8 8 5 5 4 6
Rank 1) 2) 3) 4) 5) 6) 7) 8)	Player, Team Kupp, LA-R Jefferson, Min. Adams, G.B. Godwin, T.B. Samuel, S.F. Lockett, Sea. D.J. Moore, Car. Lamb, Dal. Evans, T.B.	1489 1288 1248 1103 1088 1023 986 940 899	113 85 96 98 61 62 78 70 64	13.2 15.2 13.0 11.3 17.8 16.5 12.6 13.4 14.0	59 56 59 44 83 69t 64 49t 46	12 8 8 5 5 5 4 6
Rank 1) 2) 3) 4) 5) 6) 7) 8) 9)	Player, Team Kupp, LA-R Jefferson, Min. Adams, G.B. Godwin, T.B. Samuel, S.F. Lockett, Sea. D.J. Moore, Car. Lamb, Dal. Evans, T.B. Kittle, S.F. (TE)	1489 1288 1248 1103 1088 1023 986 940 899 850	113 85 96 98 61 62 78 70 64 63	13.2 15.2 13.0 11.3 17.8 16.5 12.6 13.4 14.0 13.5	59 56 59 44 83 69t 64 49t 46 48t	12 8 8 5 5 4 6 11
Rank 1) 2) 3) 4) 5) 6) 7) 8) 9) 10)	Player, Team Kupp, LA-R Jefferson, Min. Adams, G.B. Godwin, T.B. Samuel, S.F. Lockett, Sea. D.J. Moore, Car. Lamb, Dal. Evans, T.B. Kittle, S.F. (TE) *K. Pitts, Atl. (TE)	1489 1288 1248 1103 1088 1023 986 940 899 850	113 85 96 98 61 62 78 70 64 63 58	13.2 15.2 13.0 11.3 17.8 16.5 12.6 13.4 14.0 13.5	59 56 59 44 83 69t 64 49t 46 48t	12 8 8 5 5 4 6 11 6
Rank 1) 2) 3) 4) 5) 6) 7) 8) 9) 10) 11) 12)	Player, Team Kupp, LA-R Jefferson, Min. Adams, G.B. Godwin, T.B. Samuel, S.F. Lockett, Sea. D.J. Moore, Car. Lamb, Dal. Evans, T.B. Kittle, S.F. (TE) *K. Pitts, Atl. (TE) Kirk, Ariz	1489 1288 1248 1103 1088 1023 986 940 899 850 847 812	113 85 96 98 61 62 78 70 64 63 58 62	13.2 15.2 13.0 11.3 17.8 16.5 12.6 13.4 14.0 13.5	59 56 59 44 83 69t 64 49t 46 48t 49 50	12 8 5 5 4 6 11 6
Rank 1) 2) 3) 4) 5) 6) 7) 8) 9) 10)	Player, Team Kupp, LA-R Jefferson, Min. Adams, G.B. Godwin, T.B. Samuel, S.F. Lockett, Sea. D.J. Moore, Car. Lamb, Dal. Evans, T.B. Kittle, S.F. (TE) *K. Pitts, Atl. (TE) Kirk, Ariz McLaurin, Was.	1489 1288 1248 1103 1088 1023 986 940 899 850 847 812 808	113 85 96 98 61 62 78 70 64 63 58 62 61	13.2 15.2 13.0 11.3 17.8 16.5 12.6 13.4 14.0 13.5 14.6 13.1	59 56 59 44 83 69t 64 49t 46 48t	12 8 5 5 4 6 11 6
Rank 1) 2) 3) 4) 5) 6) 7) 8) 9) 11) 12) 13)	Player, Team Kupp, LA-R Jefferson, Min. Adams, G.B. Godwin, T.B. Samuel, S.F. Lockett, Sea. D.J. Moore, Car. Lamb, Dal. Evans, T.B. Kittle, S.F. (TE) *K. Pitts, Atl. (TE) Kirk, Ariz McLaurin, Was. Metcalf, Sea.	1489 1288 1248 1103 1088 1023 986 940 899 850 847 812	113 85 96 98 61 62 78 70 64 63 58 62 61 56	13.2 15.2 13.0 11.3 17.8 16.5 12.6 13.4 14.0 13.5	59 56 59 44 83 69t 64 49t 46 48t 49 50 40t	12 8 5 5 4 6 11 6
Rank 1) 2) 3) 4) 5) 6) 7) 8) 9) 10) 11) 12) 13) 14)	Player, Team Kupp, LA-R Jefferson, Min. Adams, G.B. Godwin, T.B. Samuel, S.F. Lockett, Sea. D.J. Moore, Car. Lamb, Dal. Evans, T.B. Kittle, S.F. (TE) *K. Pitts, Atl. (TE) Kirk, Ariz McLaurin, Was.	1489 1288 1248 1103 1088 1023 986 940 899 850 847 812 808 753	113 85 96 98 61 62 78 70 64 63 58 62 61 56 52	13.2 15.2 13.0 11.3 17.8 16.5 12.6 13.4 14.0 13.5 14.6 13.1 13.2	59 56 59 44 83 69t 64 49t 46 48t 49 50 40t 84t	12 8 5 5 4 6 11 5 8
Rank 1) 2) 3) 4) 5) 6) 7) 8) 9) 10) 11) 12) 13) 14) 15)	Player, Team Kupp, LA-R Jefferson, Min. Adams, G.B. Godwin, T.B. Samuel, S.F. Lockett, Sea. D.J. Moore, Car. Lamb, Dal. Evans, T.B. Kittle, S.F. (TE) *K. Pitts, Atl. (TE) Kirk, Ariz McLaurin, Was. Metcalf, Sea. Mooney, Chi.	1489 1288 1248 1103 1088 1023 986 940 899 850 847 812 808 753 740	113 85 96 98 61 62 78 70 64 63 58 62 61 56 52 46	13.2 15.2 13.0 11.3 17.8 16.5 12.6 13.4 14.0 13.5 14.6 13.1 13.2 13.4 14.2	59 56 59 44 83 69t 64 49t 46 48t 49 50 40t 84t 64	12 8 5 5 4 6 11 5 8 3
Rank 1) 2) 3) 4) 5) 6) 7) 8) 9) 10) 11) 12) 13) 14) 15) 16)	Player, Team Kupp, LA-R Jefferson, Min. Adams, G.B. Godwin, T.B. Samuel, S.F. Lockett, Sea. D.J. Moore, Car. Lamb, Dal. Evans, T.B. Kittle, S.F. (TE) *K. Pitts, Atl. (TE) Kirk, Ariz McLaurin, Was. Metcalf, Sea. Mooney, Chi. Green, Ariz *Smith, Phi. Thielen, Min.	1489 1288 1248 1103 1088 1023 986 940 899 850 847 812 808 753 740 718	113 85 96 98 61 62 78 70 64 63 58 62 61 56 52 46 50 64	13.2 15.2 13.0 11.3 17.8 16.5 12.6 13.4 14.0 13.5 14.6 13.1 13.2 13.4 14.2 15.6 14.0	59 56 59 44 83 69t 64 49t 46 48t 49 50 40t 84t 64 41t 37	12 8 5 5 4 6 11 6 1 5 8 3 3 4 10
Rank 1) 2) 3) 4) 5) 6) 7) 8) 9) 10) 11) 12) 13) 14) 15) 16) 17) 18) 19)	Player, Team Kupp, LA-R Jefferson, Min. Adams, G.B. Godwin, T.B. Samuel, S.F. Lockett, Sea. D.J. Moore, Car. Lamb, Dal. Evans, T.B. Kittle, S.F. (TE) *K. Pitts, Atl. (TE) Kirk, Ariz McLaurin, Was. Metcalf, Sea. Mooney, Chi. Green, Ariz *Smith, Phi. Thielen, Min. Cooper, Dal.	1489 1288 1248 1103 1088 1023 986 940 899 850 847 812 808 753 740 718 701 686 683	113 85 96 98 61 62 78 70 64 63 58 62 61 56 52 46 50 64 53	13.2 15.2 13.0 11.3 17.8 16.5 12.6 13.4 14.0 13.5 14.6 13.1 13.2 13.4 14.2 15.6 14.0 10.7 12.9	59 56 59 44 83 69t 64 49t 46 48t 49 50 40t 84t 64 41t 37 35 41	12 8 8 5 5 5 4 6 11 6 1 5 5 8 3 3 4 10 6
Rank 1) 2) 3) 4) 5) 6) 7) 8) 9) 10) 11) 12) 13) 14) 15) 16) 17) 18) 19) 20)	Player, Team Kupp, LA-R Jefferson, Min. Adams, G.B. Godwin, T.B. Samuel, S.F. Lockett, Sea. D.J. Moore, Car. Lamb, Dal. Evans, T.B. Kittle, S.F. (TE) *K. Pitts, Atl. (TE) Kirk, Ariz McLaurin, Was. Metcalf, Sea. Mooney, Chi. Green, Ariz *Smith, Phi. Thielen, Min. Cooper, Dal. Jefferson, LA-R	1489 1288 1248 1103 1088 1023 986 940 899 850 847 812 808 753 740 718 701 686 683 679	113 85 96 98 61 62 78 70 64 63 58 62 61 56 52 46 50 64 53 41	13.2 15.2 13.0 11.3 17.8 16.5 12.6 13.4 14.0 13.5 14.6 13.1 13.2 13.4 14.2 15.6 14.0 10.7 12.9 16.6	59 56 59 44 83 69t 64 49t 46 48t 49 50 40t 84t 64 41t 37 35 41 79t	12 8 8 5 5 5 4 6 11 6 1 5 5 8 3 3 4 10 6 6
Rank 1) 2) 3) 4) 5) 6) 7) 8) 9) 10) 11) 12) 13) 14) 15) 16) 17) 18) 19) 20) 21)	Player, Team Kupp, LA-R Jefferson, Min. Adams, G.B. Godwin, T.B. Samuel, S.F. Lockett, Sea. D.J. Moore, Car. Lamb, Dal. Evans, T.B. Kittle, S.F. (TE) *K. Pitts, Atl. (TE) Kirk, Ariz McLaurin, Was. Metcalf, Sea. Mooney, Chi. Green, Ariz *Smith, Phi. Thielen, Min. Cooper, Dal. Jefferson, LA-R Schultz, Dal. (TE)	1489 1288 1248 1103 1088 1023 986 940 899 850 847 812 808 753 740 718 701 686 683 679 651	113 85 96 98 61 62 78 70 64 63 58 62 61 56 52 46 50 64 53 41 61	13.2 15.2 13.0 11.3 17.8 16.5 12.6 13.4 14.0 13.5 14.6 13.1 13.2 13.4 14.2 15.6 14.0 10.7 12.9 16.6 10.7	59 56 59 44 83 69t 64 49t 46 48t 49 50 40t 84t 64 41t 37 35 41 79t 32t	12 8 8 5 5 5 4 6 1 6 1 5 5 8 3 3 4 0 6 6 5
Rank 1) 2) 3) 4) 5) 6) 7) 8) 9) 10) 11) 12) 13) 14) 15) 16) 17) 18) 19) 20) 21) 22)	Player, Team Kupp, LA-R Jefferson, Min. Adams, G.B. Godwin, T.B. Samuel, S.F. Lockett, Sea. D.J. Moore, Car. Lamb, Dal. Evans, T.B. Kittle, S.F. (TE) *K. Pitts, Atl. (TE) Kirk, Ariz McLaurin, Was. Metcalf, Sea. Mooney, Chi. Green, Ariz *Smith, Phi. Thielen, Min. Cooper, Dal. Jefferson, LA-R Schultz, Dal. (TE) *St. Brown, Det.	1489 1288 1248 1103 1088 1023 986 940 899 850 847 812 808 753 740 718 701 686 683 679 651 601	113 85 96 98 61 62 78 70 64 63 58 62 61 56 52 46 50 64 53 41 61 65	13.2 15.2 13.0 11.3 17.8 16.5 12.6 13.4 14.0 13.5 14.6 13.1 13.2 13.4 14.2 15.6 14.0 10.7 12.9 16.6 10.7 9.2	59 56 59 44 83 69t 49t 446 48t 49 50 40t 84t 41t 37 35 41 79t 37t	12 8 8 5 5 5 4 6 11 6 1 5 5 8 3 3 4 10 6 6 5 2
Rank 1) 2) 3) 4) 5) 6) 7) 8) 9) 10) 11) 12) 13) 14) 15) 16) 17) 18) 19) 20) 21) 22) 23)	Player, Team Kupp, LA-R Jefferson, Min. Adams, G.B. Godwin, T.B. Samuel, S.F. Lockett, Sea. D.J. Moore, Car. Lamb, Dal. Evans, T.B. Kittle, S.F. (TE) *K. Pitts, Atl. (TE) Kirk, Ariz McLaurin, Was. Metcalf, Sea. Mooney, Chi. Green, Ariz *Smith, Phi. Thielen, Min. Cooper, Dal. Jefferson, LA-R Schultz, Dal. (TE) *St. Brown, Det. Goedert, Phi. (TE)	1489 1288 1248 1103 1088 1023 986 940 899 850 847 812 808 753 740 718 701 686 683 679 651 601 596	113 85 96 98 61 62 78 70 64 63 58 62 61 56 52 46 50 64 53 41 65 41	13.2 15.2 13.0 11.3 17.8 16.5 12.6 13.4 14.0 13.5 14.6 13.1 13.2 13.4 14.2 15.6 14.0 10.7 12.9 16.6 10.7 9.2 14.5	59 56 59 44 83 69t 64 49t 46 48t 49 50 40t 84t 64 41t 37 35 41 79t 37t 38	12 8 8 5 5 4 6 11 5 5 8 3 3 4 10 6 6 5 2 4
Rank 1) 2) 3) 4) 5) 6) 7) 8) 9) 10) 11) 12) 13) 14) 15) 16) 17) 18) 19) 20) 21) 22) 23) 24)	Player, Team Kupp, LA-R Jefferson, Min. Adams, G.B. Godwin, T.B. Samuel, S.F. Lockett, Sea. D.J. Moore, Car. Lamb, Dal. Evans, T.B. Kittle, S.F. (TE) *K. Pitts, Atl. (TE) Kirk, Ariz McLaurin, Was. Metcalf, Sea. Mooney, Chi. Green, Ariz *Smith, Phi. Thielen, Min. Cooper, Dal. Jefferson, LA-R Schultz, Dal. (TE) *St. Brown, Det. Goedert, Phi. (TE) Aiyuk, S.F.	1489 1288 1248 1103 1088 1023 986 940 899 850 847 812 808 753 740 718 701 686 683 679 651 601 596 585	113 85 96 98 61 62 78 70 64 63 58 62 61 56 52 46 53 41 61 65 41 42	13.2 15.2 13.0 11.3 17.8 16.5 12.6 13.4 14.0 13.5 14.6 13.1 13.2 13.4 14.2 15.6 14.0 10.7 12.9 16.5 14.0 10.7 12.9 16.5 14.5 14.5 14.0	59 56 59 44 83 69t 64 49t 46 48t 49 50 40t 84t 64 41t 37 35 41 79t 37 37 38 37	12 8 8 5 5 4 6 1 6 1 5 5 8 3 3 4 10 6 6 5 2 4 4 4
Rank 1) 2) 3) 4) 5) 6) 7) 8) 9) 10) 11) 12) 13) 14) 15) 16) 17) 18) 19) 20) 21) 22) 23) 24) 25)	Player, Team Kupp, LA-R Jefferson, Min. Adams, G.B. Godwin, T.B. Samuel, S.F. Lockett, Sea. D.J. Moore, Car. Lamb, Dal. Evans, T.B. Kittle, S.F. (TE) *K. Pitts, Atl. (TE) Kirk, Ariz McLaurin, Was. Metcalf, Sea. Mooney, Chi. Green, Ariz *Smith, Phi. Thielen, Min. Cooper, Dal. Jefferson, LA-R Schultz, Dal. (TE) *St. Brown, Det. Goedert, Phi. (TE) Aiyuk, S.F. Ertz, PhiAriz (TE)	1489 1288 1248 1103 1088 1023 986 940 899 850 847 812 808 753 740 718 701 686 683 679 651 601 596 585	113 85 96 98 61 62 78 70 64 63 58 62 61 56 52 46 50 64 53 41 61 65 41 42	13.2 15.2 13.0 11.3 17.8 16.5 12.6 13.4 14.0 13.5 14.6 13.1 13.2 13.4 14.2 15.6 14.0 10.7 12.9 16.6 10.7 12.9 14.5 14.5 14.5	59 56 59 44 83 69t 64 49t 46 48t 49 50 40t 84t 64 41t 37 35 41 79t 32t 37 38 37	12 8 8 5 5 5 4 6 1 6 1 5 5 8 3 3 4 10 6 6 5 2 4 4 5
Rank 1) 2) 3) 4) 5) 6) 7) 8) 9) 10) 11) 12) 13) 14) 15) 16) 17) 18) 19) 20) 21) 22) 23) 24) 25) 26)	Player, Team Kupp, LA-R Jefferson, Min. Adams, G.B. Godwin, T.B. Samuel, S.F. Lockett, Sea. D.J. Moore, Car. Lamb, Dal. Evans, T.B. Kittle, S.F. (TE) *K. Pitts, Atl. (TE) Kirk, Ariz McLaurin, Was. Metcalf, Sea. Mooney, Chi. Green, Ariz *Smith, Phi. Thielen, Min. Cooper, Dal. Jefferson, LA-R Schultz, Dal. (TE) *St. Brown, Det. Goedert, Phi. (TE) Aiyuk, S.F. Ertz, PhiAriz (TE) Hockenson, Det. (TE)	1489 1288 1248 1103 1088 1023 986 940 899 850 847 812 808 753 740 718 701 686 683 679 651 601 596 585	113 85 96 98 61 62 78 70 64 63 58 62 61 56 52 46 50 64 53 41 61 65 41 42	13.2 15.2 13.0 11.3 17.8 16.5 12.6 13.4 14.0 13.5 14.6 13.1 13.2 13.4 14.2 15.6 14.0 10.7 12.9 16.6 10.7 12.9 14.5 14.5 14.5	59 56 59 44 83 69t 64 49t 46 48t 49 50 40t 84t 64 41t 37 35 41 79t 32t 37 38 37 47t 33	12 8 8 5 5 5 4 6 1 6 1 5 5 8 3 3 4 10 6 6 5 2 4 4 5 4
Rank 1) 2) 3) 4) 5) 6) 7) 8) 9) 10) 11) 12) 13) 14) 15) 16) 17) 18) 19) 20) 21) 22) 23) 24) 25) 26) 27)	Player, Team Kupp, LA-R Jefferson, Min. Adams, G.B. Godwin, T.B. Samuel, S.F. Lockett, Sea. D.J. Moore, Car. Lamb, Dal. Evans, T.B. Kittle, S.F. (TE) *K. Pitts, Atl. (TE) Kirk, Ariz McLaurin, Was. Metcalf, Sea. Mooney, Chi. Green, Ariz *Smith, Phi. Thielen, Min. Cooper, Dal. Jefferson, LA-R Schultz, Dal. (TE) *St. Brown, Det. Goedert, Phi. (TE) Aiyuk, S.F. Ertz, PhiAriz (TE) Hockenson, Det. (TE) Hockenson, Det. (TE)	1489 1288 1248 1103 1088 1023 986 940 899 850 847 812 808 753 740 718 701 686 683 679 651 601 596 585 584 583 572	113 85 96 98 61 62 78 70 64 63 58 62 61 56 52 46 50 64 53 41 61 65 41 42	13.2 15.2 13.0 11.3 17.8 16.5 12.6 13.4 14.0 13.5 14.6 13.1 13.2 13.4 14.2 15.6 14.0 10.7 12.9 16.6 10.7 12.9 16.5 14.0 10.7	59 56 59 44 83 69t 64 49t 46 48t 49 50 40t 84t 41t 37 35 41 79t 37 37 47 33 55	12 8 8 5 5 5 4 6 1 6 1 5 5 8 3 3 4 10 6 6 5 2 4 4 5 4 8
Rank 1) 2) 3) 4) 5) 6) 7) 8) 9) 10) 11) 12) 13) 14) 15) 16) 17) 18) 19) 20) 21) 22) 23) 24) 25) 26) 27) 28)	Player, Team Kupp, LA-R Jefferson, Min. Adams, G.B. Godwin, T.B. Samuel, S.F. Lockett, Sea. D.J. Moore, Car. Lamb, Dal. Evans, T.B. Kittle, S.F. (TE) *K. Pitts, Atl. (TE) Kirk, Ariz McLaurin, Was. Metcalf, Sea. Mooney, Chi. Green, Ariz *Smith, Phi. Thielen, Min. Cooper, Dal. Jefferson, LA-R Schultz, Dal. (TE) *St. Brown, Det. Goedert, Phi. (TE) Aiyuk, S.F. Ertz, PhiAriz (TE) Hockenson, Det. (TE) Hopkins, Ariz Woods, LA-R	1489 1288 1248 1103 1088 1023 986 940 899 850 847 812 808 753 740 718 701 686 683 679 651 601 596 585 584 583 572 556	113 85 96 98 61 62 78 70 64 63 58 62 61 50 64 53 41 61 65 41 42 45	13.2 15.2 13.0 11.3 17.8 16.5 12.6 13.4 14.0 13.5 14.6 13.1 13.2 13.4 14.2 15.6 14.0 10.7 12.9 16.6 10.7 12.9 16.6 10.7 12.9 16.6 10.7	59 56 59 44 83 69t 449 446 48t 49 50 40t 84t 41t 37 35 41 47 37 37 47 47 43 47 43 47 43 47 47 48 47 48 48 48 48 48 48 48 48 48 48 48 48 48	12 8 8 5 5 5 4 6 1 6 1 5 5 8 3 3 4 0 6 6 5 2 4 4 5 4 8 4
Rank 1) 2) 3) 4) 5) 6) 7) 8) 9) 10) 11) 12) 13) 14) 15) 16) 17) 18) 19) 20) 21) 22) 23) 24) 25) 26) 27) 28) 29t)	Player, Team Kupp, LA-R Jefferson, Min. Adams, G.B. Godwin, T.B. Samuel, S.F. Lockett, Sea. D.J. Moore, Car. Lamb, Dal. Evans, T.B. Kittle, S.F. (TE) *K. Pitts, Atl. (TE) Kirk, Ariz McLaurin, Was. Metcalf, Sea. Mooney, Chi. Green, Ariz *Smith, Phi. Thielen, Min. Cooper, Dal. Jefferson, LA-R Schultz, Dal. (TE) *St. Brown, Det. Goedert, Phi. (TE) Aiyuk, S.F. Ertz, PhiAriz (TE) Hockenson, Det. (TE) Hockenson, Det. (TE)	1489 1288 1248 1103 1088 1023 986 940 899 850 847 812 808 753 740 718 701 686 683 679 651 601 596 585 584 583 572	113 85 96 98 61 62 78 70 64 63 58 62 61 50 64 53 41 65 41 42 45 36	13.2 15.2 13.0 11.3 17.8 16.5 12.6 13.4 14.0 13.5 14.6 13.1 13.2 13.4 14.2 15.6 14.0 10.7 12.9 16.6 10.7 12.9 16.5 14.0 10.7	59 56 59 44 83 69t 64 49t 46 48t 49 50 40t 84t 41t 37 35 41 79t 37 37 47 33 55	12 8 8 5 5 5 4 6 1 6 1 5 5 8 3 3 4 10 6 6 5 2 4 4 5 4 8

WEEK 15 / THROUGH SUNDAY, DECEMBER 19, 2021

NFC / THIRD-DOWN RECEIVING LEADERS	

HIC /	THIRD DOWN RECEIVING	прирако				
Rank	Player, Team	Rec	Yards	Avg L	ong T	'D
1t)	Jefferson, Min.	25	458		50t	5
1t)	Adams, G.B.	25	325	13.0	50	2
3)	Kupp, LA-R	21	272	13.0	59	1
4t)	Gage, Atl.	20	238			1
4t)	Godwin, T.B.	20	180	9.0	25	2
6t)	D.J. Moore, Car.	18	242	13.4	64	1
6t)	Thielen, Min.	18				3
6t)	*St. Brown, Det.	18		8.4	19	0
9t)	Evans, T.B.	17		15.3	41t	6
9t)	Lamb, Dal.	17		13.4	49t	3
9t)	*K. Pitts, Atl. (TE)	17	226	13.3	29	0
	Osborn, Min.	17	175	10.3	25	1
13)	Samuel, S.F.	16			83	1
14t)	McKissic, Was. (RB)	15				1
-	Engram, NY-G (TE)	15		9.1		1
	*Moore, Ariz	15		6.8		
17)	Robinson, Chi.	14		13.5		
-	Cooper, Dal.	13		14.4		
18t)	Callaway, N.O.	13		14.1		
18t)	Woods, LA-R	13		12.5	22	1
	Schultz, Dal. (TE)	13				
18t)	Mooney, Chi.	13		9.5	22	
23t)	Cobb, G.B.	12	203	16.9		2
	Kirk, Ariz	12				4
_	Kittle, S.F. (TE)	12		15.5	39	1
_	Aiyuk, S.F.	12		14.4		3
	Metcalf, Sea.	12				0
	*Smith, Phi.	12				2
	Patterson, Atl. (RB)	12				3
	Ridley, Atl.	12				1
	Swift, Det. (RB)	12		9.9		1
	Humphries, Was.	12		8.8		0
	Hockenson, Det. (TE)	12				1
	Raymond, Det.	12				1
23t)	Bernard, T.B. (RB)	12	56	4.7	10t	2

WEEK	15 / THROUGH SUNDAT, DECEM	DER 19,	2021			
NFC	/ LEADING SCORERS, NONKICKE	RS				
	Player, Team	TD Ru			X2	Pts
1)	Conner, Ariz (RB)			2 0	0	96
2)	Kupp, LA-R (WR)	12		2 0	1	74
3)		12		5 0	0	72
4t)		10		1 0	3	66
4t) 6t)	Evans, T.B. (WR) Fournette, T.B. (RB)	11 10	0 1	1 0 2 0	0 0	66 60
6t)		10		6 0	0	60
	Patterson, Atl. (RB)	10		5 0	0	60
6t)		10		0 0	0	60
	Adams, G.B. (WR)	8		8 0	0	48
	Henderson, LA-R (RB)	8		3 0	0	48
	Hopkins, Ariz (WR)	8		8 0	0	48
	Hurts, Phi. (QB)	8		0 0	0	48
	Jefferson, Min. (WR)	8		8 0	0	48
	Kamara, N.O. (RB)	8		4 0	0	48
10t)	Metcalf, Sea. (WR)	8	0	8 0	0	48
17)	Gibson, Was. (RB)	7	5	2 0	1	44
18)	Cook, Min. (RB)	6	6	0 0	1	38
19t)	Callaway, N.O. (WR)	6	0	6 0	0	36
	Cooper, Dal. (WR)	6		6 0	0	36
	Godwin, T.B. (WR)	6		5 0	0	36
	Gronkowski, T.B. (TE)	6		6 0	0	36
	Jefferson, LA-R (WR)	6		6 0	0	36
	Kittle, S.F. (TE)	6		6 0	0	36
	Lamb, Dal. (WR)	6		6 0	0	36
	Swift, Det. (RB)	6 5		2 0 1 0	0 1	36 32
	*Gainwell, Phi. (RB)	5		1 0 5 0	1	32 32
	Lockett, Sea. (WR) Schultz, Dal. (TE)	5		5 0	1	32
	Woods, LA-R (WR)	5		4 0	1	32
270)	WOOds, IA R (WR)	5	_	1 0	_	52
NFC	/ LEADING SCORERS, KICKERS					
Rank	Player, Team	PAT	FG	Pct	Long	Pts
	Gay, LA-R		26/27			116
2)			28/33			
3t)	± ·		27/32			
3t)	Prater, Ariz		22/27		62	108
5)	Crosby, G.B.		20/29			101
6) 7)	Elliott, Phi. Succop, T.B.		22/24 17/21			99 98
8)	Gano, NY-G		27/31	071	E E	
9)	Koo, Atl.		21/23	.913	53	
10)	Gonzalez, DetCar.		20/22	.909	57	
11)	Santos, Chi.		19/22	.864	47	
	Gould, S.F.					
13)				.895		
14)	Myers, Sea.			.688		
15)	Seibert, Det.			.833		
16) 17)	*B. Johnson, ALL totals Maher, N.O.			1.000		
18)	*Patterson, N.EDet.			1.000		
19)	Rosas, N.ODet.	14/14	2/5	.400	44	
20)	Santoso, ALL totals	6/8		.800	35	
21)		2/ 2				
22)		5/5				5
	Parkey, N.O.	3/5				3
	Wishnowsky, S.F.	1/ 2				
25)		0/0				0
	/ TOUCHBACKS ON KICKOFFS					
Rank	Player, Team Pinion, T.B.	TB 67				
2)		64				
3)		62				
4)		61				
5)	Gay, LA-R	48				
6)	Elliott, Phi.	46				
7)	Gonzalez, DetCar.	35				
8)	Crosby, G.B.	32				
9)	Slye, HouS.FWas.	31				
10)	Santos, Chi.	28				
11)	Gano, NY-G	26				
12)	Koo, Atl.	23				
13)		19				
14)	Rosas, N.ODet.	18				
15)	Myers, Sea.	17				
16)	*B. Johnson, ALL totals	15				
17)	Santoso, ALL totals	12				
18t)	Fox, Det.	10				

NFC / MOST YARDS FROM SCRIMMAGE

NFC .	/ MOST YARDS FROM SCRIMMAGE									
			Total			shing	_		eivir	_
Rank	Player, Team		Att+Rec							
1)	Kupp, LA-R (WR)	1484	114	13.0	-5	1	-5.0	1489	113	13.2
2)	Samuel, S.F. (WR)	1357		13.6	269	39	6.9	1088	61	17.8
3)	Jefferson, Min. (WR)	1298	90	14.4	10	5	2.0	1288	85	15.2
4)	Fournette, T.B. (RB)	1266	249	5.1	812	180	4.5	454	69	6.6
5)	Adams, G.B. (WR)	1248	96	13.0	0	0		1248	96	13.0
6)	Cook, Min. (RB)	1197	226	5.3		198	4.9	219	28	7.8
7)	Elliott, Dal. (RB)	1127	245	4.6	862	201	4.3	265	44	6.0
8)	Godwin, T.B. (WR)	1124	102	11.0	21	4	5.3	1103	98	11.3
9)	Patterson, Atl. (RB)	1089	181	6.0	565	133	4.2	524	48	10.9
10)	Gibson, Was. (RB)	1057	249	4.2	836	216	3.9	221	33	6.7
11)	Conner, Ariz (RB)	1034	218	4.7	700	187	3.7	334	31	10.8
12)	Lockett, Sea. (WR)	1023	62	16.5	0	0		1023	62	16.5
13)	D.J. Moore, Car. (WR)	1021	85	12.0	35	7	5.0	986	78	12.6
14)	Lamb, Dal. (WR)	1018	78	13.1	78	8	9.8	940	70	13.4
15)	Kamara, N.O. (RB)	1016	222	4.6	668	184	3.6	348	38	9.2
16)	Jones, G.B. (RB)	997	193	5.2	657	151	4.4	340	42	8.1
17)	Swift, Det. (RB)	984	196	5.0	555	140	4.0	429	56	7.7
18)	Pollard, Dal. (RB)	948	153	6.2	676	119	5.7	272	34	8.0
19)	Dillon, G.B. (RB)	910	178	5.1	636	150	4.2	274	28	9.8
20)	Evans, T.B. (WR)	909	65	14.0	10	1	10.0	899	64	14.0
21)	*Mitchell, S.F. (RB)	885	182	4.9	759	165	4.6	126	17	7.4
22)	Kittle, S.F. (TE)	864	65	13.3	14	2	7.0	850	63	13.5
23)	*K. Pitts, Atl. (TE)	847	58	14.6	0	0		847	58	14.6
24)	Kirk, Ariz (WR)	823	63	13.1	11	1	11.0	812	62	13.1
25t)	Henderson, LA-R (RB)	820	169	4.9	648	142	4.6	172	27	6.4
25t)	McLaurin, Was. (WR)	820	62	13.2	12	1	12.0	808	61	13.2
27)	Montgomery, Chi. (RB)	801	170	4.7	608	144	4.2	193	26	7.4
28)	McCaffrey, Car. (RB)	785	136	5.8	442	99	4.5	343	37	9.3
29)	Mooney, Chi. (WR)	767	55	13.9	27	3	9.0	740	52	14.2
30)	Metcalf, Sea. (WR)	753	56	13.4	0	0		753	56	13.4

NFC / LEADERS IN FIRST DOWNS Rank Player, Team

	LEADERS IN FIRST DOWNS	_		
	Player, Team	Rush		
	Fournette, T.B. (RB)		30	
2)	Kupp, LA-R (WR)	0	70	
3)	Adams, G.B. (WR)	0	66	66
4t)	Conner, Ariz (RB)	48	16	64
4t)	Gibson, Was. (RB)	55	9	64
6)	Jefferson, Min. (WR)		61	
7t)	Cook, Min. (RB)			61
7t)	Elliott, Dal. (RB)	47	14	61
9)	Godwin, T.B. (WR)	4	55	59
10)	Samuel, S.F. (WR)	15	42	57
11)	D.J. Moore, Car. (WR)	3	52	55
12)	Dillon, G.B. (RB)	39	13	52
13t)	Jones, G.B. (RB)	31	20	51
13t)	Lamb, Dal. (WR)	4	47	51
15t)	Hurts, Phi. (QB)	50	0	50
15t)	Patterson, Atl. (RB)	25	25	50
17t)	Evans, T.B. (WR)	1	47	48
17t)	Kamara, N.O. (RB)	32	16	48
19t)	Montgomery, Chi. (RB)	36	10	46
19t)	Pollard, Dal. (RB)	34	12	46
21t)	Henderson, LA-R (RB)	36	8	44
21t)	*Mitchell, S.F. (RB)	39	5	44
23)	Swift, Det. (RB)	25	18	43
24t)	Kittle, S.F. (TE)	0	40	40
24t)	McCaffrey, Car. (RB)	19	21	40
26)	J. Williams, Det. (RB)	33	6	39
27t)	Kirk, Ariz (WR)	1	37	38
27t)	McLaurin, Was. (WR)	1	37	38
27t)	Metcalf, Sea. (WR)	0	38	38
27t)	*K. Pitts, Atl. (TE)	0	38	38
31t)	Cooper, Dal. (WR)	0	36	36
	Thielen, Min. (WR)	0	36	36

NFC / LEADING PUNTERS

MLC	/ HEADING FUNIERS												
										Opp	Ret	In	Net
Rank	Player, Team	No	Yards	Lg	Avg	TB	Blk	Dwn	OB	Ret	Yds	20	Avg
1)	Lee, Ariz	45	2226	62	49.5	5	0	5	2	26	230	11	42.1
2)	Fox, Det.	58	2860	70	49.3	7	0	10	1	31	267	16	42.3
3)	Way, Was.	43	2108	66	49.0	3	0	4	5	21	178	16	43.5
4)	Gillikin, N.O.	69	3325	63	48.2	3	0	10	5	39	370	23	42.0
5)	Anger, Dal.	56	2690	63	48.0	4	0	5	5	21	154	21	43.9
6)	Dickson, Sea.	70	3327	68	47.5	8	0	12	6	29	206	34	42.3
7)	Morstead, NY-J-Atl.	37	1756	64	47.5	1	0	3	2	16	163	15	42.5
8)	Bojorquez, G.B.	45	2134	82	47.4	3	0	6	8	18	242	16	40.7
9)	Berry, Min.	54	2535	63	46.9	2	1	6	7	27	179	19	42.1
10)	O'Donnell, Chi.	50	2299	63	46.0	3	0	5	2	28	327	16	38.2
11)	Wishnowsky, S.F.	49	2252	67	46.0	5	0	9	5	16	93	18	42.0
12)	Siposs, Phi.	44	2010	68	45.7	2	0	7	5	21	198	14	40.3
13)	Dixon, NY-G	56	2527	63	45.1	5	0	14	6	19	163	19	40.4
14)	Hekker, LA-R	40	1724	58	43.1	1	0	7	8	6	32	17	41.8
15)	Pinion, T.B.	53	2245	65	42.4	2	0	8	7	21	162	23	38.5

NFC / LEADING PUNTERS, NET AVERAGE

	,,,,,,,												
										Opp	Ret	In	Net
Rank	Player, Team	No	Yards	Lg	Avg	TB	Blk	Dwn	OB	Ret	Yds	20	Avg
1)	Anger, Dal.	56	2690	63	48.0	4	0	5	5	21	154	21	43.9
2)	Way, Was.	43	2108	66	49.0	3	0	4	5	21	178	16	43.5
3)	Morstead, NY-J-Atl.	37	1756	64	47.5	1	0	3	2	16	163	15	42.5
4)	Dickson, Sea.	70	3327	68	47.5	8	0	12	6	29	206	34	42.3
5)	Fox, Det.	58	2860	70	49.3	7	0	10	1	31	267	16	42.3
6)	Lee, Ariz	45	2226	62	49.5	5	0	5	2	26	230	11	42.1
7)	Berry, Min.	54	2535	63	46.9	2	1	6	7	27	179	19	42.1
8)	Wishnowsky, S.F.	49	2252	67	46.0	5	0	9	5	16	93	18	42.0
9)	Gillikin, N.O.	69	3325	63	48.2	3	0	10	5	39	370	23	42.0
10)	Hekker, LA-R	40	1724	58	43.1	1	0	7	8	6	32	17	41.8
11)	Bojorquez, G.B.	45	2134	82	47.4	3	0	6	8	18	242	16	40.7
12)	Dixon, NY-G	56	2527	63	45.1	5	0	14	6	19	163	19	40.4
13)	Siposs, Phi.	44	2010	68	45.7	2	0	7	5	21	198	14	40.3
14)	Pinion, T.B.	53	2245	65	42.4	2	0	8	7	21	162	23	38.5
15)	O'Donnell, Chi.	50	2299	63	46.0	3	0	5	2	28	327	16	38.2

NFC / PUNT RETURN LEADERS

Rank	Player, Team	Ret	FC	Yards	Avg	Long	\mathtt{TD}
1)	Grant, MiaChi.	23	2	303	13.2	97t	1
2)	Raymond, Det.	20	14	217	10.9	48	0
3)	Erickson, Car.	21	25	182	8.7	22	0
4)	Westbrook, Min.	22	15	183	8.3	45	0
5)	*Moore, Ariz	21	10	171	8.1	27	0
6)	*Darden, T.B.	18	4	138	7.7	43	0
7)	*Am. Rodgers, G.B.	18	8	134	7.4	17	0
8)	*A. Williams, Atl.	18	11	128	7.1	23	0
9)	Aiyuk, S.F.	25	10	174	7.0	27	0
10)	Reagor, Phi.	23	10	148	6.4	22	0

NFC / KICKOFF RETURN LEADERS

Rank	Player, Team	Ret	Yards	Avg	Long	TD
1)	Carter, Was.	30	747	24.9	101t	1
2)	*Herbert, Chi.	18	443	24.6	50	0
3)	Grant, MiaChi.	22	533	24.2	_	
4)	Igwebuike, Det.	24	573	23.9	41	0
5)	Harris, N.O.	25	591	23.6	39	0
6)	Dallas, Sea.	28	637	22.8	38	0
7)	*A. Williams, Atl.	19	403	21.2	38	0
8)	Abdullah, MinCar.	21	436	20.8	45	0

NFC /	LEADERS	IN	INTERCEPTIONS
-------	---------	----	---------------

Rank	Player, Team	Int	Yards	Avg	Long	TD	
1)	Diggs, Dal.	10	142	14.2	59t	2	
2)	Oruwariye, Det.	6	73	12.2	50	0	
3)	X. McKinney, NY-G	5	64	12.8	41t	1	
4t)	Murphy, Ariz	4	49	12.3	29t	1	
4t)	Diggs, Sea.	4	43	10.8	29	0	
6t)	Baker, Ariz	3	101	33.7	77	0	
6t)	Douglas, Ariz-G.B.	3		29.3	55t	2	
6t)	Lewis, Dal.	3	88	29.3	66	0	
6t)	P. Williams, N.O.	3	86	28.7	46	1	
6t)	Slay, Phi.	3	76	25.3	51t	1	
6t)	Edwards, T.B.	3	46	15.3	31t	2	
6t)	A. Brown, Dal.	3	45	15.0	45t	1	
6t)	Ramsey, LA-R	3	31	10.3	25	0	
6t)	Bradberry, NY-G	3	19	6.3	14	0	

NFC ,	/ LEADERS IN SACKS	
	Player, Team	Sacks
1)	Bosa, S.F. (DE)	15.0
2)	Quinn, Chi. (LB)	14.0
3)	*Parsons, Dal. (LB)	12.0
4t)	Golden, Ariz (LB)	11.0
4t)	Reddick, Car. (LB)	11.0
6)	Donald, LA-R (DE)	10.0
7)	C. Jones, Ariz (LB)	9.5
8t)	Barrett, T.B. (LB)	9.0
8t)	Burns, Car. (DE)	9.0
10t)	Floyd, LA-R (LB)	8.0
10t)	*Ojulari, NY-G (LB)	8.0
	J. Allen, Was. (DT)	7.5
12t)	Hargrave, Phi. (DT)	7.5
12t)	C. Harris, Det. (LB)	7.5
15)	P. Smith, G.B. (LB)	7.0
16t)	Davenport, N.O. (DE)	6.5
16t)	Gary, G.B. (LB)	6.5
18t)	Gregory, Dal. (DE)	6.0
18t)	Hunter, Min. (DE)	6.0
18t)	Jordan, N.O. (DE)	6.0
18t)	K. Mack, Chi. (LB)	6.0
18t)	Suh, T.B. (DE)	6.0
	Taylor, Sea. (DE)	6.0
24)	L. Williams, NY-G (DE)	5.5
	Griffen, Min. (DE)	5.0
	Kendricks, Min. (LB)	5.0
	Key, S.F. (DE)	5.0
	Sweat, Phi. (DE)	5.0
	Watts, Min. (DT)	5.0
	Fowler, Atl. (LB)	4.5
	Miller, DenLA-R (LB)	4.5
	Allen, Ariz (DE)	4.0
	Clark, G.B. (NT)	4.0
	Tr. Gipson, Chi. (LB)	4.0
	Hicks, Ariz (LB)	4.0
	Kpassagnon, N.O. (DE)	4.0
		4.0
	Sweat, Was. (DE)	4.0
32t)	*Tryon-Shoyinka, T.B. (LB)	4.0

WEEK	15 / THROUGH SUNDAY, DECEM	IBER 1	L9,	202	1		
	FUMBLE RECOVERIES		-		_		
	Player, Team	TotF	Rec	Off	Rec I	DefRec	!
	K. Murray, Ariz		11		11	C	
	Heinicke, Was.		5		5	C	
2t.)	Prescott, Dal.		5		5	C	
4±)	Cousins, Min.		3		3	C	
	*Fields, Chi.		3		3	C	
	Garoppolo, S.F.		3		3	C	
	Goff, Det.		3		3	C	
-	*Herbert, Chi.		3		3	C	
	Hurts, Phi.		3		3	C	
	Luvu, Car.		3		0	3	
	McCoy, Ariz		3		3	C	
4±)	Patterson, Atl.		3		3	C	
	Ryan, Atl.		3		3	C	
	Warner, S.F.		3		0	3	
	Wilson, Sea.		3		3	C	
10)	Wilbon, Bea.		5		3		,
	OFFENSIVE FUMBLE RECOVERI						
	Player, Team	Ret	Yar			Long	TD
1)		11		0		0	0
2t)	Heinicke, Was. Prescott, Dal.	5		0		0	0
2t)	Prescott, Dal.	5			0.0	0	0
	Cousins, Min.	3			0.0		
	*Fields, Chi.	3			0.0		0
4t)	Garoppolo, S.F.	3		0	0.0	0	0
4t)	Goff, Det.	3		0	0.0	0	0
4t)	*Herbert, Chi.	3			0.0	0	0
4t)	Hurts, Phi.	3		0	0.0	0	0
4t)	McCoy, Ariz	3		0	0.0	0	0
4t)	Patterson, Atl.	3		0	0.0	0	0
4t)	Ryan, Atl.	3			0.0	0	0
4t)	Wilson, Sea.	3		0	0.0	0	0
14t)	Dalton, Chi.	2		0	0.0	0	0
14t)	Darnold, Car.	2		0	0.0	0	0
14t)	Dissly, Sea.	2		0	0.0	0	0
14t)	Hill, N.O.	2		0	0.0	0	0
14t)	Jennings, S.F.	2		0	0.0	0	0
	D. Jones, NY-G	2		0	0.0	0	0
14t)	Paradis, Car.	2		0	0.0	0	0
14t)	Aa. Rodgers, G.B.	2		0	0.0	0	0
14t)	Stafford, LA-R	2		0	0.0	0	0
	Swain, Sea.	2		0	0.0	0	0
	Walker, Car.	2		0	0.0	0	0
14t)	*A. Williams, Atl.	2		0	0.0	0	0

NFC / DEFENSIVE FUMBLE RECOVERIES

Rank	Player, Team	Ret	Yards	Avg	Long	TD
1t)	Luvu, Car.	3	35	11.7	28	0
1t)	Warner, S.F.	3	0	0.0	0	0
3t)	Slay, Phi.	2	116	58.0	83t	2
3t)	Houston-Carson, Chi.	2	25	12.5	25t	1
3t)	Al-Shaair, S.F.	2	12	6.0	12	0
3t)	Allen, Ariz	2	10	5.0	10	0
3t)	Lewis, Dal.	2	10	5.0	10	0
3t)	Barrett, T.B.	2	4	2.0	3	0
3t)	Barnes, G.B.	2	1	0.5	1	0
3t)	Golden, Ariz	2	0	0.0	0	0
3t)	Hicks, Ariz	2	0	0.0	0	0
3t)	Hyder, Sea.	2	0	0.0	0	0
3t)	D. Johnson, S.F.	2	0	0.0	0	0
3t)	Sherfield, S.F.	2	0	0.0	0	0
3t)	Winfield, T.B.	2	0	0.0	0	0

NFL	/	LEADING	PASSERS

NFH / HEADING PASSERS			ъ.		-	5 .		ъ.	.
_			Pct	_	Avg	Pct			Rating
Player, Team	Att	Comp	Comp	Yds	Gain TD	TD Long	g Int	Int	Points
Aa. Rodgers, G.B.	441	299	67.8	3487	7.91 30	6.8 75t	4	0.9	110.4
Stafford, LA-R	468	315	67.3	3898	8.33 33	7.1 79t	- 9	1.9	108.4
Wilson, Sea.	287		66.6		8.02 16	5.6 69t			103.7
Cousins, Min.	477		66.9		7.48 27	5.7 64t			103.5
K. Murray, Ariz	361	252	69.8	3039	8.42 20	5.5 77t	10	2.8	102.3
Burrow, Cin.	435	299	68.7	3640	8.37 26	6.0 82t	14	3.2	100.7
Garoppolo, S.F.	374	252	67.4	3172	8.48 18	4.8 83	8	2.1	100.7
Brady, T.B.	602		67.1		7.22 36	6.0 62t			100.4
Herbert, LA-C	542		66.4		7.49 32	5.9 72t		2.2	99.1
Prescott, Dal.	492	337	68.5	3598	7.31 25	5.1 51	10	2.0	98.1
Allen, Buf.	528	344	65.2	3734	7.07 31	5.9 61	12	2.3	95.9
Mahomes, K.C.	549	360	65.6	4052	7.38 30	5.5 75t	13	2.4	95.8
Carr, L.V.	496		68.3		7.92 18	3.6 61t		2.0	95.7
•									
Wentz, Ind.	432		62.7		6.96 23	5.3 76t		1.4	95.3
Bridgewater, Den.	426	285	66.9	3052	7.16 18	4.2 64	7	1.6	94.9
*M. Jones, N.E.	429	296	69.0	3168	7.38 18	4.2 75t	10	2.3	94.6
Tagovailoa, Mia.	302	211	69.9	2141	7.09 14	4.6 65t	. 8	2.6	94.3
Roethlisberger, Pit.	480		65.2		6.70 19	4.0 59	7	1.5	91.4
Ryan, Atl.	480		67.5		6.96 18	3.8 64	11	2.3	90.3
Mayfield, Cle.	344	216	62.8	2603	7.57 13	3.8 71t	7	2.0	90.1
Goff, Det.	464	311	67.0	3007	6.48 17	3.7 63t	8	1.7	90.0
Heinicke, Was.	418		66.5		7.01 19	4.5 73t		2.9	89.9
L. Jackson, Bal.	382		64.4		7.54 16	4.2 49t		3.4	87.0
D. Jones, NY-G	361		64.3		6.73 10	2.8 54t		1.9	84.8
Hurts, Phi.	351		60.1		6.94 13	3.7 91	8	2.3	83.9
Tannehill, Ten.	452	299	66.2	3118	6.90 14	3.1 57t	: 14	3.1	83.4
*Mills, Hou.	302	198	65.6	1946	6.44 10	3.3 67t	. 9	3.0	82.2
Brissett, Mia.	225	141	62.7	1283	5.70 5	2.2 52	4	1.8	78.1
Darnold, Car.	306		59.5		6.49 7	2.3 57t		3.6	71.3
*Fields, Chi.	231		57.6		6.86 6	2.6 64	10	4.3	69.3
*Lawrence, Jac.	504		58.1		5.84 9	1.8 58	14	2.8	69.3
*Z. Wilson, NY-J	308	1.73	56.2	1911	6.20 6	1.9 54	11	3.6	66.4
NFL / LEADING PASSERS,	RANKS								
NFL / LEADING PASSERS,	RANKS		Pct		Avg	Pct		Pct	Rating
NFL / LEADING PASSERS, Player, Team		Comp		Yds	Avg Gain TD		g Int		Rating Points
Player, Team	Att	Comp	Comp		Gain TD	TD Long		Int	Points
Player, Team Aa. Rodgers, G.B.	Att 14	12t	Comp 7	10	Gain TD 7 5t	TD Long	1t	Int 1	Points 1
Player, Team Aa. Rodgers, G.B. Stafford, LA-R	Att 14 11	12t 9	Comp 7 10	10 5	Gain TD 7 5t 4 2	TD Long 2 1	1t 14t	Int 1 10	Points 1 2
Player, Team Aa. Rodgers, G.B. Stafford, LA-R Wilson, Sea.	Att 14 11 30	12t 9 28	Comp 7 10 15	10 5 26	Gain TD 7 5t 4 2 5 20t	TD Long 2 1 8	1t 14t 1t	Int 1 10 4	Points 1 2 3
Player, Team Aa. Rodgers, G.B. Stafford, LA-R Wilson, Sea. Cousins, Min.	Att 14 11 30 10	12t 9 28 8	7 10 15 14	10 5 26 9	Gain TD 7 5t 4 2 5 20t 11 7	TD Long 2 1 8 7	1t 14t 1t 4	Int 1 10 4 2	Points 1 2 3 4
Player, Team Aa. Rodgers, G.B. Stafford, LA-R Wilson, Sea.	Att 14 11 30	12t 9 28	Comp 7 10 15	10 5 26	Gain TD 7 5t 4 2 5 20t	TD Long 2 1 8	1t 14t 1t	Int 1 10 4	Points 1 2 3
Player, Team Aa. Rodgers, G.B. Stafford, LA-R Wilson, Sea. Cousins, Min.	Att 14 11 30 10	12t 9 28 8	7 10 15 14	10 5 26 9	Gain TD 7 5t 4 2 5 20t 11 7	TD Long 2 1 8 7	1t 14t 1t 4	Int 1 10 4 2	Points 1 2 3 4
Player, Team Aa. Rodgers, G.B. Stafford, LA-R Wilson, Sea. Cousins, Min. K. Murray, Ariz Burrow, Cin.	Att 14 11 30 10 22t 15	12t 9 28 8 20t 12t	7 10 15 14 2 4	10 5 26 9 17 7	Gain TD 7 5t 4 2 5 20t 11 7 2 11 3 8	TD Long 2 1 8 7 9 4	1t 14t 1t 4 16t 30t	Int 1 10 4 2 23 28	Points 1 2 3 4 5 6
Player, Team Aa. Rodgers, G.B. Stafford, LA-R Wilson, Sea. Cousins, Min. K. Murray, Ariz Burrow, Cin. Garoppolo, S.F.	Att 14 11 30 10 22t 15 21	12t 9 28 8 20t 12t 20t	7 10 15 14 2 4 9	10 5 26 9 17 7 13	Gain TD 7 5t 4 2 5 20t 11 7 2 11 3 8 1 14t	TD Long 2 1 8 7 9 4 13	1t 14t 1t 4 16t 30t 10t	Int 1 10 4 2 23 28 15	Points 1 2 3 4 5 6 7
Player, Team Aa. Rodgers, G.B. Stafford, LA-R Wilson, Sea. Cousins, Min. K. Murray, Ariz Burrow, Cin. Garoppolo, S.F. Brady, T.B.	Att 14 11 30 10 22t 15 21	12t 9 28 8 20t 12t 20t	Comp 7 10 15 14 2 4 9	10 5 26 9 17 7 13	Gain TD 7 5t 4 2 5 20t 11 7 2 11 3 8 1 14t	TD Long 2 1 8 7 9 4 13	1t 14t 1t 4 16t 30t 10t 21t	Int 1 10 4 2 23 28 15	Points 1 2 3 4 5 6 7
Player, Team Aa. Rodgers, G.B. Stafford, LA-R Wilson, Sea. Cousins, Min. K. Murray, Ariz Burrow, Cin. Garoppolo, S.F. Brady, T.B. Herbert, LA-C	Att 14 11 30 10 22t 15 21	12t 9 28 8 20t 12t 20t 1 2t	Comp 7 10 15 14 2 4 9 11	10 5 26 9 17 7 13	Gain TD 7 5t 4 2 5 20t 11 7 2 11 3 8 1 14t 15 1 10 3	TD Long 2 1 8 7 9 4 13 3 5	1t 14t 1t 4 16t 30t 10t 21t 25t	Int 1 10 4 2 23 28 15 9 16	Points 1 2 3 4 5 6 7 8 9
Player, Team Aa. Rodgers, G.B. Stafford, LA-R Wilson, Sea. Cousins, Min. K. Murray, Ariz Burrow, Cin. Garoppolo, S.F. Brady, T.B. Herbert, LA-C Prescott, Dal.	Att 14 11 30 10 22t 15 21 1 3	12t 9 28 8 20t 12t 20t 1 2t 6	Comp 7 10 15 14 2 4 9 11 17	10 5 26 9 17 7 13 1 2	Gain TD 7 5t 4 2 5 20t 11 7 2 11 3 8 1 14t 15 1 10 3 14 9	TD Long 2 1 8 7 9 4 13 3 5 12	1t 14t 1t 4 16t 30t 10t 21t 25t 16t	Int 1 10 4 2 23 28 15 9 16 13	Points 1 2 3 4 5 6 7 8 9 10
Player, Team Aa. Rodgers, G.B. Stafford, LA-R Wilson, Sea. Cousins, Min. K. Murray, Ariz Burrow, Cin. Garoppolo, S.F. Brady, T.B. Herbert, LA-C Prescott, Dal. Allen, Buf.	Att 14 11 30 10 22t 15 21 1 3 7 4	12t 9 28 8 20t 12t 20t 1 2t 6 4	Comp 7 10 15 14 2 4 9 11 17 5 22	10 5 26 9 17 7 13 1 2 8 6	Gain TD 7 5t 4 2 5 20t 11 7 2 11 3 8 1 14t 15 1 10 3 14 9 18 4	TD Long 2 1 8 7 9 4 13 3 5 12 6	1t 14t 1t 4 16t 30t 10t 21t 25t 16t 25t	Int 1 10 4 2 23 28 15 9 16 13 17	Points 1 2 3 4 5 6 7 8 9 10 11
Player, Team Aa. Rodgers, G.B. Stafford, LA-R Wilson, Sea. Cousins, Min. K. Murray, Ariz Burrow, Cin. Garoppolo, S.F. Brady, T.B. Herbert, LA-C Prescott, Dal.	Att 14 11 30 10 22t 15 21 1 3	12t 9 28 8 20t 12t 20t 1 2t 6	Comp 7 10 15 14 2 4 9 11 17	10 5 26 9 17 7 13 1 2	Gain TD 7 5t 4 2 5 20t 11 7 2 11 3 8 1 14t 15 1 10 3 14 9	TD Long 2 1 8 7 9 4 13 3 5 12	1t 14t 1t 4 16t 30t 10t 21t 25t 16t	Int 1 10 4 2 23 28 15 9 16 13	Points 1 2 3 4 5 6 7 8 9 10
Player, Team Aa. Rodgers, G.B. Stafford, LA-R Wilson, Sea. Cousins, Min. K. Murray, Ariz Burrow, Cin. Garoppolo, S.F. Brady, T.B. Herbert, LA-C Prescott, Dal. Allen, Buf.	Att 14 11 30 10 22t 15 21 1 3 7 4	12t 9 28 8 20t 12t 20t 1 2t 6 4	Comp 7 10 15 14 2 4 9 11 17 5 22	10 5 26 9 17 7 13 1 2 8 6	Gain TD 7 5t 4 2 5 20t 11 7 2 11 3 8 1 14t 15 1 10 3 14 9 18 4	TD Long 2 1 8 7 9 4 13 3 5 12 6	1t 14t 1t 4 16t 30t 10t 21t 25t 16t 25t	Int 1 10 4 2 23 28 15 9 16 13 17	Points 1 2 3 4 5 6 7 8 9 10 11
Player, Team Aa. Rodgers, G.B. Stafford, LA-R Wilson, Sea. Cousins, Min. K. Murray, Ariz Burrow, Cin. Garoppolo, S.F. Brady, T.B. Herbert, LA-C Prescott, Dal. Allen, Buf. Mahomes, K.C. Carr, L.V.	Att 14 11 30 10 22t 15 21 1 3 7 4 2 6	12t 9 28 8 20t 12t 20t 1 2t 6 4 2t 5	Comp 7 10 15 14 2 4 9 11 17 5 22 19 6	10 5 26 9 17 7 13 1 2 8 6 3 4	Gain TD 7 5t 4 2 5 20t 11 7 2 11 3 8 1 14t 15 1 10 3 14 9 18 4 13 5t 6 14t	TD Long 2 1 8 7 9 4 13 3 5 12 6 10 24	1t 14t 1t 4 16t 30t 10t 21t 25t 16t 25t 28t 16t	Int 1 10 4 2 23 28 15 9 16 13 17 21 12	Points 1 2 3 4 5 6 7 8 9 10 11 12 13
Player, Team Aa. Rodgers, G.B. Stafford, LA-R Wilson, Sea. Cousins, Min. K. Murray, Ariz Burrow, Cin. Garoppolo, S.F. Brady, T.B. Herbert, LA-C Prescott, Dal. Allen, Buf. Mahomes, K.C. Carr, L.V. Wentz, Ind.	Att 14 11 30 10 22t 15 21 1 3 7 4 2 6	12t 9 28 8 20t 12t 20t 1 2t 6 4 2t 5	Comp 7 10 15 14 2 4 9 11 17 5 22 19 6 26	10 5 26 9 17 7 13 1 2 8 6 3 4	Gain TD 7 5t 4 2 5 20t 11 7 2 11 3 8 1 14t 15 1 10 3 14 9 18 4 13 5t 6 14t 21 10	TD Long 2 1 8 7 9 4 13 3 5 12 6 10 24 11	1t 14t 1t 4 16t 30t 10t 21t 25t 16t 25t 16t 5	Int 1 10 4 2 23 28 15 9 16 13 17 21 12 3	Points 1 2 3 4 5 6 7 8 9 10 11 12 13 14
Player, Team Aa. Rodgers, G.B. Stafford, LA-R Wilson, Sea. Cousins, Min. K. Murray, Ariz Burrow, Cin. Garoppolo, S.F. Brady, T.B. Herbert, LA-C Prescott, Dal. Allen, Buf. Mahomes, K.C. Carr, L.V. Wentz, Ind. Bridgewater, Den.	Att 14 11 30 10 22t 15 21 1 3 7 4 2 6 16 18	12t 9 28 8 20t 12t 20t 1 2t 6 4 2t 5 19 17	Comp 7 10 15 14 2 4 9 11 17 5 22 19 6 26 13	10 5 26 9 17 7 13 1 2 8 6 3 4 19 16	Gain TD 7 5t 4 2 5 20t 11 7 2 11 3 8 1 14t 15 1 10 3 14 9 18 4 13 5t 6 14t 21 10 16 14t	TD Long 2 1 8 7 9 4 13 3 5 12 6 10 24 11 16	1t 14t 1t 4 16t 30t 10t 21t 25t 16t 25t 28t 16t 5 6t	Int 1 10 4 2 23 28 15 9 16 13 17 21 12 3 6	Points 1 2 3 4 5 6 7 8 9 10 11 12 13 14 15
Player, Team Aa. Rodgers, G.B. Stafford, LA-R Wilson, Sea. Cousins, Min. K. Murray, Ariz Burrow, Cin. Garoppolo, S.F. Brady, T.B. Herbert, LA-C Prescott, Dal. Allen, Buf. Mahomes, K.C. Carr, L.V. Wentz, Ind. Bridgewater, Den. *M. Jones, N.E.	Att 14 11 30 10 22t 15 21 1 3 7 4 2 6 16 18 17	12t 9 28 8 20t 12t 20t 1 2t 6 4 2t 5 19 17 15	Comp 7 10 15 14 2 4 9 11 17 5 22 19 6 26 13 3	10 5 26 9 17 7 13 1 2 8 6 3 4 19 16 14	Gain TD 7 5t 4 2 5 20t 11 7 2 11 3 8 1 14t 15 1 10 3 14 9 18 4 13 5t 6 14t 21 10 16 14t 12 14t	TD Long 2 1 8 7 9 4 13 3 5 12 6 10 24 11 16 17	1t 14t 1t 4 16t 30t 10t 21t 25t 16t 25t 28t 16t 5 6t 16t	Int 1 10 4 2 23 28 15 9 16 13 17 21 12 3 6 20	Points 1 2 3 4 5 6 7 8 9 10 11 12 13 14 15 16
Player, Team Aa. Rodgers, G.B. Stafford, LA-R Wilson, Sea. Cousins, Min. K. Murray, Ariz Burrow, Cin. Garoppolo, S.F. Brady, T.B. Herbert, LA-C Prescott, Dal. Allen, Buf. Mahomes, K.C. Carr, L.V. Wentz, Ind. Bridgewater, Den. *M. Jones, N.E. Tagovailoa, Mia.	Att 14 11 30 10 22t 15 21 1 3 7 4 2 6 16 18	12t 9 28 8 20t 12t 20t 1 2t 6 4 2t 5 19 17	Comp 7 10 15 14 2 4 9 11 17 5 22 19 6 26 13	10 5 26 9 17 7 13 1 2 8 6 3 4 19 16 14 27	Gain TD 7 5t 4 2 5 20t 11 7 2 11 3 8 1 14t 15 1 10 3 14 9 18 4 13 5t 6 14t 21 10 16 14t	TD Long 2 1 8 7 9 4 13 3 5 12 6 10 24 11 16 17 14	1t 14t 1t 4 16t 30t 10t 21t 25t 16t 25t 28t 16t 5 6t	Int 1 10 4 2 23 28 15 9 16 13 17 21 12 3 6	Points 1 2 3 4 5 6 7 8 9 10 11 12 13 14 15 16 17
Player, Team Aa. Rodgers, G.B. Stafford, LA-R Wilson, Sea. Cousins, Min. K. Murray, Ariz Burrow, Cin. Garoppolo, S.F. Brady, T.B. Herbert, LA-C Prescott, Dal. Allen, Buf. Mahomes, K.C. Carr, L.V. Wentz, Ind. Bridgewater, Den. *M. Jones, N.E.	Att 14 11 30 10 22t 15 21 1 3 7 4 2 6 16 18 17	12t 9 28 8 20t 12t 20t 1 2t 6 4 2t 5 19 17 15	Comp 7 10 15 14 2 4 9 11 17 5 22 19 6 26 13 3	10 5 26 9 17 7 13 1 2 8 6 3 4 19 16 14	Gain TD 7 5t 4 2 5 20t 11 7 2 11 3 8 1 14t 15 1 10 3 14 9 18 4 13 5t 6 14t 21 10 16 14t 12 14t	TD Long 2 1 8 7 9 4 13 3 5 12 6 10 24 11 16 17	1t 14t 1t 4 16t 30t 10t 21t 25t 16t 25t 28t 16t 5 6t 16t	Int 1 10 4 2 23 28 15 9 16 13 17 21 12 3 6 20	Points 1 2 3 4 5 6 7 8 9 10 11 12 13 14 15 16
Player, Team Aa. Rodgers, G.B. Stafford, LA-R Wilson, Sea. Cousins, Min. K. Murray, Ariz Burrow, Cin. Garoppolo, S.F. Brady, T.B. Herbert, LA-C Prescott, Dal. Allen, Buf. Mahomes, K.C. Carr, L.V. Wentz, Ind. Bridgewater, Den. *M. Jones, N.E. Tagovailoa, Mia. Roethlisberger, Pit.	Att 14 11 30 10 22t 15 21 1 3 7 4 2 6 16 18 17 28t 8t	12t 9 28 8 20t 12t 20t 1 2t 6 4 2t 5 19 17 15 25t 10	Comp 7 10 15 14 2 4 9 11 17 5 22 19 6 26 13 3 1 21	10 5 26 9 17 7 13 1 2 8 6 3 4 19 16 14 27 12	Gain TD 7 5t 4 2 5 20t 11 7 2 11 3 8 1 14t 15 1 10 3 14 9 18 4 13 5t 6 14t 21 10 16 14t 17 22t 26 12t	TD Long 2 1 8 7 9 4 13 3 5 12 6 10 24 11 16 17 14 19	1t 14t 1t 4 16t 30t 10t 21t 25t 16t 25t 28t 16t 5 6t 10t 6t	Int 1 10 4 2 23 28 15 9 16 13 17 21 12 3 6 20 22 5	Points 1 2 3 4 5 6 7 8 9 10 11 12 13 14 15 16 17 18
Player, Team Aa. Rodgers, G.B. Stafford, LA-R Wilson, Sea. Cousins, Min. K. Murray, Ariz Burrow, Cin. Garoppolo, S.F. Brady, T.B. Herbert, LA-C Prescott, Dal. Allen, Buf. Mahomes, K.C. Carr, L.V. Wentz, Ind. Bridgewater, Den. *M. Jones, N.E. Tagovailoa, Mia. Roethlisberger, Pit. Ryan, Atl.	Att 14 11 30 10 22t 15 21 1 3 7 4 2 6 16 18 17 28t 8t 8t	12t 9 28 8 20t 12t 20t 1 2t 6 4 2t 5 19 17 15 25t 10 7	Comp 7 10 15 14 2 4 9 11 17 5 22 19 6 26 13 3 1 21 8	10 5 26 9 17 7 13 1 2 8 6 3 4 19 16 14 27 12	Gain TD 7 5t 4 2 5 20t 11 7 2 11 3 8 1 14t 15 1 10 3 14 9 18 4 13 5t 6 14t 21 10 16 14t 12 14t 17 22t 26 12t 20 14t	TD Long 2 1 8 7 9 4 13 3 5 12 6 10 24 11 16 17 14 19 21	1t 14t 1t 4 16t 30t 10t 21t 25t 16t 25t 16t 5 6t 10t 6t 21t	Int 1 10 4 2 23 28 15 9 16 13 17 21 12 3 6 20 22 5 19	Points 1 2 3 4 5 6 7 8 9 10 11 12 13 14 15 16 17 18 19
Player, Team Aa. Rodgers, G.B. Stafford, LA-R Wilson, Sea. Cousins, Min. K. Murray, Ariz Burrow, Cin. Garoppolo, S.F. Brady, T.B. Herbert, LA-C Prescott, Dal. Allen, Buf. Mahomes, K.C. Carr, L.V. Wentz, Ind. Bridgewater, Den. *M. Jones, N.E. Tagovailoa, Mia. Roethlisberger, Pit. Ryan, Atl. Mayfield, Cle.	Att 14 11 30 10 22t 15 21 1 3 7 4 2 6 16 18 17 28t 8t 8t 25	12t 9 28 8 20t 12t 20t 1 2t 6 4 2t 5 19 17 15 25t 10 7 24	Comp 7 10 15 14 2 4 9 11 17 5 22 19 6 26 13 3 1 21 8 25	10 5 26 9 17 7 13 1 2 8 6 3 4 19 16 14 27 12 11 23	Gain TD 7 5t 4 2 5 20t 11 7 2 11 3 8 1 14t 15 1 10 3 14 9 18 4 13 5t 6 14t 21 10 16 14t 17 22t 26 12t 20 14t 8 25t	TD Long 2 1 8 7 9 4 13 3 5 12 6 10 24 11 16 17 14 19 21 20	1t 14t 1t 4 16t 30t 10t 21t 25t 16t 25t 16t 5 6t 16t 10t 6t 21t 6t	Int 1 10 4 2 23 28 15 9 16 13 17 21 12 3 6 20 22 5 19 14	Points 1 2 3 4 5 6 7 8 9 10 11 12 13 14 15 16 17 18 19 20
Player, Team Aa. Rodgers, G.B. Stafford, LA-R Wilson, Sea. Cousins, Min. K. Murray, Ariz Burrow, Cin. Garoppolo, S.F. Brady, T.B. Herbert, LA-C Prescott, Dal. Allen, Buf. Mahomes, K.C. Carr, L.V. Wentz, Ind. Bridgewater, Den. *M. Jones, N.E. Tagovailoa, Mia. Roethlisberger, Pit. Ryan, Atl. Mayfield, Cle. Goff, Det.	Att 14 11 30 10 22t 15 21 1 3 7 4 2 6 16 18 17 28t 8t 8t 25 12	12t 9 28 8 20t 12t 20t 1 2t 6 4 2t 5 19 17 15 25t 10 7 24 11	Comp 7 10 15 14 2 4 9 11 17 5 22 19 6 26 13 3 1 21 8 25 12	10 5 26 9 17 7 13 1 2 8 6 3 4 19 16 14 27 12 11 23 18	Gain TD 7 5t 4 2 5 20t 11 7 2 11 3 8 1 14t 15 1 10 3 14 9 18 4 13 5t 6 14t 21 10 16 14t 17 22t 26 12t 20 14t 8 25t 28 19	TD Long 2 1 8 7 9 4 13 3 5 12 6 10 24 11 16 17 14 19 21 20 23	1t 14t 1t 4 16t 30t 10t 21t 25t 16t 25t 16t 5 6t 10t 6t 10t	Int 1 10 4 2 23 28 15 9 16 13 17 21 12 3 6 20 22 5 19 14 7	Points 1 2 3 4 5 6 7 8 9 10 11 12 13 14 15 16 17 18 19 20 21
Player, Team Aa. Rodgers, G.B. Stafford, LA-R Wilson, Sea. Cousins, Min. K. Murray, Ariz Burrow, Cin. Garoppolo, S.F. Brady, T.B. Herbert, LA-C Prescott, Dal. Allen, Buf. Mahomes, K.C. Carr, L.V. Wentz, Ind. Bridgewater, Den. *M. Jones, N.E. Tagovailoa, Mia. Roethlisberger, Pit. Ryan, Atl. Mayfield, Cle. Goff, Det. Heinicke, Was.	Att 14 11 30 10 22t 15 21 1 3 7 4 2 6 16 18 17 28t 8t 8t 25 12 19	12t 9 28 8 20t 12t 20t 1 2t 6 4 2t 5 19 17 15 25t 10 7 24 11 18	Comp 7 10 15 14 2 4 9 11 17 5 22 19 6 26 13 3 1 21 8 25 12 16	10 5 26 9 17 7 13 1 2 8 6 3 4 19 16 14 27 12 11 23 18 21	Gain TD 7 5t 4 2 5 20t 11 7 2 11 3 8 1 14t 15 1 10 3 14 9 18 4 13 5t 6 14t 21 10 16 14t 17 22t 26 12t 20 14t 8 25t 28 19 19 12t	TD Long 2 1 8 7 9 4 13 3 5 12 6 10 24 11 16 17 14 19 21 20 23 15	1t 14t 1t 4 16t 30t 10t 21t 25t 16t 25t 16t 10t 6t 10t 21t 25t	Int 1 10 4 2 23 28 15 9 16 13 17 21 12 3 6 20 22 5 19 14 7 25	Points 1 2 3 4 5 6 7 8 9 10 11 12 13 14 15 16 17 18 19 20 21 22
Player, Team Aa. Rodgers, G.B. Stafford, LA-R Wilson, Sea. Cousins, Min. K. Murray, Ariz Burrow, Cin. Garoppolo, S.F. Brady, T.B. Herbert, LA-C Prescott, Dal. Allen, Buf. Mahomes, K.C. Carr, L.V. Wentz, Ind. Bridgewater, Den. *M. Jones, N.E. Tagovailoa, Mia. Roethlisberger, Pit. Ryan, Atl. Mayfield, Cle. Goff, Det. Heinicke, Was. L. Jackson, Bal.	Att 14 11 30 10 22t 15 21 1 3 7 4 2 6 16 18 17 28t 8t 25 12 19 20	12t 9 28 8 20t 12t 20t 1 2t 6 4 2t 5 19 17 15 25t 10 7 24 11 18 22	Comp 7 10 15 14 2 4 9 11 17 5 22 19 6 26 13 3 1 21 8 25 12 16 23	10 5 26 9 17 7 13 1 2 8 6 3 4 19 16 14 27 12 11 23 18 21 22	Gain TD 7 5t 4 2 5 20t 11 7 2 11 3 8 1 14t 15 1 10 3 14 9 18 4 13 5t 6 14t 21 10 16 14t 12 14t 17 22t 26 12t 20 14t 8 25t 28 19 19 12t 9 20t	TD Long 2 1 8 7 9 4 13 3 5 12 6 10 24 11 16 17 14 19 21 20 23 15 18	1t 14t 1t 4 16t 30t 10t 21t 25t 16t 25t 16t 10t 6t 21t 6t 25t 28t	Int 1 10 4 2 23 28 15 9 16 13 17 21 12 3 6 20 22 5 19 14 7 25 29	Points 1 2 3 4 5 6 7 8 9 10 11 12 13 14 15 16 17 18 19 20 21 22 23
Player, Team Aa. Rodgers, G.B. Stafford, LA-R Wilson, Sea. Cousins, Min. K. Murray, Ariz Burrow, Cin. Garoppolo, S.F. Brady, T.B. Herbert, LA-C Prescott, Dal. Allen, Buf. Mahomes, K.C. Carr, L.V. Wentz, Ind. Bridgewater, Den. *M. Jones, N.E. Tagovailoa, Mia. Roethlisberger, Pit. Ryan, Atl. Mayfield, Cle. Goff, Det. Heinicke, Was.	Att 14 11 30 10 22t 15 21 1 3 7 4 2 6 16 18 17 28t 8t 8t 25 12 19	12t 9 28 8 20t 12t 20t 1 2t 6 4 2t 5 19 17 15 25t 10 7 24 11 18	Comp 7 10 15 14 2 4 9 11 17 5 22 19 6 26 13 3 1 21 8 25 12 16	10 5 26 9 17 7 13 1 2 8 6 3 4 19 16 14 27 12 11 23 18 21	Gain TD 7 5t 4 2 5 20t 11 7 2 11 3 8 1 14t 15 1 10 3 14 9 18 4 13 5t 6 14t 21 10 16 14t 17 22t 26 12t 20 14t 8 25t 28 19 19 12t	TD Long 2 1 8 7 9 4 13 3 5 12 6 10 24 11 16 17 14 19 21 20 23 15	1t 14t 1t 4 16t 30t 10t 21t 25t 16t 25t 16t 10t 6t 10t 21t 25t	Int 1 10 4 2 23 28 15 9 16 13 17 21 12 3 6 20 22 5 19 14 7 25	Points 1 2 3 4 5 6 7 8 9 10 11 12 13 14 15 16 17 18 19 20 21 22
Player, Team Aa. Rodgers, G.B. Stafford, LA-R Wilson, Sea. Cousins, Min. K. Murray, Ariz Burrow, Cin. Garoppolo, S.F. Brady, T.B. Herbert, LA-C Prescott, Dal. Allen, Buf. Mahomes, K.C. Carr, L.V. Wentz, Ind. Bridgewater, Den. *M. Jones, N.E. Tagovailoa, Mia. Roethlisberger, Pit. Ryan, Atl. Mayfield, Cle. Goff, Det. Heinicke, Was. L. Jackson, Bal. D. Jones, NY-G	Att 14 11 30 10 22t 15 21 1 3 7 4 2 6 16 18 17 28t 8t 25 12 19 20 22t	12t 9 28 8 20t 12t 20t 1 2t 6 4 2t 5 19 17 15 25t 10 7 24 11 18 22 23	Comp 7 10 15 14 2 4 9 11 17 5 22 19 6 26 13 3 1 21 8 25 12 16 23 24	10 5 26 9 17 7 13 1 2 8 6 3 4 19 16 14 27 12 11 23 18 21 22	Gain TD 7 5t 4 2 5 20t 11 7 2 11 3 8 1 14t 15 1 10 3 14 9 18 4 13 5t 6 14t 21 10 16 14t 12 14t 17 22t 26 12t 20 14t 8 25t 28 19 19 12t 9 20t 25 27t	TD Long 2 1 8 7 9 4 13 3 5 12 6 10 24 11 16 17 14 19 21 20 23 15 18 27	1t 14t 1t 4 16t 30t 10t 21t 25t 16t 25t 16t 25t 16t 21t 25t 16t 25t 16t 25t 16t 10t 21t 6t 10t 25t 16t 10t 25t 16t	Int 1 10 4 2 23 28 15 9 16 13 17 21 12 3 6 20 22 5 19 14 7 25 29 11	Points 1 2 3 4 5 6 7 8 9 10 11 12 13 14 15 16 17 18 19 20 21 22 23 24
Player, Team Aa. Rodgers, G.B. Stafford, LA-R Wilson, Sea. Cousins, Min. K. Murray, Ariz Burrow, Cin. Garoppolo, S.F. Brady, T.B. Herbert, LA-C Prescott, Dal. Allen, Buf. Mahomes, K.C. Carr, L.V. Wentz, Ind. Bridgewater, Den. *M. Jones, N.E. Tagovailoa, Mia. Roethlisberger, Pit. Ryan, Atl. Mayfield, Cle. Goff, Det. Heinicke, Was. L. Jackson, Bal. D. Jones, NY-G Hurts, Phi.	Att 14 11 30 10 22t 15 21 1 3 7 4 2 6 16 18 17 28t 8t 25 12 19 20 22t 24	12t 9 28 8 20t 12t 20t 1 2t 6 4 2t 5 19 17 15 25t 10 7 24 11 18 22 23 25t	Comp 7 10 15 14 2 4 9 11 17 5 22 19 6 26 13 3 1 21 8 25 12 16 23 24 28	10 5 26 9 17 7 13 1 2 8 6 3 4 19 16 14 27 12 11 23 18 21 22 25 24	Gain TD 7 5t 4 2 5 20t 11 7 2 11 3 8 1 14t 15 1 10 3 14 9 18 4 13 5t 6 14t 21 10 16 14t 12 14t 17 22t 26 12t 20 14t 8 25t 28 19 19 12t 9 20t 25 27t 22 25t	TD Long 2 1 8 7 9 4 13 3 5 12 6 10 24 11 16 17 14 19 21 20 23 15 18 27 22	1t 14t 1t 4 16t 30t 10t 21t 25t 16t 25t 16t 25t 16t 10t 21t 10t 25t 10t 25t 10t 10t 10t	Int 1 10 4 2 23 28 15 9 16 13 17 21 12 3 6 20 22 5 19 14 7 25 29 11 18	Points 1 2 3 4 5 6 7 8 9 10 11 12 13 14 15 16 17 18 19 20 21 22 23 24 25
Player, Team Aa. Rodgers, G.B. Stafford, LA-R Wilson, Sea. Cousins, Min. K. Murray, Ariz Burrow, Cin. Garoppolo, S.F. Brady, T.B. Herbert, LA-C Prescott, Dal. Allen, Buf. Mahomes, K.C. Carr, L.V. Wentz, Ind. Bridgewater, Den. *M. Jones, N.E. Tagovailoa, Mia. Roethlisberger, Pit. Ryan, Atl. Mayfield, Cle. Goff, Det. Heinicke, Was. L. Jackson, Bal. D. Jones, NY-G Hurts, Phi. Tannehill, Ten.	Att 14 11 30 10 22t 15 21 1 3 7 4 2 6 16 18 17 28t 8t 25 12 19 20 22t 24 13	12t 9 28 8 20t 12t 20t 1 2t 6 4 2t 5 19 17 15 25t 10 7 24 11 18 22 23 25t 12t	Comp 7 10 15 14 2 4 9 11 17 5 22 19 6 26 13 3 1 21 8 25 12 16 23 24 28 18	10 5 26 9 17 7 13 1 2 8 6 3 4 19 16 14 27 12 11 23 18 21 22 25 24 15	Gain TD 7 5t 4 2 5 20t 11 7 2 11 3 8 1 14t 15 1 10 3 14 9 18 4 13 5t 6 14t 21 10 16 14t 12 14t 17 22t 26 12t 20 14t 8 25t 28 19 19 12t 9 20t 25 27t 22 25t 23 22t	TD Long 2 1 8 7 9 4 13 3 5 12 6 10 24 11 16 17 14 19 21 20 23 15 18 27 22 26	1t 14t 1t 4 16t 30t 10t 21t 25t 16t 25t 16t 25t 16t 10t 6t 10t 21t 10t 25t	Int 1 10 4 2 23 28 15 9 16 13 17 21 12 3 6 20 22 5 19 14 7 25 29 11 18 27	Points 1 2 3 4 5 6 7 8 9 10 11 12 13 14 15 16 17 18 19 20 21 22 23 24 25 26
Player, Team Aa. Rodgers, G.B. Stafford, LA-R Wilson, Sea. Cousins, Min. K. Murray, Ariz Burrow, Cin. Garoppolo, S.F. Brady, T.B. Herbert, LA-C Prescott, Dal. Allen, Buf. Mahomes, K.C. Carr, L.V. Wentz, Ind. Bridgewater, Den. *M. Jones, N.E. Tagovailoa, Mia. Roethlisberger, Pit. Ryan, Atl. Mayfield, Cle. Goff, Det. Heinicke, Was. L. Jackson, Bal. D. Jones, NY-G Hurts, Phi. Tannehill, Ten. *Mills, Hou.	Att 14 11 30 10 22t 15 21 1 3 7 4 2 6 16 18 17 28t 8t 25 12 19 20 22t 24 13 28t	12t 9 28 8 20t 12t 2t 6 4 2t 5 19 17 15 25t 10 7 24 11 18 22 23 25t 12t 27	Comp 7 10 15 14 2 4 9 11 17 5 22 19 6 26 13 3 1 21 8 25 12 16 23 24 28 18 20	10 5 26 9 17 7 13 1 2 8 6 3 4 19 16 14 27 12 11 23 18 21 22 25 24 15	Gain TD 7 5t 4 2 5 20t 11 7 2 11 3 8 1 14t 15 1 10 3 14 9 18 4 13 5t 6 14t 21 10 16 14t 17 22t 26 12t 20 14t 8 25t 28 19 19 12t 9 20t 25 27t 22 25t 23 22t 29 27t	TD Long 2 1 8 7 9 4 13 3 5 12 6 10 24 11 16 17 14 19 21 20 23 15 18 27 22 26 25	1t 14t 1t 4 16t 30t 10t 21t 25t 16t 25t 16t 25t 28t 16t 10t 21t 25t 10t 25t 10t 21t 21t 21t 21t 21t 21t 21t 21t 21t 21	Int 1 10 4 2 23 28 15 9 16 13 17 21 12 3 6 20 22 5 19 14 7 25 29 11 18 27	Points 1 2 3 4 5 6 7 8 9 10 11 12 13 14 15 16 17 18 19 20 21 22 23 24 25 26 27
Player, Team Aa. Rodgers, G.B. Stafford, LA-R Wilson, Sea. Cousins, Min. K. Murray, Ariz Burrow, Cin. Garoppolo, S.F. Brady, T.B. Herbert, LA-C Prescott, Dal. Allen, Buf. Mahomes, K.C. Carr, L.V. Wentz, Ind. Bridgewater, Den. *M. Jones, N.E. Tagovailoa, Mia. Roethlisberger, Pit. Ryan, Atl. Mayfield, Cle. Goff, Det. Heinicke, Was. L. Jackson, Bal. D. Jones, NY-G Hurts, Phi. Tannehill, Ten. *Mills, Hou. Brissett, Mia.	Att 14 11 30 10 22t 15 21 1 3 7 4 2 6 16 18 17 28t 8t 25 12 19 20 22t 24 13 28t 32	12t 9 28 8 20t 12t 20t 1 2t 6 4 2t 5 19 17 15 25t 10 7 24 11 18 22 23 25t 12t 27 31	Comp 7 10 15 14 2 4 9 11 17 5 22 19 6 26 13 3 1 21 8 25 12 16 23 24 28 18 20 27	10 5 26 9 17 7 13 1 2 8 6 3 4 19 16 14 27 12 11 23 18 21 22 25 24 15	Gain TD 7 5t 4 2 5 20t 11 7 2 11 3 8 1 14t 15 1 10 3 14 9 18 4 13 5t 6 14t 21 10 16 14t 17 22t 26 12t 20 14t 8 25t 28 19 19 12t 9 20t 25 27t 22 25t 23 22t 29 27t 32 35t	TD Long 2 1 8 7 9 4 13 3 5 12 6 10 24 11 16 17 14 19 21 20 23 15 18 27 22 26 25 30	1t 14t 1t 4 16t 30t 10t 21t 25t 16t 25t 28t 16t 5 6t 10t 21t 25t 28t 10t 25t 10t 25t 10t 25t 10t 25t 10t 25t 10t 11t 11t	Int 1 10 4 2 23 28 15 9 16 13 17 21 12 3 6 20 22 5 19 14 7 25 29 11 18 27	Points 1 2 3 4 5 6 7 8 9 10 11 12 13 14 15 16 17 18 19 20 21 22 23 24 25 26 27 28
Player, Team Aa. Rodgers, G.B. Stafford, LA-R Wilson, Sea. Cousins, Min. K. Murray, Ariz Burrow, Cin. Garoppolo, S.F. Brady, T.B. Herbert, LA-C Prescott, Dal. Allen, Buf. Mahomes, K.C. Carr, L.V. Wentz, Ind. Bridgewater, Den. *M. Jones, N.E. Tagovailoa, Mia. Roethlisberger, Pit. Ryan, Atl. Mayfield, Cle. Goff, Det. Heinicke, Was. L. Jackson, Bal. D. Jones, NY-G Hurts, Phi. Tannehill, Ten. *Mills, Hou. Brissett, Mia. Darnold, Car.	Att 14 11 30 10 22t 15 21 1 3 7 4 2 6 16 18 17 28t 8t 25 12 19 20 22t 24 13 28t 32 27	12t 9 28 8 20t 12t 20t 1 2t 6 4 2t 5 19 17 15 25t 10 7 24 11 18 22 23 25t 12t 27 31 29	Comp 7 10 15 14 2 4 9 11 17 5 22 19 6 26 13 3 1 21 8 25 12 16 23 24 28 18 20 27 29	10 5 26 9 17 7 13 1 2 8 6 3 4 19 16 14 27 12 11 23 18 21 22 25 24 15	Gain TD 7 5t 4 2 5 20t 11 7 2 11 3 8 1 14t 15 1 10 3 14 9 18 4 13 5t 6 14t 21 10 16 14t 17 22t 26 12t 20 14t 8 25t 28 19 19 12t 9 20t 25 27t 22 25t 29 27t 32 35t 27 31	TD Long 2 1 8 7 9 4 13 3 5 12 6 10 24 11 16 17 14 19 21 20 23 15 18 27 22 26 25 30 29	1t 14t 1t 4 16t 30t 21t 25t 16t 25t 16t 25t 16t 25t 16t 10t 21t 10t 25t 10t 25t 10t 21t	Int 1 10 4 2 23 28 15 9 16 13 17 21 12 3 6 20 22 5 19 14 7 25 29 11 18 27 26 8 31	Points 1 2 3 4 5 6 7 8 9 10 11 12 13 14 15 16 17 18 19 20 21 22 23 24 25 26 27 28 29
Player, Team Aa. Rodgers, G.B. Stafford, LA-R Wilson, Sea. Cousins, Min. K. Murray, Ariz Burrow, Cin. Garoppolo, S.F. Brady, T.B. Herbert, LA-C Prescott, Dal. Allen, Buf. Mahomes, K.C. Carr, L.V. Wentz, Ind. Bridgewater, Den. *M. Jones, N.E. Tagovailoa, Mia. Roethlisberger, Pit. Ryan, Atl. Mayfield, Cle. Goff, Det. Heinicke, Was. L. Jackson, Bal. D. Jones, NY-G Hurts, Phi. Tannehill, Ten. *Mills, Hou. Brissett, Mia.	Att 14 11 30 10 22t 15 21 1 3 7 4 2 6 16 18 17 28t 8t 25 12 19 20 22t 24 13 28t 32 27 31	12t 9 28 8 20t 12t 20t 1 2t 6 4 2t 5 19 17 15 25t 10 7 24 11 18 22 23 25t 12t 27 31 29 32	Comp 7 10 15 14 2 4 9 11 17 5 22 19 6 26 13 3 1 21 8 25 12 16 23 24 28 18 20 27 29 31	10 5 26 9 17 7 13 1 2 8 6 3 4 19 16 14 27 12 11 23 18 21 22 25 24 15	Gain TD 7 5t 4 2 5 20t 11 7 2 11 3 8 1 14t 15 1 10 3 14 9 18 4 13 5t 6 14t 21 10 16 14t 17 22t 26 12t 20 14t 8 25t 28 19 19 12t 9 20t 25 27t 22 25t 24 22 25t 27 32 27 31 24 32t	TD Long 2 1 8 7 9 4 13 3 5 12 6 10 24 11 16 17 14 19 21 20 23 15 18 27 22 26 25 30 29 28	1t 14t 1t 4 16t 30t 10t 21t 25t 16t 25t 28t 16t 5 6t 10t 21t 25t 28t 10t 25t 10t 25t 10t 25t 10t 25t 10t 25t 10t 11t 11t	Int 1 10 4 2 23 28 15 9 16 13 17 21 12 3 6 20 22 5 19 14 7 25 29 11 18 27 26 8 31 32	Points 1 2 3 4 5 6 7 8 9 10 11 12 13 14 15 16 17 18 19 20 21 22 23 24 25 26 27 28 29 30
Player, Team Aa. Rodgers, G.B. Stafford, LA-R Wilson, Sea. Cousins, Min. K. Murray, Ariz Burrow, Cin. Garoppolo, S.F. Brady, T.B. Herbert, LA-C Prescott, Dal. Allen, Buf. Mahomes, K.C. Carr, L.V. Wentz, Ind. Bridgewater, Den. *M. Jones, N.E. Tagovailoa, Mia. Roethlisberger, Pit. Ryan, Atl. Mayfield, Cle. Goff, Det. Heinicke, Was. L. Jackson, Bal. D. Jones, NY-G Hurts, Phi. Tannehill, Ten. *Mills, Hou. Brissett, Mia. Darnold, Car.	Att 14 11 30 10 22t 15 21 1 3 7 4 2 6 16 18 17 28t 8t 25 12 19 20 22t 24 13 28t 32 27	12t 9 28 8 20t 12t 20t 1 2t 6 4 2t 5 19 17 15 25t 10 7 24 11 18 22 23 25t 12t 27 31 29	Comp 7 10 15 14 2 4 9 11 17 5 22 19 6 26 13 3 1 21 8 25 12 16 23 24 28 18 20 27 29	10 5 26 9 17 7 13 1 2 8 6 3 4 19 16 14 27 12 11 23 18 21 22 25 24 15	Gain TD 7 5t 4 2 5 20t 11 7 2 11 3 8 1 14t 15 1 10 3 14 9 18 4 13 5t 6 14t 21 10 16 14t 17 22t 26 12t 20 14t 8 25t 28 19 19 12t 9 20t 25 27t 22 25t 29 27t 32 35t 27 31	TD Long 2 1 8 7 9 4 13 3 5 12 6 10 24 11 16 17 14 19 21 20 23 15 18 27 22 26 25 30 29	1t 14t 1t 4 16t 30t 21t 25t 16t 25t 16t 25t 16t 25t 16t 10t 21t 10t 25t 10t 25t 10t 21t	Int 1 10 4 2 23 28 15 9 16 13 17 21 12 3 6 20 22 5 19 14 7 25 29 11 18 27 26 8 31	Points 1 2 3 4 5 6 7 8 9 10 11 12 13 14 15 16 17 18 19 20 21 22 23 24 25 26 27 28 29
Player, Team Aa. Rodgers, G.B. Stafford, LA-R Wilson, Sea. Cousins, Min. K. Murray, Ariz Burrow, Cin. Garoppolo, S.F. Brady, T.B. Herbert, LA-C Prescott, Dal. Allen, Buf. Mahomes, K.C. Carr, L.V. Wentz, Ind. Bridgewater, Den. *M. Jones, N.E. Tagovailoa, Mia. Roethlisberger, Pit. Ryan, Atl. Mayfield, Cle. Goff, Det. Heinicke, Was. L. Jackson, Bal. D. Jones, NY-G Hurts, Phi. Tannehill, Ten. *Mills, Hou. Brissett, Mia. Darnold, Car. *Fields, Chi.	Att 14 11 30 10 22t 15 21 1 3 7 4 2 6 16 18 17 28t 8t 25 12 19 20 22t 24 13 28t 32 27 31	12t 9 28 8 20t 12t 20t 1 2t 6 4 2t 5 19 17 15 25t 10 7 24 11 18 22 23 25t 12t 27 31 29 32	Comp 7 10 15 14 2 4 9 11 17 5 22 19 6 26 13 3 1 21 8 25 12 16 23 24 28 18 20 27 29 31	10 5 26 9 17 7 13 1 2 8 6 3 4 19 16 14 27 12 11 23 18 21 22 25 24 15 29 32 28 31	Gain TD 7 5t 4 2 5 20t 11 7 2 11 3 8 1 14t 15 1 10 3 14 9 18 4 13 5t 6 14t 21 10 16 14t 17 22t 26 12t 20 14t 8 25t 28 19 19 12t 9 20t 25 27t 22 25t 24 22 25t 27 32 27 31 24 32t	TD Long 2 1 8 7 9 4 13 3 5 12 6 10 24 11 16 17 14 19 21 20 23 15 18 27 22 26 25 30 29 28	1t 14t 1t 4 16t 30t 21t 25t 16t 25t 16t 25t 16t 25t 16t 10t 21t 10t 25t 10t 25t 10t 21t 10t 21t 10t 25t 10t 10t 21t 10t 10t 10t 10t 10t 10t 10t 10t 10t 1	Int 1 10 4 2 23 28 15 9 16 13 17 21 12 3 6 20 22 5 19 14 7 25 29 11 18 27 26 8 31 32	Points 1 2 3 4 5 6 7 8 9 10 11 12 13 14 15 16 17 18 19 20 21 22 23 24 25 26 27 28 29 30

NFL	/ FOURTH-QUARTER PASSIN	IG LE	DERS							
	Player, Team		_	Comp%		YPA TD	TD%		Int% Rating	g
1)	Stafford, LA-R	105	73	69.5	802	7.64 8	7.6	0	0.0 117.2	
2) 3)	Mahomes, K.C.	108 119	71 84	65.7 70.6	865 886	8.01 11 7.45 8	10.2 6.7	2 0	1.9 116.5 0.0 114.3	
3) 4)	Allen, Buf. Siemian, N.O.	65	45	69.2	461	7.45 6	9.2	1	1.5 113.7	
5)	Aa. Rodgers, G.B.	82	51	62.2	696	8.49 6	7.3	0	0.0 113.7	
6)	Roethlisberger, Pit.	160	111	69.4	1233	7.71 10	6.3	1	0.6 110.2	
7)	Tagovailoa, Mia.	75	55	73.3	624	8.32 7	9.3	4	5.3 106.7	
8)	K. Murray, Ariz	77	54	70.1	677	8.79 3	3.9	1	1.3 104.7	
9)	*M. Jones, N.E.	101	65	64.4	706	6.99 7	6.9	2	2.0 99.7	
10)	Bridgewater, Den.	122	84	68.9	928	7.61 8	6.6	4	3.3 99.4	
11)	Hurts, Phi.	94	56	59.6	660	7.02 5	5.3	0	0.0 98.7	
12)	Wilson, Sea.	77	50	64.9	560	7.27 4	5.2	1 5	1.3 98.4	
13) 14)	Herbert, LA-C Cousins, Min.	147 143	92 95	62.6 66.4	1192 1089	8.11 10 7.62 5	6.8 3.5	2	3.4 96.5 1.4 95.0	
15)	Carr, L.V.	133	93	69.9	1142	8.59 3	2.3	3	2.3 94.3	
16)	Brady, T.B.	134	87	64.9	943	7.04 6	4.5	2	1.5 94.2	
17)	White, NY-J	39	23	59.0	233	5.97 2	5.1	0	0.0 93.2	
18)	Burrow, Cin.	99	62	62.6	790	7.98 8	8.1	6	6.1 89.2	
19)	Garoppolo, S.F.	81	53	65.4	675	8.33 3	3.7	3	3.7 88.2	
20)	Brissett, Mia.	50	33	66.0	310	6.20 2	4.0	1	2.0 87.9	
21)	Prescott, Dal.	115	75	65.2	833	7.24 5	4.3	4	3.5 86.6	
22)	Darnold, Car.	76	47	61.8	529	6.96 3	3.9	2	2.6 84.8	
23) 24)	L. Jackson, Bal. Huntley, Bal.	100 56	62 38	62.0 67.9	724 346	7.24 5 6.18 1	5.0 1.8	4 1	4.0 83.9 1.8 82.9	
25)	Wentz, Ind.	100	60	60.0	761	7.61 3	3.0	3	3.0 81.3	
26)	Smith, Sea.	38	25	65.8	242	6.37 1	2.6	1	2.6 81.3	
27)	Ryan, Atl.	118	80	67.8	869	7.36 4	3.4	6	5.1 79.4	
28)	Heinicke, Was.	126	82	65.1	864	6.86 5	4.0	6	4.8 78.3	
29)	*Mills, Hou.	120	75	62.5	761	6.34 4	3.3	4	3.3 77.8	
30)	Goff, Det.	173	113	65.3	1061	6.13 3	1.7	5	2.9 75.8	
31)	*Z. Wilson, NY-J	117	65	55.6	807	6.90 3	2.6	3	2.6 75.0	
32)	D. Jones, NY-G	111	62	55.9	591	5.32 2	1.8	1	0.9 73.1	
33)	Tannehill, Ten.	111	74	66.7	738	6.65 2	1.8	5	4.5 72.6	
34)	Mayfield, Cle.	76	40	52.6	471	6.20 2	2.6	2	2.6 69.6	
		55	30	54.5	211	E 6E 0	3.6	2	2 ((0 1	
35)	Dalton, Chi.				311	5.65 2			3.6 68.1	
36)	*Lawrence, Jac.	175	97	55.4	963	5.50 2	1.1	5	2.9 63.1	
36) 37)	*Lawrence, Jac. *Fields, Chi.	175 66	97 38	55.4 57.6	963 415	5.50 2 6.29 2	1.1 3.0	5 4	2.9 63.1 6.1 61.1	
36) 37) 38)	*Lawrence, Jac. *Fields, Chi. Walker, Car.	175 66 38	97 38 15	55.4 57.6 39.5	963 415 196	5.50 2 6.29 2 5.16 1	1.1 3.0 2.6	5 4 1	2.9 63.1 6.1 61.1 2.6 54.3	
36) 37)	*Lawrence, Jac. *Fields, Chi.	175 66	97 38	55.4 57.6	963 415	5.50 2 6.29 2	1.1 3.0	5 4	2.9 63.1 6.1 61.1	
36) 37) 38)	*Lawrence, Jac. *Fields, Chi. Walker, Car. Glennon, NY-G	175 66 38 49	97 38 15 26	55.4 57.6 39.5	963 415 196	5.50 2 6.29 2 5.16 1	1.1 3.0 2.6	5 4 1	2.9 63.1 6.1 61.1 2.6 54.3	
36) 37) 38) 39) NFL	*Lawrence, Jac. *Fields, Chi. Walker, Car.	175 66 38 49	97 38 15 26	55.4 57.6 39.5	963 415 196 266	5.50 2 6.29 2 5.16 1	1.1 3.0 2.6	5 4 1 4	2.9 63.1 6.1 61.1 2.6 54.3	9
36) 37) 38) 39) NFL	*Lawrence, Jac. *Fields, Chi. Walker, Car. Glennon, NY-G / THIRD-DOWN PASSING LE	175 66 38 49	97 38 15 26	55.4 57.6 39.5 53.1	963 415 196 266	5.50 2 6.29 2 5.16 1 5.43 2	1.1 3.0 2.6 4.1	5 4 1 4	2.9 63.1 6.1 61.1 2.6 54.3 8.2 48.5	_
36) 37) 38) 39) NFL Rank	*Lawrence, Jac. *Fields, Chi. Walker, Car. Glennon, NY-G / THIRD-DOWN PASSING LE Player, Team	175 66 38 49 EADERS	97 38 15 26 S	55.4 57.6 39.5 53.1 Comp%	963 415 196 266 Yards	5.50 2 6.29 2 5.16 1 5.43 2 YPA TD 9.65 10 7.47 16	1.1 3.0 2.6 4.1	5 4 1 4 Int	2.9 63.1 6.1 61.1 2.6 54.3 8.2 48.5 Int% Rating	_
36) 37) 38) 39) NFL Rank 1) 2) 3)	*Lawrence, Jac. *Fields, Chi. Walker, Car. Glennon, NY-G / THIRD-DOWN PASSING LE Player, Team K. Murray, Ariz Brady, T.B. Aa. Rodgers, G.B.	175 66 38 49 EADERS Att 81 131 115	97 38 15 26 26 Comp 54 81 70	55.4 57.6 39.5 53.1 Comp% 66.7 61.8 60.9	963 415 196 266 Yards 782 978 935	5.50 2 6.29 2 5.16 1 5.43 2 YPA TD 9.65 10 7.47 16 8.13 10	1.1 3.0 2.6 4.1 TD% 12.3 12.2 8.7	5 4 1 4 Int 2 3 2	2.9 63.1 6.1 61.1 2.6 54.3 8.2 48.5 Int% Rating 2.5 127.2 2.3 114.8 1.7 108.4	_
36) 37) 38) 39) NFL Rank 1) 2) 3) 4)	*Lawrence, Jac. *Fields, Chi. Walker, Car. Glennon, NY-G / THIRD-DOWN PASSING LE Player, Team K. Murray, Ariz Brady, T.B. Aa. Rodgers, G.B. Stafford, LA-R	175 66 38 49 EADERS Att 81 131 115 103	97 38 15 26 S Comp 54 81 70 63	55.4 57.6 39.5 53.1 Comp% 66.7 61.8 60.9 61.2	963 415 196 266 Yards 782 978 935 941	5.50 2 6.29 2 5.16 1 5.43 2 YPA TD 9.65 10 7.47 16 8.13 10 9.14 9	1.1 3.0 2.6 4.1 TD% 12.3 12.2 8.7 8.7	5 4 1 4 Int 2 3 2 3	2.9 63.1 6.1 61.1 2.6 54.3 8.2 48.5 Int% Rating 2.5 127.2 2.3 114.8 1.7 108.4 2.9 108.1	_
36) 37) 38) 39) NFL Rank 1) 2) 3) 4) 5)	*Lawrence, Jac. *Fields, Chi. Walker, Car. Glennon, NY-G / THIRD-DOWN PASSING LE Player, Team K. Murray, Ariz Brady, T.B. Aa. Rodgers, G.B. Stafford, LA-R Herbert, LA-C	175 66 38 49 EADERS Att 81 131 115 103 136	97 38 15 26 S Comp 54 81 70 63 87	55.4 57.6 39.5 53.1 Comp% 66.7 61.8 60.9 61.2 64.0	963 415 196 266 Yards 782 978 935 941 1125	5.50 2 6.29 2 5.16 1 5.43 2 YPA TD 9.65 10 7.47 16 8.13 10 9.14 9 8.27 12	1.1 3.0 2.6 4.1 TD% 12.3 12.2 8.7 8.7 8.8	5 4 1 4 Int 2 3 2 3 4	2.9 63.1 6.1 61.1 2.6 54.3 8.2 48.5 Int% Rating 2.5 127.2 2.3 114.8 1.7 108.4 2.9 108.1 2.9 107.0	_
36) 37) 38) 39) NFL Rank 1) 2) 3) 4) 5) 6)	*Lawrence, Jac. *Fields, Chi. Walker, Car. Glennon, NY-G / THIRD-DOWN PASSING LE Player, Team K. Murray, Ariz Brady, T.B. Aa. Rodgers, G.B. Stafford, LA-R Herbert, LA-C Cousins, Min.	175 66 38 49 EADERS Att 81 131 115 103 136 135	97 38 15 26 Comp 54 81 70 63 87 85	55.4 57.6 39.5 53.1 Comp% 66.7 61.8 60.9 61.2 64.0 63.0	963 415 196 266 Yards 782 978 935 941 1125 1027	5.50 2 6.29 2 5.16 1 5.43 2 YPA TD 9.65 10 7.47 16 8.13 10 9.14 9 8.27 12 7.61 9	1.1 3.0 2.6 4.1 TD% 12.3 12.2 8.7 8.7 8.8 6.7	5 4 1 4 Int 2 3 2 3 4 1	2.9 63.1 6.1 61.1 2.6 54.3 8.2 48.5 Int% Rating 2.5 127.2 2.3 114.8 1.7 108.4 2.9 108.1 2.9 107.0 0.7 105.4	_
36) 37) 38) 39) NFL Rank 1) 2) 3) 4) 5) 6) 7)	*Lawrence, Jac. *Fields, Chi. Walker, Car. Glennon, NY-G / THIRD-DOWN PASSING LE Player, Team K. Murray, Ariz Brady, T.B. Aa. Rodgers, G.B. Stafford, LA-R Herbert, LA-C Cousins, Min. Burrow, Cin.	175 66 38 49 EADERS Att 81 131 115 103 136 135 116	97 38 15 26 26 Comp 54 81 70 63 87 85 85	55.4 57.6 39.5 53.1 Comp% 66.7 61.8 60.9 61.2 64.0 63.0 73.3	963 415 196 266 Yards 782 978 935 941 1125 1027 1065	5.50 2 6.29 2 5.16 1 5.43 2 YPA TD 9.65 10 7.47 16 8.13 10 9.14 9 8.27 12 7.61 9 9.18 7	1.1 3.0 2.6 4.1 TD% 12.3 12.2 8.7 8.7 8.8 6.7 6.0	5 4 1 4 Int 2 3 2 3 4 1 5	2.9 63.1 6.1 61.1 2.6 54.3 8.2 48.5 Int% Rating 2.5 127.2 2.3 114.8 1.7 108.4 2.9 108.1 2.9 107.0 0.7 105.4 4.3 103.6	_
36) 37) 38) 39) NFL Rank 1) 2) 3) 4) 5) 6) 7) 8)	*Lawrence, Jac. *Fields, Chi. Walker, Car. Glennon, NY-G / THIRD-DOWN PASSING LE Player, Team K. Murray, Ariz Brady, T.B. Aa. Rodgers, G.B. Stafford, LA-R Herbert, LA-C Cousins, Min. Burrow, Cin. Ryan, Atl.	175 66 38 49 Att 81 131 115 103 136 135 116 136	97 38 15 26 Comp 54 81 70 63 87 85 85 94	55.4 57.6 39.5 53.1 Comp% 66.7 61.8 60.9 61.2 64.0 63.0 73.3 69.1	963 415 196 266 Yards 782 978 935 941 1125 1027 1065 1007	5.50 2 6.29 2 5.16 1 5.43 2 YPA TD 9.65 10 7.47 16 8.13 10 9.14 9 8.27 12 7.61 9 9.18 7 7.40 8	1.1 3.0 2.6 4.1 TD% 12.3 12.2 8.7 8.7 8.8 6.7 6.0 5.9	5 4 1 4 Int 2 3 2 3 4 1 5 3	2.9 63.1 6.1 61.1 2.6 54.3 8.2 48.5 Int% Rating 2.5 127.2 2.3 114.8 1.7 108.4 2.9 107.0 0.7 105.4 4.3 103.6 2.2 100.9	_
36) 37) 38) 39) NFL Rank 1) 2) 3) 4) 5) 6) 7) 8) 9)	*Lawrence, Jac. *Fields, Chi. Walker, Car. Glennon, NY-G / THIRD-DOWN PASSING LE Player, Team K. Murray, Ariz Brady, T.B. Aa. Rodgers, G.B. Stafford, LA-R Herbert, LA-C Cousins, Min. Burrow, Cin. Ryan, Atl. Wentz, Ind.	175 66 38 49 Att 81 115 103 136 135 116 136 111	97 38 15 26 Comp 54 81 70 63 87 85 85 94 64	55.4 57.6 39.5 53.1 Comp% 66.7 61.8 60.9 61.2 64.0 63.0 73.3 69.1 57.7	963 415 196 266 Yards 782 978 935 941 1125 1027 1065 1007 823	5.50 2 6.29 2 5.16 1 5.43 2 YPA TD 9.65 10 7.47 16 8.13 10 9.14 9 8.27 12 7.61 9 9.18 7 7.40 8 7.41 7	1.1 3.0 2.6 4.1 TD% 12.3 12.2 8.7 8.7 8.8 6.7 6.0 5.9 6.3	5 4 1 4 Int 2 3 2 3 4 1 5 3	2.9 63.1 6.1 61.1 2.6 54.3 8.2 48.5 Int% Rating 2.5 127.2 2.3 114.8 1.7 108.4 2.9 107.0 0.7 105.4 4.3 103.6 2.2 100.9 0.9 98.3	_
36) 37) 38) 39) NFL Rank 1) 2) 3) 4) 5) 6) 7) 8) 9) 10)	*Lawrence, Jac. *Fields, Chi. Walker, Car. Glennon, NY-G / THIRD-DOWN PASSING LE Player, Team K. Murray, Ariz Brady, T.B. Aa. Rodgers, G.B. Stafford, LA-R Herbert, LA-C Cousins, Min. Burrow, Cin. Ryan, Atl. Wentz, Ind. Bridgewater, Den.	175 66 38 49 Att 81 131 115 103 136 135 116 136 111	97 38 15 26 26 Comp 54 81 70 63 87 85 85 94 64 80	55.4 57.6 39.5 53.1 Comp% 66.7 61.8 60.9 61.2 64.0 63.0 73.3 69.1 57.7 66.1	963 415 196 266 Yards 782 978 935 941 1125 1027 1065 1007 823 802	5.50 2 6.29 2 5.16 1 5.43 2 YPA TD 9.65 10 7.47 16 8.13 10 9.14 9 8.27 12 7.61 9 9.18 7 7.40 8 7.41 7 6.63 6	1.1 3.0 2.6 4.1 TD% 12.3 12.2 8.7 8.7 8.8 6.7 6.0 5.9 6.3 5.0	5 4 1 4 Int 2 3 2 3 4 1 5 3 1 2	2.9 63.1 6.1 61.1 2.6 54.3 8.2 48.5 Int% Rating 2.5 127.2 2.3 114.8 1.7 108.4 2.9 108.1 2.9 107.0 0.7 105.4 4.3 103.6 2.2 100.9 0.9 98.3 1.7 94.4	_
36) 37) 38) 39) NFL Rank 1) 2) 3) 4) 5) 6) 7) 8) 9)	*Lawrence, Jac. *Fields, Chi. Walker, Car. Glennon, NY-G / THIRD-DOWN PASSING LE Player, Team K. Murray, Ariz Brady, T.B. Aa. Rodgers, G.B. Stafford, LA-R Herbert, LA-C Cousins, Min. Burrow, Cin. Ryan, Atl. Wentz, Ind.	175 66 38 49 Att 81 115 103 136 135 116 136 111	97 38 15 26 Comp 54 81 70 63 87 85 85 94 64	55.4 57.6 39.5 53.1 Comp% 66.7 61.8 60.9 61.2 64.0 63.0 73.3 69.1 57.7	963 415 196 266 Yards 782 978 935 941 1125 1027 1065 1007 823	5.50 2 6.29 2 5.16 1 5.43 2 YPA TD 9.65 10 7.47 16 8.13 10 9.14 9 8.27 12 7.61 9 9.18 7 7.40 8 7.41 7	1.1 3.0 2.6 4.1 TD% 12.3 12.2 8.7 8.7 8.8 6.7 6.0 5.9 6.3	5 4 1 4 Int 2 3 2 3 4 1 5 3	2.9 63.1 6.1 61.1 2.6 54.3 8.2 48.5 Int% Rating 2.5 127.2 2.3 114.8 1.7 108.4 2.9 107.0 0.7 105.4 4.3 103.6 2.2 100.9 0.9 98.3	
36) 37) 38) 39) NFL Rank 1) 2) 3) 4) 5) 6) 7) 8) 9) 10) 11)	*Lawrence, Jac. *Fields, Chi. Walker, Car. Glennon, NY-G / THIRD-DOWN PASSING LE Player, Team K. Murray, Ariz Brady, T.B. Aa. Rodgers, G.B. Stafford, LA-R Herbert, LA-C Cousins, Min. Burrow, Cin. Ryan, Atl. Wentz, Ind. Bridgewater, Den. Allen, Buf.	175 66 38 49 Att 81 131 115 103 136 135 116 136 111 121 123	97 38 15 26 26 Comp 54 81 70 63 87 85 85 94 64 80 67	55.4 57.6 39.5 53.1 Comp% 66.7 61.8 60.9 61.2 64.0 63.0 73.3 69.1 57.7 66.1 54.5	963 415 196 266 Yards 782 978 935 941 1125 1027 1065 1007 823 802 815	5.50 2 6.29 2 5.16 1 5.43 2 YPA TD 9.65 10 7.47 16 8.13 10 9.14 9 8.27 12 7.61 9 9.18 7 7.40 8 7.41 7 6.63 6 6.63 12	1.1 3.0 2.6 4.1 TD% 12.3 12.2 8.7 8.7 8.8 6.7 6.0 5.9 6.3 5.0 9.8	5 4 1 4 Int 2 3 2 3 4 1 5 3 1 2 4	2.9 63.1 6.1 61.1 2.6 54.3 8.2 48.5 Int% Rating 2.5 127.2 2.3 114.8 1.7 108.4 2.9 108.1 2.9 107.0 0.7 105.4 4.3 103.6 2.2 100.9 0.9 98.3 1.7 94.4 3.3 94.1	
36) 37) 38) 39) NFL Rank 1) 2) 3) 4) 5) 6) 7) 8) 9) 10) 11) 12)	*Lawrence, Jac. *Fields, Chi. Walker, Car. Glennon, NY-G / THIRD-DOWN PASSING LI Player, Team K. Murray, Ariz Brady, T.B. Aa. Rodgers, G.B. Stafford, LA-R Herbert, LA-C Cousins, Min. Burrow, Cin. Ryan, Atl. Wentz, Ind. Bridgewater, Den. Allen, Buf. Garoppolo, S.F.	175 66 38 49 Att 81 131 115 103 136 136 131 121 121 123 95	97 38 15 26 26 Comp 54 81 70 63 87 85 94 64 80 67 58	55.4 57.6 39.5 53.1 Comp% 66.7 61.8 60.9 61.2 64.0 63.0 73.3 69.1 57.7 66.1 54.5 61.1	963 415 196 266 Yards 782 978 935 941 1125 1027 1065 1007 823 802 815 854	5.50 2 6.29 2 5.16 1 5.43 2 YPA TD 9.65 10 7.47 16 8.13 10 9.14 9 8.27 12 7.61 9 9.18 7 7.40 8 7.41 7 6.63 6 6.63 12 8.99 6	1.1 3.0 2.6 4.1 TD% 12.3 12.2 8.7 8.7 8.8 6.7 6.0 5.9 6.3 5.0 9.8 6.3	5 4 1 4 Int 2 3 2 3 4 1 5 3 1 2 4 4	2.9 63.1 6.1 61.1 2.6 54.3 8.2 48.5 Int% Rating 2.5 127.2 2.3 114.8 1.7 108.4 2.9 108.1 2.9 107.0 0.7 105.4 4.3 103.6 2.2 100.9 0.9 98.3 1.7 94.4 3.3 94.1 4.2 93.9	
36) 37) 38) 39) NFL Rank 1) 2) 3) 4) 5) 6) 7) 8) 9) 10) 11) 12)	*Lawrence, Jac. *Fields, Chi. Walker, Car. Glennon, NY-G / THIRD-DOWN PASSING LE Player, Team K. Murray, Ariz Brady, T.B. Aa. Rodgers, G.B. Stafford, LA-R Herbert, LA-C Cousins, Min. Burrow, Cin. Ryan, Atl. Wentz, Ind. Bridgewater, Den. Allen, Buf. Garoppolo, S.F. Roethlisberger, Pit.	175 66 38 49 EADERS Att 81 131 115 103 136 135 116 121 121 123 95	97 38 15 26 26 Comp 54 81 70 63 87 85 94 64 80 67 58	55.4 57.6 39.5 53.1 Comp% 66.7 61.8 60.9 61.2 64.0 63.0 73.3 69.1 57.7 66.1 54.5 61.1	963 415 196 266 Yards 782 978 935 941 1125 1027 1065 1007 823 802 815 854 958	5.50 2 6.29 2 5.16 1 5.43 2 YPA TD 9.65 10 7.47 16 8.13 10 9.14 9 8.27 12 7.61 9 9.18 7 7.40 8 7.41 7 6.63 6 6.63 12 8.99 6	1.1 3.0 2.6 4.1 TD% 12.3 12.2 8.7 8.7 8.8 6.7 6.0 5.9 6.3 5.0 9.8 6.3	5 4 1 4 Int 2 3 2 3 4 1 5 3 1 2 4 4 3	2.9 63.1 6.1 61.1 2.6 54.3 8.2 48.5 Int% Rating 2.5 127.2 2.3 114.8 1.7 108.4 2.9 108.1 2.9 107.0 0.7 105.4 4.3 103.6 2.2 100.9 0.9 98.3 1.7 94.4 3.3 94.1 4.2 93.9 2.1 93.0	
36) 37) 38) 39) NFL Rank 1) 2) 3) 4) 5) 6) 7) 8) 9) 10) 11) 12) 13) 14) 15) 16)	*Lawrence, Jac. *Fields, Chi. Walker, Car. Glennon, NY-G / THIRD-DOWN PASSING LE Player, Team K. Murray, Ariz Brady, T.B. Aa. Rodgers, G.B. Stafford, LA-R Herbert, LA-C Cousins, Min. Burrow, Cin. Ryan, Atl. Wentz, Ind. Bridgewater, Den. Allen, Buf. Garoppolo, S.F. Roethlisberger, Pit. Mahomes, K.C. *M. Jones, N.E. Prescott, Dal.	175 66 38 49 Att 81 131 115 103 136 135 116 136 111 121 123 95 142 124 113 122	97 38 15 26 Comp 54 81 70 63 87 85 85 94 64 80 67 58 90 82 74 75	55.4 57.6 39.5 53.1 Comp% 66.7 61.8 60.9 61.2 64.0 63.0 73.3 69.1 57.7 66.1 54.5 61.1	963 415 196 266 Yards 782 978 935 941 1125 1027 1065 1007 823 802 815 854 958 1058	5.50 2 6.29 2 5.16 1 5.43 2 YPA TD 9.65 10 7.47 16 8.13 10 9.14 9 8.27 12 7.61 9 9.18 7 7.40 8 7.41 7 6.63 6 6.63 12 8.99 6 6.75 8 8.53 10 7.24 7 7.08 6	1.1 3.0 2.6 4.1 TD% 12.3 12.2 8.7 8.7 8.8 6.7 6.0 5.9 6.3 5.0 9.8 6.3	5 4 1 4 Int 2 3 2 3 4 1 5 3 1 2 4 4 3 8	2.9 63.1 6.1 61.1 2.6 54.3 8.2 48.5 Int% Rating 2.5 127.2 2.3 114.8 1.7 108.4 2.9 108.1 2.9 107.0 0.7 105.4 4.3 103.6 2.2 100.9 0.9 98.3 1.7 94.4 3.3 94.1 4.2 93.9 2.1 93.0 6.5 92.7 3.5 92.7 1.6 92.4	
36) 37) 38) 39) NFL Rank 1) 2) 3) 4) 5) 6) 7) 8) 9) 10) 11) 12) 13) 14) 15) 16) 17)	*Lawrence, Jac. *Fields, Chi. Walker, Car. Glennon, NY-G / THIRD-DOWN PASSING LE Player, Team K. Murray, Ariz Brady, T.B. Aa. Rodgers, G.B. Stafford, LA-R Herbert, LA-C Cousins, Min. Burrow, Cin. Ryan, Atl. Wentz, Ind. Bridgewater, Den. Allen, Buf. Garoppolo, S.F. Roethlisberger, Pit. Mahomes, K.C. *M. Jones, N.E. Prescott, Dal. D. Jones, NY-G	175 66 38 49 Att 81 115 103 136 135 116 136 111 121 123 95 142 124 113 122 97	97 38 15 26 Comp 54 81 70 63 87 85 85 94 64 80 67 58 90 82 74 75 55	55.4 57.6 39.5 53.1 Comp% 66.7 61.8 60.9 61.2 64.0 63.0 73.3 69.1 57.7 66.1 54.5 61.1 65.5 61.5 56.7	963 415 196 266 Yards 782 978 935 941 1125 1027 1065 1007 823 802 815 854 958 1058 818 864 733	5.50 2 6.29 2 5.16 1 5.43 2 YPA TD 9.65 10 7.47 16 8.13 10 9.14 9 8.27 12 7.61 9 9.18 7 7.40 8 7.41 7 6.63 6 6.63 12 8.99 6 6.75 8 8.53 10 7.24 7 7.08 6 7.56 2	1.1 3.0 2.6 4.1 TD% 12.3 12.2 8.7 8.7 6.0 5.9 6.3 5.0 9.8 6.3 5.6 8.1 6.2 4.9 2.1	5 4 1 4 Int 2 3 2 3 4 1 5 3 1 2 4 4 2 0	2.9 63.1 2.6 54.3 8.2 48.5 Int% Rating 2.5 127.2 2.3 114.8 1.7 108.4 2.9 107.0 0.7 105.4 4.3 103.6 2.2 100.9 0.9 98.3 1.7 94.4 3.3 94.1 4.2 93.9 2.1 93.0 6.5 92.7 3.5 92.7 1.6 92.4 0.0 87.7	
36) 37) 38) 39) NFL Rank 1) 2) 3) 4) 5) 6) 7) 8) 9) 10) 11) 12) 13) 14) 15) 16) 17) 18)	*Lawrence, Jac. *Fields, Chi. Walker, Car. Glennon, NY-G / THIRD-DOWN PASSING LE Player, Team K. Murray, Ariz Brady, T.B. Aa. Rodgers, G.B. Stafford, LA-R Herbert, LA-C Cousins, Min. Burrow, Cin. Ryan, Atl. Wentz, Ind. Bridgewater, Den. Allen, Buf. Garoppolo, S.F. Roethlisberger, Pit. Mahomes, K.C. *M. Jones, N.E. Prescott, Dal. D. Jones, NY-G Tagovailoa, Mia.	175 66 38 49 Att 81 115 103 136 135 116 131 121 123 95 142 124 113 122 97 78	97 38 15 26 Comp 54 81 70 63 87 85 85 94 64 80 67 58 90 82 74 75 55 48	55.4 57.6 39.5 53.1 Comp% 66.7 61.8 60.9 61.2 64.0 63.0 73.3 69.1 57.7 66.1 54.5 61.1 65.5 61.5 56.7 61.5	963 415 196 266 Yards 782 978 935 941 1125 1027 1065 1007 823 802 815 854 958 1058 818 864 733 503	5.50 2 6.29 2 5.16 1 5.43 2 YPA TD 9.65 10 7.47 16 8.13 10 9.14 9 8.27 12 7.61 9 9.18 7 7.40 8 7.41 7 6.63 6 6.63 12 8.99 6 6.75 8 8.53 10 7.24 7 7.08 6 7.56 2 6.45 5	1.1 3.0 2.6 4.1 TD% 12.3 12.2 8.7 8.7 6.0 5.9 6.3 5.0 9.8 6.3 5.6 8.1 6.2 4.9 2.1 6.4	5 4 1 4 Int 2 3 2 3 4 1 5 3 1 2 4 4 3 8 4 2 0 3	2.9 63.1 6.1 61.1 2.6 54.3 8.2 48.5 Int% Rating 2.5 127.2 2.3 114.8 1.7 108.4 2.9 107.0 0.7 105.4 4.3 103.6 2.2 100.9 0.9 98.3 1.7 94.4 3.3 94.1 4.2 93.9 2.1 93.0 6.5 92.7 3.5 92.7 1.6 92.4 0.0 87.7 3.8 85.6	
36) 37) 38) 39) NFL Rank 1) 2) 3) 4) 5) 6) 7) 8) 9) 10) 11) 12) 13) 14) 15) 16) 17) 18) 19)	*Lawrence, Jac. *Fields, Chi. Walker, Car. Glennon, NY-G / THIRD-DOWN PASSING LE Player, Team K. Murray, Ariz Brady, T.B. Aa. Rodgers, G.B. Stafford, LA-R Herbert, LA-C Cousins, Min. Burrow, Cin. Ryan, Atl. Wentz, Ind. Bridgewater, Den. Allen, Buf. Garoppolo, S.F. Roethlisberger, Pit. Mahomes, K.C. *M. Jones, N.E. Prescott, Dal. D. Jones, NY-G Tagovailoa, Mia. *Mills, Hou.	175 66 38 49 Att 81 131 115 103 136 135 116 131 121 123 95 142 124 113 122 97 78 84	97 38 15 26 Comp 54 81 70 63 87 85 85 94 64 80 67 58 90 82 74 75 54 48 55	55.4 57.6 39.5 53.1 Comp% 66.7 61.8 60.9 61.2 64.0 63.0 73.3 69.1 57.7 66.1 54.5 61.1 65.5 61.5 61.5 65.5	963 415 196 266 Yards 782 978 935 941 1125 1027 1065 1007 823 802 815 854 958 1058 818 864 733 503 565	5.50 2 6.29 2 5.16 1 5.43 2 YPA TD 9.65 10 7.47 16 8.13 10 9.14 9 8.27 12 7.61 9 9.18 7 7.40 8 7.41 7 6.63 6 6.63 12 8.99 6 6.75 8 8.53 10 7.24 7 7.08 6 7.56 2 6.45 5 6.73 5	1.1 3.0 2.6 4.1 TD% 12.3 12.2 8.7 8.7 8.8 6.7 6.0 5.9 6.3 5.0 9.8 6.3 5.6 8.1 6.2 4.9 2.1 6.4 6.0	5 4 1 4 Int 2 3 2 3 4 1 5 3 1 2 4 4 3 8 4 2 0 3 4	2.9 63.1 2.6 54.3 8.2 48.5 Int% Rating 2.5 127.2 2.3 114.8 1.7 108.4 2.9 107.0 0.7 105.4 4.3 103.6 2.2 100.9 0.9 98.3 1.7 94.4 3.3 94.1 4.2 93.9 2.1 93.0 6.5 92.7 3.5 92.7 1.6 92.4 0.0 87.7 3.8 85.6 4.8 84.7	
36) 37) 38) 39) NFL Rank 1) 2) 3) 4) 5) 6) 7) 8) 9) 10) 11) 12) 13) 14) 15) 16) 17) 18) 19) 20)	*Lawrence, Jac. *Fields, Chi. Walker, Car. Glennon, NY-G / THIRD-DOWN PASSING LE Player, Team K. Murray, Ariz Brady, T.B. Aa. Rodgers, G.B. Stafford, LA-R Herbert, LA-C Cousins, Min. Burrow, Cin. Ryan, Atl. Wentz, Ind. Bridgewater, Den. Allen, Buf. Garoppolo, S.F. Roethlisberger, Pit. Mahomes, K.C. *M. Jones, N.E. Prescott, Dal. D. Jones, NY-G Tagovailoa, Mia. *Mills, Hou. Carr, L.V.	175 66 38 49 Att 81 131 115 103 136 135 116 131 121 123 95 142 124 113 122 97 78 84 107	97 38 15 26 26 54 81 70 63 87 85 85 94 64 80 67 58 90 82 74 75 54 85 64	55.4 57.6 39.5 53.1 Comp% 66.7 61.8 60.9 61.2 64.0 63.0 73.3 69.1 57.7 66.1 54.5 61.5 61.5 61.5 56.7 61.5 65.5 59.8	963 415 196 266 Yards 782 978 935 941 1125 1027 1065 1007 823 802 815 854 958 1058 818 864 733 503 565 932	5.50 2 6.29 2 5.16 1 5.43 2 YPA TD 9.65 10 7.47 16 8.13 10 9.14 9 8.27 12 7.61 9 9.18 7 7.40 8 7.41 7 6.63 6 6.63 12 8.99 6 6.75 8 8.53 10 7.24 7 7.08 6 7.56 2 6.45 5 6.73 5 8.71 5	1.1 3.0 2.6 4.1 TD% 12.3 12.2 8.7 8.8 6.7 6.0 5.9 6.3 5.0 9.8 6.3 5.6 8.1 6.2 4.9 2.1 6.0 4.7	5 4 1 4 Int 2 3 2 3 4 1 5 3 1 2 4 4 3 8 4 2 0 3 4 5	2.9 63.1 6.1 61.1 2.6 54.3 8.2 48.5 Int% Rating 2.5 127.2 2.3 114.8 1.7 108.4 2.9 107.0 0.7 105.4 4.3 103.6 2.2 100.9 0.9 98.3 1.7 94.4 3.3 94.1 4.2 93.9 2.1 93.0 6.5 92.7 3.5 92.7 1.6 92.4 0.0 87.7 3.8 85.6 4.8 84.7 4.7 84.3	
36) 37) 38) 39) NFL Rank 1) 2) 3) 4) 5) 6) 7) 8) 9) 10) 11) 12) 13) 14) 15) 16) 17) 18) 19) 20) 21)	*Lawrence, Jac. *Fields, Chi. Walker, Car. Glennon, NY-G / THIRD-DOWN PASSING LI Player, Team K. Murray, Ariz Brady, T.B. Aa. Rodgers, G.B. Stafford, LA-R Herbert, LA-C Cousins, Min. Burrow, Cin. Ryan, Atl. Wentz, Ind. Bridgewater, Den. Allen, Buf. Garoppolo, S.F. Roethlisberger, Pit. Mahomes, K.C. *M. Jones, N.E. Prescott, Dal. D. Jones, NY-G Tagovailoa, Mia. *Mills, Hou. Carr, L.V. Wilson, Sea.	175 66 38 49 Att 81 131 115 103 136 135 116 137 121 123 95 142 124 113 122 97 78 84 107 65	97 38 15 26 26 54 81 70 63 87 85 85 94 64 80 67 58 90 82 74 75 54 85 64 31	55.4 57.6 39.5 53.1 Comp% 66.7 61.8 60.9 61.2 64.0 63.0 73.3 69.1 57.7 66.1 54.5 61.5 61.5 61.5 56.7 61.5 65.5 65.5 59.8 47.7	963 415 196 266 Yards 782 978 935 941 1125 1027 1065 1007 823 802 815 854 958 1058 818 864 733 503 565 932 459	5.50 2 6.29 2 5.16 1 5.43 2 YPA TD 9.65 10 7.47 16 8.13 10 9.14 9 8.27 12 7.61 9 9.18 7 7.40 8 7.41 7 6.63 6 6.63 12 8.99 6 6.75 8 8.53 10 7.24 7 7.08 6 7.56 2 6.45 5 6.73 5 8.71 5 7.06 5	1.1 3.0 2.6 4.1 TD% 12.3 12.2 8.7 8.8 6.7 6.0 5.9 6.3 5.0 9.8 6.3 5.6 8.1 6.2 4.9 2.1 6.0 4.7 7.7	5 4 1 4 Int 2 3 2 3 4 1 5 3 1 2 4 4 3 8 4 2 0 3 4 5 2	2.9 63.1 6.1 61.1 2.6 54.3 8.2 48.5 Int% Rating 2.5 127.2 2.3 114.8 1.7 108.4 2.9 107.0 0.7 105.4 4.3 103.6 2.2 100.9 0.9 98.3 1.7 94.4 3.3 94.1 4.2 93.9 2.1 93.0 6.5 92.7 3.5 92.7 1.6 92.4 0.0 87.7 3.8 85.6 4.8 84.7 4.7 84.3 3.1 84.1	
36) 37) 38) 39) NFL Rank 1) 2) 3) 4) 5) 6) 7) 8) 9) 10) 11) 12) 13) 14) 15) 16) 17) 18) 19) 20) 21) 22)	*Lawrence, Jac. *Fields, Chi. Walker, Car. Glennon, NY-G / THIRD-DOWN PASSING LI Player, Team K. Murray, Ariz Brady, T.B. Aa. Rodgers, G.B. Stafford, LA-R Herbert, LA-C Cousins, Min. Burrow, Cin. Ryan, Atl. Wentz, Ind. Bridgewater, Den. Allen, Buf. Garoppolo, S.F. Roethlisberger, Pit. Mahomes, K.C. *M. Jones, N.E. Prescott, Dal. D. Jones, NY-G Tagovailoa, Mia. *Mills, Hou. Carr, L.V. Wilson, Sea. Goff, Det.	175 66 38 49 Att 81 131 115 103 136 135 116 137 121 123 95 142 124 113 122 97 78 84 107 65 108	97 38 15 26 26 54 81 70 63 87 85 94 64 80 67 58 90 82 74 75 54 85 64 31 69	55.4 57.6 39.5 53.1 Comp% 66.7 61.8 60.9 61.2 64.0 63.0 73.3 69.1 57.7 66.1 54.5 61.5 61.5 65.5 61.5 56.7 61.5 65.5	963 415 196 266 Yards 782 978 935 941 1125 1027 1065 1007 823 802 815 854 958 1058 818 864 733 503 565 932 459 688	5.50 2 6.29 2 5.16 1 5.43 2 YPA TD 9.65 10 7.47 16 8.13 10 9.14 9 8.27 12 7.61 9 9.18 7 7.40 8 7.41 7 6.63 6 6.63 12 8.99 6 6.75 8 8.53 10 7.24 7 7.08 6 7.56 2 6.45 5 6.73 5 8.71 5 7.06 5 6.37 4	1.1 3.0 2.6 4.1 TD% 12.3 12.2 8.7 8.8 6.7 6.0 5.9 6.3 5.6 8.1 6.2 4.9 2.1 6.4 6.0 4.7 7.7 3.7	5 4 1 4 Int 2 3 2 3 4 1 5 3 1 2 4 4 3 8 4 2 0 3 4 5 2 3	2.9 63.1 6.1 61.1 2.6 54.3 8.2 48.5 Int% Rating 2.5 127.2 2.3 114.8 1.7 108.4 2.9 107.0 0.7 105.4 4.3 103.6 2.2 100.9 0.9 98.3 1.7 94.4 3.3 94.1 4.2 93.9 2.1 93.0 6.5 92.7 3.5 92.7 3.5 92.7 1.6 92.4 0.0 87.7 3.8 85.6 4.8 84.7 4.7 84.3 3.1 84.1 2.8 82.6	
36) 37) 38) 39) NFL Rank 1) 2) 3) 4) 5) 6) 7) 8) 9) 10) 11) 12) 13) 14) 15) 16) 17) 18) 19) 20) 21) 22) 23)	*Lawrence, Jac. *Fields, Chi. Walker, Car. Glennon, NY-G / THIRD-DOWN PASSING LI Player, Team K. Murray, Ariz Brady, T.B. Aa. Rodgers, G.B. Stafford, LA-R Herbert, LA-C Cousins, Min. Burrow, Cin. Ryan, Atl. Wentz, Ind. Bridgewater, Den. Allen, Buf. Garoppolo, S.F. Roethlisberger, Pit. Mahomes, K.C. *M. Jones, N.E. Prescott, Dal. D. Jones, NY-G Tagovailoa, Mia. *Mills, Hou. Carr, L.V. Wilson, Sea. Goff, Det. Hurts, Phi.	175 66 38 49 Att 81 131 115 103 136 135 116 137 121 123 95 142 124 113 122 97 78 84 107 65 108 83	97 38 15 26 Comp 54 81 70 63 87 85 94 64 80 67 58 90 82 74 75 54 85 48 55 48 55 48 55 48 55 48 55 48 56 48 56 48 56 56 56 56 56 56 56 56 56 56 56 56 56	55.4 57.6 39.5 53.1 Comp% 66.7 61.8 60.9 61.2 64.0 63.0 73.3 69.1 57.7 66.1 54.5 61.5 65.5 61.5 56.7 61.5 56.7 61.5 59.8 47.7 63.9	963 415 196 266 Yards 782 978 935 941 1125 1027 1065 1007 823 802 815 854 958 1058 818 864 733 503 565 932 459 688 584	5.50 2 6.29 2 5.16 1 5.43 2 YPA TD 9.65 10 7.47 16 8.13 10 9.14 9 8.27 12 7.61 9 9.18 7 7.40 8 7.41 7 6.63 6 6.63 12 8.99 6 6.75 8 8.53 10 7.24 7 7.08 6 7.56 2 6.45 5 6.73 5 8.71 5 7.06 5 6.37 4 7.04 4	1.1 3.0 2.6 4.1 TD% 12.3 12.2 8.7 8.7 8.8 6.7 6.0 5.9 6.3 5.0 9.8 6.3 5.6 8.1 6.2 4.9 2.1 6.4 6.0 4.7 7.7 3.7	5 4 1 4 Int 2 3 2 3 4 1 5 3 1 2 4 4 3 8 4 2 0 3 4 5 2 3 2	2.9 63.1 6.1 61.1 2.6 54.3 8.2 48.5 Int% Rating 2.5 127.2 2.3 114.8 1.7 108.4 2.9 107.0 0.7 105.4 4.3 103.6 2.2 100.9 0.9 98.3 1.7 94.4 3.3 94.1 4.2 93.9 2.1 93.0 6.5 92.7 3.5 92.7 1.6 92.4 0.0 87.7 3.8 85.6 4.8 84.7 4.7 84.3 3.1 84.1 2.8 82.6 2.4 79.6	
36) 37) 38) 39) NFL Rank 1) 2) 3) 4) 5) 6) 7) 8) 9) 10) 11) 12) 13) 14) 15) 16) 17) 18) 19) 20) 21) 22) 23) 24)	*Lawrence, Jac. *Fields, Chi. Walker, Car. Glennon, NY-G / THIRD-DOWN PASSING LI Player, Team K. Murray, Ariz Brady, T.B. Aa. Rodgers, G.B. Stafford, LA-R Herbert, LA-C Cousins, Min. Burrow, Cin. Ryan, Atl. Wentz, Ind. Bridgewater, Den. Allen, Buf. Garoppolo, S.F. Roethlisberger, Pit. Mahomes, K.C. *M. Jones, N.E. Prescott, Dal. D. Jones, NY-G Tagovailoa, Mia. *Mills, Hou. Carr, L.V. Wilson, Sea. Goff, Det. Hurts, Phi. Heinicke, Was.	175 66 38 49 Att 81 131 115 103 136 135 116 137 121 123 95 142 124 113 122 97 78 84 107 65 108 83 104	97 38 15 26 26 26 27 27 38 38 37 85 85 94 48 80 67 58 90 82 74 75 55 48 55 48 55 48 55 48 55 48 55 64 55 64 55 64 64 65 66 67 67 67 67 67 67 67 67 67 67 67 67	55.4 57.6 39.5 53.1 Comp% 66.7 61.8 60.9 61.2 64.0 63.0 73.3 69.1 57.7 66.1 54.5 61.5 61.5 65.5 61.5 56.7 61.5 55.7 61.5 55.7 61.5 65.5 65.5 65.5 65.5 65.5 65.5 65.5 65.5 65.5 65.7 66.7 67.7 68.7	963 415 196 266 Yards 782 978 935 941 1125 1027 1065 1007 823 802 815 854 958 1058 818 864 733 503 565 932 459 688 584 669	5.50 2 6.29 2 5.16 1 5.43 2 YPA TD 9.65 10 7.47 16 8.13 10 9.14 9 8.27 12 7.61 9 9.18 7 7.40 8 7.41 7 6.63 6 6.63 12 8.99 6 6.75 8 8.53 10 7.24 7 7.08 6 7.56 2 6.45 5 6.73 5 8.71 5 7.06 5 6.37 4 7.04 4 6.43 5	1.1 3.0 2.6 4.1 TD% 12.3 12.2 8.7 8.8 6.7 6.0 5.9 6.3 5.6 8.1 6.2 4.9 2.1 6.4 6.0 4.7 7.7 3.7 4.8 4.8	5 4 1 4 Int 2 3 2 3 4 1 5 3 1 2 4 4 3 8 4 2 0 3 4 5 2 3 2 5	2.9 63.1 6.1 61.1 2.6 54.3 8.2 48.5 Int% Rating 2.5 127.2 2.3 114.8 1.7 108.4 2.9 107.0 0.7 105.4 4.3 103.6 2.2 100.9 0.9 98.3 1.7 94.4 3.3 94.1 4.2 93.9 2.1 93.0 6.5 92.7 3.5 92.7 1.6 92.4 0.0 87.7 3.8 85.6 4.8 84.7 4.7 84.3 3.1 84.1 2.8 82.6 2.4 79.6 4.8 73.8	
36) 37) 38) 39) NFL Rank 1) 2) 3) 4) 5) 6) 7) 8) 9) 10) 11) 12) 13) 14) 15) 16) 17) 18) 19) 20) 21) 22) 23) 24) 25)	*Lawrence, Jac. *Fields, Chi. Walker, Car. Glennon, NY-G / THIRD-DOWN PASSING LI Player, Team K. Murray, Ariz Brady, T.B. Aa. Rodgers, G.B. Stafford, LA-R Herbert, LA-C Cousins, Min. Burrow, Cin. Ryan, Atl. Wentz, Ind. Bridgewater, Den. Allen, Buf. Garoppolo, S.F. Roethlisberger, Pit. Mahomes, K.C. *M. Jones, N.E. Prescott, Dal. D. Jones, NY-G Tagovailoa, Mia. *Mills, Hou. Carr, L.V. Wilson, Sea. Goff, Det. Hurts, Phi. Heinicke, Was. L. Jackson, Bal.	175 66 38 49 Att 81 131 115 103 136 135 116 137 121 123 95 142 124 113 122 97 78 84 107 65 108 83 104 86	97 38 15 26 26 54 81 70 63 87 85 94 64 80 67 58 90 82 74 75 55 48 55 48 55 44 42 61 49	55.4 57.6 39.5 53.1 Comp% 66.7 61.8 60.9 61.2 64.0 63.0 73.3 69.1 57.7 66.1 54.5 61.5 61.5 61.5 65.5 61.5 65.5 65.5 59.8 47.7 63.9 63.9	963 415 196 266 Yards 782 978 935 941 1125 1027 1065 1007 823 802 815 854 958 1058 818 864 733 503 565 932 459 688 584 669 558	5.50 2 6.29 2 5.16 1 5.43 2 YPA TD 9.65 10 7.47 16 8.13 10 9.14 9 8.27 12 7.61 9 9.18 7 7.40 8 7.41 7 6.63 6 6.63 12 8.99 6 6.75 8 8.53 10 7.24 7 7.08 6 7.56 2 6.45 5 6.73 5 8.71 5 7.06 5 6.37 4 7.04 4 6.43 5 6.49 5	1.1 3.0 2.6 4.1 TD% 12.3 12.2 8.7 8.8 6.0 5.9 6.3 5.6 8.1 6.2 4.9 2.1 6.4 6.0 4.7 7.7 3.7 4.8 4.8 5.8	5 4 1 4 Int 2 3 2 3 4 1 5 3 1 2 4 4 3 8 4 2 0 3 4 5 2 3 2 5 6	2.9 63.1 6.1 61.1 2.6 54.3 8.2 48.5 Int% Rating 2.5 127.2 2.3 114.8 1.7 108.4 2.9 107.0 0.7 105.4 4.3 103.6 2.2 100.9 0.9 98.3 1.7 94.4 3.3 94.1 4.2 93.9 2.1 93.0 6.5 92.7 3.5 92.7 1.6 92.4 0.0 87.7 3.8 85.6 4.8 84.7 4.7 84.3 3.1 84.1 2.8 82.6 2.4 79.6 4.8 73.8 7.0 66.9	
36) 37) 38) 39) NFL Rank 1) 2) 3) 4) 5) 6) 7) 8) 9) 10) 11) 12) 13) 14) 15) 16) 17) 18) 19) 20) 21) 22) 23) 24) 25) 26)	*Lawrence, Jac. *Fields, Chi. Walker, Car. Glennon, NY-G / THIRD-DOWN PASSING LI Player, Team K. Murray, Ariz Brady, T.B. Aa. Rodgers, G.B. Stafford, LA-R Herbert, LA-C Cousins, Min. Burrow, Cin. Ryan, Atl. Wentz, Ind. Bridgewater, Den. Allen, Buf. Garoppolo, S.F. Roethlisberger, Pit. Mahomes, K.C. *M. Jones, N.E. Prescott, Dal. D. Jones, NY-G Tagovailoa, Mia. *Mills, Hou. Carr, L.V. Wilson, Sea. Goff, Det. Hurts, Phi. Heinicke, Was. L. Jackson, Bal. Tannehill, Ten.	175 66 38 49 Att 81 131 115 103 136 135 116 137 122 124 113 122 97 78 84 107 65 108 83 104 86 132	97 38 15 26 26 26 27 27 38 38 37 85 85 94 48 80 67 58 90 82 74 75 55 48 55 48 55 48 55 48 55 48 55 64 55 64 55 64 64 65 66 67 67 67 67 67 67 67 67 67 67 67 67	55.4 57.6 39.5 53.1 Comp% 66.7 61.8 60.9 61.2 64.0 63.0 73.3 69.1 57.7 66.1 54.5 61.5 61.5 65.5 61.5 56.7 61.5 55.7 61.5 55.7 61.5 65.5 65.5 65.5 65.5 65.5 65.5 65.5 65.5 65.5 65.7 66.7 67.7 68.7	963 415 196 266 Yards 782 978 935 941 1125 1027 1065 1007 823 802 815 854 958 1058 818 864 733 565 932 459 688 584 669 558 813	5.50 2 6.29 2 5.16 1 5.43 2 YPA TD 9.65 10 7.47 16 8.13 10 9.14 9 8.27 12 7.61 9 9.18 7 7.40 8 7.41 7 6.63 6 6.63 12 8.99 6 6.75 8 8.53 10 7.24 7 7.08 6 7.56 2 6.45 5 6.73 5 8.71 5 7.06 5 6.37 4 7.04 4 6.43 5 6.49 5 6.16 6	1.1 3.0 2.6 4.1 TD% 12.3 12.2 8.7 8.8 6.0 5.3 5.6 8.1 6.2 4.9 2.1 6.4 6.0 4.7 7.7 3.7 4.8 8.8 4.8	5 4 1 4 Int 2 3 2 3 4 1 5 3 1 2 4 4 3 8 4 2 0 3 4 5 2 3 2 5	2.9 63.1 6.1 61.1 2.6 54.3 8.2 48.5 Int% Rating 2.5 127.2 2.3 114.8 1.7 108.4 2.9 107.0 0.7 105.4 4.3 103.6 2.2 100.9 0.9 98.3 1.7 94.4 3.3 94.1 4.2 93.9 2.1 93.0 6.5 92.7 3.5 92.7 1.6 92.4 0.0 87.7 3.8 85.6 4.8 84.7 4.7 84.3 3.1 84.1 2.8 82.6 2.4 79.6 4.8 73.8 7.0 66.9 7.6 65.6	
36) 37) 38) 39) NFL Rank 1) 2) 3) 4) 5) 6) 7) 8) 9) 10) 11) 12) 13) 14) 15) 16) 17) 18) 19) 20) 21) 22) 23) 24) 25)	*Lawrence, Jac. *Fields, Chi. Walker, Car. Glennon, NY-G / THIRD-DOWN PASSING LI Player, Team K. Murray, Ariz Brady, T.B. Aa. Rodgers, G.B. Stafford, LA-R Herbert, LA-C Cousins, Min. Burrow, Cin. Ryan, Atl. Wentz, Ind. Bridgewater, Den. Allen, Buf. Garoppolo, S.F. Roethlisberger, Pit. Mahomes, K.C. *M. Jones, N.E. Prescott, Dal. D. Jones, NY-G Tagovailoa, Mia. *Mills, Hou. Carr, L.V. Wilson, Sea. Goff, Det. Hurts, Phi. Heinicke, Was. L. Jackson, Bal.	175 66 38 49 Att 81 131 115 103 136 135 116 137 121 123 95 142 124 113 122 97 78 84 107 65 108 83 104 86	97 38 15 26 26 54 81 70 63 87 85 85 94 64 80 67 58 90 82 74 75 54 48 55 64 31 69 42 61 49 86	55.4 57.6 39.5 53.1 Comp% 66.7 61.8 60.9 61.2 64.0 63.0 73.3 69.1 57.7 66.1 54.5 61.5 61.5 61.5 65.5 65.5 65.5 59.8 47.7 63.9 65.7 65.5 65.7 65.5 65.7 65.5 65.5 59.8 47.7 63.9 65.7 65.5 65.7	963 415 196 266 Yards 782 978 935 941 1125 1027 1065 1007 823 802 815 854 958 1058 818 864 733 503 565 932 459 688 584 669 558	5.50 2 6.29 2 5.16 1 5.43 2 YPA TD 9.65 10 7.47 16 8.13 10 9.14 9 8.27 12 7.61 9 9.18 7 7.40 8 7.41 7 6.63 6 6.63 12 8.99 6 6.75 8 8.53 10 7.24 7 7.08 6 7.56 2 6.45 5 6.73 5 8.71 5 7.06 5 6.37 4 7.04 4 6.43 5 6.49 5 6.16 6	1.1 3.0 2.6 4.1 TD% 12.3 12.2 8.7 8.8 6.0 5.9 6.3 5.6 8.1 6.2 4.9 2.1 6.4 6.0 4.7 7.7 3.7 4.8 4.8 5.8	5 4 1 4 Int 2 3 2 3 4 1 5 3 1 2 4 4 3 8 4 2 0 3 4 5 2 3 2 5 6 10	2.9 63.1 6.1 61.1 2.6 54.3 8.2 48.5 Int% Rating 2.5 127.2 2.3 114.8 1.7 108.4 2.9 107.0 0.7 105.4 4.3 103.6 2.2 100.9 0.9 98.3 1.7 94.4 3.3 94.1 4.2 93.9 2.1 93.0 6.5 92.7 3.5 92.7 1.6 92.4 0.0 87.7 3.8 85.6 4.8 84.7 4.7 84.3 3.1 84.1 2.8 82.6 2.4 79.6 4.8 73.8 7.0 66.9 7.6 65.6	
36) 37) 38) 39) NFL Rank 1) 2) 3) 4) 5) 6) 7) 8) 9) 10) 11) 12) 13) 14) 15) 16) 17) 18) 19) 20) 21) 22) 23) 24) 25) 26)	*Lawrence, Jac. *Fields, Chi. Walker, Car. Glennon, NY-G / THIRD-DOWN PASSING LE Player, Team K. Murray, Ariz Brady, T.B. Aa. Rodgers, G.B. Stafford, LA-R Herbert, LA-C Cousins, Min. Burrow, Cin. Ryan, Atl. Wentz, Ind. Bridgewater, Den. Allen, Buf. Garoppolo, S.F. Roethlisberger, Pit. Mahomes, K.C. *M. Jones, N.E. Prescott, Dal. D. Jones, NY-G Tagovailoa, Mia. *Mills, Hou. Carr, L.V. Wilson, Sea. Goff, Det. Hurts, Phi. Heinicke, Was. L. Jackson, Bal. Tannehill, Ten. *Z. Wilson, NY-J	175 66 38 49 Att 81 131 115 103 136 135 116 131 121 123 95 142 124 113 122 97 78 84 107 65 108 83 104 86 132 75	97 38 15 26 Comp 54 81 70 63 87 85 85 94 64 80 67 58 982 74 75 55 48 55 64 31 69 42 61 49 86 37	55.4 57.6 39.5 53.1 Comp% 66.7 61.8 60.9 61.2 64.0 63.0 73.3 69.1 57.7 66.1 54.5 61.5 61.5 61.5 65.5 65.5 65.5 56.7 61.5 65.5 59.8 47.7 63.9 59.0 65.7 65.5 47.7 63.9 64.0 65.5 65.5 65.5 65.5 65.5 65.5 65.5 65.5 65.7 65.7 65.7 65.7 65.7 65.8 47.7 65.7 65.8 47.8 47.8	963 415 196 266 Yards 782 978 935 941 1125 1027 1065 1007 823 802 815 854 958 1058 818 864 733 565 932 459 688 584 669 558 813 439	5.50 2 6.29 2 5.16 1 5.43 2 YPA TD 9.65 10 7.47 16 8.13 10 9.14 9 8.27 12 7.61 9 9.18 7 7.40 8 7.41 7 6.63 6 6.63 12 8.99 6 6.75 8 8.53 10 7.24 7 7.08 6 7.56 2 6.45 5 6.73 5 8.71 5 7.06 5 6.37 4 7.04 4 6.43 5 6.49 5 6.16 6	1.1 3.0 2.6 4.1 TD% 12.3 12.2 8.7 8.8 6.7 6.0 5.3 5.6 8.1 6.2 4.9 2.1 6.4 6.0 4.7 7.7 3.7 4.8 8.5 8.5 8.5 8.7	5 4 1 4 Int 2 3 2 3 4 1 5 3 1 2 4 4 3 8 4 2 0 3 4 5 2 3 2 5 6 10	2.9 63.1 2.6 54.3 8.2 48.5 Int% Rating 2.5 127.2 2.3 114.8 1.7 108.4 2.9 107.0 0.7 105.4 4.3 103.6 2.2 100.9 0.9 98.3 1.7 94.4 3.3 94.1 4.2 93.9 2.1 93.0 6.5 92.7 3.5 92.7 1.6 92.4 0.0 87.7 3.8 85.6 4.8 84.7 4.7 84.3 3.1 84.1 2.8 82.6 2.4 79.6 4.8 73.8 7.0 66.9 7.6 65.6	
36) 37) 38) 39) NFL Rank 1) 2) 3) 4) 5) 6) 7) 8) 9) 10) 11) 12) 13) 14) 15) 16) 17) 18) 19) 20) 21) 22) 23) 24) 25) 26) 27) 28)	*Lawrence, Jac. *Fields, Chi. Walker, Car. Glennon, NY-G / THIRD-DOWN PASSING LE Player, Team K. Murray, Ariz Brady, T.B. Aa. Rodgers, G.B. Stafford, LA-R Herbert, LA-C Cousins, Min. Burrow, Cin. Ryan, Atl. Wentz, Ind. Bridgewater, Den. Allen, Buf. Garoppolo, S.F. Roethlisberger, Pit. Mahomes, K.C. *M. Jones, N.E. Prescott, Dal. D. Jones, NY-G Tagovailoa, Mia. *Mills, Hou. Carr, L.V. Wilson, Sea. Goff, Det. Hurts, Phi. Heinicke, Was. L. Jackson, Bal. Tannehill, Ten. *Z. Wilson, NY-J *Lawrence, Jac.	175 66 38 49 Att 81 131 115 103 136 135 116 131 122 95 142 124 113 122 97 78 84 107 65 108 83 104 86 132 75 126	97 38 15 26 Comp 54 81 70 63 87 85 85 94 64 80 67 58 90 82 74 75 55 48 55 64 31 69 42 61 49 86	55.4 57.6 39.5 53.1 Comp% 66.7 61.8 60.9 61.2 64.0 63.0 73.3 69.1 57.7 66.1 54.5 61.5 61.5 61.5 65.5 61.5 65.6 65.5 65.6 65.5 65.6	963 415 196 266 Yards 782 978 935 941 1125 1027 1065 1007 823 802 815 854 958 1058 818 864 733 503 565 932 459 688 584 669 558 813 439 661	5.50 2 6.29 2 5.16 1 5.43 2 YPA TD 9.65 10 7.47 16 8.13 10 9.14 9 8.27 12 7.61 9 9.18 7 7.40 8 7.41 7 6.63 6 6.63 12 8.99 6 6.75 8 8.53 10 7.24 7 7.08 6 7.56 2 6.45 5 6.73 5 8.71 5 7.06 5 6.37 4 7.04 4 6.43 5 6.49 5 6.16 6 5.85 2 5.25 1	1.1 3.0 2.6 4.1 TD% 12.3 12.2 8.7 8.7 8.8 6.7 6.0 5.9 6.3 5.0 9.8 6.3 5.6 8.1 6.2 4.9 2.1 6.4 6.0 4.7 7.7 3.7 4.8 4.8 5.8 5.8 5.8 5.8 5.8 5.8 5.8 5.8 5.8 5	5 4 1 4 Int 2 3 2 3 4 1 5 3 1 2 4 4 3 8 4 2 0 3 4 5 2 3 2 5 6 10	2.9 63.1 6.1 61.1 2.6 54.3 8.2 48.5 Int% Rating 2.5 127.2 2.3 114.8 1.7 108.4 2.9 108.1 2.9 107.0 0.7 105.4 4.3 103.6 2.2 100.9 0.9 98.3 1.7 94.4 3.3 94.1 4.2 93.9 2.1 93.0 6.5 92.7 3.5 92.7 1.6 92.4 0.0 87.7 3.8 85.6 4.8 84.7 4.7 84.3 3.1 84.1 2.8 82.6 2.4 79.6 4.8 73.8 7.0 66.9 7.6 65.6 4.0 59.8 1.6 59.7	

NFL .	/ LEADING RUSHERS					
Rank	Player, Team	Att	Yards	Avg	Long	TD
1)	Taylor, Ind.	270	1518	5.6	83	17
2)	Mixon, Cin.	262	1094	4.2	32	12
3)	Cook, Min.	198	978	4.9	66	6
4)	Henry, Ten.	219	937	4.3	76t	10
5)	Chubb, Cle.	167	926	5.5	70t	6
6)	*Harris, Pit.	249	891	3.6	23	6
7)	Elliott, Dal.	201	862	4.3	47	9
8)	Gibson, Was.	216	836	3.9	27	5
9)	*J. Williams, Den.	170	815	4.8	49	3
10)	Fournette, T.B.	180	812	4.5	47t	8
11)	Ekeler, LA-C	173	789	4.6	28	10
12)	Gordon, Den.	174	769	4.4	70t	7
13)	L. Jackson, Bal. (QB)	133	767	5.8	31	2
14)	*Mitchell, S.F.	165		4.6	39	5
15)	J. Robinson, Jac.	161	757	4.7	58	8
16)	Harris, N.E.	164	754	4.6	64t	9
17)	Conner, Ariz	187	700	3.7	35	14
18)	Hurts, Phi. (QB)	122	695	5.7	31	8
19)	Pollard, Dal.	119	676	5.7	58t	2
20)	Kamara, N.O.	184	668	3.6	23t	4
21)	Jones, G.B.	151	657	4.4	57	4
22)	Henderson, LA-R	142	648	4.6	29	5
23)	Dillon, G.B.	150	636	4.2	36	3
24)	Singletary, Buf.	134	633	4.7	46t	3
25)	Montgomery, Chi.	144	608	4.2	41	4
26)	Gaskin, Mia.	164	580	3.5	30	3
27)	Sanders, Phi.	112	578	5.2	34	0
28)	Patterson, Atl.	133	565	4.2	39	5
29t)	Allen, Buf. (QB)	90	555	6.2	34	4
29t)	Swift, Det.	140	555	4.0	57t	4

NFL / THIRD-AND-ONE RUSHING LEADERS Rank Player, Team Att FD Pct

RallK	Player, leam	ALL	FД	PCL
1t)	Burton, K.C.	6	6	100.0
1t)	Garoppolo, S.F.	6	6	100.0
1t)	Bridgewater, Den.	5	5	100.0
1t)	Harris, N.E.	5	5	100.0
1t)	Penny, NY-G	5	5	100.0
1t)	Carson, Sea.	4	4	100.0
1t)	Herbert, LA-C	4	4	100.0
1t)	Mattison, Min.	4	4	100.0
1t)	McKissic, Was.	4	4	100.0
10)	Henry, Ten.	9	8	88.9
11t)	Dillon, G.B.	8	7	87.5
<u>11t)</u>	Tannehill, Ten.	8	7	87.5
13t)	Hurts, Phi.	7	6	85.7
13t)	*M. Jones, N.E.	7	6	85.7
13t)	J. Williams, Det.	7	6	85.7
16)	Fournette, T.B.	11		
17t)	Gibson, Was.	15	12	80.0
17t)	Taylor, Ind.	15	12	80.0
17t)	Carr, L.V.	5	4	80.0
17t)	Darnold, Car.	5		80.0
17t)	Pollard, Dal.	5	4	80.0
17t)	J. Robinson, Jac.	5	4	80.0
23)	Elliott, Dal.	9	7	77.8
24)	Conner, Ariz	18	13	72.2
25)	Burkhead, Hou.	7	5	71.4
26)	Newton, Car.	6	4	66.7
27)	Mixon, Cin.	8	5	62.5
28t)	<pre>Ingram, HouN.O.</pre>	7	4	57.1
28t)	*J. Williams, Den.	7	4	57.1
30)	*Harris, Pit.	11	5	45.5

NFL	/ LEADERS IN RECEPTIONS					
Rank	Player, Team	Rec	Yards	Avg	Long	TD
1)	Kupp, LA-R	113	1489	13.2	59	12
	Hill, K.C.			11.5		
3)	Godwin, T.B.	98	1103	11.3	44	5
4)	Adams G B	96	1248	13.0	59	8
5)	Adams, G.B. Allen, LA-C	92	1007	10.9	42	5
6+)	D. Johnson, Pit.	86	1007	12.0	50+	6
	Renfrow, L.V.			10.2		
	*Waddle, Mia.			9.9		
	Jefferson, Min.			15.2		
	Andrews, Bal. (TE)	85		12.5		
	Kelce, K.C. (TE)	83	1000	12.8	69	7
	Diggs, Buf.	82	1007	12.3	ρŢ	8
	Cooks, Hou.	80	945	11.8 11.4	52	5
	Brown, Bal.	80	909	11.4	49t	6
	D.J. Moore, Car.			12.6		
	Beasley, Buf.			8.4		
	Lamb, Dal.			13.4		
	Fournette, T.B. (RB)			6.6		
19)	Pittman, Ind.			13.1		
20t)	Meyers, N.E.	65	664	10.2	38	1
20t)	*St. Brown, Det.	65	601	9.2	37t	2
22t)	Williams, LA-C	64	964	15.1	72t	7
22t)	Evans, T.B.	64	899	15.1 14.0	46	11
22t)	Thielen, Min.	64	686	10.7	35	10
22t)	Gesicki, Mia. (TE)	64	685	10.7	40	2
	Kittle, S.F. (TE)			13.5		
	Lockett, Sea.			16.5		
	Kirk, Ariz			13.1		
	Ekeler, LA-C (RB)			9.0		
	*Harris, Pit. (RB)	62	405	6.5	25t	3
	Samuel, S.F.			17.8		
	*Chase, Cin.	61	1038	17.0		
	McLaurin, Was.	61	808	13.2		
31t)	Schultz, Dal. (TE)	61	651	10.7	32t	5
31t)		61	651		32t	5
31t) 31t)	Schultz, Dal. (TE)	61	651	10.7	32t	5
31t) 31t) NFL Rank	Schultz, Dal. (TE) Hockenson, Det. (TE) / RECEIVING YARDAGE LEADERS Player, Team	61 61 Yards	651 583 Rec	10.7 9.6 Avg	32t 33 Long	5 4 TD
31t) 31t) NFL Rank 1)	Schultz, Dal. (TE) Hockenson, Det. (TE) / RECEIVING YARDAGE LEADERS Player, Team Kupp, LA-R	61 61 Yards 1489	651 583 Rec 113	10.7 9.6 Avg 1	32t 33 Long 59	5 4 TD 12
31t) 31t) NFL Rank 1) 2)	Schultz, Dal. (TE) Hockenson, Det. (TE) / RECEIVING YARDAGE LEADERS Player, Team Kupp, LA-R Jefferson, Min.	61 61 Yards 1489 1288	651 583 Rec 113 85	10.7 9.6 Avg 1 13.2 15.2	32t 33 Long 59 56	5 4 TD 12 8
31t) 31t) NFL Rank 1)	Schultz, Dal. (TE) Hockenson, Det. (TE) / RECEIVING YARDAGE LEADERS Player, Team Kupp, LA-R Jefferson, Min. Adams, G.B.	61 61 Yards 1489 1288 1248	651 583 Rec 113 85 96	10.7 9.6 Avg 1 13.2 15.2	32t 33 Long 59 56 59	5 4 TD 12 8 8
31t) 31t) NFL Rank 1) 2)	Schultz, Dal. (TE) Hockenson, Det. (TE) / RECEIVING YARDAGE LEADERS Player, Team Kupp, LA-R Jefferson, Min.	61 61 Yards 1489 1288 1248	651 583 Rec 113 85 96	10.7 9.6 Avg 1 13.2 15.2	32t 33 Long 59 56 59	5 4 TD 12 8
31t) 31t) NFL Rank 1) 2) 3)	Schultz, Dal. (TE) Hockenson, Det. (TE) / RECEIVING YARDAGE LEADERS Player, Team Kupp, LA-R Jefferson, Min. Adams, G.B.	61 61 Yards 1489 1288 1248	651 583 Rec 113 85 96 102	10.7 9.6 Avg 1 13.2 15.2 13.0 11.5	32t 33 Long 59 56 59	5 4 TD 12 8 8 9
31t) NFL Rank 1) 2) 3) 4) 5)	Schultz, Dal. (TE) Hockenson, Det. (TE) / RECEIVING YARDAGE LEADERS Player, Team Kupp, LA-R Jefferson, Min. Adams, G.B. Hill, K.C.	61 61 Yards 1489 1288 1248 1178 1103	Rec 113 85 96 102 98	10.7 9.6 Avg 1 13.2 15.2 13.0 11.5	32t 33 Long 59 56 59 75t 44	5 4 TD 12 8 8 9 5
31t) NFL Rank 1) 2) 3) 4) 5)	Schultz, Dal. (TE) Hockenson, Det. (TE) / RECEIVING YARDAGE LEADERS Player, Team Kupp, LA-R Jefferson, Min. Adams, G.B. Hill, K.C. Godwin, T.B.	61 61 Yards 1489 1288 1248 1178 1103	Rec 113 85 96 102 98 61	10.7 9.6 Avg 1 13.2 15.2 13.0 11.5 11.3	32t 33 Long 59 56 59 75t 44	5 4 TD 12 8 8 9 5
31t) NFL Rank 1) 2) 3) 4) 5)	Schultz, Dal. (TE) Hockenson, Det. (TE) / RECEIVING YARDAGE LEADERS Player, Team Kupp, LA-R Jefferson, Min. Adams, G.B. Hill, K.C. Godwin, T.B. Samuel, S.F.	61 61 Yards 1489 1288 1248 1178 1103 1088	Rec 113 85 96 102 98 61 83	10.7 9.6 Avg 1 13.2 15.2 13.0 11.5 11.3	32t 33 Long 59 56 59 75t 44 83	5 4 TD 12 8 8 9 5 5
31t) NFL Rank 1) 2) 3) 4) 5) 6)	Schultz, Dal. (TE) Hockenson, Det. (TE) / RECEIVING YARDAGE LEADERS Player, Team Kupp, LA-R Jefferson, Min. Adams, G.B. Hill, K.C. Godwin, T.B. Samuel, S.F. Kelce, K.C. (TE) Andrews, Bal. (TE)	61 61 Yards 1489 1288 1248 1178 1103 1088	Rec 113 85 96 102 98 61 83 85	10.7 9.6 Avg 1 13.2 15.2 13.0 11.5 11.3 17.8	32t 33 Long 59 56 59 75t 44 83 69 43	5 4 TD 12 8 8 9 5 5
31t) 31t) NFL Rank 1) 2) 3) 4) 5) 6) 7) 8)	Schultz, Dal. (TE) Hockenson, Det. (TE) / RECEIVING YARDAGE LEADERS Player, Team Kupp, LA-R Jefferson, Min. Adams, G.B. Hill, K.C. Godwin, T.B. Samuel, S.F. Kelce, K.C. (TE) Andrews, Bal. (TE)	61 61 Yards 1489 1288 1248 1178 1103 1088	Rec 113 85 96 102 98 61 83 85 61	Avg 13.2 15.2 13.0 11.5 11.3 17.8 12.8 12.5	32t 33 Long 59 56 59 75t 44 83 69 43	5 4 TD 12 8 8 9 5 5 7 8
31t) NFL Rank 1) 2) 3) 4) 5) 6) 7) 8) 9)	Schultz, Dal. (TE) Hockenson, Det. (TE) / RECEIVING YARDAGE LEADERS Player, Team Kupp, LA-R Jefferson, Min. Adams, G.B. Hill, K.C. Godwin, T.B. Samuel, S.F. Kelce, K.C. (TE) Andrews, Bal. (TE) *Chase, Cin. D. Johnson, Pit.	61 61 Yards 1489 1288 1248 1178 1103 1088 1066 1062 1038	Rec 113 85 96 102 98 61 83 85 61 86	Avg 13.2 15.2 13.0 11.5 11.3 17.8 12.8 12.5 17.0	32t 33 Long 59 56 59 75t 44 83 69 43 82t	5 4 TD 12 8 8 9 5 5 7 8
31t) NFL Rank 1) 2) 3) 4) 5) 6) 7) 8) 9) 10) 11)	Schultz, Dal. (TE) Hockenson, Det. (TE) / RECEIVING YARDAGE LEADERS Player, Team Kupp, LA-R Jefferson, Min. Adams, G.B. Hill, K.C. Godwin, T.B. Samuel, S.F. Kelce, K.C. (TE) Andrews, Bal. (TE) *Chase, Cin. D. Johnson, Pit. Lockett, Sea.	489 1288 1248 1178 1103 1088 1066 1062 1038 1028 1023	Rec 113 85 96 102 98 61 83 85 61 86 62	Avg 13.2 15.2 13.0 11.5 11.3 17.8 12.8 12.5 17.0 12.0 16.5	32t 33 59 56 59 75t 44 83 69 43 82t 50t 69t	5 4 TD 12 8 8 9 5 5 5 7 8 10 6 5
31t) NFL Rank 1) 2) 3) 4) 5) 6) 7) 8) 9) 10) 11) 12t)	Schultz, Dal. (TE) Hockenson, Det. (TE) / RECEIVING YARDAGE LEADERS Player, Team Kupp, LA-R Jefferson, Min. Adams, G.B. Hill, K.C. Godwin, T.B. Samuel, S.F. Kelce, K.C. (TE) Andrews, Bal. (TE) *Chase, Cin. D. Johnson, Pit. Lockett, Sea. Allen, LA-C	Yards 1489 1288 1248 1178 1103 1088 1066 1062 1038 1028 1023 1007	Rec 113 85 96 102 98 61 86 62 92	Avg 13.2 15.2 13.0 11.5 11.3 17.8 12.8 12.5 17.0 12.0 16.5 10.9	32t 33 59 56 59 75t 44 83 69 43 82t 50t 69t 42	5 4 TD 12 8 8 9 5 5 7 8 10 6 5 5
31t) 31t) NFL Rank 1) 2) 3) 4) 5) 6) 7) 8) 9) 10) 11) 12t) 12t)	Schultz, Dal. (TE) Hockenson, Det. (TE) / RECEIVING YARDAGE LEADERS Player, Team Kupp, LA-R Jefferson, Min. Adams, G.B. Hill, K.C. Godwin, T.B. Samuel, S.F. Kelce, K.C. (TE) Andrews, Bal. (TE) *Chase, Cin. D. Johnson, Pit. Lockett, Sea. Allen, LA-C Diggs, Buf.	Yards 1489 1288 1248 1178 1103 1088 1066 1062 1038 1028 1023 1007 1007	Rec 113 85 96 102 98 61 83 85 61 86 62 92 82	Avg 13.2 15.2 13.0 11.5 11.3 17.8 12.8 12.5 17.0 12.0 16.5 10.9 12.3	32t 33 59 56 59 75t 44 83 69 43 82t 50t 69t 42 61	5 4 TD 12 8 8 9 5 5 5 7 8 10 6 5 5 8
31t) 31t) NFL Rank 1) 2) 3) 4) 5) 6) 7) 8) 9) 10) 11) 12t) 12t) 14)	Schultz, Dal. (TE) Hockenson, Det. (TE) / RECEIVING YARDAGE LEADERS Player, Team Kupp, LA-R Jefferson, Min. Adams, G.B. Hill, K.C. Godwin, T.B. Samuel, S.F. Kelce, K.C. (TE) Andrews, Bal. (TE) *Chase, Cin. D. Johnson, Pit. Lockett, Sea. Allen, LA-C Diggs, Buf. D.J. Moore, Car.	Yards 1489 1288 1248 1178 1103 1066 1062 1038 1028 1023 1007 1007 986	Rec 113 85 96 102 98 61 86 62 92 82 78	Avg 1 13.2 15.2 13.0 11.5 11.3 17.8 12.8 12.5 17.0 12.0 16.5 10.9 12.3 12.6	32t 33 59 56 59 75t 44 83 69 43 82t 50t 42 61 64	5 4 TD 12 8 8 9 5 5 7 8 10 6 5 5 8 4
31t) 31t) NFL Rank 1) 2) 3) 4) 5) 6) 7) 8) 9) 10) 11) 12t) 12t) 14) 15)	Schultz, Dal. (TE) Hockenson, Det. (TE) / RECEIVING YARDAGE LEADERS Player, Team Kupp, LA-R Jefferson, Min. Adams, G.B. Hill, K.C. Godwin, T.B. Samuel, S.F. Kelce, K.C. (TE) Andrews, Bal. (TE) *Chase, Cin. D. Johnson, Pit. Lockett, Sea. Allen, LA-C Diggs, Buf. D.J. Moore, Car. Williams, LA-C	Yards 1489 1288 1248 1178 1103 1066 1062 1038 1028 1023 1007 1007 986 964	Rec 113 85 96 102 98 61 86 62 92 82 78 64	Avg 1 13.2 15.2 13.0 11.5 11.3 17.8 12.8 12.5 17.0 12.0 16.5 10.9 12.3 12.6 15.1	32t 33 59 56 59 75t 44 83 69 43 82t 50t 42 61 64 72t	5 4 TD 12 8 8 9 5 5 7 8 10 6 5 5 8 4 7
31t) 31t) NFL Rank 1) 2) 3) 4) 5) 6) 7) 8) 9) 10) 11) 12t) 14) 15) 16)	Schultz, Dal. (TE) Hockenson, Det. (TE) / RECEIVING YARDAGE LEADERS Player, Team Kupp, LA-R Jefferson, Min. Adams, G.B. Hill, K.C. Godwin, T.B. Samuel, S.F. Kelce, K.C. (TE) Andrews, Bal. (TE) *Chase, Cin. D. Johnson, Pit. Lockett, Sea. Allen, LA-C Diggs, Buf. D.J. Moore, Car. Williams, LA-C Cooks, Hou.	Yards 1489 1288 1248 1178 1103 1066 1062 1038 1028 1023 1007 1007 986 964 945	Rec 113 85 96 102 98 61 86 62 92 82 78 64 80	Avg 1 13.2 15.2 13.0 11.5 11.3 17.8 12.8 12.5 17.0 12.0 16.5 10.9 12.3 12.6 15.1 11.8	32t 33 59 56 59 75t 44 83 69 43 82t 50t 69t 42 61 64 72t 52	5 4 TD 12 8 8 9 5 5 7 8 10 6 5 5 8 4 7 5
31t) 31t) NFL Rank 1) 2) 3) 4) 5) 6) 7) 8) 9) 10) 11) 12t) 14) 15) 16) 17)	Schultz, Dal. (TE) Hockenson, Det. (TE) / RECEIVING YARDAGE LEADERS Player, Team Kupp, LA-R Jefferson, Min. Adams, G.B. Hill, K.C. Godwin, T.B. Samuel, S.F. Kelce, K.C. (TE) Andrews, Bal. (TE) *Chase, Cin. D. Johnson, Pit. Lockett, Sea. Allen, LA-C Diggs, Buf. D.J. Moore, Car. Williams, LA-C Cooks, Hou. Lamb, Dal.	489 1288 1248 1178 1103 1088 1066 1062 1038 1028 1023 1007 1007 986 964 945 940	Rec 113 85 96 102 98 61 86 62 92 82 78 64 80 70	Avg 1 13.2 15.2 13.0 11.5 11.3 17.8 12.8 12.5 17.0 12.0 16.5 10.9 12.3 12.6 15.1 11.8 13.4	32t 33 Long 59 56 59 75t 44 83 69 43 82t 50t 69t 42 61 64 72t 52 49t	5 4 TD 12 8 9 5 5 7 8 10 6 5 5 8 4 7 5 6
31t) 31t) NFL Rank 1) 2) 3) 4) 5) 6) 7) 8) 9) 10) 11) 12t) 12t) 15) 16) 17) 18)	Schultz, Dal. (TE) Hockenson, Det. (TE) / RECEIVING YARDAGE LEADERS Player, Team Kupp, LA-R Jefferson, Min. Adams, G.B. Hill, K.C. Godwin, T.B. Samuel, S.F. Kelce, K.C. (TE) Andrews, Bal. (TE) *Chase, Cin. D. Johnson, Pit. Lockett, Sea. Allen, LA-C Diggs, Buf. D.J. Moore, Car. Williams, LA-C Cooks, Hou. Lamb, Dal. Brown, Bal.	489 1288 1248 1178 1103 1088 1066 1062 1038 1028 1023 1007 1007 986 964 945 940 909	Rec 113 85 96 102 98 61 86 62 92 82 78 64 80 70 80	Avg 1 13.2 15.2 13.0 11.5 11.3 17.8 12.8 12.5 17.0 12.0 16.5 10.9 12.3 12.6 15.1 11.8 13.4 11.4	32t 33 59 56 59 75t 44 83 69 43 82t 50t 42 61 64 72t 49t 49t	5 4 TD 12 8 9 5 5 7 8 10 6 5 5 8 4 7 5 6 6
31t) 31t) NFL Rank 1) 2) 3) 4) 5) 6) 7) 8) 9) 10) 11) 12t) 12t) 14) 15) 16) 17) 18) 19)	Schultz, Dal. (TE) Hockenson, Det. (TE) / RECEIVING YARDAGE LEADERS Player, Team Kupp, LA-R Jefferson, Min. Adams, G.B. Hill, K.C. Godwin, T.B. Samuel, S.F. Kelce, K.C. (TE) Andrews, Bal. (TE) *Chase, Cin. D. Johnson, Pit. Lockett, Sea. Allen, LA-C Diggs, Buf. D.J. Moore, Car. Williams, LA-C Cooks, Hou. Lamb, Dal. Brown, Bal. Evans, T.B.	489 1288 1248 1178 1103 1088 1066 1062 1038 1028 1023 1007 1007 986 964 945 940 909 899	Rec 113 85 96 102 98 61 86 62 92 82 78 64 80 64	Avg 1 13.2 15.2 13.0 11.5 11.3 17.8 12.8 12.5 17.0 12.0 16.5 10.9 12.3 12.6 15.1 11.8 13.4 11.4 14.0	32t 33 59 56 59 75t 83 69 43 82t 59t 42 61 64 72t 49t 46	5 4 TD 12 8 9 5 5 7 8 10 6 5 5 8 4 7 5 6 6 11
31t) 31t) NFL Rank 1) 2) 3) 4) 5) 6) 7) 8) 9) 10) 11) 12t) 12t) 14) 15) 16) 17) 18) 19) 20)	Schultz, Dal. (TE) Hockenson, Det. (TE) / RECEIVING YARDAGE LEADERS Player, Team Kupp, LA-R Jefferson, Min. Adams, G.B. Hill, K.C. Godwin, T.B. Samuel, S.F. Kelce, K.C. (TE) Andrews, Bal. (TE) *Chase, Cin. D. Johnson, Pit. Lockett, Sea. Allen, LA-C Diggs, Buf. D.J. Moore, Car. Williams, LA-C Cooks, Hou. Lamb, Dal. Brown, Bal. Evans, T.B. Pittman, Ind.	489 1288 1248 1178 1103 1088 1066 1062 1038 1028 1023 1007 1007 986 945 940 909 899 889	Rec 113 85 96 102 98 61 86 62 92 82 78 64 80 70 80 64 68	Avg 13.2 13.2 15.2 13.0 11.5 11.3 17.8 12.8 12.5 17.0 12.0 16.5 10.9 12.3 12.6 15.1 11.8 13.4 11.4 11.4 11.4	32t 33 ong 59 56 59 75t 83 69 43 82t 59 42 61 64 72t 49t 46 57	5 4 TD 12 8 9 5 5 7 8 10 6 5 5 8 4 7 5 6 6 11 5
31t) 31t) NFL Rank 1) 2) 3) 4) 5) 6) 7) 8) 9) 10) 11) 12t) 12t) 14) 15) 16) 17) 18) 19) 20) 21)	Schultz, Dal. (TE) Hockenson, Det. (TE) / RECEIVING YARDAGE LEADERS Player, Team Kupp, LA-R Jefferson, Min. Adams, G.B. Hill, K.C. Godwin, T.B. Samuel, S.F. Kelce, K.C. (TE) Andrews, Bal. (TE) *Chase, Cin. D. Johnson, Pit. Lockett, Sea. Allen, LA-C Diggs, Buf. D.J. Moore, Car. Williams, LA-C Cooks, Hou. Lamb, Dal. Brown, Bal. Evans, T.B. Pittman, Ind. Renfrow, L.V.	489 1288 1248 1178 1103 1088 1066 1062 1038 1028 1023 1007 1007 986 945 940 909 899 889 877	Rec 113 85 96 102 98 61 86 62 92 82 78 64 80 70 80 64 68 86	Avg 13.2 13.2 15.2 13.0 11.5 11.3 17.8 12.8 12.5 17.0 12.0 16.5 10.9 12.3 12.6 15.1 11.8 13.4 11.4 14.0 13.1 10.2	32t 33 59 56 59 754 83 69 43 82t 69 42 61 64 72t 49t 46 57 54	5 4 TD 12 8 9 5 5 7 8 10 6 5 5 8 4 7 5 6 6 11 5 5 6 6 11 5 7 5 6 6 6 7 5 7 5 6 6 6 7 5 7 5 6 6 7 5 7 5
31t) 31t) NFL Rank 1) 2) 3) 4) 5) 6) 7) 8) 9) 10) 11) 12t) 14) 15) 16) 17) 18) 19) 20) 21) 22)	Schultz, Dal. (TE) Hockenson, Det. (TE) / RECEIVING YARDAGE LEADERS Player, Team Kupp, LA-R Jefferson, Min. Adams, G.B. Hill, K.C. Godwin, T.B. Samuel, S.F. Kelce, K.C. (TE) Andrews, Bal. (TE) *Chase, Cin. D. Johnson, Pit. Lockett, Sea. Allen, LA-C Diggs, Buf. D.J. Moore, Car. Williams, LA-C Cooks, Hou. Lamb, Dal. Brown, Bal. Evans, T.B. Pittman, Ind. Renfrow, L.V. Kittle, S.F. (TE)	489 1288 1248 1278 1103 1066 1062 1038 1028 1023 1007 1007 986 945 940 909 899 889 877 850	Rec 113 85 96 102 98 61 83 85 61 86 62 92 82 78 64 80 70 80 64 68 86 63	Avg 13.2 15.2 13.0 11.5 11.3 17.8 12.8 12.5 17.0 12.0 16.5 10.9 12.3 12.6 15.1 11.8 13.4 11.4 14.0 13.1 10.2 13.5	32t 33 59 56 59 754 83 69 43 82t 64 72t 49t 46 57 48t	5 4 TD 12 8 9 5 5 7 8 10 6 5 5 8 4 7 5 6 6 11 5 5 6 6 6 6 6 7 7 8 6 6 6 6 7 6 7 6 7 6 7 6
31t) 31t) NFL Rank 1) 2) 3) 4) 5) 6) 7) 8) 9) 10) 11) 12t) 12t) 14) 15) 16) 17) 18) 19) 20) 21) 22) 23)	Schultz, Dal. (TE) Hockenson, Det. (TE) / RECEIVING YARDAGE LEADERS Player, Team Kupp, LA-R Jefferson, Min. Adams, G.B. Hill, K.C. Godwin, T.B. Samuel, S.F. Kelce, K.C. (TE) Andrews, Bal. (TE) *Chase, Cin. D. Johnson, Pit. Lockett, Sea. Allen, LA-C Diggs, Buf. D.J. Moore, Car. Williams, LA-C Cooks, Hou. Lamb, Dal. Brown, Bal. Evans, T.B. Pittman, Ind. Renfrow, L.V. Kittle, S.F. (TE) *Waddle, Mia.	489 1288 1248 1178 1103 1088 1066 1062 1038 1023 1007 1007 986 964 945 940 909 899 889 877 850	Rec 113 85 96 102 98 61 83 85 61 86 62 92 82 78 64 80 70 80 64 68 86 63 86	10.7 9.6 Avg 1 13.2 15.2 13.0 11.5 11.3 17.8 12.8 12.5 17.0 12.0 16.5 10.9 12.3 12.6 15.1 11.8 13.4 11.4 14.0 13.1 10.2 13.5	32t 33 59 59 59 754 83 69 43 82t 69 42 61 64 72t 49t 46 57 54 48t	5 4 TD 12 8 8 9 5 5 7 8 0 6 5 5 8 4 7 5 6 6 11 5 5 6 4
31t) 31t) NFL Rank 1) 2) 3) 4) 5) 6) 7) 8) 9) 10) 11) 12t) 14) 15) 16) 17) 18) 19) 20) 21) 23) 24)	Schultz, Dal. (TE) Hockenson, Det. (TE) / RECEIVING YARDAGE LEADERS Player, Team Kupp, LA-R Jefferson, Min. Adams, G.B. Hill, K.C. Godwin, T.B. Samuel, S.F. Kelce, K.C. (TE) Andrews, Bal. (TE) *Chase, Cin. D. Johnson, Pit. Lockett, Sea. Allen, LA-C Diggs, Buf. D.J. Moore, Car. Williams, LA-C Cooks, Hou. Lamb, Dal. Brown, Bal. Evans, T.B. Pittman, Ind. Renfrow, L.V. Kittle, S.F. (TE) *Waddle, Mia. *K. Pitts, Atl. (TE)	Yards 1489 1288 1248 1178 1103 1088 1066 1062 1038 1028 1023 1007 1007 986 964 945 940 909 899 889 877 850 849 847	Rec 113 85 96 102 98 61 86 62 92 82 78 64 80 70 80 64 68 86 63 86 58	10.7 9.6 Avg 1 13.2 15.2 13.0 11.5 11.3 17.8 12.8 12.5 17.0 12.0 16.5 10.9 12.3 12.6 15.1 11.8 13.4 11.4 14.0 13.1 10.2 13.5 9.9 14.6	32t 33 59 59 56 59 75t 48 69 43 82 61 42 64 42 49 46 57 48 48 57 49	5 4 TD 12 8 8 9 5 5 7 8 10 6 5 5 8 4 7 5 6 6 11 5 5 6 4 1
31t) 31t) NFL Rank 1) 2) 3) 4) 5) 6) 7) 8) 9) 10) 12t) 12t) 14) 15) 16) 17) 18) 19) 20) 21) 23) 24) 25)	Schultz, Dal. (TE) Hockenson, Det. (TE) / RECEIVING YARDAGE LEADERS Player, Team Kupp, LA-R Jefferson, Min. Adams, G.B. Hill, K.C. Godwin, T.B. Samuel, S.F. Kelce, K.C. (TE) Andrews, Bal. (TE) *Chase, Cin. D. Johnson, Pit. Lockett, Sea. Allen, LA-C Diggs, Buf. D.J. Moore, Car. Williams, LA-C Cooks, Hou. Lamb, Dal. Brown, Bal. Evans, T.B. Pittman, Ind. Renfrow, L.V. Kittle, S.F. (TE) *Waddle, Mia. *K. Pitts, Atl. (TE) Higgins, Cin.	489 1288 1248 1178 1103 1066 1062 1038 1028 1023 1007 1007 986 945 940 909 899 889 877 850	Rec 113 85 96 102 98 61 83 85 61 86 62 92 82 78 64 80 70 80 64 68 86 63 86 58 59	10.7 9.6 Avg 1 13.2 15.2 13.0 11.5 11.3 17.8 12.8 12.5 17.0 12.0 16.5 10.9 12.3 12.6 15.1 11.8 13.4 11.4 14.0 13.1 10.2 13.5 9.9 14.6 14.2	32t 33 33 32t 33 33 35 36 37 37 38 38 38 39 40 40 40 40 40 40 40 40 40 40	TD 12 8 8 9 5 5 7 8 10 6 5 5 8 4 7 5 6 6 11 5 5 6 4 1 4
31t) 31t) NFL Rank 1) 2) 3) 4) 5) 6) 7) 8) 9) 10) 12t) 12t) 14) 15) 16) 17) 18) 19) 20) 21) 23) 24) 25) 26)	Schultz, Dal. (TE) Hockenson, Det. (TE) / RECEIVING YARDAGE LEADERS Player, Team Kupp, LA-R Jefferson, Min. Adams, G.B. Hill, K.C. Godwin, T.B. Samuel, S.F. Kelce, K.C. (TE) Andrews, Bal. (TE) *Chase, Cin. D. Johnson, Pit. Lockett, Sea. Allen, LA-C Diggs, Buf. D.J. Moore, Car. Williams, LA-C Cooks, Hou. Lamb, Dal. Brown, Bal. Evans, T.B. Pittman, Ind. Renfrow, L.V. Kittle, S.F. (TE) *Waddle, Mia. *K. Pitts, Atl. (TE) Higgins, Cin. Kirk, Ariz	489 1288 1248 1178 1103 1066 1062 1038 1023 1007 1007 986 964 945 940 909 889 877 850 849 847 835 812	Rec 113 85 96 102 98 61 86 62 92 82 78 64 80 70 80 64 68 86 58 59 62	10.7 9.6 Avg 1 13.2 15.2 13.0 11.5 11.3 17.8 12.8 12.5 17.0 12.0 16.5 10.9 12.3 12.6 15.1 11.8 13.4 11.4 14.0 13.1 10.2 13.5 9.9 14.6 14.2 13.1	32t 33 33 32t 33 33 35 36 37 37 38 38 39 40 40 40 40 40 40 40 40 40 40	TD 12 8 8 9 5 5 7 8 0 6 5 5 8 4 7 5 6 6 11 5 5 6 4 1 4 5
31t) 31t) NFL Rank 1) 2) 3) 4) 5) 6) 7) 8) 9) 10) 12t) 12t) 14) 15) 16) 17) 18) 19) 20) 21) 23) 24) 25) 26) 27)	Schultz, Dal. (TE) Hockenson, Det. (TE) / RECEIVING YARDAGE LEADERS Player, Team Kupp, LA-R Jefferson, Min. Adams, G.B. Hill, K.C. Godwin, T.B. Samuel, S.F. Kelce, K.C. (TE) Andrews, Bal. (TE) *Chase, Cin. D. Johnson, Pit. Lockett, Sea. Allen, LA-C Diggs, Buf. D.J. Moore, Car. Williams, LA-C Cooks, Hou. Lamb, Dal. Brown, Bal. Evans, T.B. Pittman, Ind. Renfrow, L.V. Kittle, S.F. (TE) *Waddle, Mia. *K. Pitts, Atl. (TE) Higgins, Cin. Kirk, Ariz McLaurin, Was.	Yards 1489 1288 1248 1178 1103 1066 1062 1038 1023 1007 1007 986 964 945 940 909 899 877 850 849 847 835 812 808	Rec 113 85 96 102 98 61 86 62 92 82 78 64 80 70 80 64 68 86 58 59 62 61	10.7 9.6 Avg 1 13.2 15.2 13.0 11.5 11.3 17.8 12.8 12.5 17.0 12.0 16.5 10.9 12.3 12.6 15.1 11.8 13.4 11.4 14.0 13.1 10.2 13.5 9.9 14.6 14.2 13.1 13.2	32t 33 0ng 56 57 54 83 69 42 61 64 42 49 45 57 49 45 57 49 50 40 40 40 40 40 40 40 40 40 40 40 40 40	5 4 TD 12 8 8 9 5 5 7 8 0 6 5 5 8 4 7 5 6 6 11 5 5 6 4 1 4 5 5
31t) 31t) NFL Rank 1) 2) 3) 4) 5) 6) 7) 8) 9) 10) 11) 12t) 14) 15) 16) 17) 18) 19) 20) 21) 23) 24) 25) 26) 27) 28)	Schultz, Dal. (TE) Hockenson, Det. (TE) / RECEIVING YARDAGE LEADERS Player, Team Kupp, LA-R Jefferson, Min. Adams, G.B. Hill, K.C. Godwin, T.B. Samuel, S.F. Kelce, K.C. (TE) Andrews, Bal. (TE) *Chase, Cin. D. Johnson, Pit. Lockett, Sea. Allen, LA-C Diggs, Buf. D.J. Moore, Car. Williams, LA-C Cooks, Hou. Lamb, Dal. Brown, Bal. Evans, T.B. Pittman, Ind. Renfrow, L.V. Kittle, S.F. (TE) *Waddle, Mia. *K. Pitts, Atl. (TE) Higgins, Cin. Kirk, Ariz McLaurin, Was. Claypool, Pit.	489 1288 1288 1248 1178 1103 1066 1062 1038 1023 1007 1007 986 964 945 940 909 899 877 850 849 847 835 812 808 765	851 8596 10298 61 8385 6186 8292 7864 8070 8064 6886 6386 5962 6147	10.7 9.6 Avg 1 13.2 15.2 13.0 11.5 11.3 17.8 12.8 12.5 17.0 12.0 16.5 10.9 12.3 12.6 15.1 11.8 13.4 11.4 14.0 13.1 10.2 13.5 9.9 14.6 14.2 13.1 13.2 16.3	32t 33 ong 59 56 59 754 83 69 42 64 67 22 49 46 57 49 50 40 59	5 4 TD 12 8 8 9 5 5 7 8 10 6 5 5 8 4 7 5 6 6 11 5 5 6 4 1 4 5 5 1
31t) 31t) NFL Rank 1) 2) 3) 4) 5) 6) 7) 8) 9) 10) 11) 12t) 14) 15) 16) 17) 18) 19) 20) 21) 22) 23) 24) 25) 26) 27) 28) 29)	Schultz, Dal. (TE) Hockenson, Det. (TE) / RECEIVING YARDAGE LEADERS Player, Team Kupp, LA-R Jefferson, Min. Adams, G.B. Hill, K.C. Godwin, T.B. Samuel, S.F. Kelce, K.C. (TE) Andrews, Bal. (TE) *Chase, Cin. D. Johnson, Pit. Lockett, Sea. Allen, LA-C Diggs, Buf. D.J. Moore, Car. Williams, LA-C Cooks, Hou. Lamb, Dal. Brown, Bal. Evans, T.B. Pittman, Ind. Renfrow, L.V. Kittle, S.F. (TE) *Waddle, Mia. *K. Pitts, Atl. (TE) Higgins, Cin. Kirk, Ariz McLaurin, Was. Claypool, Pit. Metcalf, Sea.	Yards 1489 1288 1178 1103 1066 1062 1038 1028 1023 1007 1007 986 964 945 940 909 899 889 877 850 849 847 835 812 808 765 753	851 8596 10298 61 8385 6186 8292 7864 8070 8064 6886 6386 5962 6147 56	10.7 9.6 Avg 1 13.2 15.2 13.0 11.5 11.3 17.8 12.8 12.5 17.0 12.0 16.5 10.9 12.3 12.6 15.1 11.8 13.4 11.4 14.0 13.1 10.2 13.5 9.9 14.6 14.2 13.1 13.2 16.3 13.4	32t 33 ong 59 56 59 754 83 69 42 64 67 54 85 7 49 50 40 59 84 t	TD 1 2 8 8 9 5 5 7 8 0 6 5 5 8 4 7 5 6 6 1 1 5 5 6 4 1 4 5 5 1 8
31t) 31t) NFL Rank 1) 2) 3) 4) 5) 6) 7) 8) 9) 10) 11) 12t) 14) 15) 16) 17) 18) 19) 20) 21) 23) 24) 25) 26) 27) 28)	Schultz, Dal. (TE) Hockenson, Det. (TE) / RECEIVING YARDAGE LEADERS Player, Team Kupp, LA-R Jefferson, Min. Adams, G.B. Hill, K.C. Godwin, T.B. Samuel, S.F. Kelce, K.C. (TE) Andrews, Bal. (TE) *Chase, Cin. D. Johnson, Pit. Lockett, Sea. Allen, LA-C Diggs, Buf. D.J. Moore, Car. Williams, LA-C Cooks, Hou. Lamb, Dal. Brown, Bal. Evans, T.B. Pittman, Ind. Renfrow, L.V. Kittle, S.F. (TE) *Waddle, Mia. *K. Pitts, Atl. (TE) Higgins, Cin. Kirk, Ariz McLaurin, Was. Claypool, Pit.	489 1288 1288 1248 1178 1103 1066 1062 1038 1023 1007 1007 986 964 945 940 909 899 877 850 849 847 835 812 808 765	851 8596 10298 61 8385 6186 8292 7864 8070 8064 6886 6386 5962 6147 56	10.7 9.6 Avg 1 13.2 15.2 13.0 11.5 11.3 17.8 12.8 12.5 17.0 12.0 16.5 10.9 12.3 12.6 15.1 11.8 13.4 11.4 14.0 13.1 10.2 13.5 9.9 14.6 14.2 13.1 13.2 16.3	32t 33 ong 59 56 59 754 83 69 42 64 67 54 85 7 49 50 40 59 84 t	5 4 TD 12 8 8 9 5 5 7 8 10 6 5 5 8 4 7 5 6 6 11 5 5 6 4 1 4 5 5 1

NFL / THIRD-DOWN RECEIVING LEADERS

Rank	Player, Team	Rec	Yards	Avg L	ong T	D
1)	Hill, K.C.	29	419	14.4	44t	3
2t)	Allen, LA-C	27	374	13.9	42	2
2t)	Renfrow, L.V.	27	283	10.5	25	2
2t)	*Waddle, Mia.	27	234	8.7	25	1
5)	Cooks, Hou.	26	402	15.5	52	4
6t)	Jefferson, Min.	25	458	18.3	50t	5
6t)	D. Johnson, Pit.	25	352	14.1	50t	3
6t)	Adams, G.B.	25	325	13.0	50	2
9)	Pittman, Ind.	23	354	15.4	57	1
10)	Boyd, Cin.	22	275	12.5	32	2
11t)	Kupp, LA-R	21	272	13.0	59	1
11t)	Meyers, N.E.	21	239	11.4	27	0
13t)	Gage, Atl.	20	238	11.9	21	1
13t)	Godwin, T.B.	20	180	9.0	25	2
15t)	*Chase, Cin.	19	326	17.2	82t	2
15t)	Kelce, K.C. (TE)	19	258	13.6	69	2
17t)	Andrews, Bal. (TE)	18	258	14.3	43	1
17t)	D.J. Moore, Car.	18	242	13.4	64	1
17t)	Thielen, Min.	18	167	9.3	19	3
17t)	*St. Brown, Det.	18	151	8.4	19	0
17t)	*Freiermuth, Pit. (TE)	18	121	6.7	14	2
22t)	Evans, T.B.	17	260	15.3	41t	6
22t)	Lamb, Dal.	17	227	13.4	49t	3
22t)	*K. Pitts, Atl. (TE)	17	226	13.3	29	0
22t)	Osborn, Min.	17	175	10.3	25	1
22t)	Brown, Bal.	17	169	9.9	42t	2
27t)	Samuel, S.F.	16	313	19.6	83	
27t)	Claypool, Pit.	16	259	16.2	40	1
27t)	Diggs, Buf.	16	204	12.8	61	3
27t)	Shenault, Jac.	16	170	10.6	24	0
27t)	*Harris, Pit. (RB)	16	129	8.1	25t	2
27t)	Fant, Den. (TE)	16	121	7.6	12	1

WEEK 15 / THROUGH SUNDAY, DECEMBER 19, 2021

Rank	Player, Team	TD	Rush	Rec	Ret	X2	Pts
L)	Taylor, Ind. (RB)	19	17	2	0	0	114
2)	Ekeler, LA-C (RB)	17	10	7	0	1	104
3)	Conner, Ariz (RB)	16	14	2	0	0	96
1)	Mixon, Cin. (RB)	14	12	2	0	0	84
5)	Kupp, LA-R (WR)	12	0	12	0	1	74
5)	Samuel, S.F. (WR)	12	7	5	0	0	72
7t)	Elliott, Dal. (RB)	10	9	1	0	3	66
7t)	Evans, T.B. (WR)	11	0	11	0	0	66
9)	Henry, Ten. (RB)	10	10	0	0	1	62
lOt)	*Chase, Cin. (WR)	10	0	10	0	0	60
lOt)	Fournette, T.B. (RB)	10	8	2	0	0	60
lOt)	Jones, G.B. (RB)	10	4	6	0	0	60
lOt)	Patterson, Atl. (RB)	10	5	5	0	0	60
10t)	Thielen, Min. (WR)	10	0	10	0	0	60
15t)	Gordon, Den. (RB)	9	7	2	0	0	54
15t)	Harris, N.E. (RB)	9	9	0	0	0	54
15t)	*Harris, Pit. (RB)	9	6	3	0	0	54
15t)	Henry, N.E. (TE)	9	0	9	0	0	54
15t)	Hill, K.C. (WR)	9	0	9	0	0	54
20)	Andrews, Bal. (TE)	8	0	8	0	2	52
21t)	Adams, G.B. (WR)	8	0	8	0	0	48
21t)	Diggs, Buf. (WR)	8	0	8	0	0	48
21t)	Henderson, LA-R (RB)	8	5	3	0	0	48
21t)	Hopkins, Ariz (WR)	8	0	8	0	0	48
21t)	Hurts, Phi. (QB)	8	8	0	0	0	48
21t)	Jefferson, Min. (WR)	8	0	8	0	0	48
21t)	Kamara, N.O. (RB)	8	4	4	0	0	48
21t)	Kelce, K.C. (TE)	8	1	7	0	0	48
	Knox, Buf. (TE)	8	0	8	0	0	48
21t)	Metcalf, Sea. (WR)	8	0	8	0	0	48
	J. Robinson, Jac. (RB)	8	8	0	0	0	48

NFL ,	/ LEADING SCORERS, KICKERS					
Rank	Player, Team	PAT	FG	Pct	Long	Pts
1)	Folk, N.E.	31/35	34/37	.919	53	133
2)	Gay, LA-R	38/39	26/27	.963	55	116
3t)	Bass, Buf.	42/42	24/28	.857	57	114
3t)	Tucker, Bal.		29/31	. 935	66	114
5)	Zuerlein, Dal.		28/33		56	110
6)	*McPherson, Cin.	37/39	24/28	857	58	109
7t)	Joseph, Min.	27/31	27/32	.844	55	108
7t)	Prater, Ariz	42/43	22/27	.815	62	108
9t)	Boswell, Pit.	23/25	28/31	.903	56	107
9t)	Butker, K.C.	41/43	22/25	.880	56	107
9t)	Carlson, L.V.	23/26	28/31	.903	56	107
12)	Hopkins, WasLA-C	33/37	24/27	.889	50	105
13)	Crosby, G.B.	41/42	20/29	.690	54	101
	Elliott, Phi.		22/24		58	99
	Bullock, Ten.		22/26	.846	51	98
15t)	Succop, T.B.	47/50	17/21		48	
17)	Gano, NY-G	15/15	27/31		55	96
18)	McManus, Den.	28/29	21/25			91
19)	Koo, Atl.	25/25	21/23	.913	53	88
20)	Sanders, Mia.	29/30	18/24	.750	51	83
21)	Gonzalez, DetCar.	22/23	20/22			82
22)	Santos, Chi.	22/23	19/22	.864	47	79
23)	Badgley, TenInd.	36/37	13/16		45	75
24t)	Gould, S.F.	32/33	14/17	.824	52	74
24t)	McLaughlin, Cle.		15/20		57	74
26)	Slye, HouS.FWas.		17/19			65
27)	Myers, Sea.	29/32	11/16	.688	53	62
28)	*Ammendola, NY-J	14/15	13/19	.684	49	53
29)	Fairbairn, Hou.	10/13	14/17	.824	61	52
	Wright, Jac.		13/16			49
31)	Blankenship, Ind.	7/8	11/14	.786	48	40
32)	Seibert, Det.	5/5	10/12	.833	52	35
33)	*B. Johnson, ALL totals	7/11	9/9	1.000	52	34
34)	Maher, N.O.		8/9			
35)	*Patterson, N.EDet.		7/ 7			
36)	Vizcaino, LA-C	10/15	6/ 7	.857	46	28
37)	Rosas, N.ODet.	14/14	2/5	.400	44	20
38)	Santoso, ALL totals	6/8	4/5	.800	35	18
39)	Pineiro, NY-J	3/ 3	4/ 4	1.000	46	15
40)	Blewitt, Was.	2/ 2	2/5	.400	52	8
41t)	Hajrullahu, DalWas.	5/5	0/0			5
41t)	Lambo, JacPit.	5/7	0/3	.000		5
43)	Parkey, N.O.	3/5	0/0			3
44)	Wishnowsky, S.F.	1/ 2	0/1	.000		1
45t)	*Kessman, NY-J	0/2	0/0			0
45t)	Pinion, T.B.	0/0	0/ 1	.000		0
NET	/ TOUCUDACEC ON ETCEOFEC					

NFL / TOUCHBACKS ON KIC

NFL .		
Rank	Player, Team	TB
1)	Pinion, T.B.	67
2)	Joseph, Min.	64
3)	Zuerlein, Dal.	62
4)	Prater, Ariz	61
5)	Hopkins, WasLA-C	55
6)	McManus, Den.	53
7)	*McPherson, Cin.	51
8)	Butker, K.C.	50
9)	Gay, LA-R	48
10t)	Elliott, Phi.	46
10t)	Sanders, Mia.	46
12)	Bass, Buf.	43
13)	Sanchez, Ind.	41
14)	Tucker, Bal.	40
15t)	Bullock, Ten.	38
15t)	Carlson, L.V.	38
17)	Boswell, Pit.	37
10\		
T8)	Gonzalez, DetCar.	35
	Gonzalez, DetCar. Bailey, N.E.	35 32
19t)		
19t) 19t)	Bailey, N.E.	32
19t) 19t) 21)	Bailey, N.E. Crosby, G.B.	32 32
19t) 19t) 21) 22)	Bailey, N.E. Crosby, G.B. Slye, HouS.FWas.	32 32 31
19t) 19t) 21) 22) 23)	Bailey, N.E. Crosby, G.B. Slye, HouS.FWas. Santos, Chi.	32 32 31 28
19t) 19t) 21) 22) 23) 24t)	Bailey, N.E. Crosby, G.B. Slye, HouS.FWas. Santos, Chi. *Ammendola, NY-J	32 32 31 28 27
19t) 19t) 21) 22) 23) 24t) 24t)	Bailey, N.E. Crosby, G.B. Slye, HouS.FWas. Santos, Chi. *Ammendola, NY-J Gano, NY-G	32 32 31 28 27 26
19t) 19t) 21) 22) 23) 24t) 24t) 26)	Bailey, N.E. Crosby, G.B. Slye, HouS.FWas. Santos, Chi. *Ammendola, NY-J Gano, NY-G McLaughlin, Cle.	32 32 31 28 27 26 26
19t) 19t) 21) 22) 23) 24t) 24t) 26) 27)	Bailey, N.E. Crosby, G.B. Slye, HouS.FWas. Santos, Chi. *Ammendola, NY-J Gano, NY-G McLaughlin, Cle. Koo, Atl. Wishnowsky, S.F. Rosas, N.ODet.	32 32 31 28 27 26 26 23
19t) 19t) 21) 22) 23) 24t) 24t) 26) 27)	Bailey, N.E. Crosby, G.B. Slye, HouS.FWas. Santos, Chi. *Ammendola, NY-J Gano, NY-G McLaughlin, Cle. Koo, Atl. Wishnowsky, S.F.	32 32 31 28 27 26 26 23 19

NFL / MOST YARDS FROM SCRIMMAGE

NFL .	/ MOST YARDS FROM SCRIMMAGE									
			Total			shin	_		eivir	ıg
	Player, Team		Att+Rec	_	Yards			Yards		Avg
1)	Taylor, Ind. (RB)	1854	306	6.1	1518		5.6	336	36	9.3
2)	Kupp, LA-R (WR)	1484		13.0	-5		-5.0			13.2
3)	Samuel, S.F. (WR)	1357		13.6	269	39		1088		17.8
4)	Ekeler, LA-C (RB)	1347	235	5.7		173	4.6	558	62	9.0
5t)	Jefferson, Min. (WR)	1298	90	14.4	10	5	2.0	1288	85	15.2
5t)	Mixon, Cin. (RB)	1298	291	4.5	1094	262	4.2	204	29	7.0
7)	*Harris, Pit. (RB)	1296	311	4.2	891	249	3.6	405	62	6.5
8)	Hill, K.C. (WR)	1272	110	11.6	94	8	11.8	1178	102	11.5
9)	Fournette, T.B. (RB)	1266	249	5.1	812	180	4.5	454	69	6.6
10)	Adams, G.B. (WR)	1248	96	13.0	0	0		1248	96	13.0
11)	Cook, Min. (RB)	1197	226	5.3	978	198	4.9	219	28	7.8
12)	Elliott, Dal. (RB)	1127	245	4.6	862	201	4.3	265	44	6.0
13)	Godwin, T.B. (WR)	1124	102	11.0	21	4	5.3	1103	98	11.3
14)	*J. Williams, Den. (RB)	1103	208	5.3	815	170	4.8	288	38	7.6
15)	Henry, Ten. (RB)	1091	237	4.6	937	219	4.3	154	18	8.6
16)	Patterson, Atl. (RB)	1089	181	6.0	565	133	4.2	524	48	10.9
17)	D. Johnson, Pit. (WR)	1081	91	11.9	53	5	10.6	1028	86	12.0
18)	Kelce, K.C. (TE)	1070	84	12.7	4	1	4.0	1066	83	12.8
19)	Andrews, Bal. (TE)	1062	85	12.5	0	0		1062	85	12.5
20)	*Chase, Cin. (WR)	1059	68	15.6	21	7	3.0	1038	61	17.0
21)	Gibson, Was. (RB)	1057	249	4.2	836	216	3.9	221	33	6.7
22)	Chubb, Cle. (RB)	1038	182	5.7	926	167	5.5	112	15	7.5
23)	Conner, Ariz (RB)	1034	218	4.7	700	187	3.7	334	31	10.8
24)	Lockett, Sea. (WR)	1023	62	16.5	0	0		1023	62	16.5
25)	D.J. Moore, Car. (WR)	1021	85	12.0	35	7	5.0	986	78	12.6
26)	Lamb, Dal. (WR)	1018	78	13.1	78	8	9.8	940	70	13.4
27)	Kamara, N.O. (RB)	1016	222	4.6	668	184	3.6	348	38	9.2
28t)		1007	92	10.9	0	0		1007	92	10.9
28t)	Diggs, Buf. (WR)	1007	82	12.3	0	0		1007	82	12.3
30)	Jones, G.B. (RB)	997	193	5.2	657	151	4.4	340	42	8.1

NFL / LEADERS IN FIRST DOWNS Rank Player, Team

ИЕП	A TENDERS IN LIKSI DOMNS			
Rank	Player, Team	Rush	Rec	Tot
1)	Taylor, Ind. (RB)	93	10	103
2)	Fournette, T.B. (RB)	45	30	75
3t)	Ekeler, LA-C (RB)	46	27	73
3t)	Hill, K.C. (WR)	4	69	73
5)	Kupp, LA-R (WR)	0	70	70
6)	*Harris, Pit. (RB)	50	19	69
7)	Adams, G.B. (WR)	0	66	66
8t)	Conner, Ariz (RB)	48	16	64
8t)	Gibson, Was. (RB)	55	9	64
10t)	Andrews, Bal. (TE)	0	62	62
10t)	Jefferson, Min. (WR)	1	61	62
10t)	Mixon, Cin. (RB)	53	9	62
13t)	Cook, Min. (RB)	52	9	61
13t)	Elliott, Dal. (RB)	47	14	61
15t)	Godwin, T.B. (WR)	4	55	59
			10	F 0
15t)	*J. Williams, Den. (RB)	47	12	59
	*J. Williams, Den. (RB) Allen, LA-C (WR)	47 0		
17t)			58	58
17t) 17t)	Allen, LA-C (WR)	0 1	58	58 58
17t) 17t) 19)	Allen, LA-C (WR) Kelce, K.C. (TE)	0 1 15	58 57	58 58 57
17t) 17t) 19) 20)	Allen, LA-C (WR) Kelce, K.C. (TE) Samuel, S.F. (WR)	0 1 15	58 57 42 7	58 58 57 56
17t) 17t) 19) 20) 21)	Allen, LA-C (WR) Kelce, K.C. (TE) Samuel, S.F. (WR) Henry, Ten. (RB)	0 1 15 49	58 57 42 7 52	58 58 57 56 55
17t) 17t) 19) 20) 21) 22t)	Allen, LA-C (WR) Kelce, K.C. (TE) Samuel, S.F. (WR) Henry, Ten. (RB) D.J. Moore, Car. (WR)	0 1 15 49 3	58 57 42 7 52 52	58 57 56 55 52
17t) 17t) 19) 20) 21) 22t) 22t)	Allen, LA-C (WR) Kelce, K.C. (TE) Samuel, S.F. (WR) Henry, Ten. (RB) D.J. Moore, Car. (WR) Diggs, Buf. (WR)	0 1 15 49 3 0	58 57 42 7 52 52 13	58 58 57 56 55 52 52
17t) 17t) 19) 20) 21) 22t) 22t) 24t)	Allen, LA-C (WR) Kelce, K.C. (TE) Samuel, S.F. (WR) Henry, Ten. (RB) D.J. Moore, Car. (WR) Diggs, Buf. (WR) Dillon, G.B. (RB)	0 1 15 49 3 0 39 45	58 57 42 7 52 52 13	58 57 56 55 52 52 51
17t) 17t) 19) 20) 21) 22t) 22t) 24t) 24t)	Allen, LA-C (WR) Kelce, K.C. (TE) Samuel, S.F. (WR) Henry, Ten. (RB) D.J. Moore, Car. (WR) Diggs, Buf. (WR) Dillon, G.B. (RB) Chubb, Cle. (RB)	0 1 15 49 3 0 39 45	58 57 42 7 52 52 13 6 49	58 57 56 55 52 52 51
17t) 17t) 19) 20) 21) 22t) 22t) 24t) 24t) 24t)	Allen, LA-C (WR) Kelce, K.C. (TE) Samuel, S.F. (WR) Henry, Ten. (RB) D.J. Moore, Car. (WR) Diggs, Buf. (WR) Dillon, G.B. (RB) Chubb, Cle. (RB) D. Johnson, Pit. (WR)	0 1 15 49 3 0 39 45 2	58 57 42 7 52 52 13 6 49 20	58 57 56 55 52 52 51 51
17t) 17t) 19) 20) 21) 22t) 22t) 24t) 24t) 24t) 24t)	Allen, LA-C (WR) Kelce, K.C. (TE) Samuel, S.F. (WR) Henry, Ten. (RB) D.J. Moore, Car. (WR) Diggs, Buf. (WR) Dillon, G.B. (RB) Chubb, Cle. (RB) D. Johnson, Pit. (WR) Jones, G.B. (RB)	0 1 15 49 3 0 39 45 2 31	58 57 42 7 52 52 13 6 49 20 47	58 57 56 55 52 52 51 51 51
17t) 17t) 19) 20) 21) 22t) 22t) 24t) 24t) 24t) 24t) 24t)	Allen, LA-C (WR) Kelce, K.C. (TE) Samuel, S.F. (WR) Henry, Ten. (RB) D.J. Moore, Car. (WR) Diggs, Buf. (WR) Dillon, G.B. (RB) Chubb, Cle. (RB) D. Johnson, Pit. (WR) Jones, G.B. (RB) Lamb, Dal. (WR)	0 1 15 49 3 0 39 45 2 31 4	58 57 42 7 52 52 13 6 49 20 47	58 57 56 55 52 52 51 51 51 51
17t) 17t) 20) 21) 22t) 22t) 24t) 24t) 24t) 24t) 24t) 29t)	Allen, LA-C (WR) Kelce, K.C. (TE) Samuel, S.F. (WR) Henry, Ten. (RB) D.J. Moore, Car. (WR) Diggs, Buf. (WR) Dillon, G.B. (RB) Chubb, Cle. (RB) D. Johnson, Pit. (WR) Jones, G.B. (RB) Lamb, Dal. (WR) *Waddle, Mia. (WR)	0 1 15 49 3 0 39 45 2 31 4 1 1	58 57 42 7 52 52 13 6 49 20 47 50	58 57 56 55 52 51 51 51 51 50
17t) 17t) 20) 21) 22t) 22t) 24t) 24t) 24t) 24t) 29t)	Allen, LA-C (WR) Kelce, K.C. (TE) Samuel, S.F. (WR) Henry, Ten. (RB) D.J. Moore, Car. (WR) Diggs, Buf. (WR) Dillon, G.B. (RB) Chubb, Cle. (RB) D. Johnson, Pit. (WR) Jones, G.B. (RB) Lamb, Dal. (WR) *Waddle, Mia. (WR) Gordon, Den. (RB)	0 1 15 49 3 0 39 45 2 31 4 1 43 50	58 57 42 7 52 52 13 6 49 20 47 50 7	58 57 56 55 52 51 51 51 51 50 50
17t) 17t) 20) 21) 22t) 22t) 24t) 24t) 24t) 24t) 29t) 29t)	Allen, LA-C (WR) Kelce, K.C. (TE) Samuel, S.F. (WR) Henry, Ten. (RB) D.J. Moore, Car. (WR) Diggs, Buf. (WR) Dillon, G.B. (RB) Chubb, Cle. (RB) D. Johnson, Pit. (WR) Jones, G.B. (RB) Lamb, Dal. (WR) *Waddle, Mia. (WR) Gordon, Den. (RB) Hurts, Phi. (QB)	0 1 15 49 3 0 39 45 2 31 4 1 43 50 25	58 57 42 52 52 13 6 49 20 47 50 7	58 57 56 55 52 51 51 51 50 50

NFL / LEADING PUNTERS

NFL	/ LEADING PUNTERS												
											Ret		Net
	Player, Team		Yards										Avg
1)	Cole, L.V.	52			51.1	6	0	3	5				42.7
2)	Lee, Ariz	45	2226		49.5	5	0	5	2				42.1
3)	Fox, Det.	58	2860		49.3	7	0	10	1				42.3
4)	Way, Was.	43			49.0	3	0	4	5				43.5
5)	Gillikin, N.O.	69	3325	63	48.2	3	0	10	5	39	370	23	42.0
6)	Anger, Dal.	56	2690	63	48.0	4	0	5	5	21	154	21	43.9
7)	Dickson, Sea.	70	3327	68	47.5	8	0	12	6	29	206	34	42.3
8)	Morstead, NY-J-Atl.	37	1756	64	47.5	1	0	3	2	16	163	15	42.5
9)	Bojorquez, G.B.	45	2134	82	47.4	3	0	6	8	18	242	16	40.7
10)	Bailey, N.E.	42	1980	71	47.1	5	3	6	7	12	101	20	39.5
11)	Cooke, Jac.	63	2967	68	47.1	1	1	8	8	20	161	28	43.5
12)	Huber, Cin.	56	2635	61	47.1	5	0	7	8	22	183	21	42.0
13)	Berry, Min.	54	2535	63	46.9	2	1	6	7	27	179	19	42.1
14)	Johnston, Hou.	75	3514	69	46.9	3	0	9	7	37	299	32	42.1
15)	Martin, Den.	56	2578	68	46.0	3	0	7	6	20	138	22	42.5
16)	O'Donnell, Chi.	50	2299	63	46.0	3	0	5	2	28	327	16	38.2
17)	Wishnowsky, S.F.	49	2252	67	46.0	5	0	9	5	16	93	18	42.0
18)	Siposs, Phi.	44	2010	68	45.7	2	0	7	5	21	198	14	40.3
19)	Long, LA-C	40	1814	69	45.4	2	1	4	5	24	287	9	36.3
20)	Dixon, NY-G	56	2527	63	45.1	5	0	14	6	19	163	19	40.4
21)	Sanchez, Ind.	49	2211	79	45.1	1	0	7	5	24	155	21	41.6
22)	Koch, Bal.	58	2609	60	45.0	4	0	7	9	26	165	20	40.8
23)	Palardy, Mia.	64	2878	65	45.0	5	0	8	4	22	187	25	40.5
24)	Haack, Buf.	45	1993	63	44.3	6	1	6	7	15	91	16	38.7
25)	Gillan, Cle.	42	1842	65	43.9	1	0	3	7	19	162	15	39.5
26)	*Harvin, Pit.	62	2684	64	43.3	3	0	5	14	26	261	22	38.1
27)	Hekker, LA-R	40	1724	58	43.1	1	0	7	8	6	32	17	41.8
28)	Pinion, T.B.	53	2245	65	42.4	2	0	8	7	21	162	23	38.5

NFL / LEADING PUNTERS, NET AVERAGE

									101	AVEIG	NFD / DEADING FUNITAS, NEI	141.11
et In Net	Ret	0pp										
ds 20 Avg	Yds	Ret	OB	Dwn	Blk	TB	Avg	Lg	Yards	No	Rank Player, Team	Rank
54 21 43.9	154	21	5	5	0	4	48.0	63	2690	56	1) Anger, Dal.	1)
61 28 43.5	161	20	8	8	1	1	47.1	68	2967	63	2) Cooke, Jac.	2)
78 16 43.5	178	21	5	4	0	3	49.0	66	2108	43	3) Way, Was.	3)
17 22 42.7	317	25	5	3	0	6	51.1	71	2655	52	4) Cole, L.V.	4)
63 15 42.5	163	16	2	3	0	1	47.5	64	1756	37	5) Morstead, NY-J-Atl.	5)
38 22 42.5	138	20	6	7	0	3	46.0	68	2578	56	6) Martin, Den.	6)
06 34 42.3	206	29	6	12	0	8	47.5	68	3327	70	7) Dickson, Sea.	7)
67 16 42.3	267	31	1	10	0	7	49.3	70	2860	58	8) Fox, Det.	8)
30 11 42.1	230	26	2	5	0	5	49.5	62	2226	45	9) Lee, Ariz	9)
79 19 42.1	179	27	7	6	1	2	46.9	63	2535	54	10) Berry, Min.	10)
99 32 42.1	299	37	7	9	0	3	46.9	69	3514	75	11) Johnston, Hou.	11)
93 18 42.0	93	16	5	9	0	5	46.0	67	2252	49	12) Wishnowsky, S.F.	12)
83 21 42.0	183	22	8	7	0	5	47.1	61	2635	56	13) Huber, Cin.	13)
70 23 42.0	370	39	5	10	0	3	48.2	63	3325	69	14) Gillikin, N.O.	14)
32 17 41.8	32	6	8	7	0	1	43.1	58	1724	40	15) Hekker, LA-R	15)
55 21 41.6	155	24	5	7	0	1	45.1	79	2211	49	16) Sanchez, Ind.	16)
65 20 40.8	165	26	9	7	0	4	45.0	60	2609	58	17) Koch, Bal.	17)
42 16 40.7	242	18	8	6	0	3	47.4	82	2134	45	18) Bojorquez, G.B.	18)
87 25 40.5	187	22	4	8	0	5	45.0	65	2878	64	19) Palardy, Mia.	19)
63 19 40.4	163	19	6	14	0	5	45.1	63	2527	56	20) Dixon, NY-G	20)
98 14 40.3	198	21	5	7	0	2	45.7	68	2010	44	21) Siposs, Phi.	21)
01 20 39.5	101	12	7	6	3	5	47.1	71	1980	42	22) Bailey, N.E.	22)
62 15 39.5	162	19	7	3	0	1	43.9	65	1842	42	23) Gillan, Cle.	23)
91 16 38.7	91	15	7	6	1	6	44.3	63	1993	45	24) Haack, Buf.	24)
62 23 38.5	162	21	7	8	0	2	42.4	65	2245	53	25) Pinion, T.B.	25)
27 16 38.2	327	28	2	5	0	3	46.0	63	2299	50	26) O'Donnell, Chi.	26)
61 22 38.1	261	26	14	5	0	3	43.3	64	2684	62	27) *Harvin, Pit.	27)
87 9 36.3	287	24	5	4	1	2	45.4	69	1814	40	28) Long, LA-C	28)
2 13 1121111 132		37 16 22 39 6 24 26 18 22 19 21 12 19 15 21 28 26	7 5 8 5 8 5 9 8 4 6 5 7 7 7 2 2 1 4	9 7 10 7 7 6 8 14 7 6 3 6 8 5 5	0 0 0 0 0 0 0 0 0 0 0 0 0 0 0 0 0 0 0	3 5 5 3 1 1 4 3 3 5 5 2 5 1 6 2 2 3 3 3	46.9 47.1 48.2 43.1 45.1 45.0 47.4 45.0 45.1 45.7 47.1 43.9 44.3 42.4 46.0 43.3	69 67 61 63 58 79 60 82 65 63 65 63 65 63 65 63	3514 2252 2635 3325 1724 2211 2609 2134 2878 2527 2010 1980 1842 1993 2245 2299 2684	75 49 56 69 40 49 58 45 64 42 42 45 53 50 62	11) Johnston, Hou. 12) Wishnowsky, S.F. 13) Huber, Cin. 14) Gillikin, N.O. 15) Hekker, LA-R 16) Sanchez, Ind. 17) Koch, Bal. 18) Bojorquez, G.B. 19) Palardy, Mia. 20) Dixon, NY-G 21) Siposs, Phi. 22) Bailey, N.E. 23) Gillan, Cle. 24) Haack, Buf. 25) Pinion, T.B. 26) O'Donnell, Chi. 27) *Harvin, Pit.	11) 12) 13) 14) 15) 16) 17) 18) 19) 20) 21) 22) 23) 24) 25) 26) 27)

NFL	/ PUNT RETURN LEADERS						
Rank	Player, Team	Ret	FC	Yards	Avg	Long	TD
1)	Duvernay, Bal.	25	17	360	14.4	42	0
2)	Grant, MiaChi.	23	2	303	13.2	97t	1
3)	Olszewski, N.E.	24	6	289	12.0	27	0
4)	Raymond, Det.	20	14	217	10.9	48	0
5)	Rogers, Ten.	23	18	242	10.5	55	0
6)	McCloud, Pit.	30	10	274	9.1	19	0
7)	Erickson, Car.	21	25	182	8.7	22	0
8)	Renfrow, L.V.	20	17	170	8.5	21	0
9)	D. Spencer, Den.	24	11	202	8.4	25	0
10)	Westbrook, Min.	22	15	183	8.3	45	0
11)	*Moore, Ariz	21	10	171	8.1	27	0
12)	*Darden, T.B.	18	4	138	7.7	43	0
13)	*Am. Rodgers, G.B.	18	8	134	7.4	17	0
14)	Hines, Ind.	22	14	163	7.4	16	0
15)	*A. Williams, Atl.	18	11	128	7.1	23	0
16)	*Felton, Cle.	32	2	227	7.1	24	0
17)	Phillips, Cin.	25	12	177	7.1	17	0
18)	Aiyuk, S.F.	25	10	174	7.0	27	0
19)	Reagor, Phi.	23	10	148	6.4	22	0

NFL / KICKOFF RETURN LEADERS

Rank	Player, Team	Ret	Yards	Avg	Long	TD	
1)	Berrios, NY-J	23	659	28.7	79	0	
2)	Pringle, K.C.	21	525	25.0	39	0	
3)	Carter, Was.	30	747	24.9	101t	1	
4)	Roberts, HouLA-C	33	815	24.7	75	0	
5)	*Herbert, Chi.	18	443	24.6	50	0	
6)	Duvernay, Bal.	22	541	24.6	47	0	
7)	McKenzie, Buf.	24	584	24.3	75	0	
8)	Grant, MiaChi.	22	533	24.2	34	0	
9)	Igwebuike, Det.	24	573	23.9	41	0	
10)	Agnew, Jac.	22	525	23.9	102t	1	
11)	Harris, N.O.	25	591	23.6	39	0	
12)	Dallas, Sea.	28	637	22.8	38	0	
13)	McCloud, Pit.	29	649	22.4	40	0	
14)	*A. Williams, Atl.	19	403	21.2	38	0	
15)	Abdullah, MinCar.	21	436	20.8	45	0	

WEEK	15 / THROUGH SUNDAY, DECEM	BER 19	, 202	21		
	/ LEADERS IN INTERCEPTIONS		_			
	Player, Team	Int Y				
Τ)	Diggs, Dal.	10 7	142	14.2	59t	2
2) 3)	J. Jackson, N.E. Oruwariye, Det.	6	92 72	13.1	88t 50	1 0
	Poyer, Buf.	5	7 3 8 7	17.4	26	0
	Simmons, Den.	5	76	15 2	35	0
	Byard, Ten.	5			24t	
4t)		 5			41t	
8t)	-	4			32	
	*Surtain II, Den.	4	70	17.5	70t	1
8t)		4	49	12.3	29t	1
8t)		4	43	10.8	29	0
8t)	Phillips, N.E.	4		9.8		1
	L. Wilson, Cin.	4			18	
8t)	Howard, Mia.	4	17	4.3	16	0
NET.	/ LEADERS IN SACKS					
	Player, Team	Sacks				
	T. Watt, Pit. (LB)	17.5				
	Bosa, S.F. (DE)	15.0				
2t)	Garrett, Cle. (DE)	15.0				
4)	Garrett, Cle. (DE) Quinn, Chi. (LB)	14.0				
	Hendrickson, Cin. (DE)	13.0				
6)		12.5				
	*Parsons, Dal. (LB)	12.0				
	Golden, Ariz (LB)	11.0				
	Landry, Ten. (LB)	11.0				
	Reddick, Car. (LB)	11.0 10.0				
	Donald, LA-R (DE) Bosa, LA-C (DE)	9.5				
	C. Jones, Ariz (LB)	9.5				
	Barrett, T.B. (LB)	9.0				
	Burns, Car. (DE)	9.0				
		9.0				
17)	*Phillips, Mia. (LB)	8.5				
18t)	Floyd, LA-R (LB)	8.0				
	Greenard, Hou. (DE)	8.0				
	*Ojulari, NY-G (LB)	8.0				
	J. Allen, Was. (DT)	7.5				
	Hargrave, Phi. (DT)	7.5				
	C. Harris, Det. (LB) Hubbard, Cin. (DE)	7.5 7.5				
	Simmons, Ten. (DE)	7.5 7.5				
	Autry, Ten. (DE)	7.0				
	Heyward, Pit. (DE)	7.0				
26t)	Jones, K.C. (DE)	7.0				
	Ogbah, Mia. (DE)	7.0				
26t)	Ogunjobi, Cin. (DT)	7.0				
26t)	P. Smith, G.B. (LB)	7.0				
	Buckner, Ind. (DT)	6.5				
	_	6.5 6.5				
	-	6.0				
	Franklin-Myers, NY-J (DE)					
	Gregory, Dal. (DE)	6.0				
	Hunter, Min. (DE)	6.0				
	Jordan, N.O. (DE)	6.0				
	K. Mack, Chi. (LB)	6.0				
	Suh, T.B. (DE)	6.0				
	Taylor, Sea. (DE)	6.0				
	Quinn. Williams, NY-J (DT)					
	Wormley, Pit. (DE)					
	J. Allen, Jac. (LB) B. Hill, Cin. (DE)	5.5 5.5				
1 E + \	D Jones Den (DE)	5.5				
45t.)	L. Williams, NY-G (DE) Clowney, Cle. (DE) Crosby, L. V. (DE)	5.5				
49t)	Clowney, Cle. (DE)	5.0				
49t)	Crosby, L.V. (DE)	5.0				
	Griffen, Min. (DE)	5.0				
49t)	Kendricks, Min. (LB)	5.0				
	Key, S.F. (DE)	5.0				
	Muhammad, Ind. (DE)	5.0				
	*Oweh, Bal. (LB)	5.0				
	Reed, Den. (LB)	5.0				
	Smoot, Jac. (DE) Sweat, Phi. (DE)	5.0 5.0				
49t)	Turay, Ind. (DE)	5.0				
49t)	Watts, Min. (DT)	5.0				

49t) Reed, Dell. (LB) 49t) Smoot, Jac. (DE) 49t) Sweat, Phi. (DE) 49t) Turay, Ind. (DE) 49t) Watts, Min. (DT)

NFL / FUMBLE RECOVERIES

Rank	Player, Team	TotRec	OffRec	DefRec
1)	K. Murray, Ariz	11	11	0
2t)	Heinicke, Was.	5	5	0
2t)	Prescott, Dal.	5	5	0
4t)	Carr, L.V.	4	4	0
4t)	*Felton, Cle.	4	4	0
4t)	Roethlisberger, Pit.	4	4	0
7t)	Cousins, Min.	3	3	0
7t)	Dulin, Ind.	3	1	2
7t)	*Fields, Chi.	3	3	0
7t)	Firkser, Ten.	3	2	1
7t)	Garoppolo, S.F.	3	3	0
7t)	Goff, Det.	3	3	0
7t)	*Herbert, Chi.	3	3	0
7t)	*Holland, Mia.	3	3	0
7t)	Hurts, Phi.	3	3	0
-	Leonard, Ind.	3	1	2
7t)	Luvu, Car.	3	0	3
7t)	± ·	3	3	0
7t)	*Mills, Hou.	3	3	0
7t)	Patterson, Atl.	3	3	0
7t)	Ryan, Atl.	3	3	0
7t)	Simpson, L.V.	3	3	0
7t)	Warner, S.F.	3	0	3
	T. Watt, Pit.	3	0	3
7t)	Wilson, Sea.	3	3	0

WEEK 15 / THROUGH SUNDAY, DECEMBER 19, 2021									
NFL	OFFENSIVE FUMBLE RECOVER	IES							
	Player, Team		Yards	Avq	Long	TD			
1)		11	0		0	0			
2t)	Heinicke, Was.	5	0	0.0	0	0			
2t)	Prescott, Dal.	5	0	0.0	0	0			
4t)	Carr, L.V.	4	0	0.0	0	0			
	*Felton, Cle.	4	0	0.0	0	0			
	Roethlisberger, Pit.	4	0	0.0	0	0			
	*Holland, Mia.	3	3	1.0	3	0			
7t)	Cousins, Min.	3	0	0.0	0	0			
7t)	*Fields, Chi.	3	0	0.0	0	0			
7t)	Garoppolo, S.F.	3	0	0.0	0	0			
7t)	Goff, Det.	3	0	0.0	0	0			
7t)	*Herbert, Chi.	3	0	0.0	0	0			
7t)	Hurts, Phi.	3	0		0	0			
7t)	McCoy, Ariz	3	0	0.0	0	0			
7t)	*Mills, Hou.	3	0	0.0	0	0			
7t)	Patterson, Atl.	3	0	0.0	0	0			
7t)	Ryan, Atl.	3	0	0.0	0	0			
7t)	Simpson, L.V.	3	0	0.0	0	0			
7t)	Wilson, Sea.	3	0	0.0	0	0			
NFI.	/ DEFENSIVE FUMBLE RECOVER	TES							
	Player, Team		Yards	Ava	Long	TП			
	Luvu, Car.	3		11.7		0			
1t)		3		0.0	0	0			
•	T. Watt, Pit.	3		0.0	0	0			
4t)		2		58.0	83t	2			
	Howard, Mia.	2			49t	1			
4t)	Hubbard, Cin.	2	43	21.5	43	0			
4t)	Davis, LA-C	2	34	17.0	20	0			
4t)	Leonard, Ind.	2	29	14.5	21	0			
4t)	Houston-Carson, Chi.	2	25	12.5	25t	1			
4t)	Hyde, Buf.	2		8.0		0			
4t)	Mathieu, K.C.	2	14	7.0	14	0			
4t)	Al-Shaair, S.F.	2	12	6.0	12	0			
4t)	Allen, Ariz	2	10	5.0	10	0			
4t)	Lewis, Dal.	2	10	5.0	10	0			
4t)	Barrett, T.B.	2	4	2.0	3	0			
4t)	Br. Jones, Mia.	2	3	1.5	3	0			
4t)	Perryman, L.V.	2	2	1.0	1	0			
4t)	Philon, L.V.	2	2	1.0	2	0			
4t)	Barnes, G.B.	2	1	0.5	1	0			
4t)	*Michael Carter, NY-J	2	0	0.0	0	0			
4t)	Dulin, Ind.	2	0	0.0	0t	1			
4t)	Golden, Ariz	2	0	0.0	0	0			
4t)	Hicks, Ariz	2	0	0.0	0	0			
4t)	Hyder, Sea.	2	0	0.0	0	0			
4t)	D. Johnson, S.F.	2	0	0.0	0	0			
4t)	Jones, LA-C	2	0	0.0	0	0			
4t)	Milano, Buf.	2	0	0.0	0	0			
4t)	Niemann, K.C.	2	0	0.0	0	0			
4t)	*Oweh, Bal.	2	0	0.0	0	0			
4t)	*Paye, Ind.	2	0	0.0	0	0			
4t)	Pratt, Cin.	2	0	0.0	0	0			
4t)	Rankins, NY-J	2	0	0.0	0	0			
4t)	Sherfield, S.F.	2	0	0.0	0	0			
4t)	Sieler, Mia.	2	0	0.0	0	0			
4t)	Winfield, T.B.	2 2	0	0.0	0	0			
4t)	Kirksey, Hou.	2	- 1	-0.5	0	0			

```
AFC / SINGLE-GAME HIGHS / PLAYERS
Most Points-- 30, Taylor, Ind. at Buff., 11/21, (5 td, 0 fg, 0 xp, 0 2pt)

Passing Yards-- 442, L. Jackson, Balt. vs. Ind., 10/11 (OT), (37-43, 442, 4 td, 0 int)
Passing Yards-- 416, Burrow, Cin. at Balt., 10/24, (23-38, 416, 3 td, 1 int)
Longest Pass-- 82, Burrow, Cin. at Balt., 10/24, (to Chase, Ja'Marr, td)
Passing Touchdowns-- 5, Mahomes, K.C. at Phil., 10/3, (24-30, 278, 5 td, 1 int)
Passing Touchdowns-- 5, Mahomes, K.C. at L.V., 11/14, (35-50, 406, 5 td, 0 int)
Rushing Yards-- 185, Taylor, Ind. at Buff., 11/21, (32-185, 4 td)
Rushing Attempts-- 35, Henry, Tenn. at Sea., 9/19 (OT), (35-182, 3 td)
Rushing Attempts-- 32, Taylor, Ind. at Buff., 11/21, (32-185, 4 td)
Rushing Attempts-- 32, Taylor, Ind. at Hou., 12/5, (32-143, 2 td)
Longest Rush-- 83, Taylor, Ind. vs. Hou., 10/17
Receptions-- 14, Harris, Pitt. vs. Cin., 9/26, (14-102, 0 td)
Receiving Yards-- 201, Chase, Cin. at Balt., 10/24, (8-201, 1 td)
Kickoff Return Yards-- 143, McKenzie, Buff. vs. Pitt., 9/12, (4-143, 0 td)
Kickoff Returns-- 7, McKenzie, Buff. vs. Ind., 11/21, (7-138, 0 td)
Longest Kickoff Return- 102, Agnew, Jax vs. Denv., 9/19, td

Punt Return Yards- 103, Felton, Clev. vs. Chi., 9/26, (7-103, 0 fc, 0 td)

Punt Returns- 7, Felton, Clev. vs. Chi., 9/26, (7-103, 0 fc, 0 td)
Longest Punt Return-- 55, Rogers, Tenn. at Pitt., 12/19
Interceptions-- 2, (10 times in Non-Overtime Games)
Longest Interception Return-- 99, D. Ward, Clev. at Cin., 11/7, td
Sacks-- 4.5, Garrett, Clev. vs. Chi., 9/26
Scrimmage Yards-- 237, Henry, Tenn. at Sea., 9/19 (OT), (Rush 35-182, Rec 6-55)
Scrimmage Yards-- 204, Taylor, Ind. at Buff., 11/21, (Rush 32-185, Rec 3-19)
Longest Punt -- 79, Sanchez, Ind. at S.F., 10/24
Punts-- 10, Martin, Denv. vs. Balt., 10/3, (10-491, 49.1)
Field Goals Made-- 5, Carlson, L.V. at Dal., 11/25 (OT), (5-5, 56 lg)
Field Goals Made-- 5, Folk, N.E. vs. Tenn., 11/28, (5-6, 52 lg)
Longest Field Goal-- 66, Tucker, Balt. at Det., 9/26
NFC / SINGLE-GAME HIGHS / PLAYERS
Most Points-- 24, Jones, G.B. vs. Det., 9/20, (4 td, 0 fg, 0 xp, 0 2pt)
Most Points-- 24, Fournette, T.B. at Ind., 11/28, (4 td, 0 fg, 0 xp, 0 2pt)
Passing Yards-- 445, Prescott, Dal. at N.E., 10/17 (OT), (36-51, 445, 3 td, 1 int)
Passing Yards-- 432, Brady, T.B. at LA-R, 9/26, (41-55, 432, 1 td, 0 int) Longest Pass-- 91, Hurts, Phil. vs. S.F., 9/19, (to Watkins, Quez)
Passing Touchdowns-- 5, (3 times in Non-Overtime Games)
Rushing Yards-- 205, Cook, Minn. vs. Pitt., 12/9, (27-205, 2 td)
Rushing Attempts-- 33, Swift, Det. at Pitt., 11/14 (OT), (33-130, 0 td)
Rushing Attempts-- 29, Gibson, Wash. vs. Sea., 11/29, (29-111, 0 td)
Longest Rush-- 73, Homer, Sea. vs. S.F., 12/5, td
Receptions-- 15, Godwin, T.B. at Atl., 12/5, (15-143, 0 td)
Receiving Yards-- 206, Adams, G.B. at Cin., 10/10 (OT), (11-206, 1 \text{ td})
Receiving Yards-- 189, Samuel, S.F. at Det., 9/12, (9-189, 1 td)

Receiving Yards-- 189, Toney, NY-G at Dal., 10/10, (10-189, 0 td)

Kickoff Return Yards-- 171, Nwangwu, Minn. at S.F., 11/28, (4-171, 1 td)
```

Kickoff Returns-- 6, Grant, Chi. vs. S.F., 10/31, (6-156, 0 td)
Kickoff Returns-- 6, Grant, Chi. at Pitt., 11/8, (6-135, 0 td) Longest Kickoff Return-- 101, Carter, Wash. at Atl., 10/3, td

Punt Returns-- 7, Darden, T.B. vs. N.O., 12/19, (7-41, 1 fc, 0 td)
Longest Punt Return-- 97, Grant, Chi. at G.B., 12/12, td

Longest Interception Return-- 77, Baker, Ariz. at Chi., 12/5 Sacks-- 5.0, C. Jones, Ariz. at Tenn., 9/12

Punts-- 10, Fox, Det. at Pitt., 11/14 (OT), (10-464, 46.4) **Punts**-- 9, Gillikin, N.O. at T.B., 12/19, (9-412, 45.8)

Field Goals Made-- 5, Gano, NY-G at Wash., 9/16, (5-5, 55 lg)
Longest Field Goal-- 62, Prater, Ariz. vs. Minn., 9/19

Interceptions -- 2, (8 times in Non-Overtime Games)

Longest Punt -- 82, Bojorquez, G.B. at Chi., 10/17

Punt Return Yards-- 131, Grant, Chi. at G.B., 12/12, (3-131, 0 fc, 1 td)

Scrimmage Yards-- 222, Cook, Minn. vs. Pitt., 12/9, (Rush 27-205, Rec 1-17)

NFL / SINGLE-GAME HIGHS / PLAYERS

```
Most Points-- 30, Taylor, Ind. at Buff., 11/21, (5 td, 0 fg, 0 xp, 0 2pt)
Passing Yards-- 445, Prescott, Dal. at N.E., 10/17 (OT), (36-51, 445, 3 \text{ td}, 1 \text{ int})
Passing Yards-- 432, Brady, T.B. at LA-R, 9/26, (41-55, 432, 1 td, 0 int)
Longest Pass-- 91, Hurts, Phil. vs. S.F., 9/19, (to Watkins, Quez)
Passing Touchdowns-- 5, (5 times in Non-Overtime Games)
Rushing Yards-- 205, Cook, Minn. vs. Pitt., 12/9, (27-205, 2 td)
Rushing Attempts-- 35, Henry, Tenn. at Sea., 9/19 (OT), (35-182, 3 td)
Rushing Attempts-- 32, Taylor, Ind. at Buff., 11/21, (32-185, 4 td)
Rushing Attempts-- 32, Taylor, Ind. at Hou., 12/5, (32-143, 2 td)
Longest Rush-- 83, Taylor, Ind. vs. Hou., 10/17
Receptions -- 15, Godwin, T.B. at Atl., 12/5, (15-143, 0 td)
Receiving Yards-- 206, Adams, G.B. at Cin., 10/10 (OT), (11-206, 1 td)
Receiving Yards-- 201, Chase, Cin. at Balt., 10/24, (8-201, 1 td)
Kickoff Return Yards-- 171, Nwangwu, Minn. at S.F., 11/28, (4-171, 1 td)
Kickoff Returns-- 7, McKenzie, Buff. vs. Ind., 11/21, (7-138, 0 td)
Longest Kickoff Return- 102, Agnew, Jax vs. Denv., 9/19, td

Punt Return Yards-- 131, Grant, Chi. at G.B., 12/12, (3-131, 0 fc, 1 td)

Punt Returns-- 7, Felton, Clev. vs. Chi., 9/26, (7-103, 0 fc, 0 td)
Punt Returns-- 7, Darden, T.B. vs. N.O., 12/19, (7-41, 1 fc, 0 td)
Longest Punt Return-- 97, Grant, Chi. at G.B., 12/12, td
Interceptions-- 2, (18 times in Non-Overtime Games)
Longest Interception Return -- 99, D. Ward, Clev. at Cin., 11/7, td
Sacks-- 5.0, C. Jones, Ariz. at Tenn., 9/12
Scrimmage Yards-- 237, Henry, Tenn. at Sea., 9/19 (OT), (Rush 35-182, Rec 6-55)
Scrimmage Yards-- 222, Cook, Minn. vs. Pitt., 12/9, (Rush 27-205, Rec 1-17)
Longest Punt -- 82, Bojorquez, G.B. at Chi., 10/17
Punts-- 10, Fox, Det. at Pitt., 11/14 (OT), (10-464,
Punts-- 10, Martin, Denv. vs. Balt., 10/3, (10-491, 49.1)
Field Goals Made-- 5, Carlson, L.V. at Dal., 11/25 (OT), (5-5, 56 lg)
Field Goals Made-- 5, Gano, NY-G at Wash., 9/16, (5-5, 55 lg)
Field Goals Made-- 5, Folk, N.E. vs. Tenn., 11/28, (5-6, 52 lg)
Longest Field Goal-- 66, Tucker, Balt. at Det., 9/26
```

300-Yard Passing Games

```
445, Prescott, DAL at NE 10/17 (ot) (36-51, 3 TD)
442, L. Jackson, BAL vs. IND 10/11 (ot) (37-43, 4 TD)
435, Carr, LV vs. BAL 09/13 (ot) (34-56, 2 TD)
432, Brady, TB at LAR 09/26 (41-55, 1 TD)
416, Burrow, CIN at BAL 10/24 (23-38, 3 TD)
411, Brady, TB vs. MIA 10/10 (30-41, 5 TD)
410, Mahomes, KC at LAC 12/16 (ot) (31-47, 3 TD)
406, Mahomes, KC at LV 11/14 (35-50, 5 TD)
405, White, NYJ vs. CIN 10/31 (37-45, 3 TD)
403, Prescott, DAL at TB 09/09 (42-58, 3 TD)
402, D. Jones, NYG at NO 10/03 (ot) (28-40, 2 TD)
402, Wentz, IND at BAL 10/11 (ot) (25-35, 2 TD)
400, K. Murray, ARI vs. MIN 09/19 (29-36, 3 TD)
398, Herbert, LAC vs. CLE 10/10 (26-43, 4 TD) 397, Mahomes, KC at WAS 10/17 (32-47, 2 TD)
387, Hurts, PHI vs. KC 10/03 (32-48, 2 TD)
386, Carr, LV vs. MIA 09/26 (ot) (26-43, 2 TD)
385, Aa. Rodgers, GB at MIN 11/21 (23-33, 4 TD)
383, K. Murray, ARI vs. LAR 12/13 (32-49, 0 TD)
382, Carr, LV at PIT 09/19 (28-37, 2 TD) \,
382, Herbert, LAC vs. PIT 11/21 (30-41, 3 TD)
379, Brady, TB vs. DAL 09/09 (32-50, 4 TD)
375, Prescott, DAL vs. LV 11/25 (ot) (32-47, 2 TD)
375, Brady, TB at NO 10/31 (28-40, 4 TD)
373, Carr, LV at DAL 11/25 (ot) (24-39, 1 TD)
373, Cousins, MIN at CAR 10/17 (ot) (33-48, 3 TD)
368, Brady, TB at ATL 12/05 (38-51, 4 TD) 366, Allen, BUF at NYJ 11/14 (21-28, 2 TD)
365, Stafford, LAR at SEA 10/07 (25-37, 1 TD)
363, Brady, TB vs. BUF 12/12 (ot) (31-46, 2 TD) 358, Allen, BUF vs. WAS 09/26 (32-43, 4 TD)
356, Herbert, LAC at PHI 11/07 (32-38, 2 TD)
353, Allen, BUF at TEN 10/18 (35-47, 3 TD)
351, Cousins, MIN at CIN 09/12 (ot) (36-49, 2 TD)
348, Burrow, CIN vs. SF 12/12 (ot) (25-34, 2 TD)
348, Burrow, CIN vs. JAX 09/30 (25-32, 2 TD)
347, Tannehill, TEN at SEA 09/19 (ot) (27-40, 0 TD)
344, Aa. Rodgers, GB at CIN 10/10 (ot) (27-39, 2 TD)
343, Stafford, LAR vs. TB 09/26 (27-38, 4 TD)
343, Ryan, ATL at NO 11/07 (23-30, 2 TD)
343, Mahomes, KC at BAL 09/19 (24-31, 3 TD)
343, Wilson, SEA vs. TEN 09/19 (ot) (22-31, 2 TD)
342, Ryan, ATL vs. NYJ 10/10 (33-45, 2 TD)
341, Aa. Rodgers, GB vs. CHI 12/12 (29-37, 4 TD)
341, Cousins, MIN vs. GB 11/21 (24-35, 3 TD)
341, Carr, LV at DEN 10/17 (18-27, 2 TD)
340, Cousins, MIN at DET 12/05 (30-40, 2 TD)
338, Goff, DET vs. SF 09/12 (38-57, 3 TD)
338, Herbert, LAC vs. DAL 09/19 (31-41, 1 TD) 337, Herbert, LAC at WAS 09/12 (31-47, 1 TD) ^{\circ}
337, Mahomes, KC vs. CLE 09/12 (27-36, 3 TD)
336, Heinicke, WAS vs. NYG 09/16 (34-46, 2 TD)
336, Ryan, ATL at MIA 10/24 (25-40, 2 TD)
334, Bridgewater, DEN vs. LV 10/17 (35-49, 3 TD)
334, Stafford, LAR vs. DET 10/24 (28-41, 3 TD)
332, Lawrence, JAX at HOU 09/12 (28-51, 3 TD)
331, Mills, HOU vs. SEA 12/12 (33-49, 1 TD)
329, Tagovailoa, MIA at JAX 10/17 (33-47, 2 TD)
328, Bridgewater, DEN at JAX 09/19 (26-34, 2 TD)
328, McCoy, ARI at SEA 11/21 (35-44, 2 TD)
326, Garoppolo, SF vs. ARI 11/07 (28-40, 2 TD)
326, Hurts, PHI at DAL 09/27 (25-39, 2 TD)
325, Rush, DAL at MIN 10/31 (24-40, 2 TD)
323, Tannehill, TEN vs. HOU 11/21 (35-52, 1 TD)
323, Cousins, MIN vs. SEA 09/26 (30-38, 3 TD)
323, Carr, LV vs. PHI 10/24 (31-34, 2 TD)
322, Garoppolo, SF at CHI 10/31 (17-28, 0 TD)
321, Stafford, LAR vs. CHI 09/12 (20-26, 3 TD)
321, Mayfield, CLE at KC 09/12 (21-28, 0 TD)
319, Lawrence, JAX vs. MIA 10/17 (25-41, 1 TD)
318, Roethlisberger, PIT vs. CIN 09/26 (38-58, 1 TD)
317, Herbert, LAC at CIN 12/05 (26-35, 3 TD)
317, Dalton, CHI at DET 11/25 (24-39, 1 TD)
317, J. Johnson, NYJ at IND 11/04 (27-41, 3 TD) 316, L. Jackson, BAL at DEN 10/03 (22-37, 1 TD)
316, K. Murray, ARI at JAX 09/26 (28-34, 0 TD)
315, Allen, BUF at KC 10/10 (15-26, 3 TD)
```

314, Garoppolo, SF at DET 09/12 (17-25, 1 TD) 312, Mills, HOU vs. NE 10/10 (21-29, 3 TD)

- 310, M. Jones, NE vs. TEN 11/28 (23-32, 2 TD)
- 310, Mills, HOU vs. LAR 10/31 (29-38, 2 TD)
- 308, Allen, BUF at TB 12/12 (ot) (36-54, 2 TD)
- 308, Roethlisberger, PIT at MIN 12/09 (28-40, 3 TD)
- 307, Aa. Rodgers, GB vs. LAR 11/28 (28-45, 2 TD)
- 307, M. Jones, NE vs. NYJ 10/24 (24-36, 2 TD)
- 307, Brady, TB vs. NYG 11/22 (30-46, 2 TD) 306, Wentz, IND vs. TB 11/28 (27-44, 3 TD)
- 305, Stafford, LAR at HOU 10/31 (21-32, 3 TD)
- 305, Darnold, CAR vs. NO 09/19 (26-38, 2 TD) 305, Mayfield, CLE at LAC 10/10 (23-32, 2 TD)
- 304, Darnold, CAR at HOU 09/23 (23-34, 0 TD)
- 303, Herbert, LAC at DEN 11/28 (28-44, 2 TD) 302, Prescott, DAL vs. NYG 10/10 (22-32, 3 TD)
- 302, Stafford, LAR at GB 11/28 (21-38, 3 TD)
- 301, Darnold, CAR at DAL 10/03 (26-39, 2 TD) 300, Burrow, CIN vs. LAC 12/05 (24-40, 1 TD) 300, Ryan, ATL at TB 09/19 (35-46, 2 TD)

100-Yard Receiving Games

```
206, Adams, GB at CIN 10/10 (ot) (11 rec., 1 TD)
201, Chase, CIN at BAL 10/24 (8 rec., 1 TD)
197, Hill, KC vs. CLE 09/12 (11 rec., 1 TD)
191, Kelce, KC at LAC 12/16 (ot) (10 rec., 2 TD)
189, Toney, NYG at DAL 10/10 (10 rec., 0 TD)
189, Samuel, SF at DET 09/12 (9 rec., 1 TD)
186, Hill, KC at PHI 10/03 (11 rec., 3 TD)
182, Jefferson, MIN at DET 12/05 (11 rec., 1 TD)
181, Kittle, SF at SEA 12/05 (9 rec., 2 TD)
178, Lockett, SEA vs. TEN 09/19 (ot) (8 rec., 1 TD)
171, Samuel, SF at CHI 10/31 (6 rec., 0 TD)
169, Jefferson, MIN vs. GB 11/21 (8 rec., 2 TD)
165, Williams, LAC vs. CLE 10/10 (8 rec., 2 TD)
163, Kupp, LAR at IND 09/19 (9 rec., 2 TD)
163, K. Pitts, ATL at MIA 10/24 (7 rec., 0 TD)
162, Diggs, BUF at NYJ 11/14 (8 rec., 1 TD)
159, Sutton, DEN at JAX 09/19 (9 rec., 0 TD)
159, Chase, CIN vs. GB 10/10 (ot) (6 rec., 1 TD)
156, Samuel, SF vs. SEA 10/03 (8 rec., 2 TD)
156, Kupp, LAR vs. DET 10/24 (10 rec., 2 TD)
155, A.J. Brown, TEN at IND 10/31 (ot) (10 rec., 1 TD)
151, Kittle, SF at CIN 12/12 (ot) (13 rec., 1 TD)
150, Woods, LAR at SEA 10/07 (12 rec., 0 TD)
149, Njoku, CLE at LAC 10/10 (7 rec., 1 TD)
149, Lamb, DAL at NE 10/17 (ot) (9 rec., 2 TD)
148, Hill, KC at LAC 12/16 (ot) (12 rec., 1 TD)
147, Andrews, BAL vs. IND 10/11 (ot) (11 rec., 2 TD)
143, Jefferson, MIN at LAC 11/14 (9 rec., 0 TD)
143, Godwin, TB at ATL 12/05 (15 rec., 0 TD)
142, Lockett, SEA at HOU 12/12 (5 rec., 1 TD)
142, Lockett, SEA vs. JAX 10/31 (12 rec., 0 TD)
141, Moore, NYJ vs. MIA 11/21 (8 rec., 1 TD)
140, Godwin, TB at NO 10/31 (8 rec., 1 TD)
139, Cooper, DAL at TB 09/09 (13 rec., 2 TD)
138, Higgins, CIN vs. LAC 12/05 (9 rec., 1 TD)
137, Waddle, MIA vs. CAR 11/28 (9 rec., 1 TD)
136, Andrews, BAL vs. GB 12/19 (10 rec., 2 TD)
134, Renfrow, LV at DAL 11/25 (ot) (8 rec., 0 TD)
133, A.J. Brown, TEN vs. KC 10/24 (8 rec., 1 TD)
132, Adams, GB at SF 09/26 (12 rec., 1 TD)
132, Cooks, HOU vs. JAX 09/12 (5 rec., 0 TD)
130, Kupp, LAR at NYG 10/17 (9 rec., 2 TD)
130, Gage, ATL vs. TB 12/05 (11 rec., 0 TD)
130, Claypool, PIT vs. DEN 10/10 (5 rec., 1 TD)
129, Kupp, LAR vs. JAX 12/05 (8 rec., 1 TD)
128, Ju. Jones, TEN at SEA 09/19 (ot) (6 rec., 0 TD)
128, Kamara, NO at SEA 10/25 (10 rec., 1 TD)
126, Thielen, MIN at CAR 10/17 (ot) (11 rec., 1 TD)
126, D.J. Moore, CAR at HOU 09/23 (8 rec., 0 TD)
126, Patterson, ATL at NO 11/07 (6 rec., 0 TD)
125, Brown, BAL vs. IND 10/11 (ot) (9 rec., 2 TD)
125, Mooney, CHI vs. DET 10/03 (5 rec., 0 TD)
124, Jefferson, MIN vs. DET 10/10 (7 rec., 0 TD)
124, Brown, TB vs. MIA 10/10 (7 rec., 2 TD)
123, Pittman, IND vs. LAR 09/19 (8 rec., 0 TD)
123, Gronkowski, TB at IND 11/28 (7 rec., 0 TD)
123, Kupp, LAR at ARI 12/13 (13 rec., 1 TD)
123, Valdes-Scantling, GB at MIN 11/21 (4 rec., 1 TD)
123, McLaurin, WAS at ATL 10/03 (6 rec., 2 TD)
123, Mooney, CHI at DET 11/25 (5 rec., 0 TD)
122, Williams, LAC at KC 09/26 (7 rec., 2 TD)
122, Smith, PHI vs. KC 10/03 (7 rec., 0 TD)
122, Kupp, LAR at SF 11/15 (11 rec., 0 TD)
122, McLaurin, WAS at GB 10/24 (7 rec., 1 TD)
122, Cooper, DAL at MIN 10/31 (8 rec., 1 TD)
121, Adams, GB vs. DET 09/20 (8 rec., 0 TD)
121, Mooney, CHI vs. BAL 11/21 (5 rec., 1 TD)
121, Brown, TB vs. DAL 09/09 (5 rec., 1 TD)
121, Adams, GB vs. CHI 12/12 (10 rec., 2 TD)
120, Sutton, DEN at PIT 10/10 (7 rec., 1 TD)
120, D. Jackson, LAR vs. TB 09/26 (3 rec., 1 TD)
119, K. Pitts, ATL vs. NYJ 10/10 (9 rec., 1 TD)
119, Kelce, KC at LV 11/14 (8 rec., 0 TD)
118, Jefferson, MIN vs. SEA 09/26 (9 rec., 1 TD)
118, Boyd, CIN vs. JAX 09/30 (9 rec., 0 TD)
117, Watkins, PHI vs. SF 09/19 (2 rec., 0 TD)
117, Renfrow, LV at KC 12/12 (13 rec., 1 TD)
117, Knox, BUF at KC 10/10 (3 rec., 1 TD)
```

116, Waller, LV vs. CIN 11/21 (7 rec., 0 TD)

```
116, Golladay, NYG at NO 10/03 (ot) (6 rec., 0 TD)
116, Smith, PHI vs. LAC 11/07 (5 rec., 1 TD)
116, Brown, BAL vs. MIN 11/07 (ot) (9 rec., 0 TD)
116, Taylor, IND at BAL 10/11 (ot) (3 rec., 1 TD)
115, Adams, GB at MIN 11/21 (7 rec., 2 TD)
115, Kupp, LAR at HOU 10/31 (7 rec., 1 TD)
115, Gesicki, MIA at JAX 10/17 (8 rec., 0 TD)
115, Lockett, SEA vs. ARI 11/21 (4 rec., 0 TD)
115, Andrews, BAL at CLE 12/12 (11 rec., 1 TD)
115, Raymond, DET at LAR 10/24 (6 rec., 0 TD)
114, Higgins, CIN vs. PIT 11/28 (6 rec., 1 TD)
114, Higgins, CIN vs. SF 12/12 (ot) (5 rec., 0 TD)
114, Moore, ARI vs. MIN 09/19 (7 rec., 1 TD)
114, Diggs, BUF vs. HOU 10/03 (7 rec., 0 TD)
113, Shepard, NYG vs. DEN 09/12 (7 rec., 1 TD)
113, Ruggs III, LV at PIT 09/19 (5 rec., 1 TD)
113, Evans, TB vs. MIA 10/10 (6 rec., 2 TD)
113, D.J. Moore, CAR at DAL 10/03 (8 rec., 2 TD)
113, Brown, BAL vs. KC 09/19 (6 rec., 1 TD)
112, Callaway, NO at TB 12/19 (6 rec., 0 TD)
112, Allen, LAC vs. PIT 11/21 (9 rec., 0 TD)
112, Cooks, HOU vs. CAR 09/23 (9 rec., 0 TD)
112, Lamb, DAL at MIN 10/31 (6 rec., 0 TD)
112, Green, ARI at JAX 09/26 (5 rec., 0 TD)
111, C. Davis, NYJ vs. TEN 10/03 (ot) (4 rec., 1 TD)
111, Landry, CLE at BAL 11/28 (6 rec., 0 TD)
111, Godwin, TB vs. CHI 10/24 (8 rec., 1 TD)
110, Beasley, BUF vs. MIA 10/31 (10 rec., 0 TD)
110, Williams, LAC at CIN 12/05 (5 rec., 0 TD)
109, Andrews, BAL at DET 09/26 (5 rec., 0 TD)
109, Kelce, KC at BAL 09/19 (7 rec., 1 TD)
109, C. Moore, HOU vs. NE 10/10 (5 rec., 1 TD)
108, Kupp, LAR vs. CHI 09/12 (7 rec., 1 TD)
108, Allen, LAC vs. DAL 09/19 (4 rec., 0 TD)
107, Westbrook-Ikhine, TEN vs. HOU 11/21 (7 rec., 0 TD)
107, Metcalf, SEA at MIN 09/26 (6 rec., 1 TD)
107, McLaurin, WAS vs. NYG 09/16 (11 rec., 1 TD)
106, Evans, TB at LAR 09/26 (8 rec., 0 TD)
106, Gallup, DAL vs. LV 11/25 (ot) (5 rec., 0 TD)
105, Goedert, PHI at NYJ 12/05 (6 rec., 2 TD)
105, Pittman, IND at SF 10/24 (4 rec., 1 TD)
105, Godwin, TB vs. BUF 12/12 (ot) (10 rec., 0 TD)
105, D. Johnson, PIT vs. LV 09/19 (9 rec., 0 TD)
105, Waller, LV vs. BAL 09/13 (ot) (10 rec., 1 TD)
105, Davis, BUF at NYJ 11/14 (3 rec., 0 TD)
105, Godwin, TB vs. DAL 09/09 (9 rec., 1 TD)
105, D. Johnson, PIT vs. BAL 12/05 (8 rec., 2 TD)
104, Lamb, DAL at TB 09/09 (7 rec., 1 TD)
104, Goodwin, CHI vs. BAL 11/21 (4 rec., 1 TD)
104, Allen, LAC at PHI 11/07 (12 rec., 0 TD)
104, Kelce, KC vs. LAC 09/26 (7 rec., 0 TD)
104, Adams, GB vs. LAR 11/28 (8 rec., 0 TD)
104, Kirk, ARI at JAX 09/26 (7 rec., 0 TD)
104, C. Wilson, DAL vs. LV 11/25 (ot) (7 rec., 0 TD)
103, D.J. Moore, CAR at MIA 11/28 (4 rec., 0 TD)
103, McLaurin, WAS at CAR 11/21 (5 rec., 1 TD)
103, Bateman, BAL at CLE 12/12 (7 rec., 0 TD)
102, Cooks, HOU at JAX 12/19 (7 rec., 2 TD)
102, D. Jackson, LV at DAL 11/25 (ot) (3 rec., 1 TD)
102, Renfrow, LV vs. WAS 12/05 (9 rec., 0 TD)
102, Green, ARI vs. LAR 12/13 (7 rec., 0 TD)
102, Harris, PIT vs. CIN 09/26 (14 rec., 0 TD)
101, Darre. Williams, KC at LV 11/14 (9 rec., 1 TD)
101, Peoples-Jones, CLE vs. ARI 10/17 (4 rec., 2 TD)
101, Kittle, SF vs. ARI 11/07 (6 rec., 1 TD)
101, Chase, CIN vs. MIN 09/12 (ot) (5 rec., 1 TD)
101, D. Johnson, PIT at LAC 11/21 (7 rec., 1 TD)
101, Cooks, HOU vs. SEA 12/12 (8 rec., 0 TD)
100, Samuel, SF vs. IND 10/24 (7 rec., 1 TD)
100, M. Johnson, TEN vs. NO 11/14 (5 rec., 0 TD)
```

100, M. Jones, JAX vs. MIA 10/17 (7 rec., 1 TD) 100, Lockett, SEA at IND 09/12 (4 rec., 2 TD)

100, Allen, LAC at WAS 09/12 (9 rec., 0 TD)

100-Yard Rushing Games

```
205, Cook, MIN vs. PIT 12/09 (27 att., 2 TD)
185, Taylor, IND at BUF 11/21 (32 att., 4 TD)
182, Henry, TEN at SEA 09/19 (ot) (35 att., 3 TD)
172, Taylor, IND vs. NYJ 11/04 (19 att., 2 TD)
170, Taylor, IND vs. NE 12/18 (29 att., 1 TD)
165, Mixon, CIN vs. PIT 11/28 (28 att., 2 TD)
161, Chubb, CLE at LAC 10/10 (21 att., 1 TD)
157, Henry, TEN at NYJ 10/03 (ot) (33 att., 1 TD)
149, J. Robinson, JAX vs. TEN 10/10 (18 att., 1 TD)
146, D. Johnson, CLE vs. DEN 10/21 (22 att., 1 TD)
145, Taylor, IND vs. HOU 10/17 (14 att., 2 TD)
143, Henry, TEN vs. BUF 10/18 (20 att., 3 TD)
143, Elliott, DAL vs. CAR 10/03 (20 att., 1 TD)
143, Taylor, IND at HOU 12/05 (32 att., 2 TD)
140, Cook, MIN at CAR 10/17 (ot) (29 att., 1 TD)
137, Mitchell, SF at CHI 10/31 (18 att., 1 TD)
137, Penny, SEA at HOU 12/12 (16 att., 2 TD)
137, Chubb, CLE at CIN 11/07 (14 att., 2 TD)
136, Swift, DET at CLE 11/21 (14 att., 1 TD)
133, Mitchell, SF vs. MIN 11/28 (27 att., 1 TD)
131, Cook, MIN at ARI 09/19 (22 att., 0 TD)
131, Hilliard, TEN at NE 11/28 (12 att., 1 TD)
130, Swift, DET at PIT 11/14 (ot) (33 att., 0 TD)
130, Henry, TEN at JAX 10/10 (29 att., 3 TD)
130, Chubb, CLE vs. DET 11/21 (22 att., 0 TD)
127, Mixon, CIN vs. MIN 09/12 (ot) (29 att., 1 TD)
123, Mixon, CIN at LV 11/21 (30 att., 2 TD)
122, Harris, PIT vs. DEN 10/10 (23 att., 1 TD)
121, Michel, LAR vs. JAX 12/05 (24 att., 1 TD)
120, Edmonds, ARI at LAR 10/03 (12 att., 0 TD)
120, Kamara, NO at NYJ 12/12 (27 att., 1 TD)
120, Kamara, NO vs. NYG 10/03 (ot) (26 att., 0 TD)
120, Sanders, PHI at NYJ 12/05 (24 att., 0 TD)
120, L. Jackson, BAL vs. MIN 11/07 (ot) (21 att., 0 TD) 117, Ekeler, LAC vs. LV 10/04 (15 att., 1 TD)
116, Taylor, IND vs. JAX 11/14 (21 att., 1 TD)
113, Fournette, TB vs. BUF 12/12 (ot) (19 att., 1 TD)
113, Henry, TEN vs. IND 09/26 (28 att., 0 TD)
113, Mattison, MIN vs. DET 10/10 (25 att., 0 TD)
112, C. Reynolds, DET vs. ARI 12/19 (26 att., 0 TD)
112, Mattison, MIN vs. SEA 09/26 (26 att., 0 TD)
111, Barber, LV vs. MIA 09/26 (ot) (23 att., 1 TD)
111, Gordon, DEN vs. DET 12/12 (24 att., 2 TD)
111, Gibson, WAS vs. SEA 11/29 (29 att., 0 TD)
111, J. Williams, DEN at DAL 11/07 (17 att., 0 TD)
111, Harris, NE at BUF 12/06 (10 att., 1 TD)
110, Elliott, DAL vs. NYG 10/10 (21 att., 1 TD)
110, Cook, MIN at BAL 11/07 (ot) (17 att., 0 TD)
110, Je. Wilson, SF vs. ATL 12/19 (21 att., 1 TD)
109, Pollard, DAL at LAC 09/19 (13 att., 1 TD)
109, Allen, BUF at TB 12/12 (ot) (12 att., 1 TD)
109, Foreman, TEN at NE 11/28 (19 att., 0 TD)
108, Patterson, ATL at JAX 11/28 (16 att., 2 TD)
108, Montgomery, CHI at LAR 09/12 (16 att., 1 TD)
108, Foreman, TEN at PIT 12/19 (22 att., 0 TD)
107, Mitchell, SF vs. IND 10/24 (18 att., 1 TD) 107, Taylor, IND at SF 10/24 (18 att., 1 TD)
107, L. Jackson, BAL vs. KC 09/19 (16 att., 2 TD)
107, D. Johnson, MIA vs. NYJ 12/19 (22 att., 2 TD)
106, Montgomery, CHI vs. DET 10/03 (23 att., 2 TD)
106, Harris, NE vs. NYJ 10/24 (14 att., 2 TD)
105, Harris, PIT vs. DET 11/14 (ot) (26 att., 0 TD)
104, Mitchell, SF at DET 09/12 (19 att., 1 TD)
103, Jones, GB at CIN 10/10 (ot) (14 att., 0 TD)
103, Taylor, IND at MIA 10/03 (16 att., 1 TD)
103, Fields, CHI vs. SF 10/31 (10 att., 1 TD)
102, Edwards-Helaire, KC at PHI 10/03 (14 att., 0 TD)
102, J. Williams, DEN at KC 12/05 (23 att., 0 TD)
101, Hill, NO vs. DAL 12/02 (11 att., 0 TD)
101, Harris, NE vs. DAL 10/17 (ot) (18 att., 1 TD)
101, Hubbard, CAR vs. PHI 10/10 (24 att., 0 TD)
101, Gordon, DEN at NYG 09/12 (11 att., 1 TD)
101, Collins, SEA at PIT 10/17 (ot) (20 att., 1 TD)
100, Fournette, TB at IND 11/28 (17 att., 3 TD)
100, Herbert, CHI at TB 10/24 (18 att., 0 TD)
100, Chubb, CLE at MIN 10/03 (21 att., 0 TD)
100, Harris, NE vs. MIA 09/12 (23 att., 0 TD)
100, Edwards-Helaire, KC vs. LAC 09/26 (17 att., 0 TD)
```

100, Stevenson, NE vs. CLE 11/14 (20 att., 2 TD)

WEEK 15 / THROUGH SUNDAY, DECEMBER 19, 2021

OFFENSE	S.F.	Tenn.	Clev.	G.B.	Ind.	Ariz.	Balt.	Cin.
GAMES (Won-Lost)	8-6	9-5	7-6	11-3	8-6	10-4	8-6	8-6
FIRST DOWNS Rushing	297 109	306 117	262 103	305 84	305 136	304 101	334 133	270 81
Passing	161	160	137	193	142	180	133 176	166
Penalty	27	29	22	28	27	23	25	23
YDS GAINED (tot)	5133	4831	4539	5045	5060	5270	5398	4913
Avg per Game	366.6	345.1	349.2	360.4	361.4	376.4	385.6	350.9
RUSHING (net)	1773 126.6	1992 142.3	1865 143.5	1495 106.8	2198 157.0	1698 121.3	2026 144.7	1526 109.0
Avg per Game Rushes	410	455	375	363	422	415	433	378
Yards per Rush	4.3	4.4	5.0	4.1	5.2	4.1	4.7	4.0
PASSING (net)	3360	2839	2674	3550	2862	3572	3372	3387
Avg per Game	240.0	202.8	205.7	253.6	204.4	255.1	240.9	241.9
Passes Att.	423	455	392	482	437	470	507	440
Completed Pct Completed	277 65.5	301 66.2	246 62.8	323 67.0	273 62.5	333 70.9	332 65.5	302 68.6
Yards Gained	3526	3129	2889	3745	3030	3848	3625	3699
Sacked	27	41	34	29	23	33	48	44
Yards Lost	166	290	215	195	168	276	253	312
Had intercepted		14	7	5	7	11	14	14
Yards Opp Ret Opp TDs on Int	105 0	252 0	110 0	128 0	48 1	228 1	108 1	257 2
PUNTS	49	45	47	45	49	45	58	56
Avg Yards	46.0	43.7	43.4	47.4	45.1	49.5	45.0	47.1
PUNT RETURNS	28	23	35	20	22	24	25	32
Avg Return	7.9	10.5	6.9	6.7	7.4	8.1	14.4	7.2
Returned for TD KICKOFF RETURNS	0 31	0 34	0 27	0 25	0 28	0 23	0 22	0 28
Avg Return	19.2	18.8	19.7	16.9	24.0	22.2	24.6	20.0
Returned for TD	0	0	0	0	0	0	0	0
PENALTIES	84	86	89	65	64	90	91	58
Yards Penalized	858	804	813	644	571	814	796	481
FUMBLES BY Fumbles Lost	18	22	18	16	17	26	16	17
Opp Fumbles	10 30	11 14	7 16	5 19	10 22	3 24	6 12	7 17
Opp Fum Lost	11	5	5	8	14	12	5	7
POSS. TIME (avg)	30:38	32:48	31:17	32:33	32:01	31:10	33:19	30:37
TOUCHDOWNS	43	39	33	43	47	45	36	43
Rushing	20	20	17	10	21	21	16	15
Passing Returns	21 2	15 4	14 2	31 2	23 3	23 1	19 1	27 1
EXTRA-PT KICKS	35/39	33/37	29/30	41/42	42/43	42/43	27/27	37/39
2-PT CONVERSIONS	2/3	2/2	3/3	0/1	1/4	0/2	2/8	1/4
FIELD GOALS/FGA	21/26	22/27	15/20	20/29	24/29	22/27	29/31	24/28
POINTS SCORED	360	337	278	359	398	378	334	369
DEFENSE	S.F.	Tenn.	Clev.	G.B.	Ind.	Ariz.	Balt.	Cin.
POINTS ALLOWED	314	309	289	302	300	284	315	303
OPP FIRST DOWNS	268	275	257	279	277	278	268	271
Rushing	84	74 168	81	99 150	82	93	66	79 175
Passing Penalty	151 33	33	146 30	159 21	177 18	156 29	178 24	175 17
OPP YARDS GAINED	4505	4609	4176	4561	4812	4519	4916	4840
Avg per Game	321.8	329.2	321.2	325.8	343.7	322.8	351.1	345.7
OPP RUSHING(net)	1520	1217	1381	1510	1535	1579	1207	1343
Avg per Game Rushes	108.6 361	86.9 310	106.2 339	107.9 333	109.6 341	112.8 346	86.2 307	95.9 327
Yards per Rush	4.2	3.9	4.1	4.5	4.5	4.6	3.9	4.1
OPP PASSING(net)	2985	3392	2795	3051	3277	2940	3709	3497
Avg per Game	213.2	242.3	215.0	217.9	234.1	210.0	264.9	249.8
Passes Att.	451	521	429	496	490	468	496	527
Completed Pct Completed	308 68.3	328 63.0	279 65.0	312 62.9	316 64.5	309 66.0	304 61.3	349 66.2
Sacked	36	35	35	31	30	37	29	40
Yards Lost	279	265	220	241	203	212	199	262
INTERCEPTED BY	6	13	11	14	17	12	6	11
Yards Returned	134	107	140	134	156	214	21	216
Returned for TD OPP PUNT RETURNS	2 16	2 16	1 19	2 18	0 24	1 26	0 26	1 22
Avg return	5.8	10.8	8.5	13.4	∠4 6.5	8.8	∠6 6.3	8.3
OPP KICKOFF RET	43	35	33	42	40	16	32	26
Avg return	23.5	20.6	19.8	25.9	21.6	21.7	18.6	22.5
OPP TOUCHDOWNS	37	33	35	37	37	32	39	34
Rushing Passing	16 20	13 20	12 23	11 25	8 28	8 22	11 24	11 20
Returns	20 1	0	23 0	25 1	20 1	2	4	3

OFFENSE	Buff.	N.E.	Det.	Atl.	Jax	NY-J	LA-C	Hou.
GAMES (Won-Lost)	8-6	N.E. 9-5	2-11-1	6-8	2-12	3-11	8-6	3-11
FIRST DOWNS	317	289	271	261	247	266	328	207
Rushing	100	101	86	61	76	67	97	56
Passing	193	157	157	168	143	171	204	131
Penalty	24	31	28	32	28	28	27	20
YDS GAINED (tot)	5290	4870	4385	4388	4236	4408	5436	3715
Avg per Game	377.9	347.9	313.2	313.4	302.6	314.9	388.3	265.4
RUSHING (net)	1692	1687	1562	1246	1442	1196	1556	1083
Avg per Game	120.9	120.5	111.6	89.0	103.0	85.4	111.1	77.4
Rushes	356	399	346	341	313	301	346	336
Yards per Rush	4.8	4.2	4.5	3.7	4.6	4.0	4.5	3.2
PASSING (net)	3598	3183	2823	3142	2794	3212	3880	2632
Avg per Game	257.0	227.4	201.6	224.4	199.6	229.4	277.1	188.0
Passes Att.	536	439	489	493	506	528	544	454
Completed	349	305	327	326	295	317	360	289
Pct Completed	65.1	69.5	66.9	66.1	58.3	60.0	66.2	63.7
Yards Gained	3762	3402	3101	3359	2978	3536	4058	2912
Sacked	26	25	35	29	28	42	27	38
Yards Lost	164	219	278	217	184	324	178	280
Had intercepted	13	10	10	14	14	20	12	14
Yards Opp Ret	126	203	89	101	112	264	112	114
Opp TDs on Int	0	2	1	3	1	0	2	0
PUNTS	46	45	58	58	64	55	42	75
Avg Yards	43.3	44.0	49.3	45.4	46.4	46.7	44.0	46.9
PUNT RETURNS	27	26	21	21	17	14	14	21
Avg Return	9.1	11.4	10.3	7.8	8.9	13.5	7.0	6.7
Returned for TD	0	0	0	0	0	0	0	0
KICKOFF RETURNS	29	19	32	37	30	38	30	34
Avg Return	23.0	23.7	23.6	21.7	22.9	26.8	22.5	24.9
Returned for TD	0	0	0	0	1	0	0	1
PENALTIES	97	81	93	81	93	90	98	95
Yards Penalized	848	716	749	665	772	738	854	776
FUMBLES BY	20	16	16	19	19	12	8	16
Fumbles Lost	6	8	9	7	11	6	5	7
Opp Fumbles	20	14	13	19	8	21	20	21
Opp Fum Lost	10	7	6	8	1	6	9	7
POSS. TIME (avg)	30:36	30:42	28:38	29:27	26:53	27:56	29:35	27:44
TOUCHDOWNS	46	38	26	28	23	29	47	22
Rushing	14	15	9	8	12	11	14	б 1 г
Passing	31	20	17	18	9	17	32	15
Returns	1	3	0	2	2	17/20	1	17/21
EXTRA-PT KICKS	42/42	31/35	19/20	25/25	15/19	17/20	33/40	17/21
2-PT CONVERSIONS FIELD GOALS/FGA	2/4 24/28	3/3 34/37	4/5 20/23	1/3 21/23	2/4 13/19	4/9 17/23	5/7 18/20	1/1 18/22
POINTS SCORED	394	34/37	243	258	196	250	379	207
POINIS SCORED	394	307	243	230	190	230	319	207
DEFENSE	Buff.	N.E.	Det.	Atl.	Jax	NY-J	LA-C	Hou.
POINTS ALLOWED	243	227	366	384	370	428	370	372
OPP FIRST DOWNS	243	246	307	314	288	323	315	315
Rushing	89	89	110	108	93	110	121	119
Passing	119	141	173	185	168	182	164	173
Penalty	35	16	24	21	27	31	30	23
OPP YARDS GAINED	4031	4305	5327	5136	4925	5485	5020	5297
Avg per Game	287.9	307.5	380.5	366.9	351.8	391.8	358.6	378.4
OPP RUSHING(net)	1573	1714	1862	1684	1579	1987	1915	2030
Avg per Game	112.4	122.4	133.0	120.3	112.8	141.9	136.8	145.0
Rushes	376	376	432	396	403	440	412	433
Yards per Rush	4.2	4.6	4.3	4.3	3.9	4.5	4.6	4.7
OPP PASSING(net)	2458	2591	3465	3452	3346	3498	3105	3267
Avg per Game	175.6	185.1	247.5	246.6	239.0	249.9	221.8	233.4
Passes Att.	455	442	456	492	458	452	467	456
Completed	263	257	297	339	321	316	296	297
Pct Completed	57.8	58.1	65.1	68.9	70.1	69.9	63.4	65.1
Sacked	27	33	22	16	25	31	30	29
Yards Lost	160	230	173	146	188	240	197	203
INTERCEPTED BY	17	20	9	8	6	6	11	14
Yards Returned	216	269	82	171	56	84	70	240
Returned for TD	1	3	0	2	0	1	0	0
OPP PUNT RETURNS	15	12	31	23	20	22	25	37
Avg return	6.1	8.4	8.6	9.0	8.1	12.3	11.7	8.1
OPP KICKOFF RET	36 10 1	46	28	27	26	20	33	22
Avg return	19.1	21.5	21.0	24.8	28.4	18.1	21.5	20.7
OPP TOUCHDOWNS	27 15	26 7	40 15	47 15	41	49	43	44
Rushing Passing	15 11	7 16	15 23	15 27	17 19	26 23	19 22	23
Passing Returns	1	16 3	23 2	2 / 5	19 5	23	22	20 1
VECATII	Т	3	4	S	S	U	4	Τ.

OFFENSE	LA-R	Minn.	NY-G	Phil.	T.B.	Car.	Chi.	Sea.
GAMES (Won-Lost)	9-4	6-7	4-10	6-7	10-4	5-9	4-9	5-8
FIRST DOWNS	274	278	261	272	336	272	242	223
Rushing	71	89	73	128	88	101	91	71
Passing	185	167	157	126	225	146	126	127
Penalty	18	22	31	18	23	25	25	25
YDS GAINED (tot)	4999	5077	4360	4631	5634	4313	3933	4033
Avg per Game	384.5	390.5	311.4	356.2	402.4	308.1	302.5	310.2
RUSHING (net)	1264	1601	1349	2080	1366	1577	1638	1357
Avg per Game	97.2	123.2	96.4	160.0	97.6	112.6	126.0	104.4
Rushes	311	361	327	412	313	388	365	299
Yards per Rush	4.1	4.4	4.1	5.0	4.4	4.1	4.5	4.5
PASSING (net)	3735	3476	3011	2551	4268	2736	2295	2676
Avg per Game	287.3	267.4	215.1	196.2	304.9	195.4	176.5	205.8
Passes Att.	474	481	507	379	611	485	384	382
Completed	317	321	309	233	411	280	231	256
Pct Completed	66.9	66.7	60.9	61.5	67.3	57.7	60.2	67.0
Yards Gained	3905	3604	3218	2688	4415	2971	2602	3004
Sacked	21	18	29	23	21	36	42	39
Yards Lost	170	128	207	137	147	235	307	328
Had intercepted	10	5	14	8	11	18	16	5
Yards Opp Ret	113	69	129	100	171	268	278	7
Opp TDs on Int	3	0	1	1	2	2	1	0
PUNTS	40	55	56 45 1	44	53	63	50	70
Avg Yards	43.1	46.1 23	45.1 21	45.7	42.4 28	41.4 22	46.0 19	47.5
PUNT RETURNS Avg Return	13 6.3	23 8.3	7.0	24 6.7	20 7.1	8.7	13.5	16 8.6
Returned for TD	0.3	0.3	0	0	0	0.7	13.5	0.0
KICKOFF RETURNS	29	22	24	24	26	20	41	32
Avg Return	20.2	29.9	20.8	17.7	19.6	20.5	23.6	23.6
Returned for TD	0	2	0	0	0	0	0	1
PENALTIES	64	95	76	83	85	99	82	73
Yards Penalized	548	899	587	643	775	817	705	589
FUMBLES BY	10	16	17	18	12	17	20	15
Fumbles Lost	4	6	7	5	7	6	6	5
Opp Fumbles	15	10	13	14	21	26	14	15
Opp Fum Lost	5	5	7	4	10	7	6	6
POSS. TIME (avg)	28:32	29:43	28:22	29:13	30:19	30:35	29:18	25:01
TOUCHDOWNS	41	39	22	38	52	29	25	34
Rushing	8	9	8	19	14	16	10	12
Passing	33	27	13	15	36	12	12	21
Returns	0	3	1	4	2	1	3	1
EXTRA-PT KICKS	38/39	27/31	15/15	33/33	47/50	23/25	22/23	29/32
2-PT CONVERSIONS	2/2	1/7	4/5	5/5	0/1	3/4	1/2	1/2
FIELD GOALS/FGA	26/27	27/32	27/31	22/24	17/22	22/24	19/22	11/16
POINTS SCORED	366	344	238	337	410	271	231	272
DEFENSE	LA-R	Minn.	NY-G	Phil.	T.B.	Car.	Chi.	Sea.
POINTS ALLOWED	293	333	331	291	306	313	332	262
OPP FIRST DOWNS	273	292	315	283	288	254	266	314
Rushing	83	96	102	89	76	94	94	94
Passing -	169	166	193	165	180	133	146	193
Penalty	21	30	20	29	32	27	26	27
OPP YARDS GAINED	4512	4959	5134	4374	4671	4121	4374	5134
Avg per Game	347.1	381.5	366.7 1750	336.5 1422	333.6	294.4	336.5 1560	394.9
OPP RUSHING(net)	1308	1684	125.0	109.4	1246 89.0	1618 115.6		1508
Avg per Game Rushes	100.6 339	129.5 357	398	356	299	395	120.0 364	116.0 400
Yards per Rush	3.9	4.7	4.4	4.0	4.2	4.1	4.3	3.8
OPP PASSING(net)	3204	3275	3384	2952	3425	2503	2814	3626
Avg per Game	246.5	251.9	241.7	227.1	244.6	178.8	216.5	278.9
Passes Att.	491	460	528	450	559	417	393	518
Completed	328	290	358	317	375	273	268	348
Pct Completed	66.8	63.0	67.8	70.4	67.1	65.5	68.2	67.2
Sacked	36	41	28	21	37	36	36	21
Yards Lost	264	289	168	160	218	276	267	144
INTERCEPTED BY	14	11	13	9	15	9	5	7
Yards Returned	129	162	118	89	153	103	62	46
Returned for TD	0	1	1	1	2	0	1	0
OPP PUNT RETURNS	6	27	19	21	21	24	28	29
Avg return	5.3	6.6	8.6	9.4	7.7	8.2	11.7	7.1
OPP KICKOFF RET	25	13	31	25	13	24	24	39
Avg return	23.9	20.7	18.5	26.5	27.5	26.3	21.5	19.3
OPP TOUCHDOWNS	33	37	36	36	34	36	38	29
Rushing	15	12	11	13	9	12	13	11
Passing	14	24	24	22	23	21	24	18
Returns	4	1	1	1	2	3	1	0

OFFENSE	Denv.	L.V.	Pitt.	K.C.	Wash.	Dal.	Miami	N.O.
GAMES (Won-Lost)	7-7	6-7	7-6-1	10-4	6-7	10-4	7-7	7-7
FIRST DOWNS	287	265	264	343	277	321	270	260
Rushing	109	66	66	93	100	93	70	96
Passing	155	169	167	221	146	200	178	141
Penalty	23	30	31	29	31	28	22	23
YDS GAINED (tot)	4777	4842	4445	5561	4371	5646	4406	4364
Avg per Game	341.2	372.5	317.5	397.2	336.2	403.3	314.7	311.7
RUSHING (net)	1733 123.8	1100 84.6	1184 84.6	1538 109.9	1593 122.5	1795 128.2	1213 86.6	1640 117.1
Avg per Game Rushes	384	288	325	344	377	396	353	413
Yards per Rush	4.5	3.8	3.6	4.5	4.2	4.5	3.4	4.0
PASSING (net)	3044	3742	3261	4023	2778	3851	3193	2724
Avg per Game	217.4	287.8	232.9	287.4	213.7	275.1	228.1	194.6
Passes Att.	466	496	531	566	433	538	528	432
Completed	307	339	343	372	285	367	352	248
Pct Completed	65.9	68.3	64.6	65.7	65.8	68.2	66.7	57.4
Yards Gained	3279 36	3926 31	3456	4150	2997	4001	3424 32	2902
Sacked Yards Lost	235	184	33 195	25 127	30 219	28 150	231	26 178
Had intercepted	233	104	8	13	12	11	12	11
Yards Opp Ret	134	146	132	77	87	145	151	160
Opp TDs on Int	1	2	1	1	0	1	1	2
PUNTS	56	52	62	33	43	56	64	69
Avg Yards	46.0	51.1	43.3	47.5	49.0	48.0	45.0	48.2
PUNT RETURNS	26	21	32	15	10	24	24	28
Avg Return	8.7	8.4	8.7	11.5	9.7	5.8	6.9	11.2
Returned for TD	0 16	0	0	0 24	0 30	0 22	0 14	0 31
KICKOFF RETURNS Avg Return	16 17.1	28 19.7	32 22.6	23.9	24.9	26.3	16.8	22.8
Returned for TD	0	0	0	0	1	1	0	0
PENALTIES	71	104	90	91	75	109	88	82
Yards Penalized	613	924	697	756	672	956	672	676
FUMBLES BY	10	18	15	20	20	21	24	12
Fumbles Lost	7	7	7	12	9	8	11	5
Opp Fumbles	10	19	18	22	13	13	17	11
Opp Fum Lost	4	8	8	11	6	8	10	4
POSS. TIME (avg) TOUCHDOWNS	31:41	28:59 29	28:55 30	30:30 46	31:28 30	30:47 46	29:58 33	30:14 39
Rushing	12	11	9	13	9	12	33 11	12
Passing	19	18	20	30	19	27	19	25
Returns	1	0	1	3	2	7	3	2
EXTRA-PT KICKS	28/29	23/26	23/25	41/43	19/23	31/36	29/30	28/34
2-PT CONVERSIONS	1/3	0/2	2/5	1/2	2/7	5/9	2/3	0/5
FIELD GOALS/FGA	21/25	28/31	28/31	22/25	21/26	28/33	18/24	17/21
POINTS SCORED	285	283	291	385	266	401	285	313
DEFENSE	Denv.	L.V.	Pitt.	K.C.	Wash.	Dal.	Miami	N.O.
POINTS ALLOWED	243	360	335	296	324	293	312	285
OPP FIRST DOWNS	241	285	294	302	267	268	289	259
Rushing	76	90	116	102	70	77	85	72
Passing	149	163	157	175	175	159	179	158
Penalty	16	32	21	25	22	32	25	29
OPP YARDS GAINED	4471	4636	5145	5130	4585 352.7	4996	4887	4716
Avg per Game OPP RUSHING(net)	319.4 1493	356.6 1629	367.5 2014	366.4 1618	352.7 1217	356.9 1557	349.1 1452	336.9 1353
Avg per Game	106.6	125.3	143.9	115.6	93.6	111.2	103.7	96.6
Rushes	337	375	407	347	302	344	335	358
Yards per Rush	4.4	4.3	4.9	4.7	4.0	4.5	4.3	3.8
OPP PASSING(net)	2978	3007	3131	3512	3368	3439	3435	3363
Avg per Game	212.7	231.3	223.6	250.9	259.1	245.6	245.4	240.2
Passes Att.	462	463	463	502	472	507	540	507
Completed	272 58.9	315 68.0	300	330 65.7	318 67.4	302	328	313
Pct Completed Sacked	33	29	64.8 41	24	28	59.6 32	60.7 37	61.7 33
Yards Lost	215	158	262	152	139	245	300	222
INTERCEPTED BY	12	5	9	14	8	23	11	15
Yards Returned	200	68	105	160	81	358	102	278
Returned for TD	1	0	0	2	1	4	1	2
OPP PUNT RETURNS	20	25	26	15	21	21	22	39
Avg return	6.9	12.7	10.0	4.1	8.5	7.3	8.5	9.5
OPP KICKOFF RET	11 24 E	28	34	31	20	15	18	26
Avg return OPP TOUCHDOWNS	34.5 27	22.6 42	24.3 36	19.3 36	21.9 37	25.6 32	20.1 33	20.2 30
Rushing	7	14	15	12	9	12	12	10
Passing	17	24	19	22	27	18	20	18
Returns	3	4	2	2	1	2	1	2

OFFENSE	NFL/Avg
GAMES (Won-Lost)	
FIRST DOWNS Rushing	281.7 91.0
Passing	164.8
Penalty	25.8
YDS GAINED (tot) Avg per Game	4759.7 346.2
RUSHING (net)	1564.5
Avg per Game Rushes	113.8 363.9
Yards per Rush	4.3
PASSING (net)	3195.1
Avg per Game Passes Att.	232.4 477.8
Completed	310.2
Pct Completed Yards Gained	64.9 3410.7
Sacked	31.2
Yards Lost	215.5
Had intercepted Yards Opp Ret	11.3 141.4
Opp TDs on Int	1.0
PUNTS Avg Yards	53.2 45.9
PUNT RETURNS	22.4
Avg Return	8.7
Returned for TD KICKOFF RETURNS	0.0 27.6
Avg Return	22.2
Returned for TD PENALTIES	0.2 85.1
Yards Penalized	732.1
FUMBLES BY	16.9 7.2
Fumbles Lost Opp Fumbles	16.9
Opp Fum Lost	7.2
POSS. TIME (avg) TOUCHDOWNS	30:00 36.0
Rushing	12.9
Passing Returns	21.2 1.9
EXTRA POINTS(tot)	93%
Kicks Made/2Pt	50%
FIELD GOALS/FGA POINTS SCORED	22/26 315.2
DEFENSE	NFL/Avq
POINTS ALLOWED	315.2
OPP FIRST DOWNS	281.7
Rushing Passing	91.0 164.8
Penalty	25.8
OPP YARDS GAINED Avg per Game	4759.7 346.2
OPP RUSHING(net)	1564.5
Avg per Game Rushes	113.8 363.9
Yards per Rush	4.3
OPP PASSING(net)	3195.1
Avg per Game Passes Att.	232.4 477.8
Completed	310.2
Pct Completed Sacked	64.9 31.2
Yards Lost	215.5
INTERCEPTED BY Yards Returned	11.3 141.4
Returned for TD	1.0
OPP PUNT RETURNS	22.4 8.7
Avg return OPP KICKOFF RET	8.7 27.6
Avg return	22.2
OPP TOUCHDOWNS Rushing	36.0 12.9
Passing	21.2
Returns	1.9

AFC / TEAM/OFFENSE RANK

(A) (B) (C) (D) (E) (F) (G) (H) (I) (J) (K) (L) (M) (N) (O) (P) (Q) Tm BAL 7t BUF CIN 2. 11t. 7t CLE13t 4t 8 DEN 11 б 12t **HOU 16** 2. IND JAC 15 KC LV 3t LAC MIA 14 11t 12t 13t NE NYJ 13 2. PIT 12 8 15 15 11 3t TEN 10 4t

AFC / OPPONENT/DEFENSE RANK

(F) (G) (H) (I) (J) (K) (L) (M) (N) (O) (P) (Q) (R) Tm (A) (B) (C) (D) (E) (S) BAL BUF 2t 12 CIN CLE 2t DEN 2. 2. HOU 15 14t 10 10t 14 IND 6 6t JAC 10 12t KC LV 10t 13 LAC 12 14t 16 12t 15 8 AIM 2. 2. NF. 2. 2. NYJ 16 16 13t 16 PIT 14 13t 12 <u>TEN</u> 5 6t

- (A) Total Yards per Game
- (B) Yards per Play
- (C) Rushing Yards per Game
- (D) Rushing Yards per Attempt
- (E) Passing Net Yards per Game
- (F) Passing Net Yards per Play
- (G) Passing, Percent Had Intercepted
- (H) Sacks per Pass Play
- (I) First Downs per Game
- (J) Third Down Efficiency
- (K) Fourth Down Efficiency
- (L) Punt Return Average
- (M) Kickoff Return Average
- (N) Gross Punting Average
- (O) Net Punting Average(P) Points per Game
- (Q) Field Goal Percentage
- Combined Offense/Defense Rank
- (R) Points per Game Differential
- (S) Net Yards per Game Differential

NFC / TEAM/OFFENSE RANK

Tm (A) (B) (C) (D) (E) (F) (G) (H) (I) (J) (K) (L) (M) (N) (O) (P) ARI 5 7 7 12 5 3 10 12 4 3 3 8 8 1 5 4 (0) ATL 10 12t CAR 15 2t CHI 16 DAL 1 DET 11 2. GB LAR MIN 3 NO 12 NYG 13 12t 11 PHI 8 2t SF 12t $1\overline{1}$ SEA 14 2. TB WAS 9 12t

NFC / OPPONENT/DEFENSE RANK

(F) (G) (H) (I) (J) (K) (L) (M) (N) (O) (P) (Q) (R) (S)Tm (A) (B) (C) (D) (E) ARI 3 ATL 13 CAR CHI 6t 11 14t 3t DAL 11 2. DET 14 13t 10 GB 4 LAR 9 бt MIN 15 NO NYG 12 13 13 PHI 6t б 6t SF 3t 3t SEA 16 3t TB WAS 10 14 13t 14t 12

- (A) Total Yards per Game
- (B) Yards per Play
- (C) Rushing Yards per Game
- (D) Rushing Yards per Attempt
- (E) Passing Net Yards per Game
- (F) Passing Net Yards per Play
- (G) Passing, Percent Had Intercepted
- (H) Sacks per Pass Play
- (I) First Downs per Game
- (J) Third Down Efficiency
- (K) Fourth Down Efficiency
- (L) Punt Return Average
- (M) Kickoff Return Average
- (N) Gross Punting Average
- (0) Net Punting Average
- (P) Points per Game
- (Q) Field Goal Percentage

Combined Offense/Defense Rank

- (R) Points per Game Differential
- (S) Net Yards per Game Differential

NFL / TEAM/OFFENSE RANK

(A) (B) (C) (D) (E) (F) (G) (H) (I) (J) (K) (L) (M) (N) (O) (P) (Q) Tm BAL 6 22t 14t 22t 12t 22 CIN 15 2.0 1.0 14t CLE 16 27t **DEN 19** 6t 12 23t 18 **HOU 32** 3.0 2.8 2.0 2.7 2.8 2.0 IND 12 8t 11 JAC 30 KC ${\tt LV}$ 17t 16 7t LAC MIA 23 22t 4t 26 23t 27t NE NYJ 22 2.3 2.3 2. 2.7 2.6 2.5 2.4 PIT 21 28 14 7t TEN 18 6t 21t 2.2 2.1 21t ARI 2. ATL 24 26t 14 CAR 29 4t CHI 31 DAL 1 DET 25 GB 13 8t 4t 29 LAR MIN 4 NO 26 NYG 27 22t 11 26t 22 PHI 14 4t SF 12t 24t SEA 28 TB 2 17t 23 WAS 20 24t

Team/Offense Rank

- (A) Total Yards per Game
- (B) Yards per Play
- (C) Rushing Yards per Game
- (D) Rushing Yards per Attempt
- (E) Passing Net Yards per Game
- (F) Passing Net Yards per Play
- (G) Passing, Percent Had Intercepted
- (H) Sacks per Pass Play
- (I) First Downs per Game
- (J) Third Down Efficiency
- (K) Fourth Down Efficiency
- (L) Punt Return Average
- (M) Kickoff Return Average
- (N) Gross Punting Average
- (O) Net Punting Average
- (P) Points per Game
- (Q) Field Goal Percentage

NFL / OPPONENT/DEFENSE RANK

(A) (B) (C) (D) (E) (F) (G) (H) (I) (J) (K) (L) (M) (N) (O) (P) (Q) (R) (S) Tm BAL 18 бt 2t 24t BUF CIN 15 2.0 1.0 2.0 CLE 12t 22t 2t 2 DEN 28t 20 **HOU 28** 3.0 2.7 29t 13 22t 30 2.7 IND 14 9t JAC 19 17t 17t 22 27t 21 19t 29 KC LV 22t 25 LAC 23 28t 32 27t 28t 19 MIA 17 8 21 2.4 NE NYJ 31 2.3 2.7 2.6 26t 32 2.8 2.5 PIT 27 20t 13 26t 23 TEN 9t 17t 27 2.2 12t 2.8 2.7 2.0 ARI ATL 26 19t 10 CAR 2 CHI 11t 28t 27 6t DAL 22 DET 29 22t 21 GB 9t 10 LAR 16 20t 26 13t 8 2.7 29t. 7 MIN 30 2.8 2.2 2. 2.7 2.5 2.4 2.5 12 17 14t NO NYG 25 24t 26 28t 21 PHI 11t 8 13t 11 SF 6t 7t SEA 32 7t TB 10 17t 12 20 11 WAS 20 2.4 16 31 22t 17 28t 24

Opponent/Defense Rank

- (A) Total Yards per Game
- (B) Yards per Play
- (C) Rushing Yards per Game
- (D) Rushing Yards per Attempt
- (E) Passing Net Yards per Game
- (F) Passing Net Yards per Play
- (G) Passing, Percent Had Intercepted
- (H) Sacks per Pass Play
- (I) First Downs per Game
- (J) Third Down Efficiency
- (K) Fourth Down Efficiency
- (L) Punt Return Average
- (M) Kickoff Return Average
- (N) Gross Punting Average(O) Net Punting Average
- (P) Points per Game
- (Q) Field Goal Percentage

Combined Offense/Defense Rank

- (R) Points per Game Differential
- (S) Net Yards per Game Differential

AFC / TOTAL OFFENSE

Rank	Team	Total	Rushing	Passing	Total	Rushing	Passing
1)	Kansas City	5561	1538	4023	397.2	109.9	287.4
2)	L.A. Chargers	5436	1556	3880	388.3	111.1	277.1
3)	Baltimore	5398	2026	3372	385.6	144.7	240.9
4)	Buffalo	5290	1692	3598	377.9	120.9	257.0
5)	Las Vegas	4842	1100	3742	372.5	84.6	287.8
6)	Indianapolis	5060	2198	2862	361.4	157.0	204.4
7)	Cincinnati	4913	1526	3387	350.9	109.0	241.9
8)	Cleveland	4539	1865	2674	349.2	143.5	205.7
9)	New England	4870	1687	3183	347.9	120.5	227.4
10)	Tennessee	4831	1992	2839	345.1	142.3	202.8
11)	Denver	4777	1733	3044	341.2	123.8	217.4
12)	Pittsburgh	4445	1184	3261	317.5	84.6	232.9
13)	N.Y. Jets	4408	1196	3212	314.9	85.4	229.4
14)	Miami	4406	1213	3193	314.7	86.6	228.1
15)	Jacksonville	4236	1442	2794	302.6	103.0	199.6
16)	Houston	3715	1083	2632	265.4	77.4	188.0

AFC / TOTAL DEFENSE

_		_			_		
Rank	Team	Total	Rushing	Passing	Total	Rushing	Passing
1)	Buffalo	4031	1573	2458	287.9	112.4	175.6
2)	New England	4305	1714	2591	307.5	122.4	185.1
3)	Denver	4471	1493	2978	319.4	106.6	212.7
4)	Cleveland	4176	1381	2795	321.2	106.2	215.0
5)	Tennessee	4609	1217	3392	329.2	86.9	242.3
6)	Indianapolis	4812	1535	3277	343.7	109.6	234.1
7)	Cincinnati	4840	1343	3497	345.7	95.9	249.8
8)	Miami	4887	1452	3435	349.1	103.7	245.4
9)	Baltimore	4916	1207	3709	351.1	86.2	264.9
10)	Jacksonville	4925	1579	3346	351.8	112.8	239.0
11)	Las Vegas	4636	1629	3007	356.6	125.3	231.3
12)	L.A. Chargers	5020	1915	3105	358.6	136.8	221.8
13)	Kansas City	5130	1618	3512	366.4	115.6	250.9
14)	Pittsburgh	5145	2014	3131	367.5	143.9	223.6
15)	Houston	5297	2030	3267	378.4	145.0	233.4
16)	N.Y. Jets	5485	1987	3498	391.8	141.9	249.9

NFC / TOTAL OFFENSE

Rank	Team	Total	Rushing	Passing	Total	Rushing	Passing
1)	Dallas	5646	1795	3851	403.3	128.2	275.1
2)	Tampa Bay	5634	1366	4268	402.4	97.6	304.9
3)	Minnesota	5077	1601	3476	390.5	123.2	267.4
4)	L.A. Rams	4999	1264	3735	384.5	97.2	287.3
5)	Arizona	5270	1698	3572	376.4	121.3	255.1
6)	San Francisco	5133	1773	3360	366.6	126.6	240.0
7)	Green Bay	5045	1495	3550	360.4	106.8	253.6
8)	Philadelphia	4631	2080	2551	356.2	160.0	196.2
9)	Washington	4371	1593	2778	336.2	122.5	213.7
10)	Atlanta	4388	1246	3142	313.4	89.0	224.4
11)	Detroit	4385	1562	2823	313.2	111.6	201.6
12)	New Orleans	4364	1640	2724	311.7	117.1	194.6
13)	N.Y. Giants	4360	1349	3011	311.4	96.4	215.1
14)	Seattle	4033	1357	2676	310.2	104.4	205.8
15)	Carolina	4313	1577	2736	308.1	112.6	195.4
16)	Chicago	3933	1638	2295	302.5	126.0	176.5

NFC / TOTAL DEFENSE

Rank	Team	Total	Rushing	Passing	Total	Rushing	Passing
1)	Carolina	4121	1618	2503	294.4	115.6	178.8
2)	San Francisco	4505	1520	2985	321.8	108.6	213.2
3)	Arizona	4519	1579	2940	322.8	112.8	210.0
4)	Green Bay	4561	1510	3051	325.8	107.9	217.9
5)	Tampa Bay	4671	1246	3425	333.6	89.0	244.6
6t)	Chicago	4374	1560	2814	336.5	120.0	216.5
6t)	Philadelphia	4374	1422	2952	336.5	109.4	227.1
8)	New Orleans	4716	1353	3363	336.9	96.6	240.2
9)	L.A. Rams	4512	1308	3204	347.1	100.6	246.5
10)	Washington	4585	1217	3368	352.7	93.6	259.1
11)	Dallas	4996	1557	3439	356.9	111.2	245.6
12)	N.Y. Giants	5134	1750	3384	366.7	125.0	241.7
13)	Atlanta	5136	1684	3452	366.9	120.3	246.6
14)	Detroit	5327	1862	3465	380.5	133.0	247.5
15)	Minnesota	4959	1684	3275	381.5	129.5	251.9
16)	Seattle	5134	1508	3626	394.9	116.0	278.9

NFL / TOTAL OFFENSE

NFL	/ TOTAL OFFENSE						
Rank	Team	Total	Rushing	Passing	Total	Rushing	Passing
1)	Dallas	5646	1795	3851	403.3	128.2	275.1
2)	Tampa Bay	5634	1366	4268	402.4	97.6	304.9
3)	Kansas City	5561	1538	4023	397.2	109.9	287.4
4)	Minnesota	5077	1601	3476	390.5	123.2	267.4
5)	L.A. Chargers	5436	1556	3880	388.3	111.1	277.1
6)	Baltimore	5398	2026	3372	385.6	144.7	240.9
7)	L.A. Rams	4999	1264	3735	384.5	97.2	287.3
8)	Buffalo	5290	1692	3598	377.9	120.9	257.0
9)	Arizona	5270	1698	3572	376.4	121.3	255.1
10)	Las Vegas	4842	1100	3742	372.5	84.6	287.8
11)	San Francisco	5133	1773	3360	366.6	126.6	240.0
12)	Indianapolis	5060	2198	2862	361.4	157.0	204.4
13)	Green Bay	5045	1495	3550	360.4	106.8	253.6
14)	Philadelphia	4631	2080	2551	356.2	160.0	196.2
15)	Cincinnati	4913	1526	3387	350.9	109.0	241.9
16)	Cleveland	4539	1865	2674	349.2	143.5	205.7
17)	New England	4870	1687	3183	347.9	120.5	227.4
18)	Tennessee	4831	1992	2839	345.1	142.3	202.8
19)	Denver	4777	1733	3044	341.2	123.8	217.4
20)	Washington	4371	1593	2778	336.2	122.5	213.7
21)	Pittsburgh	4445	1184	3261	317.5	84.6	232.9
22)	N.Y. Jets	4408	1196	3212	314.9	85.4	229.4
23)	Miami	4406	1213	3193	314.7	86.6	228.1
24)	Atlanta	4388	1246	3142	313.4	89.0	224.4
25)	Detroit	4385	1562	2823	313.2	111.6	201.6
26)	New Orleans	4364	1640	2724	311.7	117.1	194.6
27)	N.Y. Giants	4360	1349	3011	311.4	96.4	215.1
28)	Seattle	4033	1357	2676	310.2	104.4	205.8
29)	Carolina	4313	1577	2736	308.1	112.6	195.4
30)	Jacksonville	4236	1442	2794	302.6	103.0	199.6
31)	Chicago	3933	1638	2295	302.5 265.4	126.0 77.4	176.5
32)	Houston	3715	1083	2632	205.4	//.4	188.0
NFL	/ TOTAL DEFENSE						
Rank	Team	Total	Rushing	Passing	Total	Rushing	Passing
1)	Buffalo	4031	1573	2458	287.9	112.4	175.6
2)	Carolina	4121	1618	2503	294.4	115.6	178.8
3)	New England	4305	1714	2591	307.5	122.4	185.1
4)	Denver	4471	1493	2978	319.4	106.6	212.7

	_					_ ,,	
	Team		Rushing	_		Rushing	_
1)	Buffalo	4031	1573	2458	287.9	112.4	175.6
2)	Carolina	4121	1618	2503	294.4	115.6	178.8
3)	New England	4305	1714	2591	307.5	122.4	185.1
4)	Denver	4471	1493	2978	319.4	106.6	212.7
5)	Cleveland	4176	1381	2795	321.2	106.2	215.0
6)	San Francisco	4505	1520	2985	321.8	108.6	213.2
7)	Arizona	4519	1579	2940	322.8	112.8	210.0
8)	Green Bay	4561	1510	3051	325.8	107.9	217.9
9)	Tennessee	4609	1217	3392	329.2	86.9	242.3
10)	Tampa Bay	4671	1246	3425	333.6	89.0	244.6
11t)	Chicago	4374	1560	2814	336.5	120.0	216.5
11t)	Philadelphia	4374	1422	2952	336.5	109.4	227.1
13)	New Orleans	4716	1353	3363	336.9	96.6	240.2
14)	Indianapolis	4812	1535	3277	343.7	109.6	234.1
15)	Cincinnati	4840	1343	3497	345.7	95.9	249.8
16)	L.A. Rams	4512	1308	3204	347.1	100.6	246.5
17)	Miami	4887	1452	3435	349.1	103.7	245.4
18)	Baltimore	4916	1207	3709	351.1	86.2	264.9
19)	Jacksonville	4925	1579	3346	351.8	112.8	239.0
20)	Washington	4585	1217	3368	352.7	93.6	259.1
21)	Las Vegas	4636	1629	3007	356.6	125.3	231.3
22)	Dallas	4996	1557	3439	356.9	111.2	245.6
23)	L.A. Chargers	5020	1915	3105	358.6	136.8	221.8
24)	Kansas City	5130	1618	3512	366.4	115.6	250.9
25)	N.Y. Giants	5134	1750	3384	366.7	125.0	241.7
26)	Atlanta	5136	1684	3452	366.9	120.3	246.6
27)	Pittsburgh	5145	2014	3131	367.5	143.9	223.6
28)	Houston	5297	2030	3267	378.4	145.0	233.4
29)	Detroit	5327	1862	3465	380.5	133.0	247.5
30)	Minnesota	4959	1684	3275	381.5	129.5	251.9
31)	N.Y. Jets	5485	1987	3498	391.8	141.9	249.9
32)	Seattle	5134	1508	3626	394.9	116.0	278.9
J 4 ,		5151	1300	3020	551.5	110.0	2,0.5

AFC / TAKEAWAYS, GIVEAWAYS

		TAKEAWAYS			GIVEAWAYS				ſet
Rank	Team	Int H	Fum :	rotal	Int	Fum	Total	D	iff
1)	Indianapolis	17	14	31	7	10	17	=	+14
2)	New England	20	7	27	10	8	18	=	+9
3)	Buffalo	17	10	27	13	6	19	=	+8
4)	L.A. Chargers	11	9	20	12	5	17	=	+3
5t)	Cleveland	11	5	16	7	7	14	=	+2
5t)	Pittsburgh	9	8	17	8	7	15	=	+2
7t)	Denver	12	4	16	9	7	16	=	0
7t)	Houston	14	7	21	14	7	21	=	0
7t)	Kansas City	14	11	25	13	12	25	=	0
10)	Miami	11	10	21	12	11	23	=	-2
11)	Cincinnati	11	7	18	14	7	21	=	-3
12)	Las Vegas	5	8	13	10	7	17	=	-4
13)	Tennessee	13	5	18	14	11	25	=	<u>-7</u>
14)	Baltimore	6	5	11	14	6	20	=	-9
15)	N.Y. Jets	6	6	12	20	6	26	=	-14
16)	Jacksonville	6	1	7	14	11	25	=	-18
	Totals	183	117	300	191	128	319	=	-19

NFC / TAKEAWAYS, GIVEAWAYS

		TAKEAWAYS			GIVEAWAYS				Net
Rank	Team	Int 1	Fum '	Total	Int	Fum	Total	1	Diff
1t)	Dallas	23	8	31	11	8	19	=	+12
1t)	Green Bay	14	8	22	5	5	10	=	+12
3)	Arizona	12	12	24	11	3	14	=	+10
4)	Tampa Bay	15	10	25	11	7	18	=	+7
5t)	L.A. Rams	14	5	19	10	4	14	=	+5
5t)	Minnesota	11	5	16	5	6	11	=	+5
7t)	New Orleans	15	4	19	11	5	16	=	+3
7t)	Seattle	7	6	13	5	5	10	=	+3
9)	Philadelphia	9	4	13	8	5	13	=	0
10)	N.Y. Giants	13	7	20	14	7	21	=	-1
11)	San Francisco	6	11	17	9	10	19	=	-2
12)	Detroit	9	6	15	10	9	19	=	-4
13)	Atlanta	8	8	16	14	7	21	=	-5
14)	Washington	8	6	14	12	9	21	=	-7
15)	Carolina	9	7	16	18	6	24	=	-8
16)	Chicago	5	6	11	16	6	22	=	-11
	Totals	178	113	291	170	102	272	=	+19

NFL / TAKEAWAYS, GIVEAWAYS

Name	NFL / TAKEAWAYS, GIVEAWAYS											
1) Indianapolis			TAI	KEAW	AYS	G]	IVEAV	VAYS	ľ	l et		
2t) Dallas 23 8 31 11 8 19 = +12 2t) Green Bay 14 8 22 5 5 10 = +12 4) Arizona 12 12 24 11 3 14 = +10 5) New England 20 7 27 10 8 18 = +9 6) Buffalo 17 10 27 13 6 19 = +8 7) Tampa Bay 15 10 25 11 7 18 = +7 8t) L.A. Rams 14 5 19 10 4 14 = +5 8t) Minnesota 11 5 16 5 6 11 = +5 10t) L.A. Chargers 11 9 20 12 5 17 = +3 10t) Seattle 7 6 13 5 5 10 = +3 10t) Seattle 7 6 13 5 5 10 = +3 10t) Seattle 7 6 13 5 7	Rank	Team	Int 1	Fum :	rotal	Int	Fum	Total	Ι	Diff		
2t) Green Bay 14 8 22 5 5 10 = +12 4) Arizona 12 12 24 11 3 14 = +10 5) New England 20 7 27 10 8 18 = +9 6) Buffalo 17 10 27 13 6 19 = +8 7) Tampa Bay 15 10 25 11 7 18 = +7 8t) L.A. Rams 14 5 19 10 4 14 = +5 8t) Minnesota 11 5 16 5 6 11 = +5 10t) L.A. Chargers 11 9 20 12 5 17 = +3 10t) New Orleans 15 4 19 11 5 16 = 11 +3 10t) New Orleans 15 4 19 11 5 16 = 17 14 = +2 13t) Cleveland 11 <t< td=""><td>1)</td><td>Indianapolis</td><td>17</td><td>14</td><td>31</td><td>7</td><td>10</td><td>17</td><td>=</td><td>+14</td></t<>	1)	Indianapolis	17	14	31	7	10	17	=	+14		
4) Arizona 12 12 24 11 3 14 = +10 5) New England 20 7 27 10 8 18 = +9 6) Buffalo 17 10 27 13 6 19 = +8 7) Tampa Bay 15 10 25 11 7 18 = +7 8t) L.A. Rams 14 5 19 10 4 14 = +5 8t) Minnesota 11 5 16 5 6 11 = +5 8t) Minnesota 11 5 16 5 6 11 = +5 8t) Minnesota 11 5 16 5 6 11 = +5 10t) L.A. Chargers 11 9 20 12 5 17 = +3 10t) New Orleans 15 4 19 11 5 16 -7 7 14 = +2 13t) Pittsburgh 9 8	2t)	Dallas	23	8	31	11	8	19	=	+12		
5) New England 20 7 27 10 8 18 = +9 6) Buffalo 17 10 27 13 6 19 = +8 7) Tampa Bay 15 10 25 11 7 18 = +7 8t) L.A. Rams 14 5 19 10 4 14 = +5 8t) Minnesota 11 5 16 5 6 11 = +5 10t) L.A. Chargers 11 9 20 12 5 17 = +3 10t) New Orleans 15 4 19 11 5 16 = +3 10t) Seattle 7 6 13 5 10 = +3 10t) Seattle 7 6 13 5 10 = +3 10t) Seattle 7 6 13 5 10 = +3 10t)	2t)	Green Bay	14	8	22	5	5	10	=	+12		
6) Buffalo	4)	Arizona	12	12	24	11	3	14	=	+10		
7) Tampa Bay 15 10 25 11 7 18 = +7 8t) L.A. Rams 14 5 19 10 4 14 = +5 8t) Minnesota 11 5 16 5 6 11 = +5 10t) L.A. Chargers 11 9 20 12 5 17 = +3 10t) New Orleans 15 4 19 11 5 16 = +3 10t) Seattle 7 6 13 5 5 10 = +3 13t) Cleveland 11 5 16 7 7 14 = +2 13t) Pittsburgh 9 8 17 8 7 15 = +2 15t) Denver 12 4 16 9 7 16 = 0 15t) Houston 14 7 21 14 7 21 = 0 15t) Kansas City 14 11 25 13 12 25 = 0 15t) Philadelphia 9 4 13 8 5 13 = 0 19) N.Y. Giants 13 7 20 14 7 21 = -1 20t) Miami 11 10 21 12 11 23 = -2 20t) San Francisco 6 11 17 9 10 19 = -2 22) Cincinnati 11 7 18 14 7 21 = -3 23t) Las Vegas 5 8 13 10 7 17 = -4 23t) Detroit 9 6 15 10 9 19 = -4 25) Atlanta 8 8 16 14 7 21 = -5 26t) Tennessee 13 5 18 14 11 25 = -7 26t) Washington 8 6 14 12 9 21 = -7 28) Carolina 9 7 16 18 6 24 = -8 29) Baltimore 6 5 11 14 6 20 = -9 30) Chicago 5 6 11 16 6 22 = -11 31) N.Y. Jets 6 6 12 20 6 26 = -14 32) Jacksonville 6 1 7 14 11 25 = -18	5)	New England	20	7	27	10	8	18	=	+9		
8t) L.A. Rams 14 5 19 10 4 14 = +5 8t) Minnesota 11 5 16 5 6 11 = +5 10t) L.A. Chargers 11 9 20 12 5 17 = +3 10t) New Orleans 15 4 19 11 5 16 = +3 10t) Seattle 7 6 13 5 5 10 = +3 10t) Seattle 7 6 13 5 5 10 = +3 10t) Seattle 7 6 13 5 5 10 = +3 13t) Cleveland 11 5 16 7 7 14 = +2 13t) Pittsburgh 9 8 17 8 7 15 = +2 15t) Denver 12 4 16 9 7 16 = 0 15t) Houston 14 7 21 14 7	6)	Buffalo	17	10	27	13	6	19	=	+8		
8t) Minnesota 11 5 16 5 6 11 = +5 10t) L.A. Chargers 11 9 20 12 5 17 = +3 10t) New Orleans 15 4 19 11 5 16 = +3 10t) Seattle 7 6 13 5 5 10 = +3 13t) Cleveland 11 5 16 7 7 14 = +2 13t) Pittsburgh 9 8 17 8 7 15 = +2 15t) Denver 12 4 16 9 7 16 = 0 15t) Houston 14 7 21 14 7 21 = 0 15t) Houston 14 7 21 14 7 21 = 0 15t) Houston 14 11 25 13 12 25 = 0 15t) Houston 14 11 25 13 12	7)	Tampa Bay	15	10	25	11	7	18	=	+7		
10t) L.A. Chargers 11 9 20 12 5 17 = +3 10t) New Orleans 15 4 19 11 5 16 = +3 10t) Seattle 7 6 13 5 5 10 = +3 13t) Cleveland 11 5 16 7 7 14 = +2 13t) Pittsburgh 9 8 17 8 7 15 = +2 15t) Denver 12 4 16 9 7 16 = 0 15t) Houston 14 7 21 14 7 21 = 0 15t) Kansas City 14 11 25 13 12 25 = 0 15t) Philadelphia 9 4 13 8 5 13 = 0 19) N.Y. Giants 13 7 20 14 7 21 = -1 20t) Miami 11 10 21 12 11 23 = -2 20t) San Francisco 6 11 17 9	8t)	L.A. Rams	14	5	19	10	4	14	=	+5		
10t) New Orleans 15 4 19 11 5 16 = +3 10t) Seattle 7 6 13 5 5 10 = +3 13t) Cleveland 11 5 16 7 7 14 = +2 13t) Pittsburgh 9 8 17 8 7 15 = +2 15t) Denver 12 4 16 9 7 16 = 0 15t) Houston 14 7 21 14 7 21 = 0 15t) Kansas City 14 11 25 13 12 25 = 0 15t) Philadelphia 9 4 13 8 5 13 = 0 19) N.Y. Giants 13 7 20 14 7 21 = -1 20t) Miami 11 10 21 12 11 23 = -2 20t) San Francisco 6 11 17 9 10 19 = -2 22) Cincinnati 11 7 18 14	8t)	Minnesota	11	5	16	5	6	11	=	+5		
10t) Seattle 7 6 13 5 5 10 = +3 13t) Cleveland 11 5 16 7 7 14 = +2 13t) Pittsburgh 9 8 17 8 7 15 = +2 15t) Denver 12 4 16 9 7 16 = 0 15t) Houston 14 7 21 14 7 21 = 0 15t) Kansas City 14 11 25 13 12 25 = 0 15t) Philadelphia 9 4 13 8 5 13 = 0 15t) Philadelphia 9 4 13 8 5 13 = 0 15t) Philadelphia 9 4 13 8 5 13 = 0 15t) Philadelphia 9 4 13 8 5 13 = 0 19t) N.Y. Giants 13 7 20 14 7 21 = -1 20t) Miami 11 10 21 12 1	10t)	L.A. Chargers	11	9	20	12	5	17	=	+3		
13t) Cleveland 11 5 16 7 7 14 = +2 13t) Pittsburgh 9 8 17 8 7 15 = +2 15t) Denver 12 4 16 9 7 16 = 0 15t) Houston 14 7 21 14 7 21 = 0 15t) Kansas City 14 11 25 13 12 25 = 0 15t) Philadelphia 9 4 13 8 5 13 = 0 19) N.Y. Giants 13 7 20 14 7 21 = -1 20t) Miami 11 10 21 12 11 23 = -2 20t) San Francisco 6 11 17 9 10 19 = -2 22) Cincinnati 11 7 18 14 7 21 = -3 23t) Las Vegas 5 8 13 10 7 17 = -4 25) Atlanta 8 8 16 14 <t< td=""><td>10t)</td><td>New Orleans</td><td>15</td><td>4</td><td>19</td><td>11</td><td>5</td><td>16</td><td>=</td><td>+3</td></t<>	10t)	New Orleans	15	4	19	11	5	16	=	+3		
13t) Pittsburgh 9 8 17 8 7 15 = +2 15t) Denver 12 4 16 9 7 16 = 0 15t) Houston 14 7 21 14 7 21 = 0 15t) Kansas City 14 11 25 13 12 25 = 0 15t) Philadelphia 9 4 13 8 5 13 = 0 19) N.Y. Giants 13 7 20 14 7 21 = -1 20t) Miami 11 10 21 12 11 23 = -2 20t) San Francisco 6 11 17 9 10 19 = -2 20t) San Francisco 6 11 17 9 10 19 = -2 22) Cincinnati 11 7 18 14 7 21 = -3 23t) Detroit 9 6 15 10 9 19 =	10t)	Seattle	7	6	13	5	5	10	=	+3		
15t) Denver 12 4 16 9 7 16 = 0 15t) Houston 14 7 21 14 7 21 = 0 15t) Kansas City 14 11 25 13 12 25 = 0 15t) Philadelphia 9 4 13 8 5 13 = 0 19) N.Y. Giants 13 7 20 14 7 21 = -1 20t) Miami 11 10 21 12 11 23 = -2 20t) San Francisco 6 11 17 9 10 19 = -2 20t) San Francisco 6 11 17 9 10 19 = -2 20t) Cincinnati 11 7 18 14 7 21 = -3 23t) Las Vegas 5 8 13 10 7 17 = -4 25t) Atlanta 8 8 16 14 7 <t< td=""><td>13t)</td><td>Cleveland</td><td>11</td><td>5</td><td>16</td><td>7</td><td>7</td><td>14</td><td>=</td><td>+2</td></t<>	13t)	Cleveland	11	5	16	7	7	14	=	+2		
15t) Houston 14 7 21 14 7 21 = 0 15t) Kansas City 14 11 25 13 12 25 = 0 15t) Philadelphia 9 4 13 8 5 13 = 0 19) N.Y. Giants 13 7 20 14 7 21 = -1 20t) Miami 11 10 21 12 11 23 = -2 20t) San Francisco 6 11 17 9 10 19 = -2 20t) San Francisco 6 11 17 9 10 19 = -2 22) Cincinnati 11 7 18 14 7 21 = -3 23t) Las Vegas 5 8 13 10 7 17 = -4 23t) Detroit 9 6 15 10 9 19 = -4 25) Atlanta 8 8 16 14 7 <t< td=""><td>13t)</td><td>Pittsburgh</td><td>9</td><td>8</td><td>17</td><td>8</td><td>7</td><td>15</td><td>=</td><td>+2</td></t<>	13t)	Pittsburgh	9	8	17	8	7	15	=	+2		
15t) Kansas City 14 11 25 13 12 25 = 0 15t) Philadelphia 9 4 13 8 5 13 = 0 19) N.Y. Giants 13 7 20 14 7 21 = -1 20t) Miami 11 10 21 12 11 23 = -2 20t) San Francisco 6 11 17 9 10 19 = -2 20t) San Francisco 6 11 17 9 10 19 = -2 20 Cincinnati 11 7 18 14 7 21 = -3 23t) Las Vegas 5 8 13 10 7 17 = -4 23t) Detroit 9 6 15 10 9 19 = -4 25) Atlanta 8 8 16 14 7 21 = -5 26t) Tennessee 13 5 18 14 <t< td=""><td>15t)</td><td>Denver</td><td>12</td><td>4</td><td>16</td><td>9</td><td>7</td><td>16</td><td>=</td><td>0</td></t<>	15t)	Denver	12	4	16	9	7	16	=	0		
15t) Philadelphia 9 4 13 8 5 13 = 0 19) N.Y. Giants 13 7 20 14 7 21 = -1 20t) Miami 11 10 21 12 11 23 = -2 20t) San Francisco 6 11 17 9 10 19 = -2 22) Cincinnati 11 7 18 14 7 21 = -3 23t) Las Vegas 5 8 13 10 7 17 = -4 23t) Detroit 9 6 15 10 9 19 = -4 25) Atlanta 8 8 16 14 7 21 = -5 26t) Washington 8 6 14 12 9 21 = -7 28) Carolina 9 7 16 18 6 24 = -8 29) Baltimore 6 5 11 14 6 20	15t)	Houston	14	7	21	14	7	21	=	0		
19) N.Y. Giants 13 7 20 14 7 21 = -1 20t) Miami 11 10 21 12 11 23 = -2 20t) San Francisco 6 11 17 9 10 19 = -2 22) Cincinnati 11 7 18 14 7 21 = -3 23t) Las Vegas 5 8 13 10 7 17 = -4 23t) Detroit 9 6 15 10 9 19 = -4 25) Atlanta 8 8 16 14 7 21 = -5 26t) Tennessee 13 5 18 14 11 25 = -7 26t) Washington 8 6 14 12 9 21 = -7 28) Carolina 9 7 16 18 6 24 = -8 29) Baltimore 6 5 11 14 6 20 = -9 30) Chicago 5 6 11 16 6 22 = -11 31) N.Y. Jets 6 6 6 12 20 6 26 = -14 32) Jacksonville 6 1 7 14 11 25 = -18	15t)	Kansas City	14	11	25	13	12	25	=	0		
20t) Miami 11 10 21 12 11 23 = -2 20t) San Francisco 6 11 17 9 10 19 = -2 22) Cincinnati 11 7 18 14 7 21 = -3 23t) Las Vegas 5 8 13 10 7 17 = -4 23t) Detroit 9 6 15 10 9 19 = -4 25) Atlanta 8 8 16 14 7 21 = -5 26t) Tennessee 13 5 18 14 11 25 = -7 26t) Washington 8 6 14 12 9 21 = -7 28) Carolina 9 7 16 18 6 24 = -8 29) Baltimore 6 5 11 14 6 20 = -9 30) Chicago 5 6 11 16 6 <	15t)	Philadelphia	9	4	13	8	5	13	=	0		
20t) San Francisco 6 11 17 9 10 19 = -2 22) Cincinnati 11 7 18 14 7 21 = -3 23t) Las Vegas 5 8 13 10 7 17 = -4 23t) Detroit 9 6 15 10 9 19 = -4 25) Atlanta 8 8 16 14 7 21 = -5 26t) Tennessee 13 5 18 14 11 25 = -7 26t) Washington 8 6 14 12 9 21 = -7 28) Carolina 9 7 16 18 6 24 = -8 29) Baltimore 6 5 11 14 6 20 = -9 30) Chicago 5 6 11 16 6 22 = -11 31) N.Y. Jets 6 6 12 20 6	19)	N.Y. Giants	13	7	20	14	7	21	=	-1		
22) Cincinnati 11 7 18 14 7 21 = -3 23t) Las Vegas 5 8 13 10 7 17 = -4 23t) Detroit 9 6 15 10 9 19 = -4 25) Atlanta 8 8 16 14 7 21 = -5 26t) Tennessee 13 5 18 14 11 25 = -7 26t) Washington 8 6 14 12 9 21 = -7 28) Carolina 9 7 16 18 6 24 = -8 29) Baltimore 6 5 11 14 6 20 = -9 30) Chicago 5 6 11 16 6 22 = -11 31) N.Y. Jets 6 6 12 20 6 26 = -18 32) Jacksonville 6 1 7 14 11 25	20t)	Miami	11	10	21	12	11	23	=	-2		
23t) Las Vegas 5 8 13 10 7 17 = -4 23t) Detroit 9 6 15 10 9 19 = -4 25) Atlanta 8 8 16 14 7 21 = -5 26t) Tennessee 13 5 18 14 11 25 = -7 26t) Washington 8 6 14 12 9 21 = -7 28) Carolina 9 7 16 18 6 24 = -8 29) Baltimore 6 5 11 14 6 20 = -9 30) Chicago 5 6 11 16 6 22 = -11 31) N.Y. Jets 6 6 12 20 6 26 = -14 32) Jacksonville 6 1 7 14 11 25 = -18	20t)	San Francisco	6	11	17	9	10	19	=			
23t) Detroit 9 6 15 10 9 19 = -4 25) Atlanta 8 8 16 14 7 21 = -5 26t) Tennessee 13 5 18 14 11 25 = -7 26t) Washington 8 6 14 12 9 21 = -7 28) Carolina 9 7 16 18 6 24 = -8 29) Baltimore 6 5 11 14 6 20 = -9 30) Chicago 5 6 11 16 6 22 = -11 31) N.Y. Jets 6 6 12 20 6 26 = -14 32) Jacksonville 6 1 7 14 11 25 = -18	22)	Cincinnati	11	7	18	14	7	21	=	- 3		
25) Atlanta 8 8 16 14 7 21 = -5 26t) Tennessee 13 5 18 14 11 25 = -7 26t) Washington 8 6 14 12 9 21 = -7 28) Carolina 9 7 16 18 6 24 = -8 29) Baltimore 6 5 11 14 6 20 = -9 30) Chicago 5 6 11 16 6 22 = -11 31) N.Y. Jets 6 6 12 20 6 26 = -14 32) Jacksonville 6 1 7 14 11 25 = -18	23t)	Las Vegas	5	8	13	10	7	17	=	-4		
26t) Tennessee 13 5 18 14 11 25 = -7 26t) Washington 8 6 14 12 9 21 = -7 28) Carolina 9 7 16 18 6 24 = -8 29) Baltimore 6 5 11 14 6 20 = -9 30) Chicago 5 6 11 16 6 22 = -11 31) N.Y. Jets 6 6 12 20 6 26 = -14 32) Jacksonville 6 1 7 14 11 25 = -18	23t)	Detroit	9	6	15	10	9	19	=	-4		
26t) Washington 8 6 14 12 9 21 = -7 28) Carolina 9 7 16 18 6 24 = -8 29) Baltimore 6 5 11 14 6 20 = -9 30) Chicago 5 6 11 16 6 22 = -11 31) N.Y. Jets 6 6 12 20 6 26 = -14 32) Jacksonville 6 1 7 14 11 25 = -18	25)	Atlanta	8	8	16	14	7		=	-5		
28) Carolina 9 7 16 18 6 24 = -8 29) Baltimore 6 5 11 14 6 20 = -9 30) Chicago 5 6 11 16 6 22 = -11 31) N.Y. Jets 6 6 12 20 6 26 = -14 32) Jacksonville 6 1 7 14 11 25 = -18	26t)	Tennessee	13	5	18	14	11	25	=	<u>-7</u>		
29) Baltimore 6 5 11 14 6 20 = -9 30) Chicago 5 6 11 16 6 22 = -11 31) N.Y. Jets 6 6 12 20 6 26 = -14 32) Jacksonville 6 1 7 14 11 25 = -18			8	-	14		9	21	=	-7		
30) Chicago 5 6 11 16 6 22 = -11 31) N.Y. Jets 6 6 12 20 6 26 = -14 32) Jacksonville 6 1 7 14 11 25 = -18	28)	Carolina			16	18	6	24	=	-8		
31) N.Y. Jets 6 6 12 20 6 26 = -14 32) Jacksonville 6 1 7 14 11 25 = -18						14	6		=	-9		
32) Jacksonville 6 1 7 14 11 25 = -18				6	11	16	6		=			
		N.Y. Jets	6	6	12	20	6		=			
Totals 361 230 591 361 230 591 = 0	32)	Jacksonville	6	_	-	14	11		=	-18		
		Totals	361	230	591	361	230	591	=	0		

AFC / TEAM/OFFENSE INSIDE THE 20

Rank	Team	Poss	Pts	TD	TD%	FG	Score	Score%
1)	Baltimore	49	252	31	63.3	13	44	89.8
2)	Miami	43	217	27	62.8	9	36	83.7
3)	L.A. Chargers	63	308	39	61.9	13	52	82.5
4)	Buffalo	61	319	37	60.7	20	57	93.4
5t)	Cincinnati	40	196	24	60.0	10	34	85.0
5t)	Pittsburgh	40	203	24	60.0	12	36	90.0
7)	Tennessee	52	263	31	59.6	16	47	90.4
8)	Cleveland	37	179	22	59.5	8	30	81.1
9)	Kansas City	54	265	32	59.3	14	46	85.2
10)	Indianapolis	56	267	32	57.1	15	47	83.9
11)	Denver	46	214	26	56.5	11	37	80.4
12)	N.Y. Jets	43	208	24	55.8	15	39	90.7
13)	Jacksonville	29	132	16	55.2	7	23	79.3
14)	New England	50	244	27	54.0	19	46	92.0
15)	Las Vegas	46	204	23	50.0	16	39	84.8
16)	Houston	29	129	14	48.3	11	25	86.2

AFC / OPPONENTS/DEFENSE INSIDE THE 20

Rank	Team	Poss	Pts	TD	TD%	FG	Score	Score%
1)	New England	37	143	17	45.9	9	26	70.3
2)	Denver	31	129	15	48.4	8	23	74.2
3)	Pittsburgh	49	229	24	49.0	21	45	91.8
4)	Buffalo	38	164	19	50.0	10	29	76.3
5)	Miami	49	218	25	51.0	15	40	81.6
6)	Tennessee	52	244	27	51.9	20	47	90.4
7)	Baltimore	36	159	19	52.8	9	28	77.8
8)	Cincinnati	42	202	24	57.1	12	36	85.7
9)	N.Y. Jets	63	323	38	60.3	19	57	90.5
10)	Kansas City	46	225	28	60.9	11	39	84.8
11)	Houston	54	279	33	61.1	16	49	90.7
12)	Jacksonville	48	260	30	62.5	17	47	97.9
13)	L.A. Chargers	55	294	36	65.5	14	50	90.9
14)	Cleveland	41	217	28	68.3	9	37	90.2
15)	Indianapolis	42	231	29	69.0	9	38	90.5
16)	Las Vegas	35	207	27	77.1	6	33	94.3

NFC / TEAM/OFFENSE INSIDE THE 20

Rank	Team	Poss	Pts	TD	TD%	FG	Score	Score%
1)	San Francisco	42	242	31	73.8	9	40	95.2
2)	Seattle	32	169	21	65.6	7	28	87.5
3)	Tampa Bay	58	307	38	65.5	14	52	89.7
4)	Minnesota	43	226	28	65.1	13	41	95.3
5)	New Orleans	45	233	29	64.4	13	42	93.3
6)	Philadelphia	44	237	28	63.6	12	40	90.9
7)	Arizona	56	285	35	62.5	14	49	87.5
8)	L.A. Rams	55	279	33	60.0	16	49	89.1
9)	Carolina	39	193	23	59.0	10	33	84.6
10)	Green Bay	56	266	33	58.9	12	45	80.4
11)	Dallas	52	243	28	53.8	17	45	86.5
12)	Atlanta	45	212	24	53.3	15	39	86.7
13)	Chicago	32	156	17	53.1	12	29	90.6
14)	Washington	39	168	20	51.3	11	31	79.5
15)	Detroit	33	144	16	48.5	10	26	78.8
16)	N.Y. Giants	36	154	16	44.4	14	30	83.3

NFC / OPPONENTS/DEFENSE INSIDE THE 20

Rank	Team	Poss	Pts	TD	$\mathtt{TD}\%$	FG	Score	Score%
1)	New Orleans	39	164	17	43.6	16	33	84.6
2)	Seattle	49	214	24	49.0	16	40	81.6
3)	N.Y. Giants	57	265	30	52.6	19	49	86.0
4)	San Francisco	52	233	28	53.8	12	40	76.9
5)	Tampa Bay	48	235	26	54.2	18	44	91.7
6)	Washington	44	210	24	54.5	15	39	88.6
7)	L.A. Rams	43	204	24	55.8	11	35	81.4
8)	Chicago	47	225	27	57.4	13	40	85.1
9)	Arizona	42	201	25	59.5	9	34	81.0
10)	Dallas	37	186	22	59.5	11	33	89.2
11)	Philadelphia	48	243	31	64.6	11	42	87.5
12)	Minnesota	40	219	27	67.5	9	36	90.0
13)	Detroit	47	260	32	68.1	13	45	95.7
14)	Carolina	42	226	29	69.0	10	39	92.9
15)	Green Bay	39	206	27	69.2	6	33	84.6
16)	Atlanta	53	299	37	69.8	14	51	96.2

NFL / TEAM/OFFENSE INSIDE THE 20

Rank	Team	Poss	Pts	TD	TD%	FG	Score	Score%
1)	San Francisco	42	242	31	73.8	9	40	95.2
2)	Seattle	32	169	21	65.6	7	28	87.5
3)	Tampa Bay	58	307	38	65.5	14	52	89.7
4)	Minnesota	43	226	28	65.1	13	41	95.3
5)	New Orleans	45	233	29	64.4	13	42	93.3
6)	Philadelphia	44	237	28	63.6	12	40	90.9
7)	Baltimore	49	252	31	63.3	13	44	89.8
8)	Miami	43	217	27	62.8	9	36	83.7
9)	Arizona	56	285	35	62.5	14	49	87.5
10)	L.A. Chargers	63	308	39	61.9	13	52	82.5
11)	Buffalo	61	319	37	60.7	20	57	93.4
12t)	Cincinnati	40	196	24	60.0	10	34	85.0
	L.A. Rams	55	279	33	60.0	16	49	89.1
12t)	Pittsburgh	40	203	24	60.0	12	36	90.0
15)	Tennessee	52	263	31	59.6	16	47	90.4
16)	Cleveland	37	179	22	59.5	8	30	81.1
17)	Kansas City	54	265	32	59.3	14	46	85.2
18)	Carolina	39	193	23	59.0	10	33	84.6
19)	Green Bay	56	266	33	58.9	12	45	80.4
20)	Indianapolis	56	267	32	57.1	15	47	83.9
21)	Denver	46	214	26	56.5	11	37	80.4
22)	N.Y. Jets	43	208	24	55.8	15	39	90.7
23)	Jacksonville	29	132	16	55.2	7	23	79.3
24)	New England	50	244	27	54.0	19	46	92.0
25)	Dallas	52	243	28	53.8	17	45	86.5
26)	Atlanta	45	212	24	53.3	15	39	86.7
27)	Chicago	32	156	17	53.1	12	29	90.6
28)	Washington	39	168	20	51.3	11	31	79.5
29)	Las Vegas	46	204	23	50.0	16	39	84.8
30)	Detroit	33	144	16	48.5	10	26	78.8
31)	Houston	29	129	14	48.3	11	25	86.2
32)	N.Y. Giants	36	154	16	44.4	14	30	83.3

NFL / OPPONENTS/DEFENSE INSIDE THE 20

Rank	Team	Poss	Pts	TD	TD%	FG	Score	Score%
1)	New Orleans	39	164	17	43.6	16	33	84.6
2)	New England	37	143	17	45.9	9	26	70.3
3)	Denver	31	129	15	48.4	8	23	74.2
4t)	Pittsburgh	49	229	24	49.0	21	45	91.8
4t)	Seattle	49	214	24	49.0	16	40	81.6
6)	Buffalo	38	164	19	50.0	10	29	76.3
7)	Miami	49	218	25	51.0	15	40	81.6
8)	Tennessee	52	244	27	51.9	20	47	90.4
9)	N.Y. Giants	57	265	30	52.6	19	49	86.0
10)	Baltimore	36	159	19	52.8	9	28	77.8
11)	San Francisco	52	233	28	53.8	12	40	76.9
12)	Tampa Bay	48	235	26	54.2	18	44	91.7
13)	Washington	44	210	24	54.5	15	39	88.6
14)	L.A. Rams	43	204	24	55.8	11	35	81.4
15)	Cincinnati	42	202	24	57.1	12	36	85.7
16)	Chicago	47	225	27	57.4	13	40	85.1
17)	Arizona	42	201	25	59.5	9	34	81.0
18)	Dallas	37	186	22	59.5	11	33	89.2
19)	N.Y. Jets	63	323	38	60.3	19	57	90.5
20)	Kansas City	46	225	28	60.9	11	39	84.8
21)	Houston	54	279	33	61.1	16	49	90.7
22)	Jacksonville	48	260	30	62.5	17	47	97.9
23)	Philadelphia	48	243	31	64.6	11	42	87.5
24)	L.A. Chargers	55	294	36	65.5	14	50	90.9
25)	Minnesota	40	219	27	67.5	9	36	90.0
26)	Detroit	47	260	32	68.1	13	45	95.7
27)	Cleveland	41	217	28	68.3	9	37	90.2
28t)	Carolina	42	226	29	69.0	10	39	92.9
28t)	Indianapolis	42	231	29	69.0	9	38	90.5
30)	Green Bay	39	206	27	69.2	6	33	84.6
31)	Atlanta	53	299	37	69.8	14	51	96.2
32)	Las Vegas	35	207	27	77.1	6	33	94.3

 ${\tt AFC}$ / OFFENSE/TEAMS: FIRST DOWNS, THIRD DOWNS, FOURTH DOWNS

		FIRST DOWNS			TH	IRD DO	WNS	FOURTH DOWNS			
Rank	Team	Total	Rush	Pass	Pen	Made	Att	Pct	Made	Att	Pct
1)	Kansas City	343	93	221	29	89	169	52.7	7	12	58.3
2)	Baltimore	334	133	176	25	69	186	37.1	14	21	66.7
3)	L.A. Chargers	328	97	204	27	81	179	45.3	15	26	57.7
4)	Buffalo	317	100	193	24	82	180	45.6	7	16	43.8
5)	Tennessee	306	117	160	29	79	192	41.1	14	23	60.9
6)	Indianapolis	305	136	142	27	71	172	41.3	15	22	68.2
7)	New England	289	101	157	31	77	179	43.0	6	11	54.5
8)	Denver	287	109	155	23	71	180	39.4	14	23	60.9
9)	Las Vegas	265	66	169	30	51	150	34.0	7	14	50.0
10)	Cleveland	262	103	137	22	59	157	37.6	9	23	39.1
11t)	Cincinnati	270	81	166	23	68	173	39.3	9	16	56.3
11t)	Miami	270	70	178	22	80	191	41.9	11	18	61.1
13)	N.Y. Jets	266	67	171	28	66	175	37.7	10	22	45.5
14)	Pittsburgh	264	66	167	31	77	191	40.3	6	15	40.0
15)	Jacksonville	247	76	143	28	60	175	34.3	15	27	55.6
16)	Houston	207	56	131	20	77	200	38.5	8	19	42.1
	Totals	4560	1471	2670	419	1157	2849	40.6	167	308	54.2

AFC / DEFENSE/OPPONENTS: FIRST DOWNS, THIRD DOWNS, FOURTH DOWNS

		FIRST DOWNS			TH	IRD DO	WNS	FOURTH DOWNS			
Rank	Team	Total	Rush	Pass	Pen	Made	Att	Pct	Made	Att	Pct
1)	Denver	241	76	149	16	78	184	42.4	8	23	34.8
2)	Buffalo	243	89	119	35	63	183	34.4	10	27	37.0
3)	New England	246	89	141	16	61	175	34.9	14	27	51.9
4)	Baltimore	268	66	178	24	56	165	33.9	7	14	50.0
5)	Cincinnati	271	79	175	17	74	187	39.6	6	15	40.0
6)	Tennessee	275	74	168	33	67	179	37.4	11	18	61.1
7)	Cleveland	257	81	146	30	67	164	40.9	12	20	60.0
8)	Indianapolis	277	82	177	18	66	168	39.3	8	15	53.3
9)	Jacksonville	288	93	168	27	79	187	42.2	9	11	81.8
10)	Miami	289	85	179	25	83	194	42.8	9	14	64.3
11)	Pittsburgh	294	116	157	21	74	190	38.9	10	18	55.6
12)	Kansas City	302	102	175	25	64	164	39.0	16	27	59.3
13)	Las Vegas	285	90	163	32	77	177	43.5	12	19	63.2
14t)	Houston	315	119	173	23	70	171	40.9	11	17	64.7
14t)	L.A. Chargers	315	121	164	30	87	175	49.7	5	17	29.4
16)	N.Y. Jets	323	110	182	31	76	177	42.9	10	16	62.5
	Totals	4489	1472	2614	403	1142	2840	40.2	158	298	53.0

NFC / OFFENSE/TEAMS: FIRST DOWNS, THIRD DOWNS, FOURTH DOWNS

		F	FIRST DOWNS			TH	IRD DO	WNS	FOURTH DOWN:		
Rank	Team	Total	Rush	Pass	Pen	Made	Att	Pct	Made	Att	Pct
1)	Tampa Bay	336	88	225	23	85	183	46.4	7	14	50.0
2)	Dallas	321	93	200	28	78	189	41.3	8	18	44.4
3)	Green Bay	305	84	193	28	70	165	42.4	11	18	61.1
4)	Arizona	304	101	180	23	78	174	44.8	13	22	59.1
5)	Minnesota	278	89	167	22	67	174	38.5	10	16	62.5
6)	Washington	277	100	146	31	66	170	38.8	14	27	51.9
7)	San Francisco	297	109	161	27	63	164	38.4	9	16	56.3
8)	L.A. Rams	274	71	185	18	64	153	41.8	7	15	46.7
9)	Philadelphia	272	128	126	18	75	165	45.5	5	15	33.3
10)	Carolina	272	101	146	25	67	189	35.4	12	26	46.2
11)	Detroit	271	86	157	28	58	176	33.0	15	32	46.9
12t)	Atlanta	261	61	168	32	76	186	40.9	7	19	36.8
12t)	N.Y. Giants	261	73	157	31	69	182	37.9	10	23	43.5
14)	Chicago	242	91	126	25	55	159	34.6	9	19	47.4
15)	New Orleans	260	96	141	23	65	179	36.3	10	17	58.8
16)	Seattle	223	71	127	25	51	148	34.5	3	8	37.5
	Totals	4454	1442	2605	407	1087	2756	39.4	150	305	49.2

NFC / DEFENSE/OPPONENTS: FIRST DOWNS, THIRD DOWNS, FOURTH DOWNS

		FIRST DOWNS			TH	IRD DO	WNS	FOURTH DOWNS			
Rank	Team	Total	Rush	Pass	Pen	Made	Att	Pct	Made	Att	Pct
1)	Carolina	254	94	133	27	66	179	36.9	11	20	55.0
2)	New Orleans	259	72	158	29	75	201	37.3	7	18	38.9
3t)	Dallas	268	77	159	32	56	176	31.8	10	19	52.6
3t)	San Francisco	268	84	151	33	64	172	37.2	10	23	43.5
5)	Arizona	278	93	156	29	60	169	35.5	11	26	42.3
6)	Green Bay	279	99	159	21	74	168	44.0	11	25	44.0
7)	Chicago	266	94	146	26	65	160	40.6	12	21	57.1
8)	Washington	267	70	175	22	84	172	48.8	6	10	60.0
9)	Tampa Bay	288	76	180	32	70	183	38.3	11	19	57.9
10)	L.A. Rams	273	83	169	21	74	172	43.0	13	27	48.1
11)	Philadelphia	283	89	165	29	62	156	39.7	11	23	47.8
12)	Detroit	307	110	173	24	75	170	44.1	6	10	60.0
13)	Atlanta	314	108	185	21	83	173	48.0	7	16	43.8
14)	Minnesota	292	96	166	30	57	160	35.6	11	17	64.7
15)	N.Y. Giants	315	102	193	20	76	184	41.3	12	18	66.7
16)	Seattle	314	94	193	27	61	170	35.9	10	23	43.5
	Totals	4525	1441	2661	423	1102	2765	39.9	159	315	50.5

NFL / OFFENSE/TEAMS: FIRST DOWNS, THIRD DOWNS, FOURTH DOWNS

		FIRST DOWNS			TH	IRD DO	WNS	FOU	FOURTH DOWNS			
Rank	Team	Total	Rush	Pass	Pen	Made	Att	Pct	Made	Att	Pct	
1)	Kansas City	343	93	221	29	89	169	52.7	7	12	58.3	
2)	Tampa Bay	336	88	225	23	85	183	46.4	7	14	50.0	
3)	Baltimore	334	133	176	25	69	186	37.1	14	21	66.7	
4)	L.A. Chargers	328	97	204	27	81	179	45.3	15	26	57.7	
5)	Dallas	321	93	200	28	78	189	41.3	8	18	44.4	
6)	Buffalo	317	100	193	24	82	180	45.6	7	16	43.8	
7)	Tennessee	306	117	160	29	79	192	41.1	14	23	60.9	
8t)	Indianapolis	305	136	142	27	71	172	41.3	15	22	68.2	
8t)	Green Bay	305	84	193	28	70	165	42.4	11	18	61.1	
10)	Arizona	304	101	180	23	78	174	44.8	13	22	59.1	
11)	Minnesota	278	89	167	22	67	174	38.5	10	16	62.5	
12)	Washington	277	100	146	31	66	170	38.8	14	27	51.9	
13)	San Francisco	297	109	161	27	63	164	38.4	9	16	56.3	
14)	L.A. Rams	274	71	185	18	64	153	41.8	7	15	46.7	
15)	Philadelphia	272	128	126	18	75	165	45.5	5	15	33.3	
16)	New England	289	101	157	31	77	179	43.0	6	11	54.5	
17)	Denver	287	109	155	23	71	180	39.4	14	23	60.9	
18)	Las Vegas	265	66	169	30	51	150	34.0	7	14	50.0	
19)	Cleveland	262	103	137	22	59	157	37.6	9	23	39.1	
20)	Carolina	272	101	146	25	67	189	35.4	12	26	46.2	
21)	Detroit	271	86	157	28	58	176	33.0	15	32	46.9	
22t)	Cincinnati	270	81	166	23	68	173	39.3	9	16	56.3	
22t)	Miami	270	70	178	22	80	191	41.9	11	18	61.1	
24)	N.Y. Jets	266	67	171	28	66	175	37.7	10	22	45.5	
25)	Pittsburgh	264	66	167	31	77	191	40.3	6	15	40.0	
26t)		261	61	168	32	76	186	40.9	7	19	36.8	
26t)		261	73	157	31	69	182	37.9	10	23	43.5	
28)	Chicago	242	91	126	25	55	159	34.6	9	19	47.4	
29)	New Orleans	260	96	141	23	65	179	36.3	10	17	58.8	
30)	Jacksonville	247	76	143	28	60	175	34.3	15	27	55.6	
31)	Seattle	223	71	127	25	51	148	34.5	3	8	37.5	
32)	Houston	207	56	131	20	77	200	38.5	8	19	42.1	
	Totals	9014	2913	5275	826	2244	5605	40.0	317	613	51.7	

NFL / DEFENSE/OPPONENTS: FIRST DOWNS, THIRD DOWNS, FOURTH DOWNS

		FIRST DOWNS		TH	IRD DO	WNS	FOU	FOURTH DOWNS			
Rank	Team	Total	Rush	Pass	Pen	Made	Att	Pct	Made	Att	Pct
1)	Denver	241	76	149	16	78	184	42.4	8	23	34.8
2)	Buffalo	243	89	119	35	63	183	34.4	10	27	37.0
3)	New England	246	89	141	16	61	175	34.9	14	27	51.9
4)	Carolina	254	94	133	27	66	179	36.9	11	20	55.0
5)	New Orleans	259	72	158	29	75	201	37.3	7	18	38.9
6t)	Baltimore	268	66	178	24	56	165	33.9	7	14	50.0
6t)	Dallas	268	77	159	32	56	176	31.8	10	19	52.6
6t)	San Francisco	268	84	151	33	64	172	37.2	10	23	43.5
9)	Cincinnati	271	79	175	17	74	187	39.6	6	15	40.0
10)	Tennessee	275	74	168	33	67	179	37.4	11	18	61.1
11)	Cleveland	257	81	146	30	67	164	40.9	12	20	60.0
12)	Indianapolis	277	82	177	18	66	168	39.3	8	15	53.3
13)	Arizona	278	93	156	29	60	169	35.5	11	26	42.3
14)	Green Bay	279	99	159	21	74	168	44.0	11	25	44.0
15)	Chicago	266	94	146	26	65	160	40.6	12	21	57.1
16)	Washington	267	70	175	22	84	172	48.8	6	10	60.0
17t)	Jacksonville	288	93	168	27	79	187	42.2	9	11	81.8
17t)	Tampa Bay	288	76	180	32	70	183	38.3	11	19	57.9
19)	Miami	289	85	179	25	83	194	42.8	9	14	64.3
20t)	Pittsburgh	294	116	157	21	74	190	38.9	10	18	55.6
20t)	L.A. Rams	273	83	169	21	74	172	43.0	13	27	48.1
22)	Kansas City	302	102	175	25	64	164	39.0	16	27	59.3
23)	Philadelphia	283	89	165	29	62	156	39.7	11	23	47.8
24)	Las Vegas	285	90	163	32	77	177	43.5	12	19	63.2
25)	Detroit	307	110	173	24	75	170	44.1	6	10	60.0
26)	Atlanta	314	108	185	21	83	173	48.0	7	16	43.8
27)	Minnesota	292	96	166	30	57	160	35.6	11	17	64.7
28t)	Houston	315	119	173	23	70	171	40.9	11	17	64.7
28t)	L.A. Chargers	315	121	164	30	87	175	49.7	5	17	29.4
28t)	N.Y. Giants	315	102	193	20	76	184	41.3	12	18	66.7
31)	N.Y. Jets	323	110	182	31	76	177	42.9	10	16	62.5
32)	Seattle	314	94	193	27	61	170	35.9	10	23	43.5
	Totals	9014	2913	5275	826	2244	5605	40.0	317	613	51.7

AFC / FIRST-DOWN PLAYS BY TEAMS

Rank	Team	Yds/Play	Plays	Yards
1)	Buffalo	6.21	419	2602
2)	Las Vegas	6.18	373	2304
3)	Indianapolis	6.10	404	2466
4)	New England	5.96	393	2342
5)	Cincinnati	5.91	384	2271
6)	L.A. Chargers	5.90	412	2430
7)	Cleveland	5.83	356	2077
8)	Kansas City	5.72	439	2511
9)	Baltimore	5.52	452	2497
10)	Denver	5.42	387	2096
11)	Jacksonville	5.28	367	1936
12)	N.Y. Jets	5.25	387	2032
13)	Tennessee	5.16	418	2158
14)	Miami	4.55	391	1780
15)	Pittsburgh	4.45	383	1705
16)	Houston	3.80	333	1266
	TOTAL	5.47	6298	34473

AFC / FIRST-DOWN PLAYS BY OPPONENTS

Rank	Team	Yds/Play	Plays	Yards
1)	Buffalo	4.65	365	1697
2)	Cleveland	4.88	355	1731
3)	Las Vegas	5.04	380	1915
4)	Miami	5.09	404	2058
5)	Jacksonville	5.10	383	1954
6)	New England	5.11	368	1880
7)	L.A. Chargers	5.32	405	2155
8)	Denver	5.51	356	1961
9)	Houston	5.61	424	2377
10)	Indianapolis	5.65	390	2203
11)	Tennessee	5.68	387	2197
12)	N.Y. Jets	5.79	423	2449
13)	Cincinnati	5.96	398	2374
14)	Pittsburgh	5.97	408	2436
15)	Baltimore	6.02	382	2298
16)	Kansas City	6.45	396	2553
	TOTAL	5.50	6224	34238

NFC / FIRST-DOWN PLAYS BY TEAMS

Rank	Team	Yds/Play	Plays	Yards
1)	San Francisco	6.52	401	2614
2)	L.A. Rams	5.97	368	2196
3)	Green Bay	5.91	397	2346
4)	Tampa Bay	5.89	434	2555
5)	Minnesota	5.81	387	2247
6)	Washington	5.65	374	2114
7)	Dallas	5.61	433	2428
8)	Philadelphia	5.57	364	2027
9)	Seattle	5.52	322	1776
10)	Detroit	5.34	378	2018
11)	N.Y. Giants	5.29	384	2033
12)	Arizona	5.20	403	2097
13)	Chicago	5.17	347	1793
14)	New Orleans	5.01	378	1894
15)	Carolina	4.95	396	1962
16)	Atlanta	4.95	371	1838
	TOTAL	5.53	6137	33938
	/ ====			

NFC	/ FIRST-DOWN PLAYS	BY OPPONENTS	;	
Ran	k Team	Yds/Play	Plays	Yards
1)	L.A. Rams	4.69	375	1758
2)	Carolina	4.81	370	1780
3)	Green Bay	5.01	378	1892
4)	San Francisco	5.03	379	1905
5)	New Orleans	5.03	383	1926
6)	Tampa Bay	5.12	398	2037
7)	Detroit	5.34	413	2207
8)	Washington	5.52	357	1970
9)	N.Y. Giants	5.64	428	2414
10)	Atlanta	5.73	411	2354
11)	Philadelphia	5.73	372	2132
12)	Seattle	5.82	426	2479
13)	Arizona	6.00	379	2273
14)	Minnesota	6.12	391	2393
15)	Chicago	6.16	353	2176
16)	Dallas	6.22	398	2477
	TOTAL	5.50	6211	34173

NFL / FIRST-DOWN PLAYS BY TEAMS

Rank	Team	Yds/Play	Plays	Yards
1)	San Francisco	6.52	401	2614
2)	Buffalo	6.21	419	2602
3)	Las Vegas	6.18	373	2304
4)	Indianapolis	6.10	404	2466
5)	L.A. Rams	5.97	368	2196
6)	New England	5.96	393	2342
7)	Cincinnati	5.91	384	2271
8)	Green Bay	5.91	397	2346
9)	L.A. Chargers	5.90	412	2430
10)	Tampa Bay	5.89	434	2555
11)	Cleveland	5.83	356	2077
12)	Minnesota	5.81	387	2247
13)	Kansas City	5.72	439	2511
14)	Washington	5.65	374	2114
15)	Dallas	5.61	433	2428
16)	Philadelphia	5.57	364	2027
17)	Baltimore	5.52	452	2497
18)	Seattle	5.52	322	1776
19)	Denver	5.42	387	2096
20)	Detroit	5.34	378	2018
21)	N.Y. Giants	5.29	384	2033
22)	Jacksonville	5.28	367	1936
23)	N.Y. Jets	5.25	387	2032
24)	Arizona	5.20	403	2097
25)	Chicago	5.17	347	1793
26)	Tennessee	5.16	418	2158
27)	New Orleans	5.01	378	1894
28)	Carolina	4.95	396	1962
29)	Atlanta	4.95	371	1838
30)	Miami	4.55	391	1780
31)	Pittsburgh	4.45	383	1705
32)	Houston	3.80	333	1266
	TOTAL	5.50	12435	68411

NFL / FIRST-DOWN PLAYS BY OPPONENTS

Rank	Team	Yds/Play	Plays	Yards
1)	Buffalo	4.65	365	1697
2)	L.A. Rams	4.69	375	1758
3)	Carolina	4.81	370	1780
4)	Cleveland	4.88	355	1731
5)	Green Bay	5.01	378	1892
6)	San Francisco	5.03	379	1905
7)	New Orleans	5.03	383	1926
8)	Las Vegas	5.04	380	1915
9)	Miami	5.09	404	2058
10)	Jacksonville	5.10	383	1954
11)	New England	5.11	368	1880
12)	Tampa Bay	5.12	398	2037
13)	L.A. Chargers	5.32	405	2155
14)	Detroit	5.34	413	2207
15)	Denver	5.51	356	1961
16)	Washington	5.52	357	1970
17)	Houston	5.61	424	2377
18)	N.Y. Giants	5.64	428	2414
19)	Indianapolis	5.65	390	2203
20)	Tennessee	5.68	387	2197
21)	Atlanta	5.73	411	2354
22)	Philadelphia	5.73	372	2132
23)	N.Y. Jets	5.79	423	2449
24)	Seattle	5.82	426	2479
25)	Cincinnati	5.96	398	2374
26)	Pittsburgh	5.97	408	2436
27)	Arizona	6.00	379	2273
28)	Baltimore	6.02	382	2298
29)	Minnesota	6.12	391	2393
30)	Chicago	6.16	353	2176
31)	Dallas	6.22	398	2477
32)	Kansas City	6.45	396	2553
	TOTAL	5.50	12435	68411

AFC / KICKOFFS (Receiving Team)

Rank	Team	TotKO	AdjKO	TB	TB%	ΕZ	EZ%	OB	I20	Avg.Start
1)	Buffalo	59	56	29	51.8	35	59.3	0	3	26.7
2)	Indianapolis	63	61	32	52.5	42	66.7	1	6	26.3
3)	Houston	81	79	45	57.0	60	74.1	2	7	26.0
4)	N.Y. Jets	92	92	53	57.6	72	78.3	1	9	25.8
5)	New England	56	55	34	61.8	41	73.2	2	2	25.5
6)	Baltimore	68	67	45	67.2	54	79.4	1	2	25.5
7)	Cleveland	65	62	35	56.5	45	69.2	2	8	24.8
8)	Jacksonville	80	80	49	61.3	66	82.5	1	10	24.8
9)	L.A. Chargers	76	74	43	58.1	57	75.0	1	13	24.5
10)	Kansas City	66	63	40	63.5	58	87.9	1	7	24.4
11)	Miami	70	68	56	82.4	57	81.4	0	5	24.3
12)	Pittsburgh	77	72	43	59.7	57	74.0	0	11	24.0
13)	Tennessee	74	72	38	52.8	43	58.1	1	10	23.9
14)	Las Vegas	80	77	49	63.6	57	71.3	0	10	23.9
15)	Cincinnati	70	68	41	60.3	54	77.1	0	10	23.9
16)	Denver	57	55	39	70.9	43	75.4	0	5	23.7
	Totals	1134	1101	671	60.9	841	76.4	13	118	24.9

AFC / KICKOFFS (Kicking Team)

Rank	Team	TotKO	AdjKO	TB	TB%	ΕZ	EZ%	OB	I20	Avg.Start
1)	Cleveland	59	59	26	44.1	39	66.1	0	13	22.7
2)	Buffalo	82	80	43	53.8	52	63.4	2	16	23.5
3)	Indianapolis	82	80	41	51.3	54	65.9	0	8	24.1
4)	Baltimore	76	71	40	56.3	49	64.5	1	10	24.2
5)	Tennessee	75	74	40	54.1	55	73.3	0	12	24.2
6)	Miami	66	65	46	70.8	55	83.3	1	5	24.2
7)	Kansas City	81	79	50	63.3	59	72.8	0	11	24.3
8)	New England	85	84	36	42.9	53	62.4	3	11	24.3
9)	L.A. Chargers	80	77	46	59.7	61	76.3	0	9	24.4
10)	Houston	52	50	27	54.0	31	59.6	1	7	24.5
11)	N.Y. Jets	59	55	36	65.5	41	69.5	1	5	24.6
12)	Cincinnati	77	75	51	68.0	63	81.8	0	4	24.6
13)	Las Vegas	66	64	38	59.4	48	72.7	0	10	25.0
14)	Pittsburgh	73	72	37	51.4	49	67.1	2	7	25.8
15)	Denver	66	64	53	82.8	61	92.4	0	4	26.6
16)	Jacksonville	47	46	19	41.3	23	48.9	1	4	29.5
	Totals	1126	1095	629	57.4	793	72.4	12	136	24.7

Note: Average team drive start DOES NOT include onside kicks or kickoffs at the end of a half unless either kickoff is returned for a touchdown. All other kickoffs (returned kickoffs, fair catches, touchback and kickoffs out of bounds) are included. Kickoffs resulting in the kicking team retaining possession are not included.

NFC / KICKOFFS (Receiving Team)

Rank	Team	TotKO	AdjKO	TB	TB%	ΕZ	EZ%	OB	I20	Avg.Start
1)	Minnesota	71	71	49	69.0	58	81.7	0	7	27.2
2)	Seattle	62	60	26	43.3	31	50.0	2	7	26.9
3)	Washington	70	69	38	55.1	51	72.9	1	7	25.6
4)	Dallas	69	67	45	67.2	56	81.2	0	8	25.4
5)	New Orleans	65	63	33	52.4	47	72.3	1	7	25.3
6)	Detroit	79	77	46	59.7	61	77.2	0	4	25.1
7)	Carolina	70	67	46	68.7	53	75.7	2	5	25.1
8)	Chicago	73	72	31	43.1	50	68.5	1	10	24.9
9)	Atlanta	79	77	41	53.2	56	70.9	0	8	24.8
10)	Arizona	63	61	37	60.7	46	73.0	1	10	24.5
11)	N.Y. Giants	76	75	52	69.3	63	82.9	0	8	24.3
12)	San Francisco	68	62	33	53.2	38	55.9	0	10	24.3
13)	Tampa Bay	70	70	44	62.9	53	75.7	0	9	24.2
14)	L.A. Rams	64	59	30	50.8	37	57.8	0	11	23.8
15)	Philadelphia	64	61	38	62.3	47	73.4	0	11	23.3
16)	Green Bay	62	57	33	57.9	38	61.3	0	10	23.1
	Totals	1105	1068	622	58.2	785	73.5	8	132	24.9

NFC / KICKOFFS (Kicking Team)

Rank	Team	TotKO	AdjKO	тв	TB%	ΕZ	EZ%	ОВ	I20	Avg.Start
1)	Detroit	58	51	24	47.1	33	56.9	0	14	23.5
2)	N.Y. Giants	61	58	26	44.8	33	54.1	1	13	23.6
3)	New Orleans	70	67	41	61.2	51	72.9	0	11	23.8
4)	Chicago	54	52	28	53.8	40	74.1	0	7	23.9
5)	Seattle	58	55	17	30.9	33	56.9	1	14	24.3
6)	Washington	62	60	40	66.7	47	75.8	0	5	24.3
7)	Minnesota	77	77	64	83.1	72	93.5	0	5	24.3
8)	Arizona	80	76	61	80.3	67	83.8	0	4	24.7
9)	Dallas	85	84	69	82.1	77	90.6	0	2	25.3
10)	L.A. Rams	80	77	48	62.3	60	75.0	4	6	25.4
11)	Green Bay	75	74	32	43.2	53	70.7	1	10	25.8
12)	Tampa Bay	82	81	67	82.7	73	89.0	1	1	25.9
13)	Philadelphia	73	70	46	65.7	61	83.6	0	7	26.0
14)	San Francisco	76	74	32	43.2	45	59.2	0	7	26.1
15)	Atlanta	58	54	29	53.7	39	67.2	1	5	26.7
16)	Carolina	64	64	40	62.5	49	76.6	0	3	26.8
	Totals	1113	1074	664	61.8	833	77.6	9	114	25.1

Note: Average team drive start DOES NOT include onside kicks or kickoffs at the end of a half unless either kickoff is returned for a touchdown. All other kickoffs (returned kickoffs, fair catches, touchback and kickoffs out of bounds) are included. Kickoffs resulting in the kicking team retaining possession are not included.

NFL / KICKOFFS (Receiving Team)

Rank	Team	TotKO	AdjKO	TB	TB%	ΕZ	EZ%	OB	I20	Avg.Start
1)	Minnesota	71	71	49	69.0	58	81.7	0	7	27.2
2)	Seattle	62	60	26	43.3	31	50.0	2	7	26.9
3)	Buffalo	59	56	29	51.8	35	59.3	0	3	26.7
4)	Indianapolis	63	61	32	52.5	42	66.7	1	6	26.3
5)	Houston	81	79	45	57.0	60	74.1	2	7	26.0
6)	N.Y. Jets	92	92	53	57.6	72	78.3	1	9	25.8
7)	Washington	70	69	38	55.1	51	72.9	1	7	25.6
8)	New England	56	55	34	61.8	41	73.2	2	2	25.5
9)	Baltimore	68	67	45	67.2	54	79.4	1	2	25.5
10)	Dallas	69	67	45	67.2	56	81.2	0	8	25.4
11)	New Orleans	65	63	33	52.4	47	72.3	1	7	25.3
12)	Detroit	79	77	46	59.7	61	77.2	0	4	25.1
13)	Carolina	70	67	46	68.7	53	75.7	2	5	25.1
14)	Chicago	73	72	31	43.1	50	68.5	1	10	24.9
15)	Atlanta	79	77	41	53.2	56	70.9	0	8	24.8
16)	Cleveland	65	62	35	56.5	45	69.2	2	8	24.8
17)	Jacksonville	80	80	49	61.3	66	82.5	1	10	24.8
18)	Arizona	63	61	37	60.7	46	73.0	1	10	24.5
19)	L.A. Chargers	76	74	43	58.1	57	75.0	1	13	24.5
20)	Kansas City	66	63	40	63.5	58	87.9	1	7	24.4
21)	N.Y. Giants	76	75	52	69.3	63	82.9	0	8	24.3
22)	Miami	70	68	56	82.4	57	81.4	0	5	24.3
23)	San Francisco	68	62		53.2	38	55.9	0	10	24.3
24)	Tampa Bay	70	70	44	62.9	53	75.7	0	9	24.2
25)	Pittsburgh	77	72	43	59.7	57	74.0	0	11	24.0
26)	Tennessee	74	72		52.8	43	58.1	1	10	23.9
27)	Las Vegas	80	77	49	63.6	57	71.3	0	10	23.9
28)	Cincinnati	70	68	41	60.3	54	77.1	0	10	23.9
29)	L.A. Rams	64	59	30	50.8	37	57.8	0	11	23.8
30)	Denver	57	55	39	70.9	43	75.4	0	5	23.7
31)	Philadelphia	64	61	38	62.3	47	73.4	0	11	23.3
32)	Green Bay	62	57	33	57.9	38	61.3	0	10	23.1
	Totals	2239	21691	293	59.61	626	75.0	21	250	24.9

Note: Average opponent drive start DOES NOT include onside kicks or kickoffs at the end of a half unless either kickoff is returned for a touchdown. All other kickoffs (returned kickoffs, fair catches, touchback and kickoffs out of bounds) are included. Kickoffs resulting in the kicking team retaining possession are not included.

NFL / KICKOFFS (Kicking Team)

Rank	Team	TotKO	AdjKO	TB	TB%	ΕZ	EZ%	OB	I20	Avg.Start
1)	Cleveland	59	59	26	44.1	39	66.1	0	13	22.7
2)	Detroit	58	51	24	47.1	33	56.9	0	14	23.5
3)	Buffalo	82	80	43	53.8	52	63.4	2	16	23.5
4)	N.Y. Giants	61	58	26	44.8	33	54.1	1	13	23.6
5)	New Orleans	70	67	41	61.2	51	72.9	0	11	23.8
6)	Chicago	54	52	28	53.8	40	74.1	0	7	23.9
7)	Indianapolis	82	80	41	51.3	54	65.9	0	8	24.1
8)	Baltimore	76	71	40	56.3	49	64.5	1	10	24.2
9)	Tennessee	75	74	40	54.1	55	73.3	0	12	24.2
10)	Miami	66	65	46	70.8	55	83.3	1	5	24.2
11)	Kansas City	81	79	50	63.3	59	72.8	0	11	24.3
12)	Seattle	58	55	17	30.9	33	56.9	1	14	24.3
13)	Washington	62	60	40	66.7	47	75.8	0	5	24.3
14)	New England	85	84	36	42.9	53	62.4	3	11	24.3
15)	Minnesota	77	77	64	83.1	72	93.5	0	5	24.3
16)	L.A. Chargers	80	77	46	59.7	61	76.3	0	9	24.4
17)	Houston	52	50	27	54.0	31	59.6	1	7	24.5
18)	N.Y. Jets	59	55	36	65.5	41	69.5	1	5	24.6
19)	Cincinnati	77	75	51	68.0	63	81.8	0	4	24.6
20)	Arizona	80	76	61	80.3	67	83.8	0	4	24.7
21)	Las Vegas	66	64	38	59.4	48	72.7	0	10	25.0
22)	Dallas	85	84	69	82.1	77	90.6	0	2	25.3
23)	L.A. Rams	80	77	48	62.3	60	75.0	4	6	25.4
24)	Green Bay	75	74	32	43.2	53	70.7	1	10	25.8
25)	Pittsburgh	73	72	37	51.4	49	67.1	2	7	25.8
26)	Tampa Bay	82	81	67	82.7	73	89.0	1	1	25.9
27)	Philadelphia	73	70	46	65.7	61	83.6	0	7	26.0
28)	San Francisco	76	74		43.2	45	59.2	0	7	26.1
29)	Denver	66	64	53	82.8	61	92.4	0	4	26.6
30)	Atlanta	58	54	29	53.7	39	67.2	1	5	26.7
31)	Carolina	64	64	40	62.5	49	76.6	0	3	26.8
32)	Jacksonville	47	46	19	41.3	23	48.9	1	4	29.5
	Totals	2239	21691	293	59.61	626	75.0	21	250	24.9

Note: Average team drive start DOES NOT include onside kicks or kickoffs at the end of a half unless either kickoff is returned for a touchdown. All other kickoffs (returned kickoffs, fair catches, touchback and kickoffs out of bounds) are included. Kickoffs resulting in the kicking team retaining possession are not included.

WEEK 15 / THROUGH SUNDAY, DECEMBER 19, 2021

TEAM RANKINGS
American Football Conference

Am	erıcaı	Conre	rence							
	Of	De	Defense							
	Total	Rush	Pass	Total	Rush	Pass				
Balt.	3	2	6	9	*1	16				
Buff.	4	6	4	*1	8	*1				
Cin.	7	10	5	7	3	13				
Cleve.	8	3	12	4	5	4				
Denver	11	5	11	3	6	3				
Hou.	16	16	16	15	16	8				
Ind.	6	1	13	6	7	9				
Jax	15	11	15	10	9	10				
K.C.	1	9	2	13	10	15				
L.V.	5	14	1	11	12	7				
L.AC	2	8	3	12	13	5				
Miami	14	12	9	8	4	12				
N.E.	9	7	10	2	11	2				
Jets	13	13	8	16	14	14				
Pitt.	12	15	7	14	15	6				
Tenn.	10	4	14	5	2	11				

National Football Conference Offense Defense Total Rush Pass Total Rush Pass 7 5 3 16 8 13 2 Ariz. 5 9 Atl. 10 13 15 9 14 1 16 4 16 6T 5 *1 2 3 11 10 1 12 4 Car. Chi. Dallas *1 8 10 Det. 11 10 12 14 G.B. 7 11 6 4 Rams 4 14 2 9 16 13 6 2 4 5 4 5 11 Minn. 3 N.O. 12 5 8 15 15 14 15 8 3 7 N.O. 12 8 Giants 13 15 12 8 9 14 6Т 7 6 Phil. 8 *1 13 S.F. 3 7 6 2 6 3 $\overline{14}$ 12 11 16 11 Sea. 16 2 9 1 T.B. 13 *1 5 9 Wash. 10 10 6 15

National Football League

	Of	Eense		Dei		
	Total	Rush	Pass	Total	Rush	Pass
Ariz.	9	12	9	7	17T	4
Atl.	24	27	18	26	23	24
Balt.	6	3	12	18	*1	31
Buff.	8	13	8	*1	16	*1
Car.	29	16	29	2	19T	2
Chi.	31	8	32	11T	22	8
Cin.	15	20	11	15	5	26
Cleve.	16	4	23	5	9	7
Dallas	*1	6	6	22	15	22
Denver	19	9	19	4	10	5
Det.	25	17	26	29	28	25
G.B.	13	21	10	8	11	9
Hou.	32	32	31	28	32	14
Ind.	12	2	24	14	14	15
Jax	30	23	27	19	17T	16
K.C.	3	19	3	24	19T	28
L.V.	10	30	2	21	26	13
L.AC		18	5	23	29	10
Rams	7	25	4	16	7	23
Miami	23	28	16	17	8	21
Minn.	4	10	7	30	27	29
N.E.	17	14	17	3	24	3
N.O.	26	15	30	13	6	17
Giants	27	26	20	25	25	18
Jets	22	29	15	31	30	27
Phil.	14	*1	28	11T	13	12
Pitt.	21	31	14	27	31	11
S.F.	11	7	13	6	12	6
Sea.	28	22	22	32	21	32
T.B.	2	24	*1	10	3	20
Tenn.	18	5	25	9	2	19
Wash.	20	11	21	20	4	30

T = Tied for position

^{* =} League Leader

Team/Offense Rank (Within League)

BAL	BUF	CIN	CLE	DEN	HOU	IND	JAX	KC	LV	LAC	MIA	NE	NYJ	PIT	TEN		ARI	ATL	CAR	CHI	DAL	DET	GB	LAR	MIN	NO	NYG	PHI	SF	SEA	TB	WAS
6	8	15	16	19	32	12	30	3	10	5	23	17	22	21	18	TYds/G	9	24	29	31	1	25	13	7	4	26	27	14	11	28	2	20
18	10	13	15	19	32	12	27	4	5	6	30	16	23	28	22	TYds/P	11	21	31	29	8	25	9	1	7	26	24	14	2	17	3	20
3	13	20	4	9	32	2	23	19	30	18	28	14	29	31	5	RYds/G	12	27	16	8	6	17	21	25	10	15	26	1	7	22	24	11
5	4	25	3	10	32	1	6	13	28	11	31	18	26	30	15	RshAvg	22	29	23	12	8	9	21	24	14	27	20	2	17	7	16	19
12	8	11	23	19	31	24	27	3	2	5	16	17	15	14	25	PsYd/G	9	18	29	32	6	26	10	4	7	30	20	28	13	22	1	21
18	13	5	16	19	30	17	32	9	4	11	25	8	26	23	24	PasAvg	3	20	31	29	10	28	7	1	6	22	27	15	2	14	12	21
22t	20	29	6	8	28	5	24	18	9	15	16	17	31	4	27	%HdInt	19	26	30	32	10	11	1	12	2	21	22t	13	14	3	7	25
29	5	30	27	24	26	8	9	3	18	6	15	10	25	17	28	Sac/PP	21	12	23	32	7	22	13	4	2	14	11	16	19	31	1	20
3	6	22t	19	17	32	8t	30	1	18	4	22t	16	24	25	7	1D/Gm	10	26t	20	28	5	21	8t	14	11	29	26t	15	13	31	2	12
25	3	17	24	16	20	11	30	1	31	5	9	7	23	15	13	3D Eff	6	14	27	28	12	32	8	10	19	26	22	4	21	29	2	18
2	25	12t	29	6t	27	1	14	10	17t	11	4t	15	23	28	6t	4D Eff	8	31	22	19	24	20	4t	21	3	9	26	32	12t	30	17t	16
1	10	22	27	12	28	21	11	4	16	25	26	5	3	14	7	PR Avg	18	20	13	2	32	8	29	31	17	6	24	30	19	15	23	9
6	13	23	24	30	5	7	14	8	25	17	32	9	2	16	28	KR Avg	18	19	21	11	3	10	31	22	1	15	20	29	27	12	26	4
22	28	10	27	15	11	21	13	8	1	25	23	24	12	29	26	GPntAv	2	19	32	16	6	3	9	30	14	5	20	18	17	7	31	4
18	27	13	26	6	11	16	3	1	5	32	20	24	17	30	25	NPntAv	9	22	31	29	2	8	19	15	10	14	21	23	12	7	28	4
16	5	10	19	23t	31	3	32	6	18	7	23t	11	27	21	15	Pts/Gm	8	26	25	28	2	29	14	4	9	17	30	12	13	20	1	22
2	14t	14t	27t	18	20	19	32	10	7t	9	27t	3	29	7t	21t	FG%	21t	6	4t	13	16	12	30	1	17	23	11	4t	24t	31	26	24t

Opponent/Defense Rank (Within League)

BAL	BUF	CIN	CLE	DEN	HOU	IND	JAX	KC	LV	LAC	MIA	NE	NYJ	PIT	TEN		ARI	ATL	CAR	CHI	DAL	DET	GB	LAR	MIN	NO	NYG	PHI	SF	SEA	тв	WAS
18	1	15	5	4	28	14	19	24	21	23	17	3	31	27	9	TYds/G	7	26	2	11t	22	29	8	16	30	13	25	11t	6	32	10	20
31	1	17	4	15	27	22	21	30	13	20	14	3	32	23	12	TYds/P	10	25	2	19	24	29	9	5	28	7	16	8	11	18	6	26
1	16	5	9	10	32	14	17t	19t	26	29	8	24	30	31	2	RYds/G	17t	23	19t	22	15	28	11	7	27	6	25	13	12	21	3	4
6	13	11	9	21	30	22	4	29	19	28	18	26	23	32	5	RshAvg	27	15	10	16	24	17	25	3	31	2	20	7	14	1	12	8
31	1	26	7	5	14	15	16	28	13	10	21	3	27	11	19	PsYd/G	4	24	2	8	22	25	9	23	29	17	18	12	6	32	20	30
30	1	15	9	8	27	20	29	24	13	18	7	2	31	16	12	PasAvg	6	28	3	23	21	32	5	10	22	17	11	19	14	25	4	26
31	3	19	12t	11	5	4	29	9	32	17	20	2	28	23	14	%HdInt	12t	25	18	30	1	22	8	7	16	6	15	21	27	26	10	24
25	23	8	5	11	18	22	26	29	20	17	13	9	12	3	14	Sac/PP	7	32	4	1	19	28	21	10	2	16	27	30	6	31	15	24
6t	2	9	11	1	28t	12	17t	22	24	28t	19	3	31	20t	10	1D/Gm	13	26	4	15	6t	25	14	20t	27	5	28t	23	6t	32	17t	16
2	3	16	19	23	20	15	22	14	27	32	24	4	25	13	11	3D Eff	5	30	8	18	1	29	28	26	6	10	21	17	9	7	12	31
13	3	5	22t	2	29t	16	32	21	27	1	28	14	26	18	25	4D Eff	6	9	17	19	15	22t	10	12	29t	4	31	11	7t	7t	20	22t
5	4	15	19	8	13	6	12	1	31	29	18	16	30	26	27	PR Avg	22	23	14	28	10	21	32	2	7	25	20	24	3	9	11	17
3	4	20	7	32	11	17	31	5	21	14	8	16	1	24	10	KR Avg	18	25	28	15	26	13	27	23	12	9	2	29	22	6	30	19
24	12	10	31	32	5	3	11	29	26	15	4	27	1	13	16	GPntAv	28	22	17	23	8	14	21	18	25	9	2	6	30	19	7	20
10	7	9	28	32	17	15	16	26	29	22	11	2	4	3	6	NPntAv	27	21	20	1	18	8	25	31	24	5	12	13	23	19	14	30
19	2t	11	14	2t	29	9	27t	8	31	27t	15	1	32	22	13	Pts/Gm	5	30	16	24	7	26	10	20	25	6	21	17	18	4	12	23
4	24t	3	31	2	22t	9t	21	16	22t	28t	8	1	26t	26t	9t	FG%	20	32	17	28t	6	19	9t	13t	12	15	24t	13t	5	7	18	28t



FEATURE CLIPS

AMY ADAMS STRUNK BROUGHT HER FATHER'S TEAM BACK TO LIFE

BY BRUCE SCHOENFELD ESPN W NOVEMBER 5, 2018

SHE'S STUCK IN traffic, a side effect of the explosive growth that makes Nashville, Tennessee, an enticing place to own an NFL team. By the time Amy Adams Strunk arrives at Nissan Stadium, it's only an hour before kickoff, so she heads straight to the field.

Right away, it starts. "Miss Amy!"

A ruddy-complexioned man in his 30s, wearing a deep blue Tennessee Titans jersey and a lanyard around his neck, is waving like a traffic cop. One of several dozen season-ticket holders randomly chosen to spend the pregame on the Titans' sideline, he has spotted his team's owner and can't help shouting. It's like he already knew her, he'll say.

That's later, after the selfie with her arm around him and the embrace she gives his wife, two devoted Titans fans she'd never met. From there, she's on to another couple, and a 6-year-old boy she bends down to talk with eye to eye. "We love you," the wife says.

There's a man in the front row of the stands holding a sign claiming he has come all the way from France. She strides over to find out more. "Bonjour," she says. He looks at her with a quizzical expression, like, "Why is this woman talking to me?"

"That's the owner," someone tells him.

His eyes get wide. "Of the team?"

She's at the Titans' bench, visiting with Mike Vrabel, her head coach, when someone on the field shouts her name. It's kicker Ryan Succop, standing at the 50. When Succop pulls her close for a bear hug, she disappears for a moment.

AMY ADAMS STRUNK

From there, Adams Strunk walks toward the sideline to greet the Glazer brothers, Joel and Bryan. They own the Tampa Bay Buccaneers, Tennessee's opponent on this August evening. And it seems that, like most NFL owners, they don't know quite what to make of her.

Really, who can blame them? Owners typically make a fortune, then buy a team. Or else they put in years working in football as the family business, which it has been across generations for Rooneys and Bidwills, Maras and McCaskeys, Browns and DeBartolos, and lately Irsays and Krafts and, indeed, Glazers.

Adams Strunk, instead, spent her early professional years as the owner of a few car dealerships and some oil interests that her father, former owner Bud Adams, had given her. She has a passion for horses and she's quite a tennis player. She has raised two girls and a boy, who seem like admirable people. But she hadn't worked a day in the sport when she gained control of the Titans in 2015.

"They look at me," says Adams Strunk, now 63, "and they're probably thinking, 'What does she know? She doesn't know anything. She doesn't have a business degree. She hasn't been in football. How is she going to make a go of this? We want our partners to have a certain background, and she definitely doesn't have it." She pauses. "I mean, I get that."

Unlike the Glazers, who apprenticed under their father, Malcolm, and inherited the Bucs when he died, Adams Strunk wrested control of this \$2 billion franchise from her sister and brother-in-law because she was determined that it be run well. She did it because she felt obliged to protect the memory of Bud Adams -- even though he hadn't wanted her anywhere near his football team. Since then, the Titans have improved dramatically. From 2-14, they came within a game of the AFC Championship Game last

season. Their ties to Nashville today run deeper than they ever have.

In just three years, Amy Adams Strunk rescued her father's legacy. And she did it by taking almost everything she watched him do as an owner and turning it upside down.

BUD ADAMS ISN'T in the Pro Football Hall of Fame, but he ought to be. When Lamar Hunt couldn't entice anyone to sell him an NFL team and instead started a competing league, Adams was his first call. "I'm in," said Adams, who was in the process of getting rich in oil. That was the AFL, which opened for business in 1960.

Before his Houston Oilers played a game, Adams wooed Billy Cannon, the reigning Heisman Trophy winner and best-known football player in America. After dinner at the family home, Adams sent his wife and three children to bed and got down to bidness. Pouring a drink, he asked Cannon what could convince him to spurn the NFL. "That sure is a nice car out there in driveway," the halfback drawled. He meant the white Cadillac convertible Bud had given wife Nancy for her birthday just a few days before.

Sure enough, when Nancy came down in the morning to drive the kids to school, the car had vanished. "Billy wanted it," Adams shrugged, displaying in three words both his determination to succeed and his valuation of a woman's worth in the world.

Cannon was named MVP in each of the first two AFL title games. The Oilers, not incidentally, won both.

Those were the only championships they ever won. But the franchise grew exponentially, from a shoestring startup to a valuation of hundreds of millions of dollars. "Amy's daddy was a role model and a wannabe of mine, not just a great owner but a great businessman," says Jerry Jones of the Dallas Cowboys, who used to linger in the hallways outside AFL meetings, hoping to get a word with Adams.

Adams ran his franchise like a quarterback runs a huddle. He demanded to make every decision, not just whom to draft but whether to repair the fax machine. That level of control applied even to his son and heir apparent, Kenneth III. As for his two daughters, he wouldn't let them work for the team. "He thought that women were unable to reach a serious understanding of the game," says Steve Underwood, who worked under Adams as a lawyer and team executive for more than three decades. There was a reason, Adams believed, that every general manager in the NFL was a man. "Women could never be capable of understanding things like sizing up men to be head coaches," is how Underwood characterizes Adams' thinking. "'How could a woman possibly be capable of that?""

That was fine with Amy. "I never saw myself in football," she says, sitting in her office under an oil painting of former Oilers quarterback Dan Pastorini. "It wasn't the life I wanted. My dad could be very charming, and there were times he was a great father. But he was very hard. He wouldn't have brought me along, 'Someday I want you to run the team.' Nooooo. It would have been about control."

As the years passed, Adams found ways to thwart his son's progress. Ken yearned for his approval, but Adams mistrusted most those he knew best. Amy and her sister, Susie, would get on the phone and commiserate. "We'd say, 'Poor Ken.' We were just glad it wasn't us."

Still, Amy wasn't prepared for the call one June morning in 1987. Ken's wife had come through their garage door with the couple's 3-year-old and 7-month-old children and the dog. She found her husband, then 29, in a puddle of blood, a gun beside him. "He was crushed by the pressure," Amy says.

Ken's suicide hit her hard. She plunged into depression, talking about her brother every day for years, obsessing over whether she

AMY ADAMS STRUNK

should have seen the signs. In 1990, she and her husband divorced.

Bud reacted differently. "He shut down," Amy says. "And after Ken died, his obsession with control ramped up."

Amy stepped away. Years passed. She met and married a cattle breeder named Tim Strunk, and gave her daughter and son a half-sister. Life seemed idyllic with Tim and the little ones until the morning in 1997 when he left to take a load of cattle to auction. He was struck by an 18-wheeler three miles from home and died at the scene.

This time, family sustained her. Her sister closed ranks. Her parents did what they could. And she found solace in football, losing herself in the passion of her team. "I was Superfan," she says.

But that was changing, too.

BY 1997, BUD ADAMS had abandoned Houston's decrepit Astrodome and moved the Oilers to Nashville. In his mind, though, the Titans remained the Oilers, with different uniforms and a new stadium just a quick flight away. He made no effort to meet fans or connect with the city. "He didn't want to spend his time doing that," Underwood says. "In his mind, he had people to do that."

That was fine while the Titans were winning. But as their fortunes faded following the Super Bowl season of 1999, what had never been a torrid love affair became a marriage of convenience. As Adams grew older, and then old, he became detached. By the time he died in 2013, the Titans were in disarray. "The team was a mess," Amy says. "My dad's later years, things kind of fell off the wagon."

The Titans hadn't won a playoff game in a decade. The facilities, once state-of-the-art, were showing wear. "Nobody knew what was going on," recalls Phil Bredesen, who helped bring the team to Nashville as the city's mayor and later served as Tennessee's

governor. "There was just a sense of lots of stuff not getting done. The details of that don't leak out, but the effects of it do."

Worse, perhaps, the franchise had lost relevance. Folksy Nashville, with its spicy fried chicken and throwback Grand Ole Opry, had grown into one of America's most enticing destinations. The Predators were the hot ticket, along with the country acts that played Broadway each night. Conventioneers Tourism numbers congregated. soared. The Titans seemed shabby, dated, a vestige of the previous generation. "You'd see more Vols shirts than Titans shirts at Titans games," insists Nathan Followill, drummer for the Nashville-based band Kings of Leon and a seasonticket holder, referencing the state university's Tennessee Volunteers.

"When you have so many years of going downhill, it becomes less and less important to people," Underwood explains. "Amy saw that. She wanted to change direction."

But Amy wasn't in charge. Tommy Smith, Susie's husband, had worked for the team for years. Long before he died in October 2013, Adams had created a trust that allocated a third of his assets to Susie, a third to Amy, a third to his late son's family. Tommy would run the team with the others as silent partners. "We were all on board with it," says Kenneth Adams IV, Ken's son, who also had started working for the Titans.

Following in his father-in-law's footsteps, Tommy was Bud Lite. Ownership meant absolute control. As the losses accumulated during that 2014 season, Amy made suggestions. When they were rebuffed without consideration, she started to wonder if there might be a better way. "We weren't working it out as a family," she says. "It was just another dictatorship."

The team finished 2-14, the worst record in Titans history. "This was our chance to start fixing everything that had gone wrong during my father's last years," Amy says.

"Tommy wasn't doing that." The NFL is a league of constant adaptation, she believes. The Titans hadn't adapted. "The offenses, the defenses, the business part of it," she says. "If it ain't broke, sure, don't fix it. But if it is broke, you better get in there and figure out what to do."

That winter, Amy spent New Year's Eve at the family ranch in central Texas. Late at night, over a glass of wine that wasn't her first, she asked Barclay Adams, Kenneth IV's brother, if their family was satisfied with the way the team was being run. Barclay hesitated, and Amy wondered what she'd gotten herself into. Then Barclay said, "No, we aren't."

"Then we need to talk," Amy told him.

It turned out Kenneth had been having similar conversations with Tommy, with similar results. "We didn't see an end in sight," Kenneth says now. "'You going to move off from that coach?' 'No, I'm good with him.' 'You going to move off from that GM?' 'No, we're good.""

"I don't want this to be a mark on our names," Amy told him. Kenneth agreed. Together, they expressed their concern to Tommy and Susie. They asked if someone from one of the other two families could have a seat at the table. "We were talking for a month or six weeks," Amy says. "I was still hopeful that Susie, as controlling owner, would come around. If it's truly a family operation, why did the other twothirds have no say? All the power had coalesced right there in Tommy and Susie. And that was proving not to be a good thing."

Together, Amy and Kenneth knew, their shares constituted a majority. "But I don't think it ever dawned on them," Amy says of Tommy and Susie. "It never occurred to them that we were unhappy enough to do anything. Or that I had a willingness to try to make it happen if they wouldn't."

By March, Amy and Kenneth had had enough. They decided to oust

AMY ADAMS STRUNK

Tommy as president. "I felt bad," Amy says. "But we'd given him 18 months. He'd had his opportunity." In a statement on the Titans' website, Tommy announced that he was leaving as president and CEO because juggling his family and professional duties had proved too difficult. Then he and Susie disappeared from sight.

Underwood was summoned out of retirement to run the team as president and CEO. And Amy went to work.

"YOU HAVE TO bring them along slowly," Adams Strunk explains. She's crouched in the dirt, dragging a metal bar just far enough from a jump so a horse can gauge where he needs to land. Moments later, here comes Rowan, who weighs as much as three linemen combined. He approaches the barricade and canters over. "That's g-o-o-o-d," she enthuses.

She'd returned home to Houston after college (a year at Pine Manor near Boston, the rest at the University of Texas in Austin) and worked as a travel agent. Soon enough, she abandoned city living for a 4.000-acre family ranch off a two-lane road on the edge of Harris County. She started training riders and grooming horses. Bud and Nancy told everyone she'd be back in a month. She's still there, except when she isn't. Lately that means extended time in Nashville, where she now owns a home with her husband, a retired airline pilot.

Horses and football have been the threads running through her life. She has ridden since childhood, competing until she fell off once too often. "At my age," Adams Strunk says, "you don't want to be doing that." She made businesses out of breeding and raising horses, stabling, even staging fox hunts in the wild. It wasn't running a major corporation or a hedge fund, but there were lessons to be learned there in the dirt. "When you do horses, at whatever level, you have an ownership view," says Debbie Phillips, the widow of the former Oilers coach Bum Phillips, who met

Adams Strunk while training cutting horses in the 1980s. "Bum was always surprised at how well I could assess the talent on the field. Amy does exactly the same thing. She has that ownership eye."

"I can't go back on my business experience like some owners -- you know, 'I've done it this way in the past," Adams Strunk says, sitting with a glass of water at a woodblock island the size of a flatbed truck in her kitchen. "But I can go back on my personal experience. Maybe it's a wild, crazy horse, and you just learn that if you work it enough, he'll come around. Whatever. What happened was, over all those years, I became confident that if something needed to be done, I could do it. I'm not afraid to make hard decisions."

It didn't take long before she needed to. When the Titans started poorly in 2015, she fired head coach Ken Whisenhunt and replaced him with assistant Mike Mularkey. "The offense was a great offense for Philip Rivers, but we just didn't have the players to make it work," she says. It wasn't the losing as much as as the need to keep franchise QB Marcus Mariota ambulatory. "I approach things practically," she says. "And the practical part of this was, in that offense, Marcus was likely to get hurt."

She knew the firing might define her as an owner into the future. "If it doesn't work out," she said to herself, "this will be on you forever." Underwood cautioned against it. "You make a change like that in the middle of the season," he'd said, "most of the time it doesn't work out well." But she had spent her life watching football, and she understood what she was watching. "I just knew somehow," she says, "that it was the right thing to do."

After that 2015 season, Adams Strunk fired GM Ruston Webster. Around the league, it was assumed that she'd use a recruiting firm or consultant to find a replacement, a practice that has become common. Instead, Underwood and Kenneth Adams helped her compile a list of

possibilities. Then she researched them online.

Jon Robinson had run college scouting for the New England Patriots. He seemed unconventional, especially when he sat down to a vegan lunch during his interview. He wasn't yet 40. And he was the most candid of the candidates, insisting that minor tweaks would not reverse the decline. "The system's broken," he said. "That's the reason you're not winning. It's broke and you need to fix it."

It was what Adams Strunk longed to hear. "Everything he was saying, Kenneth and I already knew," she says. "Now here was someone who wasn't afraid to say it. By the time he left the interview, I just knew that he was our guy."

Less than a year into her first job in football, she'd fired and hired both a coach and a GM. She wasn't sure why, but the path forward seemed clear. "I'm a big believer in osmosis," Jerry Jones explains. "If you're around an activity for as long as Amy has been, you're soaking it up. You develop instincts. That's what I see in Amy. I can tell from her logic, the way she approaches problems. She knows what she's doing."

IN TWO YEARS, Robinson ran off two-thirds of the team. The Titans improved to 9-7 in 2016, then repeated that last season. They won their playoff game at Kansas City in miraculous fashion 22-21.

That showed how far they'd come. Getting steamrollered by the Patriots the next week showed how far they had to go. It made another hard decision that much easier. "I just thought we'd reached the ceiling," says Adams Strunk, who fired Mularkey a week after the Titans' season ended. "In Nashville, people understood. Outside, it was probably like, 'She's nuts.""

Change is the theme whenever a new a coach is hired, but players often remain dubious. "If they walk into the same building," Robinson

AMY ADAMS STRUNK

says, "if they sit down at the same locker and everything looks the same, they look around at each other and they're like, 'What's changed?'"

The Titans arrived at their training facility this summer and found new blue uniforms in their lockers. After years of wear, the turf beneath the practice bubble had been replaced. So had the bubble itself. The locker room had been reconfigured so the entire team can see each other. "When you walk in the building now, it resonates," Robinson says. "These ain't the same old Titans. It was very cool of her to write that check."

They ain't the same old Titans because Adams Strunk isn't the same owner. "I worked with her dad for many, many years in the league," says Amy Trask, the former Oakland Raiders CEO. "Amy's style is clearly different." Bud Adams had no problem signing players to huge contracts, but considered upgrading facilities a needless expense. If a building was two decades old, well, he figured it ought to last another eight. "That's not me," Adams Strunk says. "We needed to come out of the dark ages and adapt to how things work now."

The players noticed. "Actions speak louder than words," says Taylor Lewan, the left tackle. "She put vents in here so our pads cool down and don't get all gross and moldy. It shows that she really cares." Lewan was sure that once he reached the pros, he'd be little more than a number. "I'd already felt that in college," he says. "For her to come in and be excited to see me, to give me a hug when I'm all sweaty in my pads, it does something," he says.

But who'd guess that such warmth might pay off in tangible terms? A week into training camp, Lewan signed an \$80 million contract, the largest ever for an offensive lineman. He could have cashed in most anywhere, but he decided to stay because he felt wanted. "It was the way Amy talks with my wife when she sees her," he says one afternoon after a weight-room session. "The way she takes time to

show that she cares about me as a person. Every time she sees me, she'll ask, 'How's Taylin? How's Wynne?' our daughter."

He pauses and looks around the locker room. "The new facilities are great and all," he says. "But I'm a physical guy. I love to show affection. So she's the perfect owner for me."

And also, it appears, for Nashville, which appreciates connecting with an owner more than a larger market might. With the help of Adams Strunk's outreach, the Titans are hot again. A crowd of more than 30,000 attended the downtown party unveiling the new uniforms, a remarkable turnout that led the NFL to award the city its 2019 draft. For the first time, fans say, their hometown team is truly theirs.

None of it will mean much, Adams Strunk knows, if the team can't contend. "I'm warm, I like to show people how I feel, that's who I am," she says. "But I also have no problem doing whatever it takes to win. That is definitely my priority." For guidance, she consults with her inner circle: Kenneth Adams, Underwood and, increasingly, Robinson. Then she'll go outside it and hear as many relevant perspectives as she can get.

The options will be weighed by a committee of one. In that sense, at least, she is her father's daughter.

"The final decision," she says, "is mine."

###

TITANS OWNER AMY ADAMS STRUNK NAMED TENNESSEAN OF THE YEAR BY TENNESSEE SPORTS HALL OF FAME

BY ERIK BACHARACH THE TENNESSEAN FEBRUARY 22, 2019

The 2019 NFL draft is coming to Nashville in about two months, a landmark event for the city that will make it the center of the football world for a week in April.

And at the center of making of it happen was Amy Adams Strunk.

Strunk on Friday was selected as the 2019 Tennessean of the Year by the Tennessee Sports Hall of Fame, not just for her efforts in bringing the draft to Nashville but for reinvigorating the Titans franchise and her contributions to the sports community since becoming the controlling owner in 2015.

Titans general manager Robinson called Strunk "the most pivotal piece in the franchise and turning it around." The Titans are fresh off a third-straight winning season for the first time in franchise history.

"Her vision for the uniform change and the unveiling for that downtown (last April, an event that drew as many as 20,000), I think that was really a tipping point to get the draft here," Robinson said. "She was the key piece in getting the draft here to Nashville, which is going to be huge for our city, huge for our state, not just on a national level but really a global level. It's great. She's extremely passionate about Nashville and Tennessee and wants nothing but for the city to succeed, the state to succeed and our football team to succeed."

Nashville Tourism Commissioner Mark Ezell made the announcement at Friday's 2019 NFL Draft luncheon at Saint Thomas Sports Park. Strunk will be formally presented the award at the Hall of Fame's annual induction on June 15

AMY ADAMS STRUNK

at the Omni Hotel in downtown Nashville. Hall of Fame inductees will be announced in March.

"Amy Adams Strunk sealed her place in the hearts of Titans fans, not only because of her incredible contributions to the sport, but because of her equal and unrivaled passion and commitment to the state," said John E. Simmonds, president of the Tennessee Sports Hall of Fame, in a release. "I can't think of anyone more deserving to represent the Tennessee sports community."

Previous winners of the TSHF's Tennessean of the Year award which is not bestowed every year include Pat Summitt (1988 and 2012), Vince Gill (1995), James A. "Jim" Haslam (2006), James Franklin (2013), and, most recently, the Nashville Predators.

Previous winners of the Tennessean of the Year award:

2018: Nashville Predators

2016: Peyton Manning

2014: Todd Helton

2013: James Franklin

2012: Pat Summitt

2011: Kenny Chesney, Ryland Hoskins.

2007: Hank Williams, Jr.

2006: James A. "Jim" Haslam II

2005: Tennessee Olympians.

2004: Avron Fogelman

2003: Gaylord Entertainment Company

2002: 101st Airborne Division (Air Assault) Major General Richard A.

Cody. Commanding.

2001: Tennessee Olympians

2000: Doug Dickey

1999: Phillip Fulmer

1998: Peyton Manning

1997: Phillip Bredesen

1996: Don Sundquist

1995: Vince Gill

1994: Albert Gore, Jr.

1993: Cybill Shepherd

1992: John Seigenthaler

1991: Johnny Majors

1990: Ned Ray McWherter

1989: Roy Acuff

1988: Pat Summitt

1987: Stanley Cohen

1986: Lamar Alexander

1985: Tennessee Olympians

1984: Conway Twitty

1983: Jake F. Butcher

1982: Barbara Mandrell

###

"MY MOM IS MY HERO": TITANS LB OLA ADENIYI CREDITS HIS MOTHER FOR LIFE-CHANGING SACRIFICES, AND LESSONS LEARNED

BY JIM WYATT TENNESSEE TITANS MAY 7, 2021

NASHVILLE – When Olasunkanmi "Ola" Adeniyi made it to the NFL, his first thought wasn't to reward himself with shiny cars and jewelry.

His road to the NFL, which started on playgrounds in Nigeria, wasn't an easy one.

But Adeniyi, a linebacker who joined the Titans earlier this offseason, knew it was his mother who did the hard work.

And every day of his life, especially on Mother's Day weekend, Adeniyi can't help but think of how she changed his life by the sacrifices she made for her family. So he wants to reward her any time he gets a chance, and he's done so.

"At school, when the teacher says: Write about your hero," Adeniyi said. "Well, I am not writing about Superman. I am not writing about Batman. I am writing about my mom. My mom is my hero. To do what my mom has done for me and my brother, especially coming from a third world country, that is no easy task.

"Without her, I wouldn't have made it to where I am today. Not even close."

Adeniyi, headed into his fourth NFL season, signed with the Titans in March after playing the previous three seasons with the Pittsburgh Steelers. In Pittsburgh, Adeniyi played in 32 games, with one start. He's tallied 10 tackles, 14 special teams stop and three forced fumbles during his career.

At his new home in Tennessee, Adeniyi hopes to take an even bigger step in helping the Titans.

OLA ADENIYI

He's excited about his new opportunity.

And he's forever thankful for having a mother who helped change his life.

Born in Nigeria, Ola Adeniyi was around six years old when his mother, Esther, traveled to the United States in an effort to create a better life for her two boys. After spending time in the active military in Nigeria, she found work. She ultimately began a career in nursing, in Houston. Ola and his older brother stayed with a family member in Nigeria until their mother could create a stable home for the entire family in the U.S.

A few years later, the boys rejoined their her.

Ola, around eight years old at the time, remember his mom working long hours to provide for the boys while raising them by herself. It continued for years and years, and to this day she's still a nurse at Kindred Hospital Houston Medical Center.

"My mom," Adeniyi said, "she has always been that tough worker. She'd go to hell and back for me and my brother, just to make sure we were happy. She wanted to do everything she could to make our life better. It was hard on her I know, but she never showed it."

Esther was also a disciplinarian who wanted her sons to focus on academics, not athletics.

In fact, Adeniyi wasn't allowed to play football when he was in middle school, or in his early years in high school. It wasn't until his junior year in high school when his mother finally agreed to let him play – as long as he'd sign a contract. The contract stated he must make good grades, clean his room, and do other chores.

"One day at practice, my coach came up to me on the practice field and told me my mom called," Adeniyi recalled. "She told my coach my bed wasn't made. He said, 'You have to go home.' I was like, "Are you serious?" I took my

shoulder pads off and ran home, and she was waiting for me at the house. She was going to make me quit the team

"From that day on, I learned my lesson."

Adeniyi went on to earn a scholarship at Toledo, where he developed into an NFL talent. His older brother, Olamide, meanwhile, went to Columbia University, and he's on course to be a doctor. Ola said his mother insisted on paying all of his brother's tuition because she didn't want him to stress.

"I'm telling you," Adeniyi said, "I wouldn't have made it to the point I am in my life without her toughness on me, and her staying on me. She changed my life, and my brother's life."

Earlier this year, Adeniyi bought his mother a Range Rover SUV, along with a Louis Vuitton bag.

Back in 2019, he bought his mother a new house.

On Mother's Day weekend, Adeniyi plans to celebrate his mother.

He'll thank her again and again.

"There's not a day that goes by where my mom doesn't ask me: 'Are you OK? Do you need anything?'," Adeniyi said. "Even while I am a grown man, she still wants to make sure we're well off, and she will do whatever it takes to make sure we're happy. She tells us every day, we're her pride and joy. And that sticks with me.

"The reality is she's my pride and joy. And I'll never be able to repay her for all she has done for me."

TOLD TO CREATE A ROLE, OLA ADENIYI TOOK THAT ADVICE TO HEART

BY MICHAEL GALLAGHER NASHVILLE POST SEPTEMBER 24, 2021

Tennessee Titans linebacker Ola Adeniyi knew he wasn't going to have anything handed to him.

So when he got his opportunity, he knew he had to make it count.

That's exactly what he did in Sunday's 33-30 overtime win over the Seattle Seahawks. It's hard to argue the Titans would have won the game without him. After all, Adeniyi's third-down sack of Seahawks quarterback Russell Wilson in overtime — which honestly should have been a safety — forced Seattle to punt from its own 1-yard line.

Five plays later, Randy Bullock booted the game-winning 36-yard field goal that got finally the Titans in the win column. The play caught everyone's attention, including that of Titans head coach Mike Vrabel.

"As a defensive player, we have to continue to work him in there," Vrabel said of Adeniyi. "He plays extremely hard and took advantage of the opportunities that he had. So like we always say, that earns more opportunities."

Four years into his NFL career, Adeniyi hasn't broken out of being anything more than a situational backup who sees occasional action on special teams. During his first three years with the Steelers, the 24-year-old LB played in 32 games but had just one start, registering only 25 tackles and a tackle for loss.

But now in Tennessee, Adeniyi has a clean slate.

Adeniyi registered two tackles in a 38-13 Week 1 loss to Arizona, and last week he recorded his first career sack, in addition to three tackles, a tackle for loss, and a QB hit on just

OLA ADENIYI

three defensive snaps. That number will presumably increase this week against Indianapolis.

"When I got here, basically they told me to create a role for yourself," Adeniyi said. "So, I came out here every day, worked on pass rush, and did enough to feel like I stand out in that area a little bit and they gave me the opportunity to go out there on Sunday and show what I can do. I ended up getting a sack and I'm happy that we got the win."

"He's out here working every day," defensive coordinator Shane Bowen added. "He plays really hard, he's relentless. When you talk about pass rushers, that relentlessness it tends to lead to production. That's kind of where he's taken off with it and done a good job."

Perhaps more impressive than the contributions he's made in such a small window is Adeniyi's attitude.

The Titans have been searching for a third pass rush specialist at outside linebacker behind Bud Dupree and Harold Landry. It was assumed that role was Rashad Weaver's; however, the rookie has played just one defensive snap through two games.

Adeniyi, who made the Titans' 53-man roster out of training camp over veteran players like John Simon, Wyatt Ray and Jan Johnson, has stated his primary goal is to contribute on special teams until he earns more playing time on defense.

He played 21 special teams snaps in Week 1 and 24 special teams snaps against Seattle.

"I'm more focused on my special teams aspect of play right now," Adeniyi said. "I'm definitely going to have to step it up a little more in that aspect. We've got to get our kick return and our punt return game going. We've got to keep our returners safe back there. So, I feel like I've got to step that part of my game up first then after that I can worry about the rest."

With the Indianapolis Colts next on the schedule, don't be surprised to see Adeniyi in more pass rush situations. The Colts have one of the better offensive lines in football and the Titans can use all the help they can get trying to get to the quarterback.

AS TENNESSEE TITANS' DENICO AUTRY RETURNS TO INDY, DON'T FORGET THE SMALL TOWN THAT MADE HIM

BY BEN ARTHUR THE TENNESSEAN OCTOBER 29, 2021

Denico Autry made Patrick Mahomes feel him.

Facing a third-and-long deep in Tennessee Titans territory late in the third quarter last Sunday, and looking at a 24-point deficit, the Chiefs needed a touchdown to keep any hope of a comeback alive. But Autry ruined the chance. Mahomes dropped back and Autry, beating rookie right guard Trey Smith on the inside, wrapped him up for a sack before he could step up in the pocket.

Autry wasn't done, either.

In the fourth quarter, Kansas City was again deep in Tennessee territory, facing a third-and-long. And Autry again sacked Mahomes, wrapping him by the legs.

It was the punctuation to a thorough beating of the 2018 MVP by the Titans' pass rush.

At the heart of it was Autry.

"That was the number one key (against Kansas City), put pressure on the quarterback," Autry said postgame.

The 6-foot-5, 285-pound Autry, one of the Titans' marquee free-agent signings to fix a defense had been one of the league's worst, has been as advertised for Tennessee (5-2) entering its Week 8 showdown Sunday (noon CT, CBS) against Autry's former team: the rival Indianapolis Colts (3-4).

Autry leads the Titans in quarterback knockdowns (7) and ranks second in sacks (3.5), tackles for loss (5), hurries (8) and pressures (19).

DENICO AUTRY

He had his best game of the season in the signature victory over the Chiefs, with a team-leading two sacks and four quarterback hits.

"We're asking him to do some things and learn terminology and now you can see him kind of hit his comfort zone," said Titans defensive line coach Terrell Williams.

Autry's early years

Autry grew up an hour east of Charlotte in Albemarle, North Carolina, a small town of about 16,000 people. He lived in the neighborhood of Amhurst on the southeast part of town, a violent area during Autry's youth. There were drugs and gang violence. Gunshots were common at night.

Autry's mother, LaSonya, kept him off the streets. His football coaches at Albemarle High School and volunteer policemen who worked with the program kept an eye on him, too.

Anytime Autry – and his teammates – did anything outside of the house, they knew about it within 15 minutes. If Autry was hanging out on the corner at night, they'd pick him up and take him to get a burger. Whatever it took to keep him out of trouble.

"He probably had every opportunity in the world to go down the wrong road. And he ended up making right turns all the time," recalled Baxter Morris, Autry's football coach in high school. "You had to keep an eye because there was a lot of influence out there that they could fall victim to. He never did. He was always pretty much in the straight and narrow. He was never in trouble in school.

"He pulled back away from even some people that he always considered his friends in elementary school, middle school and stuff. He just didn't run with them in high school because some of them didn't make it. Some of them went the other way." Sports kept Autry busy.

In addition to football, he played basketball and ran track all four years of high school. At 6-foot-5 and around 220 pounds, Autry did the 300-meter hurdles and 400-meter races in track. He had hands so big he could palm a basketball in both hands and wave them around. On the gridiron, he played defensive end, tight end, receiver and played on special teams.

"He could fly," recalled Morris. "He was a rocket ship."

Autry drew inspiration to commit to football from the Albemarle community.

"It's a big football town," said Autry. "Watching the guys before me coming up and seeing how they were doing things, where they were going to school. It made me want to be like those guys and go farther."

Versatility helps Autry

Autry's versatility translated as he climbed the football ranks.

Autry is officially listed as a defensive lineman for the Titans, but he plays outside linebacker too. He rushes inside and out. He can win with "multiple different moves," according to coach Mike Vrabel.

The 31-year-old veteran has averaged half a sack per game since 2018.

"It wasn't a hard decision for us to find a way for him to fit into our game," said outside linebackers coach Ryan Crow. "He showed up and we knew kind of knew what he was."

The Titans produced a stinker in their Week 4 loss to the Jets, but Autry gave them a chance to win in overtime, when he pushed Zach Wilson out of bounds on third-andgoal, forcing a field goal and giving the offense the ball back. In the Week 6 thriller against the Bills, it was Autry's hit on Josh Allen in the second quarter that led to a

momentum-changing interception by safety Kevin Byard.

The Titans' four-man front of Autry, Jeffery Simmons, Harold Landry and a healthier Bud Dupree has flashed brilliance the last couple weeks.

"I think he's a big, long body in there who's able to get some push in the middle of the pocket," said defensive coordinator Shane Bowen. "You're not seeing quarterbacks being able to step up a lot. A lot of the sacks are happening pretty deep, right? So guys aren't really able to step up, which kind of bodes well for us.

"Then he's athletic for a big dude. He's quick, he's able to get on edges. He's got some quick twitch to him, where he's able to work side to side and find ways off of blockers late in the down to get to the quarterback."

Facing the Colts, his old team

Autry won't forget the Colts let him walk.

That's what he made clear at his Titans introductory press conference in March. The soft-spoken Autry recorded 20 sacks in three seasons with Indianapolis (2018-20), including a team-high nine in 2018.

"That makes it real personal," Autry said at the time. "They knew what they had. It is what it is."

Autry on Sunday will face the Colts for the second time this season, but for the first time Indianapolis, a critical game for the Titans to gain separation in the AFC South standings.

Vrabel acknowledged that players going up against their former team can be emotional games, but expressed confidence in Autry's ability to deliver.

"I trust that Denico and everybody else for that matter, I think everybody is going to be pretty tuned up whether they played for the Colts previously or not," said

DENICO AUTRY

Vrabel. "Denico has done everything we have asked him to do, and I am excited to watch him prepare this week and ultimately play on Sunday."

Perform is what he's always done.

Autry had poor grades coming out of high school, but he attended East Mississippi Community College, where he was an NJCAA All-American and helped lead the school to a state and national title at the JUCO level.

He went undrafted out of Mississippi State, but he's had a productive NFL career, with 34 sacks and 55 tackles for loss across seven seasons and counting with the Raiders, Colts and Titans.

Tennessee appreciates Autry's approach to the game.

"He's a business guy," said Crow. "He brings his lunch pail. Goes really, really hard. If he needs to lead, he'll lead.

"That's what guys look up to: guys who've done it and can lead by example, but also speak up when they have to."

HOW DENICO AUTRY
WHO FRUSTRATED
TITANS FOR YEARS,
COULD IMPACT AFC
SOUTH RACE IN LEAVING
COLTS

BY ADAM SPARKS THE TENNESSEAN MARCH 16, 2021

Denico Autry is the Tennessee Titans' gain and the Colts' loss, and both sides of that transaction could factor into the AFC South race.

Autry, a defensive lineman, will sign a three-year, \$21.5 million deal as early as Wednesday, when free agency opens, the NFL Network's Ian Rapoport reported.

The Titans needed a disruptive force on defense, and they got one. The soon-to-be signing of pass-rushing linebacker Bud Dupree, also reported by NFL Network, will add another.

But let's focus on Autry, who the Colts clearly valued. With perspective from Colts beat reporters Joel Erickson and Jim Ayello of the Indianapolis Star, here's a quick look at the player the Titans are getting.

What did the Titans know that drew them to Autry?

Autry has spent plenty of time in the Titans' backfield during his seven-year career with the Raiders and Colts. In eight games against the Titans, he sacked Marcus Mariota four times and sacked Ryan Tannehill twice.

He also forced Mariota to fumble, dropped Derrick Henry for a 3-yard loss, routinely pressured quarterbacks and deflected passes.

"Autry blossomed into a differencemaker in Indianapolis because the Colts let him do what he does best: Penetrate and wreak havoc in the backfield," Erickson wrote.

"Initially miscast in Oakland as a 3-4 defensive end, Autry thrived in a

DENICO AUTRY

one-gap scheme in Indianapolis, and he showed in 2020 that he has the versatility to play at both defensive end and slide inside to defensive tackle on passing downs."

So why did the Colts let him go?

Autry is arguably the Colts' best free-agent signing since general manager Chris Ballard took the helm in 2017. Autry was undrafted out of Mississippi State in 2014, but he proved to be a solid contributor in the Raiders' rotation.

With the Colts, Autry's career skyrocketed. He started 38 of 40 games in three seasons and racked up 20 sacks, 26 tackles-for-loss and 32 quarterback hits.

Ayello reported that the Colts made a strong late push to try and keep Autry away from the Titans, who committed more money in the first two years of the contract. It's a notable shift of an impact player from one defensive line to another in the AFC South.

"While Autry isn't a household name, his departure will certainly sting," Ayello wrote. "Not only will the Colts have to see him twice a year, but they have to figure out how they're going to replace a player who has been a critical cog in their defense the past three years."

What will Autry bring to Titans' team chemistry?

Autry is described as a low-key, high-motor player who draws most of his attention on the field.

"Autry's a quiet guy, but he plays through pain, plays hard and plays a lot of snaps for a big body (6-foot-5, 285 pounds)," Erickson said. "Colts head coach Frank Reich loved Autry's approach."

But his soft-spoken nature apparently hides a good-natured mischievous side. Before playing at Mississippi State, Autry was a standout at East Mississippi Community College, the national championship program featured on the Netflix series "Last Chance U"

— although that show came after his time there.

EMCC coach Buddy Stephens told the San Jose Mercury News that Autry would climb a 14-foot wall and turn off a surveillance camera so he and his teammates could shoot basketball in the school gym after hours.

And sometimes Autry would hotwire his coach's golf cart to drive to a local market off campus to buy snacks

That was more than a decade ago for the 30-year-old Autry. But it hints at the layers of a quiet but likable teammate the Titans will be adding to their locker room.

SHANE BOWEN COMFORTABLE WITH DEFENSIVE COORDINATOR TITLE

BY TERRY MCCORMICK TITAN INSIDER AUGUST 3, 2021

Shane Bowen caught a lot of flak last year for the Titans' defensive shortcomings – and he didn't even have the title of defensive coordinator.

This year, now that he has the title to go with the responsibilities of running the defense, Bowen said he feels much more able to communicate and convey his messages to the group.

"Absolutely, I do. I think it has helped with everybody, with the coaching staff, the players. I think that it has been good up to this point," Bowen said. "They kind of understand where the bus stops and it is what it is. I am excited for the opportunity, I really am. I am excited for the ways these guys are going about working right now and kind of what we are trying to get accomplished on defense."

Bowen said he has been more able to go back and forth between meeting rooms during defensive meetings this year, rather than have the outside linebackers duties on his plate.

"I have been able to bounce around meeting rooms. Again, I think it goes back - and you guys heard it a lot last year, the coordination, the communication, making sure everybody is on the same page," he said. "Now, the DB's see something one way, I can immediately walk into the linebacker room and say, 'Hey man, this is what we are thinking, this is how they see it.' That way everybody sees things the same way, we are communicating things the same way. I think that has been a tremendous asset, being able to bounce room to room.

"Also being able to understand and make sure we're getting coach

SHANE BOWEN

rolling with coach, that is part of it too. I want to make sure they are hearing what they want and then when we go into the unit room, they better be able to spit it back and I know they then have got it covered. I think building the relationships with the guys, that is a big part of it. That last year I don't think was there, whereas this year it is growing and it is becoming a bigger piece for me."

Bowen said that having Jim Schwartz as a senior defensive assistant as well as head coach Mike Vrabel as a mentor has been a benefit for him as well.

"It has been great having (Jim) Schwartz here, it really has. He is a great sounding board for me as things go. Obviously, Mike (Vrabel), he knows it all so I can always turn to him. Schwartz has been great," Bowen said. "Anything comes up, we talk through everything, we go through our plan for different scenarios. I think as we get more into situations, his experience with some of that stuff is going to pay dividends too. I am super excited he is here, he has been a great asset to me so far to this point and I expect that to continue."

Kicking it

Both newcomer Sam Ficken and Tucker McCann were 6-of-6 kicking field goals in Ficken's first day with the Titans after being claimed off waivers from the New York Jets.

The Titans waived Blake Haubeil to make room for Ficken after both Haubeil and McCann had missed two field goals each in a practice session last week.

Defensive effort

In the first padded practice, the defensehad an outstanding day for much of the session. The defensive line, led by Jeffery Simmons, proved disuptive, according to multiple accounts.

"I think everybody has been kind of excited, waiting for this day to

happen. It is real football once we put the pads on. I think we have to come out here ready to go a little bit faster. I don't think we started very fast, but I felt as the practice went on we improved," Bowen said.

Bowen said he was pleased with the energy and competitiveness that the defense has shown thus far in camp.

"The energy, the competitiveness. I think all these guys are battling right now in a lot of ways, in their positional groups, against the offense. I see improvement. The biggest thing for us is just the consistency. Guys are getting better, we see it by player, we see it by unit, we see it by position group, but being able to do it day in and day out, play in and play out, that is where we have to be able to take the next step," Bowen said

A.J. BROWN CONTEMPLATED SUICIDE DURING 2020 SEASON

BY DAVID BOCLAIR SI.COM NOVEMBER 13, 2021

A.J. Brown played all the 2020 NFL season in physical pain.

That was only half of his battle.

Friday, the Tennessee Titans wide receiver posted a brief video message on his Instagram account and revealed that he deals with depression. Things got so bad that last November that, he says, he contemplated suicide.

"I'm kind of nervous even saying this, but a year ago from today, I thought about taking my own life," Brown said. "I had no more hope of better days, and everything was just going wrong for me."

A year ago, Brown was in the midst of a Pro Bowl season. After having missed two games early because of injuries, he led the Titans or tied for the team lead in receptions nine times in the final 13 games. He finished the year with 70 receptions for 1,075 yards and 11 touchdowns, which made him the 11th NFL player ever to start his career with two 1,000-yard seasons and ninth since 1970 with at least 2,000 receiving yards and 19 receiving touchdowns in their first two seasons combined.

He did so despite a litany of physical ailments for which he appeared on the injury report ahead of all 16 games. After the season, he underwent surgery on both knees, an incident that produced a much more lighthearted Instagram post.

The on-field performance of the 2019 second-round draft pick and the weekly rundown of his injury issues played out in the public eye.

His battle with depression did not. In the caption that he included with his latest post, Brown said that someone helped him get through his

A.J. BROWN

suicidal thoughts and that "God told him all the right things to say to me that night."

This season, Brown leads the Titans (7-2) with 40 receptions, 551 receiving yards and three touchdown catches as they prepare to face the New Orleans Saints (5-3) on Sunday. That despite a new round of injury issues as well as a recent bout with food poisoning.

He also is encouraging others to face depression head on.

"The reason why I'm sharing this message today to you is I'm still here,' Brown continued in his video. "I'm still going. I'm still smiling. I've got a lot of things to be grateful for. I just want to encourage everyone to protect your mental [health]. Talk to someone. Get things off your chest, you know. Do things that make you happy.

"It's so important. I didn't think depression was real until it happened to me. But now I know it's really real."

TITANS RECEIVER A.J. BROWN ENCOURAGES OTHERS TO GET HELP FOR DEPRESSION

BY JIM WYATT TENNESSEE TITANS NOVEMBER 18, 2021

NASHVILLE – A.J. Brown has a million-dollar smile.

He's also worth millions.

But the Titans receiver, one of the team's brightest young stars, isn't afraid to admit things haven't always been perfect in his world.

Last week, in a social media post, Brown pulled back the curtain on his life by sharing a powerful message about depression and suicide. He admitted he had thoughts of taking his own life last year.

On Thursday, Brown spoke to reporters to follow up on his message about a "dark time" in his life.

"I posted the video because I wanted to encourage others to seek help whenever they are down," Brown said. "I didn't take into consideration really what depression really was. I always just brushed it off. I grew up just brushing off my feelings, and it got the best of me. I just wanted to put out a positive message that I'm still here, I'm growing, I'm still learning, I'm blessed, and I have a lot to be grateful for, and someone was there for me.

"So, reach out to your loved ones and ask them how they are doing and listen to them, because it is important."

"I know for me, walking around with a smile, that's easy to put on – everybody can do it," Brown continued. "But when we go home, some of us have real-life problems. That's why I said: Just talk to someone, reach out."

Brown, 24, said New York Jets receiver Elijah Moore, his former teammate at the University of

A.J. BROWN

Mississippi, was a key person who was there for him to help him get through the toughest, darkest times.

"He is more than family," Brown said of Moore. "I love him like he is my brother. He is my brother. He is a special person, and I appreciate him every day."

Brown also thanked Titans coach Mike Vrabel for his support.

Brown said a lot of people have reached out to him since he posted his message, with the team and outside the team, in the last week.

"A lot of guys reached out to me, and told me what I did was powerful," Brown said. "A lot of guys on my team sat down and talked to me one-on-one about their struggles, which we need to do more often. We need to look out for one another. I know we play this beautiful game, but life is beautiful, too."

Brown didn't reveal what caused him to go into a dark place.

The third-year NFL receiver said it was year ago when he considered taking his own life. He said his 1 ½-year-old daughter has been a source of inspiration through it all.

"(She's) the reason I am still going today," he said. "I don't even have the words for it. She gives me strength, and she is who I play for. Without my little girl, I don't know where I'd be."

Brown said he feels like he's in a better place today, but he admitted he still speaks to a therapist.

On Thursday, Brown recalled the exact day – "November 12th" – he contemplated taking his life.

"I am here, I have so much to be grateful for, I'm blessed," Brown said. "I know I wake up every day and get to play the game that I love. I have loved ones around me that love me dearly. I just wanted to help someone. Hopefully I can save a life, or anything. I just want to encourage everyone to seek help if

you are down and you are depressed, and just try to get help.

"Us as men, our feelings aren't too much cared about. So, get things off your chest. It's OK to talk to someone. Seek help. You are not too tough to talk to someone. ... Mental health is real, just like physical health. You have to take care of your brain just like you take care of your body."

TITANS WR A.J. BROWN ON HIS NEW HOME IN TENNESSEE, AND HIS NFL ASPIRATIONS

THE ROOKIE RECEIVER
FROM OLE MISS,
SELECTED IN THE
SECOND-ROUND OF THE
NFL DRAFT, IS ADJUSTING
WELL IN HIS FIRST
SEASON

(AS TOLD TO BY JIM WYATT TITANS ONLINE) NOVEMBER 18, 2019

NASHVILLE – My new home in Tennessee really does feel like home.

Even before I was drafted by the Titans, I came to town on a pre-draft visit. I talked to coaches and other people with the team, and I got a good feel from them right out of the gate. From the start, I felt like this could be the place for me, even though I didn't know a whole lot about the Titans. I knew about Steve McNair since he's from Mississippi, but for the most part I didn't know a whole bunch about the team before then. Still, it just felt right.

So when the Titans ended up picking me, I was really happy because my new home was not far from where I grew up in Starkville, Mississippi, and where I played college ball at Ole Miss. And I knew from the start it was a blessing because my family would get to come watch me play.

Making things even better? My older sister, Reva, lives in Nashville, so that was huge for me. She's 28, several years older than me, so it was nice to have her here to help me get settled in. Really, that was huge for me. When you go to a new place, you want to be around your family and she would cook me home-cooked meals, and she just made me feel like I wasn't alone.

I was 21-years-old when I got drafted and going off to live on your

A.J. BROWN

own is an adjustment, different from college. Having my sister here helped, but I think me just being the way I am helped too. I am a homebody. Most 21-year-olds when they get drafted are probably in the streets, running around. But that's not who I am, and it will never be who I am. My dad, Arthur, he doesn't have to worry about me getting in trouble.

A.J. Brown with his father, Arthur, and sister, Reva (center photo) who lived in Nashville prior to the Titans selecting Brown in the 2nd Round of the 2019 NFL Draft.

A.J. Brown with his father, Arthur, and sister, Reva (center photo) who lived in Nashville prior to the Titans selecting Brown in the 2nd Round of the 2019 NFL Draft.

Iam all about football. I love the game, and I want to be great. I'm always working at it. When I take a break from the game, I like to watch movies, play video games. I am really good at shooting pool, so that's what I do when I have free time. It takes me away from the world and helps me get away. Sometimes I play some music and I shoot pool for hours.

But really, football is my life. I get really bored in the offseason. I mean really bored. Because you can work out all day, and work out a million times, but there is nothing like being in season and playing ball and doing what you love.

I was so excited to get started with the Titans. When I got drafted, I wanted to show what I was made of. I had a lot of expectations coming in, and I wanted to establish myself in training camp. Unfortunately, I couldn't because I suffered an injury, so I had to sit down and wait, and be patient. I knew when I came back I'd have to put myself in a position to be ready, so I got the mental part of the game down, and I leaned on my teammates.

My veteran teammates, they helped me out a lot. I wouldn't be where I am today without those guys. They helped me out with the plays and everything, kind of like big brothers.

When I finally got healthy and more comfortable, I started to feel like myself and I started playing ball and it was good to make some plays and good to start helping the team.

Ten games into my first NFL season, I think it's gone OK as far as my expectations go. Of course, there are some plays I would like to have back, but I feel like I've gotten better and the second half of the season I want to take it to another level.

A.J. Brown celebrates one of two TDs with teammates during the Titans-Falcons Week 4 game in Atlanta.

Along the way I feel like I've also grown up a lot, too, and I've seen the NFL is a serious business. All of us as players, we support one another and are in this together and we want to win. I've already seen players come and go, and I've seen changes.

Take quarterback Marcus Mariota, for instance. I've only been around him six months and I've grown to respect that guy so much. When we played the Broncos in Denver back in October and he was replaced in the lineup, I admit that was very hard for me. I got really emotional during the game, in fact. I think that's why I got a pass interference penalty called on me, because I was so frustrated. I ended up throwing the guy from the Broncos to the ground and I got a penalty. I admit, I was crying during the play. And after the game, I was still emotional because me spending time with Marcus and really getting to know him, he became a brother to me. To see something like that happen to a great person, it was tough to deal with. I always tell him he's such a pro in the way he handles himself. and I want to be like that myself.

But I understand why decisions have to be made, and as a team and as a player you have to do your job and focus on yourself and how you can do better. I have so much respect for Ryan Tannehill, too, and how he

A.J. BROWN

plays the game and he's done great. And I am going to do everything I can to be the best player I can be to help him, and to help the team.

I know I'm still just a rookie, and I know right now I am laying the groundwork for my career and I want to keep getting better and better. This is just the beginning.

I want my teammates to see me work, and I want them to know how important football is to me. I feel like I can be the best receiver in this league, I really do, and that's what I am striving for – to be the very best. And I really believe I can get there.

I mentioned my home earlier, and I know being where I am today, I have a great opportunity in the NFL. I mentioned my dad earlier, too, and he's the one who instilled in me to work hard at a young age. He's retired now, but he worked for the electric company and I remember his work ethic. He was a good athlete growing up. His sport was baseball, and he was really good at it. And he always pushed me to be the best I can be. I still remember him telling me at a very young age: If you are not trying to be the best, then you need to find something else to do. So I have to give my dad credit for giving me that competitive edge an pushing me, and now it is up to me.

I want to be successful in Tennessee. I want to prove the Titans made a smart move by picking me. I am trying to retire here. I know it is going to take a lot of work to reach my goals and to have the success I want to have, but without a doubt I am willing to work to make it happen. I am just getting started.

TITANS ROOKIE WR A.J. BROWN SHOWS OUT BEFORE "BIG BRO" JULIO JONES

BY JIM WYATT TITANS ONLINE SEPTEMBER 30, 2019

ATLANTA – No. 11 stole the show early here on Sunday, but maybe not the one most expected.

Titans rookie A.J. Brown set the tone by scoring the game's first touchdown in a 24-10 win over the Falcons, and he followed that up with another touchdown in the victory.

The team's second-round pick of the NFL Draft left Mercedes-Benz Stadium with a pair of No.11 jerseys on Sunday – his own, and one belonging to Falcons receiver Julio Jones, his idol.

After the game, Brown dished out credit to those around him, from quarterback Marcus Mariota to fellow receiver Corey Davis.

He also showed respect for Jones, a six-time Pro Bowler that Brown said he models his game after. The two players talked after the game, and swapped jerseys. Brown said he picked No.11 in the NFL because of Jones after wearing No.1 at Ole Miss.

"That's my big bro," Brown said of Jones. "He taught me everything I know, and he don't even know it. I think so much of how he plays. I was watching him today, trying to steal something to put in my bag. He is a great one and one day I want to be like him. I want to be better than him."

✓ @jwyattsports

.@Brown1arthur is leaving Atlanta with a souvenir — @juliojones_11 jersey. It's the reason the @Titans receiver wears No. [1]
@AtlantaFalcons

Brown had three catches for 94 yards and the two touchdowns

A.J. BROWN

against the Falcons. He scored on a 55-yard catch after making a grab in the middle of the field and racing past defenders. Brown also had an 11-yard touchdown catch in the game, which gave the Titans a lead they never relinquished.

"I want to make that the standard," Brown said. "I tell myself I haven't done anything yet. I have to keep my head down and keep working."

Brown's performance came on a day when Mariota completed 18-of-27 passes for 227 yards and three touchdowns. Davis led the Tians with five catches, and he had 91 receiving yards and a 23-yard touchdown catch of his own.

The Titans defense did a solid job vs. Jones, who had just four catches for 52 yards for the Falcons. In the contest, Jones reached a significant milestone – he became the fastest receiver to reach 11,000 receiving yards for his career. Earlier this season, Jones also became the all-time leading receiver in Falcons franchise history.

"(Julio) told me just keep playing, keep balling, keep getting open," Brown said. "He said, "Don't let it be just one week, be consistent. You have to be reliable in this league.'

"It means the world to me, talking to him."

PROUD "UNCLE": FORMER NFL GREAT WILLIE MCGINEST PROUD OF JAYON BROWN'S SUCCESS WITH TITANS

BY JIM WYATT TITANS ONLINE FEBRUARY 21, 2019

NASHVILLE – Willie McGinest is able to say he knew Titans linebacker Jayon Brown way back when.

And because of it, he smiles when talking about Brown's success.

"He has always had the mentality, and the work ethic, from youth football to high school, all the way up," McGinest said of Brown. "He's a guy who never gave up on himself. He always worked. He always walks around with a smile, but he will work his butt off. I'm really proud of Jayon."

McGinest, an analyst with NFL Network, played from 1994-2005 with the Patriots before playing three more seasons with the Browns (2006-08). McGinest played in two Pro Bowls while in New England, and won three Super Bowls with the Patriots, where he was teammates with Titans coach Mike Vrabel. He's in the New England Patriots Hall of Fame.

McGinest is also close with Brown, who just finished his second season with the Titans.

Brown said he wears No.55 because it's the number McGinest wore during his playing days.

Like McGinest, Brown is from Long Beach, California, and he went to Long Beach Poly High School. McGinest has been close friends with Brown's father, Jason, since they were youngsters.

"Willie has always been around my family growing up, so he's pretty much my uncle," Brown said. "He's helped me out throughout my

JAYON BROWN

career, and even today we'll go over film.

"He gives me tips when I need them, when I ask for them. Even when I don't ask for them, he'll give them to me," Brown continued, smiling. "He's a guy who has tried to help me throughout my career, and he's helped me a lot."

Brown, a fifth round draft pick from UCLA in the 2017 NFL Draft, made a big leap for the Titans in 2018.

He was second on the team with 107 tackles, and he also racked up six sacks and 18 quarterback pressures. He was one of the team's most consistent players.

In the team's finale against the Colts, Brown was a one-man wrecking crew, returning an interception for a touchdown before forcing another fumble – and recovering it – a little later.

"He can be really good," McGinest said of Brown. "He is still learning the game. They ask him to do a lot – he's a cover guy, he can play the run, he can cover a tight end and a back if you need him to. He never has to come off the field, so he is still growing, and he is still learning. I think the sky is the limit."

Seeing Brown excel has been fun for McGinest to watch.

Watching how he's done it makes him even prouder.

McGinest and Brown both made their comments from Super Bowl LIII earlier this month.

"A lot of people always identify players just because of the football side of it," McGinest said. "But this kid has a great personality. He has a great outlook on life, he's happy, and he loves doing what he is doing. And he'll grind - he'll work. I think when you have special guys like that you know they are going to have a bright future, and I kind of knew that with him.

"He's just a great kid, on and off the field."

BROWN NOT GIVING CONTRACT YEAR A SECOND THOUGHT

FOURTH-YEAR LB WAS THIRD ON TEAM IN TACKLES LAST SEASON

BY MICHAEL GALLAGHER NASHVILLE POST AUGUST 13, 2020

Tennessee Titans linebacker Jayon Brown has steadily improved every season since the team drafted him in the fifth round out of UCLA in the 2017 NFL draft.

Many scouts doubted whether or not Brown could stick as a linebacker in the NFL due to his small 6-foot, 220-pound frame. But after a breakout 2019 season during which he ranked third on the team in tackles (105) and improved in coverage situations, Brown is making his living proving everyone wrong.

"Every year I just want to improve on everything that I did good on and things I didn't do so good on," Brown said. "Just become a more complete player. I hold myself to high standards and I want to be the best at what I do. So, for this year, I want to improve on everything across the board."

Brown went from a pass-rushing linebacker in 2018 to more of a coverage linebacker in 2019. He blitzed 74 times with six sacks two years ago and just 28 times last year with one sack.

However, according to Pro Football Focus, since 2018 Brown is the highest-graded linebacker when lined up against tight ends and running backs and the fifth-highest graded coverage linebacker. He allowed zero touchdowns on 480 coverage snaps last year.

The 25-year-old is poised for an even more productive 2020 season after the Titans solidified their pass rush, freeing up Brown to do what he does best. He finished 2019 with 105 tackles, eight passes defensed,

JAYON BROWN

seven QB pressures, four tackles for loss, a sack, an interception and a fumble recovery for a touchdown.

Entering the final year of his rookie contract, he could cash in on a big payday with success equal to or exceeding his 2019 production.

"I haven't really thought about it," Brown said of his contract situation. "I know this is the last year on my contract, but I'm just focused on performing this year and enjoying another opportunity to play with the guys in this locker room and this coaching staff... All my focus is on ... getting better each and every day in practice and perfecting my craft and my techniques, and basically getting ready for Denver Game 1."

LB JAYON BROWN IS RETURNING TO THE TITANS, AND HE'S FIRED UP ABOUT IT

BY JIM WYATT TENNESSEE TITANS MARCH 19, 2021

NASHVILLE – Jayon Brown is returning to the Titans, and he couldn't be more fired up about it.

"I am so happy to be back to the team that drafted me and believed in me from Day One coming into the league with (GM) Jon Robinson," said Brown, who agreed to terms on a new deal with the Titans. "And knowing the system that Coach (Mike) Vrabel runs, and with our D.C., with Shane Bowen, just the familiarity with the team and the city that I know, the fan base, it is like I am coming back home."

What's made Brown smile even bigger is the excitement he's seen from Titans fans reacting to the news.

"I've been seeing some of the mentions on Twitter," Brown said.
"I don't think I've gotten this much love in a very long time."

Yes, the Titans are bringing back a key piece to their defense in Brown. On Friday, the team officially reached a deal with the franchise's fifth-round draft pick in the 2017 NFL Draft, a player who has developed into playmaker in the NFL.

Brown, who was scheduled to hit the open market on the first day of free agency on Wednesday, instead opted to return to Tennessee, where he has played in 56 games over the past four seasons, with 33 starts.

"I would love to play in Tennessee my whole career, and hopefully it goes that way," Brown said. "I can't tell the future, but Tennessee is a place I've grown to love, coming from southern California. I am so comfortable with the city, and our program, and I know what is expected out of me, being a leader,

JAYON BROWN

being a playmaker, being a great tackler.

"I am excited to come back to my linebacker coach, Jim Haslett, as well. I still have a lot to learn from him as well, with all the knowledge he has about the game."

Since entering the NFL, Brown has tallied 367 tackles, 9.5 sacks, 35 quarterback pressures, 17 tackles for a loss, three interceptions, four forced fumbles, three fumble recoveries and 28 passes defensed.

Brown tallied 76 stops and a sack, with an interception and four quarterback pressures, in 2020 before suffering a season-ending elbow injury in the team's win at Baltimore in November.

Brown racked up a career-high 117 tackles in 2019, when he also had a sack, seven quarterback pressures, four tackles for a loss with an interception and fumble recovery.

On an evolving defense, Brown's stability in the middle will be key. Brown said he's noticed some of the new additions on the defense in free agency, "and I'm looking forward to playing with those guys on the field."

Brown said he's healthy, and ready to go.

"I am fully cleared, and I can't wait to get back and show everybody this injury is not going to affect me," Brown said. "I am going to act like I never left and try and be better than

"Coming off the season I had last year, I feel like I have so much to improve on. So yeah, I am so hungry to come back for another year and give it another shot to defend out AFC South title, and go to the Super Bowl."

HOW FATHER'S DEATH PREPARED KICKER RANDY BULLOCK TO SEIZE HIS TENNESSEE TITANS MOMENT

BY BEN ARTHUR THE TENNESSEAN SEPTEMBER 24, 2021

When Tennessee Titans kicker Randy Bullock jogged onto the field during overtime in Seattle, with the chance to lift his new team to a dramatic victory over the Seahawks, Rhett Bullock saw the look.

Watching the TV broadcast, Rhett noticed his younger brother had the demeanor he'd always shown in pressure moments: an emotionless expression with a calm disposition.

So when Randy drilled the winning 36-yard field goal in his Titans debut, capping Tennessee's improbable comeback and silencing a raucous Seahawks home crowd, Rhett wasn't surprised.

"He thrives in those situations," Rhett told The Tennessean. "If there's one thing you can count on with Randy, it's that he has a really high level of accountability and is going to make sure that he's prepared for those situations."

Randy Bullock was signed to the Titans' practice squad Sept. 11 and promoted to the active roster three days later.

In a week's time, and with the stakes highest, he became a hero for a franchise that has endured a kicking rollercoaster the past three seasons. For now, he's the kicker entering Sunday's AFC South showdown against the Colts (noon, CBS).

Father's death

There's no pressure on the football field that's too great for Bullock.

It's because of what he went through as a teenager.

In 2004, when Bullock was 14, he went on a hunting trip in South

RANDY BULLOCK

Texas with Rhett and their father, Richard. The brothers were separated from their dad on the hunt, and planned to catch up with him midday for lunch.

They never got that lunch. Richard died suddenly from a heart attack.

It was two days before Christmas.

"What I went through with my dad changed my perspective and outlook on a lot of things in life," Bullock told The Tennessean. "But most importantly, it taught me that I can handle and overcome anything the game of football or life could ever throw at me. I developed the ability to attack adversity head on."

Richard would shag balls for Bullock when he was young. Bullock had taken an interest in kicking, and so did his dad. They bonded on the practice field.

"It was kind of my way out, my way of drowning everything out and kind of trying to avoid the situation," Bullock said of kicking after his father's death. "I was so consumed in kicking and working that I was kind of able to live a somewhat normal life, I guess."

Richard pushed a sense of accountability into his sons, Rhett said, and that has carried over into Bullock's demeanor on the field.

Bullock is described as quiet and sincere, but he has intensity and self-discipline too. When he attended Klein High School outside Houston, he'd work on his kicking accuracy by placing the ball on the sideline, out of bounds, and try to kick it through the uprights at sharp angles. He'd go from the goal line every 5 yards up the 15-yard line, making a handful of attempts at each spot on both sides of the field.

At Texas A&M, where he won the Lou Groza Award in 2011 as the nation's top kicker, Bullock juggled a demanding football schedule with the school's top-rated petroleum engineering curriculum. Bullock's roommate in college for two years, Rhett wouldn't see his brother joke

around when he got home in the evening. Bullock was diligent with his school work knowing he had 5 a.m. workouts the next morning.

"He was never acting silly or goofy as a high school kid," recalled Stan LaBay, who was Bullock's coach at Klein High School. "He was a serious kid all the time. He always had that little smile about him. He just had tremendous concentration. That's what I really liked about him. He was always focused; he was in the game; and he was consistent. You never had to worry about whether he was gonna be ready to play or not.

"I don't ever remember him not being prepared."

Titans' kicking carousel

The Titans have played nine placekickers since the start of 2019, including Bullock.

Sam Ficken was Tennessee's starting kicker to begin 2021, but he landed on injured reserve with a groin injury the day before the season opener. His replacement, Michael Badgley, missed a field goal and a PAT in the opener and was released the next day.

Next in line was the 31-year-old Bullock.

"Seeing that smile on his face after he makes the game-winning kick, just really happy for the guy because he's been through a lot," Titans special teams coach Craig Aukerman said.

There are no guarantees for Bullock, as is often the case for kickers in the NFL. Ficken can return from IR next week, and Aukerman said the team will go "day by day" in assessing the competition.

Bullock, a 2012 fifth-round pick out of Texas A&M, has kicked for five other teams in 10 NFL seasons: the Texans (2012-15), Jets (2015), Giants (2016), Steelers (2016) and Bengals (2017-20). He's made 83.1% of his field goals. He's set to

kick for the Titans again Sunday against the Colts.

"It was just an awesome way of starting my career here," Bullock said Sunday. "I'm really thankful for the opportunity, I'm glad that it ended the way it did, but more than anything we got a win."

Similar to Seattle last week, Rhett recalled how his brother was thrown into a tough situation in Pittsburgh a few years ago. Bullock kicked for the Steelers in Week 12 of the 2016 season, one day after signing with the team. He made all three of his field goals and his lone extra point to help Pittsburgh to a victory over the Giants.

Bullock doesn't just embrace those kinds of moments.

He loves them.

"It's part of the fun, part of the adrenaline rush," Bullock said. "If you're not looking forward to that moment, you probably shouldn't be in the game to begin with."

FOR KEVIN BYARD, THE TENNESSEE TITANS WERE A LAUNCH PAD TO HIS TRUEST CALLING — CHANGING LIVES

BY BEN ARTHUR THE TENNESSEAN OCTOBER 8, 2021

On the afternoon of Aug. 1, Tennessee Titans safety Kevin Byard stood in front of a small gathering of TV cameras and reporters.

Training camp had started, and it was his first day off after four straight days of practicing in the sweltering heat and humidity of Nashville's summer. It was time to relax. But he knew this day was coming. So he dashed over from Saint Thomas Sports Park, after off-day treatment and a morning workout.

Sporting a checkered blue button up with dark blue slacks, and flanked by his family — his wife, Clarke, and their two young children, Kevin IV and Eliana Rose — Byard spoke of unveiling a months-long project: the renovated Davidson County Department of Children's Safe Room, which is for reducing the trauma of children who've come into state custody through abuse and neglect. The Byards were holding a ribbon-cutting ceremony for the event. They renovated the South Nashville space through their nonprofit, The Byard Family Legacy Fund.

This was a special moment for the NFL veteran. He had family members who'd been in the foster case system.

He knew what a semblance of security could do for a child.

"God has just extended so much grace to me and my wife and my family. We only feel right to try and do the same," Byard said on that August afternoon. "The thing we wanted to do is try and make these kids feel comfortable."

KEVIN BYARD

Byard has made giving back his mission.

One of the Tennessee Titans' defensive leaders on the field, Byard's philanthropic endeavors have focused on the underprivileged — and he has gotten noticed for it. In July, he was awarded the key to the city of Murfreesboro. In August, he and his wife received a Certificate of Appreciation from Tennessee Gov. Bill Lee. The safe room they renovated was named after them.

He's a staple in the community of Nashville and Murfreesboro, where he attended Middle Tennessee State University.

"I think the biggest thing you can do is get to the youth, talk to the kids and be around the kids because they have so much," Byard told The Tennessean. "That's the future. You can't change a lot of things, but talking to the youth can change the world."

'He's like your best friend'

Jason Spray beamed talking about Byard.

During a break at the Byard's second football camp Murfreesboro, Spray pointed out the focus of the Titans safety. How he was sweating with the kids on that hot July afternoon, throwing the football during drills. How he hopped in a cart to make sure he hit every group of campers spread out on the field at Middle Tennessee Christian School. How he was wearing exactly what the kids were wearing — running shorts, a pair of tennis shoes and the camp T-shirt. How he bent low with smaller kids to give them eye-to-eye contact.

The morning before, it was Byard helping Spray unload heavy boxes filled with the camp supplies out of the back of a truck. Two years ago, during his first camp, it was the same deal. Him and Byard.

"He's not wearing a Louis (Vuitton) bag or trying to be anything," said Spray, Byard's trainer and former strength coach at MTSU. "He's just being Kevin today. To me, that's important. And I think that's important to him. I think it's important (to) him for those kids to see him that way: 'I'm just a guy and I just work hard. I was you. You could do the same thing.' To me, that was always the appeal. He's not some superhuman guy."

Tiffany Andrus brought her two young boys to Byard's camp. Byard is the favorite player of one of her sons. During 2019, when the NFL draft was in Nashville, she took that son to a meet and greet with Byard. They got there on time. The line was stopped before they reached the front. They didn't get to meet Byard. The son cried.

Through Twitter, Byard found out what happened. He sent Andrus a direct message.

"Send me the jersey," he wrote.

The jersey was returned to her in the mail within a week, signed by Byard.

"I was shocked," said Andrus. "I thought it was fake.

"He gets (mentioned on Twitter) all the time. He could have ignored that."

Alonzo Rhodes, a Physical Education teacher at John Early Middle School, was working with Metro Parks & Recreation in 2019 when Byard picked his community center to give back to for an NFL draft party. The kids, many of whom from single-parent came households, received Dick's Sporting Goods gift cards. For the watch party, they went to the Chickfil-A on Church Street, which provided food. There were Xbox consoles and PlayStations for each child. Other Titans players stopped

It was a "red carpet for the kids," Rhodes explained.

"He was doing this before people even started taking notice and bringing cameras out," said Rhodes, who attended Byard's backpack giveaway event in July. "His personality is genuine. He's like your best friend. You know that feeling you get when you know your best friend is looking out for you? He ain't gotta say nothing, he ain't gotta do nothing. But you know if you ever need him or anything like that, he would be there to support. That's the feeling I get when he's in the community. He's playing actively with the kids. He's engaging. He's speaking to the children. It's nothing doctored up.

"This is from the heart."

The Byard Family Legacy Fund

Byard has had nothing.

He lived in homes with no electricity. At 14, he had to be father figure to five younger siblings when his parents divorced and he moved from Philadelphia to Atlanta with his mother. Football was his source of security.

Byard knows generational-changing money, too. He's a millionaire in the NFL now, one of Titans' highest-paid players. He signed his five-year extension with Tennessee worth \$70.5 million in 2019, making him – at the time – the highest-paid safety in league history.

He has seen both sides of the spectrum.

It's why he gives back.

"I'm obviously successful now, but at the same time, I feel like I gravitate toward people that aren't always in the best place in life," said Byard. "I understand that me speaking to them can do a lot for (those in need). Just having this platform, it's a powerful thing and I don't think a lot of people really realize that or recognize it."

From his platform, Byard has worked with "The Casey Fund," a foundation founded by exteammate, Titans great Jurrell Casey, that supports at-risk youth and formerly incarcerated individuals. He has worked with

KEVIN BYARD

Rally on the Runway to support childhood cancer research. He has worked with Habitat for Humanity.

But in 2019, he was doing a meetand-greet event in Nashville. He was taking pictures with kids. A parent talked to him, saying how much he appreciated the work he was doing in the community.

How can I get you some money? he was asked.

"First of all, I never just had anybody tell me they wanted to give me money out of nowhere," said Byard. "That kind of was a lightbulb that was like, 'Man, we might need to have to make something official."

Soon after, Byard and his wife founded the Byard Family Legacy Fund. Its mission: Providing second chances for families and individuals who need it. The fund has four core events: an annual Thanksgiving dinner, Christmas dinner, a back-toschool event and the football camp.

Kevin and Clarke split up responsibilities, with Clarke taking a more pronounced role during the NFL season. If Kevin can't speak at an event, he'll record videos around his Titans schedule.

The Byards renovated the Davidson County Department of Children's Safe Room through their foundation's "Gift of Grace" grant, which is awarded four times a year to individuals and/or organizations in need.

"We really want to reach out into the heart of the communities that we live in," said Clarke. "Sometimes, you just need that little mustard seed to continue to grow into who you're supposed to be. We're hoping to really impact people's lives in that way, just to make those little small changes to where that gives them a message to keep going and keep believing in themselves."

'It's going to change these kids' lives'

It's Aug. 1, and the ribbon of the renovated safe room has been cut.

The big unveiling was done. Shatina Marshall settled down in her new office.

An employee of the Tennessee Department of Children's Services, Marshall is one of the supervisors of the space. She's the one who reached out to the Byards through their foundation. It started with Byard speaking at the graduation celebration for the foster kids moving on from high school earlier in the year. He couldn't be there physically, but he sent in a prerecorded video.

The relationship grew from there. The Byards wanted to impact the lives of children in a more intimate way. Marshall had the space for it. They collaborated in the monthslong endeavor.

With the help of sponsors, the Byards gave the safe room new floors, fresh paint and a new kitchen, furniture and appliances. A teen space and a children's area was added. Functionality for the children, not just aesthetics, were central to the renovation.

It was Marshall's idea to rename the space after the Byards. She appreciated how approachable they were. How hands-on they were throughout the process.

"It's going to change these kids' lives," said Marshall. "I can't wait for tomorrow when I can open these doors to the kids and they can see what it's going to be now."

TITANS SAFETY KEVIN BYARD NAMED AFC DEFENSIVE PLAYER OF THE MONTH FOR OCTOBER

BY JIM WYATT TENNESSEE TITANS NOVEMBER 4, 2021

NASHVILLE – Titans safety Kevin Byard has been named the AFC Defensive Player of the Month for October.

October was a heck of a month for Byard, who intercepted three passes while also scoring a touchdown on a fumble recovery. Byard also tallied 27 tackles, seven passes defensed and a forced fumble in five games in the month of October.

On the season, Byard is third on the team with 37 tackles, and he has four interceptions and 10 passed defensed.

Here's a game-by-game look at Byard's October:

- -At N.Y. Jets (10/3), started at safety and notched six tackles and a pass defensed. Broke up a pass intended for Tyler Kroft in the second quarter.
- -At Jacksonville (10/10), started at safety and compiled 11 tackles, an interception, another pass defensed and a fumble return for a touchdown. Became the ninth player in Titans/Oilers history with a fumble return for a touchdown and an interception in the same game. Gave the Titans an early 7-0 lead by recovering a Dan Arnold fumble that was forced by Elijah Molden and returning 30 yards for a touchdown early in the first quarter.

Broke up a pass intended for Marvin Jones Jr. in the end zone in the fourth quarter. Ended the game with an interception of Trevor Lawrence in the end zone. With his 20th career interception, he moved past Keith Bulluck (19) and Miller Farr (19) for sole possession of 15th place on the franchise's career interception list.

KEVIN BYARD

-Against Buffalo (10/18), started at safety and registered two tackles and an interception. Intercepted a Josh Allen pass that was deflected by Denico Autry and returned it to the Bills' 11-yard line in the second quarter. With an interception in back-to-back games, it marked the fourth time in his career he intercepted at least one pass in consecutive contests.

-Against Kansas City (10/24), started at safety and collected four tackles with a forced fumble. Forced a Patrick Mahomes fumble that was recovered by Matthias Farley at the Titans' 48-yard line late in the second quarter.

-At Indianapolis (10/31), started at safety and posted four tackles and three passes defensed, including an interception. Batted down a pass intended for Michael Pittman Jr. in the end zone in the first quarter. Broke up a pass intended for Mo Alie-Cox in the third quarter. Set up the Titans' game-winning field goal in overtime by intercepting a Carson Wentz pass intended for Pittman Jr. and returning it 14 yards to the Colts' 32-yard.

The Titans face the Rams on Sunday in Los Angeles.

DEPARTMENT OF CHILDREN'S SERVICES 'SAFE ROOM' DEDICATED TO TITANS SAFETY KEVIN BYARD AND HIS WIFE ON SUNDAY

BY JIM WYATT TENNESSEE TITANS AUGUST 1, 2021

NASHVILLE – Titans safety Kevin Byard and his wife Clarke unveiled the renovated facility housing the Davidson County Department of Children's Services' Safe Room on Sunday.

The Safe Room is a dedicated space designed to help reduce the trauma for children who come into custody for child abuse and/or child neglect. Through a full cosmetic renovation this is now a safe space for the youth seeking refuge and gives them some sense of comfort.

"God has extended so much grace to me and my wife and my family," Byard said. "We only feel right to try and do the same. I give 100 percent credit to my wife. ... She ended up visiting this facility, and she had a vision, and wanted to be able to help out the community as much as possible. With me personally, I've had family that's been in the foster system, so this is near and dear to me as well."

The Davidson County Foster System is the recipient of the Byard Family Legacy Fund's annual "Gift of Grace" Grant.

"The Byard Family Legacy Fund actually has a grant called the "Grace Grant" and we model that after God's grace," Clarke Byard said. "We leave it open for individuals or for organizations ... that are in need of a little grace, a little extra help to push forward with what they are trying to accomplish."

The mission of the Byard Family Legacy Fund is not only to provide a sanctuary for families, but believes everyone deserves a second chance.

KEVIN BYARD

Byard, a father of two who is the second oldest of seven children, grew up without a father in his home. Byard has said his family worked hard to make ends meet growing up.

Byard, who played in college at MTSU, and his wife Clarke were on hand with their two children at Sunday's ribbon cutting.

"I want to give my personal thanks to Clarke and Kevin Byard for what they have done for the children in our custody," DCS Commissioner Jennifer Nichols said. "Kids are taken in at all times, day and night, and during that transition period, it's probably some of the most dramatic hours for them.

"The Byards have provided this home-like environment for them to stay in during those hours, and I can't imagine anything that is more important than the legacy this family is creating."

On Sunday, the Byards were presented a Certificate of Appreciation signed by Tennessee Governor Bill Lee.

Also, the Safe Room was dedicated the Byards, and the plaque will be hung inside the "Byard Family Safety Room."

"We all have a story – I have been through some rough times in my life as well," Byard said. "My path to where I am now definitely wasn't straight. ... The thing we wanted to do (with the Safe Room) is to make sure these kids feel comfortable."

BYARD NAMED TITANS' WALTER PAYTON MAN OF THE YEAR

FORMER BLUE RAIDER RECOGNIZED FOR SOCIAL ACTIVISM, COMMUNITY WORK

BY MICHAEL GALLAGHER NASHVILLE POST OCTOBER 30, 2020

Middle Tennessee sports fans have long known what kind of player and person Tennessee Titans safety Kevin Byard is.

On Thursday, Titans head coach Mike Vrabel was as close to giddy as local reporters have probably ever seen him when the third-year coach announced Byard as the Titans 2020 Walter Payton Man of the Year.

"I wanted to tell everybody how happy I was to tell the team about Kevin Byard being the Walter Payton recipient for the Titans," he said. "That is a special honor. That's something that I know that our guys hold in high regard just to the service that they do and the care for others, so just excited to be able to tell the team that and then honor Kevin (Byard) in front of the team. So, I wanted to share that with you guys as well."

Byard is one of 32 finalists for the Walter Payton NFL Man of the Year award, which is given annually to recognize an NFL player for "commitment to philanthropy and community impact."

Byard was recognized by the NFL Players Association back in September as the first Community MVP of the season after he hosted a pair of events where he helped pack and distribute over 300 kits to distribute that included backpacks of school supplies and other various items for distance learning kids.

Additionally, the 27-year-old All Pro has been one of the Titans' biggest catalysts for speaking out on racism, social justice and police

KEVIN BYARD

brutality this year. Byard was also one of many Titans players out on the streets in March helping the city of Nashville with its tornado relief efforts.

"This honor is no shock to anyone around Middle Tennessee," said Rick Stockstill, Byard's former MTSU head coach. "Kevin is a great man, a great husband, and a great player who always works hard in the community helping others. There's not a better leader or teammate than Kevin Byard. We love him dearly and wish him nothing but success."

Byard helped deliver his son back in August at his home in Nashville and also recently bought his mother a house back in May, stating it was "a pipe dream that only few are able to accomplish."

As the Titans nomination, Byard will receive up to \$50,000 donated to a charity of his choice by the NFL Foundation and Nationwide. Should he win the NFL award, he will receive \$250,000 donated to a charity of his choice. The winner will be announced during the Super Bowl in February 2021.

No member of the Titans has ever won the award and quarterback Warren Moon is the only player in franchise history to ever win, doing so in 1989. Baltimore Ravens defensive end Calais Campbell won the award last year when he was with the Jacksonville Jaguars.

"I think that's the total package that we're striving for, that all of us are striving for, to have some balance in our families, in our personal life, in our professional life, and then also what we're able to do to impact other people around the community and I know that's something that Kevin has done a lot of," Vrabel added.

SUPER DAD: TITANS
SAFETY KEVIN BYARD
EXPLAINS HOW HE
DELIVERED HIS OWN SON
AT FAMILY'S HOME

BY JIM WYATT TENNESSEE TITANS SEPTEMBER 16, 2020

NASHVILLE – Kevin Byard has made some clutch plays during the course of his playing career.

In the season opener at Denver, in fact, his forced fumble led to an early Titans touchdown.

But the 27-year-old made the play of his life last month when he delivered his own son, Kevin Leon Byard IV.

Yes, it's true. And on Wednesday, Byard went into great detail about how it happened while on a video conference call with reporters.

"It's one of those deals where we just couldn't make it to the hospital," Byard started off. "Obviously we weren't planning on having the baby at the house."

Byard said his wife, Clarke, started having mild contractions on the evening of August 23. Around 10:30 p.m., Byard's wife woke up and things escalated quickly. Then, she started having more severe contractions while on the bathroom floor. The child was due on August 24th.

"I kind of got up, I wasn't really panicking, but I scrambling to get some clothes on, helping her try to get dressed," Byard recalled. "Her mom was downstairs, so I called her up."

Byard then got the car ready, as Clarke Byard started moving around. Byard called the doula and said, "meet us at the hospital." But with things changing, it became, "meet us at the house."

With the doula on the speakerphone, the Byards provided updates. With the doula being 30 minutes away from the Byard's home, she

KEVIN BYARD

provided instructions. The first: "Let's try and get her in the bathtub."

But by this time, Byard said his son's "head was already poking out." At this point, Byard said his wife was on her hands and knees.

"The (doula) said, "Tell her to start pushing, the baby is coming," Byard recalled. "His face was pointing upward, so I could see his face was real purple. I was nervous about that, so the doula told me to support his head."

About 10 or 15 minutes later, there was serious action.

"Once he got his head out, his shoulders and everything just kind of slipped out," Byard said. "And I kind of caught him in my arms. He waited about five seconds, he coughed about two or three times, and started crying."

Byard's wife remained on the floor, and an ambulance was called.

"We ended up getting the placenta out, cut the umbilical cord, and we headed to the hospital," Byard said. "All of this happened from 10:30 to 11:05. It was like a 30-minute period. Things kind of went fast."

Byard and his wife also have a oneyear-old daughter, Eliana.

A former MTSU star and team captain who has recorded 17 interceptions in his NFL career, Byard knows he has a moment he'll never forget.

"That was probably the most memorable thing me and my wife have ever been through in our relationship other than getting married," Byard said. "That's a story I am going to tell my son for the rest of our days."

BEING PICKED BY TITANS A "DREAM COME TRUE" FOR S KEVIN BYARD

BY JIM WYATT TITANS ONLINE APRIL 30, 2016

NASHVILLE, Tenn. — Kevin Byard already had the Titans hat.

And he could hardly wait to put in on. In the third round of Friday's NFL Draft, the Middle Tennessee State star got his chance as his NFL dream was realized in a big way.

"I kind of had it planned already," Byard said with a smile while speaking to reports on a conference call. "As soon as I hung up, I said, 'Give me my Titans hat. Titan up.'

"It's the greatest feeling in the world," Byard, who played 30 minutes down the road at MTSU, continued. "As soon as I heard the general manager's voice, it was just a whirlwind of madness from me. It is a dream come true. Just a few years ago I never thought I would be in this position. I just have to think the man upstairs."

Byard earned his draft position, Titans general manager Jon Robinson said.

Byard (5-11, 216) was an interception machine at MTSU, racking up 19 interceptions in four seasons. He displayed smarts on the field and off, something the Titans found out when they spent two hours with him on the MTSU campus recently.

It's why the team picked him 64th overall in the third round.

"Outstanding ball skills," Robinson said of Byard. "I think 19 interceptions speaks for itself, and he had 370-plus tackles as well. So he's a really productive football player, and he's a great guy. He is a captain, he is a (team-first guy). He embodies all the traits we are looking for. We think he can play free and strong, and he can play in the kicking game. He is really good

KEVIN BYARD

with the ball in his hands when he picks it off."

Over the phone, Robison could sense Byard's excitement.

"He is walking over now," Robinson said with a smile.

Byard racked up 66 tackles and four interceptions in 2015. With the Titans, he'll have a chance to compete for playing time, and potentially a starting spot, as a rookie.

Coach Mike Mularkey said the addition of Byard adds competition at the position, which he welcomes.

"This is what we want," Mularkey said. "Those guys that want to buy in and compete and do the things we are doing, those guys will be the players we're going to do our best to keep around here."

Byard watched the draft with his family. He was hoping the Titans would pick him. He said he watched Titans games every Sunday from the locker room while at MTSU. When he was selected, he said he got 100 text messages and "probably 30 missed calls."

"When they picked me, it was almost surreal," Byard said. "I am going to go in there and work as hard as anybody coming in. I am going to go in there and make an immediate impact on special teams, and I am going to go in there and try and fight for a starting job, that is my plan.

"I am glad the Titans picked me, and they made the best decision of the draft by picking me. I am excited and ready to go to work."

TITANS' TAYLOR LEWAN, KEITH CARTER FIND CONNECTION AFTER ROCKY START

BY JOHN GLENNON BROADWAY SPORTS MEDIA AUGUST 7, 2021

It was not love at first sight.

That might be the easiest way to describe the early stages of the relationship between Titans left tackle Taylor Lewan and his offensive line coach, Keith Carter.

Truth be told, it's pretty easy to see – in retrospect – why the two took to one another like beer and firecrackers.

On the one side was the brash Lewan, who – in 2018, when Carter came aboard as part of Mike Vrabel's staff – was feeling pretty good about himself.

Just 26 years old at the time, Lewan was coming off a second straight Pro Bowl appearance, and the Titans were coming off their first playoff victory in 15 years. Much of the reason the team had produced back-to-back winning records had been Lewan and the offensive line. The group had helped DeMarco Murray pile up nearly 2,000 rushing yards during that stretch, while allowing just 28 sacks in 2016, 35 in 2017.

So why fix what wasn't broke?

Lewan had thrived under his former offensive line coach, Hall of Famer – and former "Hog" – Russ Grimm, who brought a low-key, laid-back leadership style to his position.

"Just kind of a relaxed guy, chillin' all the time," Lewan said of Grimm. "Maybe has a beer at 9 in the morning kind of dude, relaxing."

It would have been difficult to find a more polar opposite for Grimm than Carter, a tightly wound, hyper-focused bundle of energy,

KEITH CARTER

whose playing career as a tight end had come to an end at UCLA in 2003 – the result of a motorcycle accident that left him with a fractured and dislocated right hip.

Just 35 years old at the time, Carter was – like Lewan – also feeling pretty good about himself, seemingly on the coaching fast track after being put in charge of an NFL offensive line for the first time in his career.

"I went in there full of piss and vinegar," Carter said of the Titans job, "and ready to rock and roll."

Predictably, this attitude did not go over well with Lewan, who hails from the John Mellencamp school of taking orders.

"I've never done a very good job with authority, and he's definitely an authoritative figure," Lewan said of Carter. "So that was a hard thing for me to handle and, you know, that's just being as candid as possible."

Added Carter: "I was the new guy, he was the veteran that's been here. I wanted to change things, he wanted to keep (things the same). It's the age-old story you've heard over and over."

So it's fair to say Lewan wasn't clamoring for private tutoring sessions from Carter in the early going, nor would Carter have been a welcome guest on the famed Bussin' With The Boys bus – if Lewan and Will Compton's podcast had even been in existence back then.

"There were some moments," Carter said. "We had some arguments and stuff, but it was never awful."

Somewhere along the way, of course, Lewan began to slowly, grudgingly appreciate his new position coach. Sure, the nononsense, highly efficient Carter might push his linemen hard. Sure, Carter might challenge Vrabel for sheer number of F-bombs dropped on the practice field. But as intense

as Carter was, he was also a very detailed technician. Even Lewan saw that.

"There was some resistance from me in the beginning of our relationship," Lewan said. "I went scratching and clawing the whole way."

But the fact is that Lewan did eventually buy in.

That was a huge win for the young offensive line coach because if his Pro Bowl left tackle wasn't on board, how was Carter supposed to make inroads with the Titans' other linemen? At the time, that group included the likes of Jack Conklin, Quinton Spain, Ben Jones and Dennis Kelly among others.

"It means everything," Carter said of Lewan's attitude change. "You needed the players that play at their best to believe in what you're doing. Because everybody else will follow."

More than three years into their relationship, the 30 year-old Lewan is now even more impressed by Carter's work as a coach.

On Carter's watch, Lewan went to another Pro Bowl in 2018, Nate Davis evolved into one of the league's better guards, Kelly transformed from journeyman into effective starter, and back-ups Ty Sambrailo and David Quessenberry gave the Titans a huge boost filling in for injured starters last year.

The team's offensive line has helped pave the way for Derrick Henry to run for 3,567 yards and 33 touchdowns over the last two seasons, while making huge strides in pass protection – surrendering only 25 sacks last year after a dismal 56 in 2019.

"I think his standard and what he's held us to has shown a lot in the success we've had," Lewan said of Carter. "I hate saying that out loud, but he was right, so I think I have a lot more appreciation for Keith and what he demands out of us. It's

KEITH CARTER

allowed us to go out there and play the way we do as an offensive line.

"There's always a lot of things we can do better. But there's a consistency of everyone wanting to get better every day. No one is coming out here and going through the motions. Keith won't let that happen."

And fittingly enough, Carter's admiration for his 6-7, 309-pound left tackle, the one with the razorsharp wit and the James Dean streak, has grown as well. When the Titans were without Lewan for most of last season, the team not only missed his talent – but his evercharged battery as well.

"It's 100 percent," Carter said of the energy difference with and without Lewan. "I've said it before. He's a big personality. He's the life of the party, so to speak.

"So from an energy and juice standpoint, that's really important. You need that. Because you get in these dog days of camp and stuff, it can kind of get mundane. You have those hump days, and so he's a big help getting over those."

How's that for a mutual admiration society?

We don't know whether things have progressed to the point that Lewan and Carter are sharing barbecue recipes or taking vacations together these days. But as Vrabel said Friday, it's not about coach and player being best friends. Rather, it's about being able to form a professional connection, one based on trust and a willingness to compromise.

That's the point Lewan and Carter have reached.

"A lot of these players have great ideas and have done things a certain way and have been successful at it," Vrabel said. "All we ask them to do is try to keep an open mind and be willing to change, and to improve and try to think about some new techniques. I think Taylor has done that, I think Keith has done that."

It always takes two.

NEW TITANS LONG SNAPPER MORGAN COX, A FOUR-TIME PRO BOWLER, EXCITED ABOUT RETURN TO TENNESSEE

BY JIM WYATT TENNESSEE TITANS MARCH 18, 2021

NASHVILLE – Morgan Cox is coming back to Tennessee, to join the Titans.

Cox, who played 11 seasons as the long snapper for the Baltimore Ravens, on Thursday agreed to terms on a one-year deal with the Titans.

A Collierville native who played at Evangelical Christian School and the University of Tennessee, Cox is regarded as one of the best long snappers in the NFL.

"It was a huge attraction for me," Cox said of returning to the state. "Getting to play high school ball in Memphis and college ball in Knoxville, it just seems fitting for me to come here. I am really excited. My phone has been blowing up ever since the news hit. I have been invested in the Titans for many years now – I remember when they came to town and they were playing in the Liberty Bowl back in the day and I came to games when I was in high school.

"I love this organization. This was an easy "yes" for me. As soon as I learned that they were interested, I was ecstatic just on that. And to get the news that we had finalized it was beyond. ... I am joining a great team already, and I am excited to see how I can help improve it."

Cox is a four-time Pro Bowler, and when the league added long snapper to this year's All-Pro ballot, Cox became the first honoree.

Cox, 34, joined the Ravens in 2010 as an undrafted rookie from Tennessee. He was released by the team earlier this offseason.

MORGAN COX

Cox has played in 165 games in his NFL career. Cox was a walk-on at the University of Tennessee before earning a scholarship prior to the 2008 season. He was the starting long snapper for Tennessee for the 2007, 2008, and 2009 seasons and he earned Academic All-SEC honors from 2006–2009.

With the Titans, he'll snap to Titans punter Brett Kern on punts, but the team's kicker for 2021 remains unclear.

Cox and Kern talked on FaceTime after Cox agreed to the deal, and they've already made plans to work on their chemistry together. Cox made the drive from Memphis to Nashville on Thursday to sign his new deal.

"I am excited to work with Brett," Cox said. "I've worked with him at the Pro Bowl, and I have already planned it out in my mind and stuff. So, I am excited to get together and get to work ... and I am excited about being in Tennessee and where we could go. I think the sky is the limit."

TENNESSEE TITANS' NFL FREE-AGENT SIGNINGS 2021: BUD DUPREE SHOULD HELP PASS RUSH

BY TURRON DAVENPORT ESPN.COM MARCH 15, 2021

NFL free agency is off and running, and we're keeping track of every major signing, trade and release of the 2021 offseason, with analysis from our NFL Nation reporters and grades from our experts. The new league year begins March 17 at 4 p.m. ET, which means free-agent signings can be made official after that. The first round of the 2021 NFL draft begins April 29 on ESPN.

The Titans have multiple roster needs that have to be addressed. Finding an impact pass-rusher tops the Titans' defensive needs list. Adding a game-changing defensive end/outside linebacker will likely take up most of their cap space that Tennessee has to work with.

The Titans could also use some help at the cornerback position, specifically at nickel. Wide receiver and tight end are the biggest needs for the Titans' offense. They'll need to find a kicker as well. Filling out the roster with limited cap space and 20 players that are set to become free agents won't be an easy task.

Here's a breakdown of every 2021 NFL free-agent signing by the Tennessee Titans, and how each will impact the upcoming season:

The Titans hope Bud Dupree can bolster their pass rush. Photo by Mark Alberti/Icon Sportswire

Bud Dupree, linebacker

The Titans have agreed to a deal with linebacker Bud Dupree, the former Steeler told ESPN's Jeremy Fowler on Monday. The deal will pay Dupree more than \$16 million per year.

What it means: The Titans get much-needed pass-rush help by signing Dupree who had eight sacks

BUD DUPREE

in 11 games last season. Dupree had 11.5 sacks in 2019. The 6-foot-4, 269-pound outside linebacker complement's Harold Landry who is more of a speed rusher coming from the opposite side. Dupree's 24 tackles for loss over the last two seasons show he's capable of making plays behind the line of scrimmage which should help set up more third-and-long situations to allow the pass rush to go after the quarterback. The Titans allowed opposing offenses to convert on of their third-down opportunities. That should change this season.

What's the risk: Dupree is coming off a torn ACL that occurred in Week 12 against the Baltimore Ravens. He told Fowler in early March he plans to be a full participant in an NFL training camp based on positive feedback from his doctors. The injury is a reason to be concerned, especially for a player that relies on his explosiveness to get a jump on the snap and rush the passer. The other thing to consider is whether or not Dupree will be successful without T.J. Watt on the opposite side. Dupree only posted 4.5 sacks in 2016 before Watt arrived.

Veteran Denico Autry has 30.5 sacks and 202 tackles in 96 games over seven seasons. Jeffrey Brown/Icon Sportswire

Denico Autry, defensive lineman

Autry agreed to a three-year deal with the Titans.

What it means: The Titans needed to add to their pass rush after struggling to sack the quarterback last season (19 sacks, ranked 30th). Titans GM Jon Robinson found a disruptive interior defender in Autry, who had 7.5 sacks last season with the Colts as a complement to DeForrest Buckner (9.5 sacks). Tennessee hopes to create a similarly disruptive tandem with Autry and third-year defensive lineman Jeffery Simmons. Autry created an additional five sacks last season and was double-teamed on 57.8% of his interior pass rushes.

Now that the Titans have the interior rush solidified, they can turn their attention to an impact defender who can rush the passer off the edge.

What's the risk: There really aren't any risks. At 30 years old, Autry had his second-best season last year with the Colts and that was next to Buckner. The Titans are banking on Autry's ability to be successful without Buckner as his running mate. It's not out of the question as Autry led the Colts with nine sacks in 2018. He finished with 3.5 sacks the year before Buckner arrived in Indianapolis. Autry will be 33 years old by the time his contract with the Titans expires.

Kendall Lamm, offensive tackle

What it means: Lamm gives the Titans a reserve tackle that can back up starters Taylor Lewan and Dennis Kelly. Tennessee will likely lose veteran tackle Ty Sambrailo to free agency so signing Lamm who is a year younger is a good move. Lamm comes to the Titans from the Browns who employ a similar zoneblocking scheme. Just for good measure, Lamm caught a one-yard pass for a touchdown for the Browns in their Week 13 win over the Titans last season. Under Mike Vrabel, the Titans have used numerous tackleeligible plays that have resulted in offensive linemen catching touchdowns. Lamm could follow in the lines of Kelly and reserve tackle David Quessenberry.

What's the risk: There really aren't any risks to this deal. At 28-years-old, Lamm is a veteran tackle that can fill in if called upon. His \$8.5 million salary over two years is a bargain for a reserve offensive lineman.

EDGE RUSHER BUD DUPREE ALL SMILES AFTER FIRST PRACTICE WITH TITANS

BY JIM WYATT TENNESSEE TITANS AUGUST 6, 2021

NASHVILLE – In the grand scheme of things, it was just one practice.

But for Titans edge rusher Bud Dupree, it was a start.

"Everybody said: Welcome back," Dupree said after his first practice with the Titans on Friday. "(My teammates are) excited, just like I am excited. I haven't played football since December, so it is exciting for me just to be able to do the things I am doing right now. It is fun. I love this game, and I am excited to be on the Titans."

Dupree, signed back in March, practiced for the first time – on the team's eighth practice of training camp – after being taken off the team's Physically Unable to Perform list earlier in the day.

Decked out in No.48, with red socks, red gloves, and a red sleeve on his right arm, Dupree went through individual drills, and he worked in other periods as well. Dupree said coaches and trainers are deciding on how much he does as he works his way back from the torn ACL he suffered last season while with the Steelers.

It was a different look for Dupree, who wore black and gold with the Steelers since being drafted in the first round of the 2015 NFL Draft.

"It' different, but it's fun," said Dupree, who started 66 games and he posted 39.5 sacks, 231 tackles, 54 tackles for loss, an interception return for a touchdown and 65 quarterback hits in six seasons in Pittsburgh. "Change of color doesn't mean anything. You just have to go out there and embrace your new atmosphere, embrace your new team and put everything else behind you."

BUD DUPREE

Dupree, 28, recorded eight sacks in 11 games in 2020 before suffering the season-ending knee injury and he also posted 31 tackles, 8 tackles for loss and 15 quarterback hits.

Dupree posted a career-high 11.5 sacks in 2019 with 17 quarterback hits and 16 tackles for loss. Dupree's 19.5 sacks over the past two seasons rank eighth and his six strip sacks rank fourth in the NFL since 2019.

During the offseason, Dupree rehabbed in both Arizona and Atlanta, and also in Nashville. The Titans placed him on PUP at the start of camp, and he's spent the past 10 days working inside and outside at Saint Thomas Sports Park with trainers, while attending meetings.

As Dupree edges closer to being 100 percent, he knows the biggest question centering him now is: Will he be ready for Week 1?

"God willing, I am," Dupree said with a smile. "I am working hard to be able to be in a position to play whenever they need me to play. If they want me to play Week 1, if they want me to play Week 2, if they want me to play Week 3, 4, or 5, it doesn't matter. But I know mentally and physically I am going to be ready.

"So I am just going to put everything on them to allow me to know when I'll be suiting up."

OAK HILL TO THE NFL: ROOKIE DARRYNTON EVANS IS A BIG TALENT FROM A SMALL TOWN

BY JOHN GLENNON THE ATHLETIC MAY 13, 2020

Editor's note: This is the third in a six-part series on the Tennessee Titans' 2020 NFL Draft picks. John Glennon's story on Isaiah Wilson and Joe Rexrode's story on Kristian Fulton were published earlier this week.

Situated between Daytona and Cocoa Beach on Florida's Atlantic Coast, Darrynton Evans' hometown of Oak Hill doesn't carry quite the marquee name of the Sunshine State's hot spots.

It's so under-the-radar, in fact, that the town is one of very few on Florida's east coast without its own exit on Interstate 95.

You really want to get to Oak Hill? Take the exit to one of its big neighbors — Edgewater or Titusville — and start working your way through the back roads. But don't blink. Oak Hill's population stood at 1,792 as of the last census, and if you're not careful, you'll blow through town before you know it.

"It's, umm, really small," Evans said. "We have one blinking light, one Dollar General store, one gas station and then a flea market."

Those who know football, however, are becoming increasingly familiar with the little town, which — just in case you were wondering — also marks the end of Florida's 156-mile "River of Lakes Heritage Corridor." Evans will be one of two NFL players from Oak Hill in 2020, joining safety D'Cota Dixon, who spent last season, his first in the league, on injured reserve with the Buccaneers.

Evans and Dixon attended New Smyrna High School, which has also recently produced Raheem

DARRYNTON EVANS

Mostert, who led the NFC champion 49ers in rushing last season, and linebacker Cole Holcomb, who piled up 105 tackles as a Washington Redskins rookie.

Mostert, who played for five teams in his first two seasons in the league, has found a home in San Francisco. He was among the first to reach out to Evans on social media during the draft, tweeting three simple words: "We built different!" It was a message that celebrated the New Smyrna talent pipeline, and — perhaps — served to acknowledge that Evans may turn out to be the best of the bunch.

"You guys in Tennessee got a great pick in Darrynton, and you're in for a real treat," said Mostert, who ran for 220 yards and four touchdowns in last season's NFC Championship Game victory.

"He's got that same underdog mentality as I do, always having that chip on his shoulder and wanting to go out and prove himself when people doubt him. He's really something special, and I can't wait to see him take off."

'We had our fingers crossed'

Justin Watts knows the way to Oak Hill.

As the recruiting coordinator at Appalachian State, Watts is tasked with discovering those hidden gems who have managed to elude the Power 5 conferences for one reason or another.

Watts first met Evans at New Smyrna High in 2015. He expected to find a back who was a little too small to excite the bigger programs. He was pleasantly surprised when he first spotted Evans in the weight room.

"At our level, you kind of expect to see a slighter-built athlete, but Darrynton was built a lot better and was a lot more powerful looking than I expected," Watts said. "Then you start watching a little film of him, and you see what speed he had and how explosive he was."

What Watts also saw were intangibles such as effort and determination, a possible byproduct of a little-brother syndrome. Evans and Eugene Mostert, Raheem's younger brother, competed for years with their big brothers despite an age difference of about half a decade.

"(Darrynton) was definitely one of those kids that wanted to play with the big boys," Mostert recalled. "He felt like he was too advanced to play with the smaller kids, and he wanted to get better by playing with us. I was the same way growing up. I wanted to prove myself against the big dogs. That's the mindset you had to have down there."

Watts was confident he'd found a talent in Evans. But he had to sweat out the next several months, hoping Evans wouldn't attract too much attention and earn an offer from a Power 5 school. The palms of the Appalachian State coaching staff grew especially sweaty when Evans turned in a strong performance at the University of North Carolina's camp. But the Tar Heels were looking for backs with more size than Evans, who weighed about only 170 pounds at the time.

"The way he competed at that (North Carolina) camp with the so-called bigger names and bigger stars, we thought he outshined all of them," Appalachian State head coach Shawn Clark said. "We thought he was the best one in camp that day. So we had our fingers crossed hoping North Carolina wouldn't offer. When they didn't, we went full speed ahead."

Conquering the Cube

Appalachian State's coaches were at first uncertain where to use Evans, who had experience as a running back and wide receiver. At the time, the Mountaineers were loaded in the backfield with Marcus Cox, the school's all-time leading rusher, and future NFL player Jalin Moore.

But Clark, who was then the team's offensive coordinator, knew he had

to find some way to get Evans involved. That much was clear when Evans was running conditioning sprints after practice — and finishing 5 to 10 yards ahead of nearly everyone else.

"I still remember on day one of fall camp when (Evans) was a freshman. I saw him take a little bubble screen and go about 80 yards for a touchdown," Clark said. "I mentioned to (former Appalachian State head coach) Scott Satterfield, 'I don't care where he plays, just get the ball to him, especially at running back. Because he can make an offensive line look very good."

It wasn't just Evans' skills as an athlete, however, that impressed the coaching staff in the early going. An honor roll student in high school, Evans threw himself into the mental side of the game as well. He didn't just play the game — he studied it.

"He wasn't the usual kind of freshman, coming in and trying to find his way through," Clark said. "He was picking the brains of coaches. I was coaching the offensive line, and we'd sit down and talk about protection schemes, the run game, where you want the ball to hit."

That sounds like the inquisitive nature of a youngster who made quick work of the Rubik's Cube in high school. True story: Inspired by a member of the swim team who solved it, Evans and five of his New Smyrna teammates bought their own cubes and set up a competition — with a tasty reward for the victor.

"We decided whoever could solve it the fastest gets a meal from every other person," Evans said. "So I ended up getting it done about two or 2 1/2 days later. I had free meals for a week, basically. It was nice."

'Lit up like a Christmas tree'

Most of Evans' contributions as a freshman came on special teams — he returned 25 kicks, one for a touchdown — and he redshirted the following season because of an injury. By 2018, Evans was

DARRYNTON EVANS

shredding Sun Belt defenses, averaging 6.6 yards per carry on the way to a conference-best 1,187 rushing yards.

It was just before the 2019 season, Evans' final year at Appalachian State, that he found himself floored by a family concern. His mother, Evelyn, was diagnosed in July with stage 1 endometrial cancer, a form of the disease that begins in the uterus. The same jovial and enthusiastic mom, who'd been in the stands for nearly every game of his career, would be forced to undergo surgery to remove the cancer.

"It hit me hard," Evans said. "But at the same time, my mom and the rest of the family were so positive about it. She just gave it to God and that helped me. Really, she wasn't too concerned about herself. She was more concerned about not being there for my games."

On Oct. 31, Evelyn, only months removed from successful surgery, was back cheering for her youngest son. The retired Florida Department of Corrections probation officer, along with her husband, Darry, made the 600-mile trek up from Oak Hill, supporting Darrynton on a snowy Halloween night in Boone, N.C.

"He just lit up like a Christmas tree," Clark said of Evans, "and it was a beautiful thing to watch."

By season's end, Evans had piled up 1,480 rushing yards and 18 touchdowns on the ground, adding five touchdown catches on just 21 receptions. One of the more impressive stats the 5-foot-10, 203-pound Evans compiled: Over the course of his final two seasons, he totaled 11 runs of 50 yards or more.

Where did Evans develop the kind of speed that enabled him to run a 4.4 40-yard dash at the NFL Scouting Combine? In little Oak Hill, of course, playing with the big boys.

"I was always playing with those older guys from Pop Warner

through high school, and I had to find some kind of advantage to help me keep pace and play with everyone," Evans said. "I had to find my niche and what I could do, where I could get on the field and produce. So speed has been there. I would say I just did it in college on a bigger stage."

'Those guys couldn't cover him'

So now Evans must prepare himself for the NFL, the biggest stage of all.

And, thanks to the Appalachian State staff, he got a head start last fall. Every year, the Mountaineer coaches study one NFL offense and incorporate some of its principles into their own playbook. It just so happened that App State chose the Titans prior to the 2019 season.

"I don't think there will be much teaching because he understands it," Clark said. "I think that should make it an easy transition for him."

While hulking Derrick Henry is still expected to get the bulk of the Titans' carries this season, the team's hope is that Evans can provide a change-up — a blazer who can fly past defenses that get accustomed to Henry's power. In addition, Evans is likely to have plenty of opportunities as a third-down receiver. Sure, he only caught 21 passes in the Mountaineers' ground-based attack last year, but Evans does show promise as a pass catcher.

"We could have him in the backfield, shift to empty and put him on a linebacker," Clark said. "It didn't matter whether it was Penn State, Tennessee, North Carolina, South Carolina or Coastal Carolina. It was the same result. Those guys couldn't cover him in space.

"He's just a guy that does a great job understanding what you're trying to get done on offense, whether it's the run or pass protections. He saved us many times on protections because he just knew where the hot guy was coming from. He took a hit off the quarterback. It was just very impressive to watch him do that."

DARRYNTON EVANS

We'll let Mostert, Evans' fellow New Smyrna alum, offer up a final juicy NFL scouting report.

"He brings a lot of unique ability in the passing game," Mostert said. "He's more like Alvin Kamara coming out of the backfield, able to catch and also take jet sweeps and do all that type of stuff. He's not just one-dimensional. He can definitely do multiple things."

High praise and high expectations? Correct on both counts.

But who knows? If Evans can live up to those kinds of standards, he might just earn Oak Hill an exit all its own one day.

DARRYNTON EVANS

TITANS RB DARRYNTON EVANS GETTING UP TO SPEED IN SECOND YEAR WITH TEAM

BY JIM WYATT TENNESSEE TITANS MAY 29, 2021

NASHVILLE – Darrynton Evans is used to doing things fast – he was once clocked at a 4.36 in the 40 while in college at Appalachian State.

While Evans maybe didn't know it – or appreciate it – at the time, he thinks slowing down during his rookie season with the Titans in 2020 was beneficial.

And he hopes it will help him moving forward.

"Getting hurt last year was probably one of the best things for me," Evans said on Thursday. "It gave me time to sit down and reflect on everything on the field, where now I see things a lot different."

Evans found this out the hard way. The talented running back played in just five games last season because of injuries. He carried the ball just 14 times for 54 yards, with two catches for 27 yards and a score. He also contributed on special teams.

A third round (93rd overall) pick in the 2019 NFL Draft, the 5-foot-10, 203-pound Evans posted 4,642 all-purpose yards at Appalachian State, with 34 career touchdowns. In 2019, Evans produced 2,064 all-purpose yards with 1,480 rushing, 198 as a receiver and 386 on kickoff returns.

"It is kind of hard to say you didn't get frustrated, definitely when you want to be out there on the field," Evans said. "You worked hard, but you aren't able to showcase anything. It is definitely tough. But at the same time, you have to be able to keep a level head, because if you don't it's not going to get any better."

The Titans want to see Evans take a big step in 2021, and it's starting this offseason.

Evans was very active in Thursday's OTA. In addition to working at running back, he also worked with the receivers in individual drills as the team explores his abilities.

Chances are the experiment was done to expand his skills as a threat out of the backfield, but as they say, the more you can do ...

"I don't know where he's going to line up right now, but I know that Darrynton has been a versatile player," Titans Coach Mike Vrabel said of Evans. "I know he dealt with some injuries in his first year. I would say that he's a player that we're excited about, and (he) has some versatility. He worked (at receiver Thursday), and those are ideas that we try to have. (We) try to get him some cross training work, and a lot of those players that can handle more than one particular role, then we'll continue to add those roles to them, and I'd say Darrynton would be one of those players."

Evans plans to use the OTAs, and this offseason, as a chance to prepare himself for bigger and better things in 2021 in a running backs room that features Derrick Henry. He's asking more questions, even though he has a much better understanding of the playbook.

This time last year, because of the pandemic, Evans was working out in Florida, not with his coaches and teammates in organized team activities.

The time on the practice field this offseason should help him, no matter how he's used by the team.

"Wherever coach Vrabel tells me to go, that's where I am going to go," Evans said. "If he wants me to play tight end and get some reps there, I'm going to go there. If he wants me to go o-line, I'll end up going there.

"Really, I am just excited to go wherever I can to help the team and try and contribute – that's my main thing, to try and contribute this year and help the team advance."

HOW CHASING HORSES, COUNTRY LIFE SHAPED TITANS' RASHAAN EVANS

BY CAMERON WOLFE ESPN.COM JUNE 21, 2018

NASHVILLE, Tenn. -- Aladdin is much faster than you, but maybe one day you'll catch him. That thought ran through Tennessee Titans linebacker Rashaan Evans' head day after day, week after week, year after year while growing up on his family's ranch in the deep country woods of Auburn, Alabama.

The Evans brothers essentially had a farm lifestyle, living on 5 acres of open land with unfenced woods covering much more ground. They raised chickens, ducks, rabbits, birds, dogs, cats, other foreign animals and even hosted coyotes that would sometimes kill the chickens. It was here that Evans fell in love with nature. He has a special affinity for horses that began when he and his brother, Alex, participated in equestrian events as youngsters.

But chasing a horse is unusual. Alex, a year-and-a-half younger than Rashaan, is the animal aficionado of the family. He brought the idea to Rashaan when the two were in fourth and fifth grade, respectively. Rashaan looked at him like he had two heads. Alex saw it as fun and exercise. He knew the family's handful of Arabian horses, known for endurance, ran up to 30-35 miles per hour.

"That sounded dangerous: to run behind a horse? A horse is a powerful animal. It could kill you. I thought he was crazy," Rashaan said. "But I tried it one day. Everything went good. We kept doing it. I enjoyed it. I actually got a little faster."

Alex, the only one of the two to catch a horse, added: "When you're having fun, you don't realize it but it's great conditioning and speed training. We ran with them for about

RASHAAN EVANS

45 minutes every day from grade school through high school. If you can imagine running full speed for that long, you get a good bit of workout in."

Eleven years later, Evans points to his horse-chasing and country upbringing as key reasons why he was the Titans' first-round selection and hand-picked future leader of the defense. He says his unique hobby and lifestyle made him faster and tougher. His experiences growing up made him ready for everything the NFL will throw at him.

"We're not going to ask you to chase any horses," Titans general manager Jon Robinson joked to the former Alabama linebacker one day after drafting him.

Robinson and Titans coach Mike Vrabel visited Alabama's pro day in March to scout Evans and several other Alabama prospects. In a group of alpha males, former five-star high school recruits and future NFL stars, Evans clearly stood out.

"You could see his leadership in the room, the command that he had in that room," Robinson said. "He kind of had an old-soul feel about him."

The old-soul reference made Evans laugh. It isn't new. He's heard it his whole life, whether in reference to his determined approach to football or jokes about him being a bald 21-year-old man. He's just glad Robinson loves him for who he is.

"I am an old soul, that describes me well. A lot of people say I'm ahead of the curve in my generation. That's how I was raised up in the country," Evans said. "My mom was constantly harping on making sure you do the right thing, make sure you're respectful, make sure you clean up the bed. She believed that translated in life. It paid off."

Vrabel believes Evans can become one of the Titans' leaders, even as a rookie. Robinson drafted Evans to be a core piece of a championship team. There is a long list of star Alabama linebackers who have set a standard of physicality and NFL success. Expectations are huge for this country kid who loved to chase horses, but he appears unfazed.

"I must accept that challenge. The head of the organization is looking at me to be the guy to tell everybody else what they have to do. It's a big responsibility because you have to be doing right, too," said Evans. "You have to earn your teammates' trust. You have to live a certain standard. It's not for everybody. But I embrace it."

It won't be the first time Evans is presented with a big challenge at the start of a new journey. Four years ago, Evans chose to attend college at Alabama, snubbing Auburn on signing day, which shocked his community and left his family's business threatened and created plenty of trouble for them.

Rashaan Evans

1

@616evans4

All I did was commit to a university to get my education and pursue my dreams but a whole city gone try and treat me like I'm satan #Really

Going to Auburn was an Evans expectation. His father, Alan, was a star running back at Auburn. His mom, Chenavis, received four degrees from Auburn, including her doctorate. His older sister was an Auburn cheerleader. His uncle is a vice president at Auburn. His cousins all went to Auburn.

"We just have an Auburn family. We went to Auburn High. We lived in Auburn our whole lives," said Alex, who chose to follow his brother and run track at Alabama. "To switch from Auburn to Alabama was a big shocker to the community and our family. We made the best of it. The cream always rises to the top."

Rashaan didn't take the easy way. He picked what was best for him --Alabama. He took the process slow, went through every possible outcome and accepted all the

RASHAAN EVANS

negative reaction in stride. He says how he handled that difficult situation is one of the proudest moments of his life.

"Everything ain't fruit and berries. You gotta work for everything you get," Evans said. "You're going to have to make some big-man decisions, life-changing decisions. That was one of my first ones. I felt like, 'I'm a man now.""

Now he's the newest, important man in Tennessee. So important that he'll be chasing quarterbacks and running backs, not horses, now.

TITANS TEAMMATES KEVIN BYARD, RASHAAN EVANS SEE REASONS FOR HOPE IN SEARCH FOR SOCIAL JUSTICE

BY JIM WYATT TENNESSEE TITANS JUNE 11, 2020

NASHVILLE – The death of George Floyd will always be painful to watch.

It's equally heartbreaking, and sickening.

Unfortunately, similar scenes have played out too many times over the years.

This time, the hope is it will lead to change, and those pushing for it include Titans safety Kevin Byard, linebacker Rashaan Evans, and quarterback Ryan Tannehill, who all spoke on the subjects of police brutality and social injustice during a Zoom conference call on Wednesday.

"I've watched police brutality and I've watched guys being killed on TV, if it's black or whatever, for a long time," Byard said. "I don't really like to watch it. I don't like to see that coming down on my timeline. I try to stay away from it as much as possible. But at the end of the day you can't help it when you put the TV on and see different things. At the end of the day, my heart goes out to everyone, my heart goes out to all the victims and the families. I just hope and pray that one day while I'm raising my daughter. and I have conversation with her about police brutality or just growing up being black in America, that conversation is a lot better than what it is right now."

Kevin Byard Reacts to Civil Unrest In United States

All three players say they have been encouraged by what has happened in the wake of Floyd's death in Minneapolis, which occurred when police officer Derrick Chauvin

RASHAAN EVANS

kneeled on Floyd's neck for more than eight minutes.

Floyd's death has led to more conversations across the world, and awareness, and a lot of that is happening through protests.

"It's globally that people are bringing awareness to something like this," Evans said. "You're talking about not just in the United States, you're talking about in Germany, Italy. ... Watching on my TV screen, I saw many people many cultures, many colors, literally come together for one cause. I thought that was the most beautiful thing I've ever seen in my life. I've never seen this many people take this matter and take it in their own to really be able to bring awareness about it.

"To have that many people take that to heart and be able to protest about that, I think it's a big step to just in the future, just in general with the world. I feel like people now are starting to be more and more gentle with each other. I feel like we definitely need to be more gentle with each other with the things that we say and how we treat each other."

Titans head coach Mike Vrabel said last week he's had a number of conversations with players in the wake of Floyd's death.

Tannehill said he's tried to educate himself over the years so he would have a better understanding of what his black teammates have experienced and he said "it's really shocking what guys have been through."

Rashaan Evans: I am Ready to Play, Ready to Go

"We're dealing with a big issue right now that has plagued our country for a long, long time," Tannehill said. "Some really good conversations are going on right now, and I think the progress our country is making is headed in the right direction slowly but there's still a long, long way to go. This is not a short-lived awareness thing -- it is something that is going to have to go on a long

time to get to where we need to be with justice and equality."

In time, Byard hopes the world will be a better place.

"I'm happy that the awareness and the stuff that is going on around the country right now today is happening," Byard said. "I honestly feel like we're in a monumental time in our history just with the level of consciousness, and everybody not necessarily waking up, but just understanding that like I said all lives matter and different things like that. I would just say that for anybody that's trying to understand what black people are going through or trying to figure out what they can do in this situation is just have empathy. Have empathy as human beings to understand that everybody goes through struggles, not just black people, everybody goes through struggles. Just understand to be more empathetic and be more humane.

"Everybody's lives should mean equally as everybody else's no matter what your skin color is, what you look like, no matter what. That's definitely how I feel about that. I support everybody peacefully protesting all racial injustice all around the world, police brutality, social injustice, systemic racism, everything. That's kind of how I feel about that."

FORMER ALABAMA LINEBACKER DONATES GEAR TO LOACHAPOKA HIGH SCHOOL

BY HAILEY SUTTON WSFA 12 NEWS AUGUST 16, 2020

LOACHAPOKA, Ala. (WSFA) - "When you go to sleep at night, if your dreams are not big enough to where you just want to jump out of your bed in the middle of the night, they're not big enough."

That was the message shared with the Loachapoka football team Friday morning as they gathered outside for a "special surprise. Thanks to Tennessee Titans linebacker Rashaan Evans, the program feels like they are a little bit closer to achieving those dreams.

"Today was a great day," said Loachapoka head coach Frederick Newton. "To see my kids smile the way they did, especially during this pandemic and what's going on, it just brings my heart up."

The Indians were gifted two different pairs of cleats to wear during games this season, along with gloves and other important equipment.

Evans and his foundation, the Razor Foundation, donated more than \$40,000 worth of equipment to the players, a gift that some of them have never received.

"Nobody has every given us nothing like this before, so it feels good to get something for the community," said senior linebacker and running back Brandon Bedgood. "Me and my teammates - some of us have never had stuff like this, so it feels good to get this stuff."

For them to come out and do that for us when they didn't have to, it was just great to see that," added Newton. "If you saw those kids over there looking at the shoes and everything, like I told someone earlier, it's like Christmas in August."

RASHAAN EVANS

Rashaan was unable to be at the high school because of coronavirus restrictions, but even 280 miles away, he was still overwhelmed at the impact his donation made.

"It means everything. That's the biggest thing about doing what I do and the things that I live by, is trying to inspire as many people as I come across, and change as many lives as I can," said Rashaan. "I can only being in that situation where some of these guys have nothing. They have no shirt on their own backs, so to be able to have the opportunity to give shoes and some of the other gear, it definitely was a good thing for me to do."

His father, Alan, who helps out with the Razor Foundation echoed those sentiments; and is proud that his son is finding ways to make an impact in local communities.

"Him having the opportunity to play in the NFL, and make the kind of money he makes, and then to be able to give back some of what he has earned, it makes me feel good as a father because he could be doing a lot of other things with his money," said Alan. "He could be buying a Ferrari, or he could be doing something else with it, but he decided he wanted to give a portion of the proceeds of his earnings back to the community."

"I think it was a beautiful thing from some of the pictures I've seen, which really made me feel good because at the end of the day, you play football, you get all these accolades and achievements, but the number one thing is what have you done at the end of the day for other people, and I feel like this opportunity is one that was given to me, especially to do it for some kids and a community who needed it," added Rashaan.

No matter how uncertain the 2020 football season is, the Evans family hopes their donation will inspire more players to have their dreams keep them up at night.

"It motivates me a lot because we play the same position, so I feel like if he can do it, I can do it, too if I put in the same work," said Bedgood.

"To see [The Evans family], hopefully when I go in and speak to [the team] about what this meant to us, and get their opinion on what this meant to them, this hopefully will open up dreaming to them also," said Newton. "So they can be the next Rashaan Evans."

The Razor Foundation also donated gear to the Loachapoka boys and girls basketball teams last November.

DOUBT TENNESSEE TITANS' CALEB FARLEY AT YOUR OWN RISK. HIS MOTIVATION COMES FROM LATE MOTHER

BY GEORGE ROBINSON THE TENNESSEAN APRIL 30, 2021

It doesn't take long to realize the kind of player the Tennessee Titans selected with the 22nd pick in the 2021 NFL Draft on Thursday.

Caleb Farley isn't interested in talking about the injuries he has suffered, including his two back surgeries and a knee injury before college. His recent positive COVID-19 test result is of no mind, and his decision to opt out of the 2020 college football season at Virginia Tech has already been discussed ad nauseam.

Farley is a Titan. And that's enough for him.

Would have been enough for his late mother, too.

"I was telling my mother I was going to be a first-round draft pick when I was like 7 years old," he said. "I hope she's smiling down on me from the sky."

Any physical obstacles Farley has faced through football pale in comparison to the loss of his mother, Robin, to breast cancer in 2018.

The memories of conversations he had with her as a child are still fresh, and his thoughts drifted to her when the Hickory, North Carolina, native heard his name called Thursday.

"She always believed in me," he said.

Robin was diagnosed with cancer in 2009 and endured two years of chemotherapy and radiation. For a while it looked like she had beaten the disease. But the cancer returned aggressively and invaded her bones.

CALEB FARLEY

"After some time it started to wear on her," Caleb's father, Robert Farley, told The Tennessean. "I think Caleb accepted what happened because he knew that his mother had faithfully lived the life she wanted to live. She didn't die in regret."

Robin died without seeing her son play college football.

She attended every game from the time he began playing little league at 7 through his high school career at Maiden High School in North Carolina, where he starred as a quarterback.

Caleb tore the ACL and MCL ligaments in one of his knees prior to arriving at Virginia Tech in 2017. He took a redshirt his first year on campus, and was moved to wide receiver. Months later, in January 2018, Robin died with her family, including Caleb, by her side.

"He never once thought about not playing football after his mother's death," Robert said. "He's always been committed to it. His mom encouraged that commitment. I mean it was difficult on all of us and it took some time to adjust but Caleb pours himself into football. He loves it that much."

Football is Caleb's love, but family has been the foundation. It's the reason why he decided to opt out last fall despite coming off a 2019 year in which he led the ACC in passes defended (16) and finished with four interceptions as a converted cornerback.

It was a risky move. He was the first high-profile college football player to make that decision, and some questioned whether it would hurt his rising draft stock.

"Yeah, it's just frustrating," Farley said about having to answer questions about his health. "It gets to the point where you want a team to draft you, that believes in you, and if you don't believe in me, then play against me."

"Caleb opted out because of his concern with COVID," Robert said. "It was as simple as that. It had nothing to do with his injuries. He wasn't hurt. You have to understand, we were still learning about the short- and long-term effects of this virus. He didn't want to risk his health or possibly the health of his family members."

Virginia defensive back Caleb Farley, right, intercepts a pass intended for Miami wide receiver Dee Wiggins during the first half of an NCAA college football game, Saturday, Oct. 5, 2019, in Miami Gardens, Fla. (AP Photo/Lynne Sladky)

Caleb maintained a strength and conditioning schedule last fall. Despite not seeing the field in 2020, his instincts and ability in man coverage were enough to convince NFL scouts. The Titans felt his 6-foot-2, 207-pound frame and athletic skillset at cornerback — a position of need — were too good to pass up.

"He's long and I think (man coverage) is something they did a lot of at Virginia Tech," Titans coach Mike Vrabel said. "Those guys were manned up outside without a whole lot of help. He's coming from a very aggressive scheme that puts a lot of pressure on those guys on the outside."

Farley was invited to attend the draft in Cleveland on Thursday, but a positive COVID-19 test result earlier in the week prevented him from attending.

Farley was tested again Thursday and that result came back negative, he said. But the questions about his health remain. And so will the memories of his late mother, and the motivation she gave him to overcome any obstacles en route to the NFL.

"When coach called me to tell me I was going to be a Tennessee Titans, the first thing out of my mouth was 'When can I get the playbook?'," Caleb said. "I'm extremely excited

CALEB FARLEY

to get back on the field and rep these colors."

AFTER LOSING HIS MOM TO CANCER, TITANS' CALEB FARLEY LEANED ON FAITH TO HELP REALIZE HIS NFL DREAM

BY TURRON DAVENPORT ESPN.COM MAY 14, 2021

NASHVILLE, Tenn. -- Robert Farley was sitting at a card table playing spades when his phone rang. His son Caleb was on the other end and burst into tears as he began to explain that he just tore the ACL in his knee.

Caleb was then a freshman wide receiver at Virginia Tech and thought his playing career was in jeopardy.

"OK, it's all right," Robert said, recalling that 2017 conversation. "No, baby, the advancement with medicine and everything they have going now, they'll have you back in no time. You still have your career ahead of you."

Robert was right. Caleb, who developed into a top cornerback prospect, was taken by the Tennessee Titans at No. 22 in the 2021 NFL draft.

The knee injury turned out to be a blessing in disguise. Not playing afforded Caleb opportunities to travel back to Maiden, North Carolina, to spend time with his mother, Robin. She was being treated for a second bout with cancer. She was first diagnosed with breast cancer when Caleb was in junior high, but it went into remission after two years of treatment.

But the cancer returned and this time it was too much -- Robin died when she was just 53 years old. But what Caleb learned from his mother's struggles with cancer ultimately strengthened his faith and prepared him to deal with his own health challenges that laid ahead before he could realize his NFL dream.

CALEB FARLEY

Titans rookie Caleb Farley joined the NFL draft broadcast from his father's home in North Carolina. AP Photo/Tony Dejak

According to Robert, his wife never asked why God allowed her, a faithful person, to get sick. Despite the bad days that came from chemotherapy treatments, Robin made sure it wasn't obvious how much she was struggling.

Robin's strength and steadfastness to her faith while enduring such a trying fight left an impression on Caleb, underscoring the importance of having a close relationship with God

"I can say that was the start of me maturing in my faith," Caleb said. "I've always been built up in the scriptures and known what you should and shouldn't do. It wasn't as intimate or as pure of a relationship as it could have been.

"When I saw my mother go through that and believe that she could be healed and then I saw it come back and kill her, it hurt my faith in the beginning. But I believe you have to serve the Lord when it's good and bad. I made the decision that I was going to trust God. I would be lost without him."

Working through the loss of his mother was a test, but Caleb knew his mother would want him to press onward toward his goal of being a professional football player --something he wanted to do since he was little.

Like many young kids, Caleb was told his NFL goals weren't realistic. But his mother was always the one telling him he could do whatever he put his mind to doing.

"My mother had a crazy belief in me and things that I could do," Caleb said

Robert added: "It was all about his little will. He was so determined at such a young age."

Caleb was a star quarterback at Maiden High School, passing for

1,776 yards and 21 touchdowns and rushing for 2,574 yards and 37 touchdowns as a senior. But after enrolling at Virginia Tech, he became a wide receiver. Then came the knee injury that ended his freshman season.

That will Robert noticed in Caleb at an early age was put to the test when he changed positions again, this time converting to cornerback before the 2018 season.

But Caleb quickly found success. He notched two interceptions and a sack against Florida State in his first start at corner. Then in 2019, Caleb established himself as one of the best cornerbacks in the country when he posted four interceptions, one of which he returned for a touchdown, along with 12 passes defended.

Then adversity struck again.

Caleb Farley had four interceptions and 12 passes defensed during 2019 -- his last college season. AP Photo/Lynne Sladky

Caleb suffered a herniated L5 disk and bulged S1 joint while doing a deadlift exercise. The injury caused him to miss the final two games of the 2019 season. He had a discectomy performed on the L5 in February 2020 and was advised to let the bulged S1 heal on its own.

Next came another curveball: The COVID-19 pandemic, which complicated things even more because of the uncertainty surrounding the college football season. Caleb understood how much another year of experience would bolster his draft stock.

Robert thought another season would solidify Caleb as the best corner in the 2021 draft class.

"I knew that if he came out of college playing another year, he was going to grow by leaps and bounds," Robert said. "I knew if he played another year, it would be without question that he was something special, something you don't see often."

But Caleb's mind was on his family. Having lost his mother already, he was not about to put his father at risk by exposing him to COVID. He wasn't comfortable with how procedures were being followed at Virginia Tech. In July, he made a decision to opt out of the 2020 season.

Here is former Virginia Tech CB Caleb Farley'a announcement that he is opting out of the college football season to train and turn pro, sent to ESPN: pic.twitter.com/5j4FmQvGKy

— Adam Schefter (@AdamSchefter) July 29, 2020

"My faith taught me to be smart and cautious," Caleb said. "I had to identify and target what was disturbing my peace. With everything going on with my living arrangements, I couldn't see me playing being the best decision. I had to be cautious and protect my father."

Robert wanted Caleb to play, but understood his reasoning. He didn't want Caleb to carry that weight on his shoulders, so he supported the decision.

Caleb was still widely projected to be top-10 draft pick, but adversity found its way back into the picture.

The bulged S1 was still causing Caleb discomfort when training for his pro day. He elected to have a microdiscectomy in March, which kept him from being able to perform at his pro day, where he could have showcased his speed and athleticism for NFL personnel executives and scouts.

Suddenly a player who was a likely top-10 pick was projected to go in the latter half of the first round. But Caleb remained positive and maintained his faith that everything would work out. This was what all of the other obstacles he faced prepared him for.

"For him to have endured that and went through that adversity, there

CALEB FARLEY

could not have been any bigger adversity that he could have faced," Robert said. "He faced that and moved past it. The rest of it is just small matters."

But there was one more twist in store for Caleb: The NFL invited him to Cleveland for the draft, but he was unable to attend when he tested positive for COVID.

pic.twitter.com/TCLWNde6lx

— Caleb (@IamCalebFarley) April 28, 2021

Instead of traveling to Cleveland to celebrate, the Farleys spent the day at Robert's home. Caleb tested negative the morning of the draft, but the family celebrated in separate rooms to be safe. Caleb was in his father's living room by himself while everyone else was in the garage.

Caleb says he views what happened to him over the past year as a chance to prove his faith and not take anything for granted.

"This whole situation has been eyeopening," Caleb said. "I've gotten closer to my family and to God. I am just thankful to wake up every day and breathe air and still have football and carry out my dreams."

He remains confident he will be ready to play when the Titans report for training camp and says he's felt great since the day he had the surgery in March. Caleb laughed as he reflected on how he woke up from surgery and walked out a day later to jump on a flight from Los Angeles to Virginia to attend the Hokies' pro day.

Caleb knows that in due time he will fulfill his dream of being an NFL player with his mother proudly looking down from above. He is dedicating this season to his mother.

Added Caleb, "If she were here, I would be talking trash to her about what I'm about to do to everybody and she'd be telling me, 'Yeah, baby, that's what you're going to do.""

FARLEY HONORS GRANDMOTHER WITH EXTRAVAGANT GIFT

BY DAVID BOCLAIR SI.COM JULY 10, 2021

Caleb Farley brought his grandmother to tears Saturday.

The Tennessee Titans' first-round pick in the 2021 NFL Draft made what he said was one of his "childhood dreams" come true when he presented her with a car. Farley surprised her with the SUV that was parked in front of her house with a bow on top and a sign in front that read "Love You Granny Coco." Another sign said "Faith" and included a cross.

"Keep checking off these childhood dreams," Farley wrote on Instagram, where he posted a photo and a video of the moment. "My (grandma) kept me covered in prayer since a baby! Love my family, she about made me cry."

Tears did fill his grandmother's eyes as she hugged Farley and offered praise to God. Farley was dressed in a Titans T-shirt and cap.

The 22nd overall selection in this year's draft, Farley signed a four-year, \$13.495 million contract in May. The deal, which is fully guaranteed, included a signing bonus of just less than \$7.2 million.

The cornerback out of Virginia Tech has not played football since 2019. He opted out of the 2020 college football season to prepare for the draft and underwent two back surgeries in less than a year, which created questions about whether he will be ready for the start of training camp and/or the regular season and caused him to drop down the draft board.

He did not participate in practices during last month's organized team activities (OTAs) and mandatory minicamp but has maintained his belief that he will be a contributor this season.

CALEB FARLEY

"For me, I leaned on my faith, which was extremely helpful to me," Farley said on draft day. "I trust in God. I trust in Jesus Christ. Lord willing, I knew I was going to be playing football this year."

ANTHONY FIRKSER OPENS UP ON BEING ONE OF THE FEW JEWISH PLAYERS IN THE NFL

BY EMILY BURACK JTA.COM NOVEMBER 11, 2021

(JTA) — Anthony Firkser didn't start playing football until his sophomore year of high school. That may not sound strange for the average person — but for someone who is now a professional NFL player, it's a much later start than most of his peers.

The reason? His Jewish mom, wary about the dangers of the game.

Though his parents Alex and Donna are now supportive of his career, his mom is still "always watching documentaries, and that makes it worse for her — on all the concussion stuff."

"But they're happy for me, and very supportive, and they try to make as many games as they can to be there for me," Firkser told the Jewish Telegraphic Agency.

Despite the familial fears, Firkser, 26, has forged a quietly steady career as an NFL tight end. He has started at times for the Tennessee Titans, the team he has played for since 2018.

He's also one of the league's very few Jewish players. He hasn't experienced any antisemitism in the NFL, but he said he is often the first Jewish person some of his teammates have ever met.

"It's cool to talk about... to share a little bit different background than a lot of guys are used to in the league" Firkser said. "Guys get to learn about [Judaism] who have never kind of experienced it."

Last year, in the wake of DeSean Jackson's antisemitic comments, Firkser and a few other Jewish football players spoke out publicly about being Jewish. Firkser was one of nine Jewish NFLers who

ANTHONY FIRKSER

participated in an online conversation about Jews and professional football. In the wake of the controversy, Firkser became an ambassador for Unity Through Sport, a non-profit dedicated "to using sports as a vehicle to take a stand against discrimination and hate in our society."

"Unity Through Sport is an initiative trying to bring everyone together. It's kinda like a locker room where no one sees any differences," Firkser says. "We're all working towards a common goal. That was something good to stand behind and be able to use my Jewish background as something that could be seen as different that people don't understand, but show them how similar it all is."

Firkser was raised in Manalapan, New Jersey, where he attended Hebrew school growing up and had a bar mitzvah.

"We had a bunch of bar mitzvahs and bat mitzvahs in the family, always a good time," he said. "We celebrate the main holidays — Hanukkah, Passover, we try to get together to spend time together."

Anthony Firkser scoring a touchdown

One of the Jewish highlights of growing up was playing in the Maccabiah Games in 2013 — the international competition for Jewish athletes — in basketball.

"I got to go to Israel for three weeks, do a bunch of sightseeing and spend time with other Jewish athletes. To get to learn more about them and their backgrounds and traditions, it was a cool experience all around to learn about the religion and the heritage and Israel as a whole," he said.

The Maccabiah Games was also the last organized basketball tournament he played in. At Manalapan High School, he was a multi-sport athlete — playing basketball, ice hockey, and, eventually, football. He decided to focus on football, though he never

thought he would ever play professionally.

"I always had hopes and dreams, but it felt like something that was such a long shot," Firkser said. "Every kid has those dreams of playing sports. I didn't set too high of goals, and took it one step at a time."

He was recruited to play for Harvard — not exactly an NFL feeder school. Firkser is one of five Harvard football players on an active NFL roster, and one of 12 total to play at an Ivy League school.

"In college, seeing guys ahead of me get those opportunities [to play in the NFL], it started to become a little more realistic in my eyes," he said. "My sophomore and junior year, I was playing a lot more, and started focusing on how I could make it to that next level."

Firkser was not drafted when he graduated, but he signed with the New York Jets as a free agent in May 2017, only to be released in September. Two months later, the Kansas City Chiefs signed him to their practice squad, offering a future's contract in January 2018, but then released him in April 2018. The Titans signed Firkser as a free agent in May 2018, and he made it onto their active roster in October of that year.

His rocky road to playing time was hard.

"The speed is definitely different," he said about college versus the pros. "The type of athletes that are there — the size and strength that you're going against is just a lot different."

He made his NFL debut in September 2018, and scored his first-ever career touchdown in December 2018 against the Jets. Last year was a standout season for Firkser — he appeared in all 16 regular season games for the Titans.

A career highlight came in the postseason, in a 2020 playoff game against the New England Patriots,

ANTHONY FIRKSER

###

when Firkser scored a touchdown on the Titans' opening drive.

Going back to New England for that playoff game was meaningful for him.

"I had a bunch of family there, a bunch of college buddies come in," Firkser remembers. "A cool experience to have them all there, and be able to share that with them and know that they've supported me along the way and got to experience that together."

"Being able to go against Tom Brady and that team and have some significant plays was definitely something I'll always remember," he added.

Firkser hasn't come across many other Jewish players in the NFL, but he did play with Greg Joseph, a Jewish kicker who was on the Titans in 2019. They bonded over being "able to share similar experiences."

"You get a little stronger connection, coming from that same background and having those same traditions," Firkser said of Joseph. "He did stuff with Maccabiah [Games] as well in soccer, so we got to share stories about that."

Looking ahead to Hanukkah, Firkser normally tries to celebrate with family. He's a big fan of latkes — which he pronounces in old-school fashion, like "lat-keys." (He also loves matzah ball soup, even though that staple is associated with a different holiday.)

But this year Hanukkah falls very early, making things more difficult with his schedule.

"I'll light some candles," Firkser says. "We'll do something, to keep that tradition [going]."

The Titans play the Patriots in Foxborough — a mere 45 minutes from Harvard's campus — on the first night of Hanukkah, Sunday Nov. 28. So he'll get to be at one home of sorts for the holiday after all.

TITANS TE ANTHONY FIRKSER EARNED A PARKING SPOT NEXT TO TITANS HC MIKE VRABEL'S TRUCK, BUT IS THAT REALLY A GOOD THING?

BY JIM WYATT TENNESSEE TITANS JULY 30, 2021

NASHVILLE – Titans tight end Anthony Firkser was awarded for his work during the offseason, named one of the team's top performers by head coach Mike Vrabel.

It came with a prime parking spot in the new parking garage at Saint Thomas Sports Park.

The good news is Firkser's parking spot is right next to Vrabel's white Nissan Titan truck.

The bad news is Firkser's parking spot is right next to Vrabel's white Nissan Titan truck.

Vrabel, of course, now knows Firkser's schedule especially well.

"I guess that's true," Firkser said after practice on Friday when reminded of the potential downside. "I have to try and get here before him, and leave after him, and that might be hard."

God forbid Firkser put a ding on the head coach's vehicle.

Rumor has it the passenger side wheels on Vrabel's truck were over the white line, and in Firkser's space, on Day 1 of training camp. Make no mistake: This tidbit didn't come from Firkser.

"That's a little nerve-wracking," Firkser said, smiling. "I have to stay away from his (truck)."

Firkser, for the record, said he was happy to be recognized alongside teammates Nick Westbrook-Ikhine, Teair Tart and Larrell Murchison for the annual offseason award.

ANTHONY FIRKSER

"(But) I don't think that I did anything extraordinary than any of the other guys who were working out this offseason," Firkser said. "Everyone was here, trying to help the team. But I was thankful for the award."

Coming off a year when he caught 39 passes for 387 yards and a touchdown in 2020, Firkser is in line to play a bigger role for the Titans this fall in his fifth NFL season.

In training camp, Firkser and fellow veteran Geoff Swaim are the leaders of the tight end group.

Safety Kevin Byard, for one, believes Firkser is in a prime spot.

"Firkser, he's a top-flight tight end in my opinion," Byard said on Friday. "I went against Delanie (Walker) my first couple of years, and then Jonnu (Smith) as well. I would definitely put Firkser right up there. Honestly, the dynamics of our offense right now, where you have Julio (Jones) and A.J. (Brown) and you have Derrick (Henry) – that is the main focal points.

"Working in the middle of the field, I think Firk is going to have a year. I am not making any predictions or anything he is going to do, but I am excited about what he is going to be able to do this year. I worked out a few times with him (this offseason), so I know the time he is putting in. I know he is super-excited to have the opportunity he is having this year with Jonnu departing."

Firkser said on Friday he's added roughly five pounds to his 6-foot-2 frame, which puts him right around 250 pounds. He feels stronger, and he believes the added bulk will help him.

Firkser, who played collegiately at Harvard, said he wants to be a bigger asset in the run game, so the extra size will help with his blocking. But he also wants to stay fast and keep his agility, which will help him as a receiving threat.

His plan in training camp, and this season, is simple.

"Just take advantage of the opportunities, and make sure every play you are doing your job and excelling at your job," he said. "You want to show you want to work hard and have effort and finish, which is what Vrabel stresses.

"I am just trying to see where I fit in this offense and see where I can add value."

TITANS TE ANTHONY FIRKSER TEACHES SKILLS, LIFE LESSONS AT FOOTBALL CAMP FOR KIDS

BY JIM WYATT TENNESSEE TITANS JUNE 14, 2021

NASHVILLE – Tight end Anthony Firkser worked to established himself in Nashville, with the Titans.

On Sunday, Firkser gave back to the community with his first football camp for kids.

Roughly 80 campers, ages 7-16, showed up at D1 in Franklin to learn from Firkser and a good number of his teammates.

"Just being with the Titans for three years now, going on my fourth, I've spent some time here," Firkser said. "And I thought it was a good opportunity to let the (campers) meet me and a bunch of my teammates. It's a chance to show them we're just like them, and give them some guys to look up to.

"My main goal is to explain to them that I was in the same position as they were, loving sports growing up, and doing whatever it takes to be on team. I wanted to tell them ways to push themselves through challenges, and be able to reach your dreams at the end of it. Just be able to give them a visual of a person they can relate to and see themselves there one day if they have that dream."

Firkser, a native of Manalapan, New Jersey, who played in college at Harvard, joined the Titans during the 2018 offseason after spending time previously with the Jets and Chiefs. Firkser caught 39 passes for 387 yards and a touchdown in 2020.

In addition to Firkser, quarterback Logan Woodside, fullback Khari Blasingame, receiver Josh Reynolds, tight end Tommy Hudson, tight end Miller Forristall, receiver Mason Kinsey, and

ANTHONY FIRKSER

cornerback Elijah Molden all took part as coaches.

All proceeds for the camp went to Caring Hearts, a 501(c)3 nonprofit organization that helps families in need in Nashville and Mexico.

"I think it went really well," Firkser said of the camp. "I was fortunate enough to have a bunch of teammates come out and volunteer with the kids, and it was a fun experience for all of them. To use football as an opportunity to bring everyone together, it's great. It's a way to give back to the fan base, which has been important in my growth."

TITANS CORNERBACK KRISTIAN FULTON FULFILLS NFL DREAM JUST 2 WEEKS AFTER GRANDFATHER DIES DUE TO COVID-19

BY ERIK BACHARACH THE TENNESSEAN APRIL 25, 2020

Kristian Fulton was surrounded by family at his New Orleans home Friday night when he finally heard his name called in the 2020 NFL Draft.

One of his biggest fans, though, was missing as the Titans selected the former LSU cornerback in the second round.

Louis Fulton Jr., Fulton's grandfather, died two weeks ago because of COVID-19. So while Fulton saw his NFL dreams come to fruition Friday, it wasn't easy.

"Definitely was (difficult)," Fulton said on a conference call with reporters after being drafted. "There's a lot going on right now, just dealing with everything that's going on.

"It's crazy. I had just talked to him a few days before and he was telling me how he was still watching some of my old games that was coming on TV, and he was always watching and was always excited just to see me succeed. It definitely was tough for me."

Fulton, a 6-foot, 197-pounder, gives the Titans secondary a much-needed jolt. Known for his penchant for disrupting passes, the sticky cornerback was a second-team All-SEC performer in 2019. He had a red flag on his resume — Fulton was suspended for the 2017 season after tampering with an NCAA drug test — but a thorough vetting process left the Titans with no doubt that he had matured from the experience and was a high-character prospect.

Titans general manager Jon Robinson said he felt fortunate that Fulton was still available when the

KRISTIAN FULTON

Titans were on the clock with the 61st overall pick.

When the Titans finally swiped him off the draft board, Fulton said he felt his grandfather's support.

"I know he was looking tonight and he's going to be with me along the way," Fulton said. "Me and my family, we're getting through, it's tough getting through it."

FOOTBALL FASHION AND FOOTWEAR HOW TITANS KRISTIAN FULTON BUILT A BRAND IN NASHVILLE

BY TURRON DAVENPORT ESPN JULY 16, 2021

NASHVILLE, Tenn. -- Although Tennessee Titans defensive back Kristian Fulton is entering his second season in the NFL, he is facing a different kind of rookie season this year. Kristian, 22, and his older brother Keith, 25, recently opened an urban wear boutique in Nashville called The Trenches.

"We came up with ideas and our goals, so when we had the opportunity we could make something happen. Once I knew I was going to the NFL and got the chance to make some money, that's really when it started to come about," Kristian said.

Kristian was drafted in the second round of the 2020 NFL draft (61st overall) and signed his four-year, \$5.3 million rookie contract soon after. He played sporadically as a rookie, but finished with an interception and a sack. His season was limited due to a knee injury and being placed in COVID-19 protocol. He figures to be a key part of the secondary this season at right corner and as the nickel corner.

Kristian was destined to play in the NFL from his days at Archbishop Rummel High School in Metairie, Louisiana, where he was named New Orleans Defensive Player of the Year as a junior. The Fulton brothers played on the same high school team and shared dreams of playing in the pros.

"I expected to play football when I was younger. We played on the same high school team and won two championships. I played running back in college at four schools, chasing the dream of getting to that next level," Keith said.

Keith started with a scholarship to Mississippi College. He transferred

KRISTIAN FULTON

to Southeastern Louisiana, then to Grossmont College before finishing his final two years at LSU.

While at LSU, as it became clear his NFL dreams wouldn't be realized, Keith made the decision to shift his focus to the management side of sports. He also developed a love for art, which would eventually grow into an idea for the layout of the boutique. Keith was intrigued by the prices he saw collectors paying for art. Being from New Orleans, a place where artists abound, made his interest even stronger.

Now that interest is on display, by way of the featured artists whose works rotate on a monthly basis inside the boutique. The decision to showcase artists offered the opportunity to become an investor while helping those who might otherwise not have a chance to sell their paintings.

"I see a lot of galleries here in Nashville, but not everyone is able to get into them. I thought it would be cool to showcase local artists and Black artists around the country. It was cool to give them a shot to sell their product," Keith said.

The Trenches features a unique blend of fashion, footwear and art.

"It all comes together. Clothes, music, art, it's layered," Keith added. "We tied it all together into one."

"There were a lot of [local brands] that we thought could do it big if they had the opportunity. Now, we want to give them a chance," says Kristian Fulton. Felice Brightman II

Their mother, Michelle Fulton, had similar business aspirations and is happy to see her sons make it a reality.

"I tell them how proud I am of them, because back when I was in college, my dream was to own my own business. A dream of mine has become a dream come true for them and it makes my heart full."

None of the clothing brands in The Trenches are mainstream names. Instead, the boutique features rising designers from New Orleans and other cities across the country.

"Everybody falls into the trend of high-end luxury brands. Growing up, we couldn't afford that, so we supported the local brands. There were a lot of them that we thought could do it big if they had the opportunity. Now, we want to give them a chance," Kristian noted.

There are typically four or five different brands featured in the store on a rolling basis. Kristian mentioned the "Fulton Kounty" clothing line as one of his favorites.

"That's a smooth design to come up with. Fulton Kounty, that's like a jail. That's how I'm going to lock everybody up," Kristian said, referring to his coverage skills on the football field.

The sneakers make up another part of the boutique's unique formula; the Fulton brothers didn't always have access to the latest and greatest sneaker releases. Keith recalled a time when he wanted to get the LeBron James Galaxy 9 sneakers, but couldn't get his hands on them.

"That's really the main thing. Giving other people the opportunity to have the chance to get some kicks they might not be able to get at the main stores," Kristian said.

According to Keith, it's really difficult to get a hold of new sneaker releases because of hoarders who buy up the supply. But the connections that he has developed and the doors that have opened because Kristian is an NFL player help the brothers get access to rare sneakers, like Nike's Kobe Mambas, various Jordans and more.

When it comes to the Fulton brothers' passion for shoes, the apple didn't fall too far from the tree.

"I am a shoe fanatic," Michelle said,
"I start with the shoes and then I'll
find the clothes to match. In their
late-high-school to early college

days, I began to notice their style take shape. It started with lots of different style tennis shoes. I'd tell them they reminded me of myself. I'd say to them, 'You are definitely my child,' because when they pack for a trip they have a separate suitcase for their shoes."

The Trenches isn't just a boutique for the Fulton brothers. It's a way to connect to the community.

As Kristian's business manager, Keith traveled to Nashville right after Kristian was selected in the draft, so he could network.

"I was thinking of different ways where he [Kristian] could introduce himself to the community in Nashville as a businessman, not just an athlete. I thought about the idea as a way that we can give back to the community," Keith said. "There's a lot of intimate but also family-oriented spots in New Orleans that we would go hang out at. There weren't too many places that had those spots that we are used to. We wanted to bring that here."

They've been able to bring the New Orleans vibe to Nashville through free seafood boils and other events that were hosted at the boutique, which is located on historic Buchanan Street in North Nashville.

The location is not a coincidence. They initially looked at storefronts downtown near the Broadway strip, only to find that they were too expensive. That's when Keith turned his attention to Buchanan Street.

"It's been a very popular area in the Black community in Nashville. We learned that quickly when we got here with the Black-owned businesses they have. We felt like it was the perfect location for us to keep it in the trenches, close to the community," Keith said.

The Fulton brothers' passions for fashion and art come through in the store's selection and layout. Felice Brightman II

The storefront sits directly on Buchanan Street next to a thriving

KRISTIAN FULTON

Black-owned kitchen and lounge, and across the street from a flourishing Black-owned pizza shop. Naming the boutique "The Trenches" goes perfectly with the culture they came from.

"We feel like everybody is either actually from the trenches or they want to be from the trenches. It's a popular thing in our generation coming up. That's how we gravitated to the name. It's relatable," Kristian said.

For Kristian, a big part of being relatable is actually being present in the store. He wants his customers to have access to him to talk about fashion, football, footwear or anything else that will help provide a unique shopping experience.

Opening The Trenches wasn't easy, especially during the coronavirus pandemic. Despite being a sports management major at LSU, Keith didn't have any business experience. He had to rely on his research and some help from mentors.

They opened the boutique on Saturday, March 20 of this year only to close the following Wednesday because they sold all of their products. Now the shelves are always stocked and the boutique is prospering.

"Our saying is, 'The real always prevail.' There was a lot that we went through and there's a lot that people go through, too," Keith explained. "I feel like everybody -- well, most people -- can feel our story, where we came from and what we are trying to do. For us to make it out, we want to inspire everybody."

DERRICK HENRY NAMED TITANS' NOMINEE FOR WALTER PAYTON MAN OF THE YEAR AWARD

BY JIM WYATT TENNESSEE TITANS DECEMBER 7, 2021

NASHVILLE – Derrick Henry has made a name for himself on the football field.

The Titans running back has been a giant off the field as well.

On Tuesday, Henry was announced as the team's nominee for the Walter Payton NFL Man of the Year Award presented by Nationwide.

Considered one of the league's most prestigious honors, the Walter Payton NFL Man of the Year Award recognizes an NFL player for outstanding community service activities off the field, as well as excellence on the field. Each of the league's 32 nominees were announced on Tuesday morning.

"The Walter Payton Man of the Year is a special honor and I'm truly humbled to be the Titans' nominee." Henry said. "Helping others in need is something I hold close to my heart, and I'm fortunate to be able to help level the playing field for today's youth through my foundation, the Two All Foundation. It is a blessing to be a blessing."

Henry, who is currently on Injured Reserve, has had a busy year giving back:

-In March 2021, Henry made a \$10,000 donation from his Two All Foundation to Jeremy Taylor, a Nashville firefighter who lost his family home and all their belongings in a fire. Taylor, a Titans season ticket holder, was surprised at his fire station with a \$15,000 donation -- \$10,000 from Henry's 'Two All' Foundation, along with a \$5,000 contribution from Campbell's Chunky Soup.

DERRICK HENRY

The good deed was prompted by Henry, who saw the news story and asked a member of the Titans organization how he could help. Taylor, his wife Lauren and their daughters, ages 13, 12, 11, and 8, lost everything in the fire.

"Losing a home is such a tragic occurrence," Henry said at the time. "Not only did I see the (story), but I saw that he was a Titans fan and also a first responder. Nashville has been through so much as a community – the tornado, the pandemic going on, and then the Christmas bombing. I just wanted to be able to help someone in need and someone who has been helping everyone else throughout this pandemic."

-In July 2021, for the fourth consecutive year, Henry hosted a back-to-school event in his hometown of Yulee, Florida. Through his Two All Foundation, Henry donated school supplies, backpacks, and bicycles to 200 kids.

-In September, Henry worked with the Boys & Girls Club of Middle Tennessee to host a back-to-school event through his Two All Foundation. Through Foundation sponsors and personal donations from Henry, they were able to meet B&GC's goal of providing 5,000 backpacks full of school supplies to children in need, including \$50 gift cards to Burlington for 25 children the club identified as the most inneed. Henry also hosted these 25 kids for an in-person, back-toschool shopping day with additional \$100 gift cards, reflecting on how he grew up in a boys & girls club and went on to achieve great things. Henry hosted similar events in 2018 and 2019, even one shopping event for Metro Nashville Public School teachers in 2019.

-Earlier this year, Henry donated \$20,000 to CORE Response to support their relief efforts in Haiti following the devastating earthquake in August.

Titans head coach Mike Vrabel praised Henry for his work off the field.

"I am proud of the work our players do in the community and appreciate the opportunity to highlight that work," Vrabel said. "Derrick has a passion for making a difference for those who are in need and the young people in our community. His leadership on and off the field is a great example of what it means to be a professional football player."

For the fourth year in a row, all 32 team winners will be highlighted as nominees and recognized for their important work during the weekend leading up to Super Bowl LVI. The 2021 Walter Payton NFL Man of the Year will be announced during NFL Honors, a primetime awards special to air the Thursday before Super Bowl LVI. on ABC.

All 32 nominees will receive up to a \$40,000 donation in their name to their charity of choice. The winner of the Walter Payton NFL Man of the Year award will receive a \$250,000 donation to the charity of his choice. All donations are courtesy of the NFL Foundation and Nationwide.

Henry, a second-round draft pick of the Titans in the 2016 NFL Draft, has been one of the league's most impactful players on the field.

In 2020, Henry was named the Associated Press NFL Offensive Player of the Year after rushing 378 times for 2,027 yards and 17 touchdowns. Henry became just the eighth player in NFL history to hit the 2,000-yard mark in 2020, and he was honored with his second consecutive Pro Bowl, named first-team Associated Press All-Pro, and won the FedEx Ground Player of the Year Award for the second consecutive year.

In 2019, Henry led the NFL with 1,540 yards and 16 rushing touchdowns en route to being named a Pro Bowler and second-team All-Pro.

Over the years, Henry has shown dedication and commitment to community efforts.

Other examples of Henry's generosity:

-In the spring of 2020, Henry learned of the Holland family, who were greatly impacted by the tornadoes in Nashville. matriarch, Ms. Renita, was working several jobs to support her family, the type of dedication that reminded Henry of his grandmother, the inspiration behind his Foundation. Together with Nike, Derrick paid the family's rent for an entire year, and teamed up with Ashley Furniture, who donated \$12,000 to the family to furnish their home. This allowed Ms. Renita to quit one of her three jobs and spend more time with her family. Henry also surprised the family with suite tickets to a game, game-worn and signed cleats, and outfitted the entire family in Nike.

-Around the same time, when schools began closing due to Covid, Henry made multiple donations to combat food insecurity and the overall devastating effects of the pandemic:

\$25,000 to No Kid Hungry to support children across America

\$25,000 to Second Harvest Food Bank of Middle Tennessee, who worked with Metro Nashville Public Schools to set up food distribution sites and an emergency food box program

-\$25,000 to United Way of Greater Nashville's Covid-19 Response Fund, which provides resources and grants to groups working in communities disproportionately impacted by the pandemic

\$6,200 to the Community Resource Center in Nashville, along with critical need supplies he purchased on his own, such as toilet paper and baby formula

- -In August 2020, Henry donated \$10,000 to Hurricane Laura relief in Haiti via the Red Cross.
- -In November 2020, Henry and Kroger Health announced their partnership to combine education

DERRICK HENRY

and advocacy in the public health space. As a Kroger Health ambassador, Henry shared his experience getting a flu shot and helped educate Americans about how they can access COVID-19 testing services.

-In December 2020. Henry organized a zoom with 50 kids from the Boys & Girls Clubs of Middle Tennessee, surprising them with \$5,000 in Target gift cards and Nike shoes for the holidays. Henry also donated \$100 gift cards to 120 kids from his hometown of Yulee, Florida since COVID-19 prohibited him from hosting his annual holiday hometown event where he and his family pass out toys to 500 kids every year since 2016.

-That same December, Henry joined three other NFL players to chat with students about a film titled "Black Boys" that focuses on the social and emotional effects of racism against Black men and boys. Through the partnership with Old Spice, Henry joined students from two Nashville schools in virtual class discussions about identity, opportunity, and equity in America.

-In December 2019, Henry teamed up with a group known as "Pay Away the Layaway" to pay off more than \$10,000 in layaways over Christmas for 20 families in the Nashville area.

-In 2018, Henry spoke to the local Tennessee chapter of 100 Black Men of America at the 2018 Nissan Resume Challenge and Summit, which focuses on mentorship and the preparation of young men to realize their highest potential – perfectly embodying the mission of the Foundation (Two All) Derrick would later create himself.

Henry founded the "Two All" Foundation to level the playing field for today's youth so that their future success is not limited by the circumstances of their upbringing, background, disability, or influence. The Foundation is dedicated to being a resource that impacts communities and equips young people to reach their full potential

by instilling strong core values in their lives and providing support TWO ALL adolescents in need.

In the spring of 2021, the Tennessee Sports Hall of Fame named Henry the 'Tennessean of the Year' – reflecting not just his on-field accomplishments but his contributions to society, strong character and high-profile leadership.

In September 2021, Henry wanted to foster stronger relationships with Titans fans and, in his words, "be a blessing." He posted a tweet asking Titans fans, artists of any level, to reply with pictures of their creations of him. He selected multiple pieces of art ranging from school-aged children to grown adults and purchased them directly from the fans.

Also in September, Henry's singlegame high school rushing record was broken by Kayleb Wagner, a high school football player from his native Florida. Wagner tallied 535 rushing yards to break Henry's own record of 502. Incredibly, Kayleb was born with amniotic band syndrome and plays without a left hand and part of his forearm. Henry purchased tickets for Wagner and his family to attend the team's Week 5 game in Jacksonville, and he met them on the field before the game to present Wagner with his own gameworn cleats and gloves.

In December 2019, Henry learned of a fan battling cancer attending the Titans game in Houston with his daughter. The fan was nearing the end of his fight but said the Titans brought him joy during a dark time. Henry secured a pair of sideline passes for the father and daughter so he could meet them before the game. He then went on to rush for 211 yards, three touchdowns, and secure the NFL's rushing title.

Fans are encouraged to participate in Nationwide's 7th annual Charity Challenge, a social media campaign designed to support and promote team nominees. Fans can vote on Twitter by using #WPMOYChallenge followed by

DERRICK HENRY

their favorite nominee's last name or Twitter handle. The player whose unique hashtag is used the most between Dec. 7 and Jan. 17 will receive a \$25,000 contribution to his charity of choice, while the second and third place finishers will receive \$10,000 and \$5,000 donations, all courtesy of Nationwide. Hashtag information and official rules can be found at nfl.com/manoftheyear.

TITANS RB DERRICK HENRY APPLAUDS PREP STAR KAYLEB WAGNER, WHO BROKE HIS SINGLE-GAME RUSHING RECORD

BY JIM WYATT TENNESSEE TITANS SEPTEMBER 23, 2021

NASHVILLE – Back in high school, Titans running back Derrick Henry once rushed for 502 yards in a single game, setting a record many probably thought would never be broken.

This past Friday night, however, Baker High School (Fla.) junior running back Kayleb Wagner broke Henry's single-game rushing record by totaling 535 yards and six touchdowns.

In the process, he earned props from Henry.

"I think it is incredible," Henry said on Thursday. "I thought it was really cool. I got to talk to him a little bit on Instagram and hopefully he breaks some more. That was really cool, definitely an inspiration to me and I am sure he is an inspiration to his team and everybody over there in that community. It was definitely cool to see and hopefully I can do something for him these upcoming weeks. I love to see it."

Making Wagner's record-breaking performance even more impressive is the fact he was born without a left hand.

On Thursday, Henry said he gave Wagner words of encouragement.

"I just told him to keep going, keep working hard, keep God first, break some more records," Henry said. "I have been trying to talk to him to see what I can do for him. It is a cool situation. He was outrunning guys, guys weren't touching him, it was really cool. Records are meant to be broken and I hope he breaks some more."

Henry, who played at Yulee High just outside of Jacksonville, broke

DERRICK HENRY

the 51-year-old national high school rushing record with 12,124 yards after compiling 4,261 rushing yards as a senior.

Henry a Heisman Trophy winner at Alabama who has led the NFL in rushing the past two seasons, said he wasn't shocked his single-game record was broken.

"Florida boys are different," Henry said with a smile, "so I knew somebody would come around and break it eventually."

DERRICK HENRY REWARDS TITANS' OFFENSIVE LINEMEN FOR 2,000-YARD SEASON WITH SPECIAL GIFT

BY TURRON DAVENPORT ESPN.COM MARCH 16, 2021

NASHVILLE, Tenn. -- Tennessee Titans running back Derrick Henry last season became the eighth player in NFL history to reach the 2,000-yard mark, finishing with 2,027 yards -- the fifth-highest total.

While Henry's feat has been recognized -- winning the 2021 Offensive Player of the Year award -- the fifth-year running back won't hesitate to give credit to his offensive line. That's why King Henry gave each offensive lineman a gold rope chain with a medallion that includes a crown at the top along with "2K" in diamonds.

The medallion also has each player's name engraved on the back with Henry's rushing total.

The jewelry is the latest in a line of gestures Henry has made to show his appreciation for the guys up front. Henry gifted each of his offensive linemen a Rolex of their choice after they helped him clinch the NFL's rushing title in 2019.

Then, Henry made sure they were taken care of at Christmas when he had arcade-style Pac-Man games sent to each lineman. In Henry's mind, it's only right to take care of his linemen because they take care of him.

"Like we always say, block longer than the guy with the ball, and those guys did a great job. I just had to go out there and do my job and those guys are physical," Henry said of the offensive linemen after rushing for 250 yards in the regular-season finale against the Houston Texans.

"Those guys are tight. They stick together. They help one another. They communicate. They work hard. They want to be great each and

DERRICK HENRY

every day. I wouldn't want nobody else blocking for me but the guys up front. I couldn't do it without them."

DERRICK HENRY BECOMES TITANS SECOND 2,000-YARD RUSHER

THE TITANS RUNNING BACK BECOMES THE EIGHTH PLAYER IN NFL HISTORY TO REACH THE MILESTONE.

BY MICHAEL HOGAN SPORTS ILLUSTRATED JANUARY 3, 2021

A few weeks ago, a 2,000-yard season was just a possibility for Derrick Henry. In fact, he was a little behind pace.

But for the Tennessee Titans running back, nothing should come as a surprise. Certainly not another massive performance against a team he has dominated in recent seasons, the Houston Texans.

To become the eighth player in league history to reach 2,000 rushing yards in a single season Sunday, Henry needed 223 yards. And he got every last one of them and then some.

Henry entered one of the most exclusive clubs in football and all of sports, the 2,000-yard club, with a six-yard run on his 28th carry of the contest. It came with 7:46 to play.

Henry finished with 250 yards on 34 carries (both career-highs) as the Titans outlasted the Texans 41-38 to finish first in the AFC South for the first time since 2008. His final total of 2,027 yards is the fifth-highest single-season total in NFL history.

"I am very thankful for those guys [on the offensive line]," Henry said. "I told those guys in the locker room, every single one of them, how thankful I was for them. I wouldn't want anybody else blocking for me. I couldn't do it without them."

Henry makes the Titans the first NFL franchise to have two 2,000-yard rushers. Chris Johnson earned his 'CJ2K' nickname when he rushed for 2,006 yards in 2009.

DERRICK HENRY

Johnson gave his reaction on Twitter, saying "2 2k's!!!!

The 2015 Heisman Trophy winner at Alabama becomes the first running back to reach the milestone since Adrian Peterson did it with the Minnesota Vikings in 2012.

"I keep saying it's a really cool moment, a really cool thing," right tackle Dennis Kelly said. "That's something when you're older, when you're done playing, you're able to talk to your kids, that's something you can look back and be like, 'I did that.' Instantly, there's this bond that we all accomplished this together.

"It's going to be pretty impossible to forget."

From the start of Sunday's contest, the two-time rushing champion had the looks of a man on a mission. Henry had more than 100 yards rushing by halftime, including a 52-yard touchdown run in the second quarter. He added a six-yard touchdown in the third quarter. He surpassed 200 rushing yards for the game on the Titans' second offensive series of the third quarter. At the start of the fourth quarter, he was 18 yards away from 2,000.

Henry said that he knew somebody had been keeping track of his progress toward 2,000 yards throughout the game. Quarterback Ryan Tannehill, who had the greatest statistical season of any Titans quarterback, said he didn't have much of a clue about how close Henry was getting. He is happy to have been a part of it, though.

"I enjoy, like I said, every opportunity I get to go out and play on Sundays or Saturdays," Tannehill said of the day. "You know, it's something that when you go through what I went through over the past couple years, you appreciate it a little bit more. So, to be able to get into the playoffs for a second time, win the division, it's definitely a moment I'll look back on and really appreciate."

In the process of gaining the final yards to reach 2,000, Henry had one mistake that clearly did just enough to bother him to the point where he was not all smiles after a massive performance in a memorable victory.

He lost his second fumble of the season late in the third quarter -- a rare mishap from a player who almost never coughs up the football. The Texans scored a touchdown plays to close the Titans' lead to three, 31-28.

"You know, after rushing 2,000 yards, but I'm serious, right now I'm just pissed off at myself for the mishaps that I had," he said.

While Henry wouldn't acknowledge much about his season, it has been historic.

He is the 10th player since 1953 to be the league's rushing champion in consecutive seasons, and the other nine are members of the Pro Football Hall of Fame. Four of the previous 2,000-yard rushers also have a spot in Canton, Ohio.

In leading the league this season, Henry had seven 100-yard performances and three others with more than 200 yards. He is the first player to have three 200-yard rushing performances in a season since 2016 and fifth overall since the 1970 AFL-NFL merger. Only a handful of running backs have had one 200-yard rushing game since 2018.

Henry now has five career 200-yard rushing performances, and three of them have come in his last three games against Houston. He is the first player in league history to have that many against a single opponent.

A player who notoriously takes zero credit for his accolades and commends his teammates for just about everything he accomplishes, Henry might as well start writing his Hall of Fame speech.

He will have a lot of people to thank.

DERRICK HENRY

"I'm just thankful for my teammates," he said. "Thankful for all of them, you know, week in and week out, you know, them doing their job. Just the unselfishness that they have for my success, I'm very thankful."

But for now, reflection is something that will have to wait until this season is actually over.

"Regardless of if I got it, I did it or I didn't," he said. "I wasn't pressing for it. I just wanted to be able to win the game as a team and make it to the playoffs in the division."

TITANS RB DERRICK HENRY DONATES \$10,000 TO NASHVILLE FIREFIGHTER WHO LOST HOME IN FIRE

BY JIM WYATT TENNESSEE TITANS MARCH 1, 2021

NASHVILLE – His 2020 season over, Derrick Henry was in already offseason workout mode a few weeks back, preparing for what's ahead.

But the Titans running back stopped in his tracks when he saw a heartbreaking story on his Twitter feed, and he wanted to do something to help.

The beneficiary: Nashville firefighter Jeremy Taylor, a Titans season ticket member and father of four daughters who lost his new home to a large fire recently.

Taylor was surprised at his fire station last week with \$15,000 donation -- \$10,000 from Henry's 'Two All' Foundation, along with a \$5,000 contribution from Campbell's Chunky Soup.

The good deed was prompted by Henry, who took a screenshot of the Twitter post on the story and asked a member of the Titans organization how he could help.

"I saw the tweet and I was just touched by it, losing a home is such a tragic occurrence," Henry said. "Not only did I see the tweet but I saw that he was a Titans fan and also a first responder. Nashville has been through so much as a community – the tornado, the pandemic going on, and then the Christmas bombing. I just wanted to be able to help someone in need and someone who has been helping everyone else throughout this pandemic."

Taylor and his family were not in their new home at the time of the early morning explosion and fire on January 30, but they'd moved all their belonging into the White Bluff residence and were preparing to

DERRICK HENRY

move in after finishing a checklist at the home they'd recently sold.

Taylor, his wife Lauren and their daughters, ages 13, 12, 11, and 8, lost everything in the fire.

"I thank God we weren't home, and nobody got hurt," Taylor said.

Taylor said it's been an emotional time. He's been buoyed by the support of friends, and fellow firefighters.

Then came the act of kindness from Henry, and Campbell's.

When Taylor got to work last Wednesday, he got a big surprise. After watching a video message from Henry, who explained why he wanted to help, Taylor also received a signed No.22 jersey from the NFL's Offensive Player of the Year in 2020. Titans cheerleaders and others from the organization were on hand for the check presentation.

"I am blessed, very blessed," Taylor said. "(This) has definitely been a blessing to my family. I am very overwhelmed. I don't know what to say."

Henry said he was more than willing to help.

"I was just touched by what I had seen about Jeremy and his family on Twitter, and just wanted to do anything I could to help them," Henry said. "I'm very thankful to be able to have Campbell's come in as well to try to help Jeremy and his family. Just touched by his family and wanted to help Jeremy in his own time of need."

TITANS' DERRICK HENRY HONORS VICTIMS OF RACIAL INJUSTICE BY WEARING THEIR NAMES ON HIS SUIT

BY ERIK BACHARACH THE TENNESSEAN SEPTEMBER 14, 2020

Derrick Henry continues to raise the bar with his travel attire, but his outfit this time was much more than a fashion statement.

Henry on Sunday honored victims of racial injustice by wearing their names on his suit. As the Titans arrived in Denver ahead of Titans-Broncos on "Monday Night Football" (9:20 p.m., ESPN), Henry exited the team plane wearing the suit. The Titans posted photos of it on their official Twitter handle with the caption: "It takes all of us."

Henry led the league in rushing last season with 1,540 yards and was a first-time Pro Bowler. In July, the team re-signed him to a four-year, \$50 million deal.

The Titans were one of a handful of NFL teams to cancel practice on Aug. 27 in the wake of the police shooting of Jacob Blake in Kenosha, Wisconsin, which occurred a few days earlier.

Titans' Derrick Henry wears a suit honoring victims of racial injustice by wearing their names on his suit as he arrives for the team's first game against the Denver Broncos.

It remains to be seen whether Titans players will peacefully protest during Monday night's national anthem, as several NFL players around the league did Sunday. Titans coach Mike Vrabel said that any protests would come as a decision by his players. Defensive lineman and team captain DaQuan Jones said Friday that the team was still discussing what they might do ahead of Monday night's kickoff.

"I think our players will do what they feel comfortable doing, and we will support that," Vrabel said on

DERRICK HENRY

Friday. "We always have those conversations. It's about respect and it's about listening.

BYARD SAYS HOOKER HAS FOLLOWED PROPER PATH TO LEADERSHIP

BY MICHAEL HOGAN SI.COM JUNE 3, 2021

Amani Hooker figures to make a bigger impact in more than one way this season.

First, the Tennessee Titans safety figures to be a full-time starter for the first time in his career after the team released veteran Kenny Vaccaro as part of a secondary overhaul in March.

He also hopes to be more of a leader for the defensive unit.

And nobody knows how to properly establish leadership than the man he will be playing beside in the defensive backfield this season, Kevin Byard, who has been a team captain in each of the past two seasons.

In order to become a good leader, Byard said, one must first be a good follower. And Hooker has done that well over his first two NFL seasons.

"I think Amani has been a great follower since he's been here," Byard said. "Watching me and (Vaccaro), or just watching any of the veteran guys and learning from them, learning how to be a pro."

A third-round pick out of Middle Tennessee State in 2016, that's exactly how Byard became one of the Titans' most prominent voices in the locker room, for both on and off-field matters.

The Pro Bowler and All-Pro observed and learned from the likes of defensive back Jason McCourty and linebacker Brian Orapko.

Not only would Byard listen to what veterans had to say on a daily basis, but he paid close attention to the smallest of details. In the NFL, of course, doing the "little things" matters most.

AMANI HOOKER

"One thing that I did when I first got into the league was I looked at the parking lot," Byard said. "When I got there in the morning, I was looking at cars ... what car is here early in the morning? Okay, this guy here. I was asking Jason, 'Hey, what time are you getting here in the morning? Why are you coming here so early?" They were getting rehab or doing the little things."

A fourth-round pick out of Iowa in 2019, Hooker's ascension to a more significant role on the defense started last season. His snaps with the defense increased, and when Vaccaro missed three games due to a lingering concussion, Hooker was called upon to start.

He finished tied for the team lead in interceptions with four and second in passes defended eight while also making 51 total tackles. All of those marks are career-highs.

Entering the 2021 season, Hooker is in a position to evolve as a leader for many reasons. Many younger players will fill the secondary after numerous moves in free agency and the NFL Draft.

But most importantly, he's taken after many veterans over his first two seasons, including Byard.

"He's into that role where he's out there playing, he's out there being more vocal, making calls and checks. That's the start of it," Byard said. "Going out there being sure of yourself, knowing what you need to do. When you assure yourself and know what you need to do, you can coach another guy up. I think he's been doing pretty great at that.

"I think we're going to be pretty good running mates this year."

MUCH OF THE NFL THOUGHT TOMMY HUDSON WAS HEADING FOR THE NAVY SEALS

BY PAUL KUHARSKY PAULKUHARSKY.COM AUGUST 4, 2021

NASHVILLE, Tenn. – As NFL scouts converged on Tempe, Ariz. or rolled Arizona State tape to watch Brandon Aiyuk or even Eno Benjamin in 2019, some took note of a player in the background who was doing some gritty work, blocking aggressively.

But there was a widespread undertone that Tommy Hudson wasn't interested in the NFL because his plan was to be a Navy SEAL.

"Yeah, there was a little bit of a miscommunication I think on some of the player personnel people at ASU about what my ambitions were after (college) football," Hudson said. "My dream has always been to play football for as long as God's going to give me the ability to play it, and I guess that just was miscommunicated."

He was not on the list of 65 tight ends Dane Brugler had in "The Beast," his thorough pre-draft scouting preview for The Athletic.

Sixteen tight ends were selected in the 2020 draft and Hudson was not one of them. But a football opportunity did present itself, as the Titans scooped him up as an undrafted free agent.

Other big developments have unfolded too, as he's become a husband and father to a baby daughter.

What if the Titans hadn't called and another free agent opportunity had not arrived?

"I don't like to live in the what if, and I don't really know how it would have worked out," he said. "Covid happened, a lot of things

TOMMY HUDSON

changed pretty rapidly and I just kind of adjusted on the fly.

"Navy SEAL was the dream, yes sir. We had some really amazing people come and talk to us at ASU and I just always saw that as the next step of team, being part of a unit. Those guys as the epitome of being professionals, the way they work every day, the way they prepare for a mission is similar to how we practice but on a completely different level. Personally, I felt like that was the next step to being able to push myself to being part of that team and finding that higher calling."

He spent the 2020 season on the practice squad, with a six-week interruption to serve a suspension for a violation of the NFL's policy against performance enhancers.

Now, after the Titans lost Jonnu Smith to a giant free-agent contract with New England and didn't make an effort to re-sign MyCole Pruitt, who's in San Fransico, the team turns to Anthony Firkser as its primary pass catcher at the position, with Geoff Swaim as the top blocker.

Swaim is hurt and has been missing, which may have been a big reason the team brought back Luke Stocker on Saturday.

With everyone healthy, Hudson figures to be fourth in line, fighting with Stocker for the third spot. The team finished last season with four on the roster.

Briley Moore recently went on IR with what looked to be a serious knee injury suffered in practice and Miller Forristall and Jared Pickney have not stood out.

"I think if you look back historically, the numbers with those (blocking) tight ends have decreased," Mike Vrabel said in the early days of camp., before Stocker arrived. "Ten or 11 of them, I don't even really know, are getting drafted. I don't know what the average is. ... You only have so much to choose from when you are

talking about the draft and player acquisition.

"Tommy improved over the course of last year on the practice squad and now I would say he is doing things that are going to help him and get him noticed and help him in that role. He is on the punt team, he is playing special teams, so those are all positive steps."

That tape he was on, in the frame with Aiyuk and/or Benjamin was a win for the sort of guy just doing his job.

"I think that's just all attributed to just being there, doing the right things, being a good teammate," he said. "That's kind of what they preach here: Team first, trying hard, effort, finish," Hudson said. "And I think they saw that on film and I was able to get an opportunity here. I think it's really, really promising. They really hold people to a high standard. And if you come out and bring it every day, you're going to keep getting opportunities."

It seems likely there is more football for him and if there is a military life ahead, it's further ahead.

In the meantime, he said he hopes to find some ways to give back to the military community. The local V.A. may be hearing from him soon.

REXRODE: TITANS ROOKIE CHRIS JACKSON HAD TO BE TOUGHER THAN ANY KID SHOULD

BY JOE REXRODE THE ATHLETIC MAY 16, 2020

Editor's note: This is the sixth in a six-part series on the Tennessee Titans' 2020 NFL Draft picks. Stories on Isaiah Wilson, Kristian Fulton, Darrynton Evans, Larrell Murchison and Cole McDonald were published earlier this week.

Time stretches and contracts, a trait clearer to all in a global pandemic, and it can blur memories — altering, eliminating and even exaggerating details of a moment.

Some remain vivid. Ira Reynolds says he can still see the play that made him realize he had something special in the Tennessee Titans' most recent draft pick. Chris Jackson was a freshman at FAMU Developmental Research School in Tallahassee, Fla., and a small one at that, maybe 100 pounds. But he was fast and hungry and persistent — "it was vap vap like a little dog at your ankles until you finally say, 'OK fine,'" Reynolds said — and the coach got him on the field in a varsity game to serve as a decoy on a play that was supposed to go to the running back on a wheel route.

Reynolds can see Jackson carrying out his downfield route. He can see his quarterback, for some reason, lofting a pass to Jackson. He can see the linebacker and safety converging on Jackson and combining on the type of hit that might convince a 100-pound ninthgrader to try debate team.

"Out cold," Reynolds said of Jackson, lying on the field after the hit. "But he didn't drop the ball. And then when he came to, he was begging to go back out there."

This set the stage for Jackson to become a standout receiver and safety at FAMU-DRS, a leader with enough confidence to tell the

CHRIS JACKSON

waitstaff at a restaurant during a team dinner that it was Reynolds' birthday so they would sing to him (they did, but it wasn't). He would go on to graduate early and choose Marshall over suitors such as Kent State and Troy, though Ivy League schools also inquired because of his near-perfect academic record. He had no interest from hometown Florida State and that ilk. Jackson started four years at cornerback for the Thundering Herd, setting the school record for pass break-ups (45) and getting his 5-foot-10, 193pound self drafted in the seventh round by the Titans. Plenty of guys from Florida State and that ilk did not go in any round. And now Jackson is a 22-year-old pro with a criminal iustice degree corner/safety versatility that Titans coach Mike Vrabel said made drafting him an "easy" choice.

Jackson has a chance to make an NFL team, just eight years after that first, stinging taste of varsity football. Which came just two years after the completion — the legal completion anyway — of a tragic journey no one should have to experience and no one would want to remember.

That's what Jackson was asked to do in a Tallahassee courtroom at 12 years old. He was asked to recount the details of the murder of his mother, as her killer sat a few feet away from him.

"I got probably three minutes in," Jackson said. "And then I just broke down and couldn't do it anymore."

He can do it now. He has done it many times since. It became a motivational staple inside the Marshall program. The story of Chris Jackson is also the story of figuring out what to take and what to leave behind from the life and death of Tanesha Overstreet.

Reynolds coached Dwayne Jackson at FAMU-DRS, too. He was a similar kind of player. Aggressive, smart, fast and undersized. Dwayne was set to play for Florida A&M in college. A blown knee, which meant a lot more in the early 1990s than it

does today, ended that. Dwayne moved to Minneapolis for a job and met Tanesha, who grew up in Chicago but moved with her family as a teenager and graduated early from Minneapolis North Community High. They welcomed Chris to the world on April 13, 1998, moved to Chicago to be near her family, then to Tallahassee to be near his. Soon, much of her family joined them.

"Everybody thinks their family is the loudest but no — my family was the loudest," said Jessica Overstreet, Tanesha's younger sister. "And Tanesha was the leader of the family. She was so giving. She had three younger siblings living with her in their house, and my mom, and she loved it. I was like, 'Don't you want some privacy?' Nope. She was happiest around her family."

Tanesha never got to college as she had planned, but she pushed Jessica to keep going after high school graduation.

"She said, 'The sky's the limit, now you've got to go to college," said Jessica, who graduated from Florida A&M and is now a school social worker in Fort Lauderdale, Fla. "I'll never forget that. It was like she was living through our accomplishments. She called me her pumpkin."

Chris remembers his mother as a combination of tough and fun. She was the one who first put him in football. Sitting around at home wasn't an option. Doing the dishes and other chores was expected, as was eating healthy. Chris hated eggs, so Tanesha bargained with him: Eat your eggs every day and you get a dollar. Pretty soon he had enough for a dirt bike.

"Work for everything you get, that was a big thing with my mom," Chris said. "And tell the truth. I always told her the truth."

Dwayne took Chris fishing often on the Ochlockonee River, and that remains a passion for Chris, who wants to be a game warden when football ends. But Dwayne's

presence was spotty. Chris said he was "in and out of jail" during his childhood for "drug-related offenses." After the Titans drafted Chris, Dwayne called him from jail. They talk almost every day, Chris said, and Dwayne is supposed to be out in June. As a kid, Chris had another father figure in Terrell Thomas. Tanesha's long-term boyfriend after she and Dwayne broke up. Tanesha and Terrell had a daughter on the way in the summer of 2008.

Tanesha, Chris and Jessica went to a routine baby check-up on Aug. 14, 2008, but doctors told Tanesha she would need an emergency cesarean section because there wasn't enough fluid around the baby. She was not due for a couple of more months. She ended up delivering vaginally, and 2-pound Taylor Thomas ended up fully healthy and crying with a strong voice upon arrival. She still needed time in the Neonatal Intensive Care Unit.

Two days later, Tanesha came home against doctor's orders. Taylor remained in the hospital. Early in the morning of Aug. 17, 2008, Chris was asleep in the back bedroom of their house along with Terrell's 16year-old son, Breon, and his 12year-old cousin Richard Footman. Terrell was not in the house. The children were awakened by yelling. They heard Tanesha sobbing and begging for her life, telling a male intruder that she had just given birth to a child. They heard him demanding her to give him whatever she had. They backed away from the cracked bedroom door pretended to be sleeping as the intruder came down the hall and closed the door.

They heard the explosion of a 12-gauge shotgun. They heard the water in the kitchen sink turn on as the 35-year-old intruder, William Yawn, washed his hands. They heard a door open and close. They ran out to Tanesha, bleeding on the ground and fighting for breath. Breon called 911. Chris grabbed Tanesha's hand.

CHRIS JACKSON

"I think she was trying to tell him that she loved him," Footman testified two years later in Yawn's trial, according to WCTV-TV. "But she kind of like couldn't get it all out."

Jessica Overstreet didn't really grieve her sister until a couple of years ago, she said. She has a family of her own, a job she loves working with at-risk kids at Fort Lauderdale's Rock Island Elementary School. And for years the focus was on getting Chris through the trauma.

"Can you imagine a 10-year-old boy at a funeral walking up to a casket and trying to wake his mother up?" Jessica said. "Like she was sleeping. It was a lot. You talk about strength and resilience, he had to have so much of it."

Chris' maternal grandmother, Renee Jones-Johnson, was originally supposed to take him in, but her anguish was too intense in the wake of her daughter's death. He moved in with his paternal grandmother, Delores Madison, and that's where he continues to live until he gets the all-clear to move to Nashville.

"When you find a kid who supersedes challenges like that, who goes through that and comes out a tremendous student, a tremendous kid, you've got the right dude," said Chuck Heater, who recruited Chris at the time as the defensive coordinator at Marshall. "And the bottom line is, his grandmother is just a sensational person."

She did not do it alone.

"I spent months and months doing nothing, just crying every day," Chris said. "I went a whole year without going to school. But my grandmothers, Auntie Jessica, Auntie Caprice, it was like they all jelled together to become my mom."

Jessica would take Chris and Taylor each weekend, so the siblings could have time with each other as well. Running water was a trigger for Chris then, causing him to "have an emotional breakdown or get really angry," he said. He could not get the sound of the water Yawn left running in his house out of his head. When he needed to shower at Jessica's house, she would sit on the toilet and talk him through it.

She would tell stories of Tanesha, too. By the time Taylor was old enough to understand, Chris was stronger, back in school, playing football and basketball, singing in the church choir.

"My sister's kind of like my favorite person in the world," Chris said of Taylor, who is coming up on her 12th birthday. "She didn't get to experience my mother, but we tell her stories, show her pictures. And then growing up not living together, I couldn't see her all the time like a normal family would. So I've spoiled her whenever I could to make up for it."

And he has reached the point where he can remember what he loved about his mother and talk about her death without reliving the trauma. He told the story at Marshall more than once during team-building exercises, and he became the example coaches would use when trying to motivate others. Not that this is as simple as another "athlete overcomes adversity" story. Not that this has been easy or free of setbacks.

Chris had a significant one when he had to testify more than two years after the murder at the trial of Yawn, an admitted drug addict who said he broke into the house that night looking for cocaine. Jessica spoke on behalf of the family on the day of Yawn's sentencing. Chris was not in the courtroom that day to hear him receive three life sentences in prison.

"I honestly don't even remember what I thought about that at the time," Chris said. "I kind of just don't think about him."

WHY TENNESSEE TITANS CORNERBACK JANORIS JENKINS WANTS YOU TO CALL HIM 'JACKRABBIT'

BY BEN ARTHUR THE TENNESSEAN AUGUST 4, 2021

Within the first few days of training camp, Janoris Jenkins' name on the Tennessee Titans' official roster had been changed to "Jackrabbit" Jenkins, his nickname. He prefers it that way.

Why, you ask?

"I don't like Janoris," Jenkins told reporters late last week. "It's not my name."

Yes, he said the latter with a straight face.

For the veteran cornerback, signed by the Titans to a two-year deal worth \$15 million this offseason to be part of a defensive revival, the nickname stems from his days at the University of Florida – and represents a nod to his Pahokee, Florida, roots.

"It comes from college," Jenkins said of the nickname. "When I first entered college, I entered in January (for) spring ball. I really didn't know any plays when I went out there, but I was making a lot of plays. We got in the film room and my coach was just like, 'You're moving fast. You're moving like a jackrabbit.' Because where I'm from, we're catching rabbits."

In Nashville, Jenkins is catching the adoration of his teammates.

The 32-year-old cornerback has stood out early in training camp with the energy and intensity he brings to practices. He's mentoring rookie first-round pick Caleb Farley. And he's showcased glimpses of his man-coverage playmaking ability, what made him a 2016 Pro Bowler with the New York Giants and a two-time pick-six leader in the NFL.

JACKRABBIT JENKINS

Jenkins, who picked off quarterback Ryan Tannehill twice in Saturday's practice, has 26 career interceptions in nine seasons.

"Whenever you have a veteran like that who has done it a long time and has success, and you see the way he practices and competes and goes about it, I think it rubs off on everybody regardless of the position group," defensive coordinator Shane Bowen said Tuesday. "The wide receivers see it; that is contagious. The thing with him, he is constantly talking, constantly coaching guys up, constantly trying to turn the tide because every game there is going to be something. It is not always going to be perfect; we understand that; he understands that from playing so long; and I think his leadership and being able to turn the tide and get our guys to respond can kind of change the mojo when it is not going our way."

Safety Kevin Byard compared Jenkins to one of the guys he's slated to replace: Malcolm Butler, who was a cap casualty this offseason by the Titans.

"He's a true vet," Byard said last week of Jenkins. "He's been doing it for a long time. Guy that brings a lot of swag to the DB room. A funny guy, too. Somebody who I've been really hanging around with a lot these past couple days of training camp. I think he'll be a great addition to our room. He's a scrappy guy."

WHATEVER NAME YOU USE, JENKINS WANTS TO BE KNOWN AS A WINNER

BY MICHAEL HOGAN SI.COM MARCH 19, 2021

He winced a few times as it happened before he finally set the record straight.

"When y'all were calling me Janoris, I almost got upset," he said.

One of the Tennessee Titans's newest members, Janoris Jenkins, would rather reporters – and others – address him as "Jackrabbit" instead.

"I have been going by that since I entered the league," the free-agent cornerback added.

The nine-year veteran, who agreed to terms with the Titans on Tuesday five days after being released from the New Orleans Saints, spoke to local media members for the first time on Friday afternoon, shortly after the team formally announced his addition.

Other than his name preference, Jenkins gave insight into what Titans fans ought to know about him ahead in anticipation of the 2020-21 season.

Experience matters: The 32-year-old Pro Bowler has played in 128 games with 125 starts over 10 NFL seasons. A second-round selection in the 2012 NFL Draft, he spent his first four seasons with the St. Louis/Los Angeles Rams, the next four with the New York Giants and the last two seasons with the New Orleans Saints.

The Titans recently released three veteran defensive backs, cornerbacks Malcolm Butler and Adoree' Jackson, as well as safety Kenny Vaccaro. Jenkins becomes the eldest member of Tennessee's secondary.

No doubt, his experience will be a benefit for younger players, safety

JACKRABBIT JENKINS

Amani Hooker and especially cornerback Krisian Fulton, who enters his second NFL season.

"You get excited," Jenkins said. "...I just showed up, played football, made sure the younger guys knew what was going on and they have confidence. That's what I am here for. We're going to have fun."

He just wants to win: Jenkins loves playing man-to-man defense. It's his preference. But he can also play zone, he said.

Most importantly, though, Jenkins wants to make plays, have fun and win games.

High-impact play-making ability is something the Titans so obviously lacked this past season on the defensive side of the ball. Jenkins has made plenty of those types of plays.

Among NFL players since 2012, Jenkins ranks first in passes defended (119), first in defensive touchdowns scored (9) and fourth in interceptions (26).

"I like to win," Jenkins said. "If you looked at my background, high school and college, all I did was win. Every level, I like to compete that's what I am here for."

Jenkins won a state championship while playing for Pahokee High School in Florida. He attended the University of Florida for three years and won plenty of games and a national championship under a program that at the time was coached by the legendary Urban Meyer, who now coaches the Jacksonville Jaguars.

Bigger is not always better: Many people often feel apprehensive about signing veteran corners. Entering his 10th NFL season, Jenkins surely has put a lot of miles throughout his successful NFL career.

The good news is that he has it down when it comes to staying in shape.

"Always being available. Make sure you're healthy and available," Jenkins said. "Doing the small things. You don't have to do in the weight room and lift 300, 400 pounds. Just keep the small muscles around your body active, and you'll be okay."

JOURNEYMAN WIDE RECEIVER PROVING A GOOD FIT WITH TITANS

BY TERESA M. WALKER ASSOCIATED PRESS AUGUST 15, 2021

NASHVILLE, Tenn. (AP) — Marcus Johnson never doubted how much the Tennessee Titans liked him. Not even when they traded for seven-time Pro Bowl wide receiver Julio Jones.

The Titans had reached out too many times before signing him to the practice squad in January and then to a contract March 9. The June trade for Jones did not shake Johnson's confidence after what he saw as genuine interest in his skills and opportunity from the team.

"I know what adversity looks like," Johnson said. "I know this league. I know myself and what I can bring. So ... it just brings the best out of me."

Johnson's fourth NFL team might just wind up being the right fit. The Titans are looking for wide receivers to play with Jones and Pro Bowler A.J. Brown, and Johnson, who just turned 27, keeps making catches and working his way up the depth chart.

He currently backs up Jones on the preseason depth chart and started the preseason opening win in Atlanta with both Jones and Brown watching along with all the Titans' other starters on offense.

"I've been in similar situations," Johnson said. "My second year in Philadelphia, we brought in Alshon (Jeffery), Tory Smith and then we drafted two guys and I'm an undrafted second year player coming from the practice squad. And by the grace of God (I) made the roster that year.

Johnson has taken advantage of his experience and the extra reps with Jones not practicing over the past couple weeks to make an impression.

MARCUS JOHNSON

Coach Mike Vrabel said Johnson has earned the what he's gotten in training camp.

"He has been one, durable because he has been out there every day, been available," Vrabel said. "He has gotten better, whatever mistakes he makes he quickly corrects and usually rarely makes the second mistake twice. I would say that is a good model that we should all look at for training camp."

The Titans have plenty of competition at wide receiver. They signed Josh Reynolds as a free agent after four years with the Los Angeles Rams, then drafted Dez Fitzpatrick in the fourth round and Racey McMath in the seventh round. They also have Cameron Batson and Nick Westbrook-Ikhine who've been with the Titans.

A native of Clear Springs, Texas, the 6-foot-1, 207-pound Johnson went undrafted out of Texas. He signed as a rookie free agent with Philadelphia in May 2016 only to spent parts of that season on the practice squad. In 2017, the Eagles signed both Alshon Jeffery and Torrey Smith.

Johnson made the roster that season, winning a Super Bowl ring after playing in 10 games.

The Eagles traded him in March 2018 to Seattle, then the Seahawks traded him to Indianapolis that September. He played in 24 games with the Colts, including a couple stints on the practice squad, and caught 37 passes for 634 yards and three TDs.

But the Colts waived him for the final time Jan. 2, and the Titans signed him to their practice squad four days later.

Johnson is enjoying being with easily the most talented receiving corps he's been a part of in the NFL.

"And it beings the best out of me. I know that for a fact," Johnson said. That's why when we brought in Julio and obviously everyone else we already had and then the two draft picks, you look at it and you like, 'Cream rise to the top.'"

NOTES: K Tucker McCann did not practice Sunday after having his right, kicking ankle rolled up on a roughing penalty. ... The Titans added TE Deon Yelder, waived TE Gabe Holmes and put LB B.J. Bello on injured reserve.

JOHNSON FINALLY MEASURES UP TO TRAINING CAMP REPUTATION

BY JOHN GLENNON SI.COM NOVEMBER 14, 2021

NASHVILLE – More than halfway through the season – and with just four catches to his name – Marcus Johnson was turning into the football version of a playground legend.

How many glowing reports had come out of this year's Tennessee Titans training camp – closed to the public – about Johnson's eye-opening performances? How often had it been reported that Johnson had produced yet another big day, looking like August's most consistent receiver while building chemistry with quarterback Ryan Tannehill?

Something real was clearly going on, as Johnson worked his way up the depth chart, transforming himself from a fringe player to a roster lock even as he competed with as talented a group of pass-catchers as the Titans have had in years.

Then, just days before the season opener, came the hamstring injury, one that knocked Johnson out of the first four games. It was an ominous sign for a player whose promising career had all too often been stunted by injury setbacks in his first four seasons.

All of a sudden, it became easy to wonder if Johnson's greatest moments as a Titans player had already occurred – in the dog days of summer. It became easy to think Johnson might become just another one of the many skilled players over the years – joining the likes of Tre McBride, Deontay Burnett, Chase Coffman or Dalyn Dawkins – to excel in training camp and the preseason, only to slide into oblivion without ever making a regular-season impact.

MARCUS JOHNSON

Johnson's first game back after the hamstring injury was a bright spot, as he caught three passes for 52 yards in a victory over Jacksonville.

Since then, however, Johnson had gone dark. Heading into Sunday's game against the Saints, Tannehill had targeted Johnson seven times over four games, resulting in one catch for a measly eight yards. In Tennessee's Week 9 win over the Rams, Johnson played just seven snaps – three on offense, four on special teams.

The story of the training-camp legend was fast losing its luster.

"The last couple of weeks have been tough," Johnson said. "I just felt like I kind of hit a wall, (but) I just locked in, kept grinding it out, trusting in my routine."

Hand it to Johnson for taking advantage of opportunity at a most opportune time.

A Titans team playing without star running back Derrick Henry and seven-time Pro Bowl wide receiver Julio Jones looked sluggish – at best – on its first two possessions. There was a third-down false start on Anthony Firkser, a third-down drop by A.J. Brown and two running plays that gained a combined three yards. All of which led to two three-and-outs.

The play that finally sparked the Titans? It was a quick slant to Johnson, who looked like he'd turned back the clock to training camp, taking the pass and flying 50 yards downfield to set up the Titans' first field goal.

"It was awesome to really see him get going a little bit," Tannehill said of Johnson. "When he caught that early one, coming underneath and then gunning for the open space, I knew he had some juice, so I was excited to see that happen."

It was a sign of things to come for Johnson, who finished with five catches for 100 yards in the Titans' 23-21 win, the third-most productive day in his 40-game NFL

career. On an afternoon when no other Titans wide receiver – including Brown – made more than one catch, it was Johnson who carried the passing attack.

One possession after the 50-yard burst, Johnson caught a 17-yard pass that helped lead the offense to its second field goal. He came through again on the Titans' last possession of the first half, snatching a 16-yard reception that started Tennessee on a touchdown drive.

Just to show it wasn't a first-half fluke, Johnson added two more catches in the second half and – yet again – the receptions helped guide the Titans to scores.

"It feels great," Johnson said. "It's a confidence booster. I obviously believe in myself, but sometimes you need to prove yourself right and to anybody else who needs to see that. I think it was big for me, and I'm thankful to be able to contribute like that."

Added Titans coach Mike Vrabel: "It was huge. It was what we needed to see from Marcus, and I think Marcus needed to see a little bit of that for himself. He had a really good game for us."

Does Johnson's performance mean he's successfully removed himself from the training-camp legend players, those whose names are now so hard to recall? Not necessarily. The 27-year-old will need a few more relevant regular-season games to leave that reputation behind.

But Johnson will – without a doubt – have more opportunities. Jones, after all, will miss at least two more games on injured reserve, and who knows just how healthy he'll be at that point? Brown will continue to be blanketed in coverage, as the only proven skill-player threat on the offense. Chester Rogers and Nick Westbrook-Ikhine are nice complementary role players, but neither has the explosive potential of Johnson.

MARCUS JOHNSON

"We need somebody to step up and fill that role for us," Tannehill said. "We've got a guy like Marcus that's able to do that, and that creates more balance for us offensively and we can run our offense."

The fact that such praise is coming in the middle of the regular season, as opposed to the weeks leading up to it, is welcome news for Johnson and the Titans' offense.

"God's timing is perfect," Johnson said of his productive outing. "I needed it. The coaches needed to see it, and of course my teammates. I'm just thankful to be able to contribute and help us win."

TITANS CENTER BEN JONES OVERCAME TRAUMATIC CHILDHOOD

BY JOHN GLENNON TITANS ONLINE JUNE 22, 2016

In just three months, center Ben Jones has established himself as one of the livelier personalities on the Titans.

He's shared shocking stories about eating cockroaches and, yes, drinking his own urine on dares by previous NFL teammates, not to mention one about ripping the dreadlocks off a college opponent and tying them to his ceiling fan.

It's easy to believe the affable Alabama native, who's been known to break up monotonous practices with a joke as he and teammates are lining up for a play, hasn't suffered much in his 26 years.

But that's far from the case.

Jones' childhood and formative years were marked by a near-death experience, as well as the unexpected deaths of his father and a close friend. The combination of the events made Jones wonder why he'd been singled out to suffer, and caused him to question his own faith as well.

"Especially when you're young, you're like, 'Why is all this happening to me? What is going on?' '' the 6-foot-3, 308-pounder said during Titans minicamp.

Mom was 'a real rock'

A tortuous stretch of months for Jones began just a few months after his 10th birthday in 1999, when his father, Steve, died in a helicopter crash.

Steve Jones did timber work of all kinds, everything from planting trees to helping them grow and eventually cutting them down. He was aboard a helicopter that was spraying pesticide on Alabama pines when the chopper's fuel

BEN JONES

system malfunctioned. The crash killed Jones and the pilot.

Since then, Ben Jones has worn the No. 60 when it was available. It was the number his father wore playing high school football in Thomasville, Ga.

But it was Jones' mother, Vickie Jones, who became a bigger part of her son's life, even stepping into the role of Little League coach her husband had held.

"It was tough because I really relied on my Dad," Ben Jones said. "But my mom just stepped in and was a real rock. She was the discipline in the house. If I didn't do my running throughout the year, she'd wake me up at night and be like, 'Hey, run to the mailbox and back,' and that's about a mile and a half on the farm.

"She stayed on us just like my Dad was doing. She pushed me to be who I am today."

'I still have screws in my head'

Only months after the passing of his father, Jones was battling for his own life.

Attending a high school baseball game, Jones was walking from his seat behind home plate toward the outfield seats, where his mother was watching the contest. But as he came around the corner of the dugout, Jones ran straight into the warm-up swing of a player, the bat thumping his uncovered skull.

Jones passed a doctor's concussion test afterward, so it looked like he might be OK. But his condition spiraled downward.

"I started throwing up because there was a blood clot was pressing on my brain, making me sick," Jones said. "It was very bad. I had to have emergency surgery to get rid of the blood clot on the brain. They went ahead and opened my head up and drained the blood clots out."

Jones remained in intensive care for a couple of days before leaving the hospital with some everlasting mementos.

"I still have screws in my head," he said, "so I guess you could say I might have a couple screws loose."

In order to make sure he didn't suffer any more damage, Jones had to wear a batting helmet to school for a year.

"I was the kid in class with the helmet on, the kid going to (recreation) with a helmet on," Jones said. "Fortunately, I was a pretty big kid, so nobody was going to say much to me."

'I just didn't understand'

Jones had to sit out a season of youth football because of the brain surgery, but by the time high school rolled around, he was back on the field, playing on the same team with his older brother, Clay.

But tragedy sought Jones out again during his junior year, when one of his best friends was killed in a fourwheeler accident. Jones was not present when it occurred.

Faith had been important to Jones growing up, but he found it hard to reconcile it with the events of his life to that point.

"I just didn't understand," he said. "Why is this all getting taken from me at such a young age? But stuff happens and at some point you realize, 'Hey, there's more in life like this.' So you have to grow up early."

The older brother of Jones' friend, a youth minister, spoke at the funeral and delivered a message that resonated.

"He said there's a reason (this death) happened, and I want somebody to get saved because of it," Jones said. "I feel like it helped a lot of people really turn their life around."

Since getting drafted by the Texans in 2012, Jones said he and his wife regularly attend religious retreats with other professional athletes,

BEN JONES

many of whom have lost parents, children or friends. He said they have all come to rely on team chaplains, spouses and family members to help them deal with hard times.

But Jones said his mother, who still works the 300-acre farm the family has had since he was young, has had the greatest influence.

"Everything is a learning point and you reach out to different people," Jones said. "But my mom, really, she never cracked. Just seeing a God-fearing woman like her showed us an example every day on how to live that Christian life."

TITANS CENTER BEN JONES' POWER IS STILL OUT, SO RYAN TANNEHILL IS LENDING A HAND

BY ERIK BACHARACH THE TENNESSEAN MAY 7, 2020

As of Thursday morning, 7,000 Nashville Electric Service customers were still without power after a damaging wind storm Sunday evening caused widespread outages.

Ben Jones was one of them.

The Titans center, like thousands of other Nashvillians, had been "roughing it out" for three days before his quarterback, Ryan Tannehill, lended a hand.

"I have a great teammate who is not staying in Nashville right now, so we are staying at his house," Jones said on a Zoom call with reporters on Thursday. "Tannehill came in clutch for us because it got a little cold (Wednesday)."

More than 130,000 customers in the Nashville area had their electricity knocked out by the storms, which brought straight-line winds up to 70 miles per hour. Decosta Jenkins, the president and CEO of Nashville Electric Service, said the storms "caused the largest number of power outages in my 29-year career at NES."

Jones said he felt fortunate to have a teammate like Tannehill, who is riding out the COVID-19 pandemic with his family in South Florida, where he spent his first six NFL seasons as a member of the Miami Dolphins.

Earlier this offseason, Tannehill signed a four-year, \$118 million extension with the Titans after a career year in 2019 in which he was named to his first Pro Bowl and led the Titans to the AFC title game.

BEN JONES

For Jones, it's one more unusual obstacle in an offseason full of them

With team facilities closed due to the pandemic, the NFL offseason has gone entirely virtual. Jones is adjusting accordingly.

"I do a Zoom workout every morning at 5:30 — I try to get in (the weight room) and work out before our kids get up," he said. "We have four guys in there, with a trainer in there, so I'm going through a program. And mainly I'm trying to be innovative with how to run, because you don't have a field like you normally have. So, I have a Peloton bike that I use a couple of times a week. I bought a sled that I am pushing in the yard. I am running sprints on the driveway, through the neighborhood. I try to get up early and do it so I don't have a whole bunch of people out there watching me."

JULIO JONES DECLINES TO TAKE NO. 11 FROM TENNESSEE TITANS' A.J. BROWN, WILL WEAR NO. 2

BY TURRON DAVENPORT ESPN.COM JUNE 8, 2021

NASHVILLE, Tenn. -- Wide receiver A.J. Brown offered his No. 11 to Julio Jones, but the Tennessee Titans' newly acquired playmaker declined. Instead, Jones will wear No. 2 with his new team.

Brown has worn No. 11 since his rookie year after originally sporting No. 18 during rookie minicamp.

"#11 until I retire. I tried to give it up and he wouldn't take it. Respect," he tweeted Tuesday. The Titans later announced that Jones will wear No. 2.

Jones commented for the first time Tuesday on being traded from the Atlanta Falcons to Tennessee, saying in a statement posted to social media that he'll "never forget my time as an Atlanta Falcon" and thanked the Titans and their fans for the "warm welcome" he and his family have received.

"Thank you ATL for all the love you've shown me over the years. It's been an amazing 10 years playing for the city & all the fans. I appreciate everything you've done for me over the years & will never forget my time as an Atlanta Falcon.

"Excited for the next part of my journey here in Nashville. To the fans, I want to thank you all for the warm welcome for me and & my family. We are very excited to be part of the Titans family.

"Ready to get to work!"

It's no surprise that Brown would offer his number to Jones given how much he lobbied to get the Titans to trade for the 10-year veteran. Brown has always admired and studied Jones dating back to his days at Ole Miss, when wide receiver coach

JULIO JONES

Jacob Peeler used to make cutups for him to watch.

"He's a big receiver just like me, but the thing he does special is he runs routes just like a smaller guy," Brown told ESPN on Sunday. "For me, in college, he was teaching me everything and didn't even know it. That's when I didn't know him and was just watching him."

Brown wore No. 1 at Ole Miss and considered making that his number when the NFL made rule changes allowing players other quarterbacks, punters and kickers to wear single-digit numbers. He was going to ask Warren Moon for permission to wear the retired No. 1 jersey. But that was before he discovered how impactful Moon Oilers/Titans was to the organization.

"I was about to bother you and ask you is there anyway I could wear the #1 until I read your Bio ... I'm not even deserving tbh," he tweeted in April. "Thank you for everything you've done for the game. Legend!! Salute!!"

The Titans were able to absorb Jones' \$15.3 million cap number after starting quarterback Ryan Tannehill agreed to restructure his contract to create over \$15 million in cap space. Tannehill now holds a \$41.8 million cap hit in 2022 and a \$39.8 million cap hit in 2023. Jones will have an \$11.5 million cap hit in each of the next two seasons.

JONES SAYS PLAYING FOR TENNESSEE 'FEELS LIKE HOME'

BY DAVID BOCLAIR SI.COM AUGUST 1, 2021

NASHVILLE – The past is prologue. That does not mean it is forgotten. Not for Julio Jones.

After 10 seasons with the Atlanta Falcons, the Pro Bowl wide receiver still has to remind himself from time to time that he is a member of the Tennessee Titans. It happened Friday during his first media session of training camp when he said "Falcons" instead of "Titans" once. It also has come up in encounters with fans of his new team.

"Man, I sign stuff so much [and] I'm so used to putting '11' on so many things," he said. "Now, I'm the deuce. I'm sorry. It's been a whole decade, right? So, it happens."

With Tennessee, which acquired him in June via a trade with Atlanta, Jones will wear the No. 2, the same one he wore during his three seasons at the University of Alabama (2008-10). He also will be part of an offense that features running back Derrick Henry and includes another Pro Bowl wide receiver, A.J. Brown, and he will be part of a team that has been to the playoffs three of the last four seasons.

Make no mistake, whatever the adjustment, there is no place he'd rather be.

"It's been good, man," he said. "Just the team. Coach [Mike] Vrabel, everything he's done for me to make the transition so easy for me. My teammates here. The staff. I mean, everybody here is so welcoming.

"It feels like home. It's not like you're here and it's like, 'What am I supposed to do? What am I supposed to do?' There's so many people to help you understand the locker room, the facility. Just everything. So, the transition for me has been very, very easy."

JULIO JONES

Even though he has a different locale, different teammates and a different number, the Titans hope the 32-year-old will be the same player he was for most of his time in Atlanta.

They want him to be the guy – or at least close to it – who three times led the NFL in receiving yards per game. The guy who topped 1,000 receiving yards seven times and twice topped the league in that category. The guy who demanded attention from opposing defenses and, therefore, created opportunities for others to produce as well.

They do not expect him to be just one of the guys.

"One thing I told him was that I am going to hold the best players the most accountable and hope they can then, in turn, do that to the rest of the team," Vrabel said. "I have always said that, that is something we believe in, that is how I was coached and that is what I know.

"I just wanted to make sure he understood that, which he did. And that was something he was very comfortable with and we were able to have a conversation. All our conversations and everything that he has done since he has been a member of our team has been positive."

If Jones can perform as expected, he will make an offense that was one of the NFL's best in the red zone last season and ranked in the top 10 in yards per pass attempt and touchdown passes even more potent.

And the way he sees it, a fresh start is the perfect way to send the message to the rest of the NFL that his days are not a thing of the past.

"It's a great opportunity for me to just showcase my skills, my ability, what I can do and what I bring to the game," Jones said. "Like I said, I can't talk enough about the organization and the team here. It's just family right off the bat.

"You love football, and the way these guys come out here, they compete and just the team camaraderie here. For me being a veteran guy coming to a new organization, ... I was blown away when I got here."

WHEN YOU HAVE BRETT KERN — A PRO BOWL PUNTER AND A PRETTY GOOD ATHLETE — YOU TAKE SOME CHANCES

BY JOHN GLENNON THE ATHLETIC DECEMBER 17, 2019

The play call itself? Debatable.

When the Titans — in punt formation near the end of the first half Sunday — sent Amani Hooker in motion toward the right sideline, it appeared to all but wave a flag in the face of the Texans, alerting them that a fake might be in the works.

What special-teams unit, after all, would simply ignore the fact that two players were flanked wide to the right instead of the usual single gunner?

"(The Texans) definitely thought something was up," Titans gunner Dane Cruikshank said. "That's why they backed off their coverage."

So go ahead and critique the design if you choose, but let's show a little appreciation here for punter Brett Kern, whose 47-yard spiral downfield still nearly turned the fake into a success, his pass tipped away from Cruikshank at the last second by Texans defensive back Lonnie Johnson.

"I mean, it's really a perfect throw," exclaimed CBS Sports analyst Tony Romo, who knows a thing or two about slinging the football.

It's been an out-of-the-ordinary season for the 33-year-old Kern, a 12-year veteran who may be headed to his third consecutive Pro Bowl after finishing first among punters in fan voting. He's punting to his usual strong standards, fifth in the NFL in average (47.5 yards per attempt) and tied for third in net average (43.6 yards per attempt).

Kern's arms and legs, however, have been even more entertaining than his foot.

BRETT KERN

Heading into Monday night's game, Kern was the only punter in the NFL this season who had both run once and thrown at least two passes, plays that have resulted — at various times — in Kern's near decapitation as well as in game-changing moments.

Who says punters live a life of leisure?

"Hey, whatever works," Kern said Monday. "If there are certain looks or certain ways we can help the field position, help with trying to get first downs here or there, and take advantage of something the puntreturn team does, then I'm all for it."

Just why is it that Kern, who'd never thrown a single regular-season pass before this year, has been assigned a few more opportunities this season?

Maybe it's as simple as a former NFL player — Titans coach Mike Vrabel — wanting to see his specialists sweat a little harder during practices that aren't exactly exhausting.

"They've got a lot of time on their hands," a half-serious Vrabel said. "They kick for about 10 minutes, then they snap and hold, then they probably throw passes and do some stuff."

Kern won't argue with that. When he punted collegiately at Toledo, Kern had enough spare time on his hands during practice that he took up holding for the team's kicker. It turned out to be a pretty smart decision on Kern's part, as he's doubled as the Titans' holder since arriving in Nashville.

So these days, Kern uses some of his extra moments to craft fakes, working alongside special-teams coach Craig Aukerman and assistant Matt Edwards.

"We just try to find out what's realistic and what's not, what's a throw I could make and feel comfortable making it," Kern said. "You just toss around the ideas of what would work and what

wouldn't, and then you go from there."

Still, Vrabel wouldn't be handing out extra responsibility — running and passing the football — in key situations to Kern unless he trusted his decision-making and athleticism. Considering Kern's background includes long-jumping, high-hurdling, playing basketball (he has some nasty dunks on tape) and owning a one-handicap in golf, it's a pretty safe bet he's not going to trip over his own two feet while attempting a fake.

"I guess you never really know about the term 'athletic,' what it means to be an athlete," Kern said. "That's always a debate in our locker room, as far as what it is to really be an athlete.

"Shooting hoops out here definitely helps me. Playing golf helps. Being able to throw the football a little bit helps, too."

When it works as planned, everyone looks like a genius.

That was the case earlier this season against the Los Angeles Chargers, when Kern connected on a perfect 11-yard strike to Kevin Byard, producing a first down on fourth-and-8. That completion led to the Titans' first score of the game and a 3-0 lead.

But all the extra practice hours and all the surprising athleticism in the world don't always result in success. No one knows that more than Kern, who's been part of two special-teams failures this season.

The first oops was especially memorable to everyone, with the possible exception of Kern, who still may be fuzzy about the fake field-goal attempt against Tampa Bay. Kern took the deep snap from center on that play, then stood up and headed around left end in search of a first down. But Buccaneers linebacker Devin White read the play perfectly and delivered a frightening, flattening hit on Kern.

"I heard (the hit) and I thought, 'Oh my God,'" Taylor Lewan said following that contest. "I thought he was dead."

Kern managed to survive quite well, thank you, to the point he was back at it last Sunday, throwing long to Cruikshank with the Titans facing fourth-and-10 at Houston's 37-yard line.

Should Vrabel have simply stuck with the offense in that situation, especially considering Ryan Tannehill's success at converting third-and-long plays since becoming the starter? One could certainly make an argument that going a more traditional route would have offered a better chance at success than having a punter throw a Hail Mary.

Still, hats off to Kern for making an on-the-money toss halfway down the field.

It was simply the latest lively moment in a season that's offered Kern more than his usual share.

Who knows when the Titans will once again call on his arm — or legs — to complement that rocket of a right foot?

KERN HONORS ANNIVERSARY OF BIRONAS' DEATH

BY DAVID BOCLAIR NASHVILLE POST SEPTEMBER 21, 2017

Tennessee Titans punter Brett Kern didn't let the anniversary of Rob Bironas' death go unnoticed.

Wednesday marked three years since the former Titans kicker was killed in a one-car accident. Kern, who doubled as Bironas' holder for more than four and a half seasons, wore the No. 2 (Bironas' number) during the workout in preparation for Sunday's game against Seattle at Nissan Stadium (noon, Fox).

"I think about Rob all the time," Kern told the team's website. "... [I] figured this is a way I could pay him respect by remembering him. Wearing the No.2 jersey, it was great to honor him for the day."

Bironas spent his entire NFL career (144 games) with the Titans. He earned the job in 2005 after having failed to catch on with other teams the previous three years and having spent time in two arena leagues.

In nine seasons, Bironas made 85.7 percent of his field goal attempts and 99.4 percent of his extra-point tries. His field goal accuracy ranks fourth in NFL history. He set an NFL record when he made eight field goals in a single game (Oct. 21, 2007 at Houston) and earned All-Pro recognition in 2007.

Bironas is second-leading scorer in Tennessee/Houston history with 1,032 points. His 60-yard field goal against Indianapolis (Dec. 3, 2006) is a franchise record and one of 11-game winning kicks (another franchise record) he made during his career.

Those numbers and achievements ensure he will always have a place in Titans history. For one day, Kern went for something a little more personal

BRETT KERN

"To this day, I still don't go by his house, or take the road where the accident happened," Kern said. "I try to stay away from that stuff. But [long snapper] Beau Brinkley and I are always reminiscing about him, and talking about things he did. It makes us laugh.

"There's definitely things that make you think about Rob, and wonder if he is looking down on you. I hope he appreciated me wearing his No.2 out there (Wednesday)."

BRETT KERN

KERN HOSTING FUNDRAISING EVENT ON SATURDAY

BY JIM WYATT TENNESSEAN.COM APRIL 12, 2013

Titans punter Brett Kern is hosting his second Texas Hold 'em Tournament and Silent Auction on Saturday at Forrest Crossing Golf Course in Franklin.

The event, which includes a silent auction, is scheduled to begin at 5 p.m. with a dinner served by Chickfil-A of Brentwood.

Roughly 10 spots are still available and those interested can register at www.niagarapower.org

Proceeds from the event will benefit the Niagara Power Fellowship of Christian Athletes baseball team that Kern's father, Cal Kern, operates as general manager.

Titans kicker Rob Bironas and former Titans/Oilers safety Blaine Bishop, along with Nashville Predators coach Barry Trotz and Predators defenseman Jonathon Blum are among those scheduled to appear. A minimum donation of \$25 registers each player for the tournament.

The winner will receive Chick-fil-A for a year, the second-place finisher will receive Chick-fil-A sandwiches for a year, and the third-place finisher will receive a \$75 gift card to an area restaurant.

A number of signed jerseys from Titans players, including one from quarterback Jake Locker, will be among the items in the silent auction.

NEW TITANS OT KENDALL LAMM CAN'T WAIT TO BLOCK FOR DERRICK HENRY, 'ONE OF THE BEST RUNNERS EVER'

BY MIKE ORGAN THE TENNESSEAN MARCH 18, 2021

No matter how you look at it, Kendall Lamm is going from one good situation to another in the NFL.

The six-year offensive tackle spent the last two seasons in Cleveland blocking for one of the NFL's most formidable rushing attacks featuring running backs Nick Chubb and Kareem Hunt.

After signing a two-year deal with the Titans, worth up to \$8.5 million according to Ian Rapoport of NFL Media, Lamm will now block for two-time rushing champion Derrick Henry.

"You can't go wrong with either or (Henry, Chubb or Hunt)," Lamm said. "I mean, Derrick Henry is the king. I get it. But Nick Chubb and Kareem Hunt are phenomenal. At the same time, though, I know the stats speak for themselves. So we'll just leave it at that."

The statistical similarities are uncanny.

Over the last two seasons Henry rushed for a total of 3,567 yards. Chubb and Hunt, who missed part of the 2019 season with a sports hernia injury, combined for 3,582 yards.

The Titans were the No. 2 rushing team in the NFL last season (2,690 yards) and the Browns were No. 3 (2,374).

Lamm's first impression of Henry was memorable. It came when Lamm was still at Houston where he spent four seasons after being an undrafted free agent out of Appalachian State in 2015.

KENDALL LAMM

"I remember watching Derrick Henry in the far end zone warm up with the Titans and telling myself, 'He is literally (former Texans' middle linebacker) Benardrick McKinney's size (6-foot-4, 257 points) at running back," Lamm said

"And then to watch him be able to do the things he does ... that's what you want," he said. "We literally play offensive line to open holes for a man like that. To know I'm going to have the opportunity to block for possibly one of the best runners ever; it's going to be so tight man."

Lamm's time in Houston overlapped with Titans coach Mike Vrabel, who was the Texans' linebackers coach (2013-16) and defensive coordinator (2017).

In his fours seasons at Houston Lamm made a career-high 13 starts in 2018. He played in 19 games with three starts for the Browns the past two seasons.

Titans fans may remember Lamm from last season when the 6-5, 310 pounder made a 1-yard TD catch on a tackle-eligible play in a Week 13 game the Browns won 41-35.

Lamm will never forget it.

"It's a moment as a bigger dude growing up you dream about," Lamm said. "We block everyday when we try to make sure the receivers can do their job so they can get that glory. The fact that I was able to do that is a feeling I can't even describe. I still have the ball. It literally has a picture on it from when I caught it. It will be one of my fondest memories ever."

TITANS RISING SACK MASTER HAROLD LANDRY IS A LOT OF THINGS, BUT PROBABLY NOT WHAT YOU THINK

BY DAN POMPEI THE ATHLETIC DECEMBER 7, 2021

NASHVILLE, Tenn. — What is Harold Landry?

The question is asked around a large table in a conference room at Saint Thomas Sports Park, where suits decide the futures of Titans players.

The question is asked by the history shapers who vote on postseason awards, and the kingmakers who align faces with products.

The question is asked in a room illuminated only by the light from a big screen, a laser pointer and the ideas coming from Titans head coach Mike Vrabel and defensive coordinator Shane Bowen.

The question is asked in the minds of opponents who aren't sure how to respond to Landry's combination of explosiveness, understanding and relentlessness.

The question has been asked by many for a long time.

It was clear from his beginnings that Landry didn't fit into convenient categories or fall in line with the rest

In his first athletic attempts in eastern North Carolina, he stood out from the other T-ball players because he tried so darned hard. Whatever outfield he was in, the daisies did not get picked. He had athleticism, yes, but more than that, he had ambition, without reins.

It continued in middle school when Landry started keeping track of his athletic goals and progress in a notebook. He recorded every press, every sprint, every crunch.

Then came Pine Forest High School, where he played baseball

HAROLD LANDRY III

and football. He was a shortstop. And a pitcher — good enough to be either

Eventually, he had to decide if he was a baseball player or a football player. He was skilled enough at baseball that the University of Miami recruited him, but he had more passion for football.

Was he a tight end or defensive end? Defense came more naturally, so he concentrated on that.

After his junior year, he weighed only 225 pounds, so he didn't draw the interest of many college football coaches. They didn't know what he was.

His answer was to work out daily at Fort Bragg military base near his house, doing Army drills with soldiers, and then work out again with teammates at school. He did a lot of eating, too, though he refused to live the Big Mac life. "Nothing but chicken and broccoli," his mother, Doreen, says.

By the time his senior year started, he weighed 245 pounds. He had 17 sacks that season, more than any other player in the state. That got the attention of the recruiters. He settled on Boston College, one of the few schools that was on him before his senior season.

As a sophomore at BC, Landry was named honorable mention all-conference. But is that what he was? Just that? He wanted more.

He decided to stay on campus in Chestnut Hill the following summer to devote himself to being the best football player he could be. He and teammate Allen Dawson woke up at 3 in the morning to run the steps at Alumni Stadium. Then they'd start lifting by 6 a.m. After a break, Landry would come back to the gym for an afternoon lift, which was followed by field work.

"That work ethic was unmatched by anyone I had seen," says Dawson, who became Landry's best friend. It wasn't just his work ethic that separated Landry. It was the way he lived. He didn't go to parties or bars. When others did, Landry and Dawson put in a little extra time at the gym and then went back to their dorm room. Binge-watching "The Vampire Diaries" did more for him than playing Beer Pong.

As a junior, Landry led the country with 16 1/2 sacks and seven forced fumbles. He was voted second-team All-American.

But again, Landry thought he could be more. Instead of turning pro, he came back for his senior season. An ankle injury that year prevented him from showing what he really was.

He proclaimed himself the best pass rusher in the draft, better than Bradley Chubb and Marcus Davenport, but he was chosen after both, with the 41st pick by the Titans. He would have gone higher if NFL teams were more certain about what he was, but they had questions. Was he big enough to play defensive end at 6-foot-2, 252 pounds? Was he athletic enough to play outside linebacker? Was he just a designated pass rusher or something more?

Landry played with his hand down about 95 percent of the time in college. The Titans made him an outside linebacker.

In his fourth NFL season, he has become more than that. Landry estimates he's playing about 70 percent of his snaps as a stand-up pass rusher. But if the opponent is playing 11 personnel, he is usually a hand-down defensive end. When the Titans align in a 4-3 front, Landry sometimes plays as an off-the-ball linebacker on the strong side. He has lined up out of the box over a slot receiver and played inside linebacker.

Much of his value is in his versatility — in people not being sure what he is.

"I tell Shane all the time, 'I don't care where ya'll put me,'" Landry says.

The role the Titans created for him is similar to the one his head coach played at times during his eight years with the Patriots. Like Vrabel, Landry could handle multiple responsibilities because of his preparation.

After a day at the office that begins at 6:30 a.m. and ends at 4:30 p.m., Landry keeps working at home. While he's eating dinner, he's watching tape on his iPad. The iPad has his attention when he's sitting on the couch with the TV on. By the time he calls it a night, he will have watched two to three hours of tape at home.

The next morning, he has questions for his coaches.

"He wants an answer for everything," Bowen says. "I have no concerns ever about 58 on game day knowing what to do or how hard he's going to play."

Versatility requires a degree of selflessness because everything Landry does that is not rushing the passer takes away sack opportunities.

"He does whatever we ask him and never bats an eye," Bowen says. "He's probably one of the more unselfish players I've been around in the NFL."

Landry has dropped in coverage on about 30 percent of the snaps. Those snaps, in his mind, are interception opportunities.

None of that means Landry isn't a pass rusher. He's all about the sacks, as he was in high school and college. His breakout NFL season came in 2019 when he had nine. Last year, he had only 5 1/2, but he had 32 pressures and 10 tackles for a loss. This year, he has a career-high 10 sacks through 12 games, fifth most in the AFC, and he says he has his sights on leading the NFL and on the Titans' season record of 15, held by William Fuller.

Landry has been called a speed rusher, a backhanded compliment

HAROLD LANDRY III

because it says more about what he isn't. Is that all he is, a speed rusher? Maybe it's what he was.

His coaches knew he could be something else by developing counter moves, so this past summer, outside linebackers coach Ryan Crow told Landy he was not allowed to speed rush in training camp practices. The offensive tackles Landry opposed liked it more than he did, but Landry did not complain.

"I didn't think every single rep was about winning or losing," he says. "It was about getting better and adding more to my craft."

The result has been a pass rusher with a newfound ability to transition from speed to other moves and incorporate more power into his pass rush. Landry says he has speed rushed about half the time this season, much less than in the past. And only three of his sacks have come on pure speed rushes.

Titans defensive tackle Jeffrey Simmons says Landry is willing to pick a blocker to free up a teammate despite being one of the team's smaller pass rushers. To Simmons, Landry belongs in the conversation with Myles Garrett for the league's best pass rusher.

"Everyone on the team loves Harold," Simmons says. "He's that guy gonna talk to you."

People who don't know Landry say he is an introvert. People who know him say he is the life of the party, with the loudest laugh in the room.

From that standpoint, changing teams in the offseason wouldn't be a problem. Landry, who is in the final year of his contract, could fit in as a Seahawk, a Dolphin, a Panther, you name it.

For now, though, he's all Titan. And remaining a Titan is important to him. There have been negotiations on a contract extension between Landry's agent and the team. He tries to look the other way.

"I think everyone in the locker room knows I love playing for this organization, and my family absolutely loves living in Tennessee," he says. "I'm trying to prove every day I deserve to be here."

Near the end of Landry's sophomore year in college, he met a girl.

Danielle Rios-Roberts was working for the football team as a video assistant. She decided to stay on campus over the summer to work in residential life. That was the summer Landry remained in Boston. They started to spend more and more time together.

In the second week of October, Danielle took a pregnancy test. Greyson was born the following June. Thirteen months later, Harold and Danielle were married. And a year and a half after that came Ollie.

The three of them — Danielle, Greyson and Ollie — changed everything. Harold's motivation always had been trying to make Mom and Dad proud. He felt a rush whenever he saw their joy in the stands. That gift he gives his parents still is important to him, but his primary motivation now is giving his wife and children their best life.

There's a house on a lake. It's not much more than a half-hour drive from Saint Thomas Sports Park, but it might as well be a thousand miles away. Harold and Danielle bought the house and moved in last offseason. Their "dream house," they call it. They want to go boating, fishing, tubing there. And raise children, toast the passing years, and notice lines on each other's faces.

Landry begins the most important stretch of games in his life so far, on the edge of defining himself.

Maybe he's a Super Bowl champion.

Maybe he's a Pro Bowler or an All-Pro.

Maybe he's one of the game's bestpaid defenders.

Maybe he's a Titan for life.

When Landry's father, Harold, drove the car, it was gospel on the radio; when Mom had the wheel, it was country.

Dad's side served fried chicken, collard greens and mac and cheese. Mom's family was more about pinto beans and rice, or lasagna. Seeing Dad's family meant three hours in church. Time with Mom's family might have been three hours on a boat.

Landry's father is African American. His mother, according to a 23andMe test, is Irish, German and Scottish.

"I felt I got the best of both worlds," Landry says. "I was extremely blessed to grow up with the kind of love I did from my family."

There was a spectrum of people in Spring Lake, their N.C., neighborhood, where Dad drove a truck for FedEx and had a side job delivering the Fayetteville Observer, and Mom worked as an IT analyst for Circle K. In middle school, about 90 percent of Landry's friends were Black, he says. But in high school, it was maybe 50 percent.

The people in Spring Lake, where the pine trees grow so close to one another they look like they are holding hands, had a certain way of thinking. In Chestnut Hill, which Robert Kraft, Tom Brady and Michael Dukakis called home, the people had another, very different way of seeing the world.

None of it fazed Landry. Being broad-minded is a part of who he is, like his skin.

Not being Black and not being white — or being both — didn't burden Landry. It freed him, making him a better football player, and helping him see what others could not.

HAROLD LANDRY III

Landry says he is receptive to different perspectives — the grays in the world — in part because he is mixed-race.

"I feel like everybody in my family was different," he says. "That's honestly why I'm so open-minded to different things."

The only colors he sees on his team are navy, red, silver and Titans blue.

"In the locker room, you really don't see White, Black," he says. "You just see your boy, your teammate. ... My boy Ben or my boy Derrick. If people could see or experience what we're able to experience in the locker room and the love we have for one another, I feel it would be world-changing."

What is Harold Landry?

He's letting us know now.

CORONAVIRUS HAD LITTLE IMPACT ON LANDRY'S OFFSEASON

BY MIKE HOGAN SPORTS ILLUSTRATED AUGUST 3, 2020

Tennessee Titans outside linebacker Harold Landry said it was crazy how things worked out for him this offseason.

When the coronavirus pandemic took the country by storm more than five months ago, team facilities were shut down and in-person, full-team workouts were suspended. The entirety of the NFL's all-important offseason was conducted via Zoom, an online group-meeting application that many didn't even know existed until mid-March.

As a byproduct, players across the NFL and other professional leagues had to come up with their own ways to stay in five-star shape. Some players purchased Peloton bikes and home workout equipment, while others traveled to different states to meet with personal trainers or teammates.

Landry was an exception. He already had all he needed.

"I was actually doing a legit home gym before the whole COVID thing broke out," Landry said during a video press conference Monday. "Then the whole COVID thing broke out and I was already set with the renovations and everything on my house to have my own gym. I'm ready to go."

A second-round draft pick in 2018 out of Boston College, Landry was a starter for the first time last season and was one of two members of the Titans' front seven who started every game.

He led the team with nine sacks and set career-highs with 81 tackles, 28 quarterback pressures, four tackles for loss and two fumble recoveries. He also forced a fumble and intercepted a pass.

HAROLD LANDRY III

Most of Landry's production, however, came in the first 12 weeks of the regular season

Over the course of the Titans' final seven contests (four regular season games, three postseason games), Landry recorded one sack (against Baltimore in the AFC divisional round) and 22 total tackles.

Earlier this offseason, Titans outside linebackers coach Shane Bowen said Landry's lack of production down the stretch of last season was a combination of two different factors.

"I think he is still adamant about developing his body, his strength, his stamina, all of those things," Bowen said in June. "But in my mind, he played too many plays. I've got to do a better job of not putting so much on him in terms of play count. Hopefully we get him at his best when we need him at his best down the stretch."

Landry, while thankful to hear that Bowen had his back, said otherwise.

"I guess I just had a cold spurt," he said "You hate to see it, but it happens. I'm not too worried about that happening this year. I feel tremendous. I'm just ready to go.

"I feel whenever he wants me out there, I should be able to perform at a high level. That's on me. I just need to be able to perform at my best, full go, every single play. I think it has more so to do with me than it does him."

As training camp opens, Landry said he does not feel any added pressure to be more productive in 2020. His hard work and preparation this offseason -- along with his year-to-year development - will speak for him when the regular season commences on Sept. 14 in Denver.

"I'm ready to take that next step. My goal is really when I came into the league, it's just be a better player every single year I come into the league. I feel I took a step from year one to year two and now it's time to

take a step from year two to year three, and I think I'm ready to do that. I've been putting in a lot of work and I'm excited for the season."

HOW TENNESSEE TITANS HAROLD LANDRY BECAME THE RELENTLESS PASS RUSHER OPPONENTS FEAR

BY BEN ARTHUR THE TENNESSEAN OCTOBER 17, 2021

Tennessee Titans coach Mike Vrabel wanted to highlight one play from Harold Landry's dominant performance last week against the Jaguars.

The fourth-year outside linebacker had exploded off the ball. He bent. He cornered. Then he reached with his far arm. The sequence Vrabel described occurred in the fourth quarter.

But Landry didn't record a sack on the play. Not a tackle for loss. Not even a stat. Jaguars quarterback Trevor Lawrence had stepped up into the pocket before Landry could get a hand on him, and scrambled 8 yards before getting tackled by defensive lineman Denico Autry.

In Vrabel's eyes, though, the sequence was Landry's best moment in a game he had a seasonhigh two sacks.

"That is pass rushing in a nutshell," said Vrabel, a former All-Pro outside linebacker. "Your best move doesn't end up being anything that statistically could be measured."

Landry's pursuit ability has made headlines this season.

With Bud Dupree, the Titans' marquee free-agent signing of the offseason, a non-factor to start the season, Landry has been Tennessee's best pass rusher once again. The team's sacks leader the last two years, Landry leads the Titans (3-2) with 4.5 sacks through five games entering a critical AFC matchup against the Buffalo Bills (4-1) on Monday night (7:15 p.m. CT, ESPN).

HAROLD LANDRY III

But what has stood out the most are his pass-rush numbers beyond sacks. He ranks second in the NFL in pressures and hurries. He's also tied for sixth in tackles for loss and quarterback hits, and tied for eighth in quarterback knockdowns.

Landry had a 37.5% pressure rate in the Titans' Week 3 victory over the Colts, according to Next Gen Stats, which was the third highest in a game by any player since 2016 (minimum 30 pass rushes).

Vrabel evaluates pass rushers' impact by how well they affect the quarterback to move, scramble and step into other pressure. Landry has thrived in that regard.

"I think the thing about Harold that helps him more than anything is just his effort," said Titans outside linebackers coach Shane Crow. "He goes really, really hard and puts himself in good positions. And yeah, he's done different things that he's been working on and he'll continue to show that, continue to keep trying new things and come up with a game plan. He goes really hard and he prepares and that's what you're seeing show up."

Where does the relentlessness come from?

Mehdi Abdesmad knew Landry was different right away.

When Landry arrived at Boston College as a freshman in 2014, he was matched with Abdesmad, then a senior and a leader in the defensive line room. The coaches always paired each freshman with an older player.

Landry got to the locker room, pulled all the veterans together and said he was going to be a high draft pick and an All-American. He backed it up by showing up early for workouts. He worked out on Friday nights, when others were partying. He was always first in line during drills with the upperclassmen, unlike other freshmen. And he took to coaching. If he didn't make a big play or made a mistake, he asked what he did wrong.

He achieved what he told the team's veterans he was going to do: he was named a second-team All-American by the Associated Press in 2017, when he led the nation with 16.5 sacks and seven forced fumbles as a junior. He was an NFL second-round pick after his senior year.

"He had that mentality of, 'Why not me?" said Abdesmad, who appeared in two games for the Titans in 2016. "He's all ball. And he was all ball when he was in college."

Cardinals defensive end Zach Allen was a teammate of Landry's at Boston College, a year behind the Titans defender.

During the summer, the BC football team held workouts from morning till noon, and players had down time before class started in the evening. But Allen would see Landry grab a quick lunch and do another intense workout after the one with the team. Then he'd do a third after classes that night.

Seeing Landry's commitment pushed Allen, who credits his former teammate for much of his success.

"He has probably one of the best work ethics I've ever seen in football," said Allen.

Harold Landry's finish stands out

Paul Pasqualoni coached Landry hard. The 72-year-old, a longtime coach at the NFL and college level, was Landry's defensive line coach his last two seasons at Boston College.

Now a special assistant to the head coach at Florida, Pasqualoni challenged Landry to dissect offensive formations and learn the opponent's tendencies. He was taught how to become a true pass rusher, learning footwork as both an outside linebacker and a defensive end. He learned how to play blocks. They worked tirelessly on Landry's burst and speed, the biggest advantage in his game as a smaller edge rusher (6-foot-2, 252 pounds).

Pasqualoni coached the likes of Jason Taylor, DeMarcus Ware, Greg Ellis and J.J. Watt.

They shared a quality that Pasqualoni saw that Landry looked to cultivate in his own game.

"There's three principles of the rush and you're not going to be successful unless you excel at all three," explained Pasqualoni. "So the first principle of the rush is the get off. The focus and the concentration and the explosiveness of the get off. The second principle of the rush is developing your best pitch. Every pass rusher has a best pitch. They have a change-up, but they have a best pitch. They're a lot like pitchers in baseball. The great pitcher in baseball, when it counts, has got his go-to pitch. He's got his change-up. He's got one change-up, he might have two change-ups, but that's probably it. He's got his best pitch and he's got his change-up. ... Then the third principle of the rush is the finish. So without finish, you're not going to be a top-flight pass rusher.

"So Harold understands that for him to be the kind of football player and the kind of pass rusher he wants to be, he's got to develop a relentless finish."

Relentless was hammered into Landry's psyche early in his time at Boston College. Under then-defensive line coach Ben Albert, Abdesmad said, players who stopped running to the ball on a given play were scolded. During film sessions, players caught loafing or slowing down on their rush were given bad grades.

The Boston College defensive linemen referred to themselves as "rushmen." Their identity was to go hard on every play. Everyone was held accountable.

"We never stopped," said Abdesmad.

"That's (Landry's) brand now."

Harold Landry's contract situation

HAROLD LANDRY III

That brand has put Landry in a position to see a nice payday.

He's on pace for career numbers across the board in 2021, the last year of his rookie deal.

"If he keeps producing, you're going to have to factor the franchise tag into the equation," said Joel Corry, a former agent and salary cap expert. "The longer he's productive, the less likely he's going to want to do an extension. If you give him any type of discount, you have to do it before the trade deadline. Otherwise, he's thinking, 'Hey, I'm playing great. I'll just ride this thing out, see where it goes.' So right now would be the best deal you could make given the type of start he's had."

Recent deals for Carl Lawson (three years for \$45 million, including \$30 million guaranteed, with the Jets), Trey Hendrickson (four years for \$60 million, inducing \$16 million guaranteed, with the Bengals) and John Franklin-Myers (four years for \$55 million, including \$30.2 million guaranteed, with the Jets) could be parameters for a new Landry contract.

But the big-money deal the Titans gave Dupree last offseason could factor in, too. Dupree signed a five-year contract worth \$82.5 million, including \$35 million guaranteed, with Tennessee in March. He's appeared in just two games through five weeks, with no sacks or tackles for loss.

"If I'm the agent, I'm looking at it and I'm going like, 'OK, you're paying a guy \$16.5 million (per year) who came back too soon from a knee injury and he's supposed to do what I'm doing," said Corry. "'If my guy is going to be more productive, you have to at least pay him Bud Dupree money or ride this thing out (until after the season). That's what I'm thinking if he's the agent."

On the field, Landry thinks about staying in games.

During the offseason, he reported back to the Titans in "unbelievable" shape, according to Crow, with the mindset of taking every snap he can. He has played 92% of Tennessee's defensive snaps this season, ranking third on the team. He played 94% of snaps last year. He plays multiple positions in Tennessee's scheme.

Landry's mentality is symbolic of how he rushes.

"When I'm out there on the field, I don't want to come off," said Landry. "I want to be out there the whole game, grinding it out."

LEWAN: 'I NEEDED THIS'

BY DAVID BOCLAIR SI.COM SEPTEMBER 26, 2021

NASHVILLE – Taylor Lewan called it a step in the right direction.

The Tennessee Titans left tackle was optimistic that he turned around a terrible start to the 2021 NFL season when he played from start to finish in his team's 25-16 victory over the Indianapolis Colts on Sunday at Nissan Stadium.

The 30-year-old had a relatively uneventful day as part of an offensive line that helped Derrick Henry rush for 113 yards on 28 carries, allowed quarterback Ryan Tannehill to be sacked once and helped the offense hold the ball for more than 34 of the contest's 60 minutes.

That, in its own right, was eventful. After all, Lewan looked overmatched at times in a Week 1 loss to Arizona and did not make it out of pre-game warmups in Week 2 at Seattle due to an issue with his right knee that prompted the club's medical staff to scratch him.

"I felt like my old self mentally," Lewan said after the game. "I was moving a lot better. My pad level was a whole lot better. I was definitely more explosive and stronger.

"... I needed this more, I think, than the team needed this. I needed (Sunday). I needed to see that I could go do it, be left on an island again and be able to block and go do those things, run left and be able to sustain a block and get movement. (Sunday) was a great day."

The Arizona game was his first (outside of a brief preseason appearance) since Oct. 18, 2020 when he sustained a torn knee ligament that ended his season after just five games. It was, by his account, the first serious injury of his life and the subsequent reconstructive surgery was – by far – the most significant medical

TAYLOR LEWAN

procedure he had experienced. From there, he embarked on the long road to recovery.

Throughout the offseason, Lewan talked often about how he seized the opportunity to not just work on his knee but on his entire body. He asserted that he was in peak physical condition, a claim he admitted Sunday was an attempt to try to speak something into reality.

"(Sunday) was the first day, like man, I feel like myself again," he said. "... When I got into trouble in Week 1, when I watched the film, I was doing a lot of things that were very uncharacteristic of myself.

"... It's been a really, really hard journey. A lot harder than I thought it was going to be."

To make matters worse, he took a mental beating when fans at Nissan Stadium booed him in Week 1 as he returned to action after having missed a couple second-half series to deal with cramps.

"I'm coming back from the ACL, 10 months, a physical process and – yeah – I wasn't playing well," Lewan said. "That was a really hard game to get over emotionally, mentally. ... I really wish I could articulate just how difficult that was. It was hard to hear the fans after seven or eight years, with as much as I've tried to do for the city, boo when I came back out there.

"... I was like, 'Damn, that's crazy how fast they turn."

Then whatever doubts he carried with him into Week 2 were compounded when he could not make it through the warmup. He said that he hyperextended his knee, the same one on which he had surgery, and heard a pop.

Doctors pulled him from the lineup because they did not have enough information about what happened, he said. When preparations began for the game with Indianapolis, he had been cleared and made it through the practice week without incident. Lewan is not ready to say that he is back to the form that earned him three straight Pro Bowl invitations from 2016-18. But he did not feel any pain in his knee against the Colts, and he did feel the love from the fans who watched the Titans win a home game against their chief division rival for the first time since 2017

"It's going to be a cool process because I'm just going to get better every single week," Lewan said. "Not only mentally, but physically I'm going to get better too."

It's not as if things could have gotten much worse.

TITANS DRAFT PICK TAYLOR LEWAN THE FAMILY DAREDEVIL

BY DAVE BIRKETT DETROIT FREE PRESS MAY 9, 2014

NEW YORK — Before he grew into his 6-foot-7, 309-pound body and became one of the best offensive linemen in the country, Taylor Lewan fashioned himself as a future X Games star.

Lewan, the Michigan offensive tackle who's expected to be a high first-round pick in today's NFL draft, spent part of his youth growing up in Cave Creek, Ariz., riding dirt bikes on his family's 12-acre ranch and at an amateur motocross track in the desert the locals call The Watering Hole.

"Taylor, actually, believe it or not, was an unbelievable dirt bike rider," said Bryce Lewan, Taylor's 19-year-old brother. "My dad actually made him quit because of football 'cause he didn't want him to get injured or anything like that. That was actually his passion before anything else. Riding dirt bikes and being a country boy."

Lewan said he started riding dirt bikes as a 5-year-old when his grandfather got him a Yamaha PW50.

The Tennessean's Titans Insider talks about the team's first-round draft pick, Michigan tackle Taylor Lewan. The Tennessean

By the time he was 16, he had three bikes and he spent most of his downtime tooling around the desert, riding trails and navigating step-ups — changes in elevation — that sent him soaring 100 feet or more in the air.

"There's something about taking off just riding, going 125 feet and everyone's just like, 'Oh my god, you're in the air and you're a couple stories up.' "Lewan said. "That's crazy. I love it."

TAYLOR LEWAN

The family daredevil, Lewan said he mastered a few basic tricks as a teenager, including jumping off and getting back on his bike in the air.

"I never could backflip or anything like that, but I thought I was pretty damn good," he said. "They had some pretty crazy jumps out there. I broke my wrist once, I had all these scars on my chin from it, a couple separated shoulders once in a while, but you always come back. It's great. Puked blood a couple times. It's exciting."

These days, Lewan doesn't ride bikes anymore, though he said he wants to again after his playing days are done, and gets on a motorcycle only when his good friend Nick Bennett, one of two buddies he brought to New York for the draft, lets him ride his Harley around the block.

Lewan, who started 48 games at left tackle for the Wolverines and took predraft visits to the Lions, Rams, Giants, Falcons and Cardinals, said his fun-loving nature shouldn't be confused with a wandering eye from football.

"I mean, if you watch me play football, I'm so determined to be successful, I'm so determined to be that No. 1 guy," he said. "Those are the things I care about. I'm sitting here maybe being the first, second or third tackle taken off the board right now and personally that (ticks) me off.

"I'd rather be the worst tackle in the draft than the second best just 'cause I hate it when you're that close and somebody has to say, this guy's better than you. This one guy's better or this two guys (are) better than you. And that's not to take away from them because they are phenomenal guys. Everything about them are great. It's just one of those things."

Lewand is rated the second- or third-best offensive lineman by most draft analysts, behind Auburn's Greg Robinson and Texas A&M's Jake Matthews. Both Robinson, a mauling run blocker, and Matthews, a polished pass protector and the son of Hall of Fame lineman Bruce Matthews, are in the mix to go second overall to the Rams.

NFL Network analyst Mike Mayock said Lewan is a "finesse" player, but projects him to go sixth overall to the Falcons.

"He's a great athlete," Mayock said.
"He tested as well or better than any other tackle at the draft. I'd like to see him be able to finish a little bit more in the run game, but what I like about him is his athletic ability."

Lewan said he doesn't just want to test better than his fellow tackles, he wants to be better than them when all is said and done.

"I would never sit here and tell anybody that I think I'm second best at anything I do just 'cause that's the competitive nature of everybody here," Lewan said. "Off the field, am I fun loving guy? I love to be around all my friends and do certain things. Yeah, it's great. It's awesome. Always have a smile on my face.

"But as soon as I step between the lines it's not like that. When I watch film, it's not like that. When I go to practice, it's not like that."

TITANS 'HYPED UP' TO GET TAYLOR LEWAN'S BIG PERSONALITY BACK

BY TURRON DAVENPORT ESPN AUGUST 14, 2021

NASHVILLE, Tenn. -- The 2020 season turned out to be another strong one for the Tennessee Titans' offensive line, but that doesn't mean the team was the same without left tackle Taylor Lewan.

The three-time Pro Bowler made it through four games in 2020 before suffering a torn ACL in the Titans' 42-36 win over the Houston Texans in Week 6. Lewan went down in the second quarter and was out for the rest of the season.

"He's a big personality, the life of the party so to speak," offensive line coach Keith Carter said. "From an energy and juice standpoint, that's really important. You need that. He's a big help getting over those hump days."

The Titans pressed on in 2020 without Lewan, winning the AFC South division title, fueled by running back Derrick Henry becoming the eighth NFL player to rush for more than 2,000 yards. Accomplishing such big things hardly meant Lewan's impact wasn't missed.

"Taylor is a large part of what we are doing here," coach Mike Vrabel said. "He does have some energy and excitement. He has been locked in, and he has done everything that we have asked him to do in his return."

They say "absence makes the heart grow fonder." That was exactly the case for Lewan and his relationship with football.

"I have a newfound appreciation for the game," Lewan said. "I've never been excited in my life just to practice. I'm just really happy with where I'm at and fortunate to be as healthy as I am."

TAYLOR LEWAN

Lewan was so eager to put the work in that his legs were sore after reporting to camp early to help out some of the younger offensive linemen.

"It's nice to feel the pains of football. I missed it all," Lewan added.

According to Lewan, there were points when he wondered if he'd be the same player on the field again or if he would be strong enough to play. He had no idea how the recovery process was going to be because it was his first time requiring surgery after an injury.

Lewan says he attacked each day like it was a new opportunity to get better, even the days when he didn't want to get out of bed because he was hurting. Lewan said he kept a journal where he'd log what he wanted to accomplish every day. That helped him reset and get through some of the down periods.

As the Titans enter their third week of camp, Lewan says he feels like the same person he was before the knee injury. A lot of that comes from what he calls "an amazing" team that he put together to help him through the rehab process.

His workload has steadily increased to the point where he's taking reps in the team period and going full tilt. Initially, Lewan's reps would conclude on contact. Now it's all the way through the whistle.

Having missed so much time, Lewan is eager to get back on the field. But he has trust in the coaching and training staff to bring him along at the correct pace so he can be ready to go for the season opener against the Arizona Cardinals. There was a time when perhaps things wouldn't have gone so smoothly.

Carter and Lewan didn't exactly hit it off when the two started working together in 2018. Carter admits he came in full of "piss and vinegar" to set a tone with the group. Lewan said there was some resistance, but ultimately Carter has helped elevate his game to another level.

"You go from a guy like [former Titans O-line coach] Russ Grimm, who's a relaxed guy, the type that maybe would have a beer in the morning," Lewan said. "Keith is a high-strung dude. It's a big change. I've never done a good job with authority, and he's definitely an authority figure, so that was a hard thing for me to handle. But I really appreciate Keith and what he's done for this team, especially this offensive line."

Now Lewan and Carter have an excellent relationship to the point where the veteran tackle is a player the coach relies upon to reinforce executing specific techniques and bringing energy to practice.

Lewan can be heard cheering on players and talking trash with the defense. There's a different emotional level when Lewan is on the field.

That stems from when Lewan was in high school playing nose tackle. He posted a video on YouTube of himself playing, thinking it would get him a scholarship. Instead, it brought criticism from a teammate, who said he goes hard only every once in a while.

Lewan vowed to never have his effort questioned again. He wants his energy to rub off on his teammates.

"It's juice, man," Lewan said. "You have millions of people watching, and you have an opportunity to put something on film that everyone around the league is going to judge you for. I love playing football and taking a guy and throwing him to our sidelines and dudes get hyped up."

TAYLOR LEWAN

###

LEWAN DONATES \$10K TO HIS ARIZONA HIGH SCHOOL

BY DAVID BOCLAIR NASHVILLE POST OCTOBER 18, 2017

Taylor Lewan's first Pro Bowl appearance was worth something for his high school. Thousands of dollars, in fact.

Cactus Shadows High School (Cave Creek, Az.) announced this week that it received a \$10,000 donation from the Tennessee Titans left tackle. The money will be used for athletics upgrades, including "new banners for the stadium, an industrial washer and dryer as well as other miscellaneous equipment."

Members of the winning team at last year's Pro Bowl (the AFC beat the NFC 20-13) received grants from the NFL Foundation, which could be directed to their high school or youth football programs.

"During our meeting Taylor was an absolute gentleman and really enjoyed the changes to our campus," Jim Swetter, assistant principal of operations and athletics, said in a prepared statement, according to the Scottsdale Independent. "He said he was going to donate the \$10,000 to us because Cave Creek is home. We are very grateful for his generosity and his desire to help Cactus Shadows."

Lewan, one of five Titans players named to the 2016 Pro Bowl, was an all-state football player at Cactus Shadows. As a senior, he helped his team reach the state championship game.

"When students bond with their school, their desire to come back and give back drastically increases," Dr. Steve Bigbee, the school's principal, said. "We are so happy that Taylor felt that bond while he was here as student/athlete and we are grateful that he chose Cactus Shadows to be the recipient of his gratitude."

TITANS MAKE TAYLOR LEWAN RICHEST OL IN NFL HISTORY, GIVE HIM \$80M, FIVE-YEAR EXTENSION

BY WILL BRINSON CBSSPORTS.COM JULY 27, 2018

The offensive tackle won't be holding out now, that's for sure

One of the concerns for the Tennessee Titans this offseason was making sure offensive lineman Taylor Lewan got into camp, paid, happy and not holding out. Lewan's been a stud since he was drafted in the first round of the 2014 NFL Draft, the anchor for the Titans physical running game. And he's being rewarded with a monster deal that will make him the richest offensive lineman in NFL history.

The Titans announced the extension on Friday morning.

And per Adam Schefter of ESPN, the contract is a whopper, worth a total of \$80 million over five years. That's a very stout \$16 million per year to protect Marcus Mariota's blindside, which easily eclipses the top tackle valuation on the market right now (Nate Solder got \$15.5 million per year and \$62.5 million total from the Giants this offseason).

Per Ian Rapoport of NFL Media, there are \$50 million "in guarantees" with the deal. Flash the giant red siren for verbiage purposes: that does not mean \$50 million guaranteed. But you can bet there's a substantial amount of guaranteed money built into this deal.

TAYLOR LEWAN

It isn't a no-brainer move for the Titans, but it's pretty close. Lewan made the Pro Bowl the last two seasons and is the tone-setter for a pretty close-knit group of offensive lineman in Tennessee. He's a nasty, physical presence in the run game, and with the addition of Dion Lewis alongside Derrick Henry, you can bet the Titans want to be aggressive in the run game.

WHAT'S IN A NAME? ALL YOU NEED TO KNOW ABOUT RACEY MCMATH

BY MICHAEL HOGAN SI.COM MAY 4, 2021

Racey McMath. What a name.

But it's not just some random moniker. It is one that has meaning and significance.

When his mother was pregnant with him, she decided that would be his name because he consistently moved around.

"It felt like he was just racing in my stomach, so we said, 'Ok, that's going to be his name – let's call him Racey," his mother told LSU, where McMath played three collegiate seasons.

A sixth-round pick, McMath is one of two wide receivers the Tennessee Titans selected in the 2021 NFL Draft. And while how he got his name is probably the one thing everyone wondered upon his selection on Saturday, the 6-foot-3, 224-pounder is an interesting prospect for the Titans for many reasons.

Here are five things to know about one of the Titans' newest wide receivers:

He played with some of the best young wide receivers in the NFL. At LSU, McMath did not produce massive numbers on offense. He caught only 33 passes for 522 yards and four touchdowns in three seasons.

A lot of that had to do with the fact that he sat behind Minnesota Vikings star receiver Justin Jefferson, Cincinnati Bengals rookie Ja'Marr Chase and Carolina Panthers rookie Terrace Marshall Jr. Jefferson and Chase were first-round picks in 2020 and 2021, respectively, and Marshall was a second-round pick this year.

RACEY MCMATH

"To be honest, those guys, they are just great players," McMath said. "There were just kind of ahead of me and I learned from those guys and we always competed at the end of the day. I can't say that I didn't work hard or anything like that and that I didn't know what I was doing. But it was just something that happened. I know that everything happens for a reason and just waiting for the next step."

He shares a close relationship with Titans cornerback Kristian Fulton. Funny enough, McMath and Fulton, who the Titans selected in the second round of last year's draft, were college roommates. By now, Fulton has presumably welcomed his friend to Nashville.

"I'm pretty sure after things settle down I'm going to call and talk it up with him," McMath said shortly after he was picked. "That was my roommate at LSU, so we are closer than close."

McMath is a capable special teams contributor. While the Titans would like to see McMath develop as a receiver, he first will need to make an impact on special teams to make the roster and see action on game day.

Coach Mike Vrabel said the one thing that stood out about McMath in the pre-draft process was the high degree of "speed and violence" with which he plays.

"I feel like it is how I use my speed. I have the size," McMath said. "I play with a physical edge to the game, but I know my speed is a big thing in my getting up and down the field and making those plays."

He developed as a special teams contributor at LSU under Greg McMahon, who has been coaching that unit for more than a decade for numerous collegiate programs and the New Orleans Saints (2008-2016).

"Coach McMahon gave me the opportunity. He stayed on me. I always asked him questions and he always just gave me pointers on being a great special teamer because he saw the potential I had, and he always pushed me," he said. "He was the hardest on me at practice because he saw the potential. If I made a mistake, he would let me have it. I just know that was him wanting the best out of me because he saw the potential I had."

He's a champion. McMath helped lead his high school, Edna Karr, to a Louisiana state championship in 2016. As a sophomore at LSU in 2019, he contributed to a Tigers team that did not lose a game en route to dominating Clemson in the 2019 National Championship game.

A big-name connection. McMath had four touchdown receptions for LSU. He caught two of them from Heisman Trophy winner and 2020 No. 1 overall pick Joe Burrow, who now plays for the Bengals.

'HE KIND OF REMINDS ME OF JULIO': TENNESSEE TITANS' RACEY MCMATH FLASHING OFFENSIVE POTENTIAL

BY BEN ARTHUR THE TENNESSEAN AUGUST 6, 2021

In spring 2019, Racey McMath was frustrated at LSU.

He aired his grievances with coach Ed Orgeron. He spoke with special teams coordinator Greg McMahon, too. Then a rising junior for the Tigers, McMath didn't want to leave Death Valley.

But in an LSU wide receiver room loaded with NFL talent, he craved more opportunities on offense.

"He was never out the door," LSU wide receivers coach Mickey Joseph told The Tennessean. "He was ready to roll, but he just wanted to get more reps because he wanted to prove to us that he had some receiving skills and that he just wasn't a special teams player."

McMath has flashed that receiving ability in his short time with the Tennessee Titans.

The rookie sixth-round pick has turned heads early in training camp with his play in one-on-ones and team periods. Last week, McMath had one of the highlight receptions of camp so far: using his 6-foot-3, 217-pound frame to get position and high point a back-shoulder throw down the sideline against tight coverage. His impressive physical tools for a wide receiver and speed – he ran a 4.35-second 40-yard dash at LSU's pro day – have popped at Saint Thomas Sports Park.

What he's displayed offensively, coupled with his special teams reputation as a gunner, have made him an early favorite to crack the Titans' 53-man roster.

Tennessee Titans head coach Mike Vrabel talks with wide receiver Racey McMath (81) during a

RACEY MCMATH

training camp practice at Saint Thomas Sports Park Thursday, July 29, 2021 in Nashville, Tenn.

"He is fun to coach, man," Titans coach Mike Vrabel said last week. "He just keeps getting better. He has a unique skill-set. He is big. He is fast. He is coachable. Again, he takes a rep over there in the open field tackling drill as a receiver. Obviously, we are projecting him for a major special teams role, so he goes over there and is taking reps in the open field tackle on defense. Takes the coaching, doesn't miss a beat, bounces around."

Added McMath: "The more plays I make, it gives me more confidence. That's what I'm trying to do. Make more plays and play (with) more confidence and play faster out there."

Titans star receiver A.J. Brown couldn't resist the urge to compare McMath's receiving potential to another new teammate of his: Julio Jones.

"I don't want to say this, but he kind of reminds me of Julio," Brown said last week, cracking up as reporters furiously wrote down his comment. "That's the upside I think he has in him."

Tennessee Titans wide receiver Racey McMath (81) warms up during a training camp practice at Saint Thomas Sports Park Friday, July 30, 2021 in Nashville, Tenn.

LSU coaches always saw that upside, too.

McMath made his mark with the Tigers as a special teamer – "Probably the best in the SEC, or at least that's what our opponents communicated to us," McMahon said – but Joseph always believed McMath stacked up with the other future NFL players in the receiving room, which was headlined by the Vikings' Justin Jefferson (who broke the NFL's rookie record for receiving yards last season) and the Bengals' Ja'Marr Chase (the No. 5 pick in the 2021 NFL Draft).

Other pros who overlapped with McMath's tenure included 2018 second-round pick D.J. Chark (Jaguars), 2021 second-rounder Terrace Marshall Jr. (Panthers), 2018 sixth-rounder Russell Gage (Falcons) and 2020 seventh-rounder Stephen Sullivan (Panthers).

McMath posted an underwhelming 33 catches for 522 yards and four touchdowns at LSU (34 games). Overshadowed most of his career, he finally became a starter as a senior, but played just six games because of a hamstring injury.

Joseph believes he would've been drafted higher if he didn't get hurt.

"Racey was in that room, but let me tell you something: We never blinked one time when we had to put Racey in the game," Joseph said. "Yes, he was in a talented room. But he was also talented. ... Y'all seen him (in Nashville). That stuff don't just happen overnight. That's stuff you're born with. We can only do so many drills here at LSU. I go back to his competitive nature. He never backed down in practice from anybody. He was going against first-, second-round corners. It never got too big for Racey."

LSU wide receiver Jontre Kirklin (13) celebrates his touchdown with wide receiver Racey McMath (17) during the third quarter at Vanderbilt Stadium Saturday, Oct. 3, 2020 in Nashville, Tenn.

Joseph appreciated McMath's willingness to accept his role. And his humility stood out.

On Thursdays during game week, he never rehearsed touchdown celebrations with his LSU teammates. He preferred not to think about them until he scored. McMath was a quiet kid with a "warrior" mindset, Joseph said.

"He was going to fight to the end, and that's one thing I know about him," Joseph said. "Even with Ja'Marr Chase and Justin Jefferson and Terrace Marshall being there, I know if I had to be locked up in a closet with somebody (or) if we

RACEY MCMATH

were playing streetball, I'd pick Racey. I'm sure Ja'Marr and Jefferson and Terrace, they'd all tell you that. He's just a guy with some grit and gets after you."

Joseph can see McMath having a 10-year career in the NFL.

"If you're going to be a third receiver or a fourth receiver, you better be able to play on (special) teams," Joseph said. "He can play on all four (special teams units) and give you 25-30 snaps a game (on offense) at full speed.

"He just sticks it out. He's got some grit. He's going to give (the Titans) everything he got."

TITANS ROOKIE ELIJAH MOLDEN'S GOAL? PROVE HIS NFL VETERAN DAD'S HARD WORK PAID OFF

TURRON DAVENPORT ESPN JUNE 20, 2021

NASHVILLE, Tenn. -- Elijah Molden was still in high school when then-University of Washington defensive coordinator Jimmy Lake started teaching him the Huskies' scheme. Lake received a call from Molden's mother, Christin, saying the young defensive back had sketched out pictures of the defense he had learned and covered his bedroom wall with them like posters.

"This guy means business," Lake thought to himself.

That's the impression Elijah, who was taken by the Tennessee Titans in the third round of the 2021 NFL draft, often leaves on those when talking about football. After all, playing cornerback is the family business. His father, Alex, was selected by the New Orleans Saints with the 11th pick in the 1996 draft and went on to play eight seasons with the San Diego Chargers and Detroit Lions.

"It wasn't like, 'You're going to get to the NFL or else.' But it was kind of just assumed that I would get here," Elijah said.

Elijah's path to the NFL was created in part by a great understanding of football passed along from his dad, who spent countless hours breaking down film and coaching his son from a young age.

Growing up Molden

Elijah is the second oldest of Alex and Christin's eight children. Each of them was given a development plan. It started with gymnastics to learn balance. Then they transitioned to soccer to work on foot quickness and changing speeds.

ELIJAH MOLDEN

After that, the Molden kids were allowed to play whatever they wanted -- not just football.

"Just because Daddy played doesn't mean you have to," Alex told his children. "But if you do, I got the playbook."

Elijah's love for football was sparked early when he was able to go into the Chargers' locker room with his dad. He got to hang out with greats such as running back LaDainian Tomlinson, linebacker Junior Seau and safety Rodney Harrison.

Watching his father run out of the tunnel before games to blaring hype music made Elijah want to follow in Alex's footsteps.

"There wasn't a day where I woke up and didn't want to be a football player," Elijah said.

He started asking detailed questions about football in the fourth grade. Alex wasn't surprised because he could see Elijah's passion and competitive spirit growing.

The next year, Alex and Christin allowed Elijah to play tackle football a year earlier than they had planned because Elijah needed that physical aspect of the game. His speed and strength stood out.

"I would get giddy," Alex said.
"[Elijah] was using stiff-arms, blowing kids up. He was having so much fun. When he put on the pads, it was just like me when I played. It gave him so much freedom."

Breaking down film with Dad

Elijah initially wanted to play running back because he loved Adrian Peterson. But Alex encouraged him to play defensive back once he got to the eighth grade, knowing he could begin to share his knowledge and experience.

"I had to approach him," Elijah said of Alex. "He'd never just show me. He was hands-off until I showed him I wanted to know."

Alex wanted his son to think like an eight-year NFL veteran rather than an eighth-grader. Unlike typical fans, the two didn't take in a football game in a few hours. Watching games turned into a four- or five-hour session.

"I would pause it after a big play and ask him if he knew why it happened," Alex said of their film study. "I'd explain to him what the DB's read was. You have to learn the reads and the keys. I would break things down like route patterns.

"When [opposing offenses] get to the 50-yard line, what are you thinking? I'm telling him, 'They're going to take their shot.' When you get 3-on-1, what are you thinking depending on what receiver is on the field side? They're trying to isolate. That really helped with football IQ, having him watch film and break down what the receiver or offensive coordinator was thinking. It's all about tendencies."

This is where the foundation of Elijah's football knowledge was built, which impressed the Titans in pre-draft interviews.

"I think he's been raised well. He was just really intelligent," GM Jon Robinson said after the Titans selected Elijah in the draft. "He knew about our football team. He had prepared for the interview by watching our football team. He spoke highly of how we played and the effort and the finish with which we play."

How Elijah ended up in Lake's hands

Alex got to coach Elijah as his position coach at West Linn High School in Oregon. One of his proudest memories came when Elijah was only 14 and locked down an opposing team's wide receiver who had been offered a scholarship to Arizona. When Elijah was a freshman, he got his own scholarship offer from Oregon, his father's alma mater, after attending one of the school's football camps.

Other offers followed.

When he was a junior, Elijah was offered a chance to visit the University of Washington and watch spring ball on an unofficial visit. Alex didn't think the long drive to the Seattle area was worth it -- especially since the school was a Pac-12 rival of Oregon's. So Elijah and his mother took the three-hour drive without him.

They were blown away by the campus and the program, so they arranged another visit, with Alex this time. Everything changed for Alex after he met Lake. Suddenly, the idea of turning over the keys to Elijah's success to his alma mater's rival wasn't such a bad idea.

"[Lake] broke down film, and the attention to detail was on another level," Alex said. "Also, the success he had with defensive backs made me realize this was the perfect breeding ground. He coached in the NFL. That set off bells with me. Yeah, I would have loved for [Elijah] to be a Duck, but it was a perfect scenario for him to go there."

Lake, who coached defensive backs in the NFL for the Tampa Bay Buccaneers (2006-07, 2010-11) and Detroit (2008), sold them on Washington's track record with defensive backs, such as NFL first-rounders Kevin King and Desmond Trufant.

"There was already proof in how we developed those guys, how they moved on and were successful in the NFL," Lake said. "Alex knew a lot of the guys that I had coached in the NFL and those guys being All-Pros, one of which was a future Hall of Famer in Ronde Barber, so he respected the process."

Lake, who's now the head coach at Washington, said Elijah was one of his favorite recruits to watch on film. He loved Elijah's physical ability and leadership, noting how the team would "sway with however Elijah was playing."

Elijah's inquisitive side came out as well. He asked detailed questions

ELIJAH MOLDEN

about the Huskies' techniques and scheme. Lake was impressed that Elijah wanted to know what everyone around him was doing in addition to what his own duties were.

"He prides himself on learning every detail of the defense," Lake said. "You could see that he was a football junkie. When you got him on the phone, you could tell that he had a passion for playing."

Another Molden's NFL journey begins

Elijah developed into a top NFL prospect, finishing with 153 tackles (seven for a loss), five interceptions, 19 passes defended and four forced fumbles in 36 games at Washington.

"With what I taught him and what Coach Lake taught him at UW, he was seeing things at a totally different rate of speed," Alex said.

NFL scouts saw Elijah as one of the best nickel defenders in the 2021 draft class.

ESPN NFL analyst Louis Riddick jokingly referred to Elijah as the "Jedi of the slot" because of how well he played the nickel position.

"It's Luke Skywalker-type stuff. He can see all of these things, but there's never any panic," Riddick said. "There's a lot of chaos around him, but he's in control. That to me signifies a guy who's really dialed in to the game at another level. He comes from great bloodlines, and that stuff transfers. He'll quickly adapt to the pro game."

Making it to the NFL was always Elijah's goal, but the rookie said he isn't satisfied. For him, it's time to make sure all of the hard work his father poured into him pays off.

Elijah's message to his dad for Father's Day shows how much all of the lessons mean to him.

"Thank you for letting me live out my dreams and always giving me advice, keeping things in perspective," Elijah said. "When I step on the field, I can do what I do because of you, and when I'm off the field too. I appreciate that, and I love you!"

TITANS CEO BURKE NIHILL: MORE BIG EVENTS ON THE HORIZON AT NISSAN STADIUM, POSSIBLY EVEN A SUPER BOWL

BY MARQ BURNETT NASHVILLE BUSINESS JOURNAL JULY 27, 2021

With live events returning and football season on the horizon, Nissan Stadium has a packed calendar.

This weekend, Garth Brooks will take the field for a sold-out concert event.

Next week, the Big Machine Music City Grand Prix will take over the campus for a festival of racing, music and entertainment.

With Nissan Stadium serving as the paddock for the race, the 2.17-mile track will run across the Korean Veterans Memorial Bridge into downtown Nashville and back.

Looking ahead, there's also the World Cup qualifying match and the NHL Stadium Series.

We spoke with Titans president and CEO Burke Nihill about Nissan Stadium's wide variety of upcoming events, his thoughts on Oracle coming to Nashville and more. Here is our Q&A, edited for length and clarity.

What made you want to do more big events at Nissan Stadium?

It wasn't long ago Nissan Stadium hosted football games, CMA Fest and maybe something else if someone wanted to put on a concert at the stadium.

The last five or six years, we've really started to see not just the football team, but also the venue as something of a community trust. We have the ability, but also the responsibility to deliver great events to Nashville and Middle Tennessee.

BURKE NIHILL

We've put a lot of emphasis on making that a great venue for promoters to want to come and put on their event. It's starting to bear fruit.

There's a wide variety of events as well.

It is. It's a lot of fun. When you have a venue like ours, not just the capacity, but the centrality of its location being right across from downtown, it does open up the possibility to have a variety of events. We're certainly going to host as many football games as we can; Titans games, TSU [Tennessee State University] games, Music City Bowl. We're always open to hosting even more football games than that.

We love hosting soccer matches for Nashville SC this year and last year. Also international soccer games with the World Cup qualifier coming up in September.

Clearly this is Music City so we're going to host as many concerts as we can host working around our busy schedule.

It is really the more creative, diverse events that make it fun. ... This year, we have the Music City Grand Prix. I think the whole city is excited to see our parking lots and parts of downtown turned into a race track, so it's exciting.

Are there any events you're still after?

We are challenging ourselves to think differently and be innovative. At some point, maybe that means self-promoted events or festivals.

Racing around the gridiron: Nissan Stadium to be on full display during the Music City Grand Prix

We are scanning other venues of our size to see what other events they've had that are a bit outside of the box that we've never had a chance to host ourselves.

Stay tuned. I definitely can see some oddball events coming to the stadium in the next couple of years.

From a business standpoint, how does Oracle coming to Nashville impact Nissan Stadium and the Titans?

Oracle will be our neighbors on the East Bank. It's exciting to have a business the caliber of Oracle's not far down the East Bank.

In terms of the direct impact, we're hoping that a lot of those people who get those jobs become Titans fans and that we can deliver the types of non-Titans events at the stadium that would interest them so that they can see Nissan Stadium as a big part of what's great about Nashville.

What's the financial state of the team as recovery from the pandemic continues?

Last year was not a banner year for a lot of companies, and ours is certainly in that category. We're excited to hopefully host a full stadium of Titans fans this coming year, and to get back to the normal swing of things.

How do you view your role as sort of a spokesperson for the city and the team's role in the community? Do you feel like you're one of the faces of the city?

I don't know if I'm a face of the city, but we, as an organization over the last five years since Amy has become controlling owner, we've tried to become community leaders and reemphasize service in our communities.

Last year was a terrible year for the world, but it was a particularly bad year for Nashville. You add on the tornado and the Christmas Day bombing. Our initial reaction to that as an organization is that it's our responsibility to lead and let the community see us show up in meaningful and tangible ways to hopefully inspire the community to support each other, which is what people love to do here in Nashville.

Prior to Steve Underwood stepping down, he mentioned that the organization would be pursuing hosting a Super Bowl in the city. Is that still a goal of yours?

Absolutely. Certainly the stadium is going to need some work to get into Super Bowl worthy condition, but that's absolutely something we'll continue to throw our hat in the ring for in the coming years.

We think the NFL saw first hand what Nashville could do in terms of big events when the draft came in 2019. I know that they were impressed. When the stadium is ready, we're going to throw our hat in the ring for a Super Bowl or two.

What can you share about the stadium renovations?

Back in December, we announced with the mayor that we were having conversations about what's next for the stadium. At that time, we mentioned that we were going to be entering a phase where we would talk with the community about what they would like to see at the campus and that we were going to talk to our fans about what they wanted to see at the stadium.

That process is well under way. This is not the sort of thing that's a regular occurrence. We're going to measure twice and cut once. We continue to have conversations with the city.

They've been very positive conversations, but these things take time, especially the conversations with the community. ... Hopefully in the next few months we'll have more tangible progress that we're able to share, but at this point there's no breaking news.

What are you hearing during those conversations with the community?

A lot of what it comes down to is that our campus is really precious real estate. As you mentioned, Oracle is moving 8,500 jobs down the East Bank.

There's a real desire on the city planner's part and our part to get this right, to engage the riverfront in

BURKE NIHILL

more meaningful ways, to get public amenities right and to ultimately create the sort of neighborhood that Nashvillians today and 50 years from now will be proud of.

HOW TENNESSEE TITANS PLAN TO HELP THOSE AFFECTED BY DEADLY FLOOD IN WAVERLY, HUMPHREYS COUNTY

BY BEN ARTHUR THE TENNESSEAN AUGUST 25, 2021

Tennessee Titans president and CEO Burke Nihill announced that the franchise will make a \$50,000 donation for flood relief in Waverly and Humphreys County.

The Titans also have offered up Nissan Stadium for the Waverly Central football team, which saw its football complex destroyed by the devastating flooding that rocked Middle Tennessee on Saturday.

Nihill unveiled the Titans' plan to help at the team's Kickoff Luncheon on Wednesday.

"We've been working really hard over the last three days to figure out how we can have the most impact," Nihill told reporters. probably issue a press release with more details, but among things that we plan to do is have a large financial contribution, probably \$50,000. We also plan to support the community in more tangible ways as well. We've been connecting with (Waverly Central's) high school coach. As you've probably read, their facilities were devastated. Their equipment is damaged. So we're working with our partners, with vendors to try to see what gaps we can fill in.

"In terms of the equipment, looking to potentially give them some washers and dryers for their equipment room. And thinking of even bigger things. We're planning to offer them the opportunity to play a home game at Nissan Stadium, seeing as though they're not going to be able to play home games at their own stadium this year. More details to come."

At least 19 people have been killed in the flood, and one person is still

BURKE NIHILL

missing, officials confirmed to The Tennessean on Wednesday.

Tennessee Gov. Bill Lee on Wednesday signed a major disaster and state of emergency declaration for Humphreys County, which frees up state aid for residents impacted by the flooding.

Titans coach Mike Vrabel on Tuesday said his thoughts and concerns are with the people of Waverly.

They've lost family members. They've lost homes," Vrabel said. "Wanted to thank the first responders. ... Our team, our organization, our thoughts and our prayers are with everyone that was affected by the floods."

MORE THAN A HALF-CENTURY LATER, TITANS QBS COACH PAT O'HARA MEETS HIS BIRTH MOTHER IN "LIFE-CHANGING EXPERIENCE"

BY JIM WYATT TENNESSEE TITANS AUGUST 12, 2021

NASHVILLE – Titans quarterbacks coach Pat O'Hara has lived a blessed life, involved in a game he loves, surrounded by people he loves, for as far back as he can remember.

But it the back of his mind, as an adoptee, there was always something missing.

Until just recently.

Born and raised west of downtown Los Angeles, O'Hara was a star quarterback at Santa Monica High School. From there he attended USC, where he played well enough to be selected in the NFL Draft.

As a player, O'Hara spent 16 seasons on teams in the NFL, the Arena Football League and the World League. Over the years, he's also appeared in movies about football, including The Waterboy, Any Given Sunday, and The Game Plan.

He's also a long-time coach.

Today, O'Hara in his fourth season coaching QBs for the Titans, where he tutors veteran Ryan Tannehill and the team's other quarterbacks. His life-long passion for the game – and the profession – is evident from his many coaching stops, which began in high school and continued from the AFL to eventually the NFL.

Without question, O'Hara's football journey has been a long and rewarding one.

And so, too, was his search for his birth mother.

It's a search that recently ended for O'Hara, in life-changing fashion.

PAT O'HARA

And the 52-year-old O'Hara is proud to tell his story.

"I could write a book on it," O'Hara said with a smile. "It is hard to describe the feeling, especially at my age, to find out now. I don't know if it has taken a huge load off my shoulders, but I feel different in a positive way.

"You always wonder as an adoptee about things, and it is hard to explain unless you are an adoptee. But my experience has definitely been a great one, and I have a whole new respect for not only my birth mother, but my mom and dad, who are no longer with us. They were amazing people, and I wish that they could have been a part of me meeting my birth mother."

During a social media post on July 11, O'Hara posted a picture with his birth mother, with the following caption:

"It took half a century to find and connect with this amazing woman. So blessed and thankful to meet my birthmother who is beautiful inside and out. The strongest person I've ever met. Thank you for giving me life and accepted me after all these years...I love you! #ImAnAdoptee"

Following a recent training camp practice, O'Hara provided the background on his search, and the meeting.

He knows his life will never be the same because of it.

Understand, O'Hara found more than just his birth mother – he found a big family in Long Island, New York.

"I've always known I was adopted," O'Hara said. "I grew up on Santa Monica and ended up going to USC, and I found out the adoption agency was a mile from campus. I went over there when I was 18 years old and tried to get some information, and I wasn't allowed to get it. So, the search began.

"There was a lot in between there, a lot of searching. But I found my birth mother, and my whole family from Long Island. It's incredible, really."

At the end of his search, O'Hara said he discovered his birth mother was very young and frightened when she had him on September 27, 1968.

She never told anyone about him.

After years and years of looking, O'Hara was able to locate her, he said.

But even then, it took a lot of dialogue before she was willing to meet with him.

"There was some apprehension on her part — she had never told anybody," O'Hara said. "So, over the last year-and-a-half, there were a lot of phone conversations, working through things. And she was finally at a point where she was ready to meet."

On July 4, O'Hara and his family – his wife, Billie, and his two boys, Tyler and Trace – flew to New York for the meeting.

He'll never forget what happened

"It was a blur," O'Hara recalled. "It really was really a blur, because I look exactly like her. It is hard to describe, really. I am still kind of at a loss for words.

"I found my birth mother, and a whole family from New York that I didn't even know about, and they are wonderful. ... Being able to reunite with her, and her meeting my kids, her grandchildren. I have a brother, a sister in New York, a half-brother, half-sister, niece, nephews, just wonderful people up in Long Island. My kids now know who their grandmother is, biologically. It has just been a great experience.

"What's beautiful is my experience in reuniting with my birth mother has been unbelievable. It's an Aplus."

PAT O'HARA

O'Hara said he's stayed in touch with his birth mother on a regular basis since.

The family is planning to attend the Titans game against the New York Jets in East Rutherford, New Jersey, on October 3, and already plans are being made for a vacation next summer.

When O'Hara met his birth mother, she was wearing a gold necklace with the letter 'M' engraved on it.

Her name is Melissa.

Or, to him, "Mom."

"She is wonderful, a really amazing person," O'Hara said. "She is so strong to do what she did.

"All of this, it has completely changed my life right now. I really do have whole new respect for a lot of things. I have a whole new family, and a pretty large family. My parents have passed away, and my sister passed away. So, it is just me and my sister from the family I grew up in. So, now it is just kind of neat to have a whole group of people that are just wonderful. They're family, and it is just a really neat thing."

CANCER SURVIVOR
DAVID QUESSENBERRY
MAKES TOUCHDOWN
CATCH FOR TITANS

BY JIM WYATT TITANS ONLINE SEPTEMBER 15, 2019

NASHVILLE – Titans tackle David Quessenberry beat cancer.

So, getting open and catching an NFL touchdown pass on Sunday was a piece of cake.

"It was a simple route --- any of the offensive linemen on this team could have caught that ball," Quessenberry said after his memorable play. "I just happened to be the guy who had his number called on that play and was able to come down with it. All I was thinking was, 'Don't drop it."

Quessenberry didn't drop it – he caught a one-yard touchdown pass thrown by quarterback Marcus Mariota in the team's 19-17 loss to the Colts on Sunday.

What made the play so unique: Quessenberry is a 6-foot-5, 310-pound offensive tackle who hadn't caught a pass since high school. He was lined up in the team's jumbo package on the play, making him a tight end, and eligible to catch it.

What made it so special: Quessenberry was diagnosed with non-Hodgkin's lymphoma in June 2014 while with the Texans. His cancer went into remission after he completed radiation treatment in February 2015, and he completed his full treatment in April 2017, and returned to practice with the Texans.

Quessenberry joined the Titans last year, and he made the team's 53-man roster this season.

"I have been through a lot, and it has been a long journey to get here," Quessenberry said. "Even with all of that, to go out there and score a touchdown, it is crazy. That was amazing. It was epic."

DAVID QUESSENBERRY

After making the catch, Quessenberry was swarmed by teammates.

Quarterback Marcus Mariota jumped into his arms as he held the ball above his head.

"The ups and the downs and the rollercoaster that he has been a part of," Mariota said of Quessenberry. "It was a pretty cool moment for him, and hopefully something he'll remember and cherish for the rest of his life."

Titans coach Mike Vrabel was disappointed with the loss.

But he was happy for Quessenberry. Vrabel was defensive coordinator with the Texans when Quessenberry was in Houston.

"We'd like to have it help us win the game," Vrabel said. "Dave is a valued member of this football team who can play multiple positions. He cares about the team. Every single day he's into it on the sideline during the game. He executed the play and we were able to find him."

After the game, Quessenberry said the Titans worked on the play in practice several times.

But in practice, Mariota never threw him the ball.

On Sunday, he found himself open – and he caught it.

"I guess he just trusted me," Quessenberry said with a smile. "But I don't think I am switching positions any time soon. I enjoy being an o-lineman too much. But if my number gets called and they need me to play jumbo tight end, I am happy to do it."

FIRST CAREER START ONE TO REMEMBER FOR TITANS' DAVID QUESSENBERRY, WHO BEAT CANCER

BY PAUL SKRBINA THE TENNESSEAN NOVEMBER 30, 2020

David Quessenberry had more career touchdowns – one – than starts going into Sunday's game against the Colts.

The Titans offensive lineman pulled that score to 1-1 when he finally, four years after making his NFL debut and not much more than three years removed from his final cancer treatment, was able to start what he finished.

Quessenberry, whose football career and life were question marks when he was diagnosed with non-Hodgkin's T Lymphoblastic lymphoma in 2014, took his place at left tackle for the beginning of what turned out to be a 45-26 victory Sunday.

He played 68 snaps, tied for most among Titans linemen in the game. Also the same number of combined snaps he'd played in 12 previous NFL games spanning three seasons.

"It's hard to put into words," Quessenberry said. "It really is. It was very special for me, something I've been working for for a long time. It's been a huge mountain to climb, a lot of valleys and peaks along the way."

On the field, Quessenberry had a front-row seat, but was far more than a spectator, when he helped Derrick Henry bulldoze the Colts for 42 of his 178 yards and the first of his three touchdowns.

In his head afterward, he couldn't help but recall his relationship with Titans coach Mike Vrabel. How he helped teach one of Vrabel's sons, Tyler, to play offensive line when the two were with the Texans. How Vrabel has stood by Quessenberry through his sickness and his health.

DAVID QUESSENBERRY

Quessenberry mentioned how "grateful for the type of man he is, his belief in me, giving me the nod this week."

"David Quessenberry stepping in, making his first start in six or seven years, pretty impressive (considering) the journey he's been on." Vrabel said.

Quessenberry was watching film last week when he was informed he very well could start. The first person he shared the news with was his wife, naturally.

"She's kind of seen those valleys and those hard days, and being able to share the good news with her is big," he said.

The 6-foot-5, 310-pound sixth-round pick of the Texans in 2013 was well aware he was trying to fill in for Taylor Lewan, the anchor of the line who will miss the rest of the season with a torn ACL. He and Lewan worked out together during the offseason.

Seeing him and other teammates injured, opening up a spot for him, wasn't easy. But it's all part of the game.

One he finally started. One that went pretty well, considering the Titans allowed Ryan Tannehill to be sacked just once and became the first team this season to score 35 points in a half.

"The touchdown was great, but give me a great team win any day of the week," Quessenberry said. "I'll take that."

TITANS DRAFT PICK DILLON RADUNZ FINDS MOTIVATION IN MEMORIES OF LATE FATHER, FOOTBALL COACH

BY JOHN GLENNON BROADWAY SPORTS MEDIA MAY 26, 2021

The tears began to flow within seconds of the Titans' call to Dillon Radunz on draft night.

In that sense, it mirrored the experience of top NFL prospects and their families all across the country, where pent-up joy and relief poured out when the big moment arrived.

But mixed in with the elation at the Radunz household in Becker, Minn., was also a sadness, an understanding there was a hole in the family gathering. This was not new, of course, as Jeff Radunz – Dillon's father – had died following a battle with alcoholism more than a decade ago.

Still, how could his presence not be felt at a time like this?

It was Jeff Radunz, a former college player himself, who moved the family to Becker when his kids were young, in large part because he wanted his boys — Dillon and younger brother Nick — to grow up in a strong, tight-knit football community.

It was Jeff Radunz who coached Dillon's sixth-grade football team, a video of Jeff beaming following his son's big pancake block still a part of family legend.

And of course, it was Jeff Radunz whose death inspired the tattoos on Dillon's right arm, a pair of angel wings to represent his father, along with the serenity prayer commonly associated with Alcoholics Anonymous.

So, yes, the announcement that Dillon Radunz had taken a giant step

DILLON RADUNZ

forward in his football career – chosen in the second round by the Titans with the 53rd overall pick–broke the tenuous hold the family had managed to keep on its feelings.

"There were tears across the board for everybody," said Dillon's mother, Kathy Radunz, her voice breaking as she recalled the moment. "Dillon and his brother have formed a bond since their dad died that is literally unbreakable. So to watch those two crying and talking about their dad within moments of receiving the phone call was just, uh, it was really hard. It was really hard.

"But Dillon always said his dad has the best seat in the house now. He gets to watch everything."

I'll make you proud

The relationship the family – which also includes Dillon's older sister, Danielle — shared with Jeff Radunz was a complicated one, as is almost always the case when dealing with those suffering from addiction.

He was always a big supporter of the kids and their athletic endeavors, but Radunz said his late father was an alcoholic "as far back as I can remember." What might have made matters even more challenging is that Radunz described Jeff as "a functional alcoholic," meaning the outside world didn't often see the symptoms his family did.

"We still did everything together and all that kind of stuff," Radunz said. "So it wasn't too crippling. He did go to rehab a few times."

Kathy Radunz, however, said the situation was especially stressful on her kids at a young age, as the family tried to support Jeff – living through a lot of emotional ups and downs. She noted that Dillon was old enough to understand the significance of the problem.

"There's not a lot of gray area with Dillon," Kathy Radunz said. "If he believes something's right, it's right, and if he believes something's wrong, it's wrong. Not to say he can't change his mind.

"But with his father, it was like, 'This is not right. This is not how you should be doing this. This is not what a father should be doing.' So that caused some struggles."

Kathy Radunz is thankful, though, that through some frank and difficult conversations, father and oldest son better understood one another before Jeff's death.

"They were able to talk about it and really work through some things," Kathy Radunz said. "I thank the Lord every single day for that. But it was tough."

Jeff Radunz passed on Aug. 10, 2010, the cause of death "an alcohol-related injury" that didn't involve a car crash, per the family. One month later, 12 year-old Dillon signed the online guestbook next to his father's obituary:

"Thank you for the gifts u gave U'll make u proud."

Imagining him there helping me

The loss of a parent at a young age can send a child spinning in all kinds of directions, but Kathy Radunz was determined not to let Dillon falter.

As the oldest son, he felt he should in some ways take on his father's role, serving as a source of strength and protection for the family. Kathy Radunz kept it simple for her seventh-grader, telling Dillon just to focus on maintaining his good grades and competing in three sports – football, basketball and track.

"I hope I did a good job of making sure he knew he didn't have to take on that role," Kathy Radunz said, "and allowed him to – after a while – just be a kid again."

Added Dillon: "She was kind of the rock to it all ... So as a kid, I was kind of like, I'm just going to try to have fun and try to see where I can go with this, use it as a motivation tool instead of something to bring me down."

It wouldn't be long before other father figures stepped up to help the young Radunz.

One was Jeff Radunz's brother, Uncle Mike to Dillon. Another was Dillon's Becker High math teacher, who also happened to coach him in basketball and track. A third was legendary Becker football coach Dwight Lundeen, who's earned a reputation of churning out quality young men as well as title after title during his 53-year tenure.

Lundeen found himself equally impressed with the emotional make-up and the tremendous athleticism of Radunz, who started on both sides of the ball – a 6-6, 270-pound offensive tackle and defensive end – on back-to-back state championship teams during his junior and senior seasons.

"It was a situation where he could have been angry at the world and frustrated with taking on so much responsibility so early," Lundeen said. "But he was just a very mature young man. He was very grounded in his family. He balanced his academics and his life extremely well, stayed on top of everything."

It was also clear to Lundeen that Radunz's late father was still very much on the son's mind, an invisible presence Dillon sought to please.

"There's no doubt it was difficult for a young man not to have that father image there," Lundeen said. "But he would always say, `Dad is watching.' We said, `You bet he is. He was a great Becker football fan.' He just felt like he was honoring his father, and I think that helped him to focus and to play well."

It was in Radunz's sophomore season that he first taped a picture of his father inside his football helmet. Somehow the image stayed intact for three years, defeating the forces of sweat and weather.

Radunz also began a pre-game ritual he's continued ever since,

DILLON RADUNZ

taking a knee – and a moment to himself – to connect with Jeff.

"I just try to picture him up in the stands," Radunz said. "I've got an old video of him coaching me. So I'm just imagining him being able to be there helping me. It's just something that reminds me of my roots, where I came from."

Helping people with addictions

Radunz's football career at North Dakota State didn't gain immediate traction, as he took a redshirt year in 2016 and then tore his ACL just 15 snaps into the 2017 season.

The unfortunate circumstances did allow Radunz more time to spend on his academics, a significant silver lining since he had chosen a challenging path of studies: Industrial engineering and management.

About a year-and-a-half into that major, Radunz considered switching to Psychology, telling his mother he wanted "to be able to help people who've gone through stuff like we've gone through." Radunz ultimately stuck with his first choice, but the urge to use his own personal experiences to benefit others remained a strong one.

In fact, Radunz recently helped initiate a \$1,000-per-year scholarship fund at Becker High, the only requirement that entrants would be limited to students who'd lost a parent or guardian – as he lost his father to alcoholism.

"That's something I'm super passionate about – just helping people with addictions, being able to talk to people through it," Radunz said. "Because I grew up with it."

Once Radunz eventually got on the field, meanwhile, he quickly made an impact at North Dakota State, whether it was protecting quarterback Trey Lance – the third overall pick of the 2021 draft – or blocking for a Bison running game that totaled a school-record 4,601 yards in 2019. North Dakota State won three straight Football

Championship Subdivision championships from 2017-19.

And despite Radunz's lesserknown FCS profile, he was the first player extended an invite to play in the 2021 Senior Bowl.

"One of the mottos at North Dakota State is 'Raise to Maturity,' and I think Dillon had that maturity as a young kid," said Vanderbilt offensive line coach A.J. Blazek, who held the same position at North Dakota State during Dillon's last two seasons.

"He does talk about his dad. That's a driving force for him. He knows that's a motivator. It's really important to make his dad proud in what he does."

Remembering my dad

Only three days after playing in North Dakota State's only football game last year – the Bison's season cut short by COVID-19 – Radunz packed a suitcase or two and flew to California, where he spent months training under former NFL Pro Bowl tackle Joe Staley.

Preparing for the Senior Bowl was especially important for a prospect like Radunz, who had to show NFL scouts – as well as himself – he had what it took to compete with high-level players from Football Bowl Subdivision powers.

"We're all human, so, yeah, there was some nervousness there, especially when people tell you constantly, repeatedly that you're not from that level so it's going to be a change," Radunz said. "But I knew I had enough confidence in my game to just go out there and do what I did."

Things couldn't have gone much better for Radunz, who was named the Senior Bowl's practice player of the week. He not only led his National team to victory in the game, but celebrated by dumping a water container – full of Reese's peanut-butter cups – on Miami

DILLON RADUNZ

Dolphins coach Brian Flores afterward.

Radunz's performance in Mobile, Ala., sealed his value in the eyes of NFL teams like the Titans, setting the stage for the NFL Draft.

On night two of the big event, Radunz gathered family and friends in Becker, awaiting the phone call that would change his life. Among those present of course was Uncle Mike, the man who'd done so much to fill the void in Radunz's life over the years. In Jeff Radunz's absence, it was Uncle Mike who often served as Radunz's coach, took him hunting, taught him the lessons he needed to learn.

So it didn't take long after announcing his destination that Radunz turned to his Uncle Mike, the two reveling in the news – wishing Jeff Radunz was there to enjoy it with them, but confident he was still somewhere watching with a smile.

"Between us, we hugged it out," Radunz said. "(My uncle) was crying, and he's not normally a guy who cries a lot. So it was just a special moment that we shared together.

"We were remembering my dad – and his brother. Just being able to share that was an awesome thing."

TITANS CONTROLLING OWNER AMY ADAMS STRUNK, GM JON ROBINSON, HC MIKE VRABEL WANT TO MAKE DIFFERENCE IN FIGHT FOR SOCIAL JUSTICE

BY JIM WYATT TENNESSEE TITANS JUNE 11, 2020

NASHVILLE – Jon Robinson sat at his desk at Saint Thomas Sports Park on Thursday and poured his heart and soul into issues now on center stage across the world.

The Titans General Manager made it clear he wants to do his part to make a difference as it relates to social injustice, racism and police brutality, and in an emotional delivery, he encouraged others to do the same.

On the same day, Titans controlling owner Amy Adams Strunk also made her feelings known on the matter.

"I want to add my voice and the voice of our organization to the calls for equality and reiterate our firm stance against all forms of racism," Strunk said in a statement. "Hearts, minds and institutions need to change throughout our country. Those who face racism need to be heard, and more importantly, understood by those who haven't listened before. Our organization and our players have dedicated time and resources to these issues through the 'We Stand For' campaign and we are making a difference in our own community, tackling issues like educational equity, judicial reform, policing policies and assistance underserved areas. We are proud to support those efforts and we will continue to find ways to impact our region.

"Hearing our players and coaches speak over the last two weeks has been constructive to this vital discussion. I support our players using peaceful protests and their platforms to advance us as a nation.

JON ROBINSON

I would encourage those who haven't thought about these issues before to understand the pain, anger and frustration of the black community. Black lives matter. We should all agree on that."

Jon Robinson on Social Injustices: We Have to be Better

Robinson eloquently broke down the words of the Pledge of Allegiance in a Zoom conference call with reporters.

Members of the organization – from front office officials to coaches to players – have had a number of conversations on subjects of police brutality in the wake of George Floyd's death in Minneapolis, and the protests that have followed across the country.

Robinson said he's also been on conference calls with officials around the league, and said he's had meaningful talks with players and members of his staff he described as "real and empowering."

"This being my first opportunity to speak publicly about the issues our nation is facing with respect to social injustice, to racism, police brutality - all issues that are wrong," Robinson said. "There shouldn't be a standard for how to live as a black person in our country. I had a great conversation with a staff member the other day who teared up in my office talking about how he hopes this (Black Lives Matter) movement can create change, a sustained change, so that talk that he had to have with his parents as a young black man, that he does not have to have that same talk with how to be leery and how to conduct himself as a black man in our country. We've got to be better."

Robinson then reflected back to his childhood, when he learned the Pledge of Allegiance.

"It's a pledge to a flag that represents our country, and a pledge is a solemn oath," Robinson said. "It says, one nation – not a black nation or a white nation. It says one nation. It says indivisible – which means

united, not able to be pulled apart. With liberty, which means a state of free from oppressive restrictions. And justice, which is defined by the quality of being fair and reasonable, for all, which is for everyone, regardless of the color of your skin. So, I just think this pledge, this oath that we've all recited, if we can truly put that into action, we can work to change. We can work the hearts and minds that need to be changed, that liberty, that justice, that feeling of one nation, a nation of human beings, a nation of God's children. I think that is our charge."

On Wednesday, Titans safety Kevin Byard, linebacker Rashaan Evans, and quarterback Ryan Tannehill all said they've been encouraged by what has happened in the wake of Floyd's death in Minneapolis, which occurred when police officer Derrick Chauvin kneeled on Floyd's neck for more than eight minutes.

Floyd's death has led to more conversations across the world, and awareness, and a lot of that is happening through protests.

Titans coach Mike Vrabel, who has been involved in conversations with his players on the push for social justice during the team's virtual offseason meetings, called for "inclusion, diversity, equality, and opportunity" earlier this month while also acknowledging he didn't see the issues as clearly as he needed previously.

"I'd like to acknowledge my own personal privilege, one that is real," Vrabel said. "And I'd like to acknowledge a social blind spot that either I was unaware of or chose not to see. I've had the unbelievable opportunity to listen to our players ... in our team meetings. I listen to them with an open mind and hear and learn what they believe in and how they feel. Amy, Jon and myself have tried to put great people and great fathers and great husbands and great student-athletes onto our football team, and the majority of those men are African-American with a much different experience and background than I'll ever know.

JON ROBINSON

And by listening and understanding those thoughts and feelings, and how they feel, has helped me recognize what is important, and what is important is we find ways to respect each others' feelings, that we respect each others' beliefs, that we respect each others' efforts to make positive change in our community where we work, the communities where we live and the communities where we grew up."

On Thursday, Vrabel said he wants to continue to do his part "to make this a positive change for everybody."

TITANS' VRABEL, ROBINSON ADVOCATE FOR GETTING VACCINE

BY MICHAEL GALLAGHER NASHVILLE POST AUGUST 27, 2021

The Tennessee Titans endured a COVID-19 outbreak last season that affected more than 20 players and coaches and caused a few wrinkles in the regular season schedule as well.

That was before three COVID-19 vaccines became available to the general public.

Now the Titans are about 98 percent vaccinated, according to General Manager Jon Robinson. And as they deal with their second virus outbreak, Robinson and head coach Mike Vrabel, who tested positive for COVID on Sunday, say the vaccine has made a major difference in how things are handled this time around.

"The vaccine maybe made the symptoms, in my specific case, less," Vrabel acknowledged on Thursday. "I think that is also the case from what I have heard from our other players. It is important because there is no fail safe. We have proven that.

"All we can try to do is maximize our ability to stay safe, to function as a team, to keep our families safe, to do our jobs and do them well. I am proud of where we are at as a team in vaccination rate, but hopefully we can continue to do that and allow our communities and everyone to enjoy the games and enjoy life."

Special teams coach Craig Auckerman, who has been absent from the last two practices, is also in the COVID protocol along with Vrabel, Both are vaccinated.

Seven players including quarterback Ryan Tannehill, linebacker Harold Landry and tight end Geoff Swaim, among others were added to the reserve/COVID-19 list. Tannehill

JON ROBINSON

said at the end of July he had begun the process of getting vaccinated. It's not known if he was fully vaccinated before Thursday.

"We've had two people that I know personally that have lost loved ones over the last couple of days to COVID from symptoms and complications," Robinson said. "And it's a lifesaving vaccine.

"...I think everybody's doing everything they can to try to help it. And the biggest thing is the vaccination, because it does save lives."

ESPN's Adam Schefter reported on Thursday that all nine of the Titans coaches and players on the reserve/COVID-19 list tested positive while The Tennessean is disputing that report.

Vrabel said after his positive test, he had a monoclonal antibody infusion and has felt great since. Robinson noted on Thursday that the players he has spoken to that have tested positive and are vaccinated said their symptoms didn't last longer than 24 to 48 hours.

"If you do contract it and you're vaccinated, it looks like the science has shown that you're sick for a day or two and then you're going to get through that," Robinson said. "So, there's comfort in going out to dinner and trying to get back to some degree of normalcy, which we all want to do. And I know that the vaccine helps."

A FATHER'S LOVE: TITANS GM JON ROBINSON MAKES WINNING BID AT JDRF GALA

BY JIM WYATT TITANS ONLINE MAY 4, 2017

NASHVILLE, Tenn. — Card No. 486.

Titans general manager Jon Robinson held it up during a live auction at the JDRF Promise Gala, and he wasn't about to put it down. He was thinking about his oldest daughter as tears filled both their eyes, and all those impacted by Type 1 diabetes.

Robinson won more than just a painting with his \$10,000 bid that night. He provided a lasting memory for his family, and all those in attendance at the Omni Hotel the weekend before the NFL Draft.

"I guess it kind of showed a father's love and a family's love for their child, and that we are willing to fight to make her life better," Robinson said. "It was a really, really special moment for me and hopefully it impacted somebody out there to help continue to fight to find a cure. It was a really special night."

Anyone who thinks the Titans GM is aggressive in pursuing players or trades should've seen him at the 17th Annual Promise Gala.

Mary Lyn A. Schuh, Executive Director of the JDRF Middle Tennessee Chapter, got emotional retelling the story about the night Robinson refused to let anyone in the crowd of 830 outbid him for a special painting at the black tie affair.

The last item up for bid during a live auction was a "Dreams of the Future" painting inspired by 10 youth ambassadors, all of them impacted by Type 1 diabetes.

Robinson's 11-year-old daughter, Taylor, was diagnosed with Type 1

JON ROBINSON

diabetes in April 2012, on Easter Sunday. She is on an insulin pump and a glucose monitoring system. Finger pricks, middle of the night searches for juice boxes to address low sugars, and daily stress are a part of the routine for Taylor and the Robinson family as they hope and pray for a cure one day. Jaimie Robinson, Jon's wife, serves on the JDRF board in Nashville, and at previous NFL stops in Boston and Tampa, the Robinsons were involved with the JDRF community as well.

Inside a triangle on the painting, Taylor penned her dream: "I want to go to Harvard and become a doctor or lawyer." Other children wrote about dreams of being a No.1 draft pick in the NFL, an athletic trainer, a veterinarian or a dermatologist. Others said simply they hoped to one day find a cure for the disease, or to simply "stop worrying" because of it.

"I want to be able to say I HAD diabetes," one child wrote.

Schuh described what happened when the item went up for bid. And when card No.486 was raised into the air.

"Jon put his bid card up, and he wouldn't put it down," Schuh said. "And so the bidding is going on, and slowly people are realizing someone over there is not putting their bid card down. And then people started realizing it was Jon, and he has this look of utter determination and love on his face, looking at his daughter. And then Taylor looks at him and sees him, and she starts crying...

"The next thing you know Jon is walking up on stage toward Taylor, his arm is still up in the air holding the card in the air. He holds her and they are both crying on stage as he held that big card in the air. When (he won) there was a standing ovation. Everyone in the room could identify with that feeling of wanting to support their child. It was such a beautiful, beautiful moment.

"And it was very emotional. There was not a dry eye in the house. I had

all these grown men come up to me telling me they couldn't remember the last time they'd cried, and they cried"

Robinson called it a "special night."

"I didn't do it for recognition," he said. "It was really to show her how much we are willing to fight for her, and to really show everybody in attendance how passionate we are about finding a cure, not just for her but for all the kids and families affected by diabetes."

The Promise Gala raised roughly \$1.6 million for JDRF, and the money the foundation raised goes toward helping find a cure for children and adults with the disease.

Type 1 diabetes is usually diagnosed in children and young adults. Since the body does not produce insulin, those with the disease are required to take shots or use an insulin pump, in addition to regularly monitoring their blood sugars.

In addition to the \$10,000 bid, the Robinsons, who have two daughters, also made a substantial donation to JDRF.

The highest bid of the night – \$16,000 – was an opportunity to call a play in a Titans preseason game. Other Titans memorabilia, including a Marcus Mariota helmet, a VIP experience at a Titans practice, and a chance to play golf with Robinson and Titans head coach Mike Mularkey were also part of the fundraising event.

Schuh praised the Robinsons for their support, and generosity.

"That organization is making great strides and working on an artificial pancreas that will hopefully help slow the disease until we can eventually find a cure," Robinson said. "It is something we are very passionate about.

"I know there are certainly worse things that afflict families out there, but this one is one that impacts our family so we are going to do everything we can to thwart it."

ROBINSON CLIMBED CAREER LADDER WITHOUT NFL'S HELP

BY DAVID BOCLAIR SI.COM MAY 20, 2020

Jon Robinson did it on his own.

Those who want to follow a similar career path to that of the Tennessee Titans general manager got a little help from the NFL on Tuesday.

Owners approved a change to the league's anti-tampering rules that makes it easier for assistant coaches and front-office personnel to interview for higher ranking positions with other teams. In short, a team no longer can block an interview request provided the candidate wishes to pursue a "bona fide" career advancement opportunity.

According to SI senior NFL reporter Albert Breer, the impetus for the change came from the New England Patriots' decision last year to block director of player personnel Nick Caserio from an interview with Houston during the Texans' search for a general manager.

Caserio's contract with the Patriots included language that allowed them to deny him the opportunity to interview. The Texans ultimately decided they had no legal recourse and ended their attempt to talk to Caserio.

It is not the only time New England use such a clause in a contract.

From Breer in this week's MAQB column:

New England wanted to put a similar clause in then-college scouting director Jon Robinson's contract in 2013, Robinson refused, let his contract run, and went with Bucs GM Jason Licht to Tampa in 2014 as a result. Two years later, he became the Titans GM. So, you can see where avoiding the clause benefitted Robinson, just as agreeing to it hurt Caserio.

JON ROBINSON

Robinson joined the Patriots as an area scout in 2002. Four years later he was promoted to regional scout, then to assistant director of college scouting (2008) and director of college scouting (2009).

Caserio is in his 18th season with New England and has been in his current position for more than 12 years.

The Texans ultimately decided to allow head coach Bill O'Brien to serve as general manager as well.

TITANS GENERAL MANAGER JON ROBINSON GETS PROMOTION, SAME DUTIES

BY JASON WOLF THE TENNESSEAN JANUARY 6, 2017

The Titans promoted general manager Jon Robinson to executive vice president/general manager Thursday.

It doesn't change his job responsibilities, but provides greater recognition and a likely pay bump after his aggressive trades, free agent signings and first draft class helped turn the Titans from a league laughingstock into a potential playoff contender.

Tennessee finished with a 3-13 record in 2015, tied for the worst in the NFL. Robinson was hired Jan. 14, 2016, after previous scouting and front office jobs with the Buccaneers and Patriots.

The Titans went 9-7 and just missed the playoffs this season. It was their first winning record since 2011, and the six-win increase marked the largest single-season turnaround in franchise history.

"Jon has done great work since his arrival to our organization and this is a way to recognize that fact," Titans controlling owner Amy Adams Strunk said in a release. "His leadership and football acumen helped change our culture and improve our team. He and (coach) Mike (Mularkey) deserve a great deal of credit for our turnaround this year and I am hopeful that will continue this coming year and into This future. is acknowledgement of his work and it puts him on equal footing with others in the league who direct football operations."

Robinson orchestrated several important trades. He dealt the No. 1 overall pick to the Rams for a handful of additional picks, then traded back up to select right tackle

JON ROBINSON

Jack Conklin with the eighth overall pick. Conklin is a Pro Bowl alternate. The trade also resulted in the Titans having the fifth overall pick in this year's draft. All of Robinson's draft picks remain on the team, and many provided notable on-field contributions.

Robinson also acquired running back DeMarco Murray from the Eagles for a swap of fourth-round draft picks. Murray led the AFC in rushing yards this season.

A number of his free agent signings also provided significant returns, including wide receiver Rishard Matthews and center Ben Jones.

"Amy called me today to talk about this promotion and I was truly humbled and grateful," Robinson said in a release. "This organization means the world to me and I am working on a daily basis to make it better. I don't stand alone in this task of improving our team — from ownership, Mike and the coaches, the players who have bought in to our program, scouts and staff. We all have worked together to create a family and hopefully a culture of long-term success."

HARD WORK PAYS OFF: WR CHESTER ROGERS THANKFUL FOR OPPORTUNITY WITH THE TITANS

BY JIM WYATT TENNESSEE TITANS SEPTEMBER 8, 2021

NASHVILLE – Chester Rogers arrived in the NFL as an underdog in 2016, an undrafted free agent from Grambling State who fought like crazy to make the 53-man roster for the Indianapolis Colts.

Rogers didn't just make the squad as a rookie – he ended up playing four seasons with the Colts, and he was productive.

But in 2020, Rogers took a step back. He spent most of last season on the practice squad with the Titans, where he got healthy, and studied film of himself, while helping the team's defense get better in practices. He also put himself in a position to seize an opportunity this season.

His perseverance has paid off. Heading into 2021, Rogers is listed as a first teamer (in a three-receiver set) alongside fellow receivers A.J. Brown and Julio Jones on Tennessee's depth chart to start the season. He's also listed as the team's starting returner on punts and kicks.

Needless to say, he's excited about what's ahead.

"I manifest a lot of things, so I wasn't sweating (cuts)," Rogers said on Monday. "I feel like I put in the work, and now I just have to continue to do what I did all through training camp and OTAs. My role is ... I've got a role. I just have to make plays when the ball comes my way, from returns, to the slot, to wherever they've got me.

"This opportunity I have now is just as rewarding as when I came in as an undrafted free agent my rookie year. I really went out there and earned it every single day. I am not taking it for granted."

CHESTER ROGERS

Rogers, who caught 111 passes for 1,221 yards and four touchdowns while playing in 53 games, with 22 starts, from 2016-2019 in Indianapolis, thinks he brings something different to the table as well.

The Titans kick off the regular season on Sunday against the Cardinals at Nissan Stadium.

"You have guys like A.J., who is 230 pounds, and Julio who is (6-3)," Rogers said with a smile. "I am 5-11, 180 pounds, so to be able to give something different in the inside, it's a 1-2 punch."

Rogers definitely earned his spot on the roster.

He was consistent in practices, and in three preseason games he caught three passes for 39 yards. Rogers also returned three punts for 76 yards, including one for 57 yards. He returned a kick 18 yards.

A Huntsville, Ala., native, Rogers kept the faith when his days with the Colts ended. While in Indianapolis, he worked primarily on the outside, and he caught a career-high 53 passes for 485 yards and a pair of touchdowns in 2018.

After spending time with the Dolphins in August and September of 2020, Rogers joined Tennessee's practice squad on September 21 of last year. He spent 14 weeks practicing with the team, in the regular season and the playoffs.

"It was a mental year for me more than anything, rehabbing," he said. "It was just grasping the game, everything slowed down for me after a year off."

Now, he's set to play in a game for the first time since December 1, 2019, as a member of the Colts, against the Titans.

Rogers has adjusted his game, and he now considers himself a great option in the slot. "I am so excited, man," Rogers said.
"First game back in a long time for me, so I'm ready.

"And to me, I don't have to put pressure on myself. When you have a great group of guys, you just have to do your job and let the game come to you. You don't have to go out there and be something that you're not."

TITANS VETERAN LINEMAN RODGER SAFFOLD HUNGRY FOR SUPER BOWL RING AFTER TWO CLOSE CALLS

BY JIM WYATT TENNESSEE TITANS MAY 29, 2020

NASHVILLE – Rodger Saffold had options when he became a free agent after the 2018 season.

The veteran offensive lineman had just played in a Super Bowl with the Los Angeles Rams, and part of his mission was to find a good match with a contender.

He ended up signing with the Titans, and he still remembers the reaction from some.

"People thought I was crazy for coming to the Titans," he said, before adding: "But look at us now."

Heading into his 11th NFL season, Saffold is as hungry as ever.

After his Rams lost in Super Bowl LIII to the Patriots, during his first season in Tennessee Saffold was part of playoff wins at New England and Baltimore before experiencing an AFC Championship loss at Kansas City. As a result, the Titans finished one win short of making it to the Super Bowl in Miami.

Saffold started all 19 games at left guard in 2019, including the three playoff contests.

He has a Super Bowl-or-bust mindset heading into 2020.

"My passion for that is through the roof," Saffold said during a Zoom call on Thursday. "After going to the Super Bowl and then realizing that we were one game from getting into the (Super Bowl) with the Titans, I was really driven. My entire focus was driven to getting back to the Super Bowl. Total complete confidence in myself and my teammates, and basically what can I do to get us there again. This time

RODGER SAFFOLD III

we know having a slow start won't help us at all.

"We really had to gut-wrench through the season to get everything back the right way. For us now, I think that now that we know our capabilities, having that fast start is always in the back of our minds. But we're not putting any pressure on us. We know that hard work is what got us there. For me, I constantly – even the day after our loss in the Super Bowl, all I thought about was getting back. People thought I was crazy for coming to the Titans, but look at us now. I have nothing but confidence in my team and I can't wait to get back in that position again."

Rodger Saffold Looking Forward to Getting Back to Work with Teammates

Saffold struggled at the start in 2019.

In fact, following a Week 5 loss to the Bills, he stood at his locker and beat himself up after allowing multiple sacks in multiple games early last season. He blamed poor technique, and a new scheme, for his issues in Tennessee after playing his first nine NFL seasons with the Rams.

"I feel like I am letting my team down at this point," Saffold said at the time. "I am not used to having this type of frustration. ... I am not going to blame anybody on my team – my players, my coaches. I am just going to have to find a way to get connected with this team and be able to get in rhythm with the team.

"At the end of the day, even though we all make mistakes, we always talk about how you have to be critical of yourself and that is one thing that I definitely take to heart. The only thing that I can do is come in here and try to be the same guy without being too down."

Saffold ending up settling down, and settling in.

He was part of an offensive line that paved the way for running back

Derrick Henry to lead the NFL in rushing with 1,509 yards, and while the group allowed too many sacks of quarterbacks Marcus Mariota and Ryan Tannehill, it showed improvement in the second half of the season, and during the playoffs.

Tannehill made it to the Pro Bowl as he led the NFL in passer rating.

And Saffold found his footing.

"There was definitely an adjustment last season just with everything being new," Saffold said. "I think that just having that perseverance to just keep working through it and then start meshing with the offensive line, it allowed us a lot of success toward the end of the year. I really like the mentality, the direction that we're kind of going into next year. I think that we should expect to be on the same plane. Just continue from last season, but always challenging ourselves to be better than before.

"As far as for myself, (I now have a better understanding of the) kind of the concepts that the coaches are looking for. Kind of the way that they want us to handle certain types of protections, the techniques. We started to figure that out better and better as the season went on and now it's kind of second nature. The fact that they can tell me something and I can regurgitate that back to them the way that they see it is really helpful. Kind of understanding plays and understanding technique. Now I have a better grasp of that, so it's going to help me in the future, especially in the future."

HOW TITANS' RODGER SAFFOLD BECAME AN ESPORTS OWNER AND WHAT'S NEXT

BY TURRON DAVENPORT ESPN AUGUST 17, 2020

NASHVILLE, Tenn. -- It all started with trips to Blockbuster to rent video games.

That's how Tennessee Titans offensive lineman Rodger Saffold III and his business partner, Kahreem Horsley, were first exposed to the world of online gaming.

Saffold and Horsley have known each other for around 15 years. Gears of War was one game they played together early on.

Horsley became a pro in 2008 playing Call of Duty 4: Modern Warfare. He joined a series of small online leagues and played in weekly League Gaming 2K Major tournaments. He was building a following, so he and Saffold started streaming games on Twitch, an online platform for gamers. As their audience grew, Horsley and Saffold started thinking of founding a team of their own. Fast-forward to 2014 and Saffold, who was the No. 33 overall pick of the 2010 draft by the Rams, became one of the first active professional athletes to own an esports team.

Rodger Saffold, left, founded his own esports team with business partner Kahreem Horsley in 2014. Courtesy of Kahreem Horsley

"You start to get into conversations with people [about esports ownership] and they look at you like, 'What the hell are you talking about?" Saffold said. "At the end of the day, they still look at video games as a child's game. You have to tell them, 'No, this is a very profitable business.' This is a business that you want to get in as early as you can because the price keeps going up. You see all of these people and realize it's really a huge

RODGER SAFFOLD III

deal. These franchises keep getting more and more expensive over time."

Now Saffold and Horsley have even bigger plans for their esports future after announcing last week they're expanding to include a team for VALORANT, a first-person shooter game released in June.

Building a team

Competing in tournaments opened Horsley's eyes to how more money was being earned on the competitive scene. Global esports revenue exceeded \$1 billion in 2019, according to a report from Forbes.

Saffold and Horsley looked into starting a gaming organization that housed competitive esports gamers, with a goal of eventually selling merchandise. It wasn't expensive -- all they had to pay for initially was setting up a limited liability company (LLC) and traveling to tournaments. They came up with the name Rise Nation, which was recently shortened to Rise.

Rise's ascension started during its rookie year. Horsley lost a tournament but turned his attention to the players who beat him -- Jonathan "Pac Man" Tucker, Jamal "Whea7s" Lee, Daniel "Loony" Loza and Damod "F3ars" Abney.

Back then it wasn't common for players to be under contract as they are now. Horsley reached out to them via Twitter and had contracts drawn up. Six months later, that team competed for the 2014 Call of Duty Championship.

It placed seventh and won \$35,000.

Making a name for themselves

Rise began competing in the Call of Duty World League. In 2018, its last year in the league, it finished first in three open events in Atlanta, Seattle and Anaheim, California. It won six major championships in Call of Duty.

And it has been able to expand into other games such as Gears of War

and Street Fighter, where in its first year Rise won a \$250,000 prize for winning the Capcom Cup. The key was adding a player from the Dominican Republic -- Saul "MenaRD" Mena -- whom, Horsley said, no one had ever heard of.

Tennessee Titans lineman Rodger Saffold, center, saw his Rise team soar to success during the Call of Duty World League season in 2018. MLG

Rise has 32 total employees, including 15 pro gamers. Before bringing a player aboard, it does a background check and scours a prospective player's social media for signs of trouble.

"It's a regular process like you would do at any other place," Horsley said.

Being on the scene as a respected gamer helps Horsley find new talent.

"You have to play yourself up through the ranks and get that respect level," Horsley said. "Once you get to a certain point of competition, guys will contact you to get scrimmages because you only practice with those that you respect. They respect me so it's very easy to navigate these scenes."

Added Saffold, "We are very beloved in this space. A lot of people have respect for us and enjoy playing with us."

Expanding to new games

That respect helped Rise form its new VALORANT team.

"Rise was a huge name in Call of Duty, winning major titles. And winning Capcom Cup for Street Fighter 5 was a giant milestone, cementing their name as an organization," VALORANT team leader Todd "Anger" Williams said.

"Adam 'Spirit' Wills, who is on the current VALORANT roster, competed in Overwatch for them and instantly gave us the blessing

when we were scouting who to play for."

Although Rise doesn't compete on the Madden platform, Saffold has become somewhat of an esports ambassador to his NFL teammates. A lot of them play Call of Duty, FIFA, Madden and more, but until speaking with Saffold, they don't realize how much money can be made from the games.

"Every time I talk to them they are like, 'Really?' Now guys are like, 'Hey, can I invest?' I have talked to several people on the Rams and Titans about it and they're surprised now," Saffold said.

Running back Marshawn Lynch and former defensive end Michael Strahan are some of the high-profile investors in NRG Esports. Rams owner Stan Kroenke and Patriots owner Robert Kraft both own teams in the Overwatch League.

Having been in the NFL for 10 years, Saffold is familiar with the results-driven aspects of the game. He strives to keep his esports players motivated to play the games the way they need to play to win.

"I'm all about the process and I'm all about the work," Saffold said.
"As long as I've got players that grind continually on the game, making sure they have some experience, making sure that they're practicing, playing the game instead of playing a bunch of other games, I'm usually in a good mood."

Unlike many other industries, online gaming has seen an upswing during the COVID-19 pandemic, with more people staying at home and looking for things to do.

"It's definitely helped my business," Saffold said in May. "One of the biggest expenses that you have as an esports owner is having your players travel to different cities. With there not being any travel and most things being online, it's really cut down the cost of a lot of expenses going to and from events. Expenses are going down, viewership is going up. You get more eyes on marketing, those

RODGER SAFFOLD III

types of situations. You'll definitely see yourself in the green after this."

Rise recently underwent a rebranding process for the first time since it hit the scene in 2014. It redesigned its jerseys and hosted a \$50,000 charity Call of Duty: Warzone event in June, with proceeds going to the Equal Justice Initiative. They also have aspirations toward potential participation in the Call of Duty League.

Ideally, Saffold would like to merge his Rise fans and Titans fans.

"I want this to go hand in hand. I want the gamers to support the Titans and the Titans fans to support my off-the-field hobbies."

TITANS GUARD RODGER SAFFOLD TREASURES LESSONS, SUPPORT AND LOVE FROM HIS LATE FATHER

BY JIM WYATT TENNESSEE TITANS SEPTEMBER 9, 2020

NASHVILLE – As a youngster growing up in Ohio, Titans guard Rodger Saffold III knew from an early age he wanted to play football.

His father, Rodger Saffold II, showed him the way with love and support.

"My dad played football, so we had a football home," Saffold said of his father, who played at the University of Iowa in the mid-1970s. "I used to watch high school, college, and professional football games at a very young age. I decided I wanted to play football when I was nine, and my dad helped me figure out what I was going to do."

Rodger Saffold II helped his son pick his position, and he steered him toward his dreams.

Saffold said his father drove him to workouts, and supported him every step of the way, through his playing days at Bedford High (Ohio), and into his collegiate days at Indiana University, where he became a dominant performer, and a team captain. Saffold said his father used to send him tapes of players to watch when he was in college, and it helped him turn into an NFL-caliber talent. Saffold was drafted in the second round of the 2010 NFL Draft by the Rams.

"He was always there, very supportive," Saffold said of his father. "During games in high school he would give (me) a thumbs up and thumbs down after drives (when I came off the field) to see how well I did. Thankfully, it was always a thumbs up."

Along the way, Rodger Saffold II also learned how to be a man, thanks to his father's steady guidance.

RODGER SAFFOLD III

"He basically taught me about having the values of good character, and a leadership role and all those things and to match that with being in love with the hard work and the grind and that has carried me through this whole time," Saffold said. "I have been playing over 20 years now and he was a big part of that."

Rodger Saffold III, an 11-year NFL veteran who is set to begin his second season with the Titans, lost his father at the end of August. Funeral services for Rodger Saffold II were on Wednesday, September 2.

Saffold left the Titans briefly to support his family, but he returned to be with his teammates, who have done their best to keep his mind off the loss of his dear father. Practices, and a game plan for the opener, have allowed him the opportunity to turn his attention away from his sorrow.

When Rodger Saffold II discussed his father during a video conference call last week, he bragged about the man who was "a huge support system for me all my life." The two talked before every single game, and after every game.

On Monday, before the Titans face the Broncos in the season opener, Rodger Saffold won't be able to pick up the phone in the hours leading up to kickoff to talk to his father, something he's done since he first started playing football 20 years ago.

But he knows his father will be with him in spirit.

"I am still going to talk to him," Saffold said. "One of my rituals is going to be praying (before games), so I am still going to be talking to my father through that form. And I am just going to continue to play how I know how to play.

"This has raised a lot of motivation for me, just wanting to get out and do what I can for myself and my family. So, motivation is not going to be a problem for me this year. So I just think taking all of (the heartbreak) and putting it in the right direction and being productive for this team is what's going to be best for me and for my family."

SCHWARTZ WAS WINNING NUMBERS GAME BEFORE MOST WERE PLAYING

BY DAVID BOCLAIR SI.COM APRIL 7, 2021

Jim Schwartz was crunching the numbers well before it was cool to do so.

He was the first coach I encountered to use analytics, and he did so even before they were called "analytics" or at least before the term was part of the general sports vernacular. Then it was just numbers and percentages that seemed to be more like one man's obsession than a trend that eventually would dictate decision-making of every game.

It was early in his tenure as Titans Tennessee defensive coordinator, which ran from 2001-08. One day, Schwartz and I crossed paths in the media relations office, and we struck up a conversation in which he talked about the degree to which one forced turnover improved a team's chances of victory and how those percentages increased with two and three takeaways. From there he moved into the likelihood that an offense would score when it started a drive inside its own 25 versus when it started at its 35 or beyond. The feeling was that he could have gone on forever such was his enthusiasm for the information.

If anyone would be quick to recognize the value of analytics, it makes sense that it was Schwartz. He was a Division III Academic All-American at Georgetown, where he earned an undergraduate degree and graduate honors in economics – and he banked on the fact that mathematics could and would make him a better coach.

Eventually, his approach and the Titans' personnel combined to great effect. In 2007, his defense finished fifth in the NFL in yards allowed and eighth in points allowed. The next season his unit finished seventh

JIM SCHWARTZ

and second, respectively, in those areas.

It is an important bit of history now that Schwartz is back on Tennessee's staff as a senior defensive assistant.

Typically, an old hand serves as a voice of wisdom based on all the game situations he has encountered. That was the thinking when Mike Munchak added Gregg Williams to his staff in 2013 to work with defensive coordinator Jerry Gray and when Ken Whisenhunt brought in Dick LeBeau in 2015 to work with Ray Horton. Neither of those decisions produced the desired results.

This is different. Schwartz, at 54, is not an old man, but he has as much – or more – experience with the numbers game as anyone in the NFL.

For a relatively young defensive staff – only Jim Haslett has been an NFL coach for at least a decade, and that includes head coach Mike Vrabel and defensive coordinator Shane Bowen – Schwartz can provide guidance on how to use the numbers that are so prevalent in today's NFL.

After all, it is one thing to have the information at hand – and there is seemingly no limit to today's analytics – it is something else to make good use of all that data. It is not difficult to believe that coaches whose careers began in the analytics age can get lost in the numbers and lose sight of the fact that they still have to be applied to players – human beings – who are far less predictable than the numbers.

Schwartz's success in those early days of mathematical game management make him one of the gurus in this regard. His career began before the integer invasion and has thrived since (he also had top five defenses in Buffalo and Philadelphia), and he has been a part of it every step of the way.

Vrabel has not said specifically what Schwartz's responsibilities

will be in his return to the Titans. You can bet, though, that he was not brought back just to look back on what he has done and try to keep the rest of the staff from repeating his mistakes.

He will be looking at the numbers – as he always has – and trying to help Bowen et. al. use them to get the most out of a defense that allowed yards and points to add up way too high last season.

TITANS HIRE JIM SCHWARTZ AS SENIOR DEFENSIVE ASSISTANT

BY TERESA M. WALKER ASSOCIATED PRESS APRIL 7, 2021

NASHVILLE, Tenn. (AP) — The Tennessee Titans have hired veteran defensive coordinator and former Lions head coach Jim Schwartz as a senior defensive assistant.

The Titans announced the move Wednesday.

"He has a deep level of football knowledge and has overseen a great deal of success on the defensive side of the ball, so it always good to add a quality coach to our staff," coach Mike Vrabel said. "This role will provide our defensive staff with Jim's experience and perspective in the staff meetings and on the practice field."

Vrabel announced in late January that Shane Bowen, who ran the defense last season without the title, as the Titans' defensive coordinator. The Titans were last in the NFL allowing teams to convert 51.8% of third downs and 28th giving up 398.3 yards a game.

Schwartz has been defensive coordinator for 14 NFL seasons, the last five with Philadelphia. The Eagles ranked third in the NFL last season with 49 sacks, a category the Titans ranked ahead of only Jacksonville and Cincinnati in last season. The Eagles ranked seventh in sacks through his five seasons.

Schwartz was on the Philadelphia staff that won the 2017 NFL championship.

Buffalo led the NFL with 54 sacks in 2014 during his lone season as defensive coordinator for the Bills. He was head coach of the Detroit Lions between 2008 and 2013.

Schwartz worked 10 years for the Titans, and Tennessee ranked third in points allowed per game, second in passing yards allowed and fifth

JIM SCHWARTZ

with 44 sacks in 2008 when he was coordinator. He started in the NFL in 1996 with the Baltimore Ravens.

This is the second time a Titans coach has brought back a former Tennessee defensive coordinator as a senior defensive assistant. Thencoach Mike Munchak hired Gregg Williams in February 2013 after the NFL reinstated him from suspension for his role in the New Orleans Saints' bounty scandal.

SIMMONS GOES HOME TO GIVE BACK

BY MICHAEL HOGAN SI.COM MARCH 2, 2021

Much like everybody else, a rare burst of winter weather that put a vast majority of southern states on pause two weeks ago took Jeffery Simmons by surprise.

Snowy and icy storms created much work remained for first responders, electric workers and others. In Noxubee County, Mississippi, where the Tennessee Titans defensive tackle starred in high school, those essential employees worked long days to restore services to the communities impacted.

Simmons, who has been doing offseason training in Dallas, Texas, did not hesitate to return to an area that still means so much to him. Last Friday at the Noxubee County Civic Center in Macon, Simmons provided meals and signed T-shirts to law enforcement and electric workers.

"I'm just grateful to be in a position to be able to show my appreciation to these guys," Simmons told The Dispatch, a newspaper that serves Starkville and Columbus, Mississippi, areas. "...Their job's as important as anybody else's job. I just wanted these guys to see that and feel that I really appreciate them and care about them and the job they're doing."

A first-round pick by the Titans in the 2019, Simmons said he still has two aunts who live in the Macon area. Their power, however, remained throughout the storms. Just because he has family in the area, though, is not why he returned.

Simmons wanted to show community members that no matter how much fame he achieves, he will always remember where he came from. That mission was accomplished.

Jaron Andrews, an electric worker in the Noxubee area, brought his 17-

JEFFERY SIMMONS

year-old daughter, Anna Beth, to Simmons' event. The two became fans during Simmons' three-year career at Mississippi State University. His presence and generosity so clearly had a positive impact on them and many others.

"It's good to see somebody come in here and re-invest their time in the community," Jaron Andrews told the paper. "I like to see that as a parent of children who are growing up in the community."

Now a leader on the Titans' defense and in the locker room overall, Simmons has played 24 games with 22 starts over the course of his two seasons with the Titans. He has registered five sacks, 81 tackles, seven tackles for a loss of yards and three fumble recoveries in all.

Many things, though, are bigger than football.

"I take pride in doing this. I take pride in just being able to show people that I don't have a 'hot head' as people say," Simmons said. "I just want to show people that no matter how far in life I go, I'm always going to remember Noxubee County. I'm always going to give back."

SIMMONS 'ADDICTED' TO DISRUPTIVE PLAYS

BY DAVID BOCLAIR SI.COM NOVEMBER 11, 2021

NASHVILLE – As rave reviews poured in for his performance in Sunday's game against the Los Angeles Rams, Jeffery Simmons spoke to an uncle who asked a question.

"Are you addicted or are you hungover," Simmons recalled Thursday.

The point of the query was clear. Either his play in Week 9 was a one-time thing that is not likely to be repeated often or it raised the standard for what is expected of the Tennessee Titans' third-year defensive lineman. And make no mistake, much already was expected of a player selected in the first-round of the 2019 NFL Draft who made an impact in the first game he played.

With a career-high three sacks and four quarterback pressures Sunday, Simmons played arguably the best game of his NFL career to date. He became the first Tennessee player since 2008 with at least three sacks in a game, and he got them all in the first half, when Tennessee built a 21-3 lead. He also forced an interception when he nearly sacked Rams quarterback Matthew Stafford near the goal line.

The 6-foot-4, 305-pound defensive tackle did all of that in a prime-time contest against a team many analysts considered the league's best through the first eight weeks of the season. And he did it as Tennessee's offense adjusted to the fact that it did not – and will not for some time – have its best player, running back Derrick Henry. Tennessee ultimately dispatched Los Angeles 28-16.

"(Simmons) will always raise the standards or expectations," coach Mike Vrabel said Monday. "He is such a great guy to be around. Love seeing him every morning. We would miss him if we came to work.

JEFFERY SIMMONS

and he wasn't here one day. Just his attitude, his demeanor, his leadership and obviously the production."

Simmons currently leads the Titans with 40 quarterback pressures, is second with five and a half sacks and is third with 11 quarterback hits. He already has set personal single-season bests for sacks, quarterback pressures and tackles for loss (seven). He also is on pace a careerhigh in tackles.

Only three other interior defensive linemen across the NFL have more than five sacks.

"You see the technique and things, like it's visible, it's on film," defensive coordinator Shane Bowen said. "Showing him, 'Dude, you're tough to handle. If you play with technique, it's going to be hard for anyone to block you.' It's just continuing to build that consistency with the technique play in and play out.

"He can go without technique, and he survives, and he finds ways."

That was apparent right from the start.

The Titans, of course, famously selected Simmons with the 19th overall pick in 2019 even though he had reconstructive knee surgery roughly two months earlier to repair an injury sustained during pre-draft training. He was not healthy enough to play until late October of his rookie year but jumped into the lineup without the benefit of any offseason, training camp or preseason work and only a modicum on practice time.

In his debut, against the Los Angeles Chargers, Simmons made six tackles, had one sack and was a significant contributor to a gamesaving goal-line stand in the fourth quarter. In 2020, he tied for the NFL lead with three fumble recoveries and was in the conversation for a Pro Bowl berth.

"I want to keep climbing that ladder to be the best player I can be," Simmons said. "I want to be one of the greats to play this game. So, each and every day, each and every game, each and every practice I want to keep improving.

"I'm going to try – not to be perfect but dang near – to keep having disruptive games."

It's almost as if it is becoming an obsession ... or something else.

"How can I keep stacking these plays?" Simmons said. "How can I be addicted to making more big plays and keep having big games and just help my team win games?

"I told (my uncle) I want to be addicted to it."

JEFFERY SIMMONS WIPES AWAY TEARS AFTER SUPPORTIVE WORDS FROM TITANS OWNER

BY ERIC HE YAHOOSPORTS.COM APRIL 26, 2019

The Tennessee Titans knew two things about Jeffery Simmons before they took him 19th overall in the 2019 NFL draft on Thursday: that he was coming off surgery to repair a torn ACL in February and, more importantly, an arrest in high school for simple assault — an incident in which he was caught on video hitting a woman, who Simmons claimed was fighting his sister.

Simmons pleaded no contest in 2016 to the simple assault charge and was found guilty on one count of malicious mischief.

But the Titans took a gamble on the defensive lineman, and that had a lot to do with a leap of faith by owner Amy Adams Strunk. At Simmons' introductory press conference on Friday, Strunk spoke passionately about why the Titans chose Simmons while he wiped away tears.

"We are getting a great football player, that goes without saying, but we are getting a great man," Strunk said. "We are a nation that gives second chances, and this young man, Jeffery Simmons, he deserved that second chance."

Strunk said that she and the Titans brass watched the video of the incident and discussed it. But she made the final call, and decided to draft Simmons.

"It didn't take me long to see that this young man had an incident in high school," Strunk said. "We all can look back on our lives in high school and wish we had done things differently."

Simmons, who went to Mississippi State, fell in draft boards this week

JEFFERY SIMMONS

due to the injury and the past misconduct. But he was appreciative of Strunk's support, especially "coming from a woman."

Adam Schefter



@AdamSchefter

Multiple teams viewed new Titans' DT Jeffrey Simmons as a top-5 pick, even though he went at No. 19. One even called him "the best player in this draft." Of course there are well-documented disturbing issues with him

"I made a mistake, and I regret it," Simmons said. "The key word she said was trust. And I'll tell her in front of you guys that she can trust me. I won't let her down. I won't let either one of these guys and down. I am grateful."

SLIMMER, HEALTHY SIMMONS COULD ELEVATE TITANS D-LINE

SECOND-YEAR DT DROPPED 15 POUNDS DURING OFFSEASON TRAINING

BY MICHAEL GALLAGHER NASHVILLE POST AUGUST 12, 2020

The Tennessee Titans didn't have 2019 first-round pick Jeffery Simmons for seven games last year.

Now, the 23-year-old defensive tackle is one year removed from ACL surgery and finally fully healthy, which could make all the difference for the Titans defensive line heading into the new season.

"[With] an ACL injury or meniscus injury, it's a lot to get back to," Simmons said. "Some people say they're not themselves for a year or two. But when I went back and watched film, I knew that wasn't me. I know what type of guy I am...There was a lot of stuff that I didn't see on film that I know I could do, especially this upcoming year. Stuff that I've been working on.

"I had an injury for sure, but at the same time that's the whole point of this year here — to see how much I can grow from that this past year. [The coaches] are going to put me in a great position to see how much I can get better from last year."

Simmons was a solid contributor last season in the nine games he played. He finished his rookie season with 32 tackles, four tackles for loss, two sacks, two quarterback hits and a pass defensed.

His stats weren't too far off from those of Pro Bowl defensive tackle Jurrell Casey, who was traded to the Denver Broncos during the offseason. Casey had 44 tackles, five tackles for loss, five sacks and 10 QB hits last year. Had the Titans been able to keep both in 2020, they would have presumably had one of

JEFFERY SIMMONS

the top interior line groups in the NFL.

Now, Simmons is being relied on to replace Casey's production while allowing a younger player such as DaQuan Jones, Jack Crawford and rookie Larrell Murchison an opportunity to make an instant impact this year.

"Of course, Jurrell was a big loss for us," Simmons said. "He was a great leader on and off the field, especially in the community. When he came to the building, he was just a first-class leader. But at the same time, I don't feel like it's any pressure on me, personally. I'm a leader myself. I like to lead.

Added HC Mike Vrabel: "We're excited about the group that we have moving forward...I think they're well-coached. I think Big T (Terrell Williams) does a great job coaching them and Zak (Kuhr) has helped him out."

Simmons has been using the unconventional offseason to shed some weight with the goal to be a leaner, quicker version of himself during training camp.

The 6-foot-4 second-year lineman is currently listed at 304 pounds on the Titans official website. He played much of last year around 320 and has really emphasized easing the amount of weight his surgically repaired knee has to carry.

"My goal was to especially cut down the fat on my body," Simmons said. "I'm not sure exactly where I was at first, but I feel like I've made a big change with my body weight. My knee made a lot of progression from when I first started playing to the end of the season. But at the end, I knew that I needed to do a little more strengthening and maintenance stuff after the end of the season. Still now, I'm trying to stay on top of it, make sure that I'm just ready to have this team win games. So my body is feeling great; my knee is feeling great."

Simmons attributed a simple diet change and a disciplined attitude

toward improving his health for helping him drop the 15 pounds he's already lost.

"When you're trying to lose fat, ... you have to be in the right mental (state) to be able to be disciplined in what you eat. At one point, I was cutting off what time I ate at night. Take a lot of responsibility of yourself in trying to maintain a routine that you have. Of course, I changed up my diet a little bit."

A slimmer, quicker Simmons may be just what the Titans need to elevate their defensive line from good to great.

TANNEHILL RESTRUCTURES DEAL TO MAKE ROOM FOR JONES

BY MICHAEL GALLAGHER NASHVILLE POST JUNE 9, 2021

The Tennessee Titans landed quarterback Ryan Tannehill an elite weapon in 32-year-old receiver Julio Jones. So it would make sense that Tannehill would scratch the team's back since they scratched his.

According to NFL Network's Ian Rapoport, Tannehill agreed to restructure his contract on Tuesday, converting \$23.4 million of his guaranteed base salary into a bonus that will be paid over the next two seasons and adding two voidable years onto the end of his contract.

The 32-year-old was set to be the fourth-highest paid quarterback in the NFL in 2021 behind only Aaron Rodgers (\$37.2 million), Russell Wilson (\$32 million) and Kirk Cousins (\$31 million).

The move frees up \$18.7 million for the Titans, who had about \$3.9 million in cap space at the time of the trade and added Jones' \$15.3 million salary on Sunday, which is not fully guaranteed. The seventime Pro Bowler's salary will drop to \$11.5 million in 2022 for the final two years of his current contract.

"[I'm] excited to bring Julio on board," Tannehill said on Sunday following the trade. "To pair him across from A.J. (Brown) on the other side, it's really a dynamic duo for our wide receivers. Looking forward to what he can bring to the table."

Tannehill, who signed a four-year, \$118 million contract last offseason, will make just \$10.76 million in 2021 but will see that shoot up to \$38.6 million in 2022 and \$36.6 million in 2023 with \$9.37 million in dead cap space in 2024, according to Spotrac.

RYAN TANNEHILL

The Titans have other restructuring options available — for example, Derrick Henry, Rodger Saffold, Taylor Lewan, Kevin Byard — should they need to free up more cap space to add another free agent pass rusher such as Melvin Ingram, Justin Houston or Olivier Vernon.

DON'T LET THE SMILE FOOL YOU, TANNEHILL A SERIOUS COMPETITOR

THE TITANS
QUARTERBACK LED THE
NFL IN GAME-WINNING
DRIVES AND FOURTHQUARTER COMEBACKS
DURING THE 2020
REGULAR SEASON.

BY IAN KAYANJA SPORTS ILLUSTRATED JANUARY 5, 2021

Don't be fooled by quarterback Ryan Tannehill's even-keeled demeanor.

He's one of the fiercest competitors on any football field. Or so says his position coach.

"Make no mistake, he is ultracompetitive," Tennessee Titans quarterback coach Pat O'Hara said Tuesday. "Don't ever excuse his calm demeanor on the outside from being a fierce competitor. That is something about him that is very evident to me and his teammates."

Tannehill's competitive streak was on full display Sunday against the Houston Texans. With a division title at stake, he threw for 216 yards and tallied three touchdowns, two rushing and one passing.

With the game on the line, he connected with wide receiver A.J. Brown on a 51-yard pass that set up Sam Sloman's game-winning field goal as times expired.

"(It's) his calm demeanor on the outside and being a fierce competitor," O'Hara said. "He maintains that even-keel demeanor and that helps him in pressure situations like (Sunday)."

Tannehill is no stranger to the big moment. The events of this season leading up to the matchup with the Texans prepared him for his latest fourth-quarter flurry.

In the just-completed regular season, he led the NFL with five

RYAN TANNEHILL

fourth-quarter comebacks and six game-winning drives in the fourth-quarter or overtime. In games decided by one possession, the Titans went 7-2.

The only Tennessee quarterback who has approached that level of late-game production was Vince Young. As a rookie in 2006, he led four fourth-quarter comebacks and five game-winning drives, both of which led the NFL that season.

Dating back to when Tannehill first took over as the starter, the Titans are 11-3 in games decided by one possession.

He's a closer. And much like a star relief pitcher in baseball, Tannehill looks forward to the high stakes moment where he can get his team out of a tight jam.

"I think it's fun," Tannehill said. "I get to do what I dreamed of doing as a kid. I love going out there on a Sunday and competing with guys that I love playing with. I love the competition of it

"... I love the game, all of it."

Tannehill's success can be attributed to his ability to avoid the emotional roller coaster that some ride throughout a game. He remains focused on the current task at hand, staying competitive.

And because of that, the Titans found ways to win in close games, in which the outcomes could have varied drastically.

"At the end of games, it's maintaining that calm demeanor, while also being ultra-competitive," O'Hara said.

With Tannehill under center last year, the Titans offense found a new life.

That unit went from being shut out by the Denver Broncos on Oct. 13, 2019 to scoring at least 20 points in the next 10 games and more than 30 in five of the final seven. That momentum carried over into the 2020 NFL season, which saw Tannehill throw for 3,819 yards and a career-high 33 touchdowns.

Tannehill and the Titans finished second in the NFL in average yards per game (396.4) and fourth in points per game average (30.7).

He's found freedom within Arthur Smith's system, and he's been seen smiling more on the field because of it

"I've loved playing the game," Tannehill said. "I think about what I went through (with) injury, and then through what I went last year, I think I've grown a bigger appreciation for enjoying the moment."

A quarterback who isn't afraid of the big moments is a tremendous advantage in the NFL playoffs. Tannehill's late-game record proves that he can rise to the occasion, courtesy of an outsized competitive streak.

TANNEHILL OPENS DOORS TO TEAMMATE

BY DAVID BOCLAIR SI.COM MAY 7, 2020

NASHVILLE – Ben Jones is an avid outdoorsman who can rough it with the best of them.

Even the Tennessee Titans center has his limits, though.

Jones' home was one of more than 130,000 that lost electricity Sunday night when a rare weather event known as a derecho passed through the city. It was one of the largest power outages on record and as of Thursday morning some still had not had their service restored, including Jones.

Not all of those impacted, however, have a teammate like quarterback Ryan Tannehill, who literally opened his doors to the man who will be snapping him the ball this season.

"We're still out of power," Jones, Tennessee's starting center for the past four years, said. "[But] I've got a great teammate who's not staying in Nashville right now. So, we're able to stay at his house.

"Tannehill came in clutch for us because it got a little cold (Wednesday)."

Tannehill is currently in south Florida, his home for his first seven NFL seasons. With NFL team facilities closed and offseason work happening virtually, he has remained there to prep for his first full season as the Titans' starter.

Jones used his love of outdoor activities to create the Ben Jones Celebrity Clay Shoot four years ago, and the event has raised close to half a million dollars since its creation. He also is an avid hunter and fisherman.

Eventually, though, everyone needs their creature comforts.

RYAN TANNEHILL

"We roughed it out for three days," Jones said. "(Wednesday) night we got to come over here and get some hot water and a little TV actually."

TANNEHILL'S EYES OPENED TO SOCIAL INJUSTICE THROUGH FORMER TEAMMATE

BY MICHAEL GALLAGHER NASHVILLE POST JUNE 11, 2020

Tennessee Titans safety Kevin Byard said last week that one of the biggest solutions to helping fix the racial divide and social injustice in society is through education.

Byard's teammate, quarterback Ryan Tannehill, took his words to heart, using his platform to speak out against social injustice and point to the importance of education as a tool to battle racial intolerance.

"Education is a big part of it," Tannehill said. "Educating people, white people, who don't deal with it [and] to the reality of the situation. Just leveling the playing field. There's a lot of legislature that's going to have to get changed.

"I think the first step is awareness and education ... on the systematic injustices that have been going on for a long, long time. Once we can have that education, the awareness, then we can all kind of work together toward finding that equality that I'd hope we all want."

Tannehill made a post on his Twitter account on May 27 addressing the murder of George Floyd, stating everyone deserves to feel safe and protected in their communities.

Tannehill also said that he wished he would have taken the Black Lives Matter movement more seriously a lot sooner, but his eyes were opened a lot through former 49ers quarterback Colin Kaepernick taking a knee during the national anthem and several conversations with former Miami Dolphins teammate Kenny Stills.

"Do I wish I would have known more and been more supportive back in 2016? Yes, 100 percent, but we all make mistakes," Tannehill continued. "We all have to live and

RYAN TANNEHILL

learn and experience to grow, and I feel like I've done a lot of growing over the past four or five years...I hope to use what I've learned, just continue to educate myself, continue to learn and continue to try to push for change and make a difference.

"I think my conversations with Kenny (Stills) and just coming to realize what he's gone through in his life — getting ripped out of a car with his dad and everything stripped out of the car for no reason, weren't even speeding, left on the side of the road, they were traveling, all their clothes and everything, bags strung out on the side of the road. Things like that where it's like, I can't imagine being put in that situation and having to deal with that. You hear stories like that and then he gave me a bunch of resources, books that were written...Then I just started digging more and more into it as time went on. You go from kind of being naïve to the situation because of the [white] privilege, and my eyes kind of got opened to it. It was really kind of a shock for me...I think my views have definitely changed."

While the NFL and the greater society still have a long way to go in addressing racial equality, Tannehill's openness to have the difficult discussions and willingness to take the time to educate himself on such issues have earned him even more respect from his teammates.

"I respect Ryan (Tannehill) to the fullest," Byard said. "That's one thing about me, I don't look at guys as race. Ryan and his family, his wife, have treated my family with nothing but love and I respect him just for the man he is. The fact that he's speaking and using his voice to uplift others, black, white, or different ... it speaks volumes for his character. I will always treat him based upon that."

BENGALS COACH HELPED TANNEHILL BECOME THE PLAYER HE IS TODAY

BY MIKE HOGAN SPORTS ILLUSTRATED OCTOBER 31, 2020

Familiarity is a storyline every week in the NFL. Some, however, are bigger stories than others.

That is the case for Tennessee Titans quarterback Ryan Tannehill and Cincinnati Bengals head coach Zac Taylor this week.

The veteran quarterback and the second-year head coach have eight years of experience together, and it all started when both were just trying to find their way in 2008. Tannehill was Texas A&M's backup quarterback. Taylor, a former quarterback who had a short-lived NFL career, was just starting his coaching career as an offensive assistant of Texas A&M.

The pair spent four years together in College Station followed by four more years with the Miami Dolphins (2012-2015).

Sunday, they will square off against each other for the first time.

"I learned a ton of football from Zac [Taylor]," Tannehill said. "I have so much respect for him, the way he coaches the game, his work ethic, and just how he puts so much time and effort into preparing me each and every week. I definitely learned a lot of football from (Taylor) and am appreciative of all he did for me."

When the Dolphins drafted Tannehill with the eighth overall pick in 2012, so much was familiar for Tannehill. Taylor was his assistant quarterbacks coach, and former Texas A&M head coach Mike Sherman was then the Dolphins' offensive coordinator.

Taylor said it helped Tannehill transition smoothly to life as a starting quarterback in the NFL.

RYAN TANNEHILL

"Certainly, for a rookie to come in and already know everything about the offense from day one helped him right away," Taylor said on Thursday. "He very well may have won the job anyway had it been a new offense, but of course his familiarity with the offense from day one helped him instruct some of the veteran players on some of the nuances of the offense."

Tannehill had a mostly up-anddown stint in Miami. The Dolphins were nothing more than a mediocre football team, and the quarterback dealt with a handful of injuries that held him back.

However, he had his best statistical seasons in Miami in 2015, when Taylor was on the offensive staff as a quarterbacks coach and as the interim offensive coordinator for five games. Tannehill threw for more than 4,000 yards twice (2014, 2015) and at least 20 touchdowns while completing more than 60 percent of his passes in three of those four seasons.

The Dolphins decided to revamp their coaching staff at the conclusion of the 2015 campaign. In a way, that also marked the beginning of the end for Tannehill's time in Miami. He started the 2016 season out hot but sustained a torn ACL in Week 14 and missed the remainder of that season and the Dolphins' Wild Card playoff game. He again tore his ACL in training camp before the 2017 season and missed the entire season.

He appeared in just 11 games in 2018, and the Dolphins traded him to the Tennessee Titans in exchange for draft picks.

With the Titans, of course, Tannehill has revived his career. After taking over as starter in Week 6 of the 2019 season, Tannehill led the Titans to seven wins in 10 games en route to the postseason and the AFC Championship game against the Kansas City Chiefs.

He earned his first trip to the Pro Bowl, was named Comeback Player of the Year honors and then in the offseason signed a four-year contract extension.

Tannehill's success story has spilled over into this season. Through the first six games, Tannehill has been one of the top quarterbacks in the league, completing 139 passes on 203 attempts for 1,590 yards and 15 touchdowns, which is tied for second among all quarterbacks.

None of what has transpired has surprised Taylor, who said Tannehill is "the perfect quarterback for the Tennessee Titans."

"Very happy for him. He's a great human being, great teammate, very coachable, very hard on himself," Taylor said. "There is not a lot of weakness to his game. He's got a lot of strength, and you can just see his confidence right now. The team really believes in him."

And on Sunday, Taylor will try to defeat the player he has built such a strong relationship with for the first time in his career.

"He poses a very difficult challenge for us," Taylor said. "Not only do they have a great running game, great receivers, but they have a quarterback who is playing at one of the highest levels in the league right now. He's really impressive."

A.J. BROWN'S WORDS SAY MUCH ABOUT HIS OWN BRAVERY — AND ABOUT MIKE VRABEL

BY GENTRY ESTES THE TENNESSEAN NOVEMBER 18, 2021

A tough exterior was shed Thursday at a place where it's often required. That made it all more powerful: The tears. The courage. The vulnerability. The good — difficult, but good — conversation, the kind we all should probably have more often

This wasn't about football, but life.

I'm going to repeat that in this column.

Such a scene and topic wouldn't have been expected, though, during a game week at the home of the hottest team in the NFL, owners of a six-game win streak.

That's kind of the point. You don't know what's going on with someone.

Like Tennessee Titans receiver A.J. Brown, for instance. When he revealed Friday night on social media that he'd struggled with depression, it was jarring. Here was this enormously gifted, young NFL star with everything going for him. And he's admitting that a year previously he'd considered taking his own life.

It took selflessness and bravery for Brown – in a brutal sport played by tough-minded people – to go public with his own struggles in order to help others and bring awareness to mental health. On Thursday, Brown followed it up by speaking to reporters at the Titans' facility. He didn't have to do that, either.

He fielded questions Thursday with a cool maturity far beyond his 24 years, and one of those questions was about his Titans coach, Mike Vrabel.

MIKE VRABEL

Brown paused a bit longer to collect his thoughts on that one.

"You don't want to get emotionally attached or tied with someone, because there's a business side of it," Brown said. "I appreciate (Vrabel) so much. People like that, no matter how this business may go, forever I'll be a friend of his and he'll be a friend of mine.

"I appreciate him so much, just opening his door and just listening and trying to help me as much as (he) can. It doesn't go unnoticed with me. He's definitely family in my book."

Again, this isn't about football. What's important here is that it sounds like Brown is taking care of himself. He sought help and he says he's doing much better.

How prominent a role Vrabel played in that, I don't know. Brown's comments would suggest his coach did a lot more than stand on the side and critique his route-running.

Note to NFL teams: Find yourself a coach who is discussed by players the way Brown spoke of Vrabel.

Because it's not normal, even if it has become that way around the Titans.

Vrabel's players have been saying that sort of thing for a while. That his door has always been open for players to approach him about any topic, be it personal or professional. Like Brown, they tend to express an appreciation for him that goes beyond a standard player-coach relationship.

"Obviously, the conversations that I have with the players, I will keep between us," Vrabel said this week when asked about Brown. "I do appreciate his courage and his willingness to share that message. The mental health of our staff or everybody in this building is something that I focus on very regularly. ... It is part of our job to make sure that they can deal with the stresses of life, the stresses of

professional football, the strain it sometimes puts on their family."

Vrabel added that he is "relaying to the team that if you are willing to ask someone how they are doing, be willing to sit there and listen to them. Don't make it a fly-by."

I've known a lot of successful football coaches at all levels. Most are well-meaning and care about their players beyond winning games, but they don't all think this way. Such compassion isn't a given, and it can't be faked.

It's a unique strength that isn't always understood by those who'd sit back and wonder how this former Bill Belichick linebacker has been so successful with the Titans. Vrabel is no softie, of course. You look at him and see this hard-nosed, former jock – and yet his words and actions keep reflecting a lot more under the surface.

"He cares about the guys," Titans defensive coordinator Shane Bowen said. "Like he truly, is genuinely caring about each individual player on this team, whatever their role might be, whatever situation they are going through. I think when you care about guys, that's when you start to earn their trust, each their respect. And, ultimately, they are willing to do whatever for you."

Look at how Vrabel has assembled those around him. He's immensely loyal to those he trusts. With his coaches, both Bowen and offensive coordinator Todd Downing were promoted, just like Arthur Smith, Downing's predecessor.

Vrabel is also loyal to players. He doesn't lose phone numbers. Long is the list of those who've been released only to return to the Titans later in a contributing role. A large number of Titans players over the years, too, had previously been in Houston, where Vrabel was an assistant coach with the Texans.

I'm not cynical enough to believe Vrabel's relationship with players is strictly a means to an end for

MIKE VRABEL

winning. I don't mean to imply that on his part.

But it doesn't hurt.

The margin between franchises is so small in the NFL. The best head coaches tend to be the ones who've figured out how to get a locker room full of young millionaires to cohesively buy in and play their hardest each week, sacrificing themselves for the greater good of the team.

That's what Vrabel has done better than perhaps anyone in the NFL. The Titans play their tails off for him. They always have, and that's the reason why – no matter injuries or adversity – they've continued to win.

And the reason for that, actually, doesn't have much to do with football.

THINK YOU KNOW MIKE VRABEL? THERE'S A SIDE OF TITANS COACH THAT MIGHT SURPRISE YOU

BY DAN POMPEI THE ATHLETIC SEPTEMBER 2, 2021

The Mike Vrabel you think you know said he would cut off a valued body part to win a Super Bowl.

Now, when he walks past fans, he hears, "Hey coach, now that you got Julio Jones, get ready to say goodbye to your dick!"

The Mike Vrabel you think you know said he would fight every coach in the NFL if it meant the Titans would move up in the NFL standings.

The Mike Vrabel you think you know is all pushups, planks and squat thrusts on the sideline three hours before a game.

The Mike Vrabel you think you know refuses to acknowledge his 46 years, so he grabs the pads and mixes it up with his players at practice.

The Mike Vrabel you think you know talks trash like Conor McGregor.

"Little buddy," he says to receiver A.J. Brown during a training camp practice, "just wait for that tackling drill on Monday, little buddy."

The Mike Vrabel you think you know is Bill Belichick II. How could he not be after playing eight years for him and sharing three Super Bowl victories?

So you think you know the bigjawed head coach of the Tennessee Titans.

But do you really?

With the seventh-best winning percentage among his peers, Vrabel is universally respected as one of the best young coaches in football.

MIKE VRABEL

Vrabel often was referred to as coaching material during his 14-year NFL playing career as an outside linebacker, as if he were a mahogany tree destined to become a bookcase. But he didn't think about doing anything after football except watching grass grow.

Then on May 30, 2011, Jim Tressell unexpectedly resigned as head coach of Ohio State, and defensive coordinator Luke Fickell became interim head coach. Vrabel had not retired from playing yet, but Fickell, who was Vrabel's host when he visited Ohio State as a high school recruit and the best man at his wedding, asked him to coach linebackers. How could Vrabel say no?

When Urban Meyer replaced Fickell the following year, he made Vrabel his defensive line coach. Vrabel relished some aspects of the job that many coaches abhor. "He loved recruiting, going to people's houses, talking to the parents and kids," his wife, Jen, says.

Once the recruits were his, he fostered the relationships, trying to understand their stories. He wanted to know what made them who they were and what was important to them. The Vrabels hosted the defensive linemen for cookouts and pool parties at their house.

It really was a return to Vrabel's roots.

Mike credits his father Chuck Vrabel with teaching him how to be a teammate. Vrabel was playing in a little league baseball game and asked two friends if they would come over afterward to swim and have a sleepover. When Mike told dad that a couple of kids were coming, Chuck said, "Either the whole team is coming, or nobody is coming."

As a sophomore at Walsh Jesuit High School in Cuyahoga Falls, Ohio, Vrabel started on the varsity football team on Friday nights. When his sophomore classmates played Saturday morning, Mike made it a point to be on the sidelines, offering cups of water and words of encouragement.

"It didn't matter that he was the varsity guy," his father says. "It was more important to him that they were friends ... I would say he values friendships above all."

As a player in the NFL, Vrabel was known as the kind of teammate who lifted all around him. He had to sweat out making the roster as a special-teams contributor the first four years of his career in Pittsburgh. Through force of will, he became a team captain on a dynasty, an All-Pro and a two-way player. And finally, he was a not-as-good-as-he-used-to-be veteran who was valued because of his intangible influence.

On the day Belichick traded Vrabel, this is what he said: "Mike Vrabel epitomizes everything a coach could seek in a professional football player: toughness, intelligence, playmaking, leadership, versatility and consistency at the highest level."

He showed qualities, in other words, that could make an exceptional coach.

Three years into his coaching career at Ohio State, Vrabel was hired to coach linebackers with the Texans. Bill O'Brien's program was different from Meyer's that O'Brien Belichick's in welcomed family member involvement. If Vrabel ever became a head coach, he thought, that's how he would do it.

Vrabel became a head-coaching candidate after two years as O'Brien's linebackers coach and one year as his defensive coordinator. He interviewed with the Colts, Lions and Titans. Most head-coaching candidates are sought after because of cutting-edge strategies or distinguishing runs of success. Not Vrabel.

His rapid ascension was about his presence and his human touch.

Titans center Ben Jones texted Vrabel one morning before a practice last spring. He was running late for work because one of his kids had been ill overnight.

"Family comes first," came the reply.

The head coach of the Titans makes sure his players know he thinks OTAs are voluntary. Anything else would be hypocritical. Vrabel didn't always attend OTAs when he was playing. He spent his offseasons in Columbus and prioritized coaching his sons, Tyler and Carter.

When he wasn't coaching, Mike, like many parents in the stands, sometimes had difficulty hiding frustrations.

"I was really bad," he says. "I'd mumble. Every at-bat, I was like, oh, get your elbow up, load your back foot. And I don't know anything about baseball."

Tyler had been a defensive lineman, but he was not a natural. That was unexpected because he is "the son of." Jen says it was "a disaster" when Mike watched Tyler play football early in his high school days.

"I'd tell him you don't always have to say everything that comes to your head," she says. "You don't have to say it aloud. You can think it and not say it."

Tyler came to work with his father at the Texans' offices and got to know Jones, who was on the Texans at the time, guard David Quessenberry and offensive line coach Mike Devlin. They brought Tyler into their offensive line world, and it felt like home to him. He sat in their position group meetings, participated in their drills and lifted weights with them.

Tyler became an offensive lineman when he began his senior year of high school. He's now a senior starter at left tackle for Boston College and an NFL prospect.

MIKE VRABEL

It took time for Mike to understand Tyler's struggles weren't his struggles or a reflection of him. Something clicked when Vrabel heard ESPN's Mark Schlereth say the only thing you should tell your kids about their sports is you can't wait to see them play.

"Now I watch the game probably how my grandma used to watch me," he says. "I just watch Tyler. I don't even know if it's a good play or bad play, I just watch him. Then I'll be like, 'What happened on the play? Was it a completed pass?"

Tyler, offensive tackle, is his own man now. So is Carter, a third baseman at Volunteer State Community College in Gallatin, Tenn. Whereas Mike is clean-cut, both sons have long hair and full sleeve tattoos on their arms. Carter wears earrings. "We try to support them and love them, but that's who they are," Mike says.

Letting go can be challenging for parents whose children are coming into their own. It also can be challenging for head coaches. Vrabel has come to terms with having less direct control over games as a head coach than he did as a linebacker. Now, he thinks of himself as an "influencer" of his team rather than an authoritarian.

He tries to communicate to his players in different ways so his message is understood by everyone. Vrabel knows not every player can absorb the game plan by looking at play diagrams or sitting in a classroom. His appeal to Titans owner Amy Adams resulted in a "mobile classroom" in the Titans' indoor facility that enables players to walk through plays while watching tape on 12-foot screens on wheels.

Vrabel is sensitive about learning

In grammar school, Carter, who has a bold nature like his father, didn't read as well as was expected. He found it difficult to sit at a desk all day. It took him hours to do 30 minutes of homework. As a

quarterback, Carter couldn't understand the play call. He was frustrated and angry. His parents tried everything to help him and to help themselves, even family counseling. It was, in Jen's words, a "long struggle."

The NFL gives much to its players and takes much in return. Vrabel wonders what moving so much during his playing career took from his family. "I think," Vrabel says and then pauses. Deep breath. "I think sometimes Carter gets the short end of the stick."

Once Vrabel was settled in Columbus as an assistant at Ohio State, he thought he was in the best place for Carter, so the plan was to stay there. It was with trepidation that he took the job with the Texans, and initially, Carter struggled with it. But over time, Carter found teachers in Houston and then in Nashville who brought out his best.

Carter is in a good place now. So is his family.

Everybody, Vrabel knows well, is dealing with something in their life. Vrabel makes it a point to know what that something is for every player and coach on his team.

"One thing I'm proud of and grateful for is when I stand up in front of the team, there will be many players sitting very closely to one another who all have shared something with me, or I know they are dealing with something," Vrabel says. "It's a parent who's sick, a child they haven't seen. They may not know that a person sitting five feet away from them is dealing with the same thing. But I do because I've had conversations with them."

Defensive tackle Jeffery Simmons couldn't play for the first seven games of his rookie season in 2019 because he was recovering from a torn ACL. Being on the sidelines was an emotional challenge. It's the kind of struggle most players keep to themselves. Simmons shared it with his head coach.

"Sometimes I went in his office and shed a couple tears because it was so stressful and I wanted to be the best," Simmons says. "He'd listen and talk to me."

Some coaches close their doors and want players to communicate with them through predetermined channels. There are no barriers to Vrabel, who is all over the building, touching as many people as he can.

It was difficult for him — "miserable" was the word he used — to be quarantined in his basement for 10 days after recently testing positive for COVID-19. Even though Vrabel had only mild symptoms, he was cut off from that which feeds him.

Vrabel, like O'Brien, enjoys having kids around. When Titans strength coach Frank Piraino brings his baby Milo around, Vrabel asks to hold him.

Vrabel encourages his assistants to take time off to see their kids' games in the offseason. "If they have something to go to at 3, I want them to get out of here," he says.

Before camp started, Vrabel had a pool party for his coaches and their families at his home. Another day, he had the team's rookies over. He made chicken wings with a dry rub on his Green Egg.

Vrabel fancies himself a grill master and hones his craft with help from TikTok. On "TikTok Tuesdays" he prepares dinner with a TikTok recipe.

"It's a stupid pleasure," he says.

"He's addicted," Jen says.

Whereas Jen asks Mike for advice on her fantasy football team, Mike asks her advice on the Titans. They met as Ohio State freshmen in a time management class and have been together since. Mrs. Vrabel undoubtedly has an influence over the team that is favored to win the AFC South.

MIKE VRABEL

"She knows a lot about the game," Vrabel says of his wife, who was a volleyball setter for the Buckeyes and still is sixth in all-time assists at the school. "She has seen me play over 200 football games. She's seen me, coach. I think she has a good grasp on what you need, the decisions we make. We have conversations about the game, the team, what the message should be."

Jen encourages him to focus more on the journey and less on the destination. He is good at reveling in the moment.

Laughter follows him down hallways, through the locker room, in and out of meeting rooms and onto the grass.

"He has called me 'Fat Boy' from day one," Jones says. "It don't matter if I'm walking into church or lunch. I hear it from across the room. But it goes both ways."

On Vrabel's birthday, Jones pranks his coach. Once, it was a cream pie in the face. Another time it was a bowl of oatmeal over his head. He got him with baby powder, too — that was a good one.

Whenever Jones is in the building, he stops by to say hello. They might grab lunch together. If it's a slow day in the offseason, they'll sneak out for a round of golf.

This is an unusual head coachplayer dynamic, but it works because of trust and mutual respect. Jones says he wants his children to be as respectful to everyone as the head coach is.

Vrabel was working with Simmons on a pass rush drill, and Simmons didn't get his hands up high where they should have been. Vrabel subsequently punched Simmons in his chin with a hand shield. If that wasn't embarrassing enough, Vrabel showed the video to the whole team the next day for their amusement.

"I told him we'd get our matchup again eventually," Simmons says.

"We talk a lot of trash to each other."

Although Vrabel sometimes acts like he's the same age as his players, no one dares try to take advantage of him. What he tells his players is he will treat them the way they treat the team

"The relationships allow him to have that back and forth with the players and at the same time hold them accountable," says Titans defensive coordinator Shane Bowen, who previously worked with Vrabel as a graduate assistant at Ohio State and as a quality control coach in Houston. "He's demanding. He really is."

In practice, Vrabel insists that all his players go "two stripes," or 10 yards, once a receiver catches a ball or a ball carrier takes off. When Vrabel sees a player not finishing a play or loafing, the response is immediate and forceful. If he catches it on tape, he calls out the player in a team meeting and uses a red dot from a laser pointer as a weapon.

The Titans respect what he says, and they respect what his media guide bio says. How could they not? But Vrabel does not expect a free pass because of his yesterdays.

Vrabel is in prove-it mode when he grabs the pads and gets physical with his players in practice. And when he's in prove-it mode, everyone else had better be as well.

There are many benefits, the way Vrabel sees it. It is impactful for players to learn technique from the head coach. There is no better way to evaluate than to line up against someone. How better to bond? It provides opportunities for him to give players a piece of his heart, and a piece of his mind.

Before Simmons was healthy enough to participate in practice, he worked with Vrabel for about 40 minutes every day.

"I did my rehab in the morning, and when the time came to do some hands-on stuff, it was with no one else, it was with Vrabes," Simmons says. "Being a young player especially, you feel like you are gaining something, especially coming from a head coach being hands-on. That's how I gained all my respect for coach Vrabes. I feel like he might still like to be a player the way he wants to take contact on."

At night, Vrabel's knee aches, and his Achilles gets tight. That's what ice is for.

"You guys always seem to try to hit that pad harder when I'm holding it or wearing it," he yells to his players. "You should hit the guy on Sunday as hard as you hit me."

The Mike Vrabel you think you know is sounding like Belichick. If you didn't know better, it could be the voice of the Patriots coach, not the Titans coach.

"Say what you want," he says. "I'm just telling ya, this is what he's going to do. I'm just telling ya, this is what they are going to fucking do."

This is his Belichick imitation. But sometimes, his words sound like Belichick's without trying. "It's only natural to hear a voice for eight years that you say some of those things," he says.

He tries to be like Belichick in how he pays attention to detail, the way he prepares for every possibility, and how he stresses accountability.

"I try to explain to the players that I coach you how I've always been coached," Vrabel says. "There are a lot of things I learned from Bill."

Jen says her husband and Belichick are very different people, but she can see Belichick's influence on him.

"Mike is like him with the media — doesn't want to say anything to anybody, and he thinks it's kind of funny," she says.

MIKE VRABEL

The point that has been missed with Vrabel is his image has been shaped — and misshaped — by his sense of humor. When Vrabel said he would cut off that valued body part, he was joking around on a podcast hosted by two of his players, Taylor Lewan and Will Compton.

The fight talk began because John Harbaugh and Vrabel exchanged words during a pregame skirmish last year between the Ravens and Titans. Then before a playoff rematch between the teams, ESPN's Dianna Russini light-heartedly asked Vrabel who would win a fight between him and Harbaugh, drawing a laugh from Vrabel and his comment about being willing to fight every coach if it made a difference in winning.

"John Harbaugh and I were laughing about this in the offseason," Vrabel says now. "The one thing he and I wanted to make a point of emphasis about this year was taunting. And here our teams are like nose to nose with each other, and the two of us are pushing for taunting rules. I have nothing but respect for the coaches in this league and especially John Harbaugh."

The ultimate team player isn't doing pushups on the 10-yard line before games anymore because he doesn't want the cameras on him. "Sundays are not about the coach," he says. "So I'll figure out something else to do."

Vrabel has coached the Titans to three straight winning seasons. He might not have to cut off a valued body part to get to where he wants to be. The real way to get there, he knows, is less startling.

"This will only be my fourth year, so we're trying to build something here, build some consistency, have an identity, understand what our culture should look like, and continue to host playoff games and make playoff runs," he says.

His wife says Vrabel is learning it's about more than winning or losing.

"Sometimes, I am like, 'Can we just play a game with the family, and if you don't win, you're not mad?" she says. "That's a part of him, but it's a part we're working on."

While he works on it, Vrabel knows grilling chicken wings for rookies and holding babies will only get him so far.

"You are never going to get the 'Attaboy, what a great guy,' unless you win," he says. "You can impact lives and I think you can be real and honest and empathetic and try to help guys, but you also have to win."

After Vrabel said he would cut off a valued body part, he added that Jen gladly would do it for him.

A priest friend texted Jen shortly after.

"Is everything OK?" the priest asked, prompting chuckles.

Yes, everything is OK. Better than OK.

People just don't know Mike Vrabel.

TITANS' VRABEL
DETERMINED TO KEEP
SUICIDE-PREVENTION
MESSAGE GOING:
'PEOPLE ARE THERE FOR
YOU'

BY MIKE JONES USA TODAY SEPTEMBER 30, 2020

If you or someone you know may be struggling with suicidal thoughts, you can call the U.S. National Suicide Prevention Lifeline at 800-273-TALK (8255) any time day or night, or chat online.

Mike Vrabel couldn't let the call for help go unanswered. Not this one.

Like countless others, the request for assistance reached the inbox of the Tennessee Titans head coach. But this message from the Jason Foundation -- a Tennessee-based mission dedicated to preventing youth suicide -- grabbed Vrabel, and the coach concluded that he had to act

Since 2000, the Titans had donated proceeds from their specialized license plate program to the Jason Foundation and nine other Nashville-area charities. But when broached about lending his voice to the cause, Vrabel eagerly obliged, determined to help fight the "Silent Epidemic."

Throughout September (which is Suicide Prevention and Awareness Month), he lent time and resources to the Jason Foundation. He also has done a series of public service announcements as part of the organization's educational programs geared toward equipping young people, educators and parents with tools and resources to help identify and assist at-risk youth.

Tennessee Titans head coach Mike Vrabel wants to keep the message of suicide prevention going all year round.

But as September draws to a close, Vrabel doesn't want the message to fade into obscurity. Although the

MIKE VRABEL

Suicide Prevention and Awareness Month campaigns may end, the coach intends to remain vocal about preventing suicide.

"It's something that's critically important, not only to the suicide prevention, but the mental health and well-being of our adolescents," Vrabel told USA TODAY Sports in an interview last Friday. "I've got a 20-year-old son and an 18-year-old son, and obviously, the environment they are growing up in is different than the environment that I grew up in with the social media and the make-believe that's portrayed on those avenues.

"So, I really want to spread awareness and try to help prevent what is the second-leading cause of death in people 10 to 24 years old."

The mission is important to Vrabel, not only because he's the father to young men but also because of two painful experiences within his football family.

In 2012, Hall of Fame linebacker and New England Patriots teammate Junior Seau took his own life.

Vrabel still remembers the day he learned of Seau's death. Then an assistant coach at Ohio State, Vrabel was on a recruiting trip in Indianapolis.

Vrabel recalled, "It was a pretty traumatic experience for all of us. ... He was a great teammate and I was lucky to have spent time with him."

Then, in the June 2019, one of the Titans' equipment assistants, George Cheng, died by suicide, shaking members of the organization.

When the Titans players returned to the area for training camp roughly a month later, Vrabel, who attended the 28-year-old Cheng's funeral, began talking with his players about the importance of communication and accountability as tools to help prevent suicide. A year later, the partnership with the Jason Foundation has strengthened Vrabel's resolve and message to his players, the team's fans and his sons.

"The one thing that the Jason Foundation has tried to educate parents and teachers about: what the warning signs could be. If you're not sure, you have to make sure. Or, you're telling someone else, 'I'm not sure about so-and-so.' It's not unlike a player that may have had on the field with a head injury. You tell someone, 'Hey, I'm not sure, but he's not seeming like himself.'"

As Vrabel points out, simple checkins with loved ones can wind up making a difference. So, whether with his children, former teammates or Titans players, he makes a point of keeping those lines of communication open, while also maintaining transparency.

"It's about providing a safe space for them to talk," Vrabel said, discussing talks with his sons. "I think it's important to share my own personal feelings and fears. Again, I've learned through my own communication and therapy that when you're in the river, one side is anxiety and one side is depression and you're trying to steer clear of those. You're trying to steer clear of worrying about the past and trying not to worry about what could happen wrong in the future. You're trying to focus on the present."

The coach understands the mental anguish that isolation and loneliness can create. And that's part of the reason why immediately after his playing days, he got into coaching, believing that maintaining an active life would help guard against depression. He encourages healthy habits, but more than anything, he hopes to convey the message that it's always okay and important to reach out to others for help.

"Suicide is not the answer to a bad day or a bad week, and if you feel hopeless or sad, there's someone willing to help you, to listen, to talk to you," Vrabel urges. "Whether it's a coach, a teacher, your parents or an aunt, uncle or a friend, you have to understand that there are always

MIKE VRABEL

people that will be there for you no matter how bad you feel."

TITANS' RASHAD WEAVER SAYS HIS MOM WON'T PAY HIS PHONE BILL ANYMORE: 'I FEEL BETRAYED'

DANIELLA MEDINA THE TENNESSEAN JULY 2, 2021

Are you still on your family's cell phone plan?

Tennessee Titans' defensive end Rashad Weaver was. Up until Wednesday.

Weaver's mother, Autumn DeLaPorte, told him he would need to pay for his phone bill since he's in the NFL now, Weaver tweeted.

"My mom decided today, on her birthday she wanted to break 23 years of trust and bond we had built...." Weaver tweeted. "By telling me I'm in the NFL and I need to pay for my own phone bill.

"I feel betrayed," he said.

Weaver, 23, was drafted by the Titans in the fourth round with the No. 135 overall pick in the 2021 NFL Draft. The former Pitt standout missed the entire 2019 season with a knee injury, but bounced back in 2020 and earned honors including All-America and first-team ACC.

According to Spotrac, an online sports team and player contract resource, Weaver signed a four-year \$4,139,664 contract with the Titans. His average salary is \$1,034,916.

One day before the NFL Draft, the Fort Lauderdale native was charged with misdemeanor assault in Allegheny County, Pennsylvania, court records show.

Weaver was among the draft picks to participate at rookie minicamp, Titans coach Mike Vrabel said in May.

"Everything I've seen from Rashad here in person, he's been one who's been attentive and wants to try to be a good teammate and is taking

RASHAD WEAVER

coaching," Vrabel told reporters when asked if he feels Weaver fits the team's culture. "We understand the severity of the accusations. We take them very seriously, but we're also going to allow the legal process to play its part and run its course."

Weaver is due in court for a preliminary hearing on the charge in October.

TITANS ROOKIE OLB RASHAD WEAVER FOCUSED ON IMPROVING, WHILE HIS TEAMMATES HYPE HIM UP

BY JIM WYATT TENNESSEE TITANS AUGUST 16, 2021

NASHVILLE – Just minutes after the Titans selected Rashad Weaver in the fourth round of the NFL Draft, the outside linebacker gave his own draft day critique.

Weaver, a semifinalist for the Bednarik Award (presented to the national defensive player of the year) during his final season at Pittsburgh, said he felt like the Titans got the biggest steal of the draft

In his preseason debut against the Falcons, Weaver made quite a first impression as he began to make his case.

"Honestly, after the game I was pretty confused," Weaver said with a smile on Sunday. "In college, I was nervous before games, but I was super-relaxed out there (in Atlanta). I was just like, 'There's nothing to lose, just go out there and have fun, play, and show what you've got."

While playing 39 snaps, Weaver showed he's pretty talented.

In Tennessee's 23-3 win over the Falcons, Weaver was credited with 1.5 sacks, two quarterback hits, three tackles, and one tackle for a loss in the contest, and he also batted down a pass

Weaver said the coaching staff told him to let go of the stress, and play.

"Just getting the green light from Coach Vrabel and the coaches, to just go hard, go play, and we'll fix the stuff on film," Weaver said. "When someone tells you that, they just want to see you play hard with effort, you can just go out there and run around full speed and make good things happen."

RASHAD WEAVER

Weaver, selected with the 135th overall pick of the 2021 NFL Draft, missed the entire 2019 season due to a torn ACL injury. The injury followed a 2018 season when Weaver started all 14 games and compiled 47 tackles, 14 TFLs, 6.5 sacks, four pass breakups, three fumble recoveries and two forced fumbles.

Weaver said he learned a lot of patience, and a lot about himself, while recovering from the injury, and in 2020 he exploded back on the scene while earning consensus All-America status last season with the Panthers from four of the NCAA's recognized selectors: Associated Press, American Football Coaches Association (AFCA), Football Writers Association of America (FWAA) and Walter Camp Football Foundation.

In nine games in 2020, Weaver (6-4, 259) totaled 35 tackles, 14.5 tackles for loss, 7.5 sacks, three forced fumbles and a fumble recovery. He led the ACC in sacks per game (0.83 avg.) and tackles for loss per game (1.61 avg.).

His new teammates with the Titans were impressed with his NFL debut.

"Those guys are always messing with me, so they're hyping me up and stuff," Weaver said with a smile. "And I am just like, 'Chill, I've got to stay level-headed.' And they are like, 'It's OK to be happy and smile.' I am walking around here just trying to stay focused and keep (working) each day."

Weaver, of course, knows he still has a lot of work to do.

He's still learning, and he's trying to improve so he'll be ready to make an impact during the regular season.

When Weaver watches himself on film, he sees plenty of room for improvement.

He knows he's just getting started.

"That goes back to college, the way we ran our d-line room," Weaver said. "I constantly look at what I need to work on. Even plays that I made, (I look) at what I did wrong and could have done better, because there's always going to be better competition, or someone that is going to be prepared for the next play.

"So you have to prepare yourself for those plays when it is not that easy. I always look at what I can do better."

TITANS OFFSEASON AWARD WINNERS LOGAN WOODSIDE, RASHAAN EVANS, RASHARD DAVIS POISED FOR BIGGER ROLES

BY ERIK BACHARACH THE TENNESSEAN AUGUST 5, 2020

Quarterback Logan Woodside, wide receiver Rashard Davis and inside linebacker Rashaan Evans were named the Titans' offseason performers of the year, coach Mike Vrabel said on a Zoom conference call Wednesday.

In trying to determine the significance of the offseason awards, it's worth taking a quick glance back at the 2019 winners and observing what it meant for each of them.

In 2019, during a much more traditional offseason, Vrabel and his staff named four winners: quarterback Marcus Mariota, running back David Fluellen, wide receiver Cameron Batson and defensive lineman Matt Dickerson.

Mariota: This was another endorsement of Mariota in the lead-up to a make-or-break season for him in Nashville. We know how it panned out – Mariota is now playing for the Raiders – but with rumors swirling about a quarterback competition between Mariota and Ryan Tannehill in the 2019 offseason (spoiler: there actually was none), this was yet another nod in favor of Mariota.

Fluellen: Vrabel handpicked Fluellen for an offseason award in 2019. If there was any doubt about the running back's chances of making the roster (and what the coaching staff thought of him), this helped to dispel that notion.

Batson: Batson entered training camp competing with Darius Jennings for the No. 6 wide receiver spot. An offseason award seemed to point to Batson having a real shot at upstaging Jennings, who in 2018 led

LOGAN WOODSIDE

the league in kickoff returns. But an injury suffered in training camp prevented Batson from making such a push.

Dickerson: Dickerson played in three games as a rookie in 2018 after signing with the Titans as an undrafted free agent, but he was by no means a lock to make the 53-man roster out of training camp in 2019. His offseason award was the first indication that he was well on his way to doing so.

As for the 2020 offseason, things were different. There were no organized team activities, no minicamp. Instead, a lot of virtual meetings. Still, Vrabel and his staff were able to determine three winners.

"We couldn't evaluate many guys and the efforts that they put in outside of Zoom," Vrabel said. "So we just kind of had to give it some thought and (our) observations throughout those meetings, guys that showed leadership and improvement through the course of our installation."

Logan Woodside

This one shouldn't come as a surprise. Titans coaches and even players have been singing Woodside's praises all offseason in the lead-up to what will be an important training camp for the 25-year-old. Woodside, who has yet to be on an active NFL roster, has a chance to cement his role as the team's backup to Tannehill.

Titans general manager Jon Robinson could look to bring in a veteran quarterback through free agency as more of a reliable safety net for Tannehill, but all indications so far point to the QB2 job being Woodside's to win.

Rashard Davis

Another one that shouldn't come as a surprise, at least not after Vrabel's Zoom conference call with reporters in June, when he gave Davis an unsolicited shoutout. "A young receiver that we had last year that played some for us, made a couple big catches down the stretch. I think he's really put a lot into it," Vrabel said at the time.

Titans wide receiver Rashard Davis (12) warms up before a game against the Texans at NRG Stadium last season.

The Titans have their top three receivers locked in with A.J. Brown, Corey Davis and Adam Humphries, and Kalif Raymond looks like the No. 4 for now. But beyond that, it's wide open. Rashard Davis should be considered very much in the mix for the last two spots on the wide receiver depth chart as he clashes with Batson, Cody Hollister and a handful of undrafted free agents.

Rashaan Evans

The Titans aren't bring back Wesley Woodyard, Jurrell Casey or Logan Ryan to their defense in 2020. In terms of leadership, that's three big blows.

But Evans, the team's first-round pick in 2018 and top returning tackler from a year ago, appears well equipped to take up a part of the leadership mantle. The offseason award is an endorsement of that.



ABRIDGED HISTORY

UPDATED THROUGH DEC. 20, 2021
THE NON-ABRIDGED HISTORY IS AVAILABLE
IN THE 2021 TITANS MEDIA GUIDE

2020 SEASON (II-5 REGULAR SEASON, O-1 PLAYOFFS) · IST PLACE AFC SOUTH

DATE	OPPONENT	SCORE	W/L	ATT
Sept. 14	at Denver	16-14	W	
Sept. 20	Jacksonville	33-30	W	
Sept. 27	at Minnesota	31-30	W	
Oct. 13	Buffalo	42-16	W	8,403
Oct. 18	Houston	42-36	W (OT)	10,166
Oct. 25	Pittsburgh	24-27	Ĺ	10,355
Nov. 1	at Cincinnati	20-31	L	9,712
Nov. 8	Chicago	24-17	W	13,871
Nov. 12	Indianapolis	17-34	L	13,949
Nov. 22	at Baltimore	30-24	W (OT)	
Nov. 29	at Indianapolis	45-26	W	12,464
Dec. 6	Cleveland	35-41	L	13,986
Dec. 13	at Jacksonville	31-10	W	15,896
Dec. 20	Detroit	46-25	W	13,797
Dec. 27	at Green Bay	14-40	L	
Jan. 3	at Houston	41-38	W	12,504
Jan. 10	Baltimore	13-20	L	14,029

	TITANS	OPP
Total First Downs	381	391
Rushing	142	113
Passing	203	247
Penalty	36	31
3rd Down: Made/Att	84/182	111/214
3rd Down Pct.	46.2	51.9
4th Down: Made/Att	10/16	15/26
4th Down Pct.	62.5	57.7
Possession Avg.	28:28	31:32
Total Net Yards	6343	6372
Avg. Per Game	396.4	398.3
Total Plays	1031	1076
Avg. Per Play	6.2	5.9
Net Yards Rushing	2690	1933
Avg. Per Game	168.1	120.8
Total Rushes	521	427
Net Yards Passing	3653	4439
Avg. Per Game	228.3	277.4
Sacked/Yards Lost	25/173	19/154
Gross Yards	3826	4593
Att./Completions	485/316	630/423
Completion Pct.	65.2	67.1
Had Intercepted	7	15
Punts/Average	50/45.1	45/47.7
Net Punting Avg.	50/40.1	45/41.8
Penalties/Yards	86/783	103/840
Fumbles/Ball Lost	15/5	21/8
Touchdowns	62	55
Rushing	26	18
Passing	33	36
Returns	3	1
DV DEDIODS 1 1	2 4	OT DTS

BY PERIODS Team Opponents		96 77	144 143	10			2	PTS 491 439
SCORING	TD	RU	PA	RT	PAT	FG	S	TP
Henry	17	17	0	0			0	104
Gostkowski	0	0	0	0	46/48	18/26	0	100
A. Brown	12	0	11	1			0	72
J. Smith	9	1	8	0			0	54
Sloman	0	0	0	0	5/5	2/2	0	11
Tannehill	7	7	0	0			0	46
C. Davis	5	0	5	0			0	30
Pruitt	3	0	2	1			0	18
Humphries	2	0	2	0			0	12
Batson	1	0	1	0			0	6
D. Evans	1	0	1	0			0	6
Firkser	1	0	1	0			0	6
Foreman	1	0	1	0			0	6
King	1	0	0	1			0	6
McNichols	1	1	0	0			0	6
Swaim	1	0	1	0			0	6
Westbrook-Ikhi	ne 0	0	0	0			0	2
Team	62	26	33	3	51/53	20/28	0	491
Opponents	55	18	36	1	42/47	21/23	1	439

 $\mbox{2-Pt Conversions:}$ Tannehill 2, Henry, Westbrook-Ikhine, TM 4-7, OPP 1-8

FUM/Lost: Tannehill 6/1, Henry 3/2, A. Brown 2/1, Batson 1/0, Brinkley 1/0, C. Davis 1/1, Douglas 1/0

RUSHING	No	Yds	Avg	Lg	TD
Henry	378	2027	5.4	94t	17
Tannehill	43	266	6.2	45t	7
McNichols	47	204	4.3	20	1
Foreman	22	95	4.3	15	0
D. Evans	14	54	3.9	9	0
Batson	4	20	5.0	11	0
Woodside	7	10	1.4	18	0
Perry	2	9	4.5	6	0
Hooker	1	4	4.0	4	0
J. Smith	2	4	2.0	3	1
Humphries	0	0			0

L	III.2 KEDAL	AK	714	12UI	I, U'I	PLA	UFF	י וכ	12
	Raymond			1	-3	-3.0	-3	3	0
	Team				2690	5.2	941		26
	Opponents			427	1933	4.5	59	-	18
	RECEIVING			No	Yds	Avg	Lg	ı	TD
	A. Brown			70	1075	15.4	731		11
	C. Davis			65	984	15.1	751	t	5
	J. Smith			41	448	10.9	63	3	8
	Firkser			39	387	9.9	45	5	1
	Humphries			23	228	9.9	23	3	2
	Henry			19	114	6.0	53	3	0
	Batson			12	100	8.3	18	3	1
	McNichols			12	55	4.6	g)	0
	Raymond			9	187	20.8	61		0
	Swaim			9	83	9.2	16	6	1
	Pruitt			5	49	9.8	221	t	2
	Blasingame			4	39	9.8	16	6	0
	Westbrook-Ikhine			3	33	11.0	19)	0
	D. Evans			2	27	13.5	24	ļ	1
	Hollister			1	12	12.0	12	2	0
	Foreman			1	5	5.0	51	t	1
	Tannehill			1	0	0.0	C)	0
	Team			316	3826	12.1	751	t	33
	Opponents			423	4593	10.9	751	t	36
	INTERCEPTIONS			No	Yds	Avg	Lg		TD
	Butler			4	111	27.8	68		0
	Hooker			4	11	2.8	6		0
	Fulton			1	44	44.0	44		0
	Cruikshank			1	13	13.0	13		0
	Joseph			1 1	5	5.0	5		0
	Borders			1	0	0.0	0		0
	J. Brown			1	0	0.0	0		0
	Byard					0.0	C		
	Landry			1	0	0.0	0		0
	T. Smith Team			0 15	5 189	12.6	68		0
	Opponents			7	81	11.6	25		0
	Opponents			,	01	11.0	20	,	U
	PUNTING No	,	Yds	Avg	Net	ТВ	In	Lg	В
	Kern 37		695	45.8	41.5	3	22	66	0
	Allen 8	3	404	50.5	40.0	1	0	65	0
	Daniel 4	1	157	39.3	30.0	0	0	52	1
	Team 50) 2	256	45.1	40.1	4	22	66	1
	Opponents 45		147	47.7	41.8	3	19	71	0
	PUNT RETURNS	No		FC	Yds	Avg	Lg		TD
	Raymond	23		11	208	9.0	40		0
	Batson	0		11	0				0
	Team	23		12	208	9.0	40		0
	Opponents	20		13	171	8.6	57	,	0

Batson	0	1	0			0
Team	23	12	208	9.0	40	0
Opponents	20	13	171	8.6	57	0
KICKOFF RETUR	RNS	No	Yds	Avg	Lg	TD
Raymond		15	275	18.3	30	0
Batson		11	231	21.0	35	0
D. Evans		9	206	22.9	31	0
Blasingame		1	11	11.0	11	0
A. Brown		1	42	42.0	42t	1
Kalu		1	2	2.0	2	0
Team		38	767	20.2	42t	1
Opponents		37	823	22.2	49	0
FIELD GOALS		1-19	20-29	30-39	40-49	50+
Gostkowski		0/0	2/3	4/5	5/10	7/8
Sloman		0/0	0/0	1/1	1/1	0/0
Team		0/0	2/3	5/6	6/11	7/8
Opponents		0/0	7/7	6/6	5/6	3/4

Gostkowski: (47N,44B,42N,25G)(51G,49G)(39G,31G, 30G,51G,54G,55G)()(27B,37N)(51G,45N)(53N)(40G) (50G,44N) (40G,40G,22G)(49G)()(53G)(38G)()()

Sloman, Ten.: ()()()()()()()()()()()()()()()(47G,37G)

TM: (47N,44B,42N,25G)(51G,49G)(39G,31G,30G,51G, 54G,55G)() (27B,37N)(51G,45N)(40G)(50G,44N) (40G,40G,22G)(49G)() (53G)(38G)()(47G,37G)

(35G)(36G)(16(3,76)) OPP: ()(35G)(41G,49N)(43G)(38G)(38G)(33G) (22G)(24G,43G) (30G,27G,29G)()(27G,43G)(53B,53G) (53G)()(24G,43G,28G,51G)

SACKS

Landry 5.5, Simmons 3, Crawford 2, D. Jones 2, King 1, J. Brown 1, Fulton 1, Ray 1, Reed 1, Vaccaro 1, R. Evans 0.5

TM 19, OPP 25

,

TACKLES (Solo-Assists-Total)
Byard (111-79-32), Butler (100-86-14), R. Evans (96-59-37), Vaccaro (83-62-21), Brown (76-45-31), Landry III (69-46-23), Long Jr. (50-28-22), Jones (49-29-20), Simmons (49-24-25), Hooker (44-30-14), King II (31-21-10), Joseph (29-25-4), Crawford (28-20-8), Borders (27-22-5), C. Jackson (21-12-9), Clowney (19-14-5), Fulton (16-14-2), T. Smith (14-10-4), Compton (14-8-6), A. Jackson (12-9-3), Dickerson (10-4-6), Kalu (8-7-1), Roberson (6-4-2), Orr (5-5-0), Skipper (5-4-1), Tart (5-2-3), Murchison (5-1-4), Beasley Jr. (3-2-1), Reed (3-2-1), Correa (2-1-1), Mack (2-1-1), Dzubnar (1-1-0), Ray (1-1-0), Raymond (1-1-0)

PASSING	Att	Cmp	Pct	Yards	Yds/Att	TD	Int	Lg	Sk/Yds	Rating
Tannehill	481	315	65.5	3,819	7.94	33	7	75t	24/173	106.5
Woodside	3	1	33.3	7	2.33	0	0	7	0/0	42.4
Kern	1	0	0.0	0	0.0	0	0	0	0/0	39.6
Humphries	0	0		0		0	0		1/0	
Team	485	316	65.2	3,826	7.89	33	7	75t	25/173	105.9
Opponents	630	423	67.1	4,593	7.29	36	15	75t	19/154	97.5

USUAL STARTING LINEUP

OFFENSE WR Corey Davis (84)

TE Jonnu Smith (81)

Taylor Lewan (77)/Ty Sambrailo (70)/David Quessenberry (72)

G Rodger Saffold III (76)

C Ben Jones (60) RG Nate Davis (64) RT Dennis Kelly (70)

TE Geoff Swaim (87) WR A.J. Brown (11)

QB Ryan Tannehill (17) RB Derrick Henry (22)

DEFENSI

DE Jack Crawford (94) NT DaQuan Jones (90) DT Jeffery Simmons (98)

DT Jeffery Simmons (98) OLB Jadeveon Clowney (99)

ILB Rashaan Evans (54) ILB Jayon Brown (55)

OLB Harold Landry III (58) CB Malcolm Butler (21)

SS Kenny Vaccaro (24) FS Kevin Byard (31)

B Desmond King II (33)/Adoree' Jackson (25)

SPECIALISTS

AFC EAST

K Stephen Gostkowski (3)
P Brett Kern (6)
PR Kalif Raymond (14)

KR Kalif Raymond (14)

Pro Bowl All-Pro

GM: Jon Robinson; Head Coach: Mike Vrabel

Asst. Coaches: Arthur Smith (off. coordinator), Craig Aukerman (ST), Brian Bell (strength and conditioning assist.), Scott Booker (safeties), Shane Bowen (OLB), Keith Carter (OL), Ryan Crow (assist. ST), Tony Dews (RB), Todd Downing (TE), Matt Edwards (def. assist.), Mondray Gee (strength and conditioning assist.), Jim Haslett (ILB), Chandler Henley (quality control), Zalk Kuhr (def. quality control), Anthony Midget (secondary), Rob Moore (WR), Pat O'Hara (QB), Frank Piraino (strength and conditioning), Luke Steckel (off. assist.), John Streicher (coordinator of football development), Mike Sullivan (assist. OL), Terrell Williams (DL)

AMERICAN FOOTBALL CONFERENCE STANDINGS

Pct

W

Buffalo	13	3	0	.813
Miami	10	6	0	.625
New England	7	9	0	.438
New York Jets	2	14	0	.125
AFC NORTH	W	L	Т	Pct
Pittsburgh	12	4	0	.750
* Baltimore	11	5	0	.688
* Cleveland	11	5	0	.688
Cincinnati	4	11	1	.281
AFC SOUTH	W	L	Т	Pct
Tennessee	11	5	0	.688
* Indianapolis	11	5	0	.688
Houston	4	12	0	.250
Jacksonville	1	15	0	.063
AFC WEST	W	L	Т	Pct
Kansas City	14	2	0	.875
Las Vegas	8	8	0	.500
Los Angeles Charg	gers 7	9	0	.438
Denver	5	11	0	.313

NATIONAL FOOTBALL CONFERENCE STANDINGS

NFC EAST	W	L	Т	Pct
Washington	7	9	0	.438
New York Giants	6	10	0	.375
Dallas	6	10	0	.375
Philadelphia	4	11	1	.281
NFC NORTH	W	L	Т	Pct
Green Bay	13	3	0	.813
* Chicago	8	8	0	.500
Minnesota	7	9	0	.438
Detroit	5	11	0	.313
NFC SOUTH	W	L	Т	Pct
New Orleans	12	4	0	.750
* Tampa Bay	11	5	0	.688
Carolina	5	11	0	.313
Atlanta	4	12	0	.250
NFC WEST	W	L	Т	Pct
Seattle	12	4	0	.750
* Los Angeles Rams	10	6	0	.625
Arizona	8	8	0	.500
San Francisco	6	10	0	.375

* Wild Card for Playoffs

SCORE

67,431

OPPONENT

at Cleveland

DATE

Sep. 8

Fumbles/Ball Lost

Rushing Passing

Returns

Touchdowns

2019 SEASON (9-7 REGULAR SEASON, 2-1 PLAYOFFS) · 2ND PLACE AFC SOUTH

Sep. 8	at Cleveland	43-13	VV	67,431
Sep. 15	INDIANAPOLIS	17-19	L	62,849
Sep. 19	at Jacksonville	7-20	L	58,613
Sep. 29	at Atlanta	24-10	W	72,108
Oct. 6	BUFFALO	7-14	L	66,910
Oct. 13	at Denver	0-16	L	75,815
Oct. 20	L.A. CHARGERS	23-20	W	62,431
Oct. 27	TAMPA BAY	27-23	W	62,073
Nov. 3	at Carolina	20-30	L	72,540
Nov. 10	KANSAS CITY	35-32	W	68,864
Nov. 24	JACKSONVILLE	42-20	W	60,926
Dec. 1	at Indianapolis	31-17	W	60,361
Dec. 8	at Oakland	42-21	W	52,760
Dec. 15	HOUSTON	21-24	L	65,265
Dec. 22	NEW ORLEANS	28-38	L	66,756
Dec. 29	at Houston	35-14	W	71.794
Jan. 4	at New England	20-13	W	65,878
Jan. 11	at Baltimore	28-12	W	71,254
Jan. 19	at Kansas City	24-35	L	73,656
T. (.) F (TITANS		OPP
Total First		317		335
Rushir	•	104		95
Passir		177		213
Penalt		36		27
	own: Made/Att	70/185		74/204
	own Pct.	37.8		36.3
	wn: Made/Att	4/14	10/25	
	own Pct.	28.6		40.0
Possessio		28:31	31:29	
Total Net Y		5,805	5,752	
	er Game	362.8		359.5
Total F		949	1056	
	er Play	6.1		5.4
Net Yards		2,223		1,672
	er Game	138.9		104.5
	Rushes	445		415
Net Yards		3,582		4,080
	er Game	223.9	255.0	
	d/Yards Lost	56/374		43/276
Gross		3956		4356
	ompletions	448/297		598/386
	letion Pct.	66.3		64.5
1111-				
	tercepted	8		14
Punts/Ave	rage	78/47.1		71/46.5
Punts/Ave	rage unting Avg.			

BY PERIODS		1	2				T	PTS
Team		69	77	11	0 14	6	0	402
Opponents		74	99	8	7 7	1	0	331
SCORING	TD	RU	PA	RT	PAT	FG	S	TP
Henry	18	16	2	0			0	108
A. Brown	9	1	8	0			0	54
Succop	0	0	0	0	24/25	1/6	0	27
Tannehill	4	4	0	0			0	26
Santos	0	0	0	0	12/12	4/9	0	24
Sharpe	4	0	4	0			0	24
Jon. Smith	3	0	3	0			0	18
Parkey	0	0	0	0	5/6	3/3	0	14
C. Davis	2	0	2	0			0	12
Humphries	2	0	2	0			0	12
De. Walker	2	0	2	0			0	12
Joseph	0	0	0	0	9/9	0/0	0	9
J. Brown	1	0	0	1			0	6
Butler	1	0	0	1			0	6
Evans	1	0	0	1			0	6
Firkser	1	0	1	0			0	6
Kelly	1	0	1	0			0	6
D. Lewis	1	0	1	0			0	6
Pruitt	1	0	1	0			0	6
Quessenberry	1	0	1	0			0	6
Raymond	1	0	1	0			0	6
T. Smith	1	0	0	1			0	6
Wake	0	0	0	0			1	2
Team	54	21	29	4	50/52	8/18	1	402
Opponents	39	14	25	0	30/35	21/27	0	331

21/9

54 21

29

16/9

39 14

25

0

2-Pt Conversions: Tannehill, TM 1-2, OPP 2-4

FUM/Lost: Tannehill 6/3, Henry 5/3, Mariota 3/0, A. Brown 1/0, C. Davis 1/0, Humphries 1/0, Jackson 1/1, D. Lewis 1/1, Raymond 1/1, De. Walker 1/0

RUSHING	No	Yds	Avg	Lg	TD
Henry	303	1,540	5.1	74t	16
D. Lewis	54	209	3.9	17	0
Tannehill	43	185	4.3	25	4
Mariota	24	129	5.4	15	0

PASSING	Att	Cmp	Pct	Yards	Yds/Att	TD	Int	Lg	Sk/Yds	Rating
Tannehill	286	201	2,742	70.3	9.59	22	6	91t	31/212	117.5
Mariota	160	95	1,203	59.4	7.52	7	2	75t	25/162	92.3
Kern	2	1	11	50.0	5.50	0	0	11	0/0	66.7
Team	448	297	3,956	66.3	8.83	29	8	91t	56/374	108.3
Opponents	598	386	4,356	64.5	7.28	25	14	63t	43/276	90.4

(9-7 REGI	JLA	R SEA	SON	, 2-I I	PLAYU	JFFS		4N)
Jon, Smith			4	78	19.5	57		0
A. Brown			3	60	20.0	49t		1
Dawkins			11	26	2.4	14		Ö
Humphries			1	1	1.0	1		0
Kern			1	0	0.0	0		0
Raymond			1	-5	-5.0	-5		0
Team			445	2,223	5.0	74t		21
Opponents			415	1,672	4.0	69		14
RECEIVING			No	Yds	Avg	Lg		TD
A. Brown			52	1,051	20.2	91t		8
C. Davis			43	601	14.0	38		2
Humphries			37	374	10.1	30		2
Jon. Smith			35	439	12.5	57		3
Sharpe			25	329	13.2	47		4
D. Lewis			25	164	6.6	24		1
De. Walker			21	215	10.2	29		2
Henry			18	206	11.4	75t		2
Firkser			14	204	14.6	39		1
Raymond			9	170	18.9	52		1
Pruitt			6	90	15.0	42		1
Blasingame			4	54	13.5	24		0
Jennings			2	17	8.5	11		0
Hollister			2	13	6.5	11		0
R. Davis			1	16	16.0	16		0
Byard			1	11	11.0	11		0
Kelly			1	1	1.0	1t		1
Quessenberry			1	1	1.0	1t		1_
Team			297	3,956	13.3	91t		29
Opponents			386	4,356	11.3	63t		25
INTERCEPTIO	NS		No	Yds	Avg	Lg		TD
Byard			5	79	15.8	28		0
Ryan			4	16	4.0	16		0
Butler			2	61	30.5	38t		1
Vaccaro			1	2	2.0	2		0
J. Brown			1	0	0.0	0		0
Landry			1	0	0.0	0		0
Team			14	158	11.3	38t		1
Opponents			8	204	25.5	86		0
PUNTING	No	Yds	Avg			In	Lg	В
Kern	78	3,672	47.1			37	70	0
Team	78	3,672	47.1			37	70	0
Opponents	71	3,300	46.5	42.7	7 5	32	64	0
				W.L.		100		

PUNT RETURNS	No	FC	Yds	Avg	Lg	TD
Humphries	12	19	78	6.5	21	0
Raymond	4	7	45	11.3	14	0
Jackson	3	1	26	8.7	17	0
R. Davis	2	3	9	4.5	10	0
Sims	1	0	11	11.0	11	0
Team	22	30	169	7.7	21	0
Opponents	30	19	269	9.0	42	0
KICKOFF RETURN	IS	No	Yds	Avg	Lg	TD
Raymond		18	403	22.4	45	0
Jennings		9	196	21.8	26	0

Jennings	9	190	21.8	20	U
Jackson	2	23	11.5	23	0
Jon. Smith	1	16	16.0	16	0
Team	30	638	21.3	45	0
Opponents	37	877	23.7	47	0
FIELD GOALS	1-19	20-29	30-39	40-49	50+
FIELD GOALS Santos	1-19 0/0	20-29 0/0	30-39 1/3	40-49 2/3	50+ 1/3
Santos	0/0	0/0	1/3	2/3	1/3
Santos Succop	0/0 0/0	0/0 0/0	1/3 1/1	2/3 0/4	1/3 0/1

TEAM/Santos: (37G,53G) (49G,45N) () (45G) (50N,36N, 33B, 53N)

OPP: () () (40G,48G) (32N,42G) () (31G,53G,48G) (29G, 50G) (22G,48G,24G) (35G,49N) (30G,41G,43G,39G,52B) (49G,50G) (55N,53B,28G,46B) () (29G) (47G) ()

Landry 9, Casey 5, Correa 5, Ryan 4.5, Roberson 3, Evans 2.5, Wake 2.5, Finch 2, Simmons 2, Mack 1.5, J. Brown 1, Gilbert 1, D. Jones 1, Vaccaro 1, Woodyard 1, (group) 1, Titans 43, Opponents 56

TACKLES (Solo-Assists-Total)

Evans (139-84-55), Ryan (120-76-44), Brown (117-89-28), Vaccaro (104-62-42), Byard (91-57-34), Landry III (81-56-25), Casey (61-41-20), Jones (50-34-16), Woodyard (46-32-14), Jackson (40-36-4), Simmons (40-25-15), Correa (37-23-14), Sims (31-23-8), Butler (30-23-7), Johnson (29-16-13), Smith (24-19-5), Gilbert (24-15-9), Long Jr. (15-8-7), Brock Sr. (13-10-3), Finch (13-10-3), Hooker (13-8-5), Mack (11-6-5), Orr (9-7-2), Wake (5-3-2), Roberson (4-4-0), Urban (4-2-2), Dickerson (2-2-0), Kalu (2-2-0), Bates (1-1-0), Ivie (1-0-1)

	USUAL STARTING LINEUP
OFFENSE	

RB	Derrick Henry (22)
QB	Ryan Tannehill (17)
WR	A.J. Brown (11)
TE	MyCole Pruitt (85)
RT	Jack Conklin (78)
RG	Nate Davis (64)
С	Ben Jones (60)
LG	Rodger Saffold III (76)
LT	Taylor Lewan (77)
TE	Jonnu Smith (81)
WR	Corey Davis (84)

DEFENSE

Κ

KR

DE	Jeffery Simmons (98)
NT	DaQuan Jones (90)
DT	Jurrell Casey (99)
OLB	Kamalei Correa (44)/Reggie Gilbert (93)
ILB	Rashaan Evans (54)
ILB	Jayon Brown (55)
OLB	Harold Landry III (58)
CB	Malcolm Butler (21)/Adoree' Jackson (25)
SS	Kenny Vaccaro (24)
FS	Kevin Byard (31)
CB	Logan Ryan (26)

SPECIALISTS

Cairo Santos (7)/Cody Parkey (3)/Ryan Succop (4)/ Greg Joseph (7)

Brett Kern (6)
Adam Humphries (10) Kalif Raymond (14)

Pro Bowl All-Pro

GM: Jon Robinson; **Head Coach:** Mike Vrabel **Asst. Coaches:** Dean Pees (def. coordinator), Arthur Smith (off. coordinator), Craig Aukerman (ST), Brian Bell (strength and conditioning assist.), Scott Booker (def. assist.), Shane Bowen (OLB), Keith Carter (OL), Kerry Coombs (secondary), Ryan Crow (def. assist.), Tony Dews (RB), Todd Downing (TE), Matt Edwards (assist. ST), Mondray Gee (strength and conditioning assist.), Chandler Henley (quality control), Tyrone McKenzie (ILB), Rob Moore (WR), Pat O'Hara (QB), Matt Pees (quality control), Frank Piraino (strength and conditioning), Luke Steckel (off. assist.), John Streicher (Assistant to Head Coach), Mike Sullivan (off. assist.), Terrell Williams (DL)

AMERICAN FOOTBALL CONFERENCE STANDINGS

AFC EAST	w	L	Т	Pct
New England	12	4	0	.750
* Buffalo	10	6	0	.625
New York Jets	7	9	0	.438
Miami	5	11	0	.313
AFC NORTH	W	L	Т	Pct
Baltimore	14	2	0	.875
Pittsburgh	8	8	0	.500
Cleveland	6	10	0	.375
Cincinnati	2	14	0	.125
AFC SOUTH	W	L	Т	Pct
Houston	10	6	0	.625
* Tennessee	9	7	0	.563
Indianapolis	7	9	0	.438
Jacksonville	6	10	0	.375
AFC WEST	W	L	Т	Pct
Kansas City	12	4	0	.750
Denver	7	9	0	.438
Oakland	7	9	0	.438
Los Angeles Charg	ers 5	11	0	.313

NATIONAL FOOTBALL CONFERENCE STANDINGS

NFC EAST	W	L	Т	Pct
Philadelphia	9	7	0	.563
Dallas	8	8	0	.500
New York Giants	4	12	0	.250
Washington	3	13	0	.188
NFC NORTH	W	L	Т	Pct
Green Bay	13	3	0	.813
* Minnesota	10	6	0	.625
Chicago	8	8	0	.500
Detroit	3	12	1	.219
NFC SOUTH	W	L	Т	Pct
New Orleans	13	3	0	.813
Atlanta	7	9	0	.438
Tampa Bay	7	9	0	.438
Carolina	5	11	0	.313
NFC WEST	W	L	Т	Pct
San Francisco	13	3	0	.813
* Seattle	11	5	0	.688
Los Angeles Rams	9	7	0	.563
Arizona	5	10	1	.344
* Wild Card for Playof	fs			

2018 SEASON (9-7 REGULAR SEASON, 0-0 PLAYOFFS) · 3RD PLACE AFC SOUTH

DATE	OPPONENT	SCORE	W/L	ATT
Sep. 9	at Miami	20-27	L	65,184
Sep. 16	HOUSTON	20-17	W	62,372
Sep. 23	at Jacksonville	9-6	W	64,015
Sep. 30	PHILADELPHIA	26-23*	W	69,013
Oct. 7	at Buffalo	12-13	L	68,202
Oct. 14	BALTIMORE	0-21	L	64,441
Oct. 21	at L.A. Chargers	19-20	L	84,301
Nov. 5	at Dallas	28-14	W	90,466
Nov. 11	NEW ENGLAND	34-10	W	69,363
Nov. 18	at Indianapolis	10-38	L	57,401
Nov. 26	at Houston	17-34	L	71,826
Dec. 2	N.Y. JETS	26-22	W	60,904
Dec. 6	JACKSONVILLE	30-9	W	60,344
Dec. 16	at N.Y. Giants	17-0	W	74,538
Dec. 22	WASHINGTON	25-16	W	60,746
Dec. 30	INDIANAPOLIS	17-33	L	68,978

* Overtime

	TITANS	OPP
Total First Downs	289	298
Rushing	106	98
Passing	156	182
Penalty	27	18
3rd Down: Made/Att	82/205	75/205
3rd Down Pct.	40.0	36.6
4th Down: Made/Att	7/12	11/20
4th Down Pct.	58.3	55.0
Possession Avg.	29:28	30:02
Total Net Yards	4,998	5,334
Avg. Per Game	312.4	333.4
Total Plays	938	1001
Avg. Per Play	5.3	5.3
Net Yards Rushing	2,023	1,863
Avg. Per Game	126.4	116.4
Total Rushes	454	429
Net Yards Passing	2,975	3,471
Avg. Per Game	185.9	216.9
Sacked/Yards Lost	47/280	39/248
Gross Yards	3255	3719
Att./Completions	437/293	533/337
Completion Pct.	67.0	63.2
Had Intercepted	12	11
Punts/Average	75/46.4	71/46.1
Net Punting Avg.	75/41.7	71/39.4
Penalties/Yards	82/727	120/984
Fumbles/Ball Lost	18/6	14/6
Touchdowns	34	32
Rushing	15	9
Passing	16	21
Returns	3	2
BY PERIODS 1 2	2 3 4	OT PTS

BA SEKIODS		1	2		3	4 0		PIS
Team		76	58	6	9 10	1	6	310
Opponents		70	105	6	3 6	2	3	303
SCORING	TD	RU	PA	RT	PAT	FG	S	TP
Succop	0	0	0	0	28/31	26/30	0	106
Henry	12	12	0	0			0	72
C. Davis	4	0	4	0			0	24
J. Smith	3	0	3	0			0	18
D. Lewis	2	1	1	0			0	12
Mariota	2	2	0	0			0	12
Sharpe	2	0	2	0			0	12
Stocker	2	0	2	0			0	12
Brown	1	0	0	1			0	6
Butler	1	0	0	1			0	6
Cruikshank	1	0	1	0			0	6
Firkser	1	0	1	0			0	6
Jennings	1	0	0	1			0	6
Pruitt LG	1	0	1	0			0	6
Pruitt TM	1	0	1	0			0	6
Taylor	1	0	1	0			0	6
Team	34	15	16	3	28/31	26/30	0	310
Opponents	32	9	21	2	31/32	26/29	1	303

2-Pt Conversions: TM 0-1, OPP 0-0

FUM/Lost: Mariota 9/2, Jackson 3/1, Batson 1/0, C. Davis 1/0, Henry 1/1, D. Lewis 1/1, J. Smith 1/0, Taylor 1/1

RUSHING	No	Yds	Avg	Lg	TD
Henry	215	1,059	4.9	99t	12
D. Lewis	155	517	3.3	36	1
Mariota	64	357	5.6	27	2
Davis	6	55	9.2	39	0

(3-1 KEUL	JLA	K SEA	,חטכ	ָ ט־ט	PLAY	ntt2	- SKI
Chielles			4	10	4.0	42	0
Fluellen			4 1	16	4.0	13 16	0
Sharpe			1	16 2	16.0 2.0	2	0
Jennings Batson			1	1	1.0	1	0
Gabbert			6	0	0.0	1	0
Stocker			1	0	0.0	0	0
Team				2,023	4.5	99t	15
Opponents				2,023 1,863	4.3	97t	9
Opponents			723	1,000	4.5	371	3
RECEIVING			No	Yds	Avg	Lg	TD
C. Davis			65	891	13.7	51	4
D. Lewis			59	400	6.8	37	1
Taylor			37	466	12.6	55	1
Sharpe			26	316	12.2	28	2
J. Smith			20	258	12.9	61t	3
Firkser			19	225	11.8	28	1
Stocker			15	165	11.0	31	2
Henry			15	99	6.6	21	0
Jennings			11	101	9.2	36	0
Pruitt			9	102	11.3	27	1
Batson			8	82	10.3	26	0
Walker			4	52	13.0	16	0
Matthews			3	11	3.7	4	0
Cruikshank			1	66	66.0	66t	1
Mariota			1	21	21.0	21	0
Team				3,255	11.1	66t	16
Opponents			337	3,719	11.0	75t	21
INTERCEPTI	ONS		No	Yds	Avg	Lg	TD
Byard			4	1	0.3	1	0
Butler			3	90	30.0	56t	1
Jackson			2	7	3.5	7	0
Brown			1	22	22.0	22t	1
Vaccaro			1	0	0.0	0	0
Team			11	120	10.9	56t	2
Opponents			12	219	18.3	54	1
PUNTING	No	Yds	Avg	Net	тв	In I	Lg B
Kern	74	3483	47.1		3	39	62 1
Team	75	3483	46.4	41.7	3	39	62 1
Opponents	71	3275	46.1	39.4	12	27	68 0
DUNT DETU	DNC	No	EC	Vdo	Ave	1.0	TD
PUNT RETUI Jackson	CNS	No 16	FC 9	Yds 148	Avg 9.3	26	TD 0
Jackson		10	9	140	9.3	∠0	U

Opponents	71 327	5 46	.1 39.	4 12	27	68 0
PUNT RETUR	NS No	FC	Yds	Avg	Lg	TD
Jackson	16	9	148	9.3	26	0
Matthews	4	0	38	9.5	18	0
Williams	4	1	47	11.8	38	0
Batson	3	1	4	1.3	5	0
Team	27	11	237	8.8	38	0
Opponents	33	16	296	9.0	51	0
KICKOFF RET	URNS	No	Yds	Avg	Lg	TD
Jennings		22	698	31.7	94t	1
Cruikshank		1	39	39.0	39	0
Team		23	737	32.0	94t	1
Opponents		25	696	27.8	102t	1

Opponents	0/0	6/6	8/9	8/8	4/6
TEAM/Succop: (47G,536	G)(42G.3	31G)(39	9G.48N.30	6G.28G)	(42G.
33G)(25G,54G,39G,50G)	, ,	, ,		. ,	
(42G)(31G)(24G,33G)(33	G)(48N,	22G)(4	2G,33G)	(38G)	
OPP: (27G,30G)(54N,34	G)(46G,	38G)(27	7G,30G,3	7G)	
(40G,46G)()(29G,28G)(3	8N)(52G	,52N)(2	22G)(43G	,47G)	

(54G,34G,43G,39G,39G)()()(50G,40G,46G)(53G,25G)

0/0 0/0

5/6 13/13

13/13

5/6

FIELD GOALS

Succop

Team

Casey 7, Brown 6, Landry 4.5, Woodyard 4.5, Ryan 4, Correa 3.5, Byard 2, Vaccaro 2, Finch 1.5, Orakpo 1.5, Butler 1, Johnson 1, D. Morgan 0.5 Titans 39, Opponents 47

 TACKLES (Solo-Assists-Total)

 Woodyard
 (124-85-39), Brown
 (107-76-31), Byard
 (96-64-32), Ryan
 (85-54-31), Casey
 (72-46-26), Vaccaro
 (70-45-25), Jackson
 (69-62-7), Evans
 (63-42-21), Butler

 (56-49-7), Landry (46-26-20), Orakpo (40-24-16), Jones (39-19-20), Morgan (37-25-12), Lewis (28-19-9), Correa (27-17-10), Johnson (25-16-9), Finch (22-16-6), Sims (21-15-6), Logan (16-8-8), Compton (11-7-4), Bates (6-3-3), Kilgo (5-3-2), Dickerson (3-2-1), Cruikshank (2-2-0), Wallace (1-0-1)

PASSING	Att	Cmp	Pct	Yards	Yds/Att	TD	Int	Lg	Sk/Yds	Rating
Mariota	331	228	68.9	2,528	7.64	11	8	61t	42/243	92.3
Gabbert	101	61	60.4	626	6.20	4	4	35	5/37	74.9
Henry	3	2	66.7	14	4.67	0	0	8	0/0	77.1
Byard	1	1	100.0	66	66.00	1	0	66t	0/0	158.3
Jennings	1	1	100.0	21	21.00	0	0	21	0/0	118.8
Team	437	293	67.0	3,255	7.45	16	12	66t	47/280	89.8
Opponents	533	337	63.2	3,719	6.98	21	11	75t	39/248	88.4

USUAL STARTING LINEUP

WR	Corey Davis (84)
TE	Jonnu Smith (81)
LT	Taylor Lewan (77)
LG	Quinton Spain (67)
С	Ben Jones (60)
RG	Josh Kline (64)
RT	Jack Conklin (78)
TE	Luke Stocker (88)
WR	Tajaé Sharpe (19)
QB	Marcus Mariota (8)
RB	Derrick Henry (22)

DEFENSE

OFFENSE

DE	DaQuan Jones (90)
NT	Austin Johnson (94)
DT	Jurrell Casey (99)
OLB	Derrick Morgan (91)
ILB	Wesley Woodyard (59)
ILB	Jayon Brown (55)/Rashaan Evans (54)
OLB	Brian Orakpo (98)
CB	Logan Ryan (26)/Adoree' Jackson (25)
SS	Kenny Vaccaro (24)
FS	Kevin Byard (31)
CB	Malcolm Butler (21)

SPECIALISTS

3/4

3/4

K	Ryan Succop (4)
P	Brett Kern (6)
PR	Adoree' Jackson (25)
KR	Darius Jennings (15)

Pro Bowl All-Pro

GM: Jon Robinson; Head Coach: Mike Vrabel Asst. Coaches: Matt LaFleur (off. coordinator), Dean Pees (def. coordinator), Craig Aukerman (ST), Brian Bell (strength det. cooldinator, Clarg Auternant (37), Brian bein (sterigui and conditioning assist.), Scott Booker (def. assist.), Shane Bowen (OLB), Keith Carter (OL), Kerry Coombs (secondary), Ryan Crow (def. assist.), Tony Dews (RB), Matt Edwards (assist. ST), Chandler Henley (quality control), Tom Kanavy (strength and conditioning), Tyrone McKenzie (ILB), Rob Moore (WR), Pat O'Hara (QB), Matt Pees (quality control). trol), Taylor Porter (strength and conditioning assist.), Arthur Smith (TE), Luke Steckel (off. assist.), Mike Sullivan (off. assist.), Terrell Williams (DL)

AMERICAN FOOTBALL CONFERENCE STANDINGS

New England	ALC ENSI	vv			FUL
Buffalo 6 10 0 .375 New York Jets 4 12 0 .250 AFC NORTH W L T Pct Baltimore 10 6 0 .625 Pittsburgh 9 6 1 .594 Cleveland 7 8 1 .469 Cincinnati 6 10 0 .375 AFC SOUTH W L T Pct Houston 11 5 0 .688 * Indianapolis 10 6 0 .625 Tennessee 9 7 0 .563 Jacksonville 5 11 0 .313 AFC WEST W L T Pct Kansas City 12 4 0 .750 Denver 6 10 0 .375	New England	11	5	0	.688
New York Jets	Miami	7	9	0	.438
AFC NORTH W L T Pct Baltimore 10 6 0 6.625 Pittsburgh 9 6 1 .594 Cleveland 7 8 1 .469 Cincinnati 6 10 0 .375 AFC SOUTH W L T Pct Houston 11 5 0 .688 * Indianapolis 10 6 0 .625 Tennessee 9 7 0 .563 Jacksonville 5 11 0 .313 AFC WEST W L T Pct Kansas City 12 4 0 .750 * Los Angeles Chargers 12 4 0 .750 Denver 6 10 0 .3375	Buffalo	6	10	0	.375
Baltimore 10 6 0 .625 Pittsburgh 9 6 1 .594 Cleveland 7 8 1 .469 Cincinnati 6 10 0 .375 AFC SOUTH W L T Pct Houston 11 5 0 .688 * Indianapolis 10 6 0 .625 Tennessee 9 7 0 .563 Jacksonville 5 11 0 .313 AFC WEST W L T Pct Kansas City 12 4 0 .750 * Los Angeles Chargers 12 4 0 .750 Denver 6 10 0 .375	New York Jets	4	12	0	.250
Pittsburgh 9 6 1 .594 Cleveland 7 8 1 .469 Cincinnati 6 10 0 .375 AFC SOUTH W L T Pct Houston 11 5 0 .688 * Indianapolis 10 6 0 .625 Tennessee 9 7 0 .563 Jacksonville 5 11 0 .331 AFC WEST W L T Pct Kansas City 12 4 0 .750 * Los Angeles Chargers 12 4 0 .750 Denver 6 10 0 .3375	AFC NORTH	W	L	Т	Pct
Cleveland 7 8 1 .469 Clincinnati 6 10 0 .375 AFC SOUTH W L T Pct Houston 11 5 0 .688 Indianapolis 10 6 0 .625 Tennessee 9 7 0 .563 Jacksonville 5 11 0 .311 AFC WEST W L T Pct Kansas City 12 4 0 .750 Tennessee 12 4 0 .750 Denver 6 10 0 .375 Denver 6 10 0 .375	Baltimore	10	6	0	.625
Cincinnati 6 10 0 .375 AFC SOUTH W L T Pct Houston 11 5 0 .688 * Indianapolis 10 6 0 .625 Tennessee 9 7 0 .563 Jacksonville 5 11 0 .313 AFC WEST W L T Pct Kansas City 12 4 0 .750 * Los Angeles Chargers 12 4 0 .750 Denver 6 10 0 .335	Pittsburgh	9	6	1	.594
AFC SOUTH W L T Pct Houston 11 5 0 .688 * Indianapolis 10 6 0 .625 Tennessee 9 7 0 .563 Jacksonville 5 11 0 .313 AFC WEST W L T Pct Kansas City 12 4 0 .750 * Los Angeles Chargers 12 4 0 .750 Denver 6 10 0 .375	Cleveland	7	8	1	.469
Houston 11 5 0 .688 * Indianapolis 10 6 0 .625 Tennessee 9 7 0 .563 Jacksonville 5 11 0 .3113 AFC WEST W L T Pct Kansas City 12 4 0 .750 * Los Angeles Chargers 12 4 0 .750 Denver 6 10 0 .375	Cincinnati	6	10	0	.375
* Indianapolis 10 6 0 .625 Tennessee 9 7 0 .563 Jacksonville 5 11 0 3.113 AFC WEST W L T Pct Kansas City 12 4 0 .750 * Los Angeles Chargers 12 4 0 .3750 Denver 6 10 0 .375	AFC SOUTH	W	L	Т	Pct
Tennessee 9 7 0 .563 Jacksonville 5 11 0 .313 AFC WEST W L T Pct Kansas City 12 4 0 .750 * Los Angeles Chargers 12 4 0 .750 Denver 6 10 0 .375	Houston	11	5	0	.688
Jacksonville 5 11 0 .313 AFC WEST W L T Pct Kansas City 12 4 0 .750 * Los Angeles Chargers 12 4 0 .750 Denver 6 10 0 .375	* Indianapolis	10		0	.625
AFC WEST W L T Pct Kansas City 12 4 0 .750 * Los Angeles Chargers 12 4 0 .750 Denver 6 10 0 .375	Tennessee	9	7	0	.563
Kansas City 12 4 0 .750 * Los Angeles Chargers 12 4 0 .750 Denver 6 10 0 .375		5	11	0	.313
* Los Angeles Chargers 12 4 0 .750 Denver 6 10 0 .375	AFC WEST	W	L	Т	Pct
Denver 6 10 0 .375	Kansas City	12	4	0	.750
	 Los Angeles Chargers 	s 12	4	0	.750
Oakland 4 12 0 .250	Denver	6	10	0	.375
	Oakland	4	12	0	.250

NATIONAL FOOTBALL CONFERENCE STANDINGS

NFC EAST	W	L	Т	Pct
Dallas	10	6	0	.625
* Philadelphia	9	7	0	.563
Washington	7	9	0	.438
New York Giants	5	11	0	.313
NFC NORTH	W	L	Т	Pct
Chicago	12	4	0	.750
Minnesota	8	7	1	.531
Green Bay	6	9	1	.406
Detroit	6	10	0	.375
NFC SOUTH	W	L	Т	Pct
New Orleans	13	3	0	.813
Atlanta	7	9	0	.438
Carolina	7	9	0	.438
Tampa Bay	5	11	0	.313
NFC WEST	W	L	Т	Pct
Los Angeles Rams	13	3	0	.813
* Seattle	10	6	0	.625
San Francisco	4	12	0	.250
Arizona	3	13	0	.188

* Wild Card for Playoffs

2017 SEASON (9-7 REGULAR SEASON, 1-1 PLAYOFFS) · 2ND PLACE AFC SOUTH

DATE	OPPONENT	SCORE	W/L	ATT
Sep. 10	OAKLAND	16-26	L	69,089
Sep. 17	at Jacksonville	37-16	W	61,709
Sep. 24	SEATTLE	33-27	W	69,127
Oct. 1	at Houston	14-57	L	71,804
Oct. 8	at Miami	10-16	L	65,135
Oct. 16	INDIANAPOLIS	36-22	W	63,888
Oct. 22	at Cleveland	12-9*	W	59,061
Nov. 5	BALTIMORE	23-20	W	67,322
Nov. 12	CINCINNATI	24-20	W	67,432
Nov. 16	at Pittsburgh	17-40	L	60,703
Nov. 26	at Indianapolis	20-16	W	62,207
Dec. 3	HOUSTON	24-13	W	62,758
Dec. 10	at Arizona	7-12	L	64,153
Dec. 17	at San Francisco	23-25	L	70,133
Dec. 24	L.A. RAMS	23-27	L	60,097
Dec. 31	JACKSONVILLE	15-10	W	65,501
Jan. 6	at Kansas City	22-21	W	73,319
Jan. 13	at New England	14-35	L	65,878

* Overtime

			TIT	TANS		OPP		
Total First Down	s			290		323		
Rushing				97		68		
Passing				157		231		
Penalty				36		24		
3rd Down: M	ade/Att		7	1/202		78/214		
3rd Down Pc	t.			35.1		36.4		
4th Down: M	ade/Att			5/10		10/16		
4th Down Pc	t.			50.0		62.5		
Possession Avg			:	29:51		30:09		
Total Net Yards				5024		5248		
Avg. Per Gar	ne		;	314.0		328.0		
Total Plays				974		1046		
Avg. Per Play	/			5.2		5.0		
Net Yards Rushi	ng			1833		1420		
Avg. Per Gar	ne			114.6		88.8		
Total Rushes				443				
Net Yards Passii	ng			3191		3828		
Avg. Per Gar	ne		199.4			239.3		
Sacked/Yard	s Lost		3	5/203		43/272		
Gross Yards				3394		4100		
Att./Completi	ons		49	6/306	605/369			
Completion F	Pct.			61.7		61.0		
Had Intercep	ted			17		12		
Punts/Average			75	/49.7		75/48.2		
Net Punting A	Avg.		75	75/44.6		75/42.8		
Penalties/Yards	-		8	85/785		119/942		
Fumbles/Ball Lo	st			10/8		23/9		
Touchdowns				33		36		
Rushing	Rushing			18				
Passing				14		27		
Returns				1		4		
BY PERIODS	1	2	3	4	ОТ	PTS		
Team	52	103	91	85	3	334		

Opponents		71	98	4	9 13	8	0	356
SCORING	TD	RU	PA	RT	PAT	FG	s	TP
Succop	0	0	0	0	31/33	35/42	0	136
Murray	7	6	1	0			0	42
Henry	6	5	1	0			0	36
Mariota	5	5	0	0			0	30
Matthews	4	0	4	0			0	24
Walker	4	1	3	0			0	24
J. Smith	2	0	2	0			0	12
Decker	1	0	1	0			0	6
Fowler	1	1	0	0			0	6
Supernaw	1	0	1	0			0	6
Taylor	1	0	1	0			0	6
Woodyard	1	0	0	1			0	6
Team	33	18	14	1	31/33	35/42	0	334
Opponents	36	5	27	4	29/34	37/41	0	356

2-Pt Conversions: TM 0-0, OPP 0-2

FUM/Lost: Cassel 2/2, Walker 2/2, Mariota 2/1, Davis 1/1, Jackson 1/1, Murray 1/1, Henry 1/0

RUSHING	No	Yds	Avg	Lg	TD
Henry	176	744	4.2	75t	5
Murray	184	659	3.6	75t	6
Mariota	60	312	5.2	34t	5
Jackson	5	55	11.0	20	0
Taylor	8	43	5.4	17	0

(S I KLOULAI	Zarvani	1, 1 1 1	7.		711
Fluellen	4	21	5.3	10	0
Fowler	2	4	2.0	3t	1
Weems	1	0	0.0	0	0
Walker	2	-2	-1.0	1t	1
Matthews	1	-3	-3.0	-3	0
Team	443	1833	4.1	75t	18
Opponents	398	1420	3.6	34	5
орроненко	000	1420	0.0	04	·
RECEIVING	No	Yds	Avg	Lg	TD
Walker	74	807	10.9	42	3
Decker	54	563	10.4	29	1
Matthews	53	795	15.0	75t	4
Murray	39	266	6.8	18	1
Davis	34	375	11.0	37	0
J. Smith	18	157	8.7	32t	2
Taylor	16	231	14.4	53t	1
Henry	11	136	12.4	66t	1
Supernaw	4	39	9.8	20	1
Stocker	1	12	12.0	12	0
Douglas	1	8	8.0	8	0
Weems	1	5	5.0	5	0
Team	306	3394	11.1	75t	14
Opponents	369	4100	11.1	80t	27
INTERCEPTIONS	No	Yds	Avg	Lg	TD
Byard	8	130	16.3	33	0
T. Smith	1	14	14.0	14	0
Searcy	1	8	8.0	8	0
Riley	1	2	2.0	2	0
Sims	1	0	0.0	0	0
Team	12	154	12.8	33	0
Opponents	17	262	15.4	41	2
PUNTING No.	Yds Av	a Net	TB	In Lo	ı B

Kelli	73	3120	45.1	44.0	, ,	20	74	
Team	75	3728	49.7	44.6	5 5	28	74	0
Opponents	75	3617	48.2	42.8	3 5	21	64	0
PUNT RETUR	RNS	No	FC	Yds	Avg	Lg	ı	TD
Jackson		34	9	290	8.5	46	6	0
Weems		2	0	15	7.5	13	3	0
Team		36	9	305	8.5	46	;	0
Opponents		41	9	286	7.0	23	3	0
KICKOFF RE	TUR	NS	No	Yds	Avg	Lg		TD
Jackson			25	578	23.1	57	7	0
Weems			2	18	9.0	18	3	0
Decker			1	22	22.0	22	2	0
Team			28	618	22.1	57	,	0
Opponents			32	750	23.4	60)	0
FIELD GOAL	s		1-19	20-29	30-39	40-49)	50+

Opponents	0/0	9/10	7/8	14/16	7/7
TEAM/Succop: (23G,26	G,52G,5	52N) (400	G,41G,2	26G)	
(24G,37G,47G,35G) () (4	5G)(480	G,32G,40	G,48G	,23G)	
(43G,23G,46G,53N,47G)	(48G) ((48N,44G	(48B)	44G)(290	3,45G)
(AON A3G) (58NI) (AOG 31	G 50G	(25G 37	G 45N	27G)	

10/10

10/10

16/20

2/5

7/7 16/20

(25G,39G,38G) **OPP:** (20G,52G,52G,43G) (43G) () (50G,40G,33G) (41G) (36G,25G,52G)(31G,47G,54G) (30G,49G) () (41G,28G,50G,26G) (26G,28G,42G)(23G,48N,27N,42G) (47G,23G,40N,32G,35G) (38G,48G,28G,50G,48G,45G) (36N)

SACKS

Succop Team

Morgan 7.5, Orakpo 7, Casey 6, Woodyard 5, Walden 4, D. Jones 3.5, Williamson 3, Brown 1.5, Klug 1.5, Cyprien 1, A. Johnson 1, King 1, (group) 1 Titans 43, Opponents 35

TACKLES (Solo-Assists-Total)
Woodyard (104-68-172), Williamson (70-55-125), Byard (64-23-87), Ryan (54-19-73), Casey (60-12-72), Jackson (58-9-67), Brown (42-25-67), Cyprien (46-19-65), Orakpo (39-21-60), Walden (29-15-44), Morgan (23-17-40), Jones (24-12-36), Sims (28-5-33), Johnson (20-12-32), Searcy (22-5-27), Williams (16-10-26), Klug (15-11-26), Riley (8-5-13), Smith (10-1-11), Dodd (7-4-11), McCain (7-4-11), King (3-1-4), Palmer (1-2-3)
Team Totals: 750-355-1,105

PASSING	Att	Cmp	Pct	Yards	Yds/Att	TD	Int	Lg	Sk/Yds	Rating
Mariota	453	281	62.0	3232	7.13	13	15	75t	27/173	79.3
Cassel	42	25	59.5	162	3.86	1	2	17	8/30	55.9
Decker	1	0	0.0	0	0.00	0	0		0/0	39.6
Team	496	306	61.7	3394	6.84	14	17	75t	35/203	77.1
Opponents	605	369	61.0	4100	6.78	27	12	80t	43/272	87.8

USUAL STARTING LINEUP

OFFER)L
WR	Rishard Matthews (18)
TE	Delanie Walker (82)
LT	Taylor Lewan (77)
LG	Quinton Spain (67)
С	Ben Jones (60)
RG	Josh Kline (64)
RT	Jack Conklin (78)
TE	Jonnu Smith (81)

WR Corey Davis (84)/Eric Decker (87) QB Marcus Mariota (8)

DeMarco Murray (29)

DEFENSE

DE DaQuan Jones (90) Sylvester Williams (96)

Jurrell Casey (99)

Derrick Morgan (91) NT DT OLB ILB Wesley Woodyard (59) II B Avery Williamson (54) Brian Orakpo (98) OLB Logan Ryan (26) SS Johnathan Cyprien (37)/Da'Norris Searcy (21) FS CB Kevin Byard (31) Adoree' Jackson (25)

SPECIALISTS

Ryan Succop (4) Brett Kern (6) KR/PR Adoree' Jackson (25) Brynden Trawick (41)

Pro Bowl All-Pro

GM: Jon Robinson; Head Coach: Mike Mularkey

Asst. Coaches: Dick LeBeau (asst. HC/def. coord.), Terry Robiskie (off. coord.), Craig Aukerman (asst. ST), Brandon Blaney (def. asst.), Sylvester Croom (RB), Nick Eason (DL), Russ Grimm (OL), Steve Hoffman (ST), Frisman Jackson (WR), Steve Jackson (asst. secondary), Tom Kanavy (asst. strength and cond.), Jason Michael (QB), Taylor Porter (strength and cond. asst.), Arthur Smith (TE), Lou Spanos (LB), Luke Steckel (asst. WR), Mike Sullivan (asst. OL), Deshea Townsend (secondary), Steve Watterson (asst. HC/ strength and cond.), Keith Willis (asst. DL)

AMERICAN FOOTBALL CONFERENCE STANDINGS

AFC EAST	W	L	Т	Pct
New England	13	3	0	.813
* Buffalo	9	7	0	.563
Miami	6	10	0	.375
New York Jets	5	11	0	.313
AFC NORTH	W	L	Т	Pct
Pittsburgh	13	3	0	.813
Baltimore	9	7	0	.563
Cincinnati	7	9	0	.438
Cleveland	0	16	0	.000
AFC SOUTH	W	L	Т	Pct
Jacksonville	10	6	0	.625
* Tennessee	9	7	0	.563
Indianapolis	4	12	0	.250
Houston	4	12	0	.250
AFC WEST	W	L	Т	Pct
Kansas City	10	6	0	.625
Los Angeles Chargers	9	7	0	.563
Oakland	6	10	0	.375
Denver	5	11	Λ	313

NATIONAL FOOTBALL CONFERENCE STANDINGS

NFC EAST	W	L	Т	Pct
Philadelphia	13	3	0	.813
Dallas	9	7	0	.563
Washington	7	9	0	.438
New York Giants	3	13	0	.188
NFC NORTH	W	L	Т	Pct
Minnesota	13	3	0	.813
Detroit	9	7	0	.563
Green Bay	7	9	0	.438
Chicago	5	11	0	.313
NFC SOUTH	W	L	Т	Pct
New Orleans	11	5	0	.688
* Carolina	11	5	0	.688
* Atlanta	10	6	0	.625
Tampa Bay	5	11	0	.313
NFC WEST	W	L	Т	Pct
Los Angeles Rams	11	5	0	.688
Seattle	9	7	0	.563
Arizona	8	8	0	.500
San Francisco	6	10	0	.375
* Wild Card for Playof	fs			

2016 SEASON (9-7 REGULAR SEASON, O-O PLAYOFFS) · 2ND PLACE AFC SOUTH

DATE	OPPONENT	SCORE	W/L	ATT
Sep. 11	MINNESOTA	16-25	L	63,816
Sep. 18	at Detroit	16-15	W	58,466
Sep. 25	OAKLAND	10-17	L	62,370
Oct. 2	at Houston	20-27	L	71,815
Oct. 9	at Miami	30-17	W	64,425
Oct. 16	CLEVELAND	28-26	W	60,897
Oct. 23	INDIANAPOLIS	26-34	L	65,470
Oct. 27	JACKSONVILLE	36-22	W	61,619
Nov. 6	at San Diego	35-43	L	52,281
Nov. 13	GREEN BAY	47-25	W	69,116
Nov. 20	at Indianapolis	17-24	L	65,048
Nov. 27	at Chicago	27-21	W	59,494
Dec. 11	DENVER	13-10	W	68,780
Dec. 18	at Kansas City	19-17	W	68,084
Dec. 24	at Jacksonville	17-38	L	59,621
Jan. 1	HOUSTON	24-17	W	65,205

	TITANS	OPP
Total First Downs	322	324
Rushing	115	70
Passing	175	227
Penalty	32	27
3rd Down: Made/Att	100/217	77/210
3rd Down Pct.	46.1	36.7
4th Down: Made/Att	4/11	12/22
4th Down Pct.	36.4	54.5
Possession Avg.	30:32	29:28
Total Net Yards	5728	5720
Avg. Per Game	358.0	357.5
Total Plays	1008	1031
Avg. Per Play	5.7	5.5
Net Yards Rushing	2187	1413
Avg. Per Game	136.7	88.3
Total Rushes	476	356
Net Yards Passing	3541	4307
Avg. Per Game	221.3	269.2
Sacked/Yards Lost	28/179	40/278
Gross Yards	3720	4585
Att./Completions	504/307	635/388
Completion Pct.	60.9	61.1
Had Intercepted	11	12
Punts/Average	77/44.2	72/46.7
Net Punting Avg.	77/38.6	72/40.9
Penalties/Yards	110/1012	137/1191
Fumbles/Ball Lost	17/7	12/6
Touchdowns	46	43
Rushing	16	10
Passing	29	25
Returns	1	8

Team		77	149	5	9 9	6	0	381
Opponents		97	95	7	5 11	1	0	378
SCORING	TD	RU	PA	RT	PAT	FG	s	TP
Succop	0	0	0	0	39/41	22/24	0	105
Murray	12	9	3	0			0	72
Matthews	9	0	9	0			0	54
Walker	7	0	7	0			0	42
Henry	5	5	0	0			0	30
Wright	3	0	3	0			0	18
Fasano	2	0	2	0			0	12
An. Johnson	2	0	2	0			0	12
Mariota	2	2	0	0			0	12
Sharpe	2	0	2	0			0	12
D. Jones	1	0	0	1			0	6
Lewan	1	0	1	0			0	6
Team	46	16	29	1	39/41	22/24	0	381
Opponents	43	10	25	8	35/40	27/32	1	378

2-Pt Conversions: TM 0-5, OPP 1-3

BY PERIODS

FUM/Lost: Mariota 9/5, Murray 3/1, Mariani 2/0, Cassel 1/0, Matthews 1/1, Walker 1/0

RUSHING	No	Yds	Avg	Lg	TD
Murray	293	1287	4.4	75t	9
Henry	110	490	4.5	22	5
Mariota	60	349	5.8	41	2
Andrews	2	15	7.5	9	0
Mariani	1	15	15.0	15	0
Wright	1	15	15.0	15	0
Walker	2	11	5.5	8	0
Cassel	4	3	0.8	3	0
Fowler	1	3	3.0	3	0
Sharpe	1	1	1.0	1	0
Blake	1	-2	-2.0	-2	0
Team	476	2187	4.6	75t	16
Opponents	356	1413	4.0	68t	10

RECEIVING	No	Yds	Avg	Lg	TD
Matthews	65	945	14.5	60	9
Walker	65	800	12.3	47	7
Murray	53	377	7.1	35	3
Sharpe	41	522	12.7	34t	2
Wright	29	416	14.3	48t	3
Douglas	15	210	14.0	35	0
Henry	13	137	10.5	29	0
An. Johnson	9	85	9.4	20	2
Fasano	8	83	10.4	17	2
Supernaw	4	62	15.5	30	0
Amaro	3	59	19.7	26	0
Fowler	1	14	14.0	14	0
Lewan	1	10	10.0	10t	1
Team	307	3720	12.1	60	29
Opponents	388	4585	11.8	58	25
INTERCEPTIONS	No	Yds	Avg	Lg	TD

INTERCEPTIONS	No	Yds	Avg	Lg	TD
Cox	3	3	1.0	3	0
McCain	2	33	16.5	33	0
McCourty	2	7	3.5	6	0
Woodyard	1	21	21.0	21	0
Stafford	1	4	4.0	4	0
Searcy	1	0	0.0	0	0
Sims	1	0	0.0	0	0
Williamson	1	0	0.0	0	0
Team	12	68	5.7	33	0
Opponents	11	203	18.5	77t	3

PUNTING	No	Yds	Avg	Net	TB	In	Lg	В
Kern	77	3402	44.2	38.6	4	32	71	0
Team	77	3402	44.2	38.6	4	32	71	0
Opponents	72	3360	46.7	40.9	9	22	72	0

PUNT RETURNS	S No	FC	Yds	Avg	Lg	TD
Mariani	29	22	235	8.1	18	0
Blake	1	0	1	1.0	1	0
Team	30	22	236	7.9	18	0
Opponents	36	27	347	9.6	74t	2
KICKOFF RETU	RNS	No	Yds	Avg	Lg	TD
KICKOFF RETU Mariani	RNS	No 26	Yds 560	Avg 21.5	Lg 37	TD 0
	RNS					
Mariani	RNS	26	560	21.5	37	0
Mariani Andrews	RNS	26 4	560 37	21.5 9.3	37 17	0

FIELD GOALS	1-19	20-29	30-39	40-49	50+
Succop	1/1	4/4	6/6	8/8	3/5
Team	1/1	4/4	6/6	8/8	3/5
Opponents	0/0	7/7	9/10	6/9	5/6

TEAM/Succop: (28G) (51N,46G) (34G) (48G,26G) (40G) (58N)

(48G,446) (32G,22G,33G) () (51G,23G) (47G) (19G,31G) (53G,41G) (39G,53G) (42G) (35G) (9F) (37N,56N,50G,33G,45G,30G) (42G,27G) (52G,27G) (52G,38G) (42G) (42G,37G) (28G,33G) () (32G,23G,36G) (29G,38G) (42N,49G) () (34G) (34G) (29G,48G,56G,50G) (45N,26G)

ОТ PTS

> SACKS
> Orakpo 10.5, Morgan 9, Casey 5, Spence 3, Williamson 2, Woodyard 2, D. Jones 1.5, Klug 1.5, Byard 1, Dodd 1, Stafford 1, Wallace 1, (team) 1, Au. Johnson 0.5
>
> Titans 40, Opponents 28

TACKLES (Solo-Assists-Total)Williamson (76-73-149), Woodyard (52-36-88), Spence (41-36-77), McCourty (56-8-64), Byard (42-21-63), Stafford (42-16-58), Orakpo (40-15-55), Searcy (39-12-51), Casey (38-13-51), Morgan (29-21-50), R. Johnson (33-15-48), McCain (37-7-44), Blake gan (29-21-50), K. Johnson (33-15-48), McCalli (37-1-44), Blake (32-5-37), Cox (33-3-36), Jones (18-11-29), Klug (14-11-25), Sims (17-1-18), Woods (11-6-17), Bass (8-8-16), Au. Johnson (13-2-15), Wallace (9-6-15), Blackson (7-7-14), Dodd (6-3-9), Palmer (2-0-2), An. Woods (2-0-2), Abdesmad (1-0-1), Reed (1-0-17), Reed (0-1), Team (1-0-1) Team Totals: 700-336-1.036

USUAL STARTING LINEUP OFFENSE

J <u>L</u>
Rishard Matthews (18)
Delanie Walker (82)
Taylor Lewan (77)
Quinton Spain (67)
Ben Jones (60)
Josh Kline (64)
Jack Conklin (78)
Anthony Fasano (80)
Tajaé Sharpe (19)
Marcus Mariota (8)
DeMarco Murray (29)

DEFENSE

DE DaQuan Jones (90) NT Al Woods (96) Jurrell Casey (99) DT Derrick Morgan (91)/David Bass (51) OLB ILB Wesley Woodyard (59)/Sean Spence (55) Avery Williamson (54)

II B Brian Orakpo (98) OLB Jason McCourty (30) SS FS Da'Norris Searcy (21)

Rashad Johnson (25)/Kevin Byard (31)/Daimion Stafford (24)

СВ Brice McCain (23)/Perrish Cox (20)

SPECIALISTS

A F.C. F. A C.T.

Ryan Succop (4) Brett Kern (6) KR/PR Marc Mariani (87)

Pro Bowl All-Pro

GM: Jon Robinson; Head Coach: Mike Mularkey

Asst. Coaches: Dick LeBeau (asst. HC/def. coord.), Terry Robiskie (off. coord.), Bobby April (ST coord.*), Brandon Blaney (def. asst.), Bob Bratkowski (WR), Sylvester Croom (RB), Nick Eason (DL), Russ Grimm (OL), Steve Hoffman (ST asst.*), Steve Jackson (asst. secondary), Jason Michael (QB), Arthur Smith (TE), Lou Spanos (LB), Luke Steckel (off. asst.), Mike Sullivan (asst. OL), Deshea Townsend (secondary), Jason Tucker (asst. WR), Steve Watterson (asst. HC/strength and cond.), Keith Willis (asst. DL)

* April - special teams coordinator first four games; Hoffman - special teams assistant first four games, special teams coordinator final 12 games

AMERICAN FOOTBALL CONFERENCE STANDINGS

AFC EAST	w	L	T	Pct
New England	14	2	0	.875
* Miami	10	6	0	.625
Buffalo	7	9	0	.438
New York Jets	5	11	0	.313
AFC NORTH	W	L	Т	Pct
Pittsburgh	11	5	0	.688
Baltimore	8	8	0	.500
Cincinnati	6	9	1	.406
Cleveland	1	15	0	.063
AFC SOUTH	W	L	Т	Pct
Houston	9	7	0	.563
Tennessee	9	7	0	.563
Indianapolis	8	8	0	.500
Jacksonville	3	13	0	.188
AFC WEST	W	L	Т	Pct
Kansas City	12	4	0	.750
* Oakland	12	4	0	.750
Denver	9	7	0	.563
San Diego	5	11	0	.313

NATIONAL FOOTBALL CONFERENCE STANDINGS

NFC EAST	W	L	Т	Pct
Dallas	13	3	0	.813
* New York Giants	11	5	0	.688
Washington	8	7	1	.531
Philadelphia	7	9	0	.438
NFC NORTH	W	L	Т	Pct
Green Bay	10	6	0	.625
* Detroit	9	7	0	.563
Minnesota	8	8	0	.500
Chicago	3	13	0	.188
NFC SOUTH	W	L	Т	Pct
Atlanta	11	5	0	.688
Tampa Bay	9	7	0	.563
New Orleans	7	9	0	.438
Carolina	6	10	0	.375
NFC WEST	W	L	Т	Pct
Seattle	10	5	1	.656
Arizona	7	8	1	.469
Los Angeles	4	12	0	.250
San Francisco	2	14	0	.125
* Wild Card for Playo	offs			

PASSING Yards Yds/Att Sk/Yds Rating Mariota 451 276 3426 61.2 7.60 26 9 60 23/156 95.6 2 51 30 284 58.8 5.57 50 5/23 71.0 Cassel 104.2 93.7 Murray 504 307 3720 60.9 7.38 29 11 60 28/179 25 Opponents 635 388 4585 61.1 7.22 12 58 40/278 88.3

2015 SEASON (3 TH PLACE AFC SOUTH

DATE	OPPONENT	SCORE	W/L	ATT
Sep. 13	at Tampa Bay	W	42-14	63,945
Sep. 20	at Cleveland	L	14-28	67,431
Sep. 27	INDIANAPOLIS	L	33-35	65,920
Oct. 11	BUFFALO	L	13-14	65,670
Oct. 18	MIAMI	L	10-38	62,342
Oct. 25	ATLANTA	L	7-10	63,329
Nov. 1	at Houston	L	6-20	71,630
Nov. 8	at New Orleans	W	34-28*	73,075
Nov. 15	CAROLINA	L	10-27	63,591
Nov. 19	at Jacksonville	L	13-19	60,121
Nov. 29	OAKLAND	L	21-24	58,075
Dec. 6	JACKSONVILLE	W	42-39	57,355
Dec. 13	at New York Jets	L	8-30	78,160
Dec. 20	at New England	L	16-33	66,829
Dec. 27	HOUSTON	L	6-34	62,153
Jan. 3	at Indianapolis	L	24-30	65,733
* Overtime				
-		TITAN		OPP
Total First [lowns	2	98	317

		TITANS	OPP
Total First Downs		298	317
Rushing		66	101
Passing		195	192
Penalty		37	24
3rd Down: Made/Att		64/201	92/216
3rd Down Pct.		31.8	42.6
4th Down: Made/Att		7/15	4/12
4th Down Pct.		46.7	33.3
Possession Avg.		29:25	30:35
Total Net Yards		4988	5475
Avg. Per Game		311.8	342.2
Total Plays		976	1003
Avg. Per Play		5.1	5.5
Net Yards Rushing		1485	1797
Avg. Per Game		92.8	112.3
Total Rushes		371	462
Net Yards Passing		3503	3678
Avg. Per Game		218.9	229.9
Sacked/Yards Lost		54/390	39/271
Gross Yards		3893	3949
Att./Completions		551/342	502/319
Completion Pct.		62.1	63.5
Had Intercepted		17	11
Punts/Average		88/47.4	74/48.2
Net Punting Avg.		88/40.3	74/43.0
Penalties/Yards		93/779	112/982
Fumbles/Ball Lost		25/16	16/8
Touchdowns		37	51
Rushing		10	11
Passing		25	34
Returns		2	6
BY PERIODS 1	2	3 4	OT PTS

BY PERIODS		1	2			4 O	г	PTS
Team		67	71	8	4 7	1 (ô	299
Opponents		96	127	7	5 12	5 ()	423
SCORING	TD	RU	PA	RT	PAT	FG	S	TP
Succop	0	0	0	0	29/31	14/16	0	71
Walker	6	0	6	0			0	38
Green-Beckha	ım 4	0	4	0			0	26
Andrews	3	3	0	0			0	18
Mariota	3	2	1	0			0	18
Wright	3	0	3	0			0	18
McCluster	2	1	1	0			0	14
Douglas	2	0	2	0			0	12
Fasano	2	0	2	0			0	12
Fowler	2	1	1	0			0	12
Sankey	2	1	1	0			0	12
Stevens	2	0	2	0			0	12
Cobb	1	1	0	0			0	6
Hunter	1	0	1	0			0	6
McBride	1	0	1	0			0	6
Mettenberger	1	1	0	0			0	6
Sensabaugh	1	0	Ō	1a			Ō	6
Woodyard	1	0	0	1b			0	6
Team	37	10	25	2	29/31	14/16	Õ	299
Opponents	51	11	34	6	48/50	23/27	0	423

2-Pt Conversions: Green-Beckham, McCluster, Walker, TM

FUM/Lost: Mariota 10/6, Mettenberger 4/2, Douglas 2/1, McCluster 2/2, Sankey 2/1, West(TM) 2/2, Andrews 1/1, Gallik 1/0, Supernaw 1/1

RUSHING	No	Yds	Avg	Lg	TD
Andrews	143	520	3.6	38	3
Mariota	34	252	7.4	87t	2
McCluster	55	247	4.5	44	1
Sankey	47	193	4.1	16	1
Cobb	52	146	2.8	12	1

PASSING	Att	Cmp	Pct	Yards	Yds/Att	TD	Int	Lg	Sk/Yds	Rating
Mariota	370	230	62.2	2818	7.62	19	10	61t	38/258	91.5
Mettenberger	166	101	60.8	935	5.63	4	7	57t	13/98	66.7
Tanney	14	10	71.4	99	7.07	1	0	29	3/34	114.9
Andrews	1	1	100.0	41	41.00	1	0	41t	0/0	158.3
Team	551	342	62.1	3893	7.07	25	17	61t	54/390	85.5
Opponents	502	319	63.5	3949	7.87	34	11	69t	39/271	101.3

3-13 REGUI	LAR	SEA	SON,	0-0	PLAY	(OFFS)	• 4T
West			16	51	3.2	12	0
Walker			1	36	36.0	36	0
Wright			5	17	3.4	13	Ö
Fowler			7	13	1.9	3	1
McBride			1	8	8.0	8	0
Mettenberger			9	8	0.9	5t	1
Douglas			1	-6	-6.0	-6	0
Team				1485	4.0	87t	10
Opponents			462	1797	3.9	32	11
RECEIVING			No	Yds	Avg	Lg	TD
Walker			94	1088	11.6	61t	6
Douglas			36	411	11.4	51	2
Wright			36	408	11.3	52t	3
Green-Beckha	m		32	549	17.2	47t	4 1
McCluster			31 26	260	8.4 11.1	35 33	2
Fasano Hunter			20	289 264	12.0	33 29	1
Andrews			21	174	8.3	23	0
Sankey			14	139	9.9	30	1
Stevens			12	121	10.1	27	2
Fowler			5	44	8.8	19	1
Coffman			4	42	10.5	16	0
Supernaw			3	32	10.7	16	0
Turzilli			2	25	12.5	18	0
McBride			2	8	4.0	7	1
Mariota			1	41	41.0	41t	1
Cobb			1	-2	-2.0	-2	0
Team				3893	11.4	61t	25
Opponents			319	3949	12.4	69t	34
INTERCEPTION	ONS		No	Yds	Avg	Lg	TD
Brown			2	45	22.5	45	0
Sensabaugh			2	42	21.0	26t	1
Griffin			1	29	29.0	29	0
Cox Bass			1 1	27 8	27.0	27 8	0
Mount			1	8	8.0 8.0	8	0
Searcy			1	5	5.0	5	0
Webb			1	0	0.0	0	0
Williamson			1	0	0.0	0	0
Team			11	164	14.9	45	1
Opponents			17	263	15.5	69t	3
PUNTING	No	Yds	Avg	Net	ТВ	In Lg	ı В
Kern	88	4175	47.4	40.3	1	34 61	
Team	88	4175	47.4	40.3	1	34 61	
Opponents	74	3568	48.2	43.0	4	24 65	
PUNT RETUR	NC	No	FC	Yds	Avg	Lg	TD
McCluster	INO	24	15	217	9.0	37	0
Douglas		11	2	73	6.6	18	0
Cox		3	0	17	5.7	9	0
Team		38	17	307	8.1	37	0
Opponents		47	23	605	12.9	78t	1
KICKOFF RET	LIIDA	ıs	No	Yds	Avg	Lg	TD
McCluster	· UKI		13	285	21.9	32	0
McBride			10	190	19.0	31	0
Sankey			9	192	21.3	34	0
Andrews			1	13	13.0	13	Ö
Team			33	680	20.6	34	0
Opponents			22	599	27.2	75	0

McCluster	13	200	21.9	32	U
McBride	10	190	19.0	31	0
Sankey	9	192	21.3	34	0
Andrews	1	13	13.0	13	0
Team	33	680	20.6	34	0
Opponents	22	599	27.2	75	0
FIELD GOALS	1-19	20-29	30-39	40-49	50+
Succop	0/0	3/3	3/3	7/7	1/3
_					
Team	0/0	3/3	3/3	7/7	1/3
Opponents	0/0 1/1	3/3 6/6	3/3 9/9	7/7 6/9	1/3 1/2

TEAM/Succop: () () (38G,21G) (21G,41G) (37G) () (35G,44G) (51G,29G,55N) (45G) (47G,49G,53N) () () () (49G) () (49G) **OPP:** () () () () (30G) (27G,47N) (38G,24G) (46B) (48G, 19G) (31G,32G,20G,36G) (24G) ()(53N,47G,27G,42G) (43G,48N,38G,42G,32G) (22G,36G) (49G,52G,35G)

SACKS

Casey 7, Orakpo 7, Woodyard 5, Morgan 4.5, Klug 4, Williamson 3.5, Blackson 2.5, Bass 1.5, Griffin 1, Stafford 1, Tavai 1, Brown 0.5, Searcy 0.5

Titans 39, Opponents 54

TACKLES (Solo-Assists-Total)

Williamson (79-58-137), Woodyard (70-40-110), Griffin (67-34-Williamson (79-58-137), Woodyard (70-40-110), Griffin (67-34-101), Brown (65-33-98), Casey (48-38-86), Jones (45-22-67), Orakpo (44-20-64), Sensabaugh (42-16-58), Searcy (41-13-54), Bass (23-19-42), Morgan (20-14-34), Cox (26-5-31), Woods (14-17-31), Klug (13-13-26), Webb (20-2-22), Stafford (16-4-20), Blackson (10-9-19), Hill (7-12-19), Wireh-Wilson (16-1-17), McCourty (10-6-16), Riggs (6-0-6), Huff (5-1-6), Pitoitua (2-2-4), Tavai (2-1-3), Martin (1-2-3), Johnson (1-1-2), Mount (0-1-1) Team Totals: 692-382-1.074

USUAL STARTING LINEUP

	OUGAL CIAKTING EII	
OFFE	NSE	
WR	Harry Douglas (83)	

Delanie Walker (82) ΤE LT Taylor Lewan (77)
Byron Bell (76)/Quinton Spain (60)

LG Brian Schwenke (62)/Andy Gallik (69) C RG

Chance Warmack (70)
Jeremiah Poutasi (73)/Byron Bell (76)

RT TE Craig Stevens (88)/Anthony Fasano (80)

WR Kendall Wright (13) QB Marcus Mariota (8) RB Antonio Andrews (26)

DEFENSE

DE DaQuan Jones (90)

Al Woods (96)/Sammie Hill (94)

DT

Jurrell Casey (99) Derrick Morgan (91)/David Bass (51) OLB

Wesley Woodyard (59) Avery Williamson (54) Brian Orakpo (98) Perrish Cox (29) ILB OLB

SS FS Da'Norris Searcy (21) Michael Griffin (33) Coty Sensabaugh (24)

SPECIALISTS

Ryan Succop (8) Brett Kern (6) KR/PR Dexter McCluster (22)

Pro Bowl All-Pro

GM: Ruston Webster: Head Coach: Ken Whisenhunt (first seven games), Mike Mularkey (final nine games)

Asst. Coaches: Dick LeBeau (asst. HC/def.), Ray Horton (def. coord.), Jason Michael (off. coord.), Steve Watterson (strength and cond.), Bob Bostad (OL), Steve Brown (asst. secondary), Louie Cioffi (secondary), Sylvester Croom (RB), Nick Eason (asst. DL), Steve Hoffman (ST asst.), Shawn Jefferson (WR), Nate Kaczor (ST), Cannon Matthews (qual. ctl. coord. - def.), John McNulty (QB), Mike Mularkey (TE*), Arthur Smith (asst. TE*), Giff Smith (DL), Lou Spanos (LB), Luke Steckel (off. asst.), Mike Sullivan (asst. OL), Jason Tucker (asst. WR)

* Mularkey - tight ends coach first seven games, head coach final nine games; Smith - assistant tight ends coach first seven games, tight ends coach final nine games

AMERICAN FOOTBALL CONFERENCE STANDINGS

AFC EAST	W	L	Т	Pct
New England	12	4	0	.750
New York Jets	10	6	0	.625
Buffalo	8	8	0	.500
Miami	6	10	0	.375
AFC NORTH	W	L	Т	Pct
Cincinnati	12	4	0	.750
* Pittsburgh	10	6	0	.625
Baltimore	5	11	0	.313
Cleveland	3	13	0	.188
AFC SOUTH	W	L	Т	Pct
Houston	9	7	0	.563
Indianapolis	8	8	0	.500
Jacksonville	5	11	0	.313
Tennessee	3	13	0	.188
AFC WEST	W	L	Т	Pct
Denver	12	4	0	.750
* Kansas City	11	5	0	.688
Oakland	7	9	0	.438
San Diego	1	12	Λ	2508

NATIONAL FOOTBALL CONFERENCE STANDINGS

NFC EAST	W	L	Т	Pct
Washington	9	7	0	.563
Philadelphia	7	9	0	.438
New York Giants	6	10	0	.375
Dallas	4	12	0	.250
NFC NORTH	W	L	Т	Pct
Minnesota	11	5	0	.688
* Green Bay	10	6	0	.625
Detroit	7	9	0	.438
Chicago	6	10	0	.375
NFC SOUTH	W	L	Т	Pct
Carolina	15	1	0	.938
Atlanta	8	8	0	.500
New Orleans	7	9	0	.438
Tampa Bay	6	10	0	.375
NFC WEST	W	L	Т	Pct
Arizona	13	3	0	.813
* Seattle	10	6	0	.625
St. Louis	7	9	0	.438
San Francisco	5	11	0	.3135

* Wild Card for Playoffs

2014 SEASON (2-14 REGULAR SEASON, 0-0 PLAYOFFS) · 4TH PLACE AFC SOUTH

DATE	200	ONIEN	-	-		18//		
		ONEN			ORE	W/L W	7	ATT
		nsas (JILY		26-10			3,569
	DALL	.AS ncinna	4:		10-26 7-33	L		9,143 6,743
		lianap			7-33 17-41	L		1,757
		/ELAN			28-29	Ĺ		9,143
		(SON)			20-29 16-14	W		9,143
		ashing			17-19	L		5,227
		STON			16-30	Ĺ		9,143
		Itimore			7-21	Ĺ		0,914
		SBUR		,	24-27	Ĺ		9,143
		iladelp			24-43	Ĺ		9,596
		uston	niia		21-45	Ĺ		1,714
			K GIAN		7-36	Ĺ		9,143
			< JETS		11-16	Ĺ		9,143
		ckson			13-21	Ĺ		1,202
		ANAP(10-27	Ĺ		9,143
Dec. 20	NDI	AIN/AF (JLIO		10-21		0.	5,143
					TITAN	S		OPP
Total First Do	wns				25	58		357
Rushing					7	75		119
Passing					15	59		211
Penalty					2	24		27
3rd Down	: Ma	de/Att			59/19	96	9	1/227
3rd Down	Pct.				30	.1		41.4
4th Down	: Ma	de/Att			6/1	7		5/11
4th Down	Pct.				35	.3		45.5
Possession A	wg.				27:3	31	;	32:29
Total Net Yard	sc				485	i 9		5968
Avg. Per	Gam	е			303	.7	;	373.0
Total Play	'S				91	9		1099
Avg. Per	Play				5	.3		5.4
Net Yards Ru		g			144	17		2195
Avg. Per	Gam	ė			90	.4		137.2
Total Rus	hes				35	6		515
Net Yards Pa	ssing	g			341	2		3773
Avg. Per	Gam	e			213	.3		235.8
Sacked/Y	ards	Lost			50/32	26	39	9/222
Gross Ya	ds				373	38		3995
Att./Comp	letio	ns			513/29	99	54	5/347
Completio	n Po	ct.			58	.3		63.7
Had Inter	cepte	ed			1	6		12
Punts/Averag	je				89/46	.3	73	/46.0
Net Punting A	۱vg.				89/40	.8	73	/41.2
Penalties/Yar	ds				111/96	61	9	3/731
Fumbles/Ball	Los	t			23/1	0		7/4
Touchdowns					2	28		48
Rushing						6		17
Passing					2	20		28
Returns						2		3
DV DEDIGDO					•		_	PTS
BY PERIODS Team		40	94		3 '3	4 O 47	0	254
Opponents		105	110				0	438
- PP				•			-	
SCORING	TD	RU	PA	RT	PAT	FG	S	TP
Succop	0	0	0	0	27/27	19/22	0	84
Wright	6	0	6	0			0	36
Walker	4	0	4	0			0	24
Hunter	3	0	3	0			0	18
Greene	2	2	0	0			0	12
Sankey	2	2	0	0			0	12
L. Washington		0	2	0			0	12
N. Washingtor	1 2	0	2	0			0	12

leam		40	94		3 4		U	254
Opponents		105	110	9	7 12	6	0	438
SCORING	TD	RU	PA	RT	PAT	FG	s	TP
Succop	0	0	0	0	27/27	19/22	0	84
Wright	6	0	6	0			0	36
Walker	4	0	4	0			0	24
Hunter	3	0	3	0			0	18
Greene	2	2	0	0			0	12
Sankey	2	2	0	0			0	12
L. Washington	2	0	2	0			0	12
N. Washington	2	0	2	0			0	12
Battle	1	1	0	0			0	6
Coffman	1	0	1	0			0	6
Hagan	1	0	1	0			0	6
Huff	1	0	0	1b			0	6
Locker	1	1	0	0			0	6
McCluster	1	0	1	0			0	6
McCourty	1	0	0	1a			0	6
Team	28	6	20	2	27/27	19/22	1	254
Opponents	48	17	28	3	47/47	33/39	2	438

2-Pt Conversions: TM 0-1, OPP 0-1

FUM/Lost: Mettenberger 4/2, Locker 3/1, L. Washington 3/1, Whitehurst 3/0, Sankey 2/2, Spencer 2/0, Walker 2/0, Greene 1/1, McCluster 1/1, Schwenke 1/1, Wright 1/1

RUSHING	No	Yds	Avg	Lg	TD
Sankey	152	569	3.7	22	2
Greene	94	392	4.2	52	2
Locker	22	142	6.5	29	1
McCluster	40	131	3.3	16	0
Whitehurst	20	90	4.5	23	0
L. Washington	13	57	4.4	16	0
Wright	4	54	13.5	38	0
Battle	5	9	1.8	5	1
Mettenberger	5	4	0.8	8	0

· ·							,			
PASSING	Att	Cmp	Pct	Yards	Yds/Att	TD	Int	Lg	Sk/Yds	Rating
Whitehurst	185	105	56.8	1,236	7.17	7	2	75t	18/103	87.4
Mettenberger	179	107	59.8	1,412	7.89	8	7	80t	18/138	83.4
Locker	146	86	58.9	993	6.80	5	7	61t	14/85	70.9
Palmer	3	1	33.3	7	2.33	0	0	7	0/0	42.4
Team	513	299	58.3	3,738	7.29	20	16	80t	50/326	81.0
Opponents	545	347	63.7	3,995	7.33	28	12	80	39/222	93.6

2-14 KEUUI	7 3 11	SEA	SUN.	ט־ט	PLA	(0112)	.41
Dalmar			4	4	1.0	4	0
Palmer			1 356	-1 1447	-1.0	-1 52	0
Team			515	2195	4.1 4.3	62t	6 17
Opponents			313	2193	4.3	021	17
RECEIVING			No	Yds	Avg	Lg	TD
Walker			63	890	14.1	68	4
Wright			57	715	12.5	48	6
N. Washington			40	647	16.2	80t	2
Hunter			28	498	17.8	75t	3
McCluster			26	197	7.6	25	1
L. Washington			22	159	7.2	25	2
Hagan			19	254	13.4	38t	1
Sankey			18	133	7.4	18	Ö
Coffman			6	64	10.7	18	1
Durham			6	54	9.0	14	0
Battle			5	28	5.6	12	0
Stevens			2	26	13.0	20	0
Thompson			2	24	12.0	13	0
Andrews			2	11	5.5	6	0
Greene			1	13	13.0	13	0
Klug			1	9	9.0	9	0
Schwenke			1	6	6.0	6	0
Whitehurst			0	10		10	0
Team			299	3738	12.5	80t	20
Opponents			347	3995	11.5	80	28
- - - - - - - - - -							
INTERCEPTIO	NS		No	Yds	Avg	Lg	TD
McCourty			3	0	0.0	0	0
Woodyard			2	20	10.0	13	Ö
Griffin			2	12	6.0	12	Ö
Wreh-Wilson			1	34	34.0	34	0
Stafford			1	33	33.0	33	Ō
Huff			1	23	23.0	23t	1
Ghee			1	0	0.0	0	0
Wilson			1	0	0.0	0	0
Team			12	122	10.2	34	1
Opponents			16	214	13.4	67	1
• •							
PUNTING	No	Yds	Avg	Net	TB	In Lg	В
Kern	88	4118	46.8	40.8		28 79	1_
Team	89	4118	46.3	40.8	7	28 79	1
Opponents	73	3356	46.0	41.2	7	26 69	0
PUNT RETUR	NS	No	FC	Yds	Avg	Lg	TD
McCluster		22	14	155	7.0	48	0
L. Washington		7	4	47	6.7	10	0
Griffin		1	0	5	5.0	5	0
Team		30	18	207	6.9	48	0
Opponents		43	25	350	8.1	30	0
KICKOFF RET	URI	NS	No	Yds	Avg	Lg	TD
L. Washington			31	738	23.8	52	0
Sankey			7	198	28.3	42	0
Andrews			5	110	22.0	27	0
Battle			2	43	21.5	22	0
Klug			2	32	16.0	20	0
Martin			1	0	0.0	0	0
				4404	22.4	52	0
Team			48	1121	23.4		
Team Opponents			48 31	1121 855	27.6	107t	1
Opponents			31	855	27.6	107t	1
	•	1	31 1-19		27.6 30-39	107t 40-49	1 50+
Opponents	i	1	31 1-19 0/0	855 20-29 5/5	27.6 30-39 7/7	107t 40-49 5/8	50+ 2/2
Opponents FIELD GOALS Succop Team	3	1	31 1-19 0/0 0/0	855 20-29 5/5 5/5	27.6 30-39 7/7 7/7	107t 40-49 5/8 5/8	1 50+ 2/2 2/2
Opponents FIELD GOALS Succop	3	1	31 1-19 0/0	855 20-29 5/5	27.6 30-39 7/7	107t 40-49 5/8	50+ 2/2

Titans/Succop: (36G,31G,46G,47G) (47G) (40N,44N) (36G) () (25G,21G,42G) (36G) (35G) () (20G) (20G) () (42N) (40G, 33G,51G) (50G,23G) (31G)

OPP: (35G,48N) (48G,44G,51G,48G) (29G) (31G,30G) (38G,42G) (55B)(31G,31G,27G,22G) (30G,29G,49G) () (49G,23G) (36G,26G,49N,35G,30G,50G) (37G,43B) (20G,19G,36G,52G,42G) (53N,51G) () (23G,46N,26G)

Morgan 6.5, Casey 5, Griffin 3, Hill 3, Williamson 3, Woodyard 2.5, Klug 2, Phillips TM 2, Pitoitua 2, Wimbley 2, Groves 1, Huff 1, D. Jones 1, Pollard 1, Sensabaugh 1, Stafford 1, Wilson 1, Woods 1

Titans 39, Opponents 50

TACKLES (Solo-Assists-Total)

Woodyard (66-68-134), Griffin (83-32-115), Williamson (55-52-107), Casey (58-28-86), McCourty (77-8-85), Morgan (52-30-82), Wilson (49-16-65), Wreh-Wilson (47-10-57), Hill (30-17-47), Pitoitua (21-24-45), Sensabaugh (37-7-44), Wimbley (18-23-41), Stafford (24-9-33), Klug (21-10-31), Woods (14-17-31), Phillips (14-14-28), Martin (10-18-28), Pollard (22-4-26), Gooden (15-9-24), Groves (12-7-19), Huff (8-6-14), Jones (7-6-13), Harris (8-1-9), Moch (3-1-4), Ghee (3-0-3), Brown (1-0-1) Team Totals: 755-417-1,172

USUAL STARTING LINEUP

OFFENS	SE
WR	Nate Washington (85)
TE	Delanie Walker (82)
LT	Taylor Lewan (77)
LG	Andy Levitre (67)
С	Brian Schwenke (62)
RG	Chance Warmack (70)

RT Michael Oher (72) Craig Stevens (88)/Brett Brackett (87) TF Kendall Wright (13)

WR QB Zach Mettenberger (7) RB Bishop Sankey (20)

DEFENSE

Ropati Pitoitua (92) Sammie Hill (94) Jurrell Casey (99) NT DT OLB Derrick Morgan (91) ILB Wesley Woodyard (59) ILB Avery Williamson (54) Kamerion Wimbley (95) OLB СВ Blidi Wreh-Wilson (25) SS George Wilson (21) FS Michael Griffin (33) Jason McCourty (30) СВ

SPECIALISTS

Rvan Succop (8) Brett Kern (6) KR/PR Leon Washington (26)

Pro Bowl All-Pro

GM: Ruston Webster; Head Coach: Ken Whisenhunt Asst. Coaches: Ray Horton (def. coord.), Jason Michael (off. coord.), Bob Bostad (off. line), Steve Brown (asst. secondary), Louie Cioffi (secondary), Sylvester Croom (RB), Nick Eason (asst. DL), Steve Hoffman (ST asst.), Shawn Jefferson (WR), Nate Kaczor (ST), Cannon Matthews (qual. ctl. coord. - def.), John McNulty (QB), Mike Mularkey (TE), Kevin Patullo (asst. WR), Arthur Smith (asst. TE), Giff Smith (DL), Lou Spanos (LB), Luke Steckel (off. asst.), Mike Sullivan (asst. OL), Steve Watterson (strength and cond.)

AMERICAN FOOTBALL CONFERENCE STANDINGS

ALC ENSI	VV			FUL
New England	12	4	0	.750
Buffalo	9	7	0	.563
Miami	8	8	0	.500
New York Jets	4	12	0	.250
AFC NORTH	W	L	Т	Pct
Pittsburgh	11	5	0	.688
 * Cincinnati 	10	5	1	.656
* Baltimore	10	6	0	.625
Cleveland	7	9	0	.438
AFC SOUTH	W	L	Т	Pct
Indianapolis	11	5	0	.688
Houston	9	7	0	.563
Jacksonville	3	13	0	.188
Tennessee	2	14	0	.125
AFC WEST	W	L	Т	Pct
Denver	12	4	0	.750
Kansas City	9	7	0	.563
San Diego	9	7	0	.563
Oakland	3	13	0	.188

NATIONAL FOOTBALL CONFERENCE STANDINGS

NEC ENST	VV			PUL
Dallas	12	4	0	.750
Philadelphia	10	6	0	.625
New York Giants	6	10	0	.375
Washington	4	12	0	.250
NFC NORTH	W	L	Т	Pct
Green Bay	12	4	0	.750
* Detroit	11	5	0	.688
Minnesota	7	9	0	.438
Chicago	5	11	0	.313
NFC SOUTH	W	L	Т	Pct
Carolina	7	8	1	.469
New Orleans	7	9	0	.438
Atlanta	6	10	0	.375
Tampa Bay	2	14	0	.125
NFC WEST	W	L	Т	Pct
Seattle	12	4	0	.750
* Arizona	11	5	0	.688
San Francisco	8	8	0	.500
St. Louis	6	10	0	.375

* Wild Card for Playoffs

NEC FAST

2013 SEASON (7-9 REGULAR SEASON, 0-0 PLAYOFFS) · 2ND PLACE AFC SOUTH

DATE	OPPONENT	SCORE	W/L	ATT
Sep. 8	at Pittsburgh	16-9	W	61,585
Sep. 15	at Houston	24-30*	L	71,718
Sep. 22	SAN DIEGO	20-17	W	69,143
Sep. 29	NEW YORK JETS	38-13	W	69,143
Oct. 6	KANSAS CITY	17-26	L	69,143
Oct. 13	at Seattle	13-20	L	68,127
Oct. 20	SAN FRANCISCO	17-31	L	69,143
Nov. 3	at St. Louis	28-21	W	54,617
Nov. 10	JACKSONVILLE	27-29	L	69,143
Nov. 14	INDIANAPOLIS	27-30	L	69,143
Nov. 24	at Oakland	23-19	W	46,001
Dec. 1	at Indianapolis	14-22	L	65,502
Dec. 8	at Denver	28-51	L	76,554
Dec. 15	ARIZONA	34-37*	L	69,143
Dec. 22	at Jacksonville	20-16	W	60,559
Dec. 29	HOUSTON	16-10	W	69,143
* Overtime				

		TITA	NS		OPP
Total First Downs		3	11		329
Rushing		1	03		108
Passing		1	72		191
Penalty			36		30
3rd Down: Made/Att		94/2	27	(69/201
3rd Down Pct.		4	1.4		34.3
4th Down: Made/Att		11/	17		7/11
4th Down Pct.		64	1.7		63.6
Possession Avg.		30:	00		30:00
Total Net Yards		53	90		5407
Avg. Per Game		336	5.9		337.9
Total Plays		10	32		1027
Avg. Per Play			5.2		5.3
Net Yards Rushing		18	94		1795
Avg. Per Game		118	3.4		112.2
Total Rushes		4	62		446
Net Yards Passing		34	96		3612
Avg. Per Game		218	3.5		225.8
Sacked/Yards Lost		37/2	14	;	36/227
Gross Yards		37	10		3839
Att./Completions		533/3	28	5	45/344
Completion Pct.		6	1.5		63.1
Had Intercepted			16		13
Punts/Average		79/4	2.9	7	6/45.0
Net Punting Avg.		79/39	9.7	7	6/40.0
Penalties/Yards		101/9	00		95/779
Fumbles/Ball Lost		2	7/9		24/12
Touchdowns			41		40
Rushing			16		21
Passing			22		15
Returns			3		4
BY PERIODS 1	2	3	4	ОТ	PTS

BY PERIODS Team Opponents		71 76	77 83		3 5 14 8 12)	362 381
SCORING	TD	RU	PA	RT	PAT	FG	S	TP
Bironas	0	0	0	0	41/41	25/29	0	116
C. Johnson	10	6	4	0			0	60
Walker	6	0	6	0			0	36
Greene	4	4	0	0			0	24
Hunter	4	0	4	0			0	24
Fitzpatrick	3	3	0	0			0	18
N. Washington	1 3	0	3	0			0	18
Locker	2	2	0	0			0	12
Preston	2	0	2	0			0	12
Wright	2	0	2	0			0	12
Battle	1	1	0	0			0	6
Klug	1	0	0	1b			0	6
McCourty	1	0	0	1c			0	6
Thompson	1	0	1	0			0	6
Verner	1	0	0	1a			0	6
Team	41	16	22	3	41/41	25/29	0	362
Opponents	40	21	15	4	37/38	32/39	3	381

2-Pt Conversions: TM 0-0, OPP 1-1

FUM/Lost: Fitzpatrick 9/2, C. Johnson 3/2, Locker 3/1, Kern 2/0, Williams 2/1, Wright 2/0, Wylie(TM) 2/1, Bailey 1/1, Reynaud(TM) 1/1, Walker 1/0, L. Washington(LG) 1/0, L. Washington(TM) 1/0

RUSHING	No	Yds	Avg	Lg	TD
C. Johnson	279	1077	3.9	30t	6
Greene	77	295	3.8	29	4
Fitzpatrick	43	225	5.2	26	3
Locker	24	155	6.5	39	2
Battle	36	142	3.9	37	1
Kern	2	0	0.0	0	0

PASSING	Att	Cmp	Pct	Yards	Yds/Att	TD	Int	Lg	Sk/Yds	Rating
Fitzpatrick	350	217	62.0	2454	7.01	14	12	77t	21/109	82.0
Locker	183	111	60.7	1256	6.86	8	4	66t	16/105	86.7
Team	533	328	61.5	3710	6.96	22	16	77t	37/214	83.6
Opponents	545	344	63.1	3839	7.04	15	13	55	36/227	83.3

/ 3 KLUULAN	-)-/-	JUIL,		7.7	OIIJ	-711
Reynaud		1	0	0.0	0	0
Team		462	1894	4.1	39	16
Opponents		446	1795	4.0	60	21
Opponents		440	1733	4.0	00	21
RECEIVING		No	Yds	Avg	Lg	TD
Wright		94	1079	11.5	45	2
Walker		60	571	9.5	33	6
N. Washington		58	919	15.8	77t	3
C. Johnson		42	345	8.2	66t	4
Hunter		18	354	19.7	57	4
Williams		15	178	11.9	32	0
Britt		11	96	8.7	15	0
Greene		6	39	6.5	28	0
Mooney		6	32	5.3	22	0
Preston		5	37	7.4	10t	2
		4	36		24	0
Battle				9.0		1
Thompson		3	13	4.3	9t	
Stevens		2	5	2.5	6	0
Shiancoe		2	2	1.0	3	0
Reynaud		1	4	4.0	4	0
Fitzpatrick		1	0	0.0	0	0
Team			3710	11.3	77t	22
Opponents		344	3839	11.2	55	15
INTERCEPTIONS		No	Yds	Avg	Lg	TD
Verner		5	68	13.6	34	1
Pollard		3	36	12.0	32	0
Ayers		1	5	5.0	5	0
Brown		1	3	3.0	3	0
McCarthy		1	1	1.0	1	0
Griffin		1	0	0.0	0	0
G. Wilson		1	0	0.0	0	0
Team		13	113	8.7	34	1
		16	132	8.3	35	1
Opponents		10	132	0.3	33	1
PUNTING No	Yds	Avg	Net	ТВ	In Lg	В
Kern 78	3386	43.4	39.7	2	32 63	1
Team 79	3386	42.9	39.7	2	32 63	1
Opponents 76	3422	45.0	40.0	7	28 61	0
PUNT RETURNS	No	FC	Yds	Avg	Lg	TD
Reynaud	18	8	135	7.5	35	0
L. Washington	6	9	78	13.0	33	0
Williams	4	3	12	3.0	8	0
Wylie	2	0	4	2.0	4	0
Verner	1	0	11	11.0	11	0
Team	31	20	240	7.7	35	0
Opponents	35	25	210	6.0	24	0
KICKOFF RETUR	NS	No	Yds	Avg	Lg	TD
L. Washington LG		17	500	29.4	95	0
L. Washington LG		17	404	20.4	95	0

Орроненко	-		0	0.0		•
KICKOFF RETU	RNS	No	Yds	Avg	Lg	TD
L. Washington LC	}	17	500	29.4	95	0
L. Washington TN	Λ	16	481	30.1	95	0
Reynaud		15	355	23.7	40	0
Williams		5	123	24.6	37	0
Wylie		5	94	18.8	23	0
Bailey		1	0	0.0	0	0
Battle		1	26	26.0	26	0
Verner		1	17	17.0	17	0
Team		44	1096	24.9	95	0
Opponents		45	1099	24.4	46	0
EIELD COALS		1-10	20-20	30-30	40-40	50.

FIELD GOALS	1-19	20-29	30-39	40-49	50+
Bironas	0/0	10/10	8/9	5/7	2/3
Team	0/0	10/10	8/9	5/7	2/3
Opponents	2/2	6/6	6/8	15/18	3/5

Bironas/Titans: (26G,44G,27G) (48N,47G) (20G,43N,37G) (26G) (22G,32N) (38G,25G) (31G) () (39G,37G) (25G,38G) (33G,22G,23G) () () (45G,50N,24G) (45G,52G) (42G,55G,37G) OPP: () (50N,50N,46N) (44G,38B) (45G,47G) (29G,24G, 33G,48G) (31G,29G) (44G) (44N) (32G,44G) (48G,30G, 50G) (52G,48G,24G,32N,48N,42G) (47G,48G,45G,37G, 49G) (25G,64G,19G) (25G,47G,41G) (36G) (19G)

SACKS

Casey 10.5, Morgan 6, Brown 4, Pitoitua 4, A. Johnson 3, Wimbley 3, Klug 2, Ayers 1, Fokou 1, Mi. Martin 1, Pollard 0.5

Titans 36, Opponents 37

TACKLES (Solo-Assists-Total)

Pollard (93-49-142), Brown (80-37-117), Griffin (71-35-106), Fokou (67-31-98), Pitoitua (42-49-91), Casey (49-41-90), McCourty (68-9-77), Verner (61-12-73), Ayers (44-12-56), Morgan (31-23-54), McCarthy (35-16-51), Hill (26-14-40), Sensabaugh (29-8-37), A. Johnson (19-16-35), Wilson (25-8-33), Klug (14-12-26), Wimbley (12-12-24), Martin (9-13-22), Edwards (6-4-10), Wreh-Wilson (6-3-9), Gooden (4-3-7), Campbell (3-1-4), Stafford (1-0-1) Team Totals: 795-408-1,203

USUAL STARTING LINEUP

OFF	ENSE
WR	Nate Washington (85)
TE	Craig Stevens (88)

Michael Roos (71) Andy Levitre (67) Brian Schwenke (62) LG C RG Chance Warmack (70) RT David Stewart (76) TE Delanie Walker (82) Kendall Wright (13) WR

QB Jake Locker (10)/Ryan Fitzpatrick (4) RB

Chris Johnson (28)

DEFENSE

Derrick Morgan (91) Sammie Hill (94) Jurrell Casey (99) DT DT RE Ropati Pitoitua (92) SLB Akeem Ayers (56) MLB Moise Fokou (53) Zach Brown (55) WLB Jason McCourty (30) LCB Alterraun Verner (20) RCB Bernard Pollard (31) SS FS Michael Griffin (33)

SPECIALISTS

Rob Bironas (2) Brett Kern (6) KR/PR Leon Washington (26)

Pro Bowl All-Pro

GM: Ruston Webster; Head Coach: Mike Munchak Asst. Coaches: Jerry Gray (def. coord.), Dowell Loggains (off. coord.), Steve Watterson (asst. head coach/strength & cond.), Gregg Williams (senior asst./defense), Steve Brown (asst. secondary), Sylvester Croom (RB), Jonathan Gannon (def. asst./qual. ctl.), George Henshaw (TE), Steve Hoffman (ST asst.), Shawn Jefferson (WR), Nate Kaczor (ST), Bruce Matthews (OL), Brett Maxie (secondary), Keith Millard (def. asst./pass rush specialist), Chet Parlavecchio (LB), Dave Ragone (QB), Tracy Rocker (DL), Arthur Smith (OL/TE asst.)

AMERICAN FOOTBALL CONFERENCE STANDINGS

AFC EAST	W	L	Т	Pct
New England	12	4	0	.750
New York Jets	8	8	0	.500
Miami	8	8	0	.500
Buffalo	6	10	0	.375
AFC NORTH	W	L	Т	Pct
Cincinnati	11	5	0	.688
Pittsburgh	8	8	0	.500
Baltimore	8	8	0	.500
Cleveland	4	12	0	.250
AFC SOUTH	W	L	Т	Pct
Indianapolis	11	5	0	.688
Tennessee	7	9	0	.438
Jacksonville	4	12	0	.250
Houston	2	14	0	.125
AFC WEST	W	L	Т	Pct
Denver	13	3	0	.813
* Kansas City	11	5	0	.688
* San Diego	9	7	0	.563
Oakland	4	12	0	.250

NATIONAL FOOTBALL CONFERENCE STANDINGS

NFC EAST	W	L	т	Pct
Philadelphia	10	6	0	.625
Dallas	8	8	0	.500
New York Giants	7	9	0	.438
Washington	3	13	0	.188
NFC NORTH	W	L	Т	Pct
Green Bay	8	7	1	.531
Chicago	8	8	0	.500
Detroit	7	9	0	.438
Minnesota	5	10	1	.344
NFC SOUTH	W	L	Т	Pct
Carolina	12	4	0	.750
* New Orleans	11	5	0	.688
Atlanta	4	12	0	.250
Tampa Bay	4	12	0	.250
NFC WEST	W	L	Т	Pct
Seattle	13	3	0	.813
* San Francisco	12	4	0	.750
Arizona	10	6	0	.625
St. Louis Rams	7	9	0	.438

* Wild Card for Playoffs

2012 SEASON (6 RD PLACE AFC SOUTH

DATE	OPPONENT	SCORE	W/L	ATT
Sep. 9	NEW ENGLAND	13-34	L	69,143
Sep. 16	at San Diego	10-38	L	60,804
Sep. 23	DETROIT	44-41*	W	69,143
Sep. 30	at Houston	14-38	L	71,581
Oct. 7	at Minnesota	7-30	L	57,652
Oct. 11	PITTSBURGH	26-23	W	69,143
Oct. 21	at Buffalo	35-34	W	68,836
Oct. 28	INDIANAPOLIS	13-19*	L	69,143
Nov. 4	CHICAGO	20-51	L	69,143
Nov. 11	at Miami	37-3	W	60,165
Nov. 18	BYE			
Nov. 25	at Jacksonville	19-24	L	63,323
Dec. 2	HOUSTON	10-24	L	69,143
Dec. 9	at Indianapolis	23-27	L	64,688
Dec. 17	NEW YORK JETS	14-10	W	69,143
Dec. 23	at Green Bay	7-55	L	70,508
Dec. 30	JACKSONVILLE	38-20	W	69,143
* Overtime				

	TITANS	OPP
Total First Downs	260	358
Rushing	70	122
Passing	166	210
Penalty	24	26
3rd Down: Made/Att	83/217	85/214
3rd Down Pct.	38.2	39.7
4th Down: Made/Att	5/15	6/14
4th Down Pct.	33.3	42.9
Possession Avg.	27:18	32:42
Total Net Yards	5,010	5,999
Avg. Per Game	313.1	374.9
Total Plays	957	1,086
Avg. Per Play	5.2	5.5
Net Yards Rushing	1,687	2,035
Avg. Per Game	105.4	127.2
Total Rushes	378	483
Net Yards Passing	3,323	3,964
Avg. Per Game	207.7	247.8
Sacked/Yards Lost	39/254	39/241
Gross Yards	3,577	4,205
Att./Completions	540/318	564/374
Completion Pct.	58.9	66.3
Had Intercepted	16	19
Punts/Average	83/46.4	70/44.1
Net Punting Avg.	83/40.4	70/36.1
Penalties/Yards	106/847	86/717
Fumbles/Ball Lost	21/12	15/5
Touchdowns	36	55
Rushing	10	16
Passing	17	31
Returns	9	8

BY PERIODS		1			3	4 0	<u> </u>	<u> </u>
Team		72	94	6	6 9	5	3	330
Opponents		155	58	11	6 13	6	6	471
SCORING	TD	RU	PA	RT	PAT	FG	S	TP
Bironas	0	0	0	0	35/35	25/31	0	110
C. Johnson	6	6	0	0			0	36
Britt	4	0	4	0			0	26
Cook	4	0	4	0			0	24
Washington	4	0	4	0			0	24
Wright	4	0	4	0			0	24
Harper	3	3	0	0			0	18
Reynaud	3	0	0	3b			0	18
Brown	2	0	0	2f			0	12
Campbell	1	0	0	1a			0	6
Locker	1	1	0	0			0	6
McCarthy	1	0	0	1d			0	6
Stevens	1	0	1	0			0	6
Verner	1	0	0	1c			0	6
Witherspoon	1	0	0	1e			0	6
Team Defense	0	0	0	0			1	2
Team	36	10	17	9	35/35	25/31	1	330
Opponents	55	16	31	8	52/52	29/31	0	471

2-Pt Conversions: Britt. TM 1-1, OPP 1-2

BY DEDIONS

FUM/Lost: C. Johnson 5/4, Locker 4/4, Hasselbeck 3/1, Britt 2/1, Stevens 2/0, Brown 1/0, Cook 1/1, Reynaud 1/0, Washington 1/0, Wright 1/1

RUSHING	No	Yds	Avg	Lg	TD
C. Johnson	276	1,243	4.5	94t	6
Locker	41	291	7.1	32	1
Hasselbeck	13	38	2.9	16	0
Reynaud	16	33	2.1	11	0
Harper	19	30	1.6	13	3
Mooney	5	19	3.8	8	0

•										
PASSING	Att	Cmp	Pct	Yards	Yds/Att	TD	Int	Lg	Sk/Yds	Rating
Locker	314	177	2,176	56.4	6.93	10	11	71t	25/151	74.0
Hasselbeck	221	138	1,367	62.4	6.19	7	5	37	14/103	81.0
Smith	5	3	34	60.0	6.80	0	0	17	0/0	80.4
Team	540	318	3,577	58.9	6.62	17	16	71t	39/254	76.9
Opponents	564	374	4.205	66.3	7.46	31	19	82t	39/241	92.7

5-10 REGULAR	SEASOI	Y, O-O	PLA'	YOFFS)	• 3F
Ringer	2	14	7.0	9	0
Babineaux	1	10	10.0	10	0
Q. Johnson	4	5	1.3	3	0
Wright	1	4	4.0	4	0
Team	378	1,687	4.5	94t	10
Opponents	483	2,035	4.2	46	16
RECEIVING	No	Yds	Avg	Lg	TD
Wright	64	626	9.8	38	4
Washington	46	746	16.2	71t	4
Britt	45	589	13.1	46	4
Cook	44	523	11.9	61t	4
C. Johnson	36	232	6.4	22	0
Williams	30	324	10.8	27	0
Stevens	23	275	12.0	46	1
Thompson	6	46	7.7	12	0
Hawkins	5	62	12.4	42	0
Preston	5	59	11.8	21	0
Q. Johnson	5	40	8.0	17	0
Reynaud	5	35	7.0	9	0
Ringer	3	12	4.0	6	0
Harper	1	8	8.0	8	0
Team	318	3,577	11.2	71t	17
Opponents	374	4,205	11.2	82t	31
INTERCEPTIONS	No	Yds	Avg	Lg	TD
Griffin	4	59	14.8	33	0
McCourty	4	29	7.3	28	0
Brown	3	156	52.0	79t	2
Verner	2	11	5.5	11	0
McCarthy	1	49	49.0	49t	1
Witherspoon	1	40	40.0	40t	1
Babineaux	1	10	10.0	10	0
Ayers	1	2	2.0	2	0
R. Johnson	1	2	2.0	2	0
Afalava	1	0	0.0	0	0_
Team	19	358	18.8	79t	4
Opponents	16	260	16.3	63t	4

PUNT RETU	RNS	No	FC	Yds	Avg	L	g	TE
Team Opponents	83 70	3,855 3,084	46.4 44.1	40.4 36.1	5 4	30 29	71 67	1
Kern	81	3,855	47.6	40.4	5	30	71	2
PUNTING	No	Yds	Avg	Net	ТВ	ln	Lg	В
Team Opponents			19 16	358 260	18.8 16.3	79 63		4
Afalava			1	0	0.0		0	(
R. Johnson			1	2	2.0		2	(

Reynaud	31	17	410	13.2	81t	2
Campbell	0	0	65		65t	1
Team	31	17	475	15.3	81t	3
Opponents	39	15	405	10.4	58	0
KICKOFF RETU	JRNS	No	Yds	Avg	Lg	TD
Reynaud		53	1,240	23.4	105t	1
Hawkins		7	205	29.3	71	0
McCourty		1	14	14.0	14	0
Stevens		1	18	18.0	18	0
Witherspoon		1	6	6.0	6	0
Williams		0	6		6	0
Team		63	1,489	23.6	105t	1
Opponents		33	860	26.1	89t	1
FIELD COALC		4.40	00.00	00.00	40.40	50.

FIELD GOALS	1-19	20-29	30-39	40-49	50+
Bironas	0/0	6/6	13/13	5/10	1/2
Team	0/0	6/6	13/13	5/10	1/2
Opponents	0/0	11/11	5/6	9/9	4/5

Bironas/Titans: (28G,24G) (23G) (31G,38G,41N,48N,26G) () () (22G,38G,47G,40G) ()(39G,45N,30G) (39G) (37G,38G, 53G) (38G,42N,40G,39G,33G) (37G)

(386,42N,40G,39G,33G) (37G) (57N,40G,31G,25G) (46B) () (48G) **OPP:** (25G,31G) (26G) (47G,53G,33G,26G) (33G) (42G, 36G,26G) (29G,28G,52G,54N) (31G,42G) (20G,37B,44G) (40G,25G,22G) (40G) (41G) (50G) (53G,40G) (22G) (26G,48G)

SACKS

Morgan 6.5, Ayers 6, Wimbley 6, Brown 5.5, Klug 3.5, Casey 3, Mi. Martin 3, Wynn 2, Marks 1.5, Griffin 1, Witherspoon 1
Titans 39, Opponents 39

TACKLES (Solo-Assists-Total)

Ayers (79-31-110), Griffin (72-31-103), McCourty (79-14-93), Brown (70-23-93), Babineaux (66-26-92), Casey (38-42-80), Verner (66-12-78), Morgan (35-31-66), Marks (31-32-63), Witherspoon (32-16-48), McCarthy (32-13-45), Mouton (33-9-42), Mike Martin (23-17-40), Shaw (30-8-38), Wimbley (18-20-38), Sensa-baugh (23-4-27), Afalava (13-10-23), Robert Johnson (10-3-13), Diles (8-5-13), Klug (8-4-12), Wynn (6-6-12), Solomon (3-6-9), Campbell (6-0-6), Dawson (3-2-5), DaJohn Harris (1-4-5), Egboh (2-0-2) Team Totals: 787-369-1,156

USUAL STARTING LINEUP OFFENSE

WR	Nate Washington (85)
TE	Jared Cook (89)
LT	Michael Roos (71)
LG	Steve Hutchinson (73)
С	Fernando Velasco (61)
RG	Leroy Harris (64)/Deuce Lutui (72)
RT	David Stewart (76)
TE	Craig Stevens (88)
WR	Kenny Britt (18)
QB	Jake Locker (10)

Chris Johnson (28)

DEFENSE

QB RB

LE Derrick Morgan (91) DT Sen'Derrick Marks (94) DT Jurrell Casey (99) RE Kamerion Wimbley (95) HB Akeem Ayers (56) Colin McCarthy (52)/Will Witherspoon (92) RLB Zach Brown (55) Jason McCourty (30) LCB RCB Alterraun Verner (20) Jordan Babineaux (26) Michael Griffin (33) SS FS

SPECIALISTS

AFC EAST

TD

Rob Bironas (2) Brett Kern (6) KR/PR Darius Reynaud (25)

Pro Bowl All-Pro

GM: Ruston Webster; Head Coach: Mike Munchak Asst. Coaches: Jerry Gray (def. coord.), Chris Palmer/ Dowell Loggains* (off. coord.), Steve Watterson (asst. head coach/strength & cond.), Steve Brown (asst. secondary), Frank Bush (LB), Jonathan Gannon (def. asst./qual. ctl.), Nate Kaczor (asst. off. line), Alan Lowry (ST), Bruce Mat-thews (OL), Brett Maxie (secondary), Keith Millard (def. asst./pass rush specialist), Chet Parlavecchio (ST asst.), Dave Ragone (WR), Tracy Rocker (DL), Jim Skipper (RB), Arthur Smith (off. asst./qual. ctl.), John Zernhelt (TE)

* Palmer was offensive coordinator for first 11 games; Loggains was quarterbacks coach/passing game for first 11 games and offensive coordinator for final five games.

AMERICAN FOOTBALL CONFERENCE STANDINGS

New England	12	4	0	.750
Miami	7	9	0	.438
New York Jets	6	10	0	.375
Buffalo	6	10	0	.375
AFC NORTH	W	L	Т	Pct
Baltimore	10	6	0	.625
 Cincinnati 	10	6	0	.625
Pittsburgh	8	8	0	.500
Cleveland	5	11	0	.313
AFC SOUTH	W	L	Т	Pct
Houston	12	4	0	.750
 * Indianapolis 	11	5	0	.688
Tennessee	6	10	0	.375
Jacksonville	2	14	0	.125
AFC WEST	W	L	Т	Pct
Denver	13	3	0	.813
San Diego	7	9	0	.438
Oakland	4	12	0	.250
Kansas City	2	14	0	.125

NATIONAL FOOTBALL CONFERENCE STANDINGS

NFC EAST	W	L	Т	Pct
Washington	10	6	0	.625
New York Giants	9	7	0	.563
Dallas	8	8	0	.500
Philadelphia	4	12	0	.250
NFC NORTH	W	L	Т	Pct
Green Bay	11	5	0	.688
* Minnesota	10	6	0	.625
Chicago	10	6	0	.625
Detroit	4	12	0	.250
NFC SOUTH	W	L	Т	Pct
Atlanta	13	3	0	.813
Carolina	7	9	0	.438
New Orleans	7	9	0	.438
Tampa Bay	7	9	0	.438
NFC WEST	W	L	Т	Pct
San Francisco	11	4	1	.719
* Seattle	11	5	0	.688
St. Louis	7	8	1	.469
Arizona	5	11	Λ	313

2011 SEASON (9-7 REGULAR SEASON, 0-0 PLAYOFFS) • 2ND PLACE AFC SOUTH

DATE	OPPONENT	SCORE	W/L	ATT
Sep. 11	at Jacksonville	14-16	L	61,619
Sep. 18	BALTIMORE	26-13	W	69,143
Sep. 25	DENVER	17-14	W	69,143
Oct. 2	at Cleveland	31-13	W	66,240
Oct. 9	at Pittsburgh	17-38	L	63,875
Oct. 16	BYE			
Oct. 23	HOUSTON	7-41	L	69,143
Oct. 30	INDIANAPOLIS	27-10	W	69,143
Nov. 6	CINCINNATI	17-24	L	69,143
Nov. 13	at Carolina	30-3	W	72,409
Nov. 20	at Atlanta	17-23	L	68,164
Nov. 27	TAMPA BAY	23-17	W	69,143
Dec. 4	at Buffalo	23-17	W	56,463
Dec. 11	NEW ORLEANS	17-22	L	69,143
Dec. 18	at Indianapolis	13-27	L	64,271
Dec. 24	JACKSONVILLE	23-17	W	69,143
Jan. 1	at Houston	23-22	W	71,512
* Overtime				
		TITAN	S	OPP

	TITANS	OPP
Total First Downs	281	324
Rushing	71	111
Passing	185	187
Penalty	25	26
3rd Down: Made/Att	80/218	96/236
3rd Down Pct.	36.7	40.7
4th Down: Made/Att	10/14	8/20
4th Down Pct.	71.4	40.0
Possession Avg.	27:52	32:08
Total Net Yards	5361	5682
Avg. Per Game	335.1	355.1
Total Plays	984	1080
Avg. Per Play	5.4	5.3
Net Yards Rushing	1438	2053
Avg. Per Game	89.9	128.3
Total Rushes	376	461
Net Yards Passing	3923	3629
Avg. Per Game	245.2	226.8
Sacked/Yards Lost	24/190	28/180
Gross Yards	4113	3809
Att./Completions	584/353	591/369
Completion Pct.	60.4	62.4
Had Intercepted	14	11
Punts/Average	86/43.6	83/43.7
Net Punting Avg.	86/39.4	83/36.4
Penalties/Yards	104/960	99/812
Fumbles/Ball Lost	17/8	20/12
Touchdowns	34	34
Rushing	8	10
Passing	22	21
Returns	4	3

BY PERIODS		1	2		3	4 (T	PTS
Team		57	110	6	7 9	1	0	325
Opponents		64	79	7	4 10	0	0	317
							_	
SCORING	TD	RU	PA	RT	PAT	FG	S	TP
Bironas	0	0	0	0	34/34	29/32		121
Washington	8	1	7	0			0	48
Williams	5	0	5	0			0	30
C. Johnson	4	4	0	0			0	24
Britt	3	0	3	0			0	18
Cook	3	0	3	0			0	18
Avery	1	0	1	0			0	6
Babineaux	1	0	0	1a			0	6
Campbell	1	0	0	1d			0	6
D. Graham	1	0	1	0			0	6
Harper	1	1	0	0			0	6
L. Hawkins	1	0	1	0			0	6
Locker	1	1	0	0			0	6
Mariani	1	0	0	1c			0	6
McCourty	1	0	0	1b			0	6
Ringer	1	1	0	0			0	6
Stevens	1	0	1	0			0	6
Team	34	8	22	4	34/34	29/32	0	325
Opponents	34	10	21	3	32/32	27/28	0	317

2-Pt Conversions: Titans 0-0, Opponents 0-2

FUM/Lost: Hasselbeck 4/1, C. Johnson 3/1, Cook 2/2, Amato 1/0, Britt 1/1, Campbell 1/0, Hall 1/1, Harper 1/1, L. Hawkins 1/0, Mariani 1/0, Ringer 1/1

RUSHING	No	Yds	Avg	Lg	TD
C. Johnson	262	1047	4.0	48t	4
Ringer	59	185	3.1	25	1
Locker	8	56	7.0	17	1
Hasselbeck	20	52	2.6	21	0
Harper	17	44	2.6	12	1

•										
PASSING	Att	Cmp	Pct	Yards	Yds/Att	TD	Int	Lg	Sk/Yds	Rating
Hasselbeck	518	319	61.6	3571	6.89	18	14	80t	19/153	82.4
Locker	66	34	51.5	542	8.21	4	0	54	5/37	99.4
Team	584	353	60.4	4113	7.04	22	14	80t	24/190	84.4
Opponents	591	369	62.4	3809	6.45	21	11	78t	28/180	85.1

J-/ KEGUL	.AK	2EA2	UN,	ו ט-ט	PLAY	UFFS	я.	4 N
Hall			6	24	4.0	12		_
			-			. –		0
Kern			1	21	21.0	21		0
Washington			2	5	2.5	3t		1
Mariani			1	4	4.0	4		0
Team				1438	3.8	48t		8
Opponents			461	2053	4.5	80t		10
RECEIVING			No	Yds	Avg	Lg		TD
Washington			74	1023	13.8	57		7
C. Johnson			57	418	7.3	34		0
Cook			49	759	15.5	80t		3
L. Hawkins			47	470	10.0	32		1
Williams			45	592	13.2	54		5
Ringer			28	187	6.7	18		0
Britt			17	289	17.0	80t		3
Stevens			9	166	18.4	58		1
Hall			9	46	5.1	10		0
Mariani			5	24	4.8	6		0
Harper			4	32	8.0	21		0
Avery			3	45	15.0	23		1
Q. Johnson			3	30	10.0	13		0
			2			21		1
D. Graham				25	12.5			0
Amano Team			1 353	7 4113	7.0 11.7	7 80t		22
				3809	10.3	78t		21
Opponents			309	3009	10.3	701		21
INTERCEPTION	ONS		No	Yds	Avg	Lg		TD
McCourty			2	52	26.0	30		0
Griffin			2	0	0.0	0		0
Babineaux			1	97	97.0	97t		1
Finnegan			1	8	8.0	8		0
Hope			1	7	7.0	7		0
Witherspoon			1	7	7.0	7		0
Ruud			1	4	4.0	4		0
Verner			1	4	4.0	4		0
McCarthy			1	0	0.0	0		0
Team			11	179	16.3	97t		<u>_</u>
Opponents			14	167	11.9	38t		3
PUNTING	No	Yds	Avg	Net		In	Lg	В
Kern				39.4	7	31	64	0
	86	3747	43.6					
Team	86	3747	43.6	39.4	7	31	64	0
Team Opponents					7			0 2
Opponents	86 83	3747 3628	43.6 43.7	39.4 36.4	7	31 22	64	2
Opponents PUNT RETUR	86 83	3747 3628 No	43.6 43.7 FC	39.4 36.4 Yds	7 6 Avg	31 22 Lg	64	2 TD
Opponents PUNT RETUR Mariani	86 83	3747 3628 No 46	43.6 43.7 FC 18	39.4 36.4 Yds 490	7 6 Avg 10.7	31 22 Lg 79t	64 65	2 TD
Opponents PUNT RETUR Mariani Campbell	86 83	3747 3628 No 46 1	43.6 43.7 FC 18 0	39.4 36.4 Yds 490 0	7 6 Avg 10.7 0.0	31 22 Lg 79t 0	64 65	2 TD 1 0
Opponents PUNT RETUR Mariani Campbell Team	86 83	3747 3628 No 46 1	43.6 43.7 FC 18 0 18	39.4 36.4 Yds 490 0 490	7 6 Avg 10.7 0.0	31 22 Lg 79t 0 79t	64 65	2 TD 1 0
Opponents PUNT RETUR Mariani Campbell	86 83	3747 3628 No 46 1	43.6 43.7 FC 18 0	39.4 36.4 Yds 490 0	7 6 Avg 10.7 0.0	31 22 Lg 79t 0	64 65	2 TD 1 0
Opponents PUNT RETUR Mariani Campbell Team	86 83 RNS	3747 3628 No 46 1 47 36	43.6 43.7 FC 18 0 18	39.4 36.4 Yds 490 0 490	7 6 Avg 10.7 0.0	31 22 Lg 79t 0 79t	64 65	2 TD 1 0
PUNT RETUR Mariani Campbell Team Opponents	86 83 RNS	3747 3628 No 46 1 47 36	43.6 43.7 FC 18 0 18 23	39.4 36.4 Yds 490 0 490 221	7 6 10.7 0.0 10.4 6.1	31 22 79t 0 79t 30	64 65	1 0 1 0

оррононко	•••			•	•	•
KICKOFF RETUR	NS	No	Yds	Avg	Lg	TD
Mariani		32	748	23.4	49	0
Campbell		0	84		84t	1
Team		32	832	26.0	100t	1
Opponents		30	680	22.7	77	0
FIELD GOALS		1-19	20-29	30-39	40-49	50+
Bironas		0/0	5/5	9/10	9/10	6/7

5/5

2/2 11/11

9/10

5/5

9/10

6/7

Bironas/Titans: (66N) (34N,25G,43G,39G,33G) (46G) (39G) (29G) () (51G,50G) (43G) (38G,36G,49G) (46G) (42N,31G,52G,38G) (48G,27G,44G) (43G) (53G,21G) (51G,51G,35G) (21G,43G,33G)

0/0

OPP: (48G,21G,45G) (41G,29G) () (48G,51G) (19G) (32G, 29G) (22G) (36G) (50N,29G) (19G,33G,24G) (43G) (27G) (25G,29G,22G) (47G,40G) (39G) (52G,37G,22G)

SACKS

Team

Opponents

Klug 7, Ball 4, Jones 3, Casey 2.5, Morgan 2.5, Ayers 2, Witherspoon 2, Hayes 1.5, Finnegan 1, McCourty 1, S. Smith 1. Marks 0.5

Titans 28, Opponents 24

TACKLES (Solo-Assists-Total)

Babineaux (81-36-117), McCourty (85-22-107), Griffin (70-26-96), Finnegan (71-24-95), Ayers (66-22-88), McCarthy (61-15-76), Casey (41-33-74), Ruud (51-17-68), Witherspoon (51-11-62), Ball (29-26-55), Verner (29-21-50), Jones (24-24-48), Morgan (23-24-47), S. Smith (20-24-44), Marks (18-26-44), Hope (25-8-33), Klug (18-14-32), Hayes (14-15-29), Sheppard (7-9-16), McRath (11-3-14), Hawkins (9-2-11), A. Smith (4-0-4), Clayton (1-2-3), Shaw (2-0-2), Amato (0-0-0), Bailey (0-0-0), Campbell (0-0-0)

USUAL STARTING LINEUP

OFFENSE Nate Washington (85) WR Michael Roos (71) LT Leroy Harris (64) C RG Eugene Amano (54) Jake Scott (73) RT David Stewart (76) ΤE Craig Stevens (88) WR Damian Williams (17) Ahmard Hall (45) FB

Matt Hasselbeck (8)

Chris Johnson (28)

DEFENSE

QB

RB

LE Derrick Morgan (90)/Dave Ball (98)
LT Jurrell Casey (99)
RT Sen'Derrick Marks (94)
RE Jason Jones (91)
LLB Akeem Ayers (56)
MLB Colin McCarthy (52)/Barrett Ruud (55)
RLB Will Witherspoon (92)

ACB Vision McCourty (30)
RCB Cortland Finnegan (31)
SS Jordan Babineaux (26)
FS Michael Griffin (33)

SPECIALISTS

K Rob Bironas (2) P Brett Kern (6) KR/PR Marc Mariani (83)

Pro Bowl All-Pro

GM: Mike Reinfeldt; Head Coach: Mike Munchak Asst. Coaches: Jerry Gray (def. coord.), Chris Palmer (off. coord.), Steve Watterson (asst. head coach/strength & cond.), Frank Bush (LB), Curtis Fuller (asst. secondary) Dowell Loggains (QB/passing game), Charles London (off. asst./qual. ctl.), Alan Lowry (ST), Bruce Matthews (OL), Dave McGinnis (senior asst.), Chet Parlavecchio (ST asst.),

Dave Ragone (WR), Marcus Robertson (secondary), Tracy Rocker (DL), Jim Skipper (RB), Arthur Smith (def. asst./qual. ctl.), Art Valero (asst. OL), John Zernhelt (TE)

AMERICAN FOOTBALL CONFERENCE STANDINGS

AFC EAST	VV	L		PCt
New England	13	3	0	.813
New York Jets	8	8	0	.500
Miami	6	10	0	.375
Buffalo	6	10	0	.375
AFC NORTH	W	L	Т	Pct
Baltimore	12	4	0	.750
* Pittsburgh	12	4	0	.750
 Cincinnati 	9	7	0	.563
Cleveland	4	12	0	.250
AFC SOUTH	W	L	Т	Pct
Houston	10	6	0	.625
Tennessee	9	7	0	.563
Jacksonville	5	11	0	.313
Indianapolis	2	14	0	.125
AFC WEST	W	L	Т	Pct
Denver	8	8	0	.500
San Diego	8	8	0	.500
Oakland	8	8	0	.500
Kansas City	7	9	0	.438

NATIONAL FOOTBALL CONFERENCE STANDINGS

NFC EAST	W	L	Т	Pct
New York Giants	9	7	0	.563
Philadelphia	8	8	0	.500
Dallas	8	8	0	.500
Washington	5	11	0	.313
NFC NORTH	W	L	Т	Pct
Green Bay	15	1	0	.938
* Detroit	10	6	0	.625
Chicago	8	8	0	.500
Minnesota	3	13	0	.188
NFC SOUTH	W	L	Т	Pct
New Orleans	13	3	0	.813
* Atlanta	10	6	0	.625
Carolina	6	10	0	.375
Tampa Bay	4	12	0	.250
NFC WEST	W	L	Т	Pct
San Francisco	13	3	0	.813
Arizona	8	8	0	.500
Seattle	7	9	0	.438
St. Louis	2	14	0	.125

2010 SEASON (6-10 REGULAR SEASON, 0-0 PLAYOFFS) · 4TH PLACE AFC SOUTH

DATE	OPPONENT	SCORE	W/L	ATT
Sep. 12	OAKLAND	38-13	W	69,143
Sep. 19	PITTSBURGH	11-19	L	69,143
Sep. 26	at New York Giants	29-10	W	79,386
Oct. 3	DENVER	20-26	L	69,143
Oct. 10	at Dallas	34-27	W	90,616
Oct. 18	at Jacksonville	30-3	W	63,625
Oct. 24	PHILADELPHIA	37-19	W	69,143
Oct. 31	at San Diego	25-33	L	59,260
Nov. 7	BYE			
Nov. 14	at Miami	17-29	L	65,585
Nov. 21	WASHINGTON	16-19*	L	69,143
Nov. 28	at Houston	0-20	L	70,855
Dec. 5	JACKSONVILLE	6-17	L	69,143
Dec. 9	INDIANAPOLIS	28-30	L	69,143
Dec. 19	HOUSTON	31-17	W	69,143
Dec. 26	at Kansas City	14-34	L	65,606
Jan. 2	at Indianapolis	20-23	L	67,188
* Overtime	·			

	TITANS	OPP
Total First Downs	252	356
Rushing	73	107
Passing	155	214
Penalty	24	35
3rd Down: Made/Att	71/204	104/242
3rd Down Pct.	34.8	43.0
4th Down: Made/Att	8/14	9/22
4th Down Pct.	57.1	40.9
Possession Avg.	25:54	34:06
Total Net Yards	4834	5883
Avg. Per Game	302.1	367.7
Total Plays	907	1139
Avg. Per Play	5.3	5.2
Net Yards Rushing	1727	1851
Avg. Per Game	107.9	115.7
Total Rushes	406	474
Net Yards Passing	3107	4032
Avg. Per Game	194.2	252.0
Sacked/Yards Lost	27/171	40/272
Gross Yards	3278	4304
Att./Completions	474/273	625/410
Completion Pct.	57.6	65.6
Had Intercepted	15	17
Punts/Average	77/42.9	61/42.9
Net Punting Avg.	77/39.1	61/34.6
Penalties/Yards	128/1040	114/1039
Fumbles/Ball Lost	22/14	25/8
Touchdowns	40	32
Rushing	13	7
Passing	24	23
Returns	3	2

BY PERIODS Team Opponents		79 65	92 130	8	3 3 10 5 7)	356 339
SCORING	TD	RU	PA	RT	PAT	FG	S	TP
Bironas	0	0	0	0	38/38	24/26	0	110
C. Johnson	12	11	1	0			0	72
Britt	9	0	9	0			0	56
Washington	6	0	6	0			0	36
Moss LG	5	0	5	0			0	30
Scaife	4	0	4	0			0	24
Mariani	2	0	0	2			0	12
Ringer	2	2	0	0			0	12
Stevens	2	0	2	0			0	12
Cook	1	0	1	0			0	6
Finnegan	1	0	0	1			0	6
Gage	1	0	1	0			0	6
Schommer	0	0	0	0			1	2
Team	40	13	24	3	38/38	24/26	2	356
Opponents	32	7	23	2	30/30	39/48	0	339

2-Pt Conversions: Britt. Titans 1-2, Opponents 0-2

FUM/Lost: Young 6/4, K. Collins 5/3, C. Johnson 3/2, Mariani 3/2, Scaife 2/1, Amano 1/0, Amato 1/1, Britt 1/1

RUSHING	No	Yds	Avg	Lg	TD
C. Johnson	316	1364	4.3	76t	11
Ringer	51	239	4.7	54	2
Young	25	125	5.0	20	0
Williams	1	5	5.0	5	0
K. Collins	10	1	0.1	4	0
Hall	1	1	1.0	1	0
Kern	1	0	0.0	0	0
Washington	1	-8	-8.0	-8	0
Team	406	1727	4.3	76t	13
Opponents	474	1851	3.9	37	7

RECEIVING	No	Yds	Avg	Lg	TD
C. Johnson	44	245	5.6	25	1
Britt	42	775	18.5	80t	9
Washington	42	687	16.4	71t	6
Scaife	36	318	8.8	30	4
Cook	29	361	12.4	36	1
Moss LG	28	393	14.0	37t	5
Moss TM	6	80	13.3	26	0
Gage	20	266	13.3	30	1
Williams	16	219	13.7	39	0
Hall	15	100	6.7	19	0
Stevens	11	122	11.1	28	2
Ringer	7	44	6.3	9	0
L. Hawkins	5	61	12.2	24	0
Team	273	3278	12.0	80t	24
Opponents	410	4304	10.5	75t	23
INTERCEPTIONS	No	Yds	Avg	Lg	TD
Griffin	4	50	12.5	28	0
Verner	3	41	13.7	19	0
Finnegan	2	41	20.5	41t	1
McCourty	2	11	5.5	11	0
Witherspoon	2	11	5.5	9	0
Hope	1	32	32.0	32	0
Tulloch	1	18	18.0	18	0

Marks			1	-6	-6.0	-	6	0
Team			17	198	11.6	41	lt	1
Opponents			15	120	8.0	54	lt	1
PUNTING	No	Yds	Avg	Net	ТВ	In	Lg	В
Kern	77	3302	42.9	39.1	4	24	68	0
Team	77	3302	42.9	39.1	4	24	68	0
Opponents	61	2618	42.9	34.6	9	15	68	1

FC Yds

0 0.0

Avg

8/9

10/10 15/15 11/17

Ω

Lg

0

TD

2/3

2/5

Mariani	27	17	329	12.2	87t	1_
Team	27	17	329	12.2	87t	1
Opponents	35	16	214	6.1	29	0
KICKOFF RETURN	S	No	Yds	Avg	Lg	TD
Mariani		60	1530	25.5	98t	1
Hall		2	21	10.5	15	0
Cook		1	3	3.0	3	0
Gage		1	2	2.0	2	0
Team		64	1556	24.3	98t	1
Opponents		56	1389	24.8	97t	1
FIELD GOALS		1-19	20-29	30-39	40-49	50+
Bironas		0/0	6/6	8/9	8/8	2/3

Bironas/Titans: (43G) (21G) (48G,22G) (35N,55G,46G) (52G, 40G) (26G,33G,36G)(41G,38G,33G) (21G) (40G) (25G, 32G,40G) () (37G,30G) () (30G) () (26G,42G,61N) **OPP:** (34G,30G,53N) (36G,34G,25G,27G) (53N,50G,44N) (36G,36G,35G,36G)(51G,44N,26G) (33G) (25G,46G,46G,28G) (34G,36G) (23G,26G,42G)(19G,51N,40G,42G,47N,48G) (35G,33G) (26G,49B,48N) (21G,28G,47G) (37G) (35G,47N,42G) (48G,44G,43G)

1/1

Opponents

Fuller

PUNT RETURNS No

Babin 12.5, Ball 7, T. Brown 3.5, Jones 3.5, Ford 3, Witherspoon 3, Hayes 1.5, McRath 1.5, Morgan 1.5, Finnegan 1, Hope 1, Tulloch 1

Titans 40, Opponents 27

TACKLES (Solo-Assists-Total)
Tulloch (121-48-169), Griffin (99-54-153), Hope (85-48-133), Verner (76-27-103), Finnegan (76-24-100), Witherspoon (65-34-99), Babin (56-37-93), Ford (38-29-67), Jones (36-25-61), McRath (45-15-60), Ball (32-27-59), Haye (30-22-52), Marks (27-23-50), Hayes (27-22-49), McCourty (36-9-45), Brown (18-17-35), Fuller (22-10-32), Douglas (14-16-30), Shaw (7-4-11), Morgan (6-4-10), Sheppard (4-5-9), Winborn (4-4-8), Gordon (2-2-4), Mouton (3-0-3), Allred (2-1-3) Team Totals: 931-507-1,438

USUAL STARTING LINEUP

OFFENSE Nate Washington (85) WR Michael Roos (71) LT Leroy Harris (64) C RG Eugene Amano (54) Jake Scott (73) RT David Stewart (76)

ΤE Craig Stevens (88)/Bo Scaife (80) WR Justin Gage (12)/Kenny Britt (18) Ahmard Hall (45) FΒ QB Vince Young (10)/Kerry Collins (5)

RB Chris Johnson (28)

DEFENSE

LE	Jason Babin (93)
LT	Jason Jones (91)
RT	Tony Brown (97)
RE	Dave Ball (98)
LLB	Gerald McRath (51)
MLB	Stephen Tulloch (55)
RLB	Will Witherspoon (92)
LCB	Alterraun Verner (20)
RCB	Cortland Finnegan (31)
SS	Chris Hope (24)
FS	Michael Griffin (33)

SPECIALISTS

Rob Bironas (2) Brett Kern (6) KR/PR Marc Mariani (83)

Pro Bowl All-Pro

GM: Mike Reinfeldt; Head Coach: Jeff Fisher Asst. Coaches: Mike Heimerdinger (off. coord.), Chuck Cecil (def. coord.), Craig Johnson (asst. head coach/RB), Dave McGinnis (asst. head coach/LB), Steve Watterson (asst. head coach/strength & conditioning), Marty Galbraith (ST asst.), Fred Graves (WR), Tim Hauck (asst. secondary), Dowell Loggains (QB/passing game), Alan Lowry (ST), Mike Munchak (OL), Marcus Robertson (secondary), Rayna Stewart (def. asst./qual ctl.), Jim Washburn (DL), Richie Wessman (qual. control/off.), John Zernhelt (TE)

AMERICAN FOOTBALL CONFERENCE STANDINGS

AFC EAST	W	L	Т	Pct
New England	14	2	0	.875
* New York Jets	11	5	0	.688
Miami	7	9	0	.438
Buffalo	4	12	0	.250
AFC NORTH	W	L	Т	Pct
Pittsburgh	12	4	0	.750
* Baltimore	12	4	0	.750
Cleveland	5	11	0	.313
Cincinnati	4	12	0	.250
AFC SOUTH	W	L	Т	Pct
Indianapolis	10	6	0	.625
Jacksonville	8	8	0	.500
Houston	6	10	0	.375
Tennessee	6	10	0	.375
AFC WEST	W	L	Т	Pct
Kansas City	10	6	0	.625
San Diego	9	7	0	.563
Oakland	8	8	0	.500
Denver	4	12	0	.250

NATIONAL FOOTBALL CONFERENCE STANDINGS

NFC EAST	W	L	Т	Pct
Philadelphia	10	6	0	.625
New York Giants	10	6	0	.625
Dallas	6	10	0	.375
Washington	6	10	0	.375
NFC NORTH	W	L	Т	Pct
Chicago	11	5	0	.688
* Green Bay	10	6	0	.625
Detroit	6	10	0	.375
Minnesota	6	10	0	.375
NFC SOUTH	W	L	Т	Pct
Atlanta	13	3	0	.813
 New Orleans 	11	5	0	.688
Tampa Bay	10	6	0	.625
Carolina	2	14	0	.125
NFC WEST	W	L	Т	Pct
Seattle	7	9	0	.438
St. Louis	7	9	0	.438
San Francisco	6	10	0	.375
Arizona	5	11	0	.313

PASSING	Att	Cmp	Pct	Yards	Yds/Att	TD	Int	Lg	Sk/Yds	Rating
K. Collins	278	160	57.6	1823	6.56	14	8	80t	13/91	82.2
Young	156	93	59.6	1255	8.04	10	3	71t	13/80	98.6
Smith	40	20	50.0	200	5.00	0	4	52	1/0	25.0
Team	474	273	57.6	3278	6.92	24	15	80t	27/171	82.6
Opponents	625	410	65.6	4304	6.89	23	17	75t	40/272	86.4

2009 SEASON (8 RD PLACE AFC SOUTH

DATE	OPPONENT	SCORE	W/L	ATT
Sep. 10	at Pittsburgh	10-13*	L	65,110
Sep. 20	HOUSTON	31-34	L	69,143
Sep. 27	at NY Jets	17-24	L	75,863
Oct. 4	at Jacksonville	17-37	L	49,014
Oct. 11	INDIANAPOLIS	9-31	L	69,143
Oct. 18	at New England	0-59	L	68,756
Oct. 25	BYE			
Nov. 1	JACKSONVILLE	30-13	W	69,143
Nov. 8	at San Francisco	34-27	W	69,732
Nov. 15	BUFFALO	41-17	W	69,143
Nov. 23	at Houston	20-17	W	71,153
Nov. 29	ARIZONA	20-17	W	69,143
Dec. 6	at Indianapolis	17-27	L	66,321
Dec. 13	ST. LOUIS	47-7	W	69,143
Dec. 20	MIAMI	27-24*	W	69,143
Dec. 25	SAN DIEGO	17-42	L	69,143
Jan. 3	at Seattle	17-13	W	67,002
* Overtime				
		TITAN	S	OPP

	TITANS	OPP
Total First Downs	288	323
Rushing	115	89
Passing	154	210
Penalty	19	24
3rd Down: Made/Att	89/214	89/218
3rd Down Pct.	41.6	40.8
4th Down: Made/Att	12/22	12/17
4th Down Pct.	54.5	70.6
Possession Avg.	28:27	31:33
Total Net Yards	5623	5850
Avg. Per Game	351.4	365.6
Total Plays	990	1038
Avg. Per Play	5.7	5.6
Net Yards Rushing	2592	1711
Avg. Per Game	162.0	106.9
Total Rushes	499	402
Net Yards Passing	3031	4139
Avg. Per Game	189.4	258.7
Sacked/Yards Lost	15/73	32/224
Gross Yards	3104	4363
Att./Completions	476/271	604/404
Completion Pct.	56.9	66.9
Had Intercepted	15	20
Punts/Average	69/43.4	76/44.3
Net Punting Avg.	69/38.7	76/39.5
Penalties/Yards	98/821	94/724
Fumbles/Ball Lost	27/16	20/7
Touchdowns	39	48
Rushing	19	16
Passing	16	31
Returns	4	1

BY PERIODS		1	2		3	4 0	T	PTS
Titans		77	103	6	7 10	4	3	354
Opponents		82	169	7	7 7	1	3	402
SCORING	TD	RU	PA	RT	PAT	FG	S	TP
Bironas	0	0	0	0	37/37	27/32	0	118
Johnson	16	14	2	0			0	98
Washington	6	0	6	0			0	36
Britt	3	0	3	0			0	18
Gage	3	0	3	0			0	18
Fuller	2	0	0	2			0	12
White	2	2	0	0			0	12
Young	2	2	0	0			0	12
Collins	1	1	0	0			0	6
Crumpler	1	0	1	0			0	6
Finnegan	1	0	0	1			0	6
Hood	1	0	0	1			0	6
Scaife	1	0	1	0			0	6
Titans	39	19	16	4	37/37	27/32	0	354
Орр.	48	16	31	1	46/47	22/27	0	402

2-Pt Conversions: Johnson, Titans 1-2, Opponents 1-1

FUM/Lost: Young 8/2, Mouton 4/2, Collins 3/2, Johnson 3/3, Hall 2/2, Britt 1/1, Crumpler 1/1, Finnegan 1/0, Pearman 1/1, Scaife 1/1, Washington 1/0, White 1/1

RUSHING	No	Yds	Avg	Lg	TD
Johnson	358	2006	5.6	91t	14
Young	55	281	5.1	44	2
White	64	222	3.5	11	2
Ringer	8	48	6.0	32	0
Collins	11	15	1.4	10t	1
Washington	2	15	7.5	14	0
Hall	1	5	5.0	5	0
Team	499	2592	5.2	91t	19
Opponents	402	1711	4.3	80t	16

PASSING	Att	Cmp	Pct	Yards	Yds/Att	TD	Int	Lg	Sk/Yds	Rating
Young	259	152	58.7	1879	7.25	10	7	66t	9/36	82.8
Collins	216	119	55.1	1225	5.67	6	8	69t	6/37	65.5
Johnson	1	0	0.0	0	0.00	0	0		0/0	39.6
Team	476	271	56.9	3104	6.52	16	15	69t	15/73	74.8
Opponents	604	404	66.9	4363	7.22	31	20	72t	32/224	91.2

8-8 REGU	LAR	SEA	SUN	, 0-0	PLA	YUF	FSJ	• 3F
RECEIVING			No	Yds	Avg	L	a	TD
Johnson			50	503	10.1	69		2
Washington			47	569	12.1	3	5	6
Scaife			45	440	9.8	2	7	1
Britt			42	701	16.7	5	7	3
Gage			28	383	13.7	4	9	3
Crumpler			27	222	8.2	2	7	1
Hall			12	79	6.6	1	5	0
Cook			9	74	8.2	1	7	0
Hawkins			7	110	15.7	3	2	0
White			3	14	4.7		7	0
M. Jones			1	9	9.0		9	0
Team			271	3104	11.5	69		16
Opponents			404	4363	10.8	72	2t	31
INTERCEPTI	ONS		No	Yds	Avg	<u> </u>		TD
Finnegan			5	194	38.8	8		1
Hood			3	91	30.3	4		1
Fuller			3	71	23.7	45		2
Bulluck			3	45	15.0	2		0
Hope			3	24	8.0	2		0
Harper			1	4	4.0		4	0
Griffin			1	3	3.0		3	0
McRath			1	1	1.0		1	<u>0</u>
Team			20	433	21.7	8		
Opponents			15	121	8.1	2	6	0
PUNTING	No	Yds	Avg	Net	ТВ	In	Lg	В
Kern LG	64	2910	45.5	38.5	10	27	67	0
Kern TM	37	1665	45.0	41.4	4	18	67	0
Hodges TM	22	868	39.5	31.8	2	1	50	0
Hentrich	9	422	46.9	44.1	0	3	60	0
Disease	4	40	40.0	40.0	0	0	40	^

Bironas	1	40	40.0	40.0	0	0	40	0
Team	69	2995	43.4	38.7	6	22	67	0
Opponents	76	3364	44.3	39.5	7	32	64	0
PUNT RETUR	RNS	No	FC	Yds	Avg	L	g	TD
Pearman		11	8	112	10.2	18	8	0
Kaesviharn		9	8	34	3.8	1	0	0
Mouton		6	3	37	6.2	1	5	0
Finnegan		4	1	14	3.5	1	1	0
M. Jones		3	2	23	7.7	1	5	0
Team		33	22	220	6.7	18	8	0

Opponents	29	17	200	1.2	31	U
KICKOFF RETUR	NS	No	Yds	Avg	Lq	TD
Britt		24	523	21.8	56	0
M. Jones		13	264	20.3	27	0
Ringer		9	181	20.1	25	0
Pearman		8	174	21.8	27	0
Griffin		6	143	23.8	31	0
Crumpler		3	20	6.7	15	0
McCourty		3	72	24.0	27	0
Hall		1	12	12.0	12	0
Mouton		1	14	14.0	14	0
Stevens		1	14	14.0	14	0
Team		69	1417	20.5	56	0
Opponents		71	1714	24.1	99t	1

FIELD GOALS	1-19	20-29	30-39	40-49	50+
Bironas	0/0	8/8	4/6	10/12	5/6
Team	0/0	8/8	4/6	10/12	5/6
Opponents	0/0	9/9	8/9	4/6	1/3

Bironas/Titans: (37N,31B,45G) (40G) (38G) (29G) (49G,43G, 46G) () (48G,25G,45G) (21G,28G) (38G,60N,51G) (50G, 49N,53G) (52G,24G) (20G) (27G,34G,36G,50G) (24G,46G) (46G) (47N,47G)

(23G) (39N,33G) () (40G,25G) (25G) (49N,26G,49N) (41G) (43G,52N,36G) () (23G,28G,45G) () (35G,20G)

Ford 5.5, T. Brown 5, Hayes 4, J. Jones 4, Vanden Bosch 3, Hope 2, Tulloch 2, Fuller 1, Griffin 1, Kearse 1, Marks 1, Thornton 1, (group) 1, Haye 0.5

Titans 32, Opponents 15

TACKLES (Solo-Assists-Total)

Tulloch (95-37-132), Bulluck (83-35-118), Griffin (62-46-108), Hope (70-25-95), Vanden Bosch (41-45-86), W. Hayes (51-31-82), Harper (69-8-77), Finnegan (57-19-76), Brown (36-25-61), Thornton (46-14-60), J. Haye (29-26-55), Vickerson (24-25-49), Hornton (46-14-00), J. Haye (29-26-50), Vickerson (24-25-49), Ball (19-19-38), Ford (22-16-38), McRath (25-13-38), Fuller (25-8-33), McCourty (20-10-30), Marks (9-14-23), J. Jones (15-6-21), Hood (14-4-18), Mouton (9-8-17), Allred (6-9-15), Kaesviharn (10-3-13), Kearse (5-6-11), C. Williams (5-2-7), Amato (0-0-0), Keglar (0-0-0), Nickey (0-0-0)

Team Totals: 847-454-1,301

USUAL STARTING LINEUP

OFFEN	SE
WR	Nate Washington (85)
LT	Michael Roos (71)
LG	Eugene Amano (54)
С	Kevin Mawae (68)
RG	Jake Scott (73)
RT	David Stewart (76)

Bo Scaife (80)/Alge Crumpler (83) WR Justin Gage (12) Ahmard Hall (45) FB QB Vince Young (10) Chris Johnson (28)

DEFENSE

RB

William Hayes (95) IT Jovan Haye (75) Tony Brown (97) RT RE Kyle Vanden Bosch (93) LLB David Thornton (50) MLB Stephen Tulloch (55) Keith Bulluck (53) RLB Nick Harper (20) LCB RCB Cortland Finnegan (31) Chris Hope (24) Michael Griffin (33) SS FS

SPECIALISTS

Rob Bironas (2) Brett Kern (6)

Pro Bowl All-Pro

GM: Mike Reinfeldt; Head Coach: Jeff Fisher

Asst. Coaches: Mike Heimerdinger (off. coord.), Chuck Cecil (def. coord.), Dave McGinnis (asst. head coach/LB), Steve Watterson (asst. head coach/strength & conditioning), Earnest Byner (RB), Marty Galbraith (ST asst.), Fred Graves (WR), Tim Hauck (asst. secondary), Craig Johnson (QB), Dowell Loggains (off. qual. ctl.), Alan Lowry (ST), Mike Munchak (OL), Marcus Robertson (secondary), Rayna Stewart (def. asst./qual ctl.), Jim Washburn (DL), Richie Wessman (off. asst.), John Zernhelt (TE)

AMERICAN FOOTBALL CONFERENCE STANDINGS

AFC EAST	w	L	т	Pct
New England	10	6	0	.625
* N.Y. Jets	9	7	0	.563
Miami	7	9	0	.438
Buffalo	6	10	0	.375
AFC NORTH	W	L	Т	Pct
Cincinnati	10	6	0	.625
* Baltimore	9	7	0	.563
Pittsburgh	9	7	0	.563
Cleveland	5	11	0	.313
AFC SOUTH	W	L	Т	Pct
Indianapolis	14	2	0	.875
Houston	9	7	0	.563
Tennessee	8	8	0	.500
Jacksonville	7	9	0	.438
AFC WEST	W	L	Т	Pct
San Diego	13	3	0	.813
Denver	8	8	0	.500
Oakland	5	11	0	.313
Kansas City	4	12	0	.250

NATIONAL FOOTBALL CONFERENCE STANDINGS

NFC EAST	W	L	Т	Pct
Dallas	11	5	0	.688
* Philadelphia	11	5	0	.688
N.Y. Giants	8	8	0	.500
Washington	4	12	0	.250
NFC NORTH	W	L	Т	Pct
Minnesota	12	4	0	.813
* Green Bay	11	5	0	.688
Chicago	7	9	0	.438
Detroit	2	14	0	.125
NFC SOUTH	W	L	Т	Pct
New Orleans	13	3	0	.813
Atlanta	9	7	0	.563
Carolina	8	8	0	.500
Tampa Bay	3	13	0	.188
NFC WEST	W	L	Т	Pct
Arizona	10	6	0	.625
San Francisco	8	8	0	.500
Seattle	5	11	0	.313
St. Louis	1	15	0	.063

2008 SEASON ST PLACE AFC SOUTH

DATE	OPPONENT	SCORE	W/L	ATT
Sep. 7	JACKSONVILLE	17-10	W	69,143
Sep. 14	at Cincinnati	24-7	W	65,540
Sep. 21	HOUSTON	31-12	W	69,143
Sep. 28	MINNESOTA	30-17	W	69,143
Oct. 5	at Baltimore	13-10	W	71,131
Oct 12	BYE			
Oct. 19	at Kansas City	34-10	W	74,200
Oct. 27	INDIANAPOLIS	31-21	W	69,143
Nov. 2	GREEN BAY	19-16*	W	69,143
Nov. 9	at Chicago	21-14	W	62,124
Nov. 16	at Jacksonville	24-14	W	65,258
Nov. 23	NY JETS	13-34	L	69,143
Nov. 27	at Detroit	47-10	W	60,112
Dec. 7	CLEVELAND	28-9	W	69,143
Dec. 14	at Houston	12-13	L	70,831
Dec. 21	PITTSBURGH	31-14	W	69,143
Dec. 28	at Indianapolis	0-23	L	66,721
Jan. 10	BALTIMORE	10-13	L	69,143
* Overtime				

	TITANS	OPP
Total First Downs	268	276
Rushing	108	81
Passing	143	166
Penalty	17	29
3rd Down: Made/Att	78/216	79/226
3rd Down Pct.	36.1	35.0
4th Down: Made/Att	5/11	8/18
4th Down Pct.	45.5	44.4
Possession Avg.	29:09	30:51
Total Net Yards	5018	4698
Avg. Per Game	313.6	293.6
Total Plays	973	1022
Avg. Per Play	5.2	4.6
Net Yards Rushing	2199	1502
Avg. Per Game	137.4	93.9
Total Rushes	508	403
Avg. Per Play	4.3	3.7
Net Yards Passing	2819	3196
Avg. Per Game	176.2	199.8
Sacked/Yards Lost	12/83	44/262
Gross Yards	2902	3458
Att./Comp.	453/265	575/342
Completion Pct.	58.5	59.5
Had Intercepted	9	20
Punts/Average	87/42.8	87/42.3
Net Punting Avg.	36.5	36.2
Penalties/Yards	108/855	93/750
Fumbles/Ball Lost	18/8	28/11
Touchdowns	41	25
Rushing	24	12
Passing	13	12
Returns	4	1

BY PERIODS		1	2		3 4		<u>T</u>	PTS
Titans		63	119	6	7 123	3	3	375
Opponents		49	87	3	4 64	Į.	0	234
SCORING	TD	RU	PA	RT	PAT	FG	S	TP
Bironas	0	0	0	0	40/40	29/33	0	127
White	15	15	0	0	0/0	0/0	0	90
Johnson	10	9	1	0	0/0	0/0	0	60
Gage	6	0	6	0	0/0	0/0	0	36
Hall	2	0	2	0	0/0	0/0	0	14
Scaife	2	0	2	0	0/0	0/0	0	12
Griffin	1	0	2	1	0/0	0/0	0	6
Ball	1	0	0	1	0/0	0/0	0	6
Jones	1	0	1	0	0/0	0/0	0	6
Finnegan	1	0	0	1	0/0	0/0	0	6
Bulluck	1	0	0	1	0/0	0/0	0	6
Crumpler	1	0	1	0	0/0	0/0	0	6
Titans	41	24	13	4	40/40	29/33	0	375
Opponents	25	12	12	1	24/24	20/30	0	234

2-point conversions: Hall, Titans 1-1, Opponents 0-1

FUM/Lost: Collins 5/1, Carr 2/0, McCareins 2/2, Young 2/0, Crumpler 1/0, Hall 1/1, Hentrich 1/1, C. Johnson 1/1, Mawae 1/1, Scaife 1/0, White 1/1

RUSHING	No	Yds	Avg	Lg	TD
Johnson	251	1228	4.9	66t	9
White	200	773	3.9	80t	15
Ganther	9	61	6.8	22	0
Collins	25	49	2.0	17	0
Jones	2	35	17.5	28	0
Young	8	27	3.4	8	0
Hall	8	21	2.6	6	0
McCareins	2	8	4.0	4	0

McCareins		2	8 4.0	4	0					
PASSING	Att	Cmp	Pct	Yards	Yds/Att	TD	Int	Lg	Sk/Yds	Rating
K.Collins	415	242	58.3	2676	6.4	12	7	56t	8/60	80.2
V.Young	36	22	61.1	219	6.1	1	2	54	3/13	64.5
C.Simms	2	1	50.0	7	3.5	0	0	7	1/10	78.8
Titans	453	265	58.5	2902	6.4	13	9	56t	12/83	78.8
Onnonents	575	342	59.5	3458	6.0	12	20	65	44/262	69.2

(13-3 REG	ULA	IR SE	ASOI	N, O-1	PLA	YOFFS	S) • IS'
Honny			1	3	3.0	3	0
Henry Hentrich			2	-6	-3.0	0	0
Titans			508	2199	4.3	80t	24
Opponents			403	1502	3.7	61t	12
RECEIVING			No	Yds	Avg	Lg	TD
Scaife			58	561	9.7	44	2
Johnson Jones			43 41	260 449	6.0 11.0	25 40	1 1
Gage			34	651	19.1	56t	6
McCareins			30	412	13.7	37	0
Crumpler			24	257	10.7	28	1
Hall			13	138	10.6	54	2
Hawkins			7	68	9.7	19	0
Ganther			6	43	7.2	15	0
White			5	16	3.2	7	0
Davis			2	31	15.5	21	0
Stevens			1	9	9.0	9	0
Williams			1 265	7 2902	7.0	7	0 13
Titans			342	3458	11.0 10.1	56t 65	12
Opponents			342	3436	10.1	65	12
INTERCEPTION	ONS		No	Yds	Avg	Lg	TD
Griffin			7	172	24.6	83t	1
Finnegan			5	100	20.0	99t	1
Hope			4	53	13.3	39	0
Harper			2	11	5.5	15.0	0
Ball			1 1	15	15.0	15t	1
Carr Titans			20	0 351	0.0 17.6	99t	<u>0</u>
Opponents			9	88	9.8	33	0
Орроненка			•	00	0.0	00	·
PUNTING	No	Yds	Avg			In L	
Hentrich	87	3725	42.8			27 7	
Titans	87	3725	42.8			27 7	
Opponents	87	3676	42.3	36.2	10	28 6	6 1
PUNT RETUR	RNS	No	FC	Yds	Avg	Lg	TD
Carr		32	20	323	10.1	44	0
Davis		2	1	6	3.0	9	0
Titans		34 32	21 20	329 290	9.7 9.1	44 34	0 0
Opponents		32	20	290	9.1	34	U
KICKOFF RE	TURI	NS	No	Yds	Avg	Lg	TD
Carr			35	984	28.1	52	0
Hawkins			7	130	18.6	23	0
Davis			4	119	29.8	33	0
Griffin			2	32	16.0	28	0
Hall			2	21	10.5	13	0
Johnson			1 1	17	17.0	17	0
Stevens Titans			52	16 1319	16.0 25.4	16 52	<u>0</u>
Opponents			52 61	1524	25.4	52 59	0
Sphonents			٠.	.027	20.0	33	Ü
FIELD GOAL	S			20-29	30-39	40-49	50+
Bironas			0-0	6-6	7-7	15-19	1-1
Titans			0-0	6-6	7-7	15-19	1-1
Opponents			0-0	9-10	6-10	4-8	1-2

Bironas/Titans: (47G) (34G) (44G) (20G, 32G, 49G) (35G, 26G) (49G, 46G) (34G, 44G, 43N, 48G) (31G, 25G, 22G, 47N, 41G) (49N) (32G) (43G, 49G) (49G, 41G, 45G, 43G) () (26G,

23G, 51G, 34G,) (42G) (48N) **Opponents:** (37N,27G) (37N) (44G, 24G) (42G, 48N) (38G, 45N) (39N, 50N, 26G) () (23G, 25G, 38G) (48B) () (20G, 30G) (53G) (47G, 41G, 44N, 39G) (32G, 26N, 24G) (33N) (28G, 21G,

SACKS

Haynesworth 8.5, Ford 7, J. Jones 5, Ball 4.5, Vanden Bosch 4.5, Brown 4, Kearse 3.5, Vickerson 1.5, Finnegan 1, Griffin 1, Hayes 1, Hope 1, Tulloch 1, Bulluck 0.5

Titans 44, Opponents 12

TACKLES (Solo-Assists-Total)

Bulluck (83-37-120), Tulloch (62-36-98), Hope (71-22-93), Thornton (63-30-93), Griffin (49-32-81), Harper (70-10-80), Paren (44-60-75), Paren (4 Finnegan (61-18-79), Haynesworth (45-30-75), Brown (41-32-73), Ball (22-29-51), Jones (28-21-49), Kearse (35-13-48), Vanden Bosch (16-30-46), Ford (27-18-45), Fuller (35-8-43), Carr (24-9-33), Fowler (14-13-27), Vickerson (10-13-23), Hayes (13-8-21), King (9-1-10), Allred (7-1-8), Nickey (3-3-6), Keglar (3-2-5), Stamer (1-1-2), Amato (0-0-0), Gordon (0-0-0), Hill (0-0-0), Williams (0-0-0)

Team Totals: 792-417-1209

USUAL STARTING LINEUP OFFENSE Justin McCareins (19) WR Michael Roos (71)

LΤ Eugene Amano (54) C RG Kevin Mawae (68) Jake Scott (73) RT David Stewart (76) ΤE Alge Crumpler (83) WR Justin Gage (12) Ahmard Hall (45) FB QB Kerry Collins (5) RB Chris Johnson (28)

DEFENSE

Jevon Kearse (90) IT Tony Brown (97) Albert Haynesworth (92) Kyle Vanden Bosch (93) RE LLB David Thornton (50) MLB Stephen Tulloch (55) Keith Bulluck (53) RLB Nick Harper (20) Cortland Finnegan (31) Chris Hope (24) Michael Griffin (33) SS FS

SPECIALISTS

Rob Bironas (2) Craig Hentrich (15)

Pro Bowl All-Pro

GM: Mike Reinfeldt; Head Coach: Jeff Fisher Asst. Coaches: Mike Heimerdinger (off. coord.), Jim Schwartz (def. coord.), Dave McGinnis (asst. head coach/ LB), Bart Andrus (off. asst.), Matt Burke (def. asst./qual. ctl.), Earnest Byner (RB), Chuck Cecil (DB), Marty Galbraith (ST asst.), Fred Graves (WR), Craig Johnson (QB), Dowell Loggains (off. qual. ctl.), Alan Lowry (ST), Mike Munchak (OL), Marcus Robertson (asst. secondary), Jim Washburn (DL), Steve Watterson (asst. head coach/strength & conditioning), John Zernhelt (TE)

AMERICAN FOOTBALL CONFERENCE STANDINGS

AFC EAST	VV	L	- 1	PCt
Miami	11	5	0	.688
New England	11	5	0	.688
N.Y. Jets	9	7	0	.563
Buffalo	7	9	0	.438
AFC NORTH	W	L	Т	Pct
Pittsburgh	12	4	0	.750
 * Baltimore 	11	5	0	.688
Cincinnati	4	11	0	.281
Cleveland	4	12	0	.250
AFC SOUTH	W	L	Т	Pct
AFC SOUTH Tennessee	W 13	L 3	T 0	Pct .813
		_		
Tennessee	13	3	0	.813
Tennessee * Indianapolis	13 12	3	0 0	.813 .750
Tennessee * Indianapolis Houston Jacksonville AFC WEST	13 12 8	3 4 8	0 0 0	. 813 .750 .500
Tennessee * Indianapolis Houston Jacksonville	13 12 8 5 W 8	3 4 8 11 L 8	0 0 0	.813 .750 .500 .313 Pct .500
Tennessee * Indianapolis Houston Jacksonville AFC WEST San Diego Denver	13 12 8 5 W 8 8	3 4 8 11 L	0 0 0 T	.813 .750 .500 .313 Pct .500
Tennessee * Indianapolis Houston Jacksonville AFC WEST San Diego	13 12 8 5 W 8	3 4 8 11 L 8	0 0 0 T 0	.813 .750 .500 .313 Pct .500

NATIONAL FOOTBALL CONFERENCE STANDINGS

NFC EAST	W	L	Т	Pct
N.Y. Giants	12	4	0	.750
 * Philadelphia 	9	6	1	.594
Dallas	9	7	0	.563
Washington	8	8	0	.500
NFC NORTH	W	L	Т	Pct
Minnesota	10	6	0	.625
Chicago	9	7	0	.563
Green Bay	6	10	0	.375
Detroit	0	16	0	.000
NFC SOUTH	W	L	Т	Pct
Carolina	12	4	0	.750
* Atlanta	11	5	0	.688
Tampa Bay	9	7	0	.563
New Orleans	8	8	0	.500
NFC WEST	W	L	Т	Pct
Arizona	9	7	0	.563
San Francisco	7	9	0	.438
Seattle	4	12	0	.250
St. Louis	2	14	0	.125

2007 SEASON (10 RD PLACE AFC SOUTH

DATE	OPPONENT	SCORE	W/L	ATT
Sep. 9	at Jacksonville	13-10	W	65,437
Sep. 16	INDIANAPOLIS	20-22	L	69,143
Sep. 24	at New Orleans	31-14	W	70,002
Sep. 30	BYE			
Oct. 7	ATLANTA	20-13	W	69,143
Oct. 14	at Tampa Bay	10-13	L	65,347
Oct. 21	at Houston	38-36	W	70,734
Oct. 28	OAKLAND	13-9	W	69,143
Nov. 4	CAROLINA	20-7	W	69,143
Nov. 11	JACKSONVILLE	13-28	L	69,143
Nov. 19	at Denver	20-34	L	76,590
Nov. 25	at Cincinnati	6-35	L	65,489
Dec. 2	HOUSTON	28-20	W	69,143
Dec. 9	SAN DIEGO	17-23*	L	69,143
Dec. 16	at Kansas City	26-17	W	74,976
Dec. 23	N.Y. JETS	10-6	W	69,143
Dec. 30	at Indianapolis	16-10	W	57,202
Jan. 6	at San Diego	6-17	L	65,640
* Overtime				

	TITANS	OPP
Total First Downs	306	268
Rushing	118	80
Passing	171	165
Penalty	17	23
3rd Down: Made/Att	89/217	97/230
3rd Down Pct.	41.0	42.2
4th Down: Made/Att	2/11	8/16
4th Down Pct.	18.2	50.0
Possession Avg.	31:38	28:22
Total Net Yards	4987	4665
Avg. Per Game	311.7	291.6
Total Plays	1037	978
Avg. Per Play	4.8	4.8
Net Yards Rushing	2109	1478
Avg. Per Game	131.8	92.4
Total Rushes	543	369
Avg. Per Play	3.9	4.0
Net Yards Passing	2878	3187
Avg. Per Game	179.9	199.2
Sacked/Yards Lost	30/199	40/241
Gross Yards	3077	3428
Att./Comp.	464/288	569/349
Completion Pct.	62.1	61.3
Had Intercepted	17	22
Punts/Average	73/41.9	81/44.6
Net Punting Avg.	36.5	37.6
Penalties/Yards	101/773	90/745
Fumbles/Ball Lost	32/17	26/12
Touchdowns	28	35
Rushing	17	11
Passing	9	21
Returns	2	3

BY PERIODS Titans Opponents		59 65	64 78	9:)	0 6	9TS 301 297
SCORING	TD	RU	PA	RT	PAT	FG	S	TP
Bironas	0	0	0	0	28/28	35/39	0	133
White	7	7	0	0	0/0	0/0	0	42
C.Brown	5	5	0	0	0/0	0/0	0	30
R.Williams	4	0	4	0	0/0	0/0	0	24
Young	3	3	0	0	0/0	0/0	0	18
Henry	2	2	0	0	0/0	0/0	0	12
Jones	2	0	2	0	0/0	0/0	0	12
Fuller	2	0	0	2	0/0	0/0	0	12
Gage	2	0	2	0	0/0	0/0	0	12
Scaife	1	0	1	0	0/0	0/0	0	6
Titans	28	17	9	2	28/28	35/39	0	301
Opponents	35	11	21	3	31/33	18/25	0	297

2-Pt Conversions: Titans 0-0, Opponents 1-1

FUM/Lost: Young 10/3, Davis 6/3, White 5/5, Mawae 2/1, Scaife 2/2, Bell 1/1, C. Brown 1/1, Bulluck 1/0, Collins 1/1, Gage 1/0, Griffin 1/0, B. Jones 1/0, M. Williams (LG) 1/1

RUSHING	No	Yds	Avg	Lg	TD
White	303	1110	3.7	28	7
C.Brown	102	462	4.5	42	5
Young	93	395	4.2	21	3
Henry	31	119	3.8	24t	2
Jones	2	37	18.5	19	0
Davis	2	19	9.5	14	0
Hall	1	8	8.0	8	0
Barclay	1	3	3.0	3	0
Troupe	1	-1	-1.0	-1	0
Collins	3	-3	-1.0	-1	0

PASSING	Att	Cmp	Pct	Yards	Yds/Att	TD	Int	Lg	Sk/Yds	Rating
Young	382	238	62.3	2546	6.7	9	17	73	25/157	71.1
Collins	82	50	61.0	531	6.5	0	0	46	5/42	79.9
Titans	464	268	62.1	3077	6.6	9	17	73	30/199	72.6
Opponents	569	349	61.3	3428	6.0	21	22	69t	40/241	74.5

IO-6 REGI	ULA	R SE	ASON	[, O-l	PLA	YOF	FSI	• 3]
Hentrich			1	-8	-8.0		8	0
Bell			1	-15	-15.0	-1		0
R.Williams			2	-17	-8.5	-(0
Titans				2109	3.9	4:		17
Opponents			369	1478	4.0	62	t:t	11
RECEIVING			No	Yds	Avg	Lg		TD
Gage			55	750	13.6	73		2
R.Williams			55	719	13.1	48		4
Scaife			46	421	9.2	20		1
Moulds			32	342	10.7	46		0
Jones			21	248	11.8	35		2
White			20	114	5.7	1		0
C.Brown			19	128	6.7	16		0
Hartstock			12	138	11.5	2		0
Hall			9	60	6.7	1		0
Henry			6	53	8.8	18		0
Troupe			5	47	9.4	13		0
Davis			5	38	7.6	13		0
Barclay			2	13	6.5		7	0
Ealy			11	6	6.0		6	0
Titans				3077	10.7	7		9
Opponents			349	3428	9.8	69	t	21
INTERCEPTI	ONS		No	Yds	Avg	Lg	g	TD
Bulluck			5	63	12.6	3	5	0
Harper			3	62	20.7	32	2	0
Griffin			3	3	1.0	;	3	0
Fuller			2	137	68.5	76	it	2
Hope			2	45	22.5	4	5	0
Lowry			2	18	9.0	17	7	0
Thornton			2	16	8.0	1	1	0
Finnegan			1	14	14.0	14	4	0
Hill			1	0	0.0	(0	0
LaBoy			1	0	0.0	(0	0
Titans			22	358	16.3	76	t	2
Opponents			17	116	6.8	2	3	0
PUNTING	No	Yds	Avg	Net	тв	In	Lg	В
Hentrich	70	2939	42.0		6	24	66	0
Miller	3	121	40.3		0	1	52	0
Titans	73	3060	41.9		6	25	66	_ 0
Opponents	81	3615	44.6		10	23	70	ő
- 1-1				2.70				-
PUNT RETUR	RNS	No	FC	Yds	Avg	Lg	g	TD
Dovio		24	10	202	0.5	2		_

Davis	31	12	293	9.5	39	0
Jones	6	0	29	4.8	13	0
Barclay	3	1	34	11.3	19	0
Finnegan	2	3	11	5.5	9	0
Titans	42	16	367	8.7	39	0
Opponents	31	16	274	8.8	80t	1
KICKOFF RET	URNS	No	Yds	Avg	Lg	TD
Griffin		18	422	23.4	48	0
Barclay		14	304	21.7	37	0
Henry		13	272	20.9	46	0
Davis		2	37	18.5	19	0
Troupe		2	21	10.5	12	0
Lowry		1	15	15.0	15	0
Hartsock		1	14	14.0	14	0
Cramer		1	13	13.0	13	0
Titans		52	1098	21.1	48	0
Opponents		58	1404	24.2	76	0
Titans		52	1098	21.1	48	0

Opponents	58	1404	24.2	76	0
FIELD GOALS	1-19	20-29	30-39	40-49	50+
Bironas	0-0	10-12	12-12	9-10	4-5
Titans	0-0	10-12	12-12	9-10	4-5
Opponents	0-0	7-8	5-6	3-5	3-6

Bironas/Titans: (20G, 31G), (30G, 36G), (33G, 27N), (30G, 40G, 47N), (48G), (52G, 25G, 21G, 30G, 28G, 43G, 29G, 29G), (35G, 23G), (47G, 53G), (36G, 49G), (56G, 37G), (28G, 23G), (53N), (44G, 29N), (37G, 37G, 40G, 25G), (46G) (40G, 54G, 33G) Opponents: (226), (22G, 39G, 20G, 36N), (), (32G, 53N, 28G, 48N, 50N), (23G, 43G), (), (50G, 43G, 54G), (40N), (), (21G, 39G), (26N), (45G, 50G), (20G), (36G), (51N), (37G)

Vanden Bosch 12.0, Odom 8.0, Haynesworth 6.0, LaBoy 6.0, T.Brown 4.0, Finnegan 1.0, Fuller 1.0, Nickey 1.0, Thornton 1.0 Titans 40.0, Opponents 30.0

TACKLES (Solo-Assists-Total)

Thornton (97-43-140), Vanden Bosch (65-50-115), Bulluck (75-34-109), Finnegan (84-25-109), T.Brown (46-37-83), Harper (75-5-80), Fowler (42-31-73), Haynesworth (41-28-69), Hope (39-21-60), Lowry (41-20-61), Griffin (34-15-49), Odom (24-20-44), Starks (21-18-39), Tulloch (28-8-36), Fuller (27-8-35), LaBoy (15-5-20), Hill (13-1-14), Fisher (5-4-9), Veal (4-4-8), King (5-2-7), Conover (2-2-4), Herndon (3-0-3), Vickerson (2-1-3), Gardner (1-0-1), Nickey (1-0-1), Simon (0-1-1), Amato (0-0-0), Mahelona (0-0-0), Woods (0-0-0) Team Totals: 790-383-1173

USUAL STARTING LINEUP

OFFENSE Roydell Williams (86) WR Michael Roos (71) LT LG Jacob Bell (60) Kevin Mawae (68) С RG Benji Olson (75) RT David Stewart (76) ΤE Bo Scaife (80) Justin Gage (12) Ben Hartsock (88) WR ΤE QB Vince Young (10)

DEFENSE

.E	Antwan Odom (98)
_T	Tony Brown (97)
RT	Albert Haynesworth (92)
RE	Kyle Vanden Bosch (93)
LB	David Thornton (50)
MLB	Ryan Fowler (52)
RLB	Keith Bulluck (53)
_CB	Nick Harper (20)
RCB	Cortland Finnegan (31)
SS	Chris Hope (24)

Michael Griffin (33)

LenDale White (25)

SPECIALISTS

FS

Rob Bironas (2) Craig Hentrich (15)

Pro Bowl All-Pro

GM: Mike Reinfeldt; Head Coach: Jeff Fisher Asst. Coaches: Norm Chow (off. coord.), Jim Schwartz (def. coord.), Dave McGinnis (Asst. head coach/LB), Sherman Smith (Asst. head coach/RB), Matt Burke (def. asst.), Chuck Cecil (DB), Marty Galbraith (ST asst.), Fred Graves (WR), Craig Johnson (QB), Alan Lowry (ST), Mike Munchak (OL), Marcus Robertson (Asst. Secondary), Jim Washburn (DL), Steve Watterson (strength & rehab.), John Zernhelt (TE)

AMERICAN FOOTBALL CONFERENCE STANDINGS

AFC EAST	VV	L		PCt
New England	16	0	0	1.000
Buffalo	7	9	0	.438
N.Y. Jets	4	12	0	.259
Miami	1	15	0	.063
AFC NORTH	W	L	Т	Pct
Pittsburgh	10	6	0	.625
Cleveland	10	6	0	.625
Cincinnati	7	9	0	.438
Baltimore	5	11	0	.313
AFC SOUTH	W	L	Т	Pct
Indianapolis	13	3	0	.813
 * Jacksonville 	11	5	0	.688
* Tennessee	10	6	0	.625
Houston	8	8	0	.500
AFC WEST	W	L	Т	Pct
San Diego	11	5	0	.688
Denver	7	9	0	.438
Kansas City	4	12	0	.250
Oakland	4	12	0	.250

NATIONAL FOOTBALL CONFERENCE STANDINGS

NFC EAST	W	L	Т	Pct
Dallas	13	3	0	.667
 N.Y. Giants 	10	6	0	.625
 * Washington 	9	7	0	.563
Philadelphia	8	8	0	.500
NFC NORTH	W	L	Т	Pct
Green Bay	13	3	0	.813
Minnesota	8	8	0	.500
Detroit	7	9	0	.438
Chicago	7	9	0	.438
NFC SOUTH	W	L	Т	Pct
Tampa Bay	9	7	0	.563
Carolina	7	9	0	.438
New Orleans	7	9	0	.438
Atlanta	4	12	0	.250
NFC WEST	W	L	Т	Pct
Seattle	10	6	0	.625
Arizona	8	8	0	.500
San Francisco	5	11	0	.313
St. Louis	3	13	0	.188

2006 SEASON (ND PLACE AFC SOUTH

DATE	OPPONENT	SCORE	W/L	ATT
Sep. 10	N.Y. JETS	16-23	L	69,143
Sep. 17	at San Diego	7-40	L	64,344
Sep. 24	at Miami	10-13	L	72,733
Oct. 1	DALLAS	14-45	L	69,143
Oct. 8	at Indianapolis	13-14	L	57,021
Oct. 15	at Washington	25-22	W	88,550
Oct. 22	BYE			
Oct. 29	HOUSTON	28-22	W	69,143
Nov. 5	at Jacksonville	7-37	L	66,524
Nov. 12	BALTIMORE	26-27	L	69,143
Nov. 19	at Philadelphia	31-13	W	69,232
Nov. 26	N.Y. GIANTS	24-21	W	69,143
Dec. 3	INDIANAPOLIS	20-17	W	69,143
Dec. 10	at Houston	26-20*	W	70,760
Dec. 17	JACKSONVILLE	24-17	W	69,143
Dec. 24	at Buffalo	30-29	W	54,765
Dec. 31	NEW ENGLAND	23-40	L	69,143
* Overtime				
			_	

	TITANS	OPP
Total First Downs	261	329
Rushing	105	121
Passing	133	181
Penalty	23	27
3rd Down: Made/Att	67/205	90/221
3rd Down Pct.	32.7	40.7
4th Down: Made/Att	7/17	10/17
4th Down Pct.	41.2	58.8
Possession Avg.	27:17	32:43
Total Net Yards	4810	5915
Avg. Per Game	300.6	369.7
Total Plays	945	1062
Avg. Per Play	5.1	5.6
Net Yards Rushing	2214	2313
Avg. Per Game	138.4	144.6
Total Rushes	469	506
Avg. Per Play	4.7	4.6
Net Yards Passing	2596	3602
Avg. Per Game	162.3	225.1
Sacked/Yards Lost	29/152	26/148
Gross Yards	2748	3750
Att./Comp.	447/226	530/335
Completion Pct.	50.6	63.2
Had Intercepted	19	17
Punts/Average	88/42.7	68/42.5
Net Punting Avg.	37.3	34.4
Penalties/Yards	94/803	102/906
Fumbles/Ball Lost	29/7	19/11
Touchdowns	36	46
Rushing	15	20
Passing	13	24
Returns	8	2

Opponents		84	116	8			0	400
Орроненко		0-7		•		•	•	400
SCORING	TD	RU	PA	RT	PAT	FG	S	TP
Bironas	0	0	0	0	32/32	22/28	0	98
Henry	7	7	0	0	0/0	0/0	0	44
Young	7	7	0	0	0/0	0/0	0	44
A.Jones	4	0	0	4	0/0	0/0	0	24
B.Jones	4	0	4	0	0/0	0/0	0	24
Bennett	3	0	3	0	0/0	0/0	0	20
Scaife	3	1	2	0	0/0	0/0	0	18
Troupe	2	0	2	0	0/0	0/0	0	12
Wade	2	0	2	0	0/0	0/0	0	12
T.Brown	1	0	0	1	0/0	0/0	0	6
Bulluck	1	0	0	1	0/0	0/0	0	6
Hope	1	0	0	1	0/0	0/0	0	6
Finnegan	1	0	0	1	0/0	0/0	0	6
Titans	36	15	13	8	32/32	22/28	2	324
Opponents	46	20	24	2	41/44	27/33	0	400

2-Pt Conversions: Bennett, Henry, Young, Titans 3-3, Opponents 1-2

357

447

90

BY PERIODS

PASSING

Young

Collins

Titans

Opponents

RUSHING	No	Yds	Avg	Lg	TD
Henry	270	1211	4.5	70t	7
Young	83	552	6.7	39t	7
White	61	244	4.0	26	0
C.Brown	41	156	3.8	21	0
Hall	7	21	3.0	11	0
Scaife	1	13	13.0	13t	1
A.Jones	2	8	4.0	7	0
Roby	1	3	3.0	3	0
B.Jones	1	3	3.0	3	0

184

42

226

51.5

46.7

50.6

0 57), Starks (36-20-56), T. Brown (33-18-51), Tulloch (23 0 Conover (12-9-21), Mahelona (12-9-21), Fuller (11-4-15 1 (9-6-15), Bockwoldt (4-3-7), Scott (2-3-5), Woolfolk (4-0 0 age (2-2-4), Amato (2-1-3), Reynolds (2-0-2), Lowry (0-7 Team Totals: 893-435-1328 0 Yds/Att TD Int Lg Sk/Yds Ra 6.2 12 13 53 25/129							
0 57), Starks (36-20-56), T. Brown (33-18-51), Tulloch (23 0 Conover (12-9-21), Mahelona (12-9-21), Fuller (11-4-15 1 (9-6-15), Bockwoldt (4-3-7), Scott (2-3-5), Woolfolk (4-0 0 age (2-2-4), Amato (2-1-3), Reynolds (2-0-2), Lowry (0-7 Team Totals: 893-435-1328 0 Yds/Att TD Int Lg Sk/Yds Ra 6.2 12 13 53 25/129	7	19-77)	, Smith (43-	33-76), P.Jo	nes (54-1	13-67), Hill (41-18-59)
0 Conover (12-9-21), Mahelona (12-9-21), Füller (11-4-15 (9-6-15), Bockwoldt (4-3-7), Scott (2-3-5), Woolfolk (4-0-3), Reynolds (2-0-2), Lowry (0-7-10), Team Totals: 893-435-1328 Yds/Att TD Int Lq Sk/Yds Raw (6.2 12 13 53 25/129	0	Haynesworth (34-25-59), Finnegan (47-10-57), LaBoy (31-26					
1 (9-6-15), Bockwoldt (4-3-7), Scott (2-3-5), Woolfolk (4-0-0-0-0-0-0-0-0-0-0-0-0-0-0-0-0-0-0-0	0	57), St	arks (36-20	-56), T. Brov	vn (33-18	-51), Tullocl	h (23-14-3
0 age (2-2-4), Amato (2-1-3), Reynolds (2-0-2), Lowry (0-0) Team Totals: 893-435-1328 Yds/Att TD Int Lg Sk/Yds Ra 6.2 12 13 53 25/129	0	Conov	er (12-9-21), Mahelona	(12-9-21)), Fuller (11-	4-15), Odd
0 Team Totals: 893-435-1328	1	(9-6-15	5), Bockwol	dt (4-3-7), S	cott (2-3-	5), Woolfolk	(4-0-4), S
0 Yds/Att TD Int Lg Sk/Yds Ra 6.2 12 13 53 25/129)	age (2-2-4), Amato (2-1-3), Reynolds (2-0-2), Lowry (0-1-1)					
6.2 12 13 53 25/129	0	Team	Totals: 893	-435-1328			
6.2 12 13 53 25/129	ֹ נ						
6.2 12 13 53 25/129							
	Yds/	Att	TD	Int	Lg	Sk/Yds	Rating
0.4 4 0 00 4/00		6.2	12	13	53	25/129	66.7
6.1 1 6 36 4/23		6.1	1	6	36	4/23	42.3

19 17

8-8 REGI	JLAI	R SEA	SON	. 0-0	PLAY	YOFFS)	• 21
Givens			1	3	3.0	3	0
Nickey			1	0	0.0	0	0
Titans			469	2214	4.7	70t	15
Opponents			506	2313	4.6	73	20
RECEIVING			No	Yds	Avg	Lg	TD
Bennett			46	737	16.0	39	3
Wade			33	461	14.0	25	2
Scaife			29	370	12.8	34	2
B.Jones			27	384	14.2	53	4
Henry			18	78	4.3	12	0
Hall			15	138	9.2	28	0
White			14	60	4.3	13	0
Troupe			13	150	11.5	32	2
R.Williams			8	121	15.1	20	0
Givens			8	104	13.0	27	0
Hartsock			6	68	11.3	23	0
A.Jones			2	31	15.5	17	0
Roby			2	28	14.0	21	0
Cramer			2	8	4.0	6	0
C.Brown			2	4	2.0	4	0
Wallace			1	6	6.0	6	0
Titans			226	2748	12.2	53	13
Opponents			335	3750	11.2	68t	24
INTERCEPTI	ONS		No	Yds	Avg	Lg	TD
Hope			5	105	21.0	61t	1
A.Jones			4	130	32.5	83t	1
Thompson			3	14	4.7	11	0
Hill			2	20	10.0	11	0
Sirmon			1	13	13.0	13	0
Bulluck			1	0	0.0	0	0
Tulloch			1	0	0.0	0	0
Titans			17	282	16.6	83t	2
Opponents			19	250	13.2	55t	2
PUNTING	No	Yds	Avg		ТВ	In Lg	В
Hentrich	88	3760	42.7		10	32 73	0
Titans	88	3760	42.7		10	32 73	0
Opponents	68	2888	42.5	34.4	4	18 61	1
PUNT RETU	RNS	No	FC	Yds	Avg	Lg	TD
A.Jones		34	3	440	12.9	90t	3
Wade		3	3	27	9.0	18	0
Titans		37	6	467	12.6	90t	3
Opponents		33	24	278	8.4	39	0
KICKOFF RE	TUR	NS	No	Yds	Avg	Lg	TD
Wade			50	1194	23.9	48	0
A.Jones			20	521	26.1	70	0
Scaife			4	64	16.0	18	0
Cramer			3	37	123	21	Ω

A.Jones	34	3	440	12.9	90t	3
Wade	3	3	27	9.0	18	0
Titans	37	6	467	12.6	90t	3
Opponents	33	24	278	8.4	39	0
KICKOFF RETU	JRNS	No	Yds	Avg	Lg	TD
Wade		50	1194	23.9	48	0
A.Jones		20	521	26.1	70	0
Scaife		4	64	16.0	18	0
Cramer		3	37	12.3	21	0
White		1	14	14.0	14	0
Hartsock		1	5	5.0	5	0
Titans		79	1835	23.2	70	0
Opponents		58	1263	21.8	52	0
FIELD GOALS		1-19	20-29	30-39	40-49	50+
Bironas		0-0	10-11	7-7	4-8	1-2

Bironas/Titans: () () (51N, 22G) (33G, 39G) (22G, 47G) (32G, 26G, 30G) () () (21G, 41N, 43B) (36G) (48N, 49G) (25G, 60G) (41G, 33G) (44N, 27G) (42G, 20G, 30G) (25G, 23N, 27G, 27G) Opponents: (18G, 34N, 30N) (28G, 31G, 35G, 44G) (40G, 30N, 39G) (26N, 43G) () () (27G) (47G, 21G, 39G) (27G, 40G) (42G, 38G) () (53N,20G) (49G, 46G) (43G) (21G, 36G, 45G, 21G, 24G) (28G, 26G, 33N)

10-11

0-0 10-11

1-1

7-7

6-10 10-10

4-8

1-2

0-1

Yards

2199

2748

3750

549

6.1

Titans

Opponents

SACKS
Vanden Bosch 6.5, LaBoy 3.5, Starks 3.0, Bulluck 2.5, Haynesworth 2.0, Finnegan 2.0, T.Brown 1.5, Mahelona 1.0, A.Jones 1.0, Bockwoldt 1.0, Odom 0.5, Smith 0.5, Sirmon 0.5,

13

Tulloch 0.5
litans 26.0, Opponents 29.0
TACKLES (Solo-Assists-Total)
Bulluck (107-54-161), Hope (99-29-128), Thornton (93-29-122),
Vanden Bosch (67-51-118), Sirmon (67-38-105), Thompson (58-
19-77), Smith (43-33-76), P.Jones (54-13-67), Hill (41-18-59),
Haynesworth (34-25-59), Finnegan (47-10-57), LaBoy (31-26-
57), Starks (36-20-56), T. Brown (33-18-51), Tulloch (23-14-37),
Conover (12-9-21), Mahelona (12-9-21), Fuller (11-4-15), Odom
9-6-15), Bockwoldt (4-3-7), Scott (2-3-5), Woolfolk (4-0-4), Sav-
age (2-2-4), Amato (2-1-3), Reynolds (2-0-2), Lowry (0-1-1)

	USUAL STARTING LINEUP
E	NSE
	Brandon Jones (81)

Michael Roos (71) LT LG Jacob Bell (60) C RG Kevin Mawae (68) Benii Olson (75) RT David Stewart (76) ΤE Bo Scaife (80) Drew Bennett (83) Ahmard Hall (45) WR FB QB Vince Young (10) RB Travis Henry (20)

DEFENSE

OFF WR

Kyle Vanden Bosch (93) Robaire Smith (98) Albert Haynesworth (92) IT RT RE Travis LaBoy (91) LLB David Thornton (50) MLB Peter Sirmon (59) Keith Bulluck (53) RLB LCB Reynaldo Hill (21) RCB Pacman Jones (32) Chris Hope (24) Lamont Thompson (28) SS FS

SPECIALISTS

Rob Bironas (2) Craig Hentrich (15)

Pro Bowl All-Pro

GM: Floyd Reese; Head Coach: Jeff Fisher Asst. Coaches: Norm Chow (off. coord.), Jim Schwartz (def. coord.), Dave McGinnis (Asst. head coach/LB), Sherman Smith (Asst. head coach/RB), Matt Burke (def. asst.), Chuck Cecil (S/nickel), Marty Galbraith (ST asst.), Craig Johnson (QB), Alan Lowry (ST), Mike Munchak (OL), Ray Sherman (WR), Jim Washburn (DL), Steve Watterson (strength & rehab.), Everett Withers (DB), John Zernhelt (TE)

AMERICAN FOOTBALL CONFERENCE STANDINGS

AFC EAST	w	- 1	т	Pct
New England	12	4	0	.750
* N.Y. Jets	10	6	Ö	.625
Buffalo	7	9	0	.438
Miami	6	10	0	.375
AFC NORTH	W	L	Т	Pct
Baltimore	13	3	0	.812
Cincinnati	8	8	0	.500
Pittsburgh	8	8	0	.500
Cleveland	4	12	0	.250
AFC SOUTH	W	L	Т	Pct
Indianapolis	12	4	0	.750
Tennessee	8	8	0	.500
Jacksonville	8	8	0	.500
Houston	6	10	0	.375
AFC WEST	W	L	Т	Pct
San Diego	14	2	0	.875
 * Kansas City 	9	7	0	.562
Denver	9	7	0	.562
Oakland	2	14	0	.125

NATIONAL FOOTBALL CONFERENCE STANDINGS

NFC EAST	VV	L	- 1	PCt
Philadelphia	10	6	0	.625
* Dallas	9	7	0	.562
* N.Y. Giants	8	8	0	.500
Washington	5	11	0	.312
NFC NORTH	W	L	Т	Pct
Chicago	13	3	0	.812
Green Bay	8	8	0	.500
Minnesota	6	10	0	.375
Detroit	3	13	0	.188
NFC SOUTH	W	L	Т	Pct
New Orleans	10	6	0	.625
Carolina	8	8	0	.500
Atlanta	7	9	0	.438
	,	9	U	.+30
Tampa Bay	4	12	0	.250
Tampa Bay NFC WEST			•	
	4	12	0	.250
NFC WEST	4 W 9 8	12 L	0 T	.250 Pct
NFC WEST Seattle	4 W 9	12 L 7	0 T 0	.250 Pct .562
NFC WEST Seattle St. Louis	4 W 9 8	12 L 7 8	0 T 0 0	.250 Pct .562 .500

^{*} Wild Card for Playoffs

NEC EAST

53

68t

29/152

61.8

86.0

2005 SEASON (4-12 REGULAR SEASON, 0-0 PLAYOFFS) · 3RD PLACE AFC SOUTH

DATE	OPPONENT	SCORE	W/L	ATT
Sep. 11	at Pittsburgh	7-34	L	62,931
Sep. 18	BALTIMORE	25-10	W	69,149
Sep. 25	at St. Louis	27-31	L	65,835
Oct. 2	INDIANAPOLIS	10-31	L	69,149
Oct. 9	at Houston	34-20	W	70,430
Oct. 16	CINCINNATI	23-31	L	69,149
Oct. 23	at Arizona	10-20	L	39,482
Oct. 30	OAKLAND	25-34	L	69,149
Nov. 6	at Cleveland	14-20	L	72,594
Nov. 13	BYE			
Nov. 20	JACKSONVILLE	28-31	L	69,149
Nov. 27	SAN FRANCISCO	33-22	W	69,149
Dec. 4	at Indianapolis	3-35	L	57,228
Dec. 11	HOUSTON	13-10	W	69,149
Dec. 18	SEATTLE	24-28	L	69,149
Dec. 24	at Miami	10-24	L	72,001
Jan. 1	at Jacksonville	13-40	L	65,485
* Overtime				
		TITAN	s	OPP

	TITANS	OPP
Total First Downs	279	294
Rushing	72	89
Passing	191	180
Penalty	16	25
3rd Down: Made/Att	75/218	71/200
3rd Down Pct.	34.4	35.5
4th Down: Made/Att	9/31	7/11
4th Down Pct.	29.0	63.6
Possession Avg.	31:13	28:47
Total Net Yards	5122	5110
Avg. Per Game	320.1	319.4
Total Plays	1022	960
Avg. Per Play	5.0	5.3
Net Yards Rushing	1525	1894
Avg. Per Game	95.3	118.4
Total Rushes	397	449
Avg. Per Play	3.8	4.2
Net Yards Passing	3597	3216
Avg. Per Game	224.8	201.0
Sacked/Yards Lost	31/200	41/246
Gross Yards	3797	3462
Att./Comp.	594/358	470/296
Completion Pct.	60.3	63.0
Had Intercepted	14	9
Punts/Average	78/43.2	85/44.1
Net Punting Avg.	78/37.8	85/37.5
Penalties/Yards	125/1002	95/718
Fumbles/Ball Lost	27/12	20/11
Touchdowns	33	51
Rushing	8	12
Passing	20	33
Returns	5	6

BY PERIODS		1	2		3	4 0	т	PTS
Titans		50	88	8	3 7	8	0	299
Opponents		79	132	10	8 10	2	0	421
SCORING	TD	RU	PA	RT	PAT	FG	s	TP
						23/29		
Bironas	0	0	0	0	30/32	23/29	0	99
Brown	7	5	2	0			0	42
Bennett	4	0	4	0			0	24
Troupe	4	0	4	0			0	24
B. Jones	2	0	2	0			0	12
Kinney	2	0	2	0			0	12
Odom	2	0	0	2			0	12
Payton	2	2	0	0			0	12
Scaife	2	0	2	0			0	12
R. Williams	2	0	2	0			0	12
Fleming	1	0	1	0			0	6
Hill	1	0	0	1			0	6
P. Jones	1	0	0	1			0	6
Kassell	1	0	0	1			0	6
McNair	1	1	0	0			0	6
Roby	1	0	1	0			0	6
Wade LG	1	0	0	1			0	6
Reynolds	0	0	0	0			1	2
Titans	33	8	20	5	30/32	23/29	1	299
Opponents	51	12	33	6	48/49	21/27	0	421

2-Pt Conversions: Titans 0-1, Opponents 2-2

RUSHING	No	Yds	Avg	Lg	TD
Brown	224	851	3.8	38t	5
Henry	88	335	3.8	29	0
McNair	32	139	4.3	19	1
Payton	33	105	3.2	15	2
Mauck	7	39	5.6	12	0
Nash	6	32	5.3	8	0

PASSING	Att	Cmp	Pct	Yards	Yds/Att	TD	Int	La	Sk/Yds	Rating
McNair	476	292	61.3	3161	6.64	16	11	57	20/134	82.4
Volek	88	50	56.8	474	5.39	4	2	55t	9/45	77.6
Mauck	27	15	55.6	136	5.04	0	1	17	1/8	53.9
Hentrich	2	1	50.0	26	13.0	0	0	26	0/0	95.8
Bennett	1	0	0.0	0	0.0	0	0	0	0/0	39.6
P. Jones	0	0		0		0	0		1/13	
Titans	594	358	60.3	3797	6.39	20	14	57	31/200	80.3
Opponents	470	296	63.0	3462	7.37	33	9	63t	41/246	100.7

Roby	2	16	8.0	11	0
Bennett	1	3	3.0	3	0
Volek	1	3	3.0	3	0
B. Jones	1	1	1.0	1	0
Wade LG	1	1	1.0	1	Ö
Wade TM	1	1	1.0	1	0
Hentrich	1	0	0.0	0	0
Titans	397	1525	3.8	38t	8
Opponents	449	1894	4.2	52	12
орронония				-	
RECEIVING	No	Yds	Avg	Lg	TD
Bennett	58	738	12.7	55t	4
Kinney	55	543	9.9	27	2
Troupe	55	530	9.6	35	4
Scaife	37	273	7.4	19	2
Brown	25	327	13.1	57	2
B. Jones	23	299	13.0	38t	2
Calico	22	191	8.7	18	0
R. Williams	21	299	14.2	50t	2
Roby	21	289	13.8	32	1
Wade LG	14	120	8.6	17	0
Wade TM	4	40	10.0	15	0
Henry	13	117	9.0	42	0
Fleming	10	69	6.9	18	1
Payton	6	30	5.0	9	0
Nash	3	14	4.7	7	0
Guenther	2	13	6.5	8	0
Nickey	1	26	26.0	26	0
Small	1	6	6.0	6	0
Roos	1	-7	-7.0	-7	0
Titans	358	3797	10.6	57	20
Opponents	296	3462	11.7	63t	33
INTERCEPTIONS	No	Yds	Avg	Lg	TD
Hill	3	88	29.3	52t	1
Bulluck	2	16	8.0	16	0
Kassell	1	21	21.0	21t	1
Woolfolk	1	3	3.0	3	Ó
		3	3.0	3	U

Woolfolk			1	3	3.0		3	0
T. Williams			1	1	1.0		1	0
Thompson			1	0	0.0		0	0
Titans			9	129	14.3	52	2t	2
Opponents			14	293	20.9	85	it	4
PUNTING	No	Yds	Avg	Net	ТВ	In	Lg	В
Hentrich	78	3371	43.2	37.8	14	21	59	0
Titans	78	3371	43.2	37.8	14	21	59	0

7 16

74

Opponents 85 3746 44.1 37.5

PUNT RETURNS	No	FC	Yds	Avg	Lg	TD
Wade LG	33	9	317	9.6	73t	1
P. Jones	29	8	272	9.4	52t	1
Thurman TM	9	5	31	3.4	11	0
B. Jones	5	0	75	15.0	32	0
Thompson	1	0	31	31.0	31	0
Ta. Williams	1	0	9	9.0	9	0
Titans	45	13	418	9.3	52t	1
Opponents	32	20	144	4.5	15	0
KICKOFF RETUR	NS	No	Yds	Avg	Lg	TD
P. Jones		43	1127	26.2	85	0
Roby		22	495	22.5	59	0
Payton		2	24	12.0	24	0
Thurman TM		2	42	21.0	25	0
Fleming		1	9	9.0	9	0
Titans		70	1697	24.2	85	0
Opponents		57	1290	22.6	50	0

FIELD GOALS	1-19	20-29	30-39	40-49	50-
Bironas	0/0	10/10	6/7	5/7	2/5
Titans	0/0	10/10	6/7	5/7	2/5
Opponents	1/1	6/6	9/14	5/5	0/1

Bironas/Titans: (47N) (39G, 29G, 47G) (41G, 39G) (34G, 38N) (52G, 58N, 49G) (24G, 29G, 47G) (53G) (39G, 24G) (50N) () (35G, 41G, 21G, 22G) (51N, 24G) (46N, 23G, 21G) (38G) (24G) ()

Opponents: (44G, 27G) (30G) (46G) (20G) (32G, 38G, 43G, 47G) (52N, 21G) (33G, 24G) (22G, 32G) (37G, 19G, 39N) (31G) (34N) () (30G, 37B, 31N) (36B) (25G) (46G, 38G)

Vanden Bosch 12.5, LaBoy 6.5, Bulluck 5, Long 3.5, Haynesworth 3, Starks 3, Sirmon 2.5, Odom 2, Schobel 1, Thompson 1, Clauss 0.5, Waddell 0.5

Titans 41, Opponents 31

TACKLES (Solo-Assists-Total)
Bulluck (106-44-150), Vanden Bosch (55-45-100), Sirmon (56-33-89), Kassell (56-33-89), Haynesworth (52-33-85), T. Williams

(65-18-83), Thompson (63-15-78), Starks (40-38-78), LaBoy (36-28-64), P. Jones (43-10-53), Woolfolk (42-10-52), Odom (28-22-50), Long (30-19-49), Hill (40-6-46), Clauss (13-17-30), Boiman (13-15-28), Waddell (13-4-17), Reynolds (9-5-14), Schobel (7-4-11), Beckham (9-1-10), Sandy (1-1-2), Spencer (1-0-1), Nickey (1-0-1), Gardner (0-0-0), Fuller (0-0-0) Team Totals: 779-401-1180

USUAL STARTING LINEUP

OFFENSE						
WR	Drew Bennett (83)					
LT	Brad Hopkins (72)					
LG	Zach Piller (69)					
C	Justin Hartwin (77)					

RG Benji Olson (75) Michael Roos (71) Erron Kinney (88) RT TE WR Brandon Jones (81)

Troy Fleming (44)/Ben Troupe (84) Steve McNair (9) FB/TE QB Chris Brown (29)

DEFENSE

LE Kyle Vanden Bosch (93)

LT Randy Starks (90) RT Albert Haynesworth (92) RE Antwan Odom (98) LLB Peter Sirmon (59) MLB Brad Kassell (55) RLB Keith Bulluck (53) LCB Reynaldo Hill (21) RCB Pacman Jones (32) SS Tank Williams (25) FS Lamont Thompson (28)

SPECIALISTS

Rob Bironas (2) Craig Hentrich (15)

Pro Bowl All-Pro

GM: Floyd Reese; Head Coach: Jeff Fisher Asst. Coaches: Norm Chow (off. coord.), Jim Schwartz (def. coord.), George Henshaw (asst. head coach/ off.), Dave McGinnis (LB), Chuck Cecil (S/nickel), Marty Galbraith (ST asst.), Ned James (off. asst.), Craig Johnson (QB), Alan Lowry (ST), Mike Munchak (OL), Ray Sherman (WR), Sherman Smith (RB), Jim Washburn (DL), Steve Watterson (strength and conditioning), Everett Withers (DB)

AMERICAN FOOT	BALL C	ONFERE	NCE ST	ANDINGS
AFC EAST	W	L	T	Pct
New England	10	6	0	.625
Miami	9	7	0	.562
Buffalo	5	11	0	.312
N.Y. Jets	4	12	0	.250
AFC NORTH	W	L	Т	Pct
Cincinnati	11	5	0	.688
* Pittsburgh	11	5	0	.688
Baltimore	6	10	0	.375
Cleveland	6	10	0	.375
AFC SOUTH	W	Ĺ	T	Pct
Indianapolis	14	2	0	.875
* Jacksonville	12	4	Ō	.750
Tennessee	4	12	0	.250
Houston	2	14	0	.125
AFC WEST	W	L	T	Pct
Denver	13	3	0	.812
Kansas City	10	6	0	.625
San Diego	9	7	0	.562
Oakland	4	12	0	.250
NATIONAL FOOTE NFC EAST	BALL C	ONFERE L	NCE ST	ANDINGS Pct
N.Y. Giants	11	5	0	.688
 * Washington 	10	6	0	.625
Dallas	9	7	0	.562
Philadelphia	6	10	0	.375
NFC NORTH	W	L	Т	Pct
Chicago	11	5	0	.688
Minnesota	9	7	0	.562
Detroit	5	11	0	.312
Green Bay	4	12	0	.250
NFC SOUTH	W	L	Т	Pct
Tampa Bay	11	5	0	.688
* Carolina	11	5	0	.688
Atlanta	8	8	0	.500
New Orleans	3	13	0	.188
NFC WEST	W	L	Т	Pct
Seattle	13	3	0	.812
St. Louis	6	10	0	.375
Arizona	5	11	0	.312
San Francisco	4	12	0	.250
* Wild Card for Playor	ffs			

2004 SEASON (5-11 REGULAR SEASON, 0-0 PLAYOFFS) · 4TH PLACE AFC SOUTH

DATE	OPPONENT	SCORE	W/L	ATT
Sep. 11	at Miami	17-7	W	69,987
Sep.19	INDIANAPOLIS	17-31	L	68,932
Sep. 26	JACKSONVILLE	12-15	L	68,932
Oct. 3	at San Diego	17-38	L	54,006
Oct. 11	at Green Bay	48-27	W	70,420
Oct. 17	HOUSTON	10-20	L	68,932
Oct. 24	at Minnesota	3-20	L	64,108
Oct. 31	CINCINNATI	27-20	W	68,932
Nov. 7	BYE			
Nov. 14	CHICAGO	17-19*	L	68,932
Nov. 21	at Jacksonville	18-15	W	69,703
Nov. 28	at Houston	21-31	L	70,721
Dec. 5	at Indianapolis	24-51	L	57,278
Dec. 13	KANSAS CITY	38-49	L	68,932
Dec. 19	at Oakland	35-40	L	44,299
Dec. 25	DENVER	16-37	L	68,809
Jan. 2	DETROIT	24-19	W	68,809
* Overtime				

	TITANS	OPP
Total First Downs	308	318
Rushing	85	99
Passing	200	189
Penalty	23	30
3rd Down: Made/Att	74/217	62/186
3rd Down Pct.	34.1	33.3
4th Down: Made/Att	12/27	9/12
4th Down Pct.	44.4	75.0
Possession Avg.	31:40	28:20
Total Net Yards	5487	5724
Avg. Per Game	342.9	357.8
Total Plays	1053	977
Avg. Per Play	5.2	5.9
Net Yards Rushing	1871	1917
Avg. Per Game	116.9	119.8
Total Rushes	420	421
Avg. Per Play	4.5	4.6
Net Yards Passing	3616	3807
Avg. Per Game	226.0	237.9
Sacked/Yards Lost	44/317	32/220
Gross Yards	3933	4027
Att./Comp.	589/356	524/333
Completion Pct.	60.4	63.5
Had Intercepted	19	18
Punts/Average	79/42.9	74/43.6
Net Punting Avg.	79/38.2	74/38.8
Penalties/Yards	110/923	95/774
Fumbles/Ball Lost	33/12	22/12
Touchdowns	41	52
Rushing	12	18
Passing	27	29
Returns	2	5

BY PERIODS		1	2		3	4 O	T	PTS
Titans		106	111	4	9 7	8	0	344
Opponents		76	117	9	9 14	5	2	439
SCORING	TD	RU	PA	RT	PAT	FG	S	TP
Anderson	0	0	0	0	37/37	17/22	0	88
Bennett	11	0	11	0			0	66
Mason	7	0	7	0			0	42
Brown	6	6	0	0			0	36
A. Smith	4	4	0	0			0	24
Kinney	3	0	3	0			0	18
Fleming	2	0	2	0			0	12
Meier	2	0	2	0			0	12
McNair	1	1	0	0			0	8
Berlin	1	0	1	0			0	6
Bulluck	1	0	0	1			0	6
Thompson	1	0	0	1			0	6
Troupe	1	0	1	0			0	6
Volek	1	1	0	0			0	6
Elling TM	0	0	0	0	2/2	1/2	0	5
Hentrich	0	0	0	0	0/0	1/3	0	3
Titans	41	12	27	2	39/39	19/27	0	344
Opponents	52	18	29	5	50/50	23/28	3	439

2-Pt Conversions: McNair, Titans 1-2, Opponents 1-2

RUSHING	No	Yds	Avg	Lg	TD
Brown	220	1067	4.9	52	6
A. Smith	137	509	3.7	43	4
McNair	23	128	5.6	23	1
Holcombe	17	62	3.6	20	0
Volek	11	50	4.5	14	1
Fleming	7	40	5.7	13	0
Bennett	1	12	12.0	12	0
Hentrich	1	8	8.0	8	0

Johnson			2	-2	-1.0	-1	0
Mason			1	-3	-3.0	-3	0
Titans			420	1871	4.5	52	12
Opponents			421	1917	4.6	55	18
RECEIVING			No	Yds	Avg	Lg	TD
Mason			96	1168	12.2	37t	7
Bennett			80	1247	15.6	48t	11
Troupe			33	329	10.0	33	1
Kinney			25	193	7.7	21	3
Meier			25	127	5.1	29	2
A. Smith			22	169	7.7	31	0
Berlin			20	278	13.9	31	1
Brown			20	147	7.4	21	0
Fleming			19	164	8.6	37	2
Holcombe			11	60	5.5	9	0
McAddley			2	38	19.0	36	0
Calico			2	13	6.5	9	0
Volek			1	0	0.0	0	Ö
Titans			356	3933	11.0	48t	27
Opponents				4027	12.1	62	29
оррононю						-	
INTERCEPTION	ONS		No	Yds	Avg	Lg	TD
Dyson			6	135	22.5	44	0
Thompson			4	77	19.3	37t	1
Bulluck			2	25	12.5	25	0
Woolfolk			1	25	25.0	25	0
Tank Williams			1	13	13.0	13	0
McGarrahan			1	11	11.0	11	0
Rolle			1	0	0.0	0	0
Waddell			1	Ō	0.0	0	0
Gardner			1	-1	-1.0	-1	Ō
Titans			18	285	15.8	44	1
Opponents			19	306	16.1	51t	2
PUNTING	No	Yds	Avg		TB		Lg B
Hentrich	73	3117	42.7		8		64 0
Elling TM	6	272	45.3		1		58 0
Titans	79	3389	42.9	38.2	9		64 0
Opponents	74	3223	43.6	38.8	9	24	66 0
DUNT DETUC	NIC	Na	FC	Yds	A	1	TD
PUNT RETUR	CNS	No	FC		Avg	Lg	
Mason		24	12	93	3.9	13	0
Waddell		9	3	54	6.0	18	0
Berlin		7	1	26	3.7	13	0
Titans		40	16	173	4.3	20	0
Opponents		31	26	195	6.3	75t	1
KIOKOEE DE				V-I-		1.0	

Titans	40	16	173	4.3	20	0
Opponents	31	26	195	6.3	75t	1
KICKOFF RETU	JRNS	No	Yds	Avg	Lg	TD
McAddley		38	849	22.3	45	0
Fleming		18	316	17.6	30	0
Waddell		17	342	20.1	33	0
Holcombe		3	26	8.7	14	0
Bennett		1	-8	-8.0	-8	0
Kinney		1	21	21.0	21	0
Schobel		1	12	12.0	12	0
Titans		79	1558	19.7	45	0
Opponents		69	1389	20.1	35	0

FIELD GOALS	1-19	20-29	30-39	40-49	50+
Anderson	0/0	4/5	4/4	9/12	0/1
Hentrich	0/0	0/0	0/0	0/0	1/3
Elling TM	0/0	1/1	0/1	0/0	0/0
Titans	0/0	5/6	4/5	9/12	1/4
Opponents	0/0	12/12	5/7	3/6	3/3

Anderson: () (39G) (26G, 40G) (24G) (36G, 38G, 42B) (40G) (40G) (23G, 45G) (33G) (41G) () (45G, 43B) (50N, 27G) (41N) (44G, 43G) (40G, 27B)

Hentrich: ()()()()()()()()(58N, 52B)()()()()()(50G)() Team: (33N, 22G) (39G) (26G, 40G) (24G) (36G, 38G, 42B) (40G) (40G) (23G, 45G) (58N, 33G, 52B) (41G) () (45G, 43B) (50N, 27G) (41N) (44G, 43G, 50G) (40G, 27B)

Opponents: (46N) (28G) () (31G) (39G, 53G) (21G, 50G) (29G, 29G) (28G, 50G) (39N, 29G) (35G, 48G, 44N) (29G, 41B) (47G, 20G, 37G) () (42G) (22G, 34N, 22G, 30G) (26G, 26G)

Carter 6.0, Bulluck 5.0, Long 5.0, Starks 4.5, LaBoy 3.5, Hall 2.5, Odom 2.0, Haynesworth 1.0, Williams 1.0, Schulters 1.0,

Titans 32.0, Opponents 44.0

TACKLES (Solo-Assists-Total)
Bulluck (108-63-171), Kassell (83-45-128), Carter (40-42-82), Hall (42-30-72), Thompson (56-7-63), Haynesworth (39-23-62), Starks (28-25-53), Williams (42-10-52), Long (31-17-48), Odom (21-22-43), Dyson (34-6-40), Woolfolk (35-5-40), LaBoy (18-16-34), Nickey (28-6-34), Waddell (29-2-31), McGarrahan

PASSING	Att	Cmp	Pct	Yards	Yds/Att	TD	Int	Lg	Sk/Yds	Rating
Volek	357	218	61.1	2486	6.96	18	10	48t	30/216	87.1
McNair	215	129	60.0	1343	6.25	8	9	37t	13/95	73.1
Johnson	12	6	50.0	68	5.67	0	0	33	1/6	67.4
Hentrich	4	2	50.0	10	2.50	0	0	6	0/0	56.3
Bennett	1	1	100.0	26	26.00	1	0	26t	0/0	158.3
Titans	589	356	60.4	3933	6.68	27	19	48t	44/317	82.1
Opponents	524	333	63.5	4027	7.69	29	18	62	32/220	91.2

(26-3-29), Rolle (24-2-26), Ena (15-10-25), Boiman (7-17-24), Clauss (9-8-17), Schobel (10-5-15), Calmus (11-4-15), Schulters (12-0-12), Gardner (9-1-10), Thomas (5-2-7), Reynolds (4-1-5), Beckham (5-0-5), Amato (3-1-4) Team Totals: 774-373-1,147

USUAL STARTING LINEUP

OFFER	OE .
WR	Derrick Mason (85)
LT	Brad Hopkins (72)
LG	Jacob Bell (60)
С	Justin Hartwig (77)
RG	Benji Olson (75)
RT	Fred Miller (71)
TE	Erron Kinney (88)
WR	Drew Bennett (83)
FB	Robert Holcombe (35)
QB	Steve McNair (9)/Billy Volek (7)
RB	Chris Brown (29)

DEFENSE

Antwan Odom (98) LE Kevin Carter (93) LT Albert Haynesworth (92) Carlos Hall (97) RT RE Rocky Boiman (50) Brad Kassell (55) Keith Bulluck (53) MLB RLB LCB Andre Dyson (22) RCB Samari Rolle (21) SS Tank Williams (25) Lamont Thompson (28) FS

SPECIALISTS

Gary Anderson (1) Craig Hentrich (15)

Pro Bowl All-Pro

GM: Floyd Reese; Head Coach: Jeff Fisher Asst. Coaches: Mike Heimerdinger (off. coord.), Jim Schwartz (def. coord.), George Henshaw (asst. head coach/off.), Dave McGinnis (LB), Chuck Cecil (S/Nickel), Ned James (off. asst.), Craig Johnson (QB), Alan Lowry (ST), Mike Munchak (OL), Sherman Smith (RB), Steve Walters (WR), Jim Washburn (DL), Steve Watterson (strength & rehab.), Everett Withers (DB)

14

10

9

15

9

W

9

W

13

6

12

12

L

.875

.625

562 .250

Pct

938

.562

.500

250

Pct

.750

562

.438

.312

Pct

.812

0

0

0

0

0

0

0

0

AMERICAN FOOTBALL CONFERENCE STANDINGS AFC EAST W L T Pct New England N.Y. Jets Buffalo Miami AFC NORTH Pittsburgh Baltimore Cincinnati Cleveland AFC SOUTH Indianapolis .lacksonville Houston AFC WEST San Diego

* Denver Kansas City	10 7	6 9	0	.625 .438
Oakland	5	11	0	.312
NATIONAL FOOT	BALL C	ONFERE	NCE ST	<u>ANDINGS</u>
NFC EAST	W	L	Т	Pct
Philadelphia	13	3	0	.812
N.Y. Giants	6	10	0	.375
Dallas	6	10	0	.375
Washington	6	10	0	.375
NFC NORTH	W	L	Т	Pct
Green Bay	10	6	0	.625
 Minnesota 	8	8	0	.500
Detroit	6	10	0	.375
Chicago	5	11	0	.312
NFC SOUTH	W	L	Т	Pct
Atlanta	11	5	0	.688
New Orleans	8	8	0	.500
Carolina	7	9	0	.438
Tampa Bay	5	11	0	.312
NFC WEST	W	L	Т	Pct
Seattle	9	7	0	.562
* St. Louis	8	8	0	.500
Arizona	6	10	0	.375
San Francisco	2	14	0	.125

^{*} Wild Card for Playoffs

2003 SEASON (12-4 REGULAR SEASON, 1-1 PLAYOFFS) · 2ND PLACE AFC SOUTH

DATE	OPPONENT	SCORE	W/L	ATT
Sep. 7	OAKLAND	25-20	W	68,809
Sep.14	at Indianapolis	7-33	L	59,999
Sep. 21	NEW ORLEANS	27-12	W	68,809
Sep. 28	at Pittsburgh	30-13	W	63,244
Oct. 5	at New England	30-38	L	68,436
Oct. 12	HOUSTON	38-17	W	68,809
Oct. 19	at Carolina	37-17	W	72,851
Oct. 26	at Jacksonville	30-17	W	55,918
Nov. 2	BYE			
Nov. 9	MIAMI	31-7	W	68.809
Nov. 16	JACKSONVILLE	10-3	W	68,809
Nov. 23	at Atlanta	38-31	W	70,891
Dec.1	at NY Jets	17-24	L	77,710
Dec. 7	INDIANAPOLIS	27-29	L	68,809
Dec. 14	BUFFALO	28-26	W	68,809
Dec. 21	at Houston	27-24	W	70,758
Dec. 28	TAMPA BAY	33-13	W	68,809
Jan. 3	at Baltimore	20-17	W	69,452
Jan. 10	at New England	14-17	L	68,436
* Overtime				

	TITANS	OPP
Total First Downs	310	275
Rushing	84	79
Passing	211	167
Penalty	15	29
3rd Down: Made/Att	86/211	51/184
3rd Down Pct.	40.8	27.7
4th Down: Made/Att	6/14	11/18
4th Down Pct.	42.9	61.1
Possession Avg.	32:52	27:08
Total Net Yards	5501	4901
Avg. Per Game	343.8	306.3
Total Plays	1013	926
Avg. Per Play	5.4	5.3
Net Yards Rushing	1623	1295
Avg. Per Game	101.4	80.9
Total Rushes	486	342
Avg. Per Play	3.3	3.8
Net Yards Passing	3878	3606
Avg. Per Game	242.4	225.4
Sacked/Yards Lost	25/153	38/223
Gross Yards	4031	3829
Att./Comp.	502/315	546/332
Completion Pct.	62.7	60.8
Had Intercepted	9	21
Punts/Average	71/43.9	78/42.2
Net Punting Avg.	71/37.8	78/35.9
Penalties/Yards	110/887	96/793
Fumbles/Ball Lost	24/12	21/13
Touchdowns	48	35
Rushing	11	10
Passing	30	20
Returns	7	5

Titans Opponents		103 52	120 75		2 13 5 12		0 0	435 324
Opponents		32	15	,	J 12	_	•	324
SCORING	TD	RU	PA	RT	PAT	FG	S	TP
Anderson	0	0	0	0	42/42	27/31	0	123
Mason	8	0	8	0			0	48
McCareins	8	0	7	1			0	48
George	5	5	0	0			0	30
Calico	4	0	4	0			0	26
McNair	4	4	0	0			0	26
Bennett	4	0	4	0			0	24
Kinney	4	0	3	1			0	24
Holcombe	2	1	1	0			0	14
Hentrich	0	0	0	0	1/1	4/5	0	13
Dyson	2	0	0	2			0	12
Wycheck	2	0	2	0			0	12
Boiman	1	0	0	1			1	8
Berlin	1	0	1	0			0	6
Bulluck	1	0	0	1			0	6
Rolle	1	0	0	1			0	6
Volek	1	1	0	0			0	6
Nedney	0	0	0	0	0/1	1/1	0	3
Titans	48	11	30	7	43/44	32/37	1	435
Opponents	35	10	20	5	34/34	26/30	0	324

OT

2-Pt Conversions: Calico, McNair, Holcombe, Titans 3-4, Opponents 0-1

BY PERIODS

RUSHING	No	Yds	Avg	Lg	TD
George	312	1031	3.3	27	5
Brown	56	221	3.9	28	0
Holcombe	63	201	3.2	21	1
McNair	38	138	3.6	23	4

McCareins			1	13	13.0	13	0
Mason			3	11	3.7	7	0
Calico			1	5	5.0	5	0
Volek			11	4	0.4	5	1
O'Donnell			1	-1	-1.0	-1	0
Titans			486	1623	3.3	28	11
Opponents				1295	3.8	42	10
RECEIVING			No	Yds	Avg	Lg	TD
Mason			95	1303	13.7	50t	8
McCareins			47	813	17.3	73	7
Kinney			41	381	9.3	28	3
Bennett			32	504	15.8	48	4
George			22	163	7.4	22	0
Holcombe			19	121	6.4	11	1
Calico			18	297	16.5	45	4
Wycheck			17	165	9.7	25	2
Meier			13	159	12.2	27	0
Brown			8	61	7.6	11	0
Berlin			1	50	50.0	50t	1
McGarrahan			1	10	10.0	10	0
McNair			11	4	4.0	4	0
Titans			315	4031	12.8	73	30
Opponents			332	3829	11.5	86t	20
INTERCEPTIO	SIAC		No	Yds	Avg	Lq	TD
Rolle	JINO		6	141	23.5	52	0
Dyson			4	62	15.5	51t	2
Boiman			2	70	35.0	60t	1
Calmus			2	26	13.0	15	0
Bulluck			2	9	4.5	9	0
Tank Williams			2	0	0.0	0	0
Woolfolk			1	4	4.0	4	0
Beckham			1	0	0.0	0	0
Kearse			1	0	0.0	0	0
Titans			21	312	14.9	60t	3
Opponents			9	264	29.3	95t	3
PUNTING	No	Yds	Avg		TB	In L	g B
Hentrich	71	3117	43.9	37.8	8		8 0
Titans	71	3117	43.9		8		8 0
Opponents	78	3290	42.2	35.9	3	24 6	5 0
PUNT RETUR	NS	No	FC	Yds	Avg	Lg	TD
McCareins		29	17	330	11.4	58t	1
Mason		8	5	99	12.4	21	0
Titans		37	22	429	11.6	58t	1
Opponents		30	13	276	9.2	59t	1
Chhomema		30			٥.2	001	
KICKOFF RET	ΓUR	NS	No	Yds	Avg	Lg	TD
Schifino			35	703	20.1	39	0
McCareins			13	256	197	25	0

MCCarens	29	17	330	11.4	JOL	
Mason	8	5	99	12.4	21	0
Titans	37	22	429	11.6	58t	1
Opponents	30	13	276	9.2	59t	1
KICKOFF RETU	IDNIC	No	Yds	Avg	Lg	TD
	itito					
Schifino		35	703	20.1	39	0
McCareins		13	256	19.7	25	0
Mason		5	106	21.2	34	0
Jackson		3	77	25.7	31	0
Berlin		4	73	18.3	25	0
Holcombe		4	38	9.5	20	0
Kinney		3	37	12.3	17	0
Meier		1	9	9.0	9	0
Titans		68	1299	19.1	39	0
Opponents		81	1521	18.8	71	0
FIELD GOALS		4.40	20.20	20.20	40-49	50+
		1-19	20-29	30-39		
Anderson		0/0	5/5	12/12	10/14	0/0
Hentrich		0/0	0/0	2/2	2/2	0/1
Nedney		0/0	0/0	0/0	0/0	1/1

Nedney	0/0	0/0	0/0	0/0	1/1		
Titans	0/0	5/5	14/14	12/16	1/2		
Opponents	0/0	11/11	6/9	8/9	1/1		
Anderson: () () (22G, 43G) () (43G, 46N, 33G, 37G, 41G)							
(33G) (40G, 32G, 34G) (4	3G, 43	G, 33G)	(35G) (33G, 48N)		
(44N, 22G) (35G) (40G, 40G) (29G, 39G, 41N) (41G, 26G)							

(37G, 33G, 43G, 23G)

Hentrich: (49G, 34G, 33G) () () () (48G) () () () () () (52N) () () () ()

(40G) (27G) (21G, 35G, 36G, 23G, 26G) (27G, 32G) (49G) (27G, 33G)

Kearse 9.5, Carter 5.5, Smith 4.5, Thomas 4.0, Bulluck 3.0, Hall 3.0, Haynesworth 2.5, Boiman 1.5, Calmus 1.0, Long 1.0, McGarrahan 1.0, Schulters 1.0, Tank Williams 0.5, Titans 38.0, Opponents 25.0

TACKLES (Solo-Assists-Total)
Bulluck (110-61-171), Sirmon (76-65-141), Schulters (68-21-89),
Tank Williams (58-23-81), Carter (49-30-79), Smith (36-37-73), Kearse (40-27-67), Hall (42-24-66), Dyson (54-10-64), Calmus (34-27-61), Boiman (26-29-55), Haynesworth (25-24-49), Kassell

PASSING	Att	Cmp	Pct	Yards	Yds/Att	TD	Int	Lg	Sk/Yds	Rating
McNair	400	250	62.5	3215	8.04	24	7	73	19/108	100.4
Volek	69	44	63.8	545	7.90	4	1	50t	6/45	101.4
O'Donnell	27	18	66.7	232	8.59	2	1	34t	0/0	102.7
Hentrich	5	2	40.0	25	5.00	0	0	15	0/0	56.3
Bennett	1	1	100.0	14	14.00	0	0	14	0/0	118.8
Titans	502	315	62.7	4031	8.03	30	9	73	25/153	100.3
Opponents	546	332	60.8	3829	7.01	20	21	86t	38/223	78.2

(23-18-41), Rolle (23-6-29), McGarrahan (20-7-27), Thomas (16-11-27), Atkins (11-9-20), Woolfolk (15-4-19), Beckham (16-1-17), Thompson (5-2-7), Echols (3-1-4), Long (2-0-2), Wells (1-0-1),

Kramer (0-0-0), Nickey (0-0-0) Team Totals: 753-437-1,190

USUAL STARTING LINEUP OFFENCE

OFFERS	DE
WR	Derrick Mason (85)
TE	Erron Kinney (88)
LT	Brad Hopkins (72)
LG	Zach Piller (69)
С	Justin Hartwig (77)
RG	Benji Olson (75)
RT	Fred Miller (71)
TE	Frank Wycheck (89)
WR	Drew Bennett (83)
WR	Justin McCareins (86)
QB	Steve McNair (9)
RB	Eddie George (27)

DEFENSE

LE	Kevin Carter (93)
LT	Robaire Smith (98)
RT	Albert Haynesworth (92)
RE	Jevon Kearse (90)
LLB	Peter Sirmon (59)
MID	Deeley Colmina (E4)
MLB	Rocky Calmus (54)
RLB	Keith Bulluck (53)
RLB	Keith Bulluck (53)
RLB LCB	Keith Bulluck (53) Andre Dyson (22)

SPECIALISTS

Gary Anderson (1) Craig Hentrich (15)

NFL Co-MVP: Steve McNair Pro Bowl All-Pro

GM: Floyd Reese; Head Coach: Jeff Fisher Asst. Coaches: Mike Heimerdinger (off. coord.), Jim Schwartz (def. coord.), George Henshaw (asst. head coach/ off.), Gunther Cunningham (asst. head coach defense/LB), Chuck Cecil (def. asst.), Ned James (off. asst.), Craig Johnson (QB), Alan Lowry (ST), Mike Munchak (OL), Sherman Smith (RB), Steve Walters (WR), Jim Washburn (DL), Steve Watterson (strength & rehab.), Everett Withers (DB)

AFC EAST W L T Pct New England 14 2 0 .875 Miami 10 6 0 .625 Buffalo 6 10 0 .375 N.Y. Jets 6 10 0 .375 AFC NORTH W L T Pct Baltimore 10 6 0 .625 Cincinnati 8 8 0 .500 Pittsburgh 6 10 0 .375 Cleveland 5 11 0 .312 AFC SOUTH W L T Pct Indianapolis 12 4 0 .750 * Tennessee 12 4 0 .750 Jacksonville 5 11 0 .312 Houston 5 11 0 .312 Houston 5 11 0 .312 AFC WEST
Miami 10 6 0 .625 Buffalo 6 10 0 .375 N.Y. Jets 6 10 0 .375 AFC NORTH W L T Pct Baltimore 10 6 0 .625 Cincinnati 8 8 0 .500 Pittsburgh 6 10 0 .375 Cleveland 5 11 0 .312 AFC SOUTH W L T Pct Indianapolis 12 4 0 .750 Jacksonville 5 11 0 .312 Houston 5 11 0 .312 AFC WEST W L T Pct Kansas City 13 3 0 .812 * Denver 10 6 0 .625 Oakland 4 12 0 .250
Buffalo 6 10 0 .375 N.Y. Jets 6 10 0 .375 N.Y. Jets 6 10 0 .375 AFC NORTH W L T Pct Baltimore 10 6 0 .625 Cincinnati 8 8 0 .500 Pittsburgh 6 10 0 .375 Cleveland 5 11 0 .312 AFC SOUTH W L T Pct Indianapolis 12 4 0 .750 Jacksonville 5 11 0 .312 AFC WEST W L T Pct Kansas City 13 3 0 .812 AFC WEST W L T Pct Kansas City 13 3 0 .812 Denver 10 6 0 .625 Oakland 4 12 0 .250
N.Y. Jets 6 10 0 .375 AFC NORTH W L T Pct Baltimore 10 6 0 .625 Cincinnati 8 8 0 .500 Pittsburgh 6 10 0 .375 Cleveland 5 11 0 .312 AFC SOUTH W L T Pct Indianapolis 12 4 0 .750 * Tennessee 12 4 0 .750 Jacksonville 5 11 0 .312 Houston 5 11 0 .312 AFC WEST W L T Pct Kansas City 13 3 0 .812 * Denver 10 6 0 .625 Oakland 4 12 0 .250
AFC NORTH W L T Pct Baltimore 10 6 0 .625 Cincinnati 8 8 0 .500 Pittsburgh 6 10 0 .375 Cleveland 5 11 0 .312 AFC SOUTH W L T Pct Indianapolis 12 4 0 .750 * Tennessee 12 4 0 .750 Jacksonville 5 11 0 .312 Houston 5 11 0 .312 AFC WEST W L T Pct Kansas City 13 3 0 .812 * Denver 10 6 0 .625 Oakland 4 12 0 .250
Baltimore 10 6 0 .625 Cincinnati 8 8 0 .500 Pittsburgh 6 10 0 .375 Cleveland 5 11 0 .312 AFC SOUTH W L T Pct Indianapolis 12 4 0 .750 * Tennessee 12 4 0 .750 Jacksonville 5 11 0 .312 Houston 5 11 0 .312 AFC WEST W L T Pct Kansas City 13 3 0 .812 * Denver 10 6 0 .625 Oakland 4 12 0 .250
Cincinnati 8 8 0 .500 Pittsburgh 6 10 0 .375 Cleveland 5 11 0 .312 AFC SOUTH W L T Pct Indianapolis 12 4 0 .750 * Tennessee 12 4 0 .750 Jacksonville 5 11 0 .312 Houston 5 11 0 .312 AFC WEST W L T Pct Kansas City 13 3 0 .812 * Denver 10 6 0 .625 Oakland 4 12 0 .250
Pittsburgh Cleveland 6 10 0 .375 Cleveland AFC SOUTH Indianapolis U L T Pct Indianapolis 12 4 0 .750 Tolo * Tennessee 12 4 0 .750 Tolo 312 Tolo
Cleveland 5
Cleveland 5
Indianapolis 12
* Tennessee 12 4 0 .750 Jacksonville 5 11 0 .312 Houston 5 11 0 .312 AFC WEST W L T Pct Kansas City 13 3 0 .812 * Denver 10 6 0 .625 Oakland 4 12 0 .250
* Tennessee 12 4 0 .750 Jacksonville 5 11 0 .312 Houston 5 11 0 .312 AFC WEST W L T Pct Kansas City 13 3 0 .812 * Denver 10 6 0 .625 Oakland 4 12 0 .250
Houston 5 11 0 .312 AFC WEST W L T Pct Kansas City 13 3 0 .812 * Denver 10 6 0 .625 Oakland 4 12 0 .250
Houston 5 11 0 .312 AFC WEST W L T Pct Kansas City 13 3 0 .812 * Denver 10 6 0 .625 Oakland 4 12 0 .250
AFC WEST W L T Pct Kansas City 13 3 0 .812 * Denver 10 6 0 .625 Oakland 4 12 0 .250
Kansas City 13 3 0 .812 * Denver 10 6 0 .625 Oakland 4 12 0 .250
* Denver 10 6 0 .625 Oakland 4 12 0 .250
Oakland 4 12 0 .250
Can 210g0
NATIONAL FOOTBALL CONFERENCE STANDINGS
NFC EAST W L T Pct
Philadelphia 12 4 0 .750
* Dallas 10 6 0 .625
Washington 5 11 0 .312
N.Y. Giants 4 12 0 .250
NFC NORTH W L T Pct
Green Bay 10 6 0 .625
Minnesota 9 7 0 .562
Chicago 7 9 0 .438
Detroit 5 11 0 .312
NFC SOUTH W L T Pct
Carolina 11 5 0 .688
New Orleans 8 8 0 .500
Tampa Bay 7 9 0 .438
Atlanta 5 11 0 .312
NFC WEST W L T Pct
St. Louis 12 4 0 .750
* Seattle 10 6 0 .625
San Francisco 7 9 0 .438
Arizona 4 12 0 .250
* Wild Card for Playoffs

2002 SEASON (II-5 REGULAR SEASON, I-I PLAYOFFS) · IST PLACE AFC SOUTH

DATE	OPPONENT	SCORE	W/L	ATT
Sep. 8	PHILADELPHIA	27-24	W	68,804
Sep. 15	at Dallas	13-21	L	62,527
Sep. 22	CLEVELAND	28-31*	L	68,804
Sep. 29	at Oakland	25-52	L	58,719
Oct. 6	WASHINGTON	14-31	L	68,804
Oct. 13	JACKSONVILLE	23-14	W	68,804
Oct. 20	BYE			
Oct. 27	at Cincinnati	30-24	W	52,822
Nov. 3	at Indianapolis	23-15	W	56,752
Nov. 10	HOUSTON	17-10	W	68,804
Nov. 17	PITTSBURGH	31-23	W	68,804
Nov. 24	at Baltimore	12-13	L	69,365
Dec. 1	at N.Y. Giants	32-29*	W	78,640
Dec. 8	INDIANAPOLIS	27-17	W	68,804
Dec. 16	NEW ENGLAND	24-7	W	68,809
Dec. 22	at Jacksonville	28-10	W	51,033
Dec. 29	at Houston	13-3	W	70,694
Jan. 11	PITTSBURGH	34-31*	W	68,809
Jan. 19	at Oakland	24-41	L	62,544
* Overtime				

	TITANS	OPP
Total First Downs	312	297
Rushing	112	75
Passing	182	197
Penalty	18	25
3rd Down: Made/Att	94/216	76/202
3rd Down Pct.	43.5	37.6
4th Down: Made/Att	9/16	9/18
4th Down Pct.	56.3	50.0
Possession Avg.	32:47	27:13
Total Net Yards	5272	4964
Avg. Per Game	329.5	310.3
Total Plays	1032	974
Avg. Per Play	5.1	5.1
Net Yards Rushing	1952	1424
Avg. Per Game	122.0	89.0
Total Rushes	511	372
Avg. Per Play	3.8	3.8
Net Yards Passing	3320	3540
Avg. Per Game	207.5	221.3
Sacked/Yards Lost	21/121	40/213
Gross Yards	3441	3753
Att./Comp.	500/306	562/339
Completion Pct.	61.2	60.3
Had Intercepted	15	18
Punts/Average	66/41.3	77/41.6
Net Punting Avg.	66/33.9	77/36.2
Penalties/Yards	112/891	99/853
Fumbles/Ball Lost	20/10	22/11
Touchdowns	42	40
Rushing	16	7
Passing	22	27
Returns	4	6

Titans		76	127	6	7 9		3	367
Opponents		72	71	6	8 11	0 :	3	324
SCORING	TD	RU	PA	RT	PAT	FG	s	TP
Nedney	0	0	0	0	36/36	25/31	0	111
George	14	12	2	0			0	86
Mason	5	0	5	0			0	30
K. Dyson	4	0	4	0			0	24
Simon	4	1	3	0			0	24
McNair	3	3	0	0			0	20
Bennett	2	0	2	0			0	12
McCareins	2	0	2	0			0	12
Wycheck	2	0	2	0			0	12
Bulluck	1	0	0	1			0	6
Coady	1	0	0	1			0	6
A. Dyson	1	0	0	1			0	6
Green	1	0	1	0			0	6
Meier	1	0	1	0			0	6
Sirmon	1	0	0	1			0	6
Titans	42	16	22	4	36/36	25/31	0	367
Opponents	40	7	27	6	36/36	14/21	0	324

4 OT

BY PERIODS

PASSING

O'Donnell

Wycheck

Hentrich

Opponents

Titans

McNair

2-Pt Conversions: George, McNair, Titans 2-6, Opponents 3-4

RUSHING	No	Yds	Avg	Lg	TD
George	343	1165	3.4	35	12
McNair	82	440	5.4	26	3
Holcombe	47	242	5.1	39	0
Green	21	71	3.4	12	0
McCareins	2	18	9.0	16	0
Simon	9	18	2.0	13	1
Hentrich	1	5	5.0	5	0

301

306

339

3

61.2

60.0

50.0

100.0

61.2

60.3

3387

3441

3753

24 13 6.88

4.80

6.50

17.0

6.88

6.68

492

500

562

5

Comella	1	0	0.0	0	0
O'Donnell	3	-3	-1.0	-1	0
K. Dyson	2	-4	-2.0	5	0
Titans	511	1952	3.8	39	16
Opponents	372	1424	3.8	42	7
RECEIVING	No	Yds	Avg	Lg	TD
Mason	79	1012	12.8	40	5
K. Dyson	41	460	11.2	40	4
Wycheck	40	346	8.7	19	2
George	36	255	7.1	14t	2
Bennett	33	478	14.5	53	2
McCareins	19	301	15.8	55	2
Simon	16	167	10.4	42t	3
Kinney	13	173	13.3	31	0
Holcombe	10	91	9.1	18	0
Comella	10	70	7.0	17	0
Green	7	57	8.1	21	1
Meier	1	17	17.0	17t	1
Berlin	1	14	14.0	14	0
Titans	306	3441	11.2	55	22
Opponents	339	3753	11.1	75	27
INTERCEPTIONS	No	Yds	Avg	Lg	TD
Schulters	6	56	9.3	28	0
Sirmon	3	88	29.3	32t	1
A. Dyson	3	27	9.0	16t	1
Rolle	2	0	0.0	0	0
Coady	1	24	24.0	24t	1
Bulluck	1	5	5.0	5	0
Williams	1	0	0.0	0	0
Mitchell	1	-2	-2.0	-2	0

Opponents			15	179	11.9	82	2t	2	
PUNTING	No	Yds	Avg	Net	ТВ	In	Lg	В	
Hentrich	65	2725	41.9	33.9	5	28	56	1	
Titans Opponents	66 77	2725 3202	41.3 41.6	33.9 36.2	5 10	28 22	56 61	1	

PUNT RETURNS	No	FC	Yds	Avg	Lg	TD
Simon	13	6	113	8.7	30	0
Mason	9	12	60	6.7	21	0
McCareins	6	4	44	7.3	16	0
Titans	28	22	217	7.8	30	0
Opponents	28	19	390	13.9	83t	3
KICKOFF RETUR	NS	No	Yds	Avg	Lg	TD
Simon		20	371	18.6	29	0
Berlin		13	260	20.0	32	0
McCareins		13	300	23.1	48	0
Kinney		3	41	13.7	25	0
Green		1	10	10.0	10	0
Titans		50	982	19.6	48	0
Onnonents		74	1/122	20.0	54	0

Opponents	74	1402	20.0	54	U
FIELD GOALS	1-19	20-29	30-39	40-49	50 +
Nedney	0/0	9/9	10/12	5/8	1/2
Titans	0/0	9/9	10/12	5/8	1/2
Opponents	1/2	3/3	5/7	4/6	1/3

Nedney: (33G, 47G) (37G, 53G) () () () (40G, 26G, 33G, 32N) (33G, 28G, 46G) (28G, 34G, 39G) (49N, 24G) (39N, 43G) (32G, 37G, 40G, 21G) (54N, 38G) (35G, 29G) (45N, 28G) (46N) (28G,

Opponents: (3OG) () (52N, 33G) (28G) (31G) () (44G) (46N) (51G) (31N, 37N) (26G, 43G) (38G, 36G, 19G) (44G, 44N) () (24G) (50N, 19N, 42G)

Titans

Carter 10.0, C. Hall 8.0, Ford 3.5, Smith 2.5, Kearse 2.0, Schulters 2.0, Sirmon 2.0, Thornton 2.0, Williams 2.0, Bulluck 1.0, A. Dyson 1.0, Godfrey 1.0, Haynesworth 1.0, J. Thomas 1.0

Titans 40.0, Opponents 21.0

TACKLES (Solo-Assists-Total) Bulluck (116-64-180), Sirmon (83-47-130), Schulters (75-19-94), Smith (41-32-73), Carter (42-29-71), Hall (43-27-70), Williams (55-14-69), A. Dyson (54-7-61), Haynesworth (31-24-55), Mitchell (40-11-51), Ford (24-21-45), Rolle (37-7-44), Godfrey (27-17-44), Thornton (21-23-44), Chamberlin (14-13-27), Echols (13-6-19), Thomas (11-5-16), Calmus (9-4-13), Aldridge (8-5-13), Coady (10-2-12), Kearse (6-5-11), Morris (7-2-9), Boiman (1-5-6), Beckham (1-0-1), Kassell (0-1-1) Team Totals: 769-390-1159

22

0

22

27

15

15

18

0

USUAL STARTING LINEUP

OFFENSE

Derrick Mason (85) WR Erron Kinney (88)/Greg Comella (33) TE/FB Brad Hopkins (72) Zach Piller (69) Gennaro DiNapoli (64) LG C RG Benji Olson (75) RT Fred Miller (71) TE Frank Wycheck (89) WR

Kevin Dyson (87) QB Steve McNair (9) RB Eddie George (27)

DEFENSE

Kevin Carter (93) LE IT John Thornton (78) Henry Ford (92) RT RE Carlos Hall (97) LLB Peter Sirmon (59) MLB Randall Godfrey (56) Keith Bulluck (53) RLB Andre Dyson (22) LCB RCB Samari Rolle (21) SS Tank Williams (25) FS Lance Schulters (31)

SPECIALISTS

Joe Nedney (6) Craig Hentrich (15)

Pro Bowl All-Pro

3

GM: Floyd Reese; Head Coach: Jeff Fisher Asst. Coaches: Mike Heimerdinger (off. coord.), Jim Schwartz (def. coord.), George Henshaw (asst. head coach/off.), Gunther Cunningham (asst. head coach defense/LB), Chuck Cecil (def. asst.), Ned James (off. asst.) Craig Johnson (QB), Alan Lowry (ST), Mike Munchak (OL), Sherman Smith (RB), Steve Walters (WR), Jim Washburn (DL), Steve Watterson (strength & rehab.), Everett Withers

AMERICAN FOOTBALL CONFERENCE STANDINGS

AFC EAST	w	L	T	Pct
N.Y. Jets	9	7	0	.562
New England	9	7	0	.562
Miami	9	7	0	.562
Buffalo	8	8	0	.500
AFC NORTH	W	L	Т	Pct
Pittsburgh	10	5	1	.656
* Cleveland	9	7	0	.562
Baltimore	7	9	0	.438
Cincinnati	2	14	0	.125
AFC SOUTH	W	L	Т	Pct
Tennessee	11	5	0	.688
10111100000				
* Indianapolis	10	6	0	.625
			0	.625 .375
* Indianapolis	10	6	-	.375 .250
 * Indianapolis Jacksonville 	10 6	6 10	Ō	.375
* Indianapolis Jacksonville Houston	10 6 4	6 10 12	0	.375 .250
* Indianapolis Jacksonville Houston AFC WEST	10 6 4 W	6 10 12 L	0 0 T	.375 .250 Pct .688 .562
* Indianapolis Jacksonville Houston AFC WEST Oakland	10 6 4 W 11	6 10 12 L 5	0 0 T 0	.375 .250 Pct .688

NATIONAL FOOTBALL CONFERENCE STANDINGS

NFC EAST	w		т	Pct
Philadelphia	12	4	0	.750
* N.Y. Giants	10	6	0	.625
	7	-	•	
Washington		9	0	.438
Dallas	5	11	0	.312
NFC NORTH	W	L	Т	Pct
Green Bay	12	4	0	.750
Minnesota	6	10	0	.375
Chicago	4	12	0	.250
Detroit	3	13	0	.188
NFC SOUTH	W	L	Т	Pct
Tampa Bay	12	4	0	.750
* Atlanta	9	6	1	.594
New Orleans	9	7	0	.562
Carolina	7	9	0	.438
NFC WEST	W	L	Т	Pct
San Francisco	10	6	0	.625
St. Louis	7	9	0	.438
Seattle	7	9	0	.438
Arizona	5	11	0	.312

or Playoffs

	*	Wild	Card	fo

55

0

13

55

75

Sk/Yds

21/121

21/121

40/213

0/0

0/0

0/0

84.0

72.1

70.8

118.8

83.9

82.8

2001 SEASON (7-9 REGULAR SEASON, 0-0 PLAYOFFS) · 3RD PLACE AFC CENTRAL (TIED)

DATE	OPPONENT	SCORE	W/L	ATT
Sep. 9	MIAMI	23-31	L	68,798
Sep. 23	at Jacksonville	6-13	L	65,994
Sep. 30	BYE			
Oct. 7	at Baltimore	7-26	L	69,494
Oct. 14	TAMPA BAY	31-28*	W	68,798
Oct. 21	at Detroit	27-24	W	76,940
Oct. 29	at Pittsburgh	7-34	L	63,763
Nov. 4	JACKSONVILLE	28-24	W	68,798
Nov. 12	BALTIMORE	10-16	L	68,798
Nov. 18	at Cincinnati	20-7	W	63,865
Nov. 25	PITTSBURGH	24-34	L	68,801
Dec. 2	at Cleveland	31-15	W	72,818
Dec. 9	at Minnesota	24-42	L	64,271
Dec.16	GREEN BAY	26-20	W	68,804
Dec. 22	at Oakland	13-10	W	61,934
Dec. 30	CLEVELAND	38-41	L	68,798
Jan. 6	CINCINNATI	21-23	L	68,798
* Overtime				
			_	

	TITANS	OPP
Total First Downs	288	300
Rushing	87	79
Passing	179	192
Penalty	22	29
3rd Down: Made/Att	98/233	74/212
3rd Down Pct.	42.1	34.9
4th Down: Made/Att	2/15	7/14
4th Down Pct.	13.3	50.0
Possession Avg.	31:29	28:31
Total Net Yards	5352	5515
Avg. Per Game	334.5	344.7
Total Plays	1026	996
Avg. Per Play	5.2	5.5
Net Yards Rushing	1794	1431
Avg. Per Game	112.1	89.4
Total Rushes	468	405
Avg. Per Play	3.8	3.5
Net Yards Passing	3558	4084
Avg. Per Game	222.4	255.3
Sacked/Yards Lost	43/309	32/175
Gross Yards	3867	4259
Att./Comp.	515/307	559/328
Completion Pct.	59.6	58.7
Had Intercepted	17	13
Punts/Average	85/42.0	82/41.3
Net Punting Avg.	85/37.0	82/35.7
Penalties/Yards	119/1025	88/832
Fumbles/Ball Lost	18/11	21/11
Touchdowns	39	46
Rushing	12	17
Passing	23	27
Returns	4	2

2112111020		<u> </u>			<u> </u>	<u>. </u>	•	<u> </u>
Titans		84	73	9	0 8	6 :	3	336
Opponents		61	127	7	4 12	6 ()	388
SCORING	TD	RU	PA	RT	PAT	FG	S	TP
Nedney	0	0	0	0	34/35	20/28	0	94
Mason	10	0	9	1			0	62
K.Dyson	7	0	7	0			0	44
George	5	5	0	0			0	30
McNair	5	5	0	0			0	30
Wycheck	4	0	4	0			0	24
Green	2	1	1	0			0	12
Mitchell	2	0	0	2			0	12
Bennett	1	0	1	0			0	8
Hicks	1	1	0	0			0	6
Kinney	1	0	1	0			0	6
Myers	1	0	0	1			0	6
Fisk	0	0	0	0			1	2
Titans	38	12	23	4	34/35	20/28	1	336
Opponents	46	17	27	2	44/44	22/29	0	388

2-Pt Conversions: Mason, K. Dyson, Bennett, Titans 3-4, Opponents 1-2

BY PERIODS

RUSHING	No	Yds	Avg	Lg	TD
George	315	939	3.0	27	5
McNair	75	414	5.5	24	5
Hicks	56	341	6.1	51	1
Green	15	71	4.7	21	1
O'Donnell	6	28	4.7	15	0
Wycheck	1	1	1.0	1	0
Titans	468	1794	3.8	51	12
Opponents	405	1431	3.5	48t	17

DE0511/110				·	
RECEIVING	No	Yds	Avg	Lg	TD
Mason	73	1128	15.5	71t	9
Wycheck	60	672	11.2	30	4
K.Dyson	54	825	15.3	68t	7
George	37	279	7.5	25	0
Kinney	25	263	10.5	24	1
Bennett	24	329	13.7	50	1
Green	12	64	5.3	10	1
Sanders	5	74	14.8	22	0
Hicks	5	22	4.4	9	0
McCareins	3	88	29.3	36	0
Meier	3	31	10.3	18	0
Natkin	2	42	21.0	27	0
Berlin	2	28	14.0	19	0
Coleman	1	19	19.0	19	0
Ours	1	3	3.0	3	0
Titans	307	3867	12.6	71t	23
Opponents	328	4259	13.0	78	27
INTERCEPTIONS	No	Yds	Avg	Lg	TD
A. Dyson	3	36	12.0	36	0
Rolle	3	3	1.0	3	0
Bulluck	2	21	10.5	21	0
Robinson	2	13	6.5	13	0
Godfrey	1	5	5.0	5	0
Booker	1	0	0.0	0	0

PUNT RETU	RNS	No	FC	Yds	Avg	L	g	TD
Opponents	82	3388	41.3	35.7	9	25	58	1
Titans	85	3567	42.0	37.0	8	28	70	0
Hentrich	85	3567	42.0	37.0	8	28	70	0
PUNTING	No	Yds	Avg	Net	ТВ	In	Lg	В
Opponents			17	163	9.6	45	ōt	2
Titans			13	78	6.0	3	6	0
Favors			1	0	0.0		0	0

19

128

J.Walker	14	4	125	8.9	36	0
McCareins	2	0	29	14.5	18	0
Titans	36	23	282	7.8	36	0
Opponents	36	20	264	7.3	31	0
KICKOFF RETU	RNS	No	Yds	Avg	Lg	TD
Mason		34	748	22.0	101t	1
Berlin		13	253	19.5	32	0
Coleman		11	251	22.8	34	0
McCareins		4	70	17.5	21	0
J. Walker		3	33	11.0	19	0
Green		2	20	10.0	12	0
Bennett		1	11	11.0	11	0
Kinney		1	13	13.0	13	0
Long		1	10	10.0	10	0
Rolle		1	3	3.0	3	0
Titans		71	1413	19.9	101t	1
Opponents		57	1418	24.9	81	0

FIELD GOALS	1-19	20-29	30-39	40-49	50+
Nedney	0/0	6/6	5/5	8/15	1/2
Titans	0/0	6/6	5/5	8/15	1/2
Opponents	0/0	4/4	15/17	2/7	1/1

Nedney: (51G) (47N, 22G,43G) (46N) (44G, 45G, 47N,49G) (38G, 4G, 30G, 46G) (48N) (51N, 46G) (48N, 27G) (41G, 37G) (49G) (29G) (37G) (44N, 24G) (22G, 21G) (31G) () **Opponents:** (37G) (35G,37N,39G) (26G,25G) () (40B, 23G) (48N,42G, 27G) (38G) (31G,33G30G) () (39G),47N37G) () () (33G,54G) (40N,35G,33N,42N) (30G,44G) (30G,33G, 34G)

SACKS

Kearse 10.0, Evans 5.5, Fisk 2.5, Carter 2.0, Rolle 2.0, Smith 2.0, Favors 1.5, Morris 1.5, Bulluck 1..0, Chamberlin 1.0, Ford 1.0, Godfrey 1.0, Robinson 1.0

Titans 32.0, Opponents 43.0

TACKLES (Solo-Assists-Total)
Godfrey (79-32-111), Robinson (58-43-101) Phenix (63-24-87), Evans (53-24-77), Fisk (38-30-68), Kearse (39-25-64), Bulluck (35-29-64), Carter (39-22-61), Favors (34-27-61), A. Dyson (52-6-58), Rolle (52-4-56), Morris (34-12-46), Ford (24-20-44), Jenkins (12-3-15), Porter (26-5-31), Bishop (22-5-27), Mitchell (22-3-25), Salave'a (6-12-18), J. Walker (8-9-17), Smith (8-8-16). Chamberlin (12-3-15), Booker (6-2-8), Myers (2-2-4), Thomas (2-1-3), Green (1-0-1)

Team Totals: 751-352-1103

PASSING	Att	Cmp	Pct	Yards	Yds/Att	TD	Int	Lg	Sk/Yds	Rating
McNair	431	264	61.3	3350	7.77	21	12	71t	37/251	90.2
O'Donnell	76	42	55.3	496	6.53	2	2	35t	6/58	73.1
Volek	3	0	0.0	0	0.00	0	0	0	0/0	39.6
Green	2	0	0.0	0	0.00	0	2	0	0/0	0.0
Hentrich	2	0	0.0	0	0.00	0	1	0	0/0	0
Wycheck	1	1	100.0	21	21.00	0	0	21	0/0	118.8
Titans	515	307	59.6	3867	7.51	23	17	71t	43/309	84.2
Opponents	559	328	58.7	4259	7.62	27	13	78	32/175	89.1

USUAL STARTING LINEUP

OFFENSE

Derrick Mason (85) WR Erron Kinney (88) TE/FB Brad Hopkins (72) Zach Piller (69)
Bruce Matthews (74) LG С RG Benji Olson (75) RT Fred Miller (71) TE Frank Wycheck (89) WR Kevin Dyson (87) QB Steve McNair (9) RB Eddie George (27)

DEFENSE

Kevin Carter (93) LΕ Josh Evans (91) Jason Fisk (97) IT RT RE Jevon Kearse (90) LLB Greg Favors (51) MLB Randall Godfrey (56) Eddie Robinson (55) RLB Andre Dyson (22) LCB RCB Samari Rolle (21) SS Aric Morris (28) Perry Phenix (35) FS

SPECIALISTS

Joe Nedney (6) Craig Hentrich (15)

Pro Bowl All-Pro

GM: Floyd Reese; Head Coach: Jeff Fisher Asst. Coaches: Mike Heimerdinger (off. coord.), Jim Schwartz (def. coord.), George Henshaw (asst. head coach/off.), Gunther Cunningham (asst. head coach defense/LB), Chuck Cecil (def. asst.), Craig Johnson (off. asst.), Alan Lowry (ST), Mike Munchak (OL), Sherman Smith (RB), Steve Walters (WR), Jim Washburn (DL), Steve Watterson (strength & rehab.), Everett Withers (DB)

AMERICAN FOOTBALL CONFERENCE STANDINGS

AFC EAST	W	L	Т	Pct
New England	11	5	0	.688
* Miami	11	5	0	.688
* N.Y. Jets	10	6	0	.625
Indianapolis	6	10	0	.375
Buffalo	3	13	0	.188
AFC CENTRAL	W	L	Т	Pct
Pittsburgh	13	3	0	.812
* Baltimore	10	6	0	.625
Cleveland	7	9	0	.438
Tennessee	7	9	0	.438
Jacksonville	6	10	0	.375
Cincinnati	6	10	0	.375
AFC WEST	W	L	Т	Pct
Oakland	10	6	0	.625
Seattle	9	7	0	.562
Denver	8	8	0	.500
Kansas City	6	10	0	.375
San Diego	5	11	0	.312

NATIONAL FOOTBALL CONFERENCE STANDINGS

NFC EAST	W	L	Т	Pct
Philadelphia	11	5	0	.688
Washington	8	8	0	.500
N.Y. Giants	7	9	0	.438
Arizona	7	9	0	.438
Dallas	5	11	0	.312
NFC CENTRAL	W	L	Т	Pct
Chicago	13	3	0	.812
* Green Bay	12	4	0	.750
* Tampa Bay	9	7	0	.562
Minnesota	5	11	0	.312
Detroit	2	14	0	.125
NFC WEST	W	L	Т	Pct
St. Louis	14	2	0	.875
 * San Francisco 	12	4	0	.750
New Orleans	7	9	0	.438
Atlanta	7	9	0	.438

15

0

.062

* Wild Card for Playoffs

Carolina

2000 SEASON (13-3 REGULAR SEASON, O-1 PLAYOFFS) · IST PLACE AFC CENTRAL

DATE	OPPONENT	SCORE	W/L	ATT
Sep. 3	at Buffalo	13-16	L	77,492
Sep. 10	KANSAS CITY	17-14*	W	68,203
Sep. 17	BYE			
Sep. 24	at Pittsburgh	23-20	W	51,769
Oct. 1	NY GIANTS	28-14	W	68,341
Oct. 8	at Cincinnati	23-14	W	63,406
Oct. 16	JACKSONVILLE	27-13	W	68,498
Oct. 22	at Baltimore	14-6	W	69,200
Oct. 30	at Washington	27-21	W	83,472
Nov. 5	PITTSBURGH	9-7	W	68,498
Nov. 12	BALTIMORE	23-24	L	68,490
Nov. 19	CLEVELAND	24-10	W	68,498
Nov. 26	at Jacksonville	13-16	L	65,454
Dec. 3	at Philadelphia	15-13	W	65,639
Dec. 10	CINCINNATI	35-3	W	68,498
Dec. 17	at Cleveland	24-0	W	72,318
Dec. 25	DALLAS	31-0	W	68,498
Jan. 7	BALTIMORE	10-24	L	68,527
* Overtime				

	TITANS	OPP
Total First Downs	299	215
Rushing	107	62
Passing	167	134
Penalty	25	19
3rd Down: Made/Att	97/228	68/221
3rd Down Pct.	42.5	30.8
4th Down: Made/Att	4/11	1/12
4th Down Pct.	36.4	8.3
Possession Avg.	33:48	26:12
Total Net Yards	5350	3814
Avg. Per Game	334.4	238.4
Total Plays	1036	908
Avg. Per Play	5.2	4.2
Net Yards Rushing	2085	1390
Avg. Per Game	130.3	86.9
Total Rushes	546	387
Net Yards Passing	3265	2424
Avg. Per Game	204.1	151.5
Sacked/Yards Lost	28/165	55/337
Gross Yards	3430	2761
Att./Comp.	462/286	466/242
Completion Pct.	61.9	51.9
Had Intercepted	16	17
Punts/Average	76/40.8	105/42.7
Net Punting Avg.	76/36.3	105/35.0
Penalties/Yards	107/870	97/778
Fumbles/Ball Lost	24/14	39/13
Touchdowns	38	20
Rushing	14	7
Passing	18	10

Opponents		30	30			,	,	191
SCORING	TD	RU	PA	RT	PAT	FG	s	TP
Del Greco	0	0	0	0	37/38	27/33	0	118
George	16	14	2	0			0	96
Mason	6	0	5	1			0	36
Wycheck	4	0	4	0			0	24
Neal	2	0	2	0			0	12
Thigpen	2	0	2	0			0	12
Bulluck	1	0	0	1			0	6
K.Dyson	1	0	1	0			0	6
Ford	1	0	0	1			0	6
Godfrey	1	0	0	1			0	6
Kinney	1	0	1	0			0	6
Phenix	1	0	0	1			0	6
Rolle	1	0	0	1			0	6
Thomas	1	0	1	0			0	6
Hentrich	0	0	0	0	0/0	0/1	0	0
Titans	38	14	18	6	37/38	27/34	0	346
Opponents	20	7	10	3	20/20	17/22	0	191

6

92

ОТ

2-Pt Conversions: Titans 0-0, Opponents 0-0

65

111

75

Returns

BY PERIODS

Titans

RUSHING	No	Yds	Avg	Lg	TD
George	403	1509	3.7	35t	14
McNair	71	404	5.7	25	0
Thomas	61	175	2.9	20	0
Mason	1	1	1.0	1	0
Neal	1	-2	-2.0	-2	0
O'Donnell	9	-2	2	4	0
Titans	546	2085	3.8	35t	14
Opponents	387	1390	3.6	80t	7

		-,			
RECEIVING	No	Yds	Avg	Lg	TD
Wycheck	70	636	9.1	26	4
Mason	63	895	14.2	34	5
George	50	453	9.1	24	2
Sanders	33	536	16.2	54	0
Kinney	19	197	10.4	19	1
Thigpen	15	289	19.3	56t	2
Pickens	10	242	24.2	67	0
Neal	9	31	3.4	8	2
Thomas	8	35	4.4	9t	1
Dyson	6	104	17.3	30t	1
Roan	3	12	4.0	6	0
Titans	286	3430	12.0	67	18
Opponents	242	2761	11.4	48	10
INTERCEPTIONS	No	Yds	Avg	Lg	TD
Rolle	7	140	20.0	81t	1
Sidney	3	19	6.3	19	0
Godfrey	2	25	12.5	24t	1
D Walker	2	4	2.0	4	0

INTERCEPTIONS	No	Yds	Avg	Lg	TD
Rolle	7	140	20.0	81t	1
Sidney	3	19	6.3	19	0
Godfrey	2	25	12.5	24t	1
D. Walker	2	4	2.0	4	0
Phenix	1	87	87.0	87t	1
Bulluck	1	8	8.0	8t	1
Booker	1	2	2.0	2	0
Titans	17	285	16.8	87t	4
Opponents	16	236	14.8	42t	3

PUNTING	No	Yds	Avg	Net	TB	In	Lg	В
Hentrich	76	3101	40.8	36.3	9	33	67	0
Titans	76	3101	40.8	36.3	9	33	67	0
Opponents	105	4484	42.7	35.0	7	30	64	0

PUNT RETURNS	No	FC	Yds	Avg	Lg	TD
Mason	51	17	662	13.0	69t	1
Thigpen	1	1	9	9.0	9	0
D.Walker	1	0	0	0.0	0	0
Titans	53	18	671	12.7	69t	1
Opponents	28	21	160	5.7	20	0
KICKOFF RETUR	NS	No	Yds	Avg	Lg	TD

KICKOFF RETURNS	No	Yds	Avg	Lg	טו
Mason	42	1132	27.0	66	0
Coleman	2	54	27.0	27	0
Leach	1	10	10.0	10	0
Neal	1	15	15.0	15	0
Thornton	1	16	16.0	16	0
Titans	47	1227	26.1	66	0
Opponents	76	1587	20.9	38	0

FIELD GOALS	1-19	20-29	30-39	40-49	50+
Del Greco	0/0	13/15	7/8	6/9	1/1
Hentrich	0/0	0/0	0/0	0/0	0/1
Titans	0/0	13/15	7/8	6/9	1/2
Opponents	0/0	5/5	6/8	6/7	0/2

Del Greco:(38G, 27G) (36G) (24G, 40G, 40G) (46N) (22G, 41G, 33N, 34G) (26G, 44N, 28G) () (46G, 21G) (21G, 24N, 31G, 29G) (23G, 43N) (22G) (30G, 38G, 28N) (26G, 42G, 22G, 44G, 50G) () (33G) (21G)

38G) (23G, 40G) (45G) () ()

3

PTS

346

SACKS
Kearse 11.5, Holmes 8.0, Favors 5.5, Robinson 4.0, Salave'a 4.0, Thornton 4.0, Embray 3.5, Godfrey 3.0, Bishop 2.5, Smith 2.5, Fisk 2.0, Ford 2.0, Rolle 1.5, Killens 1.0 Titans 55.0, Opponents 28.0

TACKLES (Solo-Assists-Total)
Godfrey (97-72-169), Bishop (76-29-105), Robertson (62-30-92), Robinson (59-32-91), Kearse (53-31-84), Fisk (41-35-76), Holmes (44-29-73), Favors (37-24-61), Thornton (27-28-55), Ford (28-19-47), Salave'a (22-21-43), Walker (40-3-43), Rolle (27-15-42), Phenix (20-5-25), Sidney (15-6-21), Bulluck (13-8-21), Booker (11-9-20), Embray (7-9-16), Myers (8-3-11), McCullough (6-2-8), Smith (4-2-6), Chamberlin (0-2-2), Killens (2-0-2), Morris (0-1-1) Team Totals: 693-416-1109

USUAL STARTING LINEUP

OFFE	NOE
WR	Derrick Mason (85)
LT	Brad Hopkins (72)
LG	Bruce Matthews (74)
С	Kevin Long (60)
RG	Benji Olson (75)
RT	Fred Miller (71)
TE	Frank Wycheck (89)
WR	Chris Sanders (81)
QB	Steve McNair (9)
RR	Eddie George (27)

Lorenzo Neal (41)

DEFENSE

LE	Jevon Kearse (90)
LT	John Thornton (78)
RT	Jason Fisk (97)
RE	Kenny Holmes (99)
LLB	Greg Favors (51)
MLB	Randall Godfrey (56)
RLB	Eddie Robinson (55)
LCB	Denard Walker (25)
RCB	Samari Rolle (21)
SS	Blaine Bishop (23)
FS	Marcus Robertson (31)

SPECIALISTS

Al Del Greco (3) Craig Hentrich (15)

Pro Bowl All-Pro

GM: Floyd Reese; Head Coach: Jeff Fisher Asst. Coaches: Mike Heimerdinger (off. coord.), Gregg Williams (def. coord.), George Henshaw (asst. head coach/ off.), Jerry Gray (DB), Craig Johnson (off. asst.), Alan Lowry (ST), Mike Munchak (OL), Jim Schwartz (LB), Sherman Smith (RB), Ronnie Vinklarek (def. asst.), Steve Walters (WR), Jim Washburn (DL), Steve Watterson (strength & rehab.)

AMERICAN FOOTBALL CONFERENCE STANDINGS

44			FUL
11	5	0	.688
10	6	0	.625
9	7	0	.563
8	8	0	.500
5	11	0	.313
W	L	Т	Pct
13	3	0	.813
12	4	0	.750
9	7	0	.563
7	9	0	.438
4	12	0	.250
3	13	0	.188
W	L	Т	Pct
12	4	0	.750
11	5	0	.688
7	9	0	.438
6	10	0	.375
1	15	0	.063
	10 9 8 5 W 13 12 9 7 4 3 W 12 11 7	10 6 9 7 8 8 8 5 111 W L 13 3 12 4 9 7 7 7 9 4 12 3 13 W L 11 5 7 9 6 10	10 6 0 9 7 0 8 8 0 5 11 0 W L T 13 3 0 12 4 0 9 7 0 7 9 0 4 12 0 3 13 0 W L T 12 4 0 11 5 0 7 9 0 6 10 0

NATIONAL FOOTBALL CONFERENCE STANDINGS

NFC EAST	w	L	Т	Pct
N.Y. Giants	12	4	0	.750
* Philadelphia	11	5	0	.688
Washington	8	8	0	.500
Dallas	5	11	0	.313
Arizona	3	13	0	.188
NFC CENTRAL	W	L	Т	Pct
Minnesota	11	5	0	.688
 * Tampa Bay 	10	6	0	.625
Green Bay	9	7	0	.563
Detroit	9	7	0	.563
Chicago	5	11	0	.313
NFC WEST	W	L	Т	Pct
New Orleans	10	6	0	.625
* St. Louis	10	6	0	.625
Carolina	7	9	0	.438
San Francisco	6	10	0	.375
Atlanta	4	12	Λ	250

* Wild Card for Playoffs

NEO E 4 OT

PASSING	Att	Cmp	Pct	Yards	Yds/Att	TD	Int	Lg	Sk/Yds	Rating
McNair	396	248	62.6	2847	7.19	15	13	56t	24/141	83.2
O'Donnell	64	36	56.3	530	8.28	2	3	67	3/23	74.3
Wycheck	2	2	100.0	53	26.50	1	0	30t	0/0	158.3
Titans	462	286	61.9	3430	7.42	18	16	67	28/165	83.2
Opponents	466	242	51.9	2761	5.92	10	17	48	55/337	62.0

1999 SEASON (13-3 REGULAR SEASON, 3-1 PLAYOFFS) · 2ND PLACE AFC CENTRAL

DATE	OPPONENT	SCORE	W/L	ATT
Sep. 12	CINCINNATI	36-35	W	65,272
Sep. 19	CLEVELAND	26-9	W	65,904
Sep. 26	at Jacksonville	20-19	W	61,502
Oct. 3	at San Francisco	22-24	L	67,447
Oct. 10	BALTIMORE	14-11	W	65,486
Oct. 17	at New Orleans	24-21	W	51,875
Oct. 24	BYE			
Oct. 31	ST. LOUIS	24-21	W	66,415
Nov. 7	at Miami	0-17	L	74,109
Nov. 14	at Cincinnati	24-14	W	46,017
Nov. 21	PITTSBURGH	16-10	W	66,619
Nov. 28	at Cleveland	33-21	W	72,008
Dec. 5	at Baltimore	14-41	L	67,854
Dec. 9	OAKLAND	21-14	W	66,357
Dec. 19	ATLANTA	30-17	W	66,196
Dec. 26	JACKSONVILLE	41-14	W	66,641
Jan. 2	at Pittsburgh	47-36	W	48,025
Jan. 8	BUFFALO	22-16	W	66,782
Jan. 16	at Indianapolis	19-16	W	57,097
Jan. 23	at Jacksonville	33-14	W	75,206
Jan. 30	ST. LOUIS	16-23	L	72,625
* Overtime				

	TITANS	OPP
Total First Downs	294	300
Rushing	109	81
Passing	167	193
Penalty	18	26
3rd Down: Made/Att	83/217	70/200
3rd Down Pct.	38.2	35.0
4th Down: Made/Att	7/12	4/14
4th Down Pct.	58.3	28.6
Possession Avg.	31:30	28:30
Total Net Yards	5296	5245
Avg. Per Game	331.0	327.8
Total Plays	1011	994
Avg. Per Play	5.2	5.3
Net Yards Rushing	1811	1550
Avg. Per Game	113.2	96.9
Total Rushes	459	383
Net Yards Passing	3485	3695
Avg. Per Game	217.8	230.9
Sacked/Yards Lost	25/137	54/305
Gross Yards	3622	4000
Att./Comp.	527/304	557/312
Completion Pct.	57.7	56.0
Had Intercepted	13	16
Punts/Average	90/42.5	80/42.9
Net Punting Avg.	90/38.1	80/37.2
Penalties/Yards	114/1069	128/1010
Fumbles/Ball Lost	17/9	39/24
Touchdowns	46	39
Rushing	19	8
Passing	23	26
Returns	4	5

BY PERIODS		1	2		3	4 0	T	PTS
Titans		113	97	8	5 9	7	0	392
Opponents		44	93	10	3 8	4	0	324
SCORING	TD	RU	PA	RT	PAT	FG	S	TP
Del Greco	0	0	0	0	43/43	21/25	0	106
E. George	13	9	4	0			0	78
McNair	8	8	0	0			0	48
Dyson	4	0	4	0			0	24
Thigpen	4	0	4	0			0	24
Neal	3	1	2	0			0	18
Roan	3	0	3	0			0	18
Byrd	2	0	2	0			0	12
Wycheck	2	0	2	0			0	12
Harris	1	0	1	0			0	8
Kearse	1	0	0	1			0	6
Mason	1	0	0	1			0	6
Mitchell	1	0	0	1			0	6
Sanders	1	0	1	0			0	6
Thomas	1	1	0	0			0	6
Walker	1	0	0	1			0	6
Thornton	0	0	0	0			1	2
Titans	46	19	23	4	43/43	21/25	4	392
Opponents	39	8	26	5	33/33	15/22	2	324

2-Pt Conversions: Harris, Titans 1-3, Opponents 4-6

RUSHING	No	Yds	Avg	Lg	TD
E. George	320	1304	4.1	40	9
McNair	72	337	4.7	38	8
Thomas	43	164	3.8	22	1
Dyson	1	3	3.0	3	0
Hentrich	2	1	0.5	1	0

PASSING	Att	Cmp	Pct	Yards	Yds/Att	TD	Int	Lg	Sk/Yds	Rating
McNair	331	187	56.5	2179	6.58	12	8	65t	16/74	78.6
O'Donnell	195	116	59.5	1382	7.09	10	5	54t	9/63	87.6
Wycheck	1	1	100.0	61	61.00	1	0	61t	0/0	158.3
Titans	527	304	57.7	3622	6.87	23	13	65t	25/137	83.1
Opponents	557	312	56.0	4000	7.18	26	16	78t	54/305	82.3

Neal	2	1	0.5	1t	1
O'Donnell	19	1	0.1	4	0
Titans	459	1811	3.9	40	19
Opponents	383	1550	4.0	72	8
RECEIVING	No	Yds	Avg	Lg	TD
Wycheck	69	641	9.3	35	2
Dyson	54	658	12.2	47t	4
E. George	47	458	9.7	54t	4
Thigpen	38	648	17.1	35	4
Harris	26	297	11.4	62t	1
Sanders	20	336	16.8	48t	1
Byrd	14	261	18.6	65t	2
Roan	9	93	10.3	24t	3
Thomas	9	72	8.0	26	0
Mason	8	89	11.1	31	0
Neal	7	27	3.9	8	2
Kent	3	42	14.0	25	0
Titans	304	3622	11.9	65t	23
Opponents	312	4000	12.8	78t	26
INTERCEPTIONS	No	Yds	Avg	Lg	TD
Rolle	4	65	16.3	30	0
Sidney	3	12	4.0	7	0
Holmes	2	17	8.5	19	0
Dorsett	1	43	43.0	43	0

INTERCEPTIONS	No	Yds	Avg	Lg	TD
Rolle	4	65	16.3	30	0
Sidney	3	12	4.0	7	0
Holmes	2	17	8.5	19	0
Dorsett	1	43	43.0	43	0
Mitchell	1	42	42.0	42t	1
Bowden	1	29	29.0	29	0
Walker	1	27	27.0	27	0
Fisk	1	17	17.0	17	0
Robertson	1	3	3.0	3	0
Jackson	1	2	2.0	2	0
Titans	16	257	16.1	43	1
Opponents	13	227	17.5	47t	2

PUNTING	No	Yds	Avg	Net	TB	In	Lg	В
Hentrich	90	3824	42.5	38.1	3	35	78	0
Titans	90	3824	42.5	38.1	3	35	78	0
Opponents	80	3435	42.9	37.2	5	25	72	2

PUI	NT RETURNS	No	FC	Yds	Avg	Lg	TD
Mas	son	26	15	225	8.7	65t	1
Pre	ston TM	8	2	59	7.4	12	0
Byr	d	2	0	8	4.0	8	0
S. (George	1	0	18	18.0	18	0
Rol	le	1	0	23	23.0	23	0
Sid	ney	1	0	4	4.0	4	0
Thi	gpen	1	0	21	21.0	21	0
Tita	ıns	40	17	358	9.0	65t	1
Opp	ponents	45	22	335	7.4	32	0

KICKOFF RETURNS	No	Yds	Avg	Lg	TD
Mason	41	805	19.6	41	0
Preston TM	5	119	23.8	29	0
S. George	4	63	15.8	22	0
Byrd	2	16	8.0	9	0
Kent	2	24	12.0	13	0
Neal	2	15	7.5	14	0
Titans	56	1042	18.6	41	0
Opponents	76	1596	21.0	99t	2

FIELD GOALS	1-19	20-29	30-39	40-49	50 +
Del Greco	1/1	8/8	7/9	4/6	1/1
Titans	1/1	8/8	7/9	4/6	1/1
Opponents	0/0	4/4	4/7	6/9	1/2

Del Greco: (50G, 33G) (35G,44N) (44G, 48G) (21G, 22G,28G) () (42N,19G) (27G) (33N) (26G) () (27G,31G, 37N) (39G,33G) () (38G,27G,43N) (30G,20G) (42G)

Opponents: (33G,38G) (41G) (42G) (39G) (44G,46G,50G) (24G,42G) (54N,38N) (43N,46G) (32N) (44N,24G) () (21G,27G) (32N,45N) (32G) () ()

Kearse 14.5, Robinson 6.0, Ford 5.5, Thornton 4.5, Fisk 4.0, Holmes 4.0, Bowden 3.5, Evans 3.5. Rolle 3.0, Bishop 2.5, Jones 1.0, Frederick 0.5, Jackson 0.5, Robertson 0.5, Wortham

0.5 Titans 54.0, Opponents 25.0

TACKLES (Solo-Assists-Total)

Bishop (80-33-113), Robinson (84-49-113), Robertson (64-28-92), Kearse (59-26-85), Bowden (54-27-81), Wortham (50-31-92), Rearse (39-20-35), Bowden (34-27-81), Wortnam (30-31-81), Fisk (41-39-80), Rolle (57-13-70), Walker (47-9-56), Evans (26-28-54), Ford (26-15-41), Phenix (32-7-39), Sidney (34-5-39), Holmes (20-18-38), Thornton (23-10-33), Killens (13-12-25), Jackson (18-4-22), Colman (12-9-21), Jones (12-7-19), Dorsett (10-1-11), Frederick (2-8-10), Salave'a (4-6-10), Mitchell (6-1-7), McCullough (3-0-3)
Team Totals: 760-383-1143

USUAL STARTING LINEUP

OFFENSE WR Kevin Dyson (87) Brad Hopkins (72) Bruce Matthews (74) C RG Kevin Long (60) Benji Olson (75) RT Jon Runyan (69) ΤE Frank Wycheck (89) WR Yancey Thigpen (82) Steve McNair (9) QB Eddie George (27)

DEFENSE

LE	Jevon Kearse (90)
LT	Josh Evans (91)
RT	Jason Fisk (97)
RE	Kenny Holmes (99)
LLB	Eddie Robinson (55)
MLB	Barron Wortham (52)
RLB	Joe Bowden (58)
LCB	Denard Walker (25)
RCB	Samari Rolle (21)
SS	Blaine Bishop (23)
FS	Marcus Robertson (31)

Lorenzo Neal (41)

SPECIALISTS

Al Del Greco (3) Craig Hentrich (15)

Pro Bowl All-Pro

GM: Floyd Reese; Head Coach: Jeff Fisher Asst. Coaches: George Henshaw (asst. head coach/ run game), Les Steckel (off. coord.), Gregg Williams (def. coord.), Bart Andrus (QB), O'Neill Gilbert (LB), Jerry Gray (DB), Alan Lowry (ST), Mike Munchak (OL), Jim Schwartz (def. asst.), Sherman Smith (RB), Steve Walters (WR), Jim Washburn (DL), Steve Watterson (strength & rehab.)

AMERICAN FOOTBALL CONFERENCE STANDINGS

AFC EAST	w	L	Т	Pct
Indianapolis	13	3	0	.813
* Buffalo	11	5	0	.688
* Miami	9	7	0	.563
N.Y. Jets	8	8	0	.500
New England	8	8	0	.500
AFC CENTRAL	W	L	Т	Pct
Jacksonville	14	2	0	.875
* Tennessee	13	3	0	.813
Baltimore	8	8	0	.500
Pittsburgh	6	10	0	.375
Cincinnati	4	12	0	.250
Cleveland	2	14	0	.125
AFC WEST	W	L	Т	Pct
Seattle	9	7	0	.563
Kansas City	9	7	0	.563
Oakland	8	8	0	.500
San Diego	8	8	0	.500
Denver	6	10	0	.375

NATIONAL FOOTBALL CONFERENCE STANDINGS

NFC EAST	w	L	Т	Pct
Washington	10	6	0	.625
* Dallas	8	8	0	.500
N.Y. Giants	7	9	0	.438
Arizona	6	10	0	.375
Philadelphia	5	11	0	.313
NFC CENTRAL	W	L	Т	Pct
Tampa Bay	11	5	0	.688
* Minnesota	10	6	0	.625
* Detroit	8	8	0	.500
Green Bay	8	8	0	.500
Chicago	6	10	0	.375
NFC WEST	W	L	Т	Pct
St. Louis	13	3	0	.813
Carolina	8	8	0	.500
Atlanta	5	11	0	.313
San Francisco	4	12	0	.250
New Orleans	3	13	0	.188

TITANS VS. THE NFL

All-time regular season and playoff records versus 31 current NFL opponents

	FIRST	REGULAR SEASON P		РО	POSTSEASON COMBINED							
OPPONENT	MEETING	HOME	AWAY	TOTAL	HOME	AWAY	TOTAL	HOME	AWAY	TOTAL	STREAK	LAST TIME
Arizona Cardinals	1970	2-5-0	2-3-0	4-8-0	0-0	0-0	0-0	2-5-0	2-3-0	4-8-0	L3	9/12/21 at Ten, L 13-38
Atlanta Falcons	1972	5-2-0	3-5-0	8-7-0	0-0	0-0	0-0	5-2-0	3-5-0	8-7-0	W1	9/29/19 at Atl, W 24-10
Baltimore Ravens	1996	6-5-0	5-5-0	11-10-0	0-3	2-0	2-2	6-8-0	7-5-0	13-13-0	L1	1/10/21 at Ten, L 13-20
Buffalo Bills	1960	15-8-0	14-9-0	29-17-0	1-0	0-2	1-2	16-8-0	14-11-0	30-19-0	W2	10/18/21 at Ten, W 34-31
Carolina Panthers	1996	1-2-0	2-1-0	3-3-0	0-0	0-0	0-0	1-2-0	2-1-0	3-3-0	L2	11/3/19 at Car, L 20-30
Chicago Bears	1973	3-4-0	4-2-0	7-6-0	0-0	0-0	0-0	3-4-0	4-2-0	7-6-0	W2	11/8/20 at Ten, W 24-17
Cincinnati Bengals	1968	23-13-1	17-21-0	40-34-1	0-0	0-1	0-1	23-13-1	17-22-0	40-35-1	L1	11/1/20 at Cin, L 20-31
Cleveland Browns	1970	14-20-0	17-16-0	31-36-0	0-0	1-0	1-0	14-20-0	17-16-0	31-36-0	L1	12/6/20 at Ten, L 35-41
Dallas Cowboys	1970	2-5-0	5-3-0	7-8-0	0-0	0-0	0-0	2-5-0	5-3-0	7-8-0	W1	11/5/18 at Dal, W 28-14
Denver Broncos	1960	15-6-0	8-10-1	23-16-1	1-0	0-2	1-2	16-6-0	8-12-1	24-18-1	W1	9/14/20 at Den, W 16-14
Detroit Lions	1971	6-2-0	4-1-0	10-3-0	0-0	0-0	0-0	6-2-0	4-1-0	10-3-0	W6	12/20/20 at Ten, W 46-25
Green Bay Packers	1972	3-3-0	4-3-0	7-6-0	0-0	0-0	0-0	3-3-0	4-3-0	7-6-0	L1	12/27/20 at GB, L 14-40
Houston Texans	2002	12-8-0	9-10-0	21-18-0	0-0	0-0	0-0	12-8-0	9-10-0	21-18-0	L1	11/21/21 at Ten, L 13-22
Indianapolis Colts	1970	9-16-0	10-19-0	19-35-0	0-0	1-0	1-0	9-16-0	11-19-0	20-35-0	W3	10/31/21 at Ind, W 34-31
Jacksonville Jaguars	1995	18-9-0	15-12-0	33-21-0	0-0	1-0	1-0	18-9-0	16-12-0	34-21-0	W5	12/12/21 at Ten, W 20-0
Kansas City Chiefs	1960	14-10-0	10-17-0	24-27-0	0-2	1-1	1-3	14-12-0	11-18-0	25-30-0	W1	10/24/21 at Ten, W 27-3
Las Vegas Raiders	1960	15-14-0	6-12-0	21-26-0	0-0	0-4	0-4	15-14-0	6-16-0	21-30-0	W1	12/8/19 at Oak, W 42-21
Los Angeles Chargers	1960	12-9-0	3-18-1	15-27-1	1-0	2-1	3-1	13-9-0	5-19-1	18-28-1	W1	10/20/19 at Ten, W 23-20
Los Angeles Rams	1973	3-4-0	3-3-0	6-7-0	0-0	0-0	0-1*	3-4-0	3-3-0	6-8-0*	W1	11/7/21 at LAR, W 28-16
Miami Dolphins	1966	8-8-0	8-13-0	16-21-0	0-0	1-0	1-0	8-8-0	9-13-0	17-21-0	L2	9/9/18 at Mia, L 20-27
Minnesota Vikings	1974	3-2-0	2-7-0	5-9-0	0-0	0-0	0-0	3-2-0	2-7-0	5-9-0	W1	9/27/20 at Min, W 31-30
New England Patriots	1960	11-7-0	5-17-1	16-24-1	0-0	2-2	2-2	11-7-0	7-19-1	18-26-1	L1	11/28/21 at NE, L 13-36
New Orleans Saints	1971	3-4-1	6-2-0	9-6-1	0-0	0-0	0-0	3-4-1	6-2-0	9-6-1	W1	11/14/21 at TEN, W 23-21
New York Giants	1973	3-3-0	3-3-0	6-6-0	0-0	0-0	0-0	3-3-0	3-3-0	6-6-0	W1	12/16/18 at NY, W 17-0
New York Jets	1960	18-6-0	6-14-1	24-20-1	1-0	0-0	1-0	19-7-0	6-13-1	25-20-1	L1	10/3/21 at NYJ, L 24-27 OT
Philadelphia Eagles	1972	3-3-0	2-4-0	5-7-0	0-0	0-0	0-0	3-3-0	2-4-0	5-7-0	W1	9/30/18 at Ten, W 26-23 OT
Pittsburgh Steelers	1970	19-19-0	12-26-0	31-45-0	1-1	0-2	1-3	20-20-0	12-28-0	32-48-0	L4	12/19/21 at Pit, L 13-19
San Francisco 49ers	1970	2-5-0	3-4-0	5-9-0	0-0	0-0	0-0	2-5-0	3-4-0	5-9-0	L2	12/17/17 at SF, L 23-25
Seattle Seahawks	1977	4-3-0	3-7-0	7-10-0	1-0	0-0	1-0	5-3-0	3-7-0	8-10-0	W2	9/19/21 at Sea, W 33-30
Tampa Bay Buccaneers	1976	8-0-0	2-2-0	10-2-0	0-0	0-0	0-0	8-0-0	2-2-0	10-2-0	W3	10/27/19 at Ten, W 27-23
Washington Football Team	1971	4-2-0	3-4-0	7-6-0	0-0	0-0	0-0	3-2-0	3-4-0	6-6-0	W1	12/22/18 at Ten, W 25-16

^{*} Series vs. Los Angeles includes Super Bowl XXXIV loss in Atlanta, Ga.

Notes: The Cardinals were previously the Phoenix Cardinals (1988-93), St. Louis Cardinals (1960-87) and Chicago Cardinals (1920-59). The Bears were previously the Decatur Staleys (1920) and Chicago Staleys (1921). The Browns did not play from 1996-98 and rejoined league as expansion team in 1999. The Colts were previously the Baltimore Colts (1953-83). The Chiefs were previously the Dallas Texans (1960-62). The Patriots were previously the Boston Patriots (1960-70). The Jets were previously the New York Titans (1960-62). The Raiders were previously the Oakland Raiders (1960-81 and 1995-2019) and the Los Angeles Raiders (1982-94). The Rams were previously the Cleveland Rams (1937-42, 1944-45) and the St. Louis Rams (1995-2015).

[^] Game played in London, U.K.

TEAM-BY-TEAM RESULTS

Oilers/Titans Home Stadium Dates

1960-64: Jeppesen Stadium, Houston 1965-67: Rice Stadium, Houston

1968-96: Astrodome, Houston 1997: Liberty Bowl, Memphis

1998: Vanderbilt Stadium, Nashville

1999-Present: Nissan Stadium, Nashville

Abbreviations

AFL Champ - AFL Championship game AFL Div - AFL Divisional playoff game WC - first round playoff game (Wild Card)

Div - Divisional playoff game Champ - AFC Championship game

SB - Super Bowl XXXIV



vs. ARIZONA CARDINALS

Regular Season: 4-8 (Home 2-5, Away 2-3) • Playoffs: 0-0

Date	Site	W/L	Score
11-1-70	St.L	L	0-44
10-20-74	Hou	L	27-31
10-7-79	Hou	L	17-24
10-27-85	St.L	W	20-10
11-20-88	Hou	W	38-20
12-4-94	Hou	L	12-30
10-26-97	Ariz	W	41-14
10-23-05	Ariz	L	10-20

Date	Site	W/L	Score	
11-29-09	Tenn	W	20-17	
12-15-13	Tenn	L	34-37 OT	
12-10-17	Ariz	L	7-12	
9-12-21	Tenn	L	13-38	

Points: Titans 239, Cardinals 297 Longest Win Streak: 2 (1985-88) Longest Losing Streak: 3 (Twice,

last 2013-21)

At Nissan Stadium: 1-2

At Univ. of Phoenix Stadium: 0-1



vs. ATLANTA FALCONS

Regular Season: 8-7 (Home 5-2, Away 3-5) • Playoffs: 0-0

Date	Site	W/L	Score	Date	Site	W/L	Score	
12-3-72	Atl	L	10-20	9-9-90	Atl	L	27-47	
11-28-76	Hou	W	20-14	12-5-93	Hou	W	33-17	
9-3-78	Atl	L	14-20	10-13-96	Atl	W	23-13	
11-29-81	Hou	L	27-31	12-19-99	Tenn	W	30-17	
9-23-84	Atl	L	10-42	11-23-03	Atl	W	38-31	
10-25-87	Hou	W	37-33	10-7-07	Tenn	W	20-13	

W/L Score 11-20-11 Atl 17-23 L 10-25-15 Ten 7-10 9-29-19 Atl W 24-10

Points: Titans 337, Falcons 341 Longest Win Streak: 5 (1993-2007) Longest Losing Streak: 3 (1978-84) At Nissan Stadium: 2-1

At Georgia Dome: 2-1 At Mercedes-Benz Stadium: 1-0



vs. BALTIMORE RAVENS

Regular Season: 11-10 (Home 6-5, Away 5-5) • Playoffs: 2-3 (Home 0-3, Away 2-0)

Date	Site	W/L	Score	Date	Site	W/L	Score
9-15-96	Hou	W	29-13	11-12-00	Tenn	L	23-24
12-22-96	Balt	W	24-21 OT	1-7-01	Tenn	L	10-24 (Div)
9-21-97	Tenn	L	10-36	10-7-01	Balt	L	7-26
12-14-97	Balt	L	19-21	11-12-01	Tenn	L	10-16
10-11-98	Balt	W	12-8	11-24-02	Balt	L	12-13
12-6-98	Tenn	W	16-14	1-3-04	Balt	W	20-17 (WC)
10-10-99	Tenn	W	14-11	9-18-05	Tenn	W	25-10
12-5-99	Balt	L	14-41	11-12-06	Tenn	L	26-27
10-22-00	Balt	W	14-6	10-05-08	Balt	W	13-10

Date	Site	W/L	Score
1-10-09	Tenn	L	10-13 (Div)
9-18-11	Tenn	W	26-13
11-9-14	Balt	L	7-21
11-5-17	Tenn	W	23-20
10-14-18	Tenn	L	0-21
1-11-20	Balt	W	28-12 (Div)
11-22-20	Balt	W	30-24 OT
1-10-21	Tenn	L	13-20 (WC)

Points: Titans 435, Ravens 482 Longest Win Streak: 3 (1998-99) Longest Losing Streak: 5 (2000-02) At Nissan Stadium: 4-7 At M&T Bank Stadium: 6-4 Series Sweeps: Titans (1996, 98); Ravens (1997, 2001)



vs. BUFFALO BILLS

Regular Season: 29-17 (Home 15-8, Away 14-9) • Playoffs: 1-2 (Home 1-0, Away 0-2)

Date

Date	Site	W/L	Score	Date	Site	W/L	Score	Date	Site	W/L	Score
10-30-60	Buff	L	24-25	10-27-68	Buff	W	30-7	1-3-93	Buff	L	38-41 OT (WC)
12-11-60	Hou	W	31-23	12-7-68	Hou	W	35-6	10-11-93	Buff	L	7-35
10-8-61	Hou	L	12-22	9-21-69	Buff	W	17-3	9-18-94	Hou	L	7-15
10-29-61	Buff	W	28-16	10-5-69	Hou	W	28-14	12-24-95	Buff	W	28-17
9-9-62	Buff	W	28-23	12-12-71	Buff	W	20-14	11-23-97	Tenn	W	31-14
10-7-62	Hou	W	17-14	11-10-74	Buff	W	21-9	1-8-00	Tenn	W	22-16 (WC)
9-28-63	Buff	W	31-20	9-19-76	Buff	W	13-3	9-3-00	Buff	L	13-16
10-20-63	Hou	W	28-14	10-15-78	Hou	W	17-10	12-14-03	Tenn	W	28-26
10-11-64	Hou	L	17-48	9-25-83	Buff	L	13-30	12-24-06	Buff	W	30-29
11-1-64	Buff	L	10-24	11-10-85	Buff	L	0-20	11-15-09	Tenn	W	41-17
10-31-65	Buff	W	19-17	12-21-86	Hou	W	16-7	12-4-11	Buff	W	23-17
12-5-65	Hou	L	18-29	9-20-87	Buff	L	30-34	10-21-12	Buff	W	35-34
9-25-66	Buff	L	20-27	1-1-89	Buff	L	10-17 (Div)	10-11-15	Tenn	L	13-14
11-20-66	Hou	L	20-42	9-24-89	Hou	L	41-47 OT	10-7-18	Buff	L	12-13
9-17-67	Buff	W	20-3	11-26-90	Hou	W	27-24	10-6-19	Tenn	L	7-14
10-29-67	Hou	W	10-3	12-27-92	Hou	W	27-3	10-13-20	Tenn	W	42-16

10-18-21 Tenn W 34-31 Points: Titans 1,076, Bills 949 Longest Win Streak: 10 (1967-78) Longest Losing Streak: 3 (last 2015-19) At Nissan Stadium: 5-1 overall (1-0 post) At Ralph Wilson Stadium: 6-7 overall (0-2 postseason)

Site W/L Score

At New Era Field: 0-1 overall Series Sweeps: Titans (1962, 63, 67,

68, 69); Bills (1964, 66)



vs. CAROLINA PANTHERS

Regular Season: 3-3 (Home 1-2, Away 2-1) • Playoffs: 0-0

Date	Site	W/L	Score
11-24-96	Hou	L	6-31
10-19-03	Car	W	37-17
11-4-07	Tenn	W	20-7
11-13-11	Car	W	30-3
11-15-15	Tenn	L	10-27

Date	Site	W/L	Score
11-3-19	Car	L	20-30

Total Points: Titans 123, Panthers 115

Longest Win Streak: 3 (2003-11) Longest Losing Streak: 2 (2015-19) At Nissan Stadium: 1-1 At Bank of America Stadium: 2-1



vs. CHICAGO BEARS

Regular Season: 7-6 (Home 3-4, Away 4-2) • Playoffs: 0-0

Site	W/L	Score
Chi	L	14-35
Hou	W	47-0
Chi	W	10-6
Hou	L	7-20
Chi	W	33-28
	Chi Hou Chi Hou	Chi L Hou W Chi W Hou L

Date	Site	VV/L	Score	
12-7-92	Hou	W	24-7	
10-22-95	Chi	L	32-35	
10-25-98	Tenn	L	20-23	
11-14-04	Tenn	L	17-19 OT	
11-9-08	Chi	W	21-14	

C:4- \M//

Site	W/L	Score
Tenn	L	20-51
Chi	W	27-21
Tenn	W	24-17
	Tenn Chi	Chi W

Total Points: Titans 296, Bears 266 Longest Win Streak: 2 (last 1989-92) Longest Losing Streak: 3 (1995-04) At Nissan Stadium: 1-2

At Nissan Stadium: 1-2 At Soldier Field: 4-2



vs. CINCINNATI BENGALS Regular Season: 40-34-1 (Home 23-13-1, Away 17-21) • Playoffs: 0-1 (Home 0-0, Away 0-1)

Date	Site	W/L	Score	Date	Site	W/L	Score	Date	Site	W/L	Score	Date	Site	W/L	Score
11-3-68	Cin	W	27-17	9-28-80	Cin	W	13-10	1-6-91	Cin	L	14-41 (WC)	1-6-02	Tenn	1	21-23
11-9-69	Hou	т	31-31	10-26-80		W	23-3	9-8-91	Cin	w	30-7	10-27-02	Cin	W	30-24
10-4-70	Cin	w	20-13	10-20-00	Hou	W	17-10	10-27-91	Hou	W	35-3	10-27-02	Tenn	W	27-20
12-13-70		۷۷	20-13	11-1-81	Cin	۷۷	21-34		Cin	W	38-24	10-31-04	Tenn		23-31
		۱۸/				L								L	
10-31-71		W	10-6	9-12-82	Cin	L	6-27	10-25-92		W	26-10		Cin	L	6-35
11-21-71		L	13-28	1-2-83	Hou	L	27-35			W	28-12	9-14-08	Cin	W	24-7
10-29-72		L	7-30	11-6-83	Hou	L	14-55	11-14-93	Cin	W	38-3	11-6-11	Ten	L	17-24
12-17-72	Hou	L	17-61	11-20-83	Cin	L	10-38	9-25-94	Hou	W	20-13	9-21-14	Cin	L	7-33
9-23-73	Cin	L	10-24	10-7-84	Cin	L	3-13	11-13-94	Cin	L	31-34	11-12-17	Tenn	W	24-20
12-16-73	Hou	L	24-27	10-28-84	Hou	L	13-31	9-24-95	Cin	W	38-28	11-1-20	Cin	L	20-31
10-27-74	Cin	W	21-34	10-20-85	Hou	W	27-44	11-12-95	Hou	L	25-32				
11-17-74	Hou	W	20-3	12-1-85	Cin	L	27-45	10-6-96	Cin	W	30-27 OT	Total Poi	nts: Ti	tans 1	1,745, Benga
10-5-75	Hou	L	19-21	10-19-86	Cin	L	28-31	12-15-96	Hou	L	13-21	1,785			
11-30-75	Cin	L	19-23	11-9-86	Hou	W	32-28	10-12-97	Tenn	W	30-7	Longest 1	Win S	treak:	7 (last 1998
10-24-76	Hou	L	7-27	11-1-87	Cin	W	31-29	12-4-97	Cin	L	14-41	•			ak: 7 (1981-
11-14-76	Cin	L	27-31	12-27-87	Hou	W	21-17	9-6-98	Cin	W	23-14	At Nissar	,	_	`
10-30-77		Ī	10-13 OT	10-23-88		ï	21-44	10-18-98	Tenn	W	44-14	At Paul B	rown	Stadi	um: 4-3
12-18-77		W	21-16	12-11-88		W	41-6	9-12-99	Tenn		36-35				ns (1974, 79,
10-29-78		i	13-28	11-13-89		W	26-24	11-14-99	Cin	W	24-14		•		, 00); Benga
11-26-78		W	17-10	12-17-89		1	7-61	10-8-00	Cin	W	23-14	(1972, 73	, ,		, ,, ,
9-23-79	Cin	W	30-27 OT	10-14-90		W	48-17	12-10-00	Tenn	W	35-3	(1372, 73	, 13, 1	0, 02,	00, 04)
						٧V									
11-18-79	Hou	W	42-21	12-23-90	Cin	L	20-40	11-18-01	Cin	W	20-7				



vs. CLEVELAND BROWNS Regular Season: 31-36 (Home 14-20, Away 17-16) • Playoffs: 1-0 (Home 0-0, Away 1-0)

Date	Site	W/L	Score	Date	Site	W/L	Score	Date	Site	W/L	Score	Date	Site	W/L	Score
11-22-70	Clev	L	14-28	9-15-80	Clev	W	7-16	11-18-90	Clev	W	35-23	12-7-08	Tenn	W	28-9
12-7-70	Hou	L	10-21	11-30-80	Hou	L	14-17	12-9-90	Hou	W	58-14	10-2-11	Clev	W	31-13
9-19-71	Clev	L	0-31	9-13-81	Clev	W	9-3	11-17-91	Hou	W	28-24	10-5-14	Tenn	L	28-29
11-28-71	Hou	L	24-27	12-3-81	Hou	W	17-13	12-15-91	Clev	W	17-14	9-20-15	Clev	L	14-28
10-22-72	Hou	L	17-23	12-26-82	Hou	L	14-20	11-8-92	Hou	L	14-24	10-16-16	Tenn	W	28-26
11-5-72	Clev	L	0-20	10-30-83	Clev	L	19-25 OT	12-20-92	Clev	W	17-14	10-22-17	Clev	W	12-9
10-21-73	Clev	L	13-42	12-11-83	Hou	W	27-34	11-21-93	Clev	W	27-20	9-8-19	Clev	W	43-13
11-11-73	Hou	L	13-23	11-25-84	Clev	L	10-27	12-12-93	Hou	W	19-17	12-6-20	Tenn	L	35-41
9-22-74	Clev	L	7-20	12-16-84	Hou	L	20-27	10-13-94	Hou	L	8-11				
12-15-74	Hou	W	24-28	10-13-85	Hou	L	6-21	11-27-94	Clev	L	10-34				
10-12-75	Clev	W	10-40	12-15-85	Clev	L	21-28	9-17-95	Hou	L	7-14	Total Poi	nts: Ti	tans 1	I,368, Browns
12-21-75	Hou	W	10-21	9-14-86	Hou	L	20-23	11-5-95	Clev	W	37-10	1,364			
11-7-76	Hou	L	7-21	11-30-86	Clev	L	10-13 OT	9-19-99	Tenn	W	26-9	Longest	Win S	treak:	: 6 (1995-01)
12-5-76	Clev	L	10-13	10-11-87	Clev	W	15-10	11-28-99	Clev	W	33-21	Longest	Losing	g Stre	ak: 9 (1970-74)
10-16-77	Hou	L	23-24	11-22-87	Hou	L	7-40	11-19-00	Tenn	W	24-10	At Nissaı	ո Stad	ium:	4-4
12-11-77	Clev	W	15-19	11-7-88	Hou	W	24-17	12-17-00	Clev	W	24-0	At FirstE	nergy	Stadi	um: 6-2
10-1-78	Clev	W	13-16	12-18-88	Clev	L	23-28	12-2-01	Clev	W	31-15	Series Sv	veeps	: Titar	ns (1975, 78, 81,
11-5-78	Hou	W	10-14	12-24-88	Clev	W	24-23 (WC)	12-30-01	Tenn	L	38-41	90, 91, 93	3, 99, 0	00); Bi	rowns (1970, 71,
9-30-79	Hou	W	31-10	10-29-89	Clev	L	17-28	9-22-02	Tenn	L	28-31 OT	72, 73, 76	6, 84, 8	5, 86	, 89, 94)
12-2-79	Clev	L	7-14	12-23-89	Hou	L	20-24	11-6-05	Clev	L	14-20				



vs. DALLAS COWBOYS

Regular Season: 7-8 (Home 2-5, Away 5-3) • Playoffs: 0-0

Date	Site	W/L	Score	Date	Site	W/L	Score
12-20-70	Dal	L	10-52	11-27-97	Dal	W	27-14
11-24-74	Hou	L	0-10	12-25-00	Tenn	W	31-0
11-22-79	Dal	W	30-24	9-15-02	Dal	L	13-21
12-13-82	Hou	L	7-37	10-1-06	Tenn	L	14-45
9-29-85	Hou	L	10-17	10-10-10	Dal	W	34-27
11-24-88	Dal	W	25-17	9-14-14	Tenn	L	10-26
11-10-91	Hou	W	26-23 OT	11-5-18	Dal	W	28-14
9-11-94	Dal	- 1	17-20				

Total Points: Titans 282, Cowboys 347
Longest Win Streak: 2 (last 1997-00)

Longest Losing Streak: 2 (last 2002-06)

At Nissan Stadium: 1-1 At AT&T Stadium: 2-0



vs. DENVER BRONCOS

Regular Season: 23-16-1 (Home 15-6, Away 8-10-1) • Playoffs: 1-2 (Home 1-0, Away 0-2)

~~	20															
Date	Site	W/L	Score	Date	Site	W/L	Score	Date	Site	W/L	Score	Date	Site	W/L	Score	
11-6-60	Den	W	45-25	10-1-67	Hou	W	10-6	10-6-85	Den	L	20-31	9-14-20	Den	W	16-14	
11-20-60	Hou	W	20-10	11-12-67	Den	W	20-18	10-4-87	Den	W	40-10					
11-5-61	Den	W	55-13	11-17-68	Hou	W	38-17	1-10-88	Den	L	10-34 (Div)	Total Po	ints: Tita	ans 1	,056, Brond	cos
11-26-61	Hou	W	45-14	10-26-69	Hou	W	24-21	10-6-91	Hou	W	42-14	947				
10-21-62	Den	L	10-20	11-16-69	Den	Τ	20-20	1-4-92	Den	L	24-26 (Div)	Longest	Win St	reak:	5 (1962-65	5)
12-2-62	Hou	W	34-17	11-29-70	Hou	W	31-21	10-18-92	Den	L	21-27	Longest	Losing	Strea	ak: 3 (1972	2-74,
9-14-63	Hou	W	14-20	9-17-72	Den	L	17-30	11-26-95	Hou	W	42-33	2004-10)				
10-13-63	Den	W	33-24	10-14-73	Hou	L	20-48	12-25-04	Tenn	L	16-37	At Nissa	n Stadi	um: 2	2-2	
9-27-64	Den	W	38-17	12-8-74	Den	L	14-38	11-19-07	Den	L	20-34	At Empo	wer Fie	eld at	Mile High:	: 1-3
12-20-64	Hou	W	34-15	10-10-76	Hou	W	17-3	10-3-10	Tenn	L	20-26	Series S	weeps:	Titan	s (1960, 61	1, 63,
10-17-65	Den	L	17-28	12-4-77	Hou	L	14-24	9-25-11	Tenn	W	17-14	64, 67, 6	8); Bron	icos (1	1965)	
11-14-65	Hou	L	21-31	12-23-79	Hou	W	13-7 (WC)	12-8-13	Den	L	28-51					
9-3-66	Hou	W	45-7	11-2-80	Den	W	20-16	12-11-16	Ten	W	13-10					
10-2-66	Den	L	38-40	10-9-83	Hou	L	14-26	10-13-19	Den	L	0-16					
												The state of the s				

vs. DETROIT LIONS

Regular Season: 10-3 (Home 6-2, Away 4-1) • Playoffs: 0-0

Date	Site	W/L	Score	Date	Site	W/L	Score
10-17-71	Hou	L	7-31	12-10-95	Hou	L	17-24
10-26-75	Hou	W	24-8	10-21-01	Det	W	27-24
11-13-83	Hou	W	27-17	1-2-05	Tenn	W	24-19
10-5-86	Det	L	13-24	11-27-08	Det	W	47-10
11-5-89	Hou	W	35-31	9-23-12	Tenn	W	44-41 OT
11-26-92	Det	W	24-21	9-18-16	Det	W	16-15

Site W/L Score 12-20-20 Ten W 46-25

Total Points: Titans 351, Lions 290 Longest Win Streak: 6 (2001-20) Longest Losing Streak: 1 (last 1995) At Nissan Stadium: 3-0

At Ford Field: 2-0



vs. GREEN BAY PACKERS

Regular Season: 7-6 (Home 3-3, Away 4-3) • Playoffs: 0-0

Date	Site	W/L	Score
11-19-72	Hou	L	10-23
9-25-77	GB	W	16-10
12-14-80	GB	W	22-3
9-4-83	Hou	L	38-41 OT
9-7-86	GB	W	31-3
12-13-92	Ноп	- 1	14-16

Site W/L Score Date 12-20-98 GB 22-30 1 12-16-01 Tenn W 26-20 10-11-04 GB W 48-27 11-02-08 Tenn W 19-16 OT 12-23-12 GB L 7-55 11-13-16 Tenn W 47-25

Site W/L Score 12-27-20 GB I 14-40

Total Points: Titans 314, Packers

309

Longest Win Streak: 3 (last 2001-08) Longest Losing Streak: 2 (1992-98)

At Nissan Stadium: 3-0 At Lambeau Field: 4-3



vs. HOUSTON TEXANS

Regular Season: 21-18 (Home 12-8, Away 9-10) • Playoffs: 0-0

Date	Site	W/L	Score	Date	Site	W/L	Score	Date	Site	W/L	Score	Total Points: Titans 832, Texans 939
11-10-02	Tenn	W	17-10	12-14-08	Hou	L	12-13	11-1-15	Hou	L	6-20	Longest Win Streak: 7 (2005-08)
12-29-02	Hou	W	13-3	9-20-09	Tenn	L	31-34	12-27-15	Tenn	L	6-34	Longest Losing Streak: 5 (2014-16)
10-12-03	Tenn	W	38-17	11-23-09	Hou	W	20-17	10-2-16	Hou	L	20-27	At Nissan Stadium: 12-8
12-21-03	Hou	W	27-24	11-28-10	Hou	L	0-20	1-1-17	Tenn	W	24-17	At NRG Stadium: 9-10
10-17-04	Tenn	L	10-20	12-19-10	Tenn	W	31-17	10-1-17	Hou	L	14-57	Series Sweeps: Titans (2002, 03, 05,
11-28-04	Hou	L	21-31	10-23-11	Tenn	L	7-41	12-3-17	Tenn	W	24-13	06, 07, 20); Texans (2004, 12, 14, 15)
10-9-05	Hou	W	34-20	1-1-12	Hou	W	23-22	9-16-18	Tenn	W	20-17	
12-11-05	Tenn	W	13-10	9-30-12	Hou	L	14-38	11-26-18	Hou	L	17-34	
10-29-06	Tenn	W	28-22	12-2-12	Tenn	L	10-24	12-15-19	Tenn	L	21-24	
12-10-06	Hou	W	26-20 OT	9-15-13	Hou	L	24-30 OT	12-29-19	Hou	W	35-14	
10-21-07	Hou	W	38-36	12-29-13	Tenn	W	16-10	10-18-20	Tenn	W	42-36 OT	
12-2-07	Tenn	W	28-20	10-26-14	Tenn	L	16-30	1-3-21	Hou	W	41-38	
9-21-08	Tenn	W	31-12	11-30-14	Hou	L	21-45	11-21-21	Tenn	L	13-22	



vs. INDIANAPOLIS COLTS

Regular Season: 19-35 (Home 9-16, Away 10-19) • Playoffs: 1-0 (Home 0-0, Away 1-0)

Date	Site	W/L	Score	Date	Site	W/L	Score	Date	Site	W/L	Sco	re	re Date	re Date Site	re Date Site W/I	re Date Site W/L	re Date Site W/L S	re Date Site W/L Scor	re Date Site W/L Score	re Date Site W/L Score
10-11-70	Hou	L	20-24	12-7-03	Tenn	L	27-29	12-9-12	Ind	L	23-27		10-31-21	10-31-21 Ind	10-31-21 Ind W	10-31-21 Ind W	10-31-21 Ind W 3	10-31-21 Ind W 34-3	10-31-21 Ind W 34-31 OT	10-31-21 Ind W 34-31 OT
11-4-73	Balt	W	31-27	9-19-04	Tenn	L	17-31	11-14-13	Tenn	L	27-30									
11-1-76	Balt	L	14-38	12-5-04	Ind	L	24-51	12-1-13	Ind	L	14-22									
10-14-79	Balt	W	28-16	10-2-05	Tenn	L	10-31	9-28-14	Ind	L	17-41		Total Poi	Total Points: T	Total Points: Titans	Total Points: Titans 1	Total Points: Titans 1,1	Total Points: Titans 1,128,	Total Points: Titans 1,128, Colt	Total Points: Titans 1,128, Colts
9-21-80	Hou	W	21-16	12-4-05	Ind	L	3-35	12-28-14	Tenn	L	10-27		1,511	1,511	1,511	1,511	1,511	1,511	1,511	1,511
12-18-83	Balt	L	10-20	10-8-06	Ind	L	13-14	9-27-15	Tenn	L	33-35		Longest	Longest Win S	Longest Win Strea	Longest Win Streak:	Longest Win Streak: 3	Longest Win Streak: 3 (cu	Longest Win Streak: 3 (current	Longest Win Streak: 3 (current; la
9-9-84	Hou	L	21-35	12-3-06	Tenn	W	20-17	1-3-16	Ind	L	24-30		1999-02)	1999-02)	1999-02)	1999-02)	1999-02)	1999-02)	1999-02)	1999-02)
12-22-85	Ind	L	16-34	9-16-07	Tenn	L	20-22	10-23-16	Tenn	L	26-34		Longest	Longest Losin	Longest Losing St	Longest Losing Stre	Longest Losing Streak	Longest Losing Streak: 11	Longest Losing Streak: 11 (20	Longest Losing Streak: 11 (2011
11-23-86	Hou	W	31-17	12-30-07	Ind	W	16-10	11-20-16	Ind	L	17-24		16)	16)	16)	16)	16)	16)	16)	16)
11-29-87	Ind	L	27-51	10-27-08	Tenn	W	31-21	10-16-17	Tenn	W	36-22		At Nissai	At Nissan Stac	At Nissan Stadium	At Nissan Stadium: 6	At Nissan Stadium: 6-	At Nissan Stadium: 6-14	At Nissan Stadium: 6-14	At Nissan Stadium: 6-14
9-4-88	Ind	W	17-14 OT	12-28-08	Ind	L	0-23	11-26-17	Ind	W	20-16		At RCA D	At RCA Dome:	At RCA Dome: 5-8	At RCA Dome: 5-8	At RCA Dome: 5-8	At RCA Dome: 5-8	At RCA Dome: 5-8	At RCA Dome: 5-8
9-23-90	Hou	W	24-10	10-11-09	Tenn	L	9-31	11-18-18	Ind	L	10-38		At Lucas	At Lucas Oil S	At Lucas Oil Stadio	At Lucas Oil Stadiun	At Lucas Oil Stadium:	At Lucas Oil Stadium: 4-1	At Lucas Oil Stadium: 4-10	At Lucas Oil Stadium: 4-10
9-13-92	Ind	W	20-10	12-06-09	Ind	L	17-27	12-30-18	Tenn	L	17-33		Series Sv	Series Sweeps	Series Sweeps: Tita	Series Sweeps: Titan	Series Sweeps: Titans	Series Sweeps: Titans (200	Series Sweeps: Titans (2002, 1	Series Sweeps: Titans (2002, 17,
9-4-94	Ind	L	21-45	12-9-10	Tenn	L	28-30	9-15-19	Tenn	L	17-19		21); Colts	21); Colts (2003	21); Colts (2003, 04	21); Colts (2003, 04, 0	21); Colts (2003, 04, 05	21); Colts (2003, 04, 05, 09	21); Colts (2003, 04, 05, 09, 10,	21); Colts (2003, 04, 05, 09, 10, 12
1-16-00	Ind	W	19-16 (Div)	1-2-11	Ind	L	20-23	12-1-19	Ind	W	31-17		13, 14, 15	13, 14, 15, 16,	13, 14, 15, 16, 18)	13, 14, 15, 16, 18)	13, 14, 15, 16, 18)	13, 14, 15, 16, 18)	13, 14, 15, 16, 18)	13, 14, 15, 16, 18)
11-3-02	Ind	W	23-15	10-30-11	Tenn	W	27-10	11-12-20	Tenn	L	17-34					·				
12-8-02	Tenn	W	27-17	12-18-11	Ind	L	13-27	11-29-20	Ind	W	45-26									
9-14-03	Ind	L	7-33	10-28-12	Tenn	L	13-19 OT	9-26-21	Tenn	W	25-16									



vs. JACKSONVILLE JAGUARS Regular Season: 33-21 (Home 18-9, Away 15-12) • Playoffs: 1-0 (Home 0-0, Away 1-0)

Date	Site	W/L	Score	Date	Site	W/L	Score	Date	Site	W/L	Score
9-3-95	Jax	W	10-3	10-28-03	Jax	W	30-17	12-24-11	Tenn	W	23-17
10-1-95	Hou	L	17-16	11-16-03	Tenn	W	10-3	11-25-12	Jax	L	19-24
9-8-96	Jax	W	34-27	9-26-04	Tenn	L	15-12	12-30-12	Tenn	W	38-20
12-8-96	Hou	L	17-23	11-21-04	Jax	W	18-15	11-10-13	Tenn	L	27-29
11-2-97	Tenn	L	24-30	11-20-05	Tenn	L	28-31	12-22-13	Jax	W	20-16
11-16-9	7 Jax	L	9-17	1-1-06	Jax	L	13-40	10-12-14	Tenn	W	16-14
9-27-98	Tenn	L	22-27	11-5-06	Jax	L	7-37	12-18-14	Jax	L	13-21
12-13-9	3 Jax	W	16-13	12-17-06	Tenn	W	24-17	11-19-15	Jax	L	13-19
9-26-99	Jax	W	20-19	9-9-07	Jax	W	13-10	12-6-15	Tenn	W	42-39
12-26-9	9 Tenn	W	41-14	11-11-07	Tenn	L	13-28	10-27-16	Tenn	W	36-22
1-23-00	Jax	W	33-14 (Champ)	9-7-08	Tenn	W	17-10	12-24-16	Jax	L	17-38
10-16-0) Tenn	W	27-13	11-16-08	Jax	W	24-14	9-17-17	Jax	W	37-16
11-26-0) Jax	L	13-16	10-4-09	Jax	L	17-37	12-31-17	Tenn	W	15-10
9-23-01	Jax	L	6-13	11-1-09	Tenn	W	30-13	9-23-18	Jax	W	9-6
11-4-01	Tenn	W	28-24	10-18-10	Jax	W	30-3	12-6-18	Tenn	W	30-9
10-13-0	2 Tenn	W	23-14	12-5-10	Tenn	L	6-17	9-19-19	Jax	L	7-20
12-22-0	2 Jax	W	28-10	9-11-11	Jax	L	14-16	11-24-19	Tenn	W	42-20



vs. KANSAS CITY CHIEFS Regular Season: 24-27 (Home 14-10, Away 10-17) • Playoffs: 1-3 (Home 0-2, Away 1-1)

_															
Date	Site	W/L	Score	Date	Site	W/L	Score	Date	Site	W/L	Score	Date	Site	W/L	Score
-16-60	Hou	W	20-10	10-22-67	KC	W	24-19	11-03-85	Hou	W	23-20	12-26-10	KC	L	14-34
2-04-60	Dal	L	0-24	9-09-68	Hou	L	21-26	9-21-86	KC	L	13-27	10-6-13	Tenn	L	17-26
-01-61	Dal	L	21-26	11-28-68	KC	L	10-24	10-09-88	Hou	W	7-6	9-7-14	KC	W	26-10
0-22-61	Hou	W	38-7	10-12-69	KC	L	0-24	11-26-89	KC	L	0-34	12-18-16	KC	W	19-17
-28-62	Hou	L	7-31	11-08-70	KC	L	9-24	12-16-90	KC	W	27-10	1-6-18	KC	W	22-21 (W
-04-62	Dal	W	14-6	9-26-71	Hou	L	16-20	9-16-91	Hou	W	17-7	11-10-19	Tenn	W	35-32
2-23-62	Hou	L	17-20 (AFL	11-18-73	KC	L	14-38	9-20-92	Hou	W	23-20	1-19-20	KC	L	24-35 (Ch
			Champ)	9-29-74	Hou	L	7-17	9-12-93	Hou	W	30-0	10-24-21	Tenn	W	27-3
-06-63	KC	L	7-28	11-02-75	KC	W	17-13	1-16-94	Hou	L	20-28 (Div)				
)-27-63	Hou	W	28-7	11-27-77	Hou	W	34-20	12-18-94	KC	L	9-31	Total Poi	nts: Ti	tans 1	1,029, Chief
0-04-64	KC	L	7-28	9-10-78	KC	W	20-17	11-19-95	KC	L	13-20	1,188			
-22-64	Hou	L	19-28	9-16-79	Hou	W	20-6	9-01-96	Hou	L	19-20	Longest	Win S	treak	: 4 (last 201
)-24-65	Hou	W	38-36	10-12-80	KC	L	20-21	9-10-00	Ten	W	17-14	Longest	Losin	g Stre	eak: 7 (196
1-28-65	KC	L	21-52	11-15-81	KC	L	10-23	12-13-04	Ten	L	38-49	At Nissa	n Stad	lium:	3-2
0-30-66	KC	L	23-48	10-23-83	Hou	L	10-13	12-16-07	KC	W	26-17	At Arrow	head	Stadi	um: 9-9
-09-67	Hou	L	20-25	11-11-84	KC	W	17-16	10-19-08	KC	W	34-10				



vs. LAS VEGAS RAIDERS

Regular Season: 21-26 (Home 15-14, Away 6-12) • Playoffs: 0-4 (Home 0-0, Away 0-4)

1	1												
Date	Site	W/L	Score	Date	Site	W/L	Score	Date	Site	W/L	Score	Date	Site W/L Score
9-11-60	Oak	W	37-22	9-29-68	Hou	L	15-24	11-19-89	Hou	W	23-7	12-8-19	Oak W 42-21
9-25-60	Hou	L	13-14	9-14-69	Oak	L	17-21	9-1-91	Hou	W	47-17		
9-9-61	Hou	W	55-0	12-21-69	Oak	L	7-56 (AFL Div)	10-30-94	LA	L	14-17	Total Po	ints: Titans 1,153, Raiders
12-17-61	Oak	W	47-16	11-14-71	Oak	L	21-41	8-31-97	Tenn	W	24-21 OT	1,221	
11-11-62	Oak	W	28-20	10-9-72	Hou	L	0-34	12-9-99	Tenn	W	21-14	Longest	Win Streak: 4 (1961-62)
12-9-62	Hou	W	32-17	12-2-73	Hou	L	6-17	12-22-01	Oak	W	13-10	Longest	Losing Streak: 9 (1966-73)
9-7-63	Hou	L	13-24	12-14-75	Hou	W	27-26	9-29-02	Oak	L	25-52	At Nissa	n Stadium: 4-4
12-22-63	Oak	L	49-52	9-26-76	Hou	L	13-14	1-19-03	Oak	L	24-41 (Champ)	At Oakla	and Alameda Coliseum:
9-19-64	Hou	W	42-28	11-13-77	Oak	L	29-34	9-7-03	Tenn	W	25-20	3-11	
11-15-64	Oak	L	10-20	10-8-78	Oak	L	17-21	12-19-04	Oak	L	35-40	At Allegi	iant Stadium: 0-0
9-26-65	Oak	L	17-21	11-11-79	Hou	W	31-17	10-30-05	Tenn	L	25-34	Series S	weeps: Titans (1961,62);
11-7-65	Hou	L	21-33	12-28-80	Oak	L	7-27 (WC)	10-28-07	Tenn	W	13-9	Raiders ((1963, 65)
9-10-66	Hou	W	31-0	11-8-81	Hou	W	17-16	9-12-10	Tenn	W	38-13		
11-6-66	Oak	L	23-38	9-11-83	LA	L	6-20	11-24-13	Oak	W	23-19		
12-10-67	Hou	L	7-19	9-2-84	Hou	L	14-24	11-29-15	Tenn	L	21-24		
12-31-67	Oak	L	7-40 (AFL	10-26-86	Hou	L	17-28	9-25-16	Tenn	L	10-17		
			Champ)	9-11-88	Hou	W	38-35	9-10-17	Tenn	L	16-26		



vs. LOS ANGELES CHARGERS Regular Season: 15-27-1 (Home 12-9, Away 3-18-1) • Playoffs: 3-1 (Home 1-0, Away 2-1)

Date	Site	W/L	Score	Date	Site	W/L	Score	Date	Site	W/L	Score	Total Points: Titans 1,001, Chargers
9-18-60	Hou	W	38-28	9-24-67	SD	L	3-13	9-30-90	SD	W	17-7	1,158
11-13-60	LA	L	21-24	12-16-67	Hou	W	17-24	9-27-92	Hou	W	27-0	Longest Win Streak: 4 (1961-62,
1-1-61	Hou	W	24-16 (AFL	9-21-68	SD	L	14-30	9-19-93	SD	L	17-18	1987-92)
			Champ)	11-27-69	Hou	L	17-21	9-13-98	Tenn	L	7-13	Longest Losing Streak: 9 (1993-
9-24-61	SD	L	24-34	10-25-70	SD	Τ	31-31	10-3-04	SD	L	17-38	2012)
12-3-61	Hou	W	33-13	12-19-71	Hou	W	49-33	9-17-06	SD	L	7-40	At Nissan Stadium: 2-2
12-24-61	SD	W	10-3 (AFL	11-26-72	SD	L	20-34	12-9-07	Tenn	L	17-23 OT	At Qualcomm Stadium: 3-13-1
			Champ)	9-15-74	Hou	W	21-14	1-6-08	SD	L	6-17 (WC)	At StubHub Center: 0-0
9-23-62	SD	W	42-17	9-28-75	Hou	W	33-17	12-25-09	Tenn	L	17-42	At SoFi Stadium: 0-0
11-25-62	Hou	W	33-27	10-17-76	SD	L	27-30	10-31-10	SD	L	25-33	*At Wembley Stadium: 0-1
12-1-63	SD	L	0-27	12-17-78	Hou	L	24-45	9-16-12	SD	L	10-38	Series Sweeps: Titans (1962); Char-
12-15-63	Hou	L	14-20	12-29-79	SD	W	17-14 (Div)	9-22-13	Tenn	W	20-17	gers (1963, 64, 65)
9-12-64	SD	L	21-27	9-16-84	SD	L	14-31	11-6-16	SD	L	35-43	
10-25-64	Hou	L	17-20	11-24-85	Hou	W	37-35	10-21-18	LA*	L	19-20	
10-3-65	SD	L	14-31	12-7-86	SD	L	0-27	10-20-19	Tenn	W	23-20	
12-12-65	Hou	L	26-37	12-6-87	Hou	W	33-18					
12-4-66	Hou	L	22-28	9-17-89	SD	W	34-27					



vs. LOS ANGELES RAMS

Regular Season: 6-7 (Home 3-4, Away 3-3) • Playoffs: 0-1 (Neutral Site 0-1)

Date	Site	W/L	Score	Date	Site	W/L	Score	Total Points: Titans 314, Rams 285
10-7-73	Hou	L	26-31	10-31-99	Tenn	W	24-21	Longest Win Streak: 2 (2009-13)
9-24-78	Hou	L	6-10	1-30-00	Atl	L	16-23 (SB 34)	Longest Losing Streak: 2 (last
9-6-81	LA	W	27-20	9-25-05	St.L	L	27-31	2000-05)
12-9-84	LA	L	16-27	12-13-09	Tenn	W	47-7	At Nissan Stadium: 2-1
9-13-87	Hou	W	20-16	11-3-13	StL	W	28-21	At Edward Jones Dome: 1-1
11-4-90	LA	L	13-17	12-24-17	Tenn	L	27-23	At L.A. Memorial Coliseum: 0-0
9-26-93	Hou	L	28-13	11-7-21	LAR	W	28-16	At SoFi Stadium: 1-0
								I control of the cont



vs. MIAMI DOLPHINS Regular Season: 16-21 (Home 8-8, Away 8-13) • Playoffs: 1-0 (Home 0-0, Away 1-0)

Date	Site	W/L	Score	Date	Site	W/L	Score	Date	Site	W/L	Score	Date	Site	W/L	Score
10-23-66	Hou	L	13-20	11-20-78	Hou	W	35-30	9-7-97	Mia	L	13-16 OT	10-8-17	Mia	L	10-16
12-18-66	Mia	L	28-29	12-24-78	Mia	W	17-9 (WC)	11-7-99	Mia	L	0-17	9-9-18	Mia	L	20-27
12-3-67	Hou	W	17-14	11-5-79	Mia	W	9-6	9-9-01	Tenn	L	23-31				
12-23-67	Mia	W	41-10	9-20-81	Hou	L	10-16	11-9-03	Tenn	W	31-7	Total Po	ints: Ti	tans 7	712, Dolphins
9-14-68	Mia	W	24-10	12-4-83	Hou	L	17-24	9-11-04	Mia	W	17-7	719			
10-6-68	Hou	L	7-24	10-14-84	Mia	L	10-28	12-24-05	Mia	L	10-24	Longest	Win S	treak:	3 (1967-68,
9-28-69	Hou	W	22-10	9-8-85	Hou	W	26-23	9-24-06	Mia	L	10-13	78-79)			
11-23-69	Mia	W	32-7	11-2-86	Mia	L	7-28	12-20-09	Tenn	W	27-24 OT	Longest	Losing	g Stre	ak: 5 (1992-0
9-27-70	Hou	L	10-20	10-1-89	Hou	W	39-7	11-14-10	Mia	L	17-29	At Nissa	n Stad	ium:	2-2
9-24-72	Mia	L	13-34	10-20-91	Mia	W	17-13	11-11-12	Mia	W	37-3	At Hard	Rock S	Stadiu	ım: 4-8
11-16-75	Hou	W	20-19	11-22-92	Mia	L	16-19	10-18-15	Tenn	L	10-38	Series S	weeps	: Titar	ns (1967, 69);
10-2-77	Mia	L	7-27	11-17-96	Hou	L	20-23	10-9-16	Mia	W	30-17	Dolphins	(1966))	



vs. MINNESOTA VIKINGS

Regular Season: 5-9 (Home 3-2, Away 2-7) • Playoffs: 0-0

s: Titans 219, Vikings 350
in Streak: 1 (last 2020)
sing Streak: 4 (1995-04)
Stadium: 1-0
me: 1-6
k Stadium: 1-0



vs. NEW ENGLAND PATRIOTS Regular Season: 16-24-1 (Home 11-7, Away 5-17-1) • Playoffs: 2-2 (Home 0-0, Away 2-2)

Date S	Site	W/L	Score	Date	Site	W/L	Score	Date	Site	W/L	Score	ī
11-25-60 N	1E	W	24-10	11-26-67	Hou	W	27-6	10-8-89	NE	L	13-23	
12-18-60 H	łou	W	37-21	10-13-68	NE	W	16-0	9-22-91	NE	L	20-24	
10-13-61 N	١E	Т	31-31	12-15-68	Hou	W	45-17	10-17-93	NE	W	28-14	
11-12-61 H	łou	W	27-15	11-2-69	NE	L	0-24	9-20-98	NE	L	16-27	
9-16-62 N	١E	L	21-34	12-14-69	Hou	W	23-27	12-16-02	Tenn	W	24-7	
11-18-62 H	łou	W	21-17	11-7-71	NE	L	20-28	10-5-03	NE	L	30-38	
11-1-63 N	١E	L	3-45	11-25-73	Hou	L	0-32	1-10-04	NE	L	14-17 (Div)	
12-8-63 H	łou	L	28-46	9-21-75	NE	W	7-0	12-31-06	Tenn	L	23-40	
11-6-64 N	١E	L	24-25	11-12-78	NE	W	26-23	10-18-09	NE	L	0-59	
11-29-64 H	łou	L	17-34	12-31-78	NE	W	31-14 (Div)	9-9-12	Tenn	L	13-34	
9-19-65 H	łou	W	10-31	11-10-80	Hou	W	38-34	12-20-15	NE	L	16-33	
12-18-65 N	١E	L	14-42	10-18-81	NE	L	10-38	1-13-18	NE	L	14-35 (Div)	
9-25-66 N	١E	L	21-27	11-28-82	NE	L	21-29	11-11-18	Tenn	W	34-10	
11-13-66 H	łou	L	14-38	10-18-87	Hou	L	7-21	1-4-20	NE	W	20-13 (WC)	
11-5-67 N	١E	L	7-18	9-25-88	Hou	W	31-6	11-28-21	NE	L	13-36	

Total Points: Titans 904, Patriots

Longest Win Streak: 4 (1975-80) Longest Losing Streak: 6 (2003-15) At Nissan Stadium: 2-2

At Gillette Stadium: 1-6 Series Sweeps: Titans (1960, 68);

atriots (1963, 64, 66)



vs. NEW ORLEANS SAINTS

Regular Season: 9-6-1 (Home 3-4-1, Away 6-2) • Playoffs: 0-0

Date	Site	W/L	Score	
10-3-71	Hou	Т	13-13	
10-3-76	NO	W	31-26	
12-10-78	NO	W	17-12	
11-22-81	Hou	L	24-27	
9-30-84	Hou	L	10-27	
12-13-87	NO	L	10-24	

Date	Site	W/L	Score
10-21-90	Hou	W	23-10
9-5-93	NO	L	21-33
11-10-96	NO	W	31-14
10-17-99	NO	W	24-21
9-21-03	Tenn	W	27-12
9-24-07	NO	W	31-14

Date	Site	W/L	Score
12-11-11	Tenn	L	17-22
11-8-15	NO	W	34-28 OT
12-22-19	Tenn	L	28-38
11-14-21	Tenn	W	23-21

Total Points: Titans 364, Saints 342 Longest Win Streak: 4 (1996-07) Longest Losing Streak: 3 (1981-87) At Nissan Stadium: 2-2

At Superdome: 6-2



vs. NEW YORK GIANTS

Regular Season: 6-6 (Home 3-3, Away 6-3) • Playoffs: 0-0

Date	Site	VV/L	Score	
9-16-73	NY	L	14-34	
12-5-82	NY	L	14-17	
12-8-85	Hou	L	14-35	
12-21-91	NY	L	20-24	
11-21-94	Hou	L	10-13	

Date	Site	W/L	Score
11-9-97	Tenn	W	10-6
10-1-00	Tenn	W	28-14
12-1-02	NY	W	32-29 OT
11-26-06	Tenn	W	24-21
9-26-10	NY	W	29-10

Date	Site	VV/L	Score	
12-7-14	Tenn	L	7-36	
12-16-18	NY	W	17-0	

Date

Total Points: Titans 219, Giants 239 Longest Win Streak: 5 (1997-10) Longest Losing Streak: 5 (1973-94)

At Nissan Stadium: 2-1 At Giants Stadium: 1-2 At MetLife Stadium: 2-0



vs. NEW YORK JETS

Regular Season: 24-20-1 (Home 18-7, Away 6-13-1) • Playoffs: 1-0 (Home 1-0, Away 0-0)

10-9-60	Hou	W	27-21	
10-23-60	NY	W	42-28	
11-19-61	Hou	W	49-13	
12-10-61	NY	W	48-21	
10-14-62	Hou	W	56-17	
12-15-62	NY	W	44-10	
9-22-63	NY	L	17-24	
11-10-63	Hou	W	31-27	
10-17-64	NY	L	21-24	
12-13-64	Hou	W	33-17	
9-12-65	Hou	W	27-21	
11-21-65	NY	L	14-41	
9-18-66	NY	- 1	13-52	

W 24-0

Site W/L Score

Date	Site	W/L	Score
10-15-67	NY	Τ	28-28
10-20-68	Hou	L	14-20
11-10-68	NY	L	7-26
10-20-69	NY	L	17-26
12-6-69	Hou	L	26-34
10-1-72	Hou	W	26-20
11-3-74	NY	W	27-22
9-18-77	Hou	W	20-0
10-28-79	Hou	W	27-24
11-23-80	NY	L	28-31 OT
9-27-81	NY	L	17-33
11-18-84	Hou	W	31-20
9-18-88	NY	L	3-45
10-28-90	Hou	L	12-17

10-13-91	NY	W	23-20
12-29-91	Hou	W	17-10 (WC)
1-2-94	Hou	W	24-0
12-24-94	Hou	W	24-10
12-17-95	Hou	W	23-6
12-1-96	NY	W	35-10
11-22-98	Tenn	L	3-24
12-1-03	NY	L	17-24
9-10-06	Tenn	L	16-23
12-23-07	Tenn	W	10-6
11-23-08	Tenn	L	13-34
9-27-09	NY	L	17-24
12-17-12	Tenn	W	14-10
10-6-13	Tenn	W	38-13

Site W/L Score

Site W/L Score 12-14-14 Tenn L 11-16 12-13-15 NYJ L 8-30 12-2-18 Tenn W 26-22 10-3-21 NYJ L 24-27 OT

Total Points: Titans 1,072, Jets 971 Longest Win Streak: 6 (last 1991-

Longest Losing Streak: 4 (1968-69) At Nissan Stadium: 4-3 At Giants Stadium: 2-3 At MetLife Stadium: 0-2 Series Sweeps: Titans (1960, 61,

62); Jets (1968, 69)



10-16-66 Hou

vs. PHILADELPHIA EAGLES

Regular Season: 5-7 (Home 3-3, Away 2-4) • Playoffs: 0-0

Date	Site	W/L	Score	
11-12-72	Hou	L	17-18	
12-16-79	Hou	L	20-26	
12-19-82	Phil	L	14-35	
10-2-88	Phil	L	23-32	
12-2-91	Hou	L	6-13	

Date	Site	W/L	Score
10-24-94	Phil	L	6-21
12-3-00	Phil	W	15-13
9-8-02	Tenn	W	27-24
11-19-06	Phil	W	31-13
10-24-10	Tenn	W	37-19

Date	Site	W/L	Score	
11-23-14	Phil	L	24-43	
9-30-18	Ten	W	26-23	

Total Points: Titans 246, Eagles 280 Longest Win Streak: 4 (2000-10) Longest Losing Streak: 6 (1972-94) At Nissan Stadium: 3-0

At Lincoln Financial Field: 1-1



Date

vs. PITTSBURGH STEELERS

Regular Season: 31-45 (Home 19-19, Away 12-26) • Playoffs: 1-3 (Home 1-1, Away 0-2)

Date	Site	VV/L	Score
9-20-70	Pitt	W	19-7
10-18-70	Hou	L	3-7
10-24-71	Pitt	L	16-23
12-5-71	Hou	W	29-3
10-15-72	Pitt	L	7-24
12-10-72	Hou	L	3-9
9-30-73	Hou	L	7-36
12-9-73	Pitt	L	7-33
10-6-74	Hou	L	7-13
12-1-74	Pitt	W	13-10
11-9-75	Pitt	L	17-24
11-24-75	Hou	L	9-32
11-21-76	Pitt	L	16-32
12-11-76	Hou	L	0-21
10-9-77	Hou	W	27-10
10-23-77	Pitt	L	10-27
10-23-78	Pitt	W	24-17
12-3-78	Hou	L	3-13
1-7-79	Pitt	L	5-34 (Champ)
9-9-79	Pitt	L	7-38
12-10-79	Hou	W	20-17
1-6-80	Pitt	L	13-27 (Champ)
9-7-80	Pitt	L	17-31

Site W/L Score

Date	Site	W/L	Score
12-4-80	Hou	W	6-0
10-26-81	Pitt	L	13-26
12-20-81	Hou	W	21-20
11-21-82	Hou	L	10-24
9-18-83	Hou	L	28-40
10-2-83	Pitt	L	10-17
11-4-84	Pitt	L	7-35
12-2-84	Hou	W	23-20 OT
9-22-85	Pitt	L	0-20
11-17-85	Hou	L	7-30
9-28-86	Hou	L	16-22 OT
11-16-86	Pitt	L	10-21
11-15-87	Pitt	W	23-3
12-20-87	Hou	W	24-16
10-16-88	Pitt	W	34-14
12-4-88	Hou	L	34-37
10-22-89	Hou	W	27-0
12-3-89	Pitt	W	23-16
12-31-89	Hou	L	26-23 OT (WC)
9-16-90	Pitt	L	9-20
12-30-90	Hou	W	34-14
11-24-91	Pitt	L	14-26
12-8-91	Hou	W	31-6

Date	Site	W/L	Score
9-6-92	Hou	L	24-29
11-1-92	Pitt	L	20-21
11-28-93	Hou	W	23-3
12-19-93	Pitt	W	26-17
10-3-94	Pitt	L	14-30
11-6-94	Hou	L	9-12 OT
9-10-95	Hou	L	17-34
12-3-95	Pitt	L	7-21
9-29-96	Pitt	L	16-30
10-20-96	Hou	W	23-13
9-28-97	Pitt	L	24-37
12-21-97	Tenn	W	16-6
11-1-98	Pitt	W	41-31
11-15-98	Tenn	W	23-14
11-21-99	Tenn	W	16-10
1-2-00	Pitt	W	47-36
9-24-00	Pitt	W	23-20
11-5-00	Tenn	W	9-7
10-29-01	Pitt	L	7-34
11-25-01	Tenn	L	24-34
11-17-02	Tenn	W	31-23
1-11-03	Tenn	W	34-31 OT (Div)
9-28-03	Pitt	W	30-13

Site	W/L	Score					
Pitt	L	7-34					
Tenn	W	31-14					
Pitt	L	10-13 OT					
Tenn	L	11-19					
Pitt	L	17-38					
Tenn	W	26-23					
Pit	W	16-9					
Tenn	L	24-27					
Pit	L	17-40					
Tenn	L	24-27					
Pit	L	13-19					
Total Points: Titans 1,406, Steelers 1,710 Longest Win Streak: 7 (1997-00) Longest Losing Streak: 5 (last 1994-96) At Nissan Stadium: 6-4 At Heinz Field: 2-6							
	Pitt Tenn Pitt Tenn Pit Tenn Pit Tenn Pit Tenn Pit Tenn Pit Win Si Losing	Pitt L Tenn W Pitt L Tenn L Pitt L Tenn W Pit W Tenn L Pit L Tenn L Pit L Tenn L Pit L Tenn L Win Streak: Losing Streen					

Series Sweeps: Titans (1987, 89, 93, 98, 99, 00); Steelers (1972, 73, 75, 76, 83, 85, 86, 92, 94, 95, 01)



vs. SAN FRANCISCO 49ERS

Regular Season: 5-9 (Home 2-5, Away 3-4) • Playoffs: 0-0

Date	Site	W/L	Score	Date	Site	W/L	Score	
11-15-70	Hou	L	20-30	10-7-90	Hou	L	21-24	
12-7-75	SF	W	27-13	12-25-93	SF	W	10-7	
9-17-78	Hou	W	20-19	10-27-96	Hou	L	9-10	
12-13-81	SF	L	6-28	10-3-99	SF	L	22-24	
10-21-84	Hou	L	21-34	11-27-05	Tenn	W	33-22	
11-8-87	SF	L	20-27	11-8-09	SF	W	34-27	

,,,,,,,,,,,,,,,,,,,,,,,,,,,,,,,,,,,,,,,	V V / L	Score
enn	L	17-31
F	L	23-25
		ite W/L enn L SF L

Total Points: Titans 283, 49ers 321 Longest Win Streak: 2 (1975-78, 2005-09)

Longest Losing Streak: 4 (1981-90) At Nissan Stadium: 1-1 At Candlestick Park: 3-3 At Levi's Stadium: 0-1



vs. SEATTLE SEAHAWKS

Regular Season: 7-10 (Home 4-3, Away 3-7) • Playoffs: 1-0 (Home 1-0, Away 0-0)

Date	Site	W/L	Score	Date	Site	W/L	Score	Date	Site	W/L	Score
11-20-77	Sea	W	22-10	11-13-88	Sea	L	24-27	11-29-98	Sea	L	18-20
10-21-79	Sea	L	14-34	12-2-90	Sea	L	10-13 OT	12-18-05	Tenn	L	24-28
10-5-80	Hou	L	7-26	11-7-93	Hou	W	24-14	1-3-10	Sea	W	17-13
10-11-81	Hou	W	35-17	12-11-94	Hou	L	14-16	10-13-13	Sea	L	13-20
9-19-82	Hou	W	23-21	11-3-96	Sea	L	16-23	9-24-17	Tenn	W	33-27
1-3-88	Hou	W	23-20 OT (WC)	10-5-97	Sea	L	13-16	9-19-21	Sea	W	33-30 (OT)

Total Points: Titans 363, Seahawks 375 Longest Win Streak: 3 (1981-87)

Longest Losing Streak: 5 (1994-05) At Nissan Stadium: 1-1 At CenturyLink Field: 1-1 At Lumen Field: 1-0



vs. TAMPA BAY BUCCANEERS

Regular Season: 10-2 (Home 8-0, Away 2-2) • Playoffs: 0-0

Date	Site	W/L	Score	
9-12-76	Hou	W	20-0	
10-19-80	Hou	W	20-14	
11-27-83	TB	L	24-33	
12-10-89	Hou	W	20-17	
10-29-95	Hou	W	19-7	
11-8-98	TB	W	31-22	

Date	Site	W/L	Score
10-14-01	Tenn	W	31-28 OT
12-28-03	Tenn	W	33-13
10-14-07	TB	L	10-13
11-27-11	Tenn	W	23-17
9-13-15	TB	W	42-14
10-27-19	Tenn	W	27-23

Total Points: Titans 300, Buccaneers Longest Win Streak: 5 (1989-03) Longest Losing Streak: 1 (1983, 2007)

At Nissan Stadium: 4-0

At Raymond James Stadium: 2-1

vs. WASHINGTON FOOTBALL TEAM

Regular Season: 7-6 (Home 4-2, Away 3-4) • Playoffs: 0-0

Date	Site W/L	Score	Date	Site	W/L	Score
10-10-71	Wash L	13-22	10-19-97	Tenn	W	28-14
10-19-75	Hou W	13-10	10-30-00	Wash	W	27-21
9-2-79	Wash W	29-27	10-6-02	Tenn	L	14-31
9-15-85	Wash L	16-13	10-15-06	Wash	W	25-22
10-30-88	Hou W	41-17	11-21-10	Tenn	L	16-19 OT
11-3-91	Wash L	13-16 OT	10-20-14	Wash	L	17-19

Site W/L Score Date 12-22-18 Tenn W 25-16 Total Points: Titans 258, Washington

At Fedex Field: 2-1

At Nissan Stadium: 1-2

Longest Win Streak: 2 (last 1997-00) Longest Losing Streak: 2 (2010-14)

TITANS ALL-TIME FIRST-ROUND DRAFT PICKS

Year	Pick	Player	Pos.	College	<u>Year</u>	Pick	Player	Pos.	College
2021	22	Caleb Farley	CB	Virginia Tech	1994	26	Henry Ford	DE	Arkansas
2020	29	Isaiah Wilson	Т	Georgia	1993	13	Brad Hopkins	Т	Illinois
2019	19	Jeffery Simmons	DT	Mississippi State	1992		(none)		
2018	22	Rashaan Evans	LB	Alabama	1991		(none)		
2017	5	Corey Davis	WR	Western Michigan	1990	15	Lamar Lathon	LB	Houston
	18	Adoree' Jackson	CB	Southern California	1989	23	David Williams	Т	Florida
2016	8	Jack Conklin	Т	Michigan State	1988	22	Lorenzo White	RB	Michigan State
2015	2	Marcus Mariota	QB	Oregon	1987	3	Alonzo Highsmith	RB	Miami (Fla.)
2014	11	Taylor Lewan	Т	Michigan		20	Haywood Jeffires	WR	North Carolina State
2013	10	Chance Warmack	G	Alabama	1986	3	Jim Everett	QB	Purdue
2012	20	Kendall Wright	WR	Baylor	1985	3	Ray Childress	DE	Texas A&M
2011	8	Jake Locker	QB	Washington		11	Richard Johnson	DB	Wisconsin
2010	16	Derrick Morgan	DE	Georgia Tech	1984	2	Dean Steinkuhler	Т	Nebraska
2009	30	Kenny Britt	WR	Rutgers	1983	9	Bruce Matthews	G	Southern California
2008	24	Chris Johnson	RB	East Carolina	1982	8	Mike Munchak	G	Penn State
2007	19	Michael Griffin	DB	Texas	1981		(none)		
2006	3	Vince Young	QB	Texas	1980		(none)		
2005	6	Pacman Jones	CB	West Virginia	1979		(none)		
2004		(none)			1978	1	Earl Campbell	RB	Texas
2003	28	Andre Woolfolk	CB	Oklahoma	1977	11	Morris Towns	Т	Missouri
2002	15	Albert Haynesworth	DT	Tennessee	1976		(none)		
2001		(none)			1975	6	Robert Brazile	LB	Jackson State
2000	30	Keith Bulluck	LB	Syracuse		15	Don Hardeman	RB	Texas A&M-Kingsville
1999	16	Jevon Kearse	DE	Florida	1974		(none)		
1998	16	Kevin Dyson	WR	Utah	1973	1	John Matuszak	DE	Tampa
1997	18	Kenny Holmes	DE	Miami (Fla.)		14	George Amundson	RB	Iowa State
1996	14	Eddie George	RB	Ohio State	1972	6	Greg Sampson	DE	Stanford
1995	3	Steve McNair	QB	Alcorn State	1971	3	Dan Pastorini	QB	Santa Clara



The Titans drafted Jeffery Simmons in the first round of the 2019 NFL Draft.

	TITANS ALL-TIME FIRST-ROUND DRAFT PICKS								
Year	Pick	Player	Pos.	College	Year	Pick	Player	Pos.	College
1970	14	Doug Wilkerson	G	North Carolina Central	1965		Lawrence Elkins	TE	Baylor
1969	15	Ron Pritchard	LB	Arizona State	1964		Scott Appleton	DT	Texas
1968		(none)			1963		Danny Brabham	LB	Arkansas
1967	5	George Webster	LB	Michigan State	1962		Ray Jacobs	DT	Howard Payne
	23	Tom Regner	G	Notre Dame	1961		Mlke Ditka	TE	Pittsburgh
1966		Tommy Nobis	LB	Texas	1960		Billy Cannon	HB	Loiusiana State

2021				
Rd.	Pick	Player	Pos.	College
1	22	Caleb Farley	CB	Virginia Tech
2	53	Dillon Radunz	Т	North Dakota State
3a	85	(Traded to Green Bay)		
3b	92	Monty Rice	ILB	Georgia
3c	100	Elijah Molden	CB	Washington
4a	109	Dez Fitzpatrick	WR	Louisville
4b	126	(Traded to Carolina)		
4c	135	Rashad Weaver	OLB	Pittsburgh
5	166	(Traded to Carolina)		
6a	185	(Traded to L.A. Chargers)		
6b	205	Racey McMath	WR	Louisiana State
6c	215	Brady Breeze	S	Oregon
7a	232	(Traded to Carolina)		
7b	249	(Traded to L.A. Rams)		

Draft Notes

General Manager: Jon Robinson

- 3b, 4c Picks acquired from Green Bay for 3a
- 3c Awarded as a compensatory selection
- 4a Pick acquired from Carolina for 4b, 5 and 7a
- 6a Pick acquired from Jacksonville in 2020 for OLB Kamalei Correa and 7b; traded to L.A. Chargers in 2020 for CB Desmond King II
- 6c Pick acquired from Kansas City in 2020 (see 2020, 7b)
- 7a Pick originally from Atlanta acquired from Miami for T Isaiah Wilson and a seventh-round choice in 2022; traded to Carolina with 4b and 5 for 4a
- 7b Pick and OLB Kamalei Correa traded to Jacksonville in 2020 for 6a

2	n	2	Λ
	U	Z	u
_	_	_	_

Rd.	Pick	Player	Pos.	College
1	29	Isaiah Wilson	Т	Georgia
2	61	Kristian Fulton	CB	Louisiana State
3	93	Darrynton Evans	RB	Appalachian State
4	135	(Traded to Miami)		
5	174	Larrell Murchison	DL	North Carolina State
6	208	(Traded to Green Bay)		
7a	224	Cole McDonald	QB	Hawaii
7b	237	(Traded to Kansas City)		
7c	243	Chris Jackson	DB	Marshall

Draft Notes

General Manager: Jon Robinson

- 4 Pick traded to Miami in 2019 (see 2019, 6a)
- 6 Pick traded to Green Bay in 2019 for OLB Reggie Gilbert
- 7a Pick acquired in a 2019 trade with Cleveland for WR Taywan Taylor
- 7b Pick acquired in a trade with Denver for DT Jurrell Casey and then traded to Kansas City for a sixth-round choice in 2021

Rd.	Pick	Player	Pos.	College
1	19	Jeffery Simmons	DT	Mississippi State
2	51	A.J. Brown	WR	Mississippi
3	82	Nate Davis	OL	Charlotte
4a	116	Amani Hooker	DB	lowa
4b	121	(Traded to N.Y. Jets)		
5a	157	(Traded to N.Y. Jets)		
5b	168	D'Andre Walker	OLB	Georgia
6a	188	David Long	LB	West Virginia
6b	191	(Traded to Baltimore)		
7	233	(Traded to Miami)		

Draft Notes

General Manager: Jon Robinson

- 4a, 5b Picks acquired in a trade with N.Y. Jets for 4b and 5a
- 6a Pick and QB Ryan Tannehill acquired in a trade with Miami for a seventh-round pick (233 overall) and a fourth-round pick in 2020
- 6b Pick acquired in a trade with Baltimore for LB Kamalei Correa

2018

Rd.	Pick	Player	Pos.	College
1a	22	Rashaan Evans	LB	Alabama
1b	25	(traded to Baltimore)		
2a	41	Harold Landry	OLB	Boston College
2b	57	(traded to Oakland)		
3	89	(traded to Oakland)		
4	125	(traded to Baltimore)		
5a	152	Dane Cruikshank	DB	Arizona
5b	162	(traded to Baltimore)		
6a	199	Luke Falk	QB	Washington State
6b	215	(acquired from Baltimore	e and trac	led back to Baltimore)
7	243	(traded to Kansas City)		

Draft Notes

General Manager: Jon Robinson

- 1a, 6b Picks acquired in a trade with Baltimore for 1b and 4 (6b later traded back to Baltimore)
- 2a Pick acquired in a trade with Oakland for 2b and 3
- 5a Pick acquired in a trade with Baltimore for 5b and 6b (6b originally traded from Baltimore to Tennessee before being traded back to Baltimore)
- 7 Pick traded to Kansas City in 2017 for defensive lineman David King

2017

Rd.	Pick	Player	Pos.	College
1a	5	Corey Davis	WR	Western Michigan
1b	18	Adoree' Jackson	CB	Southern California
2	52	(traded to Cleveland)		
3a	72	Taywan Taylor	WR	Western Kentucky
3b	83	(traded to New England)		
3с	100	Jonnu Smith	TE	Florida International
4	124	(Traded to New England)		
5a	155	Jayon Brown	LB	UCLA
5b	164	(Traded to Philadelphia)		
6a	200	(Traded to N.Y. Giants)		
6b	203	(Traded to Denver)		
6c	207	(Traded to Cincinnati)		
6d	214	(Traded to Philadelphia)		
6e	217	Corey Levin	OL	Chattanooga
7a	227	Josh Carraway	OLB	Texas Christian
7b	236	Brad Seaton	T	Villanova
7c	241	Khalfani Muhammad	RB	California

Draft Notes

General Manager: Jon Robinson

- 2 Pick traded to Cleveland during 2016 draft (see 2016, 1b)
- 3a, 6a Picks acquired in a trade with New England for 3b and 4
- 3c Compensatory selection; acquired in a trade with the Los Angeles Rams during the 2016 draft (see 2016, 1a)
- 5a Pick acquired in a trade with Philadelphia for 5b, 6d
- 6b Pick traded to Denver during 2016 draft (see 2016, 5b)
- 6c, 7c Picks acquired in a trade with the N.Y. Giants for 6a
- 6d Pick acquired in a trade with Atlanta in 2015 (see 2016, 6c)
- 6e, 7a Picks acquired in a trade with Cincinnati for 6c

2016

Rd.	Pick	Player	Pos.	College
1a	1	(traded to Los Angeles I	Rams)	_
1b	8	Jack Conklin	Т	Michigan State
1c	15	(traded to Cleveland)		
2a	33	Kevin Dodd	OLB	Clemson
2b	43	Austin Johnson	DL	Penn State
2c	45	Derrick Henry	RB	Alabama
3a	64	Kevin Byard	S	Middle Tennessee State

3b	76	(traded to Cleveland)		
4a	100	(traded to Philadelphia	1)	
4b	113	(traded to Los Angeles	Rams)	
5a	140	Tajae Sharpe	WŔ	Massachusetts
5b	157	LeShaun Sims	CB	Southern Utah
6a	176	(traded to Denver)		
6b	177	(traded to Los Angeles	Rams)	
6c	193	Sebastian Tretola	G	Arkansas
7a	222	Aaron Wallace	OLB	UCLA
7b	253	Kalan Reed	CB	Southern Mississippi

Draft Notes

General Manager: Jon Robinson

- 1b, 6a Picks acquired in a trade with Cleveland for 1c, 3b and a 2017 second-round choice
- 1c, 2b, 2c, 3b Picks and 2017 first-round and third-round choices acquired in a trade with the L.A. Rams for 1a, 4b and 6b
- 4b Pick acquired in a trade with Philadelphia for 4a and RB DeMarco Murray
- 5b, 7b Picks acquired in a trade with Denver for 6a and a 2017 sixth-round choice
- 6c Pick and a 2017 sixth-round choice acquired in 2015 from Atlanta for G Andy Levitre.

2015

Rd.	Pick	Player	Pos.	College
1	2	Marcus Mariota	QB	Oregon
2a	33	(traded to New York Giar	nts)	_
2b	40	Dorial Green-Beckham	WR	Oklahoma
3	66	Jeremiah Poutasi	OL	Utah
4a	100	Angelo Blackson	DE	Auburn
4b	108	Jalston Fowler	FB	Alabama
5	138	David Cobb	RB	Minnesota
6a	177	Deiontrez Mount	OLB	Louisville
6b	208	Andy Gallik	С	Boston College
7a	219	(traded to New England)		
7b	245	Tre McBride	WR	William & Mary

Draft Notes

General Manager: Ruston Webster

- 2b, 4b, 7 Picks acquired from New York Giants for 2a.
- \bullet 6b Pick acquired in 2014 from New England for LB Akeem Ayers and 7a.

2014

Rd.	Pick	Player	Pos.	College
1	11	Taylor Lewan	Т	Michigan
2a	42	(traded to Philadelphia)		
2b	54	Bishop Sankey	RB	Washington
3	77	(traded to San Francisco)		
4a	112	DaQuan Jones	DL	Penn State
4b	122	Marqueston Huff	DB	Wyoming
5	151	Avery Williamson	LB	Kentucky
6a	178	Zach Mettenberger	QB	Louisiana State
6b	186	(traded to Washington)		
7	228	(traded to Washington)		

Draft Notes

General Manager: Ruston Webster

- 2b, 4b Picks acquired in trade with Philadelphia for 2a.
- 3 Pick traded to San Francisco during 2013 draft (see 2013, 2a).
- 6a Pick acquired in trade with Washington for 6b and 7.

Rd.	Pick	Player	Pos.	College
1	10	Chance Warmack	G	Alabama
2a	34	Justin Hunter	WR	Tennessee
2b	40	(traded to San Francisco)	
3a	70	Blidi Wreh-Wilson	CB	Connecticut
3b	97	Zaviar Gooden	LB	Missouri
4	107	Brian Schwenke	С	California
5	142	Lavar Edwards	DE	Louisiana State

6a	176	(traded to Minnesota)		
6b	202	Khalid Wooten	CB	Nevada
7a	216	(traded to San Francisco)		
7b	248	Daimion Stafford	S	Nebraska

Draft Notes

General Manager: Ruston Webster

- 2a Pick acquired in trade with San Francisco for 2b, 7a and a third-round pick in 2014.
- 6a Pick traded to Minnesota in 2012 for a seventh-round pick in 2012.
- 3b, 6b, 7b Awarded as compensatory selections

2012

Rd.	Pick	Player	Pos.	College
1	20	Kendall Wright	WR	Baylor
2	52	Zach Brown	LB	North Carolina
3	82	Mike Martin	DT	Michigan
4	115	Coty Sensabaugh	CB	Clemson
5a	145	Taylor Thompson	TE	Southern Methodist
5b	155	(traded to Miami)		
6	190	Markelle Martin	S	Oklahoma State
7a	211	Scott Solomon	DE	Rice
7b	227	(traded to Miami)		

Draft Notes

General Manager: Ruston Webster

- 5a Pick acquired in trade with Miami for 5b and 7b
- \bullet 7a Pick acquired in trade with Minnesota for a sixth-round choice in 2013

2011

Rd.	Pick	Player	Pos.	College
1	8	Jake Locker	QB	Washington
2	39	Akeem Ayers	LB	UCLA
3	77	Jurrell Casey	DT	Southern California
4a	109	Colin McCarthy	LB	Miami (Fla.)
4b	130	Jamie Harper	RB	Clemson
5	142	Karl Klug	DL	Iowa
6	175	Byron Stingily	Т	Louisville
7a	212	Zach Clayton	DT	Auburn
7b	251	Tommie Campbell	DB	California (Pa.)

Draft Notes

General Manager: Mike Reinfeldt

• 4b, 7b - Awarded as compensatory selections

2010

Rd.	Pick	Player	Pos.	College
1	16	Derrick Morgan	DE	Georgia Tech
2	47	(traded to New England)		
3a	77	Damian Williams	WR	Southern California
3b	97	Rennie Curran	LB	Georgia
4a	104	Alterraun Verner	CB	UCLA
4b	111	(traded to Seattle)		
5	148	Robert Johnson	S	Utah
6a	176	Rusty Smith	QB	Florida Atlantic
6b	185	(traded to Seattle)		
6c	207	Myron Rolle	S	Florida State
7a	222	Marc Mariani	WR	Montana
7b	241	David Howard	DT	Brown

Draft Notes

General Manager: Mike Reinfeldt

- 3b, 6c, 7b Awarded as compensatory selections
- 2 Traded to New England in 2009 (see 2009 3a)
- 4a, 6a Picks acquired in trade with Seattle for RB LenDale White, DT Kevin Vickerson, 4b and 6b

2009

Rd.	Pick	Player	Pos.	College	
1	30	Kenny Britt	WR	Rutgers	
2	62	Sen'Derrick Marks	DT	Auburn	

3a 3b	89 94	Jared Cook Ryan Mouton	TE CB	South Carolina Hawaii
4a	130	Gerald McRath	LB	Southern Mississippi
4b	135	Troy Kropog	T/G	Tulane
5a	166	(Traded to Dallas)		
5b	173	Javon Ringer	RB	Michigan State
6a	203	Jason McCourty	CB	Rutgers
6b	206	Dominique Edison	WR	Stephen F. Austin
7a	239	Ryan Durand	G	Syracuse
7b	242	Nick Schommer	S	North Dakota State

Draft Notes

General Manager: Mike Reinfeldt

- 4b, 5b, 6b, 7b Awarded as compensatory selections
- 3a Pick acquired in trade with New England for second round pick in 2010
- 5a Pick traded to Dallas (see 2008 4c)

2008

Rd.	Pick	Player	Pos.	College
1	24	Chris Johnson	RB	East Carolina
2	54	Jason Jones	DL	Eastern Michigan
3	85	Craig Stevens	TE	California
4a	103	William Hayes	DE	Winston-Salem State
4b	124	(Traded to Washington)		
4c	126	Lavelle Hawkins	WR	California
4d	134	Stanford Keglar	LB	Purdue
5	157	(Traded to Washington)		
6	189	(Traded to Seattle)		
7	229	Cary Williams	CB	Washburn

Draft Notes

General Manager: Mike Reinfeldt

- 4d Awarded as compensatory selection
- 4a Pick acquired in trade with Washington for fourth round pick (#124 overall) and fifth round pick (#157 overall).
- 4b Traded to Washington (see 4a)
- 4c Pick acquired in trade with Dallas for Pacman Jones
- 5 Pick traded to Washington (see 4a)
- 6 Pick traded to Seattle for Bryce Fisher

2007

Rd.	Pick	Player	Pos.	College
1	19	Michael Griffin	S	Texas
2	50	Chris Henry	RB	Arizona
3	80	Paul Williams	WR	Fresno State
4a	115	Leroy Harris	G/C	North Carolina State
4b	128	Chris Davis	WR	Florida State
5	152	Antonio Johnson	DT	Mississippi State
6a	188	Joel Filani	WR	Texas Tech
6b	204	Jacob Ford	DE	Central Arkansas
6c	206	Ryan Smith	CB	Florida
7	223	Mike Otto	Т	Purdue

Draft Notes

General Manager: Mike Reinfeldt

- 4b Pick acquired in trade with Baltimore for Steve McNair in 2006.
- 6b Pick acquired in trade with San Diego for Billy Volek in 2006.
- $\,^{\bullet}$ 6c Pick acquired in trade with Indianapolis for seventh round pick (#238 overall) in 2006. That selection was originally obtained from Indianapolis for Rocky Calmus.

Rd.	Pick	Player	Pos.	College
1	3	Vince Young	QB	Texas
2a	39	(Traded to Philadelphia)		
2b	45	LenDale White	RB	Southern California
3	70	(Traded to Buffalo)		
4a	102	Calvin Lowry	S	Penn State
4b	116	Stephen Tulloch	LB	North Carolina State
5a	137	Terna Nande	LB	Miami (Ohio)
5b	169	Jesse Mahelona	DT	Tennessee
6	172	Jonathan Orr	WR	Wisconsin

7a	215	Cortland Finnegan	СВ	Samford
7b	238	(Traded to Indianapolis)		
7c	245	Spencer Toone	LB	Utah
7d	246	Quinton Ganther	RB	Utah

Draft Notes

General Manager: Floyd Reese

- 5b, 7c and 7d awarded as compensatory selections
- 2a Pick traded to Philadelphia (see 2b)
- 2b Pick acquired from Philadelphia along with 2006 fourth round pick (116 overall) for the Titans second round pick (39 overall)
- 3 Pick traded to Buffalo for RB Travis Henry in 2005
- 7b Pick acquired from Indianapolis for LB Rocky Calmus in 2005 and traded back to Indianapolis for sixth round selection in 2007

2005

Rd.	Pick	Player	Pos.	College
1	6	Adam Jones	CB	West Virginia
2a	37	(Traded to Detroit)		•
2b	41	Michael Roos	Т	Eastern Washington
3a	68	Courtney Roby	WR	Indiana
3b	96	Brandon Jones	WR	Oklahoma
4a	108	Vincent Fuller	S	Virginia Tech
4b	113	David Stewart	Т	Mississippi State
4c	136	Roydell Williams	WR	Tulane
5a	142	Damien Nash	RB	Missouri
5b	150	Daniel Loper	Т	Texas Tech
6	179	Bo Scaife	TE	Texas
7	218	Reynaldo Hill	CB	Florida

Draft Notes

General Manager: Floyd Reese

- 3b and 4c awarded as compensatory selections
- 2a Pick traded to Detroit (see 2b)
- 2b Pick acquired from Detroit along with 2005 fourth round pick (113 overall) for the Titans second round pick (37 overall)
- 4b Pick acquired from Detroit (see 2b)
- 5b Pick acquired from Kansas City for DE Carlos Hall

2004

Rd.	Pick	Player	Pos.	College
1	27	(Traded to Houston)		-
2a	40	Ben Troupe	TE	Florida
2b	42	Travis LaBoy	DE	Hawaii
2c	57	Antwan Odom	DE	Alabama
3a	71	Randy Starks	DT	Maryland
3b	92	Rich Gardner	CB	Penn State
4a	103	Bo Schobel	DE	Texas Christian
4b	124	Michael Waddell	CB	North Carolina
5a	138	Jacob Bell	G	Miami (Ohio)
5b	159	(Traded to Houston)		
5c	165	Robert Reynolds	LB	Ohio State
6	191	Troy Fleming	RB	Tennessee
7a	230	Jared Clauss	DT	lowa
7b	239	Eugene Amano	С	S.E. Missouri State
7c	241	Sean McHugh	TE	Penn State

Draft Notes

General Manager: Floyd Reese

- 5c, 7b, 7c awarded as compensatory selections
- 1 Pick traded to Houston (see 2a)
- 2a Pick acquired from Houston along with 2004 third round pick (71 overall), fourth round pick (103 overall) and fifth round pick (138 overall) for the Titans 2004 first round pick (27 overall) and fifth round pick (159 overall)
- 2b Pick acquired from New York Jets for WR Justin McCariens
- 3a Pick acquired in Houston trade (see 2a)
- 4a Pick acquired in Houston trade (see 2a)
- 5a Pick acquired in Houston trade (see 2a)
- 5b Pick traded to Houston (see 2a)

2003

_000				
Rd.	Pick	Player	Pos.	College
1	28	Andre Woolfolk	СВ	Oklahoma
2	60	Tyrone Calico	WR	Middle Tennessee State
3	93	Chris Brown	RB	Colorado
4	126	Rien Long	DT	Washington State
5a	154	Donnie Nickey	S	Ohio State
5b	164	(Traded to New England)		
6	201	(Traded to New England)		
7a	225	Todd Williams	Τ	Florida State
7b	243	(Traded to New England)		

Draft Notes

General Manager: Floyd Reese

- 5a Pick acquired from New England along with 2003 seventh round pick (225 overall) for the Titans 2003 fifth round pick (164 overall), sixth round pick (201 overall) and seventh round pick (243 overall)
- 5b Pick traded to New England (see 5a)
- 6 Pick traded to New England (see 5a)
- 7a Pick acquired in New England trade (see 5a)
- 7b Pick traded to New England (see 5a)

2002

Rd.	Pick	Player	Pos.	College
1a	14	(Traded to N.Y. Giants)		-
1b	15	Albert Haynesworth	DT	Tennessee
2	45	Tank Williams	S	Stanford
3	77	Rocky Calmus	LB	Oklahoma
4a	110	Mike Echols	CB	Wisconsin
4b	115	Tony Beckham	CB	Wisconsin-Stout
4c	133	Rocky Boiman	LB	Notre Dame
5	151	Jake Schifino	WR	Akron
6	187	Justin Hartwig	G	Kansas
7a	225	Darrell Hill	WR	Northern Illinois
7b	240	Carlos Hall	DE	Arkansas

Draft Notes

General Manager: Floyd Reese

- 4c awarded as compensatory selection
- 1a Pick traded to N.Y. Giants (see 1b)
- 1b Pick acquired from the New York Giants along with 2002 fourth round pick (115 overall) for the Titans 2002 first round pick (14 overall)
- 4b Pick acquired in Giants trade (see 1b)
- 7b Pick acquired from Green Bay for DT Rod Walker

2001

200 i				
Rd.	Pick	Player	Pos.	College
1	29	(Traded to St. Louis)		_
2	60	Andre Dyson	CB	Utah
3	90	Shad Meier	TE	Kansas State
4	124	Justin McCareins	WR	Northern Illinois
5	159	Eddie Berlin	WR	Northern Iowa
6a	192	Dan Alexander	RB	Nebraska
6b	199	Adam Haayer	Т	Minnesota
7a	229	(Traded to Oakland)		
7b	232	Keith Adams	LB	Clemson

Draft Notes

General Manager: Floyd Reese

- 6b, 7b awarded as compensatory selections
- 1 Pick traded to St. Louis for DE Kevin Carter
- 7a Pick traded to Oakland for C Gennaro DiNapoli

Rd.	Pick	Player	Pos.	College
1	30	Keith Bulluck	LB	Syracuse
3a	68	Erron Kinney	TE	Florida
3b	93	Byron Frisch	DE	Brigham Young
4a	124	Bobby Myers	S	Wisconsin
4b	128	Peter Sirmon	LB	Oregon
5a	135	Aric Morris	S	Michigan State

5b	160	Frank Chamberlin	LB	Boston College
6	197	Robaire Smith	DE	Michigan State
7a	213	Mike Green	RB	Houston
7b	237	Wes Shivers	Т	Mississippi State

Draft Notes

General Manager: Floyd Reese

- 4b awarded as compensatory selection
- 7a Pick acquired from Chicago for LB Lemanski Hall

1999

Rd.	Pick	Player	Pos.	College
1	16	Jevon Kearse	DE	Florida
2a	46	(Traded to New England)		
2b	52	John Thornton	DT	West Virginia
3	81	Zach Piller	G	Florida
4a	114	Brad Ware	S	Auburn
4b	117	Donald Mitchell	CB	Southern Methodist
5	151	Kevin Daft	QB	California-Davis
6	186	Darran Hall	WR	Colorado State
7	222	Phil Glover	LB	Utah

Draft Notes

General Manager: Floyd Reese

- 2a Pick traded to New England (see 2b)
- 2b Pick acquired from New England along with 1999 fourth round pick (117 overall) for Titans 1999 second round pick (46 overall)
- 4b Pick acquired in New England trade (see 2b)

TITANS TRADE HISTORY SINCE 1999

2021 TRADES

Trade Date/Teams	Compensation		Overal	I Player Selected	Note
1. March 17, 2021	-				
Tennessee Receives:	Draft Choice:	Round 7, 2021	#232	DT Phil Hoskins	Pick originally from Atlanta; traded to Carolina
Miami Receives:	Player:	T Isaiah Wilson			
	Draft Choice:	Round 7, 2022			
2. April 30, 2021 (Draft D	,				
Tennessee Receives:	Draft Choice:	Round 3, 2021	#92	ILB Monty Rice	
	Draft Choice:	Round 4, 2021	#135	OLB Rashad Weaver	
Green Bay Receives:	Draft Choice:	Round 3, 2021	#85	WR Amari Rodgers	
2 May 1 2021 (Droft Day	v Trada)				
3. May 1, 2021 (Draft Day	, ,	Day and 4, 0004	#400	M/D Day Fitner atrials	Diele evierie elle franc Hausston
Tennessee Receives:	Draft Choice:	Round 4, 2021	#109	WR Dez Fitzpatrick	Pick originally from Houston
Carolina Receives:	Draft Choice:	Round 4, 2021	#126	RB Chuba Hubbard	
	Draft Choice:	Round 5, 2021	#166	DB Keith Taylor	
	Draft Choice:	Round 7, 2021	#232	DT Phil Hoskins	Pick originally from Atlanta through Miami
4. June 6, 2021					
Tennessee Receives:	Player:	WR Julio Jones			
Termedace receives.	Draft Choice:	Round 6, 2023			
Atlanta Receives:	Draft Choice:	,			
Alianta Neceives.		Round 2, 2022			Conditional
	Draft Choice:	Round 4, 2023			Conditional

Trade Date/Teams	Compensation		Overal	I Player Selected	Note
1. March 19, 2020 Tennessee Receives: Denver Receives:	Draft Choice: Player:	Round 7, 2020 DT Jurrell Casey	#237	CB Thakarius Keyes	Pick originally from New England; traded to Kansas City
2. April 25, 2020 (Draft D	ay Trade)				
Tennessee Receives:	Draft Choice:	Round 6, 2021	#215	S Brady Breeze	
Kansas City Receives:	Draft Choice:	Round 7, 2020	#237	CB Thakarius Keyes	Pick originally from New England through Denver
3. Oct. 14, 2020					
Tennessee Receives:	Draft Choice:	Round 6, 2021	#185	LB Nick Niemann	Pick traded to L.A. Chargers
Jacksonville Receives:	Draft Choice:	Round 7, 2021	#249	WR Ben Skowronek	Pick traded to L.A. Rams
	Player:	OLB Kamalei Co	rrea		
4. Nov. 2, 2020					
Tennessee Receives:	Player:	CB Desmond Kin	ıg II		
L.A. Chargers Receive:	Draft Choice:	Round 6, 2021	#185	LB Nick Niemann	Pick originally from Jacksonville



The Titans traded for Ryan Tannehill in 2019.

2019 TRADES

Trade Date/Teams	Compensation		Overal	I Player Selected	Note
1. March 15, 2019					
Tennessee Receives:	Player:	QB Ryan Tanneh	ill		
	Draft Choice:	Round 6, 2019	#188	LB David Long	
Miami Receives:	Draft Choice:	Round 7, 2019	#233	RB Chandler Cox	
	Draft Choice:	Round 4, 2020	#135	G Kevin Dotson	Pick traded to Pittsburgh
2. April 27, 2019 (Draft D	ay Trade)				
Tennessee Receives:	Draft Choice:	Round 4, 2019	#116	DB Amani Hooker	Pick originally from Miami through New Orleans
	Draft Choice:	Round 5, 2019	#168	OLB D'Andre Walker	Pick originally from New Orleans
N.Y. Jets Receive:	Draft Choice:	Round 4, 2019	#121	TE Trevon Wesco	
	Draft Choice:	Round 5, 2019	#157	LB Blake Cashman	
3. August 29, 2019					
Tennessee Receives:	Player:	OLB Reggie Gilb	ert		
Green Bay Receives:	Draft Choice:	Round 6, 2020	#208	C Jake Hanson	
4. August 31, 2019					
Tennessee Receives:	Draft Choice:	Round 7, 2020	#224	QB Cole McDonald	
Cleveland Receives:	Player:	WR Taywan Tayl			
	,	, 10,1			

Trade Date/Teams	Compensation		Overa	II Player Selected	Note
1. April 26, 2018 (Draft I	Day Trade)				
Tennessee Receives:	Draft Choice:	Round 1, 2018	#22	LB Rashaan Evans	Pick originally from Kansas City through Buffalo
	Draft Choice:	Round 6, 2018	#215	C Bradley Bozeman	Pick traded back to Baltimore
Baltimore Receives:	Draft Choice:	Round 1, 2018	#25	TE Hayden Hurst	
	Draft Choice:	Round 4, 2018	#125	DB Avonte Maddox	Pick traded to Philadelphia
2. April 27, 2018 (Draft I	Day Trade)				
Tennessee Receives:	Draft Choice:	Round 2, 2018	#41	OLB Harold Landry	
Oakland Receives:	Draft Choice:	Round 2, 2018	#57	DT P.J. Hall	
	Draft Choice:	Round 3, 2018	#89	T Joseph Noteboom	Pick traded to L.A. Rams

3. April 28, 2018 (Draft Day Trade)

Tennessee Receives: Draft Choice: Round 5, 2018 #152 DB Dane Cruikshank
Baltimore Receives: Draft Choice: Round 5, 2018 #162 WR Jordan Lasley

Draft Choice: Round 6, 2018 #215 C Bradley Bozeman Pick originally from Baltimore

4. August 28, 2018

Tennessee Receives: Player: OLB Kamalei Correa

Baltimore Receives: Draft Choice: Round 6, 2019 DB Marcus Epps Pick traded to Minnesota

2017 TRADES

Trade Date/Teams	Compensation		Overa	I Player Selected	Note
1. April 28, 2017 (Draft D	ay Trade)			-	
Tennessee Receives:	Draft Choice:	Round 3, 2017	#72	WR Taywan Taylor	Pick originally from Carolina
	Draft Choice:	Round 6, 2017	#200	T Adam Bisnowaty	Pick traded to N.Y. Giants; originally from Indianapolis
New England Receives:	Draft Choice:	Round 3, 2017	#83	DE Derek Rivers	
	Draft Choice:	Round 4, 2017	#124	LB Jalen Reeves-Maybin	Pick traded to Detroit
2. April 29, 2017 (Draft D	ay Trade)				
Tennessee Receives:	Draft Choice:	Round 5, 2017	#155	LB Jayon Brown	
Philadelphia Receives:	Draft Choice:	Round 5, 2017	#164	G Isaac Asiata	Pick traded to Miami
	Draft Choice:	Round 6, 2017	#214	DT Elijah Qualls	Pick originally from Atlanta
3. April 29, 2017 (Draft D	ay Trade)				
Tennessee Receives:	Draft Choice:	Round 6, 2017	#207	DB Brandon Wilson	Pick traded to Cincinnati
	Draft Choice:	Round 7, 2017	#241	RB Khalfani Muhammad	
N.Y. Giants Receive:	Draft Choice:	Round 6, 2017	#200	T Adam Bisnowaty	Pick originally from Indianapolis through New England
4. April 29, 2017 (Draft D	ay Trade)				
Tennessee Receives:	Draft Choice:	Round 6, 2017	#217	OL Corey Levin	Compensatory pick
	Draft Choice:	Round 7, 2017	#227	OLB Josh Carraway	
Cincinnati Receives:	Draft Choice:	Round 6, 2017	#207	DB Brandon Wilson	Pick originally from N.Y. Giants
5. Sept. 1, 2017					
Tennessee Receives:	Player:	DE David King			
Kansas City Receives:	Draft Choice:	Round 7, 2018	#243	DB Keion Crossen	Conditional draft choice; traded to New England

Trade Date/Teams	Compensation		Overal	I Player Selected	Note
1. March 9, 2016	Compensation		Overal	i i layer delected	Hote
Tennessee Receives:	Player:	RB DeMarco Mui	ray		
	Draft Choice:	Round 4, 2016	#113	LB Nick Kwiatkoski	Pick traded from Tennessee to Los Angeles to
Philadelphia Receives:	Draft Choice:	Round 4, 2016	#100	QB Connor Cook	Pick traded from Philadelphia to Cleveland to
					Oakland
					Chicago
2. April 14, 2016					
Tennessee Receives:	Draft Choice:	Round 1, 2016	#15	WR Corey Coleman	Pick traded from Tennessee to Cleveland
	Draft Choice:	Round 2, 2016	#43	DL Austin Johnson	Pick originally from Philadelphia
	Draft Choice:	Round 2, 2016	#45	RB Derrick Henry	
	Draft Choice:	Round 3, 2016	#76	T Shon Coleman	Pick traded from Tennessee to Cleveland
	Draft Choice:	Round 1, 2017	#5	WR Corey Davis	
	Draft Choice:	Round 3, 2017	#100	TE Jonnu Smith	Compensatory pick
Los Angeles Receives:	Draft Choice:	Round 1, 2016	#1	QB Jared Goff	
	Draft Choice:	Round 4, 2016	#113	LB Nick Kwiatkoski	Pick originally from Philadelphia; traded from Los
					Angeles to Chicago
	Draft Choice:	Round 6, 2016	#177	TE Temarrick Hemingway	
3. April 28, 2016 (Draft D	ay Trade)				
Tennessee Receives:	Draft Choice:	Round 1, 2016	#8	T Jack Conklin	Pick originally from Miami through
					Philadelphia
	Draft Choice:	Round 6, 2016	#176	RB Andy Janovich	Pick traded from Tennessee to Denver
Cleveland Receives:	Draft Choice:	Round 1, 2016	#15	WR Corey Coleman	Pick originally from Los Angeles
	Draft Choice:	Round 3, 2016	#76	T Shon Coleman	Pick originally from Los Angeles
	Draft Choice:	Round 2, 2017	#52	QB DeShone Kizer	

4. April 30, 2016 (Draft Day Trade)

Draft Choice: Round 5, 2016 #157 **CB LeShaun Sims** Pick originally from N.Y. Jets Tennessee Receives: Draft Choice: Round 7, 2016 #253 CB Kalan Reed Denver Receives: Pick originally from Cleveland Draft Choice: Round 6, 2016 #176 RB Andy Janovich Draft Choice: Round 6, 2017 #203 RB De'Angelo Henderson

5. Aug. 16, 2016

Tennessee Receives: Player: G/T Dennis Kelly

Philadelphia Receives: Player: WR Dorial Green-Beckham

2015 TRADES

Trade Date/Teams	Compensation		Overal	I Player Selected	Note
1. May 1, 2015 (Draft Day	Trade)				
Tennessee Receives:	Draft Choice:	Round 2, 2015	#40	WR Dorial Green-Beckha	ım
	Draft Choice:	Round 4, 2015	#108	FB Jalston Fowler	
	Draft Choice:	Round 7, 2015	#245	WR Tre McBride	Pick originally from Denver
New York Giants Receive:	Draft Choice:	Round 2, 2015	#33	S Landon Collins	
2. Sept. 4, 2015					
Tennessee Receives:	Draft Choice:	Round 6, 2016	#193	G Sebastian Tretola	
	Draft Choice:	Round 6, 2017	#214	DT Elijah Qualls	Pick traded to Philadelphia
Atlanta Receives:	Player:	G Andy Levitre		•	
3. Sept. 6, 2015					
Tennessee Receives:	Player:	RB Terrance We	st		
Cleveland Receives:	Draft Choice:	Conditional 2016	Pick	(none)	Conditions not met for Cleveland to receive pick

2014 TRADES

Trade Date/Teams	Compensation		Overall	Player Selected	Note
1. May 9, 2014 (Draft Day	Trade)			-	
Tennessee Receives:	Draft Choice:	Round 2, 2014	#54	RB Bishop Sankey	
	Draft Choice:	Round 4, 2014	#122	DB Marqueston Huff	
Philadelphia Receives:	Draft Choice:	Round 2, 2014	#42	WR Jordan Matthews	
2. May 10, 2014 (Draft Da	y Trade)				
Tennessee Receives:	Draft Choice:	Round 6, 2014	#178	QB Zach Mettenberger	
Washington Receives:	Draft Choice:	Round 6, 2014	#186	RB Lache Seastrunk	
	Draft Choice:	Round 7, 2014	#228	K Zach Hocker	
3. Aug. 30, 2014					
Tennessee Receives:	Draft Choice:	Conditional 2015	Pick	(none)	Conditions not met for Tennessee to receive pick
Dallas Receives:	Player:	DE Lavar Edward	ls		
4. Oct. 22, 2014					
Tennessee Receives:	Draft Choice:	Round 6, 2015	#208	C Andy Gallik	
New England Receives:	Player:	LB Akeem Ayers			
	Draft Choice:	Round 7, 2015	#219	ILB Hayes Pullard	Pick by Cleveland after trade from New England

2013 TRADES

Trade Date/Teams	Compensation		Overa	II Player Selected	Note
1. April 26, 2013 (Draft Da	ay Trade)				
Tennessee Receives:	Draft Choice:	Round 2, 2013	#34	WR Justin Hunter	
San Francisco Receives:	Draft Choice:	Round 2, 2013	#40	DE Cornellius Carradine	
	Draft Choice:	Round 7, 2013	#216	WR Charles Johnson	Pick by Green Bay after trade from SF
	Draft Choice:	Round 3, 2014	#77	LB Chris Borland	

Trade Date/Teams	Compensation	Overall Player Selected			Note
1. April 28, 2012 (Draft D	Day Trade)				
Tennessee Receives	Draft Choice:	Round 5, 2012	#145	TE Taylor Thompson	
Miami Receives:	Draft Choice:	Round 5, 2012	#155	LB Josh Kaddu	
	Draft Choice:	Round 7, 2012	#227	WR Rishard Matthews	

2. April 28, 2012 (Draft Day Trade)

Draft Choice: Round 7, 2012 #211 Tennessee Receives:

DE Scott Solomon Draft Choice: Round 6, 2013 #176 T David Quessenberry Pick by Houston after trade from MIN to AZ to Minnesota Receives:

OAK to HOU

2011 TRADES

Trade Date/Teams Compensation Overall Player Selected Note

1. Sept. 3, 2011

Seattle Receives:

Player: Tennessee Receives: FB Quinn Johnson

Green Bay Receives: Draft Choice: Conditional 2012 Pick Conditions not met for Green Bay to receive pick (none)

2010 TRADES

Trade Date/Teams Overall Player Selected Note Compensation

1. April 24, 2010 (Draft Day Trade)

Round 4, 2010 Tennessee Receives: Draft Choice: #104 **CB Alterraun Verner** QB Rusty Smith

Round 6, 2010 #176 Draft Choice:

Draft Choice: Round 4, 2010 #111 Draft Choice: Round 6, 2010 #185

RB LenDale White Player:

Player: DT Kevin Vickerson

2009 TRADES

DB Walter Thurmond

TE Anthony McCoy

Trade Date/Teams Overall Player Selected Compensation Note

1. April 26, 2009 (Draft Day)

Tennessee Receives: Draft Choice: Round 3, 2009 #89 TE Jared Cook

#47 New England Receives: Draft Choice: Round 2, 2010 LB Daryl Washington Pick later traded to Arizona

2008 TRADES

Trade Date/Teams Compensation **Overall Player Selected** Note

1. April 26, 2008 (Draft Day)

Tennessee Receives: Draft Choice: Round 4, 2008 #126 WR Lavelle Hawkins

CB Pacman Jones Dallas Receives: Player:

Draft Choice:

Draft Choice: Round 5, 2009 #166 **DB Michael Hamlin**

2. April 27, 2008 (Draft Day)

Tennessee Receives: Draft Choice: Round 4, 2008 #103 **DE William Hayes** Pick originally from Atlanta

#189

Round 4, 2008 Washington Receives: **Draft Choices:** #124 **CB** Justin Tryon

Draft Choice: Round 5, 2008 #157 G Roy Schuening Pick later traded to St. Louis

LS Tyler Schmitt

Note

Overall Player Selected

2007 TRADES

Trade Date/Teams Compensation **Overall Player Selected** Note

Round 6, 2008

1. Sept. 11, 2007 Seattle Receives:

Tennessee Receives: Player: DE Bryce Fisher

2006 TRADES

Trade Date/Teams Compensation 1. April 29, 2006 (Draft Day)

RB LenDale White Tennessee Receives: Draft Choice: Round 2, 2006 #45 Draft Choice: Round 4, 2006 #116 LB Stephen Tulloch

Philadelphia Receives: Draft Choice: Round 2, 2006 #39 T Winston Justice

2. April 30, 2006 (Draft Day)

Draft Choice: Tennessee Receives: Round 6, 2007 #206 CB Ryan Smith Indianapolis Receives: Draft Choice: Round 7, 2006 #238 CB T.J. Rushing Pick originally obtained from Ind. for Rocky Calmus

3. June 9, 2006

Tennessee Receives: Draft Choice: Round 4, 2007 #128 WR Chris Davis

Baltimore Receives: Player: QB Steve McNair

4. Sept. 20, 2006

Tennessee Receives: Draft Choice: Round 6, 2007 #204 DE Jacob Ford

San Diego Receives: Player: QB Billy Volek

2005 TRADES

Trade Date/Teams	Compensation		Overal	Player Selected	Note
1. April 6, 2005 Tennessee Receives: Kansas City Receives:	Draft Choice: Player:	Round 5, 2005 DE Carlos Hall	#150	T Daniel Loper	
2. April 23, 2005 (Draft D	ay)				
Tennessee Receives:	Draft Choice: Draft Choice:	Round 2, 2005 Round 4, 2005	#41 #113	T Michael Roos T David Stewart	
Detroit Receives:	Draft Choice:	Round 2, 2005	#37	DE Shaun Cody	
3. July 19, 2005 Tennessee Receives:	Player:	RB Travis Henry			
Buffalo Receives:	Draft Choice:	Round 3, 2006	#70	CB Ashton Youboty	
4. Sept. 3, 2005 Tennessee Receives: Indianapolis Receives:	Draft Choice: Player:	Round 7, 2006 LB Rocky Calmus	#238 s	CB T.J. Rushing	Pick traded back to Ind. on April 30, 2006

2004 TRADES

Trade Date/Teams	Compensation		Overal	I Player Selected	Note
1. March 8, 2004 Tennessee Receives: New York Jets Receive:	Draft Choice: Player:	Round 2, 2004 WR Justin McCa	#42 reins	DE Travis LaBoy	
2. April 24, 2004 (Draft D	ay)				
Tennessee Receives:	Draft Choice:	Round 2, 2004	#40	TE Ben Troupe	
	Draft Choice:	Round 3, 2004	#71	DT Randy Starks	
	Draft Choice:	Round 4, 2004	#103	DE Bo Schobel	
	Draft Choice:	Round 5, 2004	#138	G Jacob Bell	
Houston Receives:	Draft Choice:	Round 1, 2004	#27	DE Jason Babin	
	Draft Choice:	Round 5, 2004	#159	T Sean Bubin	Pick later traded to Jacksonville

2003 TRADES

Trade Date/Teams	Compensation		Overa	II Player Selected	Note
1. April 27, 2003 (Draft D	ay)				
Tennessee Receives:	Draft Choice:	Round 5, 2003	#154	S Donnie Nickey	Pick originally from Houston
	Draft Choice:	Round 7, 2003	#225	T Todd Williams	Pick originally from St. Louis
New England Receives:	Draft Choice:	Round 5, 2003	#164	C Dan Koppen	
	Draft Choice:	Round 6, 2003	#201	QB Kliff Kingsbury	
	Draft Choice:	Round 7, 2003	#243	DT Ethan Kelley	

2002 TRADES

Trade Date/Teams	Compensation	Overall Player Selected			Note
1. April 20, 2002 (Draft I	Day)				
Tennessee Receives:	Draft Choice:	Round 1, 2002	#15	DT Albert Haynesworth	
	Draft Choice:	Round 4, 2002	#115	CB Tony Beckham	
N.Y. Giants Receive:	Draft Choice:	Round 1, 2002	#14	TE Jeremy Shockey	

Trade Date/Teams	Compensation	Overall Player Selected	Note	

1. April 4, 2001

Tennessee Receives: Player: DE Kevin Carter

St. Louis Receives: Draft Choice: Round 1, 2001 #29 DT Rvan Pickett

2. Sept. 2, 2001

Tennessee Receives: Draft Choice: Round 7, 2002 #240 **DE Carlos Hall**

Green Bay Receives: DT Rod Walker Player:

3. Sept. 2, 2001

Tennessee Receives: **Draft Choice** Conditional Future Pick (none) Conditions not met for Tennessee to receive pick

Carolina Receives: S Perry Phenix Player:

2000 TRADES

Trade Date/Teams **Overall Player Selected** Compensation Note 1. April 15, 2000 (Draft Day) TE Erron Kinney Round 3, 2000 Draft Choice: Tennessee Receives: #68 Draft Choice: Round 5, 2000 #135 S Aric Morris Philadelphia Receives: Draft Choice: Round 2, 2000 #61 G Bobby Williams 2. Aug. 27, 2000

Tennessee Receives: Player: C Gennaro DiNapoli

Oakland Receives: Draft Choice: Round 7, 2001 #229 WR Ken-Yon Rambo

1999 TRADES

Trade Date/Teams	Compensation	Overall Player Selected			Note
1. April 17, 1999 (Draft I	Day)			-	
Tennessee Receives:	Draft Choice:	Round 2, 1999	#52	DT John Thornton	
	Draft Choice:	Round 4, 1999	#117	CB Donald Mitchell	
New England Receives:	Draft Choice:	Round 2, 1999	#46	RB Kevin Faulk	

RECENT VETERAN FREE AGENCY HISTORY

2021

Players Signed (22)

OLB Ola Adeniyi (Pittsburgh) DL Denico Autry (Indianapolis) LB B.J. Bello (L.A. Chargers) WR Fred Brown (Denver)

DT Trevon Coley (N.Y. Jets)

LS Morgan Cox (Baltimore)

T Christian DiLauro (Pittsburgh)

OLB Bud Dupree (Pittsburgh)

S Matthias Farley (N.Y. Jets)

DT Woodrow Hamilton IV (Carolina)

DT Bruce Hector (Carolina)

RB Brian Hill (Atlanta)

CB Janoris Jenkins (New Orleans)

CB Kevin Johnson (Cleveland)

DT Abry Jones (Jacksonville)

CB Chris Jones (Minnesota)

T Kendall Lamm (Cleveland)

WR Kalija Lipscomb (Green Bay)

CB Greg Mabin (Jacksonville)

LB Justin March (Dallas)

CB Kevin Peterson (Arizona)

WR Josh Reynolds (L.A. Rams)

Players Lost (12)

OLB Jadeveon Clowney (Cleveland) WR Corey Davis (N.Y. Jets) DE Matt Dickerson (Las Vegas)

G/C Jamil Douglas (Buffalo)

DT DaQuan Jones (Carolina)

DB Joshua Kalu (N.Y. Giants) CB Desmond King (Houston)

CB Chris Milton (N.Y. Giants)

TE MvCole Pruitt (San Francisco) WR Kalif Raymond (Detroit) TE Jonnu Smith (New England)

CB Tye Smith (Minnesota)

2020

Players Signed (7)

OLB Vic Beasley, Jr. (Atlanta) DB Ibraheim Campbell (Green Bay) DL Jack Crawford (Atlanta)

LB Nick Dzubnar (L.A. Chargers)

CB Johnathan Joseph (Houston)

RB Senorise Perry (Buffalo)

T Ty Sambrailo (Atlanta)

Players Lost (6)

T Jack Conklin (Cleveland) WR Darius Jennings (L.A. Chargers) DL Austin Johnson (N.Y. Giants) QB Marcus Mariota (Las Vegas) WR Taiaé Sharpe (Minnesota) CB LeShaun Sims (Cincinnati)

2019

Players Signed (7)

DL Frank Herron (New England) TE Ryan Hewitt (Indianapolis) WR Cody Hollister (New England) WR Adam Humphries (Tampa Bay) G Rodger Saffold (L.A. Rams) DL Brent Urban (Baltimore) OLB Cameron Wake (Miami)

Players Lost (2)

TE Luke Stocker (Atlanta) G Quinton Spain (Buffalo)

2018

Players Signed (10)

CB Malcolm Butler (New England) WR Michael Campanaro (Baltimore) LB Will Compton (Washington) QB Blaine Gabbert (Arizona) RB Dion Lewis (New England) S Kendrick Lewis (Baltimore) DL Bennie Logan (Kansas City) G Kevin Pamphile (Tampa Bay)

OL Xavier Su'a-Filo (Houston)

WR Nick Williams (Atlanta)

Players Lost (3)

DB Curtis Riley (N.Y. Giants) QB Brandon Weeden (Houston) LB Avery Williamson (N.Y. Jets)

2017

Players Signed (8)

LB Daren Bates (Oakland) S Johnathan Cyprien (Jacksonville) CB Demontre Hurst (Chicago) OL Tim Lelito (New Orleans) CB Logan Ryan (New England) S Brynden Trawick (Oakland) KR/WR Eric Weems (Atlanta) NT Sylvester Williams (Denver)

RECENT VETERAN FREE AGENCY HISTORY

Players Lost (9)

LB David Bass (Seattle) T/G Byron Bell (Dallas) CB Valentino Blake (N.Y. Giants) TE Anthony Fasano (Miami) C/G Brian Schwenke (Indianapolis) LB Sean Spence (Indianapolis) S Daimion Stafford (Pittsburgh) G Chance Warmack (Philadelphia) WR Kendall Wright (Chicago)

2016

Players Signed (7)

CB Brice McCain (Miami) C Ben Jones (Houston) QB Matt Cassel (Dallas) WR Rishard Matthews (Miami) LB Sean Spence (Pittsburgh) CB Antwon Blake (Pittsburgh) S Rashad Johnson (Arizona)

Players Lost (5)

LB Zach Brown (Buffalo) FB Steven Johnson (Pittsburgh) OL Joe Looney (Dallas) DT Mike Martin (Philadelphia) CB Coty Sensabaugh (Los Angeles)

Players Signed (7)

T Byron Bell (Carolina) CB Perrish Cox (San Francisco) WR Harry Douglas (Atlanta) TE Anthony Fasano (Kansas City) WR Hakeem Nicks (Indianapolis) OLB Brian Orakpo (Washington) S Da'Norris Searcy (Buffalo)

Players Lost (3)

CB Brandon Ghee (Cincinnati) FB Collin Mooney (Atlanta) WR Nate Washington (Houston)

2014

Players Signed (8)

RB Dexter McCluster (Kansas City) DL Al Woods (Pittsburgh) QB Charlie Whitehurst (San Diego) LB Wesley Woodyard (Denver) T Michael Oher (Baltimore) LB Shaun Phillips (Denver) G/C Eric Olsen (Pittsburgh) WR Brian Robiskie (Atlanta)

Players Lost (4)

CB Alterraun Verner (Tampa Bay) WR Damian Williams (Miami) WR Kenny Britt (St. Louis) QB Rusty Smith (N.Y. Giants) 2013

Players Signed (14)

S George Wilson (Buffalo) LB Moise Fokou (Indianapolis) RB Shonn Greene (N.Y. Jets) DT Sammie Hill (Detroit) G Andy Levitre (Buffalo) TE Delanie Walker (San Francisco) G/C Rob Turner (St. Louis) QB Ryan Fitzpatrick (Buffalo) S Bernard Pollard (Baltimore) DE Ropati Pitoitua (Kansas City) WR Kevin Walter (Houston) C/G Chris Spencer (Chicago)

RB Jalen Parmele (Jacksonville) DT Antonio Johnson (Indianapolis)

Players Lost (5)

TE Jared Cook (St. Louis) LB Zac Diles (Kansas City) G Leroy Harris (Detroit) DT Sen'Derrick Marks (Jacksonville) DE Jarius Wynn (San Diego)

2012

Players Signed (7)

G Steve Hutchinson (Minnesota) DE Kamerion Wimbley (Oakland) DE Leger Douzable (Jacksonville) LB Zac Diles (Indianapolis) G Kyle DeVan (Philadelphia) C Jon Cooper (Minnesota) S Aaron Francisco (Detroit)

Players Lost (6)

WR Donnie Avery (Indianapolis) CB Cortland Finnegan (St. Louis) S Chris Hope (Atlanta) DE William Hayes (St. Louis) DE Jason Jones (Seattle) LB Barrett Ruud (Seattle)

Players Signed (11)

QB Matt Hasselbeck (Seattle) DT Shaun Smith (Kansas City) TE Daniel Graham (Denver) LB Barrett Ruud (Tampa Bay) CB Frank Walker (Minnesota) S Jordan Babineaux (Seattle) T Pat McQuistan (Miami) S Anthony Smith (Green Bay) T Adam Terry (Jacksonville) RB Kestahn Moore (Washington) WR Kevin Curtis (Kansas City)

Players Lost (4)

DE Jason Babin (Philadelphia) QB Kerry Collins (Indianapolis) LB Stephen Tulloch (Detroit) TE Bo Scaife (Cincinnati)

Players Signed (6)

LB Will Witherspoon (Philadelphia) P/K Ricky Schmitt (San Francisco) DE Jason Babin (Philadelphia) CB Tye Hill (Atlanta) QB Chris Simms (Denver) TE Sean Ryan (Washington)

Players Lost (2)

DE Kyle Vanden Bosch (Detroit) TE Alge Crumpler (New England)

2009

Players Signed (5)

CB DeMarcus Faggins (Houston) DT Jovan Haye (Tampa Bay) WR Mark Jones (Carolina) QB Patrick Ramsey (Denver) WR Nate Washington (Pittsburgh)

Players Lost (6)

CB Chris Carr (Baltimore) DT Albert Haynesworth (Washington) WR Brandon Jones (San Francisco)

CB Eric King (Detroit) T Daniel Loper (Detroit) QB Chris Simms (Denver)

Players Signed (7)

TE Dwayne Blakley (Atlanta) CB Chris Carr (RFA-Oakland) TE Alge Crumpler (Atlanta) DE Jevon Kearse (Philadelphia) WR Justin McCareins (N.Y. Jets) OT Jake Scott (Indianapolis) LB Josh Stamer (Buffalo)

Players Lost (8)

G Jacob Bell (St. Louis) RB Chris Brown (Houston) LB Gilbert Gardner (Detroit) TE Ben Hartsock (Atlanta) DE Travis LaBoy (Arizona) DE Antwan Odom (Cincinnati) DT Randy Starks (Miami) TE Ben Troupe (Tampa Bay)

Players Signed (6)

LB Ryan Fowler (RFA-Dallas) WR Justin Gage (Chicago) CB Nick Harper (Indianapolis) CB Kelly Herndon (Seattle) QB Tim Rattay (Tampa Bay) S Bryan Scott (New Orleans)

Players Lost (3)

WR Drew Bennett (St. Louis) DT Robaire Smith (Cleveland) WR Bobby Wade (Minnesota)

2006

Players Signed (4)

WR David Givens (New England) S Chris Hope (Pittsburgh) C Kevin Mawae (N.Y. Jets) LB David Thornton (Indianapolis)

Players Lost (4)

LB Rocky Boiman (Dallas) C Justin Hartwig (Carolina) LB Brad Kassell (N.Y. Jets) S Tank Williams (Minnesota)

2005

Players Signed (1)

DE Kyle Vanden Bosch (Arizona)

Players Lost (4)

RB Antowain Smith (New Orleans) WR Eddie Berlin (Chicago) CB Andre Dyson (Seattle) TE Shad Meier (New Orleans)

2004

Players Signed (0)

Players Lost (2)

DE Jevon Kearse (Philadelphia) DT Robaire Smith (Houston)

Players Signed (0)

Players Lost (5)

WR Kevin Dyson (Carolina)

RECENT VETERAN FREE AGENCY HISTORY

DT John Thornton (Cincinnati) CB Dainon Sidney (Buffalo) CB Donald Mitchell (Dallas) S Rich Coady (Indianapolis)

2002

Players Signed (4)

S Lance Schulters (San Francisco) FB Greg Comella (N.Y. Giants) C Jeff Smith (Jacksonville) RB Robert Holcombe (St. Louis)

Players Lost (4)

DT Jason Fisk (San Diego) DT Josh Evans (N.Y. Jets) LB Greg Favors (Indianapolis) C Kevin Long (Jacksonville)

2001

Players Signed (2)

K Joe Nedney (Carolina) CB DeRon Jenkins (San Diego)

Players Lost (2)

DE Kenny Holmes (N.Y. Giants) CB Denard Walker (Denver)

2000

Players Signed (2)

LB Randall Godfrey (Dallas) T Fred Miller (St. Louis)

Players Lost (5)

LB Joe Bowden (Dallas) LB Doug Colman (Oakland) S Anthony Dorsett (Oakland) TE Jackie Harris (Dallas) T Jon Runyan (Philadelphia)

1999

Players Signed (5)

DT Jason Fisk (Minnesota) DT Mike Jones (New England) FB Lorenzo Neal (Tampa Bay) QB Neil O'Donnell (Cincinnati) DE Mike Frederick (Jets)

Players Lost (3)

DE Anthony Cook (Washington) C Mark Stepnoksi (Dallas) DT Gary Walker (Jacksonville)

1998

Players Signed (3)

TE Jackie Harris (Tampa Bay) P Craig Hentrich (Green Bay) WR Yancey Thigpen (Pittsburgh)

Players Lost (1)

G Kevin Donnalley (Miami)

1997

Players Signed (2)

QB Dave Krieg (Chicago) LB Lonnie Marts (Tampa Bay)

Players Lost (2)

LB Michael Barrow (Carolina) CB Cris Dishman (Washington)

1996

Players Signed (4)

WR Willie Davis (Kansas City) RB Ronnie Harmon (San Diego) S Rafael Robinson (Seattle)

P Reggie Roby (Tampa Bay)

Players Lost (1)

LB Eddie Robinson (Jacksonville)

1995

Players Signed (5)

QB Chris Chandler (Rams) KR Mel Gray (Detroit) C Mark Stepnoski (Dallas) T Irv Eatman (Atlanta) WR Derek Russell (Denver)

Players Lost (5)

LB Lamar Lathon (Carolina) S Bo Orlando (San Diego) DE Tim Roberts (New England) G Bill Schultz (Denver) RB Lorenzo White (Cleveland)

1994

Players Signed (5)

TE Pat Carter (Rams)
P Rich Camarillo (Arizona)
QB Sean Salisbury (Minnesota)
DE Kenny Davidson (Pittsburgh)
RB Todd McNair (Kansas City)

Players Lost (3)

DE William Fuller (Philadelphia) DE Sean Jones (Green Bay) P Greg Montgomery (Detroit)

1993

Players Signed (2)

WR Willie Drewrey (Tampa Bay) LB Robert Lyles (Atlanta)

Players Lost (3)

LB Rick Graf (Washington) CB Jerry Gray (Tampa Bay) T Don Maggs (Denver)

1992

Plan B

Players Signed (3)

CB Jerry Gray (Los Angeles) WR Jeff Query (Green Bay) RB Spencer Tillman (San Francisco)

Players Lost (4)

LB Eric Fairs (Buffalo)
WR Drew Hill (Atlanta)
WR Alex Johnson (New England)
WR Tony Jones (Atlanta)

1991

Plan B

Players Signed (7)

DE Robert Banks (Cleveland) S Eric Bergeson (Atlanta) LB Rick Graf (Miami) S John Hagy (Buffalo) WR Richard Johnson (Detroit) WR Cedric Jones (New England) RB Kerry Porter (Denver)

Players Lost (4)

CB Steve Brown (San Francisco)

RB Victor Jones (New England) S Brett Tucker (Buffalo) K Tony Zendejas (Los Angeles)

1990

Plan B

Players Signed (8)

S David Arnold (Pittsburgh)
WR Bernard Ford (Dallas)
WR Carl Harry (Washington)
DE Ezra Johnson (Indianapolis)
S Terry Kinard (Giants)
S Leander Knight (Jets)
WR Geral McNeil (Cleveland)
G Tommy Robinson (Atlanta)

Players Lost (7)

S Jeff Donaldson (Chiefs) S Tracey Eaton (Arizona) FB Tracy Johnson (Atlanta) TE Bob Mrosko (Giants) DE Anthony Spears (Dallas) TE Chris Verhulst (Denver) C/G George Yarno (Green Bay)

1989

Plan B

Players Signed (7)

FB Carl Byrum (Buffalo)
DE Mark Garalczyk (Jets)
WR Kenny Jackson (Philadelphia)
TE Calvin Magee (Tampa Bay)
LB Matt Monger (Jets)
DE/TE Colin Scotts (Arizona)
C/G George Yarno (Atlanta)

Players Lost (13)

DE Robert Banks (Cleveland)
S Keith Bostic (Indianapolis)
LB Toby Caston (Detroit)
LB Kurt Crain (Green Bay)
T John Davis (Buffalo)
WR Willie Drewrey (Tampa Bay)
LB Mark Dusbabek (Minnesota)
QB Brent Pease (Miami)
RB Spencer Tillman (San Francisco)
T David Viaene (New England)
FB Ray Wallace (Pittsburgh)
T Doug Williams (Seattle)
TE Jamie Williams (San Francisco)

ALL-TIME HEAD COACHES SUMMARY							
COACH	YEARS	WON	LOST	TIED	PCT.	PTS.	ALLOWED
Lou Rymkus*	1960-61	12	7	1	.625	546	414
Wally Lemm	1961, 1966-70	38	40	4	.487	1,785	1,702
Frank "Pop" Ivy	1962-63	17	12	0	.586	706	662
Sammy Baugh	1964	4	10	0	.285	310	355
Hugh "Bones" Taylor	1965	4	10	0	.285	298	429
Ed Hughes	1971	4	9	1	.321	251	330
Bill Peterson**	1972-73	1	18	0	.052	241	553
Sid Gillman	1973-74	8	15	0	.347	358	556
O.A. "Bum" Phillips	1975-80	59	38	0	.608	1,857	1,741
Ed Biles***	1981-83	8	23	0	.258	526	774
Chuck Studley	1983	2	8	0	.200	179	286
Hugh Campbell****	1984-85	8	22	0	.266	487	787
Jerry Glanville	1985-89	35	35	0	.500	1,535	1,637
Jack Pardee#	1990-94	44	35	0	.556	1,771	1,418
Jeff Fisher	1994-2010	147	126	0	.538	5,872	5,719
Mike Munchak	2011-13	22	26	0	.458	1,017	1,069
Ken Whisenhunt##	2014-15	3	20	0	.130	379	597
Mike Mularkey	2015-17	21	22	0	.488	925	1,054
Mike Vrabel	2018-21	40	26	0	.606	1,625	1,462
TOTALS (includes postseason)	1960-2021	477	502	6	.487	20,668	21,545

Released after 10 games in 1994 ## Released after seven games in 2015



Mike Vrabel was hired as head coach in January 2018.

^{*} Released after five games in 1961 ** Released after five games in 1973

^{***} Resigned after six games in 1983
**** Released after 14 games in 1985

ALL-TIME STARTING QUARTERBACK SUMMARY (REGULAR SEASON)

Quarterback	Seasons	Wins	Losses	Ties	Pct.
George Blanda	1960-66	44	38	0	.537
Jacky Lee	1960-67	4	5	1	.450
Don Trull	1964-69	4	9	2	.333
Buddy Humphrey	1966	0	1	0	.000
Pete Beathard	1967-69	15	11	0	.577
Bob Davis	1967-69	3	2	1	.583
Charley Johnson	1970-71	3	11	0	.214
Jerry Rhome	1970	0	3	1	.125
Dan Pastorini	1971-79	53	54	0	.495
Lynn Dickey	1971-74	2	7	1	.250
Kent Nix	1972	0	2	0	.000
John Hadl	1976-77	1	5	0	.167
Gifford Nielsen	1978-83	3	11	0	.214
Ken Stabler	1980-81	16	12	0	.571
John Reaves	1981	1	1	0	.500
Archie Manning	1982-83	0	8	0	.000
Oliver Luck	1982-86	3	6	0	.333
Warren Moon	1984-93	70	69	0	.504
Brent Pease	1987-88	2	1	0	.667
Cody Carlson	1987-94	11	8	0	.579

Quarterback	Seasons	Wins	Losses	Ties	Pct.
Billy Joe Tolliver	1994	0	7	0	.000
Bucky Richardson	1992-94	1	3	0	.250
Chris Chandler	1995-96	11	14	0	.440
Steve McNair	1995-05	76	55	0	.580
Neil O'Donnell	1999-03	6	2	0	.750
Billy Volek	2000-06	3	7	0	.300
Matt Mauck	2005	0	1	0	.000
Vince Young	2006-10	30	17	0	.638
Kerry Collins	2006-10	15	17	0	.469
Rusty Smith	2010-11	0	1	0	.000
Matt Hasselbeck	2011-12	11	10	0	.524
Jake Locker	2011-14	9	14	0	.391
Ryan Fitzpatrick	2013	3	6	0	.333
Charlie Whitehurst	2014	1	4	0	.200
Zach Mettenberger	2014-15	0	10	0	.000
Marcus Mariota	2015-19	29	32	0	.475
Matt Cassel	2016-17	1	1	0	.500
Blaine Gabbert	2018	2	1	0	.667
Ryan Tannehill	2019-21	27	13	0	.675



Ryan Tannehill led the Titans to 18 regular season wins and a pair of playoff appearances in his first two seasons with the club.

YEAR-BY-YEAR STARTING NIJARTERBACKS SINCE 2000

2021 (9-5)					
Date	W-L	Opponent	Starter		
Sept. 12	L	Arizona	Tannehill		
Sept. 19	W	Seattle	Tannehill		
Sept. 27	W	Indianapolis	Tannehill		
Oct. 3	L	New York Jets	Tannehill		
Oct. 10	W	Jacksonville	Tannehill		
Oct. 18	W	Buffalo	Tannehill		
Oct. 24	W	Kansas City	Tannehill		
Oct. 31	W	Indianapolis	Tannehill		
Nov. 7	W	L.A. Rams	Tannehill		
Nov. 14	W	New Orleans	Tannehill		
Nov. 21	L	Houston	Tannehill		
Nov. 28	L	New England	Tannehill		
Dec. 12	W	Jacksonville	Tannehill		
Dec. 19	L	Pittsburgh	Tannehill		

Tannehill (9-5)

2020 (11-5)

DateW-LOpponentStarterSept. 14Wat DenverTannehillSept. 20WJacksonvilleTannehill

Sept. 27 Oct. 13	W W	at Minnesota Buffalo	Tannehill Tannehill
Oct. 18	W	Houston	Tannehill
Oct. 25	L	Pittsburgh	Tannehill
Nov. 1	L	at Cincinnati	Tannehill
Nov. 8	W	Chicago	Tannehill
Nov. 12	L	Indianapolis	Tannehill
Nov. 22	W	at Baltimore	Tannehill
Nov. 29	W	at Indianapolis	Tannehill
Dec. 6	L	Cleveland	Tannehill
Dec. 13	W	at Jacksonville	Tannehill
Dec. 20	W	Detroit	Tannehill
Dec. 27	L	at Green Bay	Tannehill
Jan. 3	W	at Houston	Tannehill
Wild Car	d		
Jan. 10	L	Baltimore	Tannehill

Tannehill (11-5, 0-1)

2019 (9-7)

DateW-LOpponentStarterSept. 8Wat ClevelandMariotaSept. 15LIndianapolisMariotaSept. 19Lat JacksonvilleMariota

Sept. 29	W	at Atlanta	Mariota				
Oct. 6	L	Buffalo	Mariota				
Oct. 13	L	at Denver	Mariota				
Oct. 20	W	L.A. Chargers	Tannehill				
Oct. 27	W	Tampa Bay	Tannehill				
Nov. 3	L	at Carolina	Tannehill				
Nov. 10	W	Kansas City	Tannehill				
Nov. 24	W	Jacksonville	Tannehill				
Dec. 1	W	at Indianapolis	Tannehill				
Dec. 8	W	at Oakland	Tannehill				
Dec. 15	L	Houston	Tannehill				
Dec. 22	L	New Orleans	Tannehill				
Dec. 30	W	at Houston	Tannehill				
Wild Car	d						
Jan. 4	W	at New England	Tannehill				
Division	al						
Jan. 11	W	at Baltimore	Tannehill				
AFC Cha	AFC Championship						
<u>Jan. 19</u>	L	at Kansas City	Tannehill				
Mariota (2-4), Tannehill (7-3, 2-1)							

2018 (9-7)

YEAR-BY-YEAR STARTING QUARTERBACKS SINCE 2000

Date	W-L	Opponent	Starter
Sept. 9	L	at Miami	Mariota
Sept. 16	W	Houston	Gabbert
Sept. 23	W	at Jacksonville	Gabbert
Sept. 30	W	Philadelphia	Mariota
Oct. 7	L	at Buffalo	Mariota
Oct. 14	L	Baltimore	Mariota
Oct. 21	L	at L.A. Chargers	Mariota
Nov. 5	W	at Dallas	Mariota
Nov. 11	W	New England	Mariota
Nov. 18	L	at Indianapolis	Mariota
Nov. 26	L	at Houston	Mariota
Dec. 2	W	N.Y. Jets	Mariota
Dec. 6	W	Jacksonville	Mariota
Dec. 16	W	at N.Y. Giants	Mariota
Dec. 22	W	Washington	Mariota
Dec. 30	L	Indianapolis	Gabbert

Mariota (7-6), Gabbert (2-1)

2017 (9-7)

	,					
Date	W-L	Opponent	Starter			
Sept. 10	L	Oakland	Mariota			
Sept. 17	W	at Jacksonville	Mariota			
Sept. 24	W	Seattle	Mariota			
Oct. 1	L	at Houston	Mariota			
Oct. 8	L	at Miami	Cassel			
Oct. 16	W	Indianapolis	Mariota			
Oct. 22	W	at Cleveland	Mariota			
Nov. 5	W	Baltimore	Mariota			
Nov. 12	W	Cincinnati	Mariota			
Nov. 16	L	at Pittsburgh	Mariota			
Nov. 26	W	at Indianapolis	Mariota			
Dec. 3	W	Houston	Mariota			
Dec. 10	L	at Arizona	Mariota			
Dec. 17	L	at San Francisco	Mariota			
Dec. 24	L	Los Angeles Rams	Mariota			
Dec. 31	W	Jacksonville	Mariota			
Wild Car	rd					
Jan. 6	W	at Kansas City	Mariota			
Division	al					
Jan. 13	L	at New England	Mariota			
Mariota	Mariota (9-6, 1-1), Cassel (0-1)					

2016 (9-7)

2010 (3	7- <i>1</i>)			
Date	W-L	Opponent	Starter	
Sept. 11	L	Minnesota	Mariota	
Sept. 18	W	at Detroit	Mariota	
Sept. 25	L	Oakland	Mariota	
Oct. 2	L	at Houston	Mariota	
Oct. 9	W	at Miami	Mariota	
Oct. 16	W	Cleveland	Mariota	
Oct. 23	L	Indianapolis	Mariota	
Oct. 27	W	Jacksonville	Mariota	
Nov. 6	L	at San Diego	Mariota	
Nov. 13	W	Green Bay	Mariota	
Nov. 20	L	at Indianapolis	Mariota	
Nov. 27	W	at Chicago	Mariota	
Dec. 11	W	Denver	Mariota	
Dec. 18	W	at Kansas City	Mariota	
Dec. 24	L	at Jacksonville	Mariota	
Jan. 1	W	Houston	Cassel	

Mariota (8-7), Cassel (1-0)

2015 (3-13)

Date	W-L	Opponent	Starter	
Sept. 13	W	at Tampa Bay	Mariota	
Sept. 20	L	at Cleveland	Mariota	
Sept. 27	L	Indianapolis	Mariota	
Oct. 11	L	Buffalo	Mariota	
Oct. 18	L	Miami	Mariota	

Oct. 25	L	Atlanta	Mettenberger
Nov. 1	L	at Houston	Mettenberger
Nov. 8	W	at New Orleans	Mariota
Nov. 15	L	Carolina	Mariota
Nov. 19	L	at Jacksonville	Mariota
Nov. 29	L	Oakland	Mariota
Dec. 6	W	Jacksonville	Mariota
Dec. 13	L	at N.Y. Jets	Mariota
Dec. 20	L	at New England	Mariota
Dec. 27	L	Houston	Mettenberger
<u>Jan. 3</u>	L	at Indianapolis	Mettenberger

Mariota (3-9), Mettenberger (0-4)

2014 (2-14)

Date	W-L	Opponent	Starter
Sept. 7	W	at Kansas City	Locker
Sept. 14	L	Dallas	Locker
Sept. 21	L	at Cincinnati	Locker
Sept. 28	L	at Indianapolis	Whitehurst
Oct. 5	L	Cleveland	Locker
Oct. 12	W	Jacksonville	Whitehurst
Oct. 19	L	at Washington	Whitehurst
Oct. 26	L	Houston	Mettenberger
Nov. 9	L	at Baltimore	Mettenberger
Nov. 17	L	Pittsburgh	Mettenberger
Nov. 23	L	at Philadelphia	Mettenberger
Nov. 30	L	at Houston	Mettenberger
Dec. 7	L	N.Y. Giants	Mettenberger
Dec. 14	L	N.Y. Jets	Locker
Dec. 18	L	at Jacksonville	Whitehurst
Dec. 28	L	Indianapolis	Whitehurst
Looker /	4 4\	Whitehuret (4.4)	Mottophorger

Locker (1-4), Whitehurst (1-4), Mettenberger (0-6)

2013 (7-9)

_0.0(. –,		
Date	W-L	Opponent	Starter
Sept. 8	W	at Pittsburgh	Locker
Sept. 15	L	at Houston	Locker
Sept. 22	W	San Diego	Locker
Sept. 29	W	N.Y. Jets	Locker
Oct. 6	L	Kansas City	Fitzpatrick
Oct. 13	L	at Seattle	Fitzpatrick
Oct. 20	L	San Francisco	Locker
Nov. 3	W	at St. Louis	Locker
Nov. 10	L	Jacksonville	Locker
Nov. 14	L	Indianapolis	Fitzpatrick
Nov. 24	W	at Oakland	Fitzpatrick
Dec. 1	L	at Indianapolis	Fitzpatrick
Dec. 8	L	at Denver	Fitzpatrick
Dec. 15	L	Arizona	Fitzpatrick
Dec. 22	W	at Jacksonville	Fitzpatrick
Dec. 29	W	Houston	Fitzpatrick

Locker (4-3), Fitzpatrick (3-6)

2012 (6-10)

W-L	Opponent	Starter
L	New England	Locker
L	at San Diego	Locker
W	Detroit	Locker
L	at Houston	Locker
L	at Minnesota	Hasselbeck
W	Pittsburgh	Hasselbeck
W	at Buffalo	Hasselbeck
L	Indianapolis	Hasselbeck
L	Chicago	Hasselbeck
W	at Miami	Locker
L	at Jacksonville	Locker
L	Houston	Locker
L	at Indianapolis	Locker
W	N.Y. Jets	Locker
L	at Green Bay	Locker
	L L W L W W L L	L New England L at San Diego W Detroit L at Houston L at Minnesota W Pittsburgh W at Buffalo L Indianapolis L Chicago W at Miami L at Jacksonville L Houston L at Indianapolis W N.Y. Jets

Dec. 30 W Jacksonville Locker Locker (4-7), Hasselbeck (2-3)

2011 (9-7) Date W-I

Date	VV-L	Opponent	Starter
Sept. 11	L	at Jacksonville	Hasselbeck
Sept. 18	W	Baltimore	Hasselbeck
Sept. 25	W	Denver	Hasselbeck
Oct. 2	W	at Cleveland	Hasselbeck
Oct. 9	L	at Pittsburgh	Hasselbeck
Oct. 23	L	Houston	Hasselbeck
Oct. 30	W	Indianapolis	Hasselbeck
Nov. 6	L	Cincinnati	Hasselbeck
Nov. 13	W	at Carolina	Hasselbeck
Nov. 20	L	at Atlanta	Hasselbeck
Nov. 27	W	Tampa Bay	Hasselbeck
Dec. 4	W	at Buffalo	Hasselbeck
Dec. 11	L	New Orleans	Hasselbeck
Dec. 18	L	at Indianapolis	Hasselbeck
Dec. 24	W	Jacksonville	Hasselbeck
Jan. 1	W	at Houston	Hasselbeck

Hasselbeck (9-7)

2010 (6-10)

W-L	Opponent	Starter
W	Oakland	Young
L	Pittsburgh	Young
W	at N.Y. Giants	Young
L	Denver	Young
W	at Dallas	Young
W	at Jacksonville	Young
W	Philadelphia	Collins
L	at San Diego	Young
L	at Miami	Collins
L	Washington	Young
L	at Houston	Smith
L	Jacksonville	Collins
L	Indianapolis	Collins
W	Houston	Collins
L	at Kansas City	Collins
L	at Indianapolis	Collins
	W L W L W W L L L	W Oakland L Pittsburgh W at N.Y. Giants L Denver W at Dallas W at Jacksonville W Philadelphia L at San Diego L at Miami L Washington L at Houston L Jacksonville L Indianapolis W Houston L at Kansas City

Young (4-4), Collins (2-5), Smith (0-1)

2009 (8-8)

(-,		
Date	W-L	Opponent	Starter
Sept. 10	L	at Pittsburgh	Collins
Sept. 20	L	Houston	Collins
Sept. 27	L	at N.Y. Jets	Collins
Oct. 4	L	at Jacksonville	Collins
Oct. 11	L	Indianapolis	Collins
Oct. 18	L	at New England	Collins
Nov. 1	W	Jacksonville	Young
Nov. 8	W	at San Francisco	Young
Nov. 15	W	Buffalo	Young
Nov. 23	W	at Houston	Young
Nov. 29	W	Arizona	Young
Dec. 6	L	at Indianapolis	Young
Dec. 13	W	St. Louis	Young
Dec. 20	W	Miami	Young
Dec. 25	L	San Diego	Young
Jan. 3	W	at Seattle	Young
Young (8	3-2) C	ollins (0-6)	

Young (8-2), Collins (0-6)

2008 (13-3)

-000 (,			
Date	W-L	Opponent	Starter	
Sept. 7	W	Jacksonville	Young	
Sept. 14	W	at Cincinnati	Collins	
Sept. 21	W	Houston	Collins	
Sept. 28	W	Minnesota	Collins	
Oct. 5	W	at Baltimore	Collins	
Oct. 19	W	at Kansas City	Collins	

YEAR-BY-YEAR STARTING QUARTERBACKS SINCE 2000

Oct. 27	W	Indianapolis	Collins		
Nov. 2	W	Green Bay	Collins		
Nov. 9	W	at Chicago	Collins		
Nov. 16	W	at Jacksonville	Collins		
Nov. 23	L	N.Y. Jets	Collins		
Nov. 27	W	at Detroit	Collins		
Dec. 7	W	Cleveland	Collins		
Dec. 14	L	at Houston	Collins		
Dec. 21	W	Pittsburgh	Collins		
Dec. 28	L	at Indianapolis	Collins		
Divisional					
Jan. 10	L(P)	Baltimore	Collins		
Young (1-0), Collins (12-3, 0-1)					

roung (1-0), comms (1

2007 (10-6)

Date	W-L	Opponent	Starter		
Sept. 9	W	at Jacksonville	Young		
Sept. 16	L	Indianapolis	Young		
Sept. 24	W	at New Orleans	Young		
Oct. 7	W	Atlanta	Young		
Oct. 14	L	at Tampa Bay	Young		
Oct. 21	W	at Houston	Collins		
Oct. 28	W	Oakland	Young		
Nov. 4	W	Carolina	Young		
Nov. 11	L	Jacksonville	Young		
Nov. 19	L	at Denver	Young		
Nov. 25	L	at Cincinnati	Young		
Dec. 2	W	Houston	Young		
Dec. 9	L	San Diego	Young		
Dec. 16	W	at Kansas City	Young		
Dec. 23	W	N.Y. Jets	Young		
Dec. 30	W	at Indianapolis	Young		
Wild Card					
Jan. 6	L(P)	at San Diego	Young		
Young (9-6, 0-1), Collins (1-0)					

2006 (8-8)

Date	W-L	Opponent	Starter		
Sept. 10	L	N.Y. Jets	Collins		
Sept. 17	L	at San Diego	Collins		
Sept. 24	L	at Miami	Collins		
Oct. 1	L	Dallas	Young		
Oct. 8	L	at Indianapolis	Young		
Oct. 15	W	at Washington	Young		
Oct. 29	W	Houston	Young		
Nov. 5	L	at Jacksonville	Young		
Nov. 12	L	Baltimore	Young		
Nov. 19	W	at Philadelphia	Young		
Nov. 26	W	N.Y. Giants	Young		
Dec. 3	W	Indianapolis	Young		
Dec. 10	W	at Houston	Young		
Dec. 17	W	Jacksonville	Young		
Dec. 24	W	at Buffalo	Young		
Dec. 31	L	New England	Young		
Va /) E) C	Callina (0.2)			

Young (8-5), Collins (0-3)

2005 (4-12)

2000 (-	* : <i>~,</i>			
Date	W-L	Opponent	Starter	
Sept. 11	L	at Pittsburgh	McNair	
Sept. 18	W	Baltimore	McNair	
Sept. 25	L	at St. Louis	McNair	
Oct. 2	L	Indianapolis	McNair	
Oct. 9	W	at Houston	McNair	
Oct. 16	L	Cincinnati	McNair	
Oct. 23	L	at Arizona	Volek	
Oct. 30	L	Oakland	McNair	
Nov. 6	L	at Cleveland	McNair	
Nov. 20	L	Jacksonville	McNair	
Nov. 27	W	San Francisco	McNair	
Dec. 4	L	at Indianapolis	McNair	
Dec. 11	W	Houston	McNair	

Dec. 24	L	at Miami	McNair Mauck	
<u> </u>		at Jacksonville , Volek (0-1), Mau	Mauck	

2004 (5-11)

Date	W-L	Opponent	Starter		
Sept.11	W	at Miami	McNair		
Sept.19	L	Indianapolis	McNair		
Sept. 26	L	Jacksonville	McNair		
Oct. 3	L	at San Diego	Volek		
Oct. 11	W	at Green Bay	McNair		
Oct. 17	L	Houston	McNair		
Oct. 24	L	at Minnesota	McNair		
Oct. 31	W	Cincinnati	Volek		
Nov. 14	L	Chicago	Volek		
Nov. 21	W	at Jacksonville	McNair		
Nov. 28	L	at Houston	McNair		
Dec. 5	L	at Indianapolis	Volek		
Dec. 13	L	Kansas City	Volek		
Dec. 19	L	at Oakland	Volek		
Dec. 25	L	Denver	Volek		
Jan. 2	W	Detroit	Volek		

Volek (2-6), McNair (3-5)

2003 (12-4)

Date	W-L	Opponent	Starter		
Sept. 7	W	Oakland	McNair		
Sept. 14	L	at Indianapolis	McNair		
Sept. 21	W	New Orleans	McNair		
Sept. 28	W	at Pittsburgh	McNair		
Oct. 5	L	at New England	McNair		
Oct. 12	W	Houston	McNair		
Oct. 19	W	at Carolina	McNair		
Oct. 26	W	at Jacksonville	McNair		
Nov. 9	W	Miami	McNair		
Nov. 16	W	Jacksonville	McNair		
Nov. 23	W	at Atlanta	McNair		
Dec. 1	L	at N.Y. Jets	McNair		
Dec. 7	L	at Indianapolis	McNair		
Dec. 14	W	Buffalo	Volek		
Dec. 21	W	at Houston	McNair		
Dec. 28	W	Tampa Bay	O'Donnell		
Wild Card					
Jan. 3	W (P)	at Baltimore	McNair		
Divisional					
Jan. 10	L (P)	at New England	McNair		
McNair (10-4, 1-1), Volek (1-0), O'Donnell (1-0)					

2002 (11-5)

Date	W-L	Opponent	Starter		
Sept. 8	W	Philadelphia	McNair		
Sept. 15	L	at Dallas	McNair		
Sept. 22	L	Cleveland	McNair		
Sept. 28	L	at Oakland	McNair		
Oct. 6	L	Washington	McNair		
Oct. 13	W	Jacksonville	McNair		
Oct. 27	W	at Cincinnati	McNair		
Nov. 3	W	at Indianapolis	McNair		
Nov. 10	W	Houston	McNair		
Nov. 17	W	Pittsburgh	McNair		
Nov. 24	L	at Baltimore	McNair		
Dec. 1	W	at N.Y. Giants	McNair		
Dec. 8	W	Indianapolis	McNair		
Dec. 16	W	New England	McNair		
Dec. 22	W	at Jacksonville	McNair		
Dec. 29	W	at Houston	McNair		
Divisional					
	٠,	Pittsburgh	McNair		
AFC Cha	ampio	nship			
Jan. 19	L (P)	at Oakland	McNair		

McNair (11-5, 1-1)

2001 (7-9)

Date	W-L	Opponent	Starter
Sept. 9	L	Miami	McNair
Sept. 23	L	at Jacksonville	O'Donnell
Oct. 7	L	at Baltimore	McNair
Oct. 14	W	Tampa Bay	McNair
Oct. 21	W	at Detroit	McNair
Oct. 29	L	at Pittsburgh	McNair
Nov. 4	W	Jacksonville	McNair
Nov. 12	L	Baltimore	McNair
Nov. 18	W	at Cincinnati	McNair
Nov. 25	L	Pittsburgh	McNair
Dec. 2	W	at Cleveland	McNair
Dec. 9	L	at Minnesota	McNair
Dec. 16	W	Green Bay	McNair
Dec. 22	W	at Oakland	McNair
Dec. 30	L	Cleveland	McNair
Jan. 6	L	Cincinnati	McNair
Maklain A	7 0)	O/Dammall (0.4)	

McNair (7-8), O'Donnell (0-1)

2000 (13-3)

Date	W-L	Opponent	Starter		
Sept. 3	L	at Buffalo	McNair		
Sept. 10	W	Kansas City	McNair		
Sept. 24	W	at Pittsburgh	O'Donnell		
Oct. 1	W	N.Y. Giants	McNair		
Oct. 8	W	at Cincinnati	McNair		
Oct. 16	W	Jacksonville	McNair		
Oct. 22	W	at Baltimore	McNair		
Oct. 30	W	at Washington	McNair		
Nov. 5	W	Pittsburgh	McNair		
Nov. 12	L	Baltimore	McNair		
Nov. 19	W	Cleveland	McNair		
Nov. 26	L	at Jacksonville	McNair		
Dec. 3	W	at Philadelphia	McNair		
Dec. 10	W	Cincinnati	McNair		
Dec. 17	W	at Cleveland	McNair		
Dec. 25	W	Dallas	McNair		
Divisional					
Jan. 7	L(P)	Baltimore	McNair		
McNair (McNair (12-3, 0-1), O'Donnell (1-0)				

AFL ALL-PRO

1960 George Blanda, QB (Honorable Mention, UPI)

Billy Cannon, RB (Second Team, UPI, OF)

Mike Dukes, LB (First Team, UPI)

Don Floyd, DE (Honorable Mention, UPI)

Bill Groman, E (First Team, UPI, OF)

Charlie Hennigan, RB (Honorable Mention, UPI)

Al Jamison, T (First Team, AP, Second Team OF)

Mark Johnston, S (First Team, AP, Second Team, UPI, OF)

Rich Michael, T (First Team, UPI, OF)

Dennit Morris, LB (Second Team OF, Honorable Mention, UPI)

Jim Norton, S (Honorable Mention, UPI)

Hugh Pitts, LB (Honorable Mention, UPI)

Dave Smith, (First Team, AP, UPI, OF)

Julian Spence, CB (First Team, UPI)

Orville Trask, DT (Second Team, UPI, OF) Fred Wallner, T (Honorable Mention, UPI)

1961 Tony Banfield, CB (First Team, AP, UPI, OF, SN, Second Team, NY)

George Blanda, QB (First Team, AP, UPI, OF, SN, NY)

Billy Cannon, HB (First Team, AP, UPI, OF, SN, NY)

Don Floyd, DE (First Team, OF)

Bill Groman, E (First Team, AP, SN, Second Team, UPI, NY)

Charlie Hennigan, E (First Team, AP, UPI, OF, SN, NY)

Ed Husmann, DT (Second Team, UPI, NY)

Al Jamison, T (First Team, AP, UPI, OF, SN, NY)

Mark Johnston, S (First Team, NY)

Jim Norton, S (Second Team, UPI, NY)

Bob Schmidt, C (Second Team, OF)

Bob Talamini, G (Second Team, OF, UPI)

Charley Tolar, FB (Second Team, UPI, OF)

1962 Tony Banfield, CB, (First Team, AP, UPI, OF)

George Blanda, QB (Second Team, AP, UPI)

George Bianda, QB (Second Team, AF, OF

Doug Cline, OLB (Second Team, AP UPI)

Don Floyd, DE (First Team, AP, UPI, OF)

Charlie Hennigan, E (First Team, AP, UPI, OF)

Ed Husmann, DT (First Team AP, UPI)

Al Jamison, T (First Team, AP, UPI)

Jim Norton, S (First Team, UPI, Second Team, AP)

Bob Schmidt, C (Second Team, AP, UPI)

Bob Talamini, G (First Team UPI, OF)

Charley Tolar, FB (Second Team, AP, UPI)

1963 Tony Banfield, CB (First Team, AP, UPI, OF, PF)

George Blanda, QB (Second Team, AP, NY)

Doug Cline, OLB (Second Team, AP, NY, UPI)

Don Floyd, DE (Second Team, NY)

Fred Glick, S (First Team, AP, UPI, OF, NEA, NY)

Charlie Hennigan, E (Second Team, NEA, NY, Honorable Mention, AP)

Ed Husmann, DT (Second Team, UPI)

Bobby Jancik, S (Second Team, NY, Honorable Mention, AP, UPI)

Rich Michael, T (Honorable Mention, UPI)

Bob Schmidt, C (Second Team, UPI, NEA)

 ${\bf Bob\ Talamini,\ G\ (First\ Team,\ AP,\ OF,\ NEA,\ NY,\ Second\ Team,\ UPI)}$

Hogan Wharton, G (Honorable Mention, AP)

1964 Sonny Bishop, T (Second Team, UPI)

Sid Blanks, T (Second Team, UPI)

Don Floyd, DE (Second Team, UPI)

Fred Glick, S (First Team, OF, Second Team, NEA)

Charlie Hennigan, E (First Team, AP, UPI, NEA, OF, NY)

Pete Jaquess, CB (Second Team, AP)

Bob Talamini, G (First Team, NEA, OF, Second Team, AP, UPI, NY)

1965 Sonny Bishop, G (Second Team, NY)

Ode Burrell, RB (Second Team, NY)

Willie Frazier, TE (First Team, AP, UPI, OF, NEA, NY)

W.K. Hicks, CB (Second Team, AP, UPI, NY)

Bob Talamini, G (First Team, AP, UPI, OF, NY)

1966 Johnny Baker, OLB (Second Team, NEA)

George Blanda, K (Second Team, NY)

Walter Suggs, T (Second Team, UPI, NEA)

Bob Talamini, G (First Team, OF, Second Team, UPI, NEA, NY)

1967 Miller Farr, CB (First Team, AP, UPI, NEA, SN, FN, NY, DE)

LEGEND

AP - Associated Press

CP - College & Pro Football Newsweekly

DMN - Dallas Morning News

DB - Dick Butkus Football Network

DE - Detroit News

DH - Don Heinrich (Pro Football Scouts)

DP - Diet Pepsi Rookie Rookie of the Year

DZ - Paul Zimmerman (N.Y. Post, 1969 -78; Sports III., 1979-present)

FD - Football Digest

FI - NFL Films

FN - Football News

FO - Gordon Forbes, USA Today

FW - Pro Football Weekly

FX - Larry Fox, N.Y. Daily News

GN - Gannett News Service

HF - Pro Football Hall of Fame

JT - Joe Theismann

NA - The National

NBC - NBC Sports.com

NEA - Newspaper Enterprise Association

NY - New York Daily News

OA - Bob Oates, L.A. Times

OF - Official AFL Team

PF - Pro Football Digest

PK - Peter King, Sports Illust.

RS - Pamela Robbins Scott

SI - Sports Illustrated

SN - The Sporting News

TP - Topps All-Pro Team

UPI - United Press International

USA - USA Today

WA - Pro Football Writers of America

Hoyle Granger, RB (Second Team, AP, UPI, NEA)

Pat Holmes, DE (First Team, AP, UPI, NEA, FN, DE, Second Team, SN. NY)

Bobby Maples, C (Second Team, AP, UPI, NY)

Jim Norton, S (First Team, FN, DE, Second Team, AP, UPI, NY) Walter Suggs, T (First Team, SN, FN, Second Team, AP, UPI, NEA) Bob Talamini, G (First Team, AP, UPI, NEA, SN, FN, DE)

George Webster, OL (First Team, AP, UPI, NEA, SN, FN, NY, DE) 1968 Miller Farr, CB (First Team, PF, AP, UPI, NEA, SN, FN, NY, FW)

1968 Miller Farr, CB (First Team, PF, AP, UPI, NEA, SN, FN, NY, FW Hoyle Granger, RB (Second Team, FN)

Ken Houston, S (Second Team, SN, NEA)

Alvin Reed, TE (First Team, SN, FN, NY, Second Team, AP, UPI) Walter Suggs, T (First Team, SN, Second Team, AP, UPI, NEA, FN) George Webster, OLB (First Team, PF, WA, AP, UPI, NEA, SN, FN, NY, FW)

1969 Elvin Bethea, DE (Second Team, UPI)

Sonny Bishop, G (Second Team, SN, Honorable Mention, UPI) Garland Boyette, MLB (Honorable Mention, UPI)

Miller Farr, CB (First Team, SN, Second Team, AP, UPI, NEA, NY, SI)

Hoyle Granger, RB (Second Team, SI, Honorable Mention, UPI, PF) Ken Houston, S (First Team, NY, SI, Second Team, AP, UPI, SN,

FN)

Alvin Reed, TE (First Team, SN, Second Team, AP, UPI, NEA, NY, SI, PF)

Tom Regner, G (Honorable Mention, UPI)

George Webster, OLB (First Team, WA, AP, UPI, NEA, SN, NY, SI, PF, Second Team, HF, NEA)

Walter Suggs, T (Second Team, AP, UPI, NEA, NY)

NFL ALL-PRO

- 1970 Ken Houston, S (Second Team, NEA)
- 1971 Ken Houston, S (First Team, DZ, TP, FW, Second Team, WA, NEA, FN)
- 1972 Ken Houston, S (Second Team, WA, NEA)
- 1973 Elvin Bethea, DE (Second Team, NEA)
- 1975 Elvin Bethea, DE (First Team, FN, CP, Second Team, AP, NEA) Robert Brazile, OLB (First Team, DZ) Curley Culp, DT (First Team, AP, WA, NEA, NY, FW) Billy Johnson, KR (First Tean, FW, Second Team, FN)
- 1976 Robert Brazile, OLB (First Team, WA, FN, NY, Second Team, AP)
- 1977 Robert Brazile, OLB (First Team, NEA, Second Team, AP)
 Ken Burrough, WR (Second Team, AP, NEA)
 Curley Culp, DT (Second Team, NEA)
 Billy Johnson, KR (First Team, AP, WA, TP, NY, FX, CP, RS, FW)
- 1978 Elvin Bethea, DE (Second Team, NEA) Robert Brazile, OLB (First Team, AP, WA, NEA, CP, FW) Earl Campbell, RB (First Team, AP, WA, NEA, CP, DZ, NY, FX, FW) Curley Culp, DT (Second Team, AP, NEA)
- 1979 Elvin Bethea, DE (Second Team, AP)

Robert Brazile, OLB (First Team, AP, FW, NEA, WA)

Earl Campbell, RB (First Team, AP, SN, FW, NEA, WA)

Curly Culp, DT (Second Team, AP)

Toni Fritsch, PK (First Team, AP, WA, NEA, DZ)

Leon Gray, T (First Team, AP, WA, NEA, CP, FW)

Vernon Perry, S (First Team, DZ)

Mike Reinfeldt, S (First Team, AP, WA, NEA, CP, NY, FX, FW)

- 1980 Gregg Bingham, ILB (First Team, FX)
 - Robert Brazile, OLB (First Team, WA, NEA, SN, CP, FD, FX, FW, Second Team, AP)

Earl Campbell, RB (First Team, AP, WA, NEA, SN, CP, FD, DZ, NY, FX, FW)

Leon Gray, T (First Team, AP, WA, SN, FD, FW, Second Team, NEA)

Bob Young, G (First Team, FD)

1981 Gregg Bingham, ILB (Honorable Mention, DH) Robert Brazile, OLB (Second Team, AP, DH)

Earl Campbell, RB (First Team, CP, Second Team, DH)

Dave Casper, TE (Honorable Mention, DH)

Vernon Perry, S (First Team, CP, Honorable Mention, DH)

- 1982 Earl Campbell, RB (Honorable Mention, DH)
 Dave Casper, TE (Honorable Mention, OA)
- 1983 Earl Campbell, RB (Honorable Mention, DH) Mike Munchak, G (Second Team, NEA)
- 1984 Mike Munchak, G (Second Team, NEA, DH)
- 1985 Bo Eason, S (Second Team, NEA)

Bruce Matthews, T (Honorable Mention, DH)

Mike Munchak, T (First Team, FD, Second Team, AP, NEA, DH)

- 1986 Bruce Matthews, T (Third Team, GN)
- 1987 Keith Bostic, S (First Team, NEA, FD, FI, Second Team, AP, DH) Ray Childress, DE (Honorable Mention, DH)

Ernest Givins, WR (Honorable Mention, DH)

Warren Moon, QB (Honorable Mention, DH)

Mike Munchak, G (First Team, AP, WA, NEA, SN, FO, FD, TP, DH) Mike Rozier, RB (Honorable Mention, DH)

1988 Patrick Allen, CB (Honorable Mention, AP)

Keith Bostic, S (Honorable Mention, AP)

Ray Childress, DE (Second Team, AP, NEA, CP, FD, Honorable Mention, DH)

Jeff Donaldson, S (Second Team, CP, Honorable Mention, AP, DH) Drew Hill, WR (First Team, DH, Honorable Mention, AP)

Bruce Matthews, G (First Team, AP, WA, SN, FD, FO, DZ, DH, FW, Second Team, NEA, CP)

Warren Moon, QB (Honorable Mention, DH)

Mike Munchak, G (First Team, WA, NEA, FO, FW, Second Team, AP)

1989 Ray Childress, DE (Second Team, AP, Honorable Mention, DH) Bruce Matthews, G (First Team, AP, SN, DZ, FD, FI, FW, Second Team, NEA, CP)

Greg Montgomery, P (First Team, NEA, Honorable Mention, DH) Warren Moon, QB (Honorable Mention, DH)

Mike Munchak, G (First Team, NEA, FO, Second Team, AP) Eugene Seale, ST (First Team, FW)

1990 Ray Childress, DE (First Team, WA, CP, FO, DZ, SN, DH, Second Team, AP, NEA, NA, Honorable Mention, PK)

Ernest Givins, WR (Second Team, AP, Honorable Mention, DH, PK)

Drew Hill, WR (Honorable Mention, AP, DH) Haywood Jeffires, WR (Second Team, CP, NA, Honorable Mention,

DH)
Richard Johnson, CB (Second Team, CP, Honorable Mention, AP)

Terry Kinard, S (Honorable Mention, AP)
Bruce Matthews, G (First Team, AP, WA, NEA, CP, FO, SN, FI, DH, FW, Second Team, PK)

Bubba McDowell, S (Honorable Mention, AP, DH)

Greg Montgomery, P (Honorable Mention, AP, DH)

Warren Moon, QB (First Team, SN, FI, Second Team, AP, DH, Honorable Mention, FD, PK)

Mike Munchak, G (Second Team, AP, DH)

1991 Ray Childress, DT (First Team, NEA, CP, FO, FD, FI, DH, Honorable Mention, AP)

Cris Dishman, CB (First Team, AP, FO, FD, FI, DH, FW, Second Team, CP)

William Fuller, DE (Honorable Mention, AP, DH)

Haywood Jeffires, WR (First Team, AP, WA, FD, FI, Second Team, NEA, CP, DH)

Bruce Matthews, C (First Team, NEA, FD, FI, FW, Second Team, AP, CP)

Bubba McDowell, S (Second Team, AP, CP, DH)

Warren Moon, QB (Honorable Mention, AP, DH)

Mike Munchak, G (First Team, AP, WA, FW, CP, FD, Second

Team, NEA, Honorable Mention, DH)

Bo Orlando, S (Honorable Mention, AP)

Al Smith, MLB (First Team, WA, FW, Second Team, CP, DH, Honorable Mention, AP)

1992 Ray Childress, DT (First Team, AP, WA, NEA, CP, FO, DZ, FI, JT) Cris Dishman, S (Honorable Mention, AP)

William Fuller, DE (Honorable Mention, AP, JT)

Ernest Givins, WR (Honorable Mention, JT)

Linest Givins, vvix (Honorable Mention, JT)

Haywood Jeffires, WR (Honorable Mention, AP, JT)

Bruce Matthews, C (First Team, AP, WA, NEA, SN, FD, JT, Second Team, CP)

Bubba McDowell, S (First Team, JT, Honorable Mention, AP)

Greg Montgomery, P (Honorable Mention, AP, JT)

Mike Munchak, G (Second Team, AP, CP, JT)

Al Smith, MLB (First Team, AP, FD, Second Team, NEA, CP, FO, Honorable Mention, JT)

Lorenzo White, RB (Honorable Mention, AP, JT)

1993 Ray Childress, DT (First Team, FO, Second Team, AP, CP, FD, Honorable Mention, JT)

Al Del Greco, K (Second Team, FD, Honorable Mention, AP)

Cris Dishman, CB (Honorable Mention, AP, JT)

Sean Jones, DE (Honorable Mention, AP, JT)

Bruce Matthews, C (First Team, WA, SN, CP, FD, FI, Second Team, AP)

Greg Montgomery, P (First Team, AP, WA, SN, CP, FD, FI, Honorable Mention, JT)

Warren Moon, QB (Honorable Mention, AP, JT)

Mike Munchak, G (First Team, FD, FI, Second Team, AP, CP)

Bo Orlando, S (Honorable Mention, AP)

Marcus Robertson, S (First Team, AP, SN, JT, Second Team, CP) Webster Slaughter, WR (Honorable Mention, AP)

Al Smith, MLB (Honorable Mention, AP)

1994 Rich Camarillo, P (Honorable Mention, AP)

Bruce Matthews, C (Honorable Mention, AP)

1995 Michael Barrow, MLB (First Team, DZ)

Blaine Bishop, S (First Team, DZ, Second Team, FD, Honorable Mention, AP)

Darryll Lewis, CB (First Team, FD, TJ, Honorable Mention, AP) Bruce Matthews, G (Second Team, BM, Honorable Mention, AP) Mark Stepnoski, C (Honorable Mention, AP)

1996 Blaine Bishop, S (Honorable Mention, AP)

Al Del Greco, K (Honorable Mention, AP)

Cris Dishman, CB (Honorable Mention, AP)

Mel Gray, KR (Honorable Mention, AP)

Bruce Matthews, G, (First Team, DB, Second Team, AP, FD)

John Henry Mills, ST (Second Team, FI)

Mark Stepnoski, C (Second Team, AP, FD) 1997 Blaine Bishop, S (Honorable Mention, AP)

Brad Hopkins, T (First Team, DZ, Honorable Mention, AP)

Bruce Matthews, G (Honorable Mention, AP)

Marcus Robertson, S (First Team, DZ, Honorable Mention, AP) Craig Hentrich, P (First Team, AP, WA, CP, SN, FD, USA)

Bruce Matthews, G (First Team, AP, WA, SN, USA, Second Team,

Frank Wycheck, TE (First Team, DZ, Second Team, CP, FD)

1999 Eddie George, RB (Second Team, AP, CP, FD)

Jevon Kearse, DE (First Team, AP, DZ, CP, SN, FD, FW, WA)

Bruce Matthews, G (First Team, AP, FD, FW, WA)

Jon Runyan, T (Second Team, AP, FD)

2000 Blaine Bishop, S (First Team, FD, Second Team, AP)

Keith Bulluck, ST (Second Team, FD)

Eddie George, RB (First Team, AP, CP, FD, FW, WA)

Jevon Kearse, DE (First Team, FO)

Derrick Mason, KR (First Team, AP, CP, DZ, FO, FW, SN, WA, Second Team FD)

Bruce Matthews, G (First Team, AP, FW, SN, FD, WA)

Samari Rolle, CB (First Team, AP, CP, FD, FW, SN, WA)

2001 Frank Wycheck, TE (Second Team, AP)

2002 Keith Bulluck, LB (Second Team, AP)

2003 Keith Bulluck, LB (First Team, AP, DZ, FW, WA, PK) Steve McNair, QB (Second Team, AP, FD, First Team, DZ)

Craig Hentrich, P (First Team, PD) 2004 Keith Bulluck, LB (First Team, DZ)

2007 Albert Haynesworth, DT (First Team, AP, DZ, FW, WA)

Rob Bironas, K (First Team, AP, SN, SI)

2008 Albert Haynesworth, DT (First Team, AP, SN, SI, NBC, DMN) Cortland Finnegan, CB (First Team, AP, SN, SI, NBC, DMN)

Kevin Mawae, C (First Team, AP, NBC)

Michael Roos, OT (First Team, AP, SN, SI, DMN)

David Stewart, OT (Second Team, AP)

2009 Tony Brown, DT (SI)

Chris Johnson, RB (First Team, AP, SN, SI, FW/WA)

Michael Roos, OT (First Team, DMN, Second Team, AP)

2010 Michael Griffin, S (Second Team, AP)

2011 Michael Roos, OT (First Team, SN)

2013 Jurrell Casey, DT (Second Team, AP)

Alterraun Verner, CB (First Team, SI, Second Team, AP)

2016 Jack Conklin, T (First Team, AP)

2017 Kevin Byard, S (First Team, AP, WA)

Brett Kern, P (First Team, SN, Second Team, AP)

Taylor Lewan, T (First Team, SN)

2018 Kevin Byard, S (Second Team, WA)

2019 Derrick Henry, RB (First Team, WA, Second Team, AP) Derrick Henry, Flex (Second Team, AP)

Brett Kern, P (First Team, AP, WA, SN)

2020 Derrick Henry, RB (First Team, AP, WA, SN)

ALL-AFC

1970 Elvin Bethea, DE (Honorable Mention, UPI)

Glen Ray Hines, T (Honorable Mention, UPI)

Ken Houston, S (First Team, FW, Second Team, UPI)

Jerry LeVias, WR (Honorable Mention, UPI)

Zeke Moore, CB (Honorable Mention, UPI)

Ron Pritchard, OLB (Second Team, UPI)

Alvin Reed, TE (First Team, UPI, FW)

Walter Suggs, T (Honorable Mention, UPI)

1971 Elvin Bethea, DE (First Team, FW, Second Team, UPI) Ken Houston, S (First Team, UPI, SN, FW) Ron Pritchard, OLB (Second Team, UPI)

1972 Elvin Bethea, DE (First Team, SN, Second Team, UPI) Ken Houston, S (Second Team, UPI) Guy Murdock, C (All-Rookie)

Mike Tilleman, DT (Honorable Mention, UPI)

1973 Gregg Bingham, LB (All-Rookie) Elvin Bethea, DE (Second Team, UPI) John Matuszak, DT (All-Rookie)

1974 Elvin Bethea, DE (First Team, FW, TP, Second Team, UPI) Gregg Bingham, MLB (Honorable Mention, UPI) Ken Burrough, WR (Honorable Mention, UPI)

1975 Elvin Bethea, DE (First Team, NY)

Robert Brazile, OLB (Second Team, UPI, All-Rookie)

Curley Culp, DT (First Team, AP, UPI, SN, FW, NY, TP) Billy Johnson, KR (First Team, FW, TP)

1976 Elvin Bethea, DE (Honorable Mention, UPI)

Robert Brazile, OLB (First Team, UPI, SN, FW, NY, TP, PB)

Curley Culp, DT (First Team, SN, FW, TP, PB, Second Team, UPI)

1977 Elvin Bethea, DE (Honorable Mention, UPI) Robert Brazile, OLB (Second Team, UPI)

Ken Burrough, WR (Second Team, UPI)

Rob Carpenter, RB (All-Rookie)

Curley Culp, DT (First Team, FW, Honorable Mention, UPI)

Bill Currier, DB (All-Rookie)

Billy Johnson, KR (First Team, FW, NY)

George Reihner, G (All-Rookie)

1978 Elvin Bethea, DE (First Team, UPI, FW, NY, FX)

Robert Brazile, OLB (First Team, UPI, SN, FW, FX, TP) Earl Campbell, RB (First Team, UPI, SN, FW, NY, FX, TP, All-Rook-

Curley Culp, DT (Second Team, UPI) Greg Sampson, T (Second Team, UPI)

1979 Jesse Baker, DE (All-Rookie)

Robert Brazile, OLB (First, UPI, SN, FW)

Earl Campbell, RB (First Team, UPI, SN, FW, NY, FX, TP)

Curley Culp, DT (Second Team, UPI)

Toni Fritsch, PK (First Team, UPI, SN, FW, NY, FX, TP)

Leon Gray, T (First Team, UPI, SN, FW)

Carl Mauck, C (Second Team, UPI)

Vernon Perry, S (All-Rookie)

Mike Reinfeldt, S (First Team, UPI, SN, FW, NY, FX, TP)

1980 Gregg Bingham, ILB (First Team, FX)

Robert Brazile, OLB (First Team, UPI, FW, NY, FX, TP, PB)

Earl Campbell, RB (First Team, UPI, FW, NY, FX, TP, PB)

Leon Gray, T (First Team, UPI, FW, TP)

Carl Mauck, C (First Team, FX, Honorable Mention, UPI)

Vernon Perry, S (Second Team, UPI)

Mike Reinfeldt, S (Second Team, UPI)

Carl Roaches, KR (All-Rookie)

Greg Stemrick, CB (Second Team, UPI)

1981 Robert Brazile, OLB (First Team, TP, Second Team, UPI)

Earl Campbell, RB (First Team, FX, NY, Second Team, UPI) Leon Gray, T (Second Team, UPI)

Vernon Perry, S (First Team, FX)

Carl Roaches, KR (First Team, FW, TP)

1982 Robert Brazile, OLB (First Team, UPI)

Steve Brown, CB (All-Rookie) Bruce Matthews, T (All-Rookie)

Harvey Salem, T (All-Rookie)

Tim Smith, WR (First Team, FW)

Brian Sochia, DT (All-Rookie) 1984 Warren Moon (All-Rookie)

Mike Munchak, G (First Team, FW, Second Team, UPI)

Dean Steinkuhler, T (All-Rookie)

1985 Ray Childress, DE (All-Rookie, WA)

Mike Munchak, G (First Team, FN, Second Team, FN, UPI) Ray Childress, DE (First Team, FN)

Ernest Givins, WR (All-Rookie, FW, WA)

Keith Bostic, S (First Team, UPI, FW)

Mike Munchak, G (First Team, UPI, FW, FN)

Mike Rozier, RB (Second Team, UPI)

1988 Ray Childress, DE (First Team, UPI, FW)
Drew Hill, WR (Second Team, UPI)

Prive Matthews C. (First Team, UPI, FW)

Bruce Matthews, G (First Team, UPI, FW, FN) Warren Moon, QB (Second Team, UPI)

Warren Moon, QB (Second Team, UPI)

Mike Munchak, G (First Team, FW, Second Team, UPI)

Eugene Seale, ST (First Team, FW)

1989 Ray Childress, DE (Second Team, UPI)
John Grimsley, ILB (Second Team, UPI)

Bruce Matthews, G (First Team, UPI, FW, FN)

Bubba McDowell, CB (All-Rookie, FW, WA)

Greg Montgomery, P (First Team, UPI, FW)

Warren Moon, QB (First Team, UPI, FN)

Mike Munchak, G (First Team, UPI, FW)

Tony Zendejas, K (Second Team, UPI)

1990 Ray Childress, DT (First Team, FN, Second Team, UPI) Ernest Givins, WR (First Team, UPI)

Drew Hill, WR (First Team, FN, Second Team, UPI)

Bruce Matthews, G (First Team, UPI, FW, FN) Warren Moon, QB (First Team, UPI, FW, FN)

Mike Munchak, G (First Team, FN, Second Team, UPI)

1991 Ray Childress, DT (First Team, UPI, FW)

Cris Dishman, CB (First Team, UPI, FW, FN)

John Flannery, G/C (All-Rookie, FW, WA)

William Fuller, DE (First Team, UPI, FW, FN)

Haywood Jeffires, WR (First Team, UPI, FW, FN)

Bruce Matthews, C (First Team, FW)

Mike Munchak, G (First Team, UPI, FW, FN)

Al Smith, (First Team, UPI, FW, FN)

1992 Ray Childress, DT (First Team, FW)

Haywood Jeffires, WR (First Team, UPI, FW, FN)

Bruce Matthews, C (First Team, UPI, FW, FN)

Greg Montgomery, P (First Team, UPI)

Mike Munchak, G (First Team, UPI, FW, FN)

Eddie Robinson, LB (All-Rookie, FW, WA)

Al Smith, MLB (First Team, FW, FN)

1993 Ray Childress, DT (First Team, UPI, FW, FN)

Brad Hopkins, T (All-Rookie, FW, WA)

Bruce Matthews, C (First Team, UPI, FW, FN) Greg Montgomery, P (First Team, UPI, FW, FN)

Mike Munchak, G (First Team, UPI, FW, FN)

1995 Blaine Bishop, S (First Team, UPI, FW, FN)

Darryll Lewis, CB (First Team, FN, Second Team, UPI)

Bruce Matthews, G (First Team, UPI, FW, FN)

Marcus Robertson, S (First Team, UPI, FW)

Chris Sanders, WR (All-Rookie, FW, WA)

Gary Walker, DT (All-Rookie, FW, WA)

1996 Blaine Bishop, S (Second Team, UPI)

Al Del Greco, K (Second Team, UPI)

Eddie George, RB (Second Team, UPI, All-Rookie, FW, WA)

Bruce Matthews, G (First Team, UPI, FW, FN)

John Henry Mills, ST (First Team, FW) Mark Stepnoski, C (Second Team, UPI)

1997 Kenny Holmes, DE (All-Rookie, FW, WA)

Bruce Matthews, G (First Team, FW, FN)

1998 Craig Hentrich, P (First Team, FW, FN)

Kevin Long, C (All-Rookie, FW, WA)

Bruce Matthews, G (First Team, FW, FN)

1999 Eddie George, RB (First Team, FW)

Jevon Kearse, DE (First Team, FW, FN, All-Rookie, FW, WA)

Bruce Matthews, G (First Team, FW, FN)

John Thornton, DT (All-Rookie, FW, WA)

2000 Blaine Bishop, S (First Team, FN)

Eddie George, RB (First Team, FN, FW)

Brad Hopkins, T (First Team, FW)

Derrick Mason, KR (First Team, FN, FW), PR (First Team, FW)

Bruce Matthews, G (First Team, FN, FW)

Samari Rolle, CB (First Team, FW, FN)

2002 Jeff Fisher (Coach of the Year, FD)

Steve McNair, QB (First Team, SI) (3rd in MVP voting, AP)

Carlos Hall, DE (All-Rookie, FW, WA)

Keith Bulluck, LB (First Team, FW, FD) (Second Team All-Pro, AP)

Lance Schulters, S (First Team, FW)

Kevin Carter, DE (Second Team, FD)

2003 Keith Bulluck, LB (First Team, FW)

Craig Hentrich, P (First Team, FW) **2004** Jacob Bell, G (All-Rookie, FW, WA)

2005 Pacman Jones, CB/PR/KR (All-Rookie, CP, FW, WA)

2006 Vince Young, QB (All-Rookie, PF, WA)

2007 Kevin Mawae, C (First Team, PK)

2008 Cortland Finnegan, CB (First Team, WA)

Chris Johnson, RB (First Team, WA, All-Rookie, FW, WA, SN)

Kevin Mawae, C (First Team, WA)

2009 Chris Johnson, RB (First Team, WA)

2010 Marc Mariani, PR/KR (All-Rookie, FW, WA, SN)

2013 Jurrell Casey, DT (First Team, WA)

2016 DeMarco Murray, RB (First Team, WA)

2017 Kevin Byard, S (First Team, WA)

Brett Kern, P (First Team, WA)

2018 Derrick Henry, RB (First Team, WA) Brett Kern, P (First Team, WA)

Taylor Lewan, T (First Team, WA)

2019 Derrick Henry, RB (First Team, WA) Brett Kern, P (First Team, WA)

2020 Derrick Henry, RB (First Team, WA)



Punter Brett Kern was named first team Associated Press All-Pro and was selected to his third consecutive Pro Bowl in 2019.

			ALL-TIME HUNUKS		
Numbe	er of individual Pro Bowls selected in	I	Miller Farr, CB (3)		William Fuller, DE (1)
oarenth	hesis)		Glen Ray Hines, T (2)		Haywood Jeffires, WR (1)
	,		Ken Houston, S (2)		Bruce Matthews, C (4)
ΔEI Δ	ALL-STARS		Jerry LeVias, WR (1)		Warren Moon, QB (4)
			Zeke Moore, CB (1)		Mike Munchak, G (7)
1961	Tony Banfield, CB (1)		Alvin Reed, TE (2)		Al Smith, MLB (1)
	George Blanda, QB (1)		George Webster, LB (3)	1992	Ray Childress, DT (4)
	Billy Cannon, HB (1)		George Webster, Lb (3)	1992	Curtis Duncan, WR (1)
	Don Floyd, DE (1)				
	Charlie Hennigan, E (1)	AFC F	PRO BOWL		Ernest Givins, WR (2)
	Ed Husmann, DT (1)	1970	Ken Houston, S (3)		Haywood Jeffires, WR (2)
	Al Jamison, T (1)		Zeke Moore, CB (2)		Bruce Matthews, C (5)
	Mark Johnston, S (1)	1971	Elvin Bethea, DE (2)		Warren Moon, QB (5)
	Bob McLeod, E (1)		Ken Houston, S (4)		Mike Munchak, G (8)
	Dennit Morris, LB (1)	1972	Elvin Bethea, DE (3)		Al Smith, MLB (2)
	Bob Schmidt, C (1)	.0	Ken Houston, S (5)		Lorenzo White, RB (1)
	Charley Tolar, FB (1)	1973	Elvin Bethea, DE (4)	1993	Ray Childress, DT (5)
962	Tony Banfield, CB (2)	1974	Elvin Bethea, DE (5)		Haywood Jeffires, WR (3)
902	,		. ,		Sean Jones, DE (1)
	George Blanda, QB (2)	1975	Elvin Bethea, DE (6)		Bruce Matthews, C (6)
	Willard Dewveall, E (1)		Ken Burrough, WR (1)		Greg Montgomery, P (1)
	Don Floyd, DE (2)		Curley Culp, DT (1)		
	Fred Glick, S (1)		Billy Johnson, KR (1)		Warren Moon, QB (6)
	Charlie Hennigan, E (2)		Dan Pastorini, QB (1)		Mike Munchak, G (9)
	Ed Husmann, DT (2)	1976	Robert Brazile, OLB (1)	400.	Webster Slaughter, WR (2,1
	Al Jamison, T (2)		Curley Culp, DT (2)	1994	Bruce Matthews, C (7)
	Rich Michael, T (1)	1977	Robert Brazile, OLB (2)	1995	Blaine Bishop, S (1)
	Jim Norton, S (1)		Ken Burrough, WR (2)		Darryll Lewis, CB (1)
	Bob Schmidt, C (2)		Curley Culp, DT (3)		Bruce Matthews, C (8)
	Bob Talamini, G (1)		Billy Johnson, KR (2)		Mark Stepnoski, C (4, 1)
	Charley Tolar, FB (2)	1978	Elvin Bethea, DE (7)	1996	Blaine Bishop, S (2)
963	Tony Banfield, CB (3)	1070	Robert Brazile, OLB (3)		Bruce Matthews, G (9)
303	George Blanda, QB (3)		Earl Campbell, RB (1)		John Henry Mills, ST (1)
	Fred Glick, S (2)		,		Mark Stepnoski, C (5, 2)
		4070	Curley Culp, DT (4)	1997	Blaine Bishop, S (3)
	Charlie Hennigan, E (3)	1979	Elvin Bethea, DE (8)		Eddie George, RB (1)
	Ed Husmann, DT (3)		Robert Brazile, OLB (4)		Bruce Matthews, G (10)
	Rich Michael, T (2)		Earl Campbell, RB (2)	1998	Eddie George, RB (2)
	Jim Norton, S (2)		Toni Fritsch, K (1)	1990	• , ,
	Bob Schmidt, C (3)		Leon Gray, T (1)		Craig Hentrich, P (1)
	Bob Talamini, G (2)		Mike Reinfeldt, S (1)		Bruce Matthews, G (11)
964	Sid Blanks, RB (1)	1980	Robert Brazile, OLB (5)		Frank Wycheck, TE (1)
	Don Floyd, DE (3)		Dave Casper, TE (1)	1999	Eddie George, RB (3)
	Fred Glick, S (3)		Earl Campbell. RB (3)		Jevon Kearse, DE (1)
	Charlie Hennigan, E (4)		Greg Stemrick, CB (1)		Frank Wycheck, TE (2)
	Pete Jaquess, CB (1)	1981	Robert Brazile, OLB (6)		Bruce Matthews, G (12)
	Bob Talamini, G (3)		Earl Campbell, RB (4)	2000	Blaine Bishop, S (4)
965	Ode Burrell, RB (2)		Leon Gray, T (2)		Eddie George, RB (4)
500	Willie Frazier, TE (1)		Carl Roaches, KR (1)		Brad Hopkins, T (1)
	Charlie Hennigan, E (5)	1982	Robert Brazile, OLB (7)		Jevon Kearse, DE (2)
	• , ,		Earl Campbell, RB (5)		Derrick Mason, KR (1)
000	Bob Talamini, G (4)	1983	,		Bruce Matthews, G (13)
966	Charles Frazier, E (1)	1984	Mike Munchak, G (1)		Steve McNair, QB (1)
	W.K. Hicks, CB (1)	1985	Mike Munchak, G (2)		Samari Rolle, CB (1)
	Bob Talamini, G (5)	1987	Keith Bostic, S (1)		,
967	Woody Campbell, RB (1)		Mike Munchak, G (3)	2004	Frank Wycheck, TE (3)
	Miller Farr, CB (1)		Mike Rozier, RB (1)	2001	Bruce Matthews, G (14)
	Hoyle Granger, RB (1)	1988	Keith Bostic, S (2)		Jevon Kearse, DE (3)
	Pat Holmes, DE (1)		Ray Childress, DE (1)	2002	Kevin Carter, DE (2, 1)
	Jim Norton, S (3)		John Grimsley, ILB (1)	2003	Steve McNair, QB (2)
	Walter Suggs, T (1)		Drew Hill, WR (1)		Keith Bulluck, LB (1)
	Bob Talamini, G (6)		Bruce Matthews, G (1)		Brad Hopkins, OT (2)
	George Webster, LB (1)		Warren Moon, QB (1)		Craig Hentrich, P (2)
968	Sonny Bishop, G (1)		Mike Munchak, G (4)		Derrick Mason, WR (2)
500	Garland Boyette, MLB (1)		Mike Rozier, RB (2)	2005	Steve McNair, QB (3)
	Miller Farr, CB (2)	1989			Kyle Vanden Bosch, DE (1)
		1909	Bruce Matthews, G (2)	2006	Vince Young, QB (1)
	Hoyle Granger, RB (2)		Warren Moon, QB (2)	2007	Rob Bironas, K (1)
		4000	Mike Munchak, G (5)	2007	Albert Haynesworth, DT (1)
	Glen Ray Hines, T (1)	1990	Ray Childress, DT (2)		Kyle Vanden Bosch, DE (2)
	Pat Holmes, DE (2)	1330			
	Pat Holmes, DE (2) Bobby Maples, C (1)	1330	Ernest Givins, WR (1)	2000	
	Pat Holmes, DE (2) Bobby Maples, C (1) Alvin Reed, TE (1)	1330	Drew Hill, WR (2)	2008	Cortland Finnegan, CB (1)
	Pat Holmes, DE (2) Bobby Maples, C (1) Alvin Reed, TE (1) Walter Suggs, T (2)	1330	,	2008	Cortland Finnegan, CB (1) Albert Haynesworth, DT (2)
	Pat Holmes, DE (2) Bobby Maples, C (1) Alvin Reed, TE (1)	1330	Drew Hill, WR (2)	2008	Cortland Finnegan, CB (1) Albert Haynesworth, DT (2) Kevin Mawae, C (7, 1)
969	Pat Holmes, DE (2) Bobby Maples, C (1) Alvin Reed, TE (1) Walter Suggs, T (2)	1330	Drew Hill, WR (2) Bruce Matthews, G (3)	2008	Cortland Finnegan, CB (1) Albert Haynesworth, DT (2) Kevin Mawae, C (7, 1) Chris Hope, S (1)
969	Pat Holmes, DE (2) Bobby Maples, C (1) Alvin Reed, TE (1) Walter Suggs, T (2) George Webster, LB (2)	1991	Drew Hill, WR (2) Bruce Matthews, G (3) Warren Moon, QB (3)	2008	Cortland Finnegan, CB (1) Albert Haynesworth, DT (2) Kevin Mawae, C (7, 1)

	Kerry Collins, QB (2, 1) Michael Griffin, S (1)	2009 2020	Chris Derric
2009	Chris Johnson, RB (2)	2020	Demo
2009	Kevin Mawae, C (8, 2)	NE.	SEEEN
	Kyle Vanden Bosch, DE (3)		DEFEN.
	Vince Young, QB (2)	1975	Curley
2010	Jason Babin, DE (1)	1979	Jesse
20.0	Michael Griffin, S (2)		
	Chris Johnson, RB (3)		ROOKII
	Marc Mariani, KR/PR (1)	1978	Earl C
2013	Alterraun Verner, CB (1)	1979	Jesse
2015	Jurrell Casey, DT (1)	1996	Eddie
	Delanie Walker, TE (1)	2006	Vince
2016	DT Jurrell Casey (2)		
	T Taylor Lewan (1)		OFFEN.
	RB DeMarco Murray (3, 1)	1978	Earl C
	OLB Brian Orakpo (4, 1)	1996	Eddie
	TE Delanie Walker (2)	2006	Vince
2017	S Kevin Byard (1)		
	DT Jurrell Casey (3)	NFL I	DEFEN.
	P Brett Kern (1)	1975	Rober
	T Taylor Lewan (2)	1979	Jesse
	ST Brynden Trawick (1)	1999	Jevon
	TE Delanie Walker (3)		
2018	DT Jurrell Casey (4)	AFC I	PLAYE
	P Brett Kern (2)	1978	Earl C
	T Taylor Lewan (3)	2000	Eddie
2019	DT Jurrell Casey (5)		
	RB Derrick Henry (1)	AFC (OFFEN
	P Brett Kern (3)	1978	Earl C
	QB Ryan Tannehill (1)	1990	Warre
2020	WR A.J. Brown (1)	1.003	
	RB Derrick Henry (2)	AFC	DEFEN
		1975	Rober
4550	CIATED DRESS NEL MVD	1913	Longi

ASSOCIATED PRESS NFL MVP

1979 Earl Campbell, RB 2003 Steve McNair, QB

ASSOCIATED PRESS COMEBACK PLAYER OF THE YEAR

2019 Ryan Tannehill, QB

BERT BELL TROPHY

(NFL Most Valuable Player presented by Philadelphia Maxwell Club)

1979 Earl Campbell, RB

BERT BELL ROOKIE OF YEAR

(NFL Rookie Most Valuable Player presented by Philadelphia Maxwell Club)

1996 Eddie George, RB

AFL PLAYER OF YEAR

1961 George Blanda, QB (UPI, SN) 1967 George Blanda, QB (SN)

AFL DEFENSIVE ROOKIE OF YEAR

George Webster, LB (SN) 1967

NFL PLAYER OF THE YEAR

Earl Campbell, RB (NEA, WA, FD, NY) 1978 1979 Earl Campbell, RB (NEA,WA) 1980 Earl Campbell, RB (NEA, NY, CP) Steve McNair, QB (DZ) 2003

NFL OFFENSIVE PLAYER OF YEAR

1978 Earl Campbell, RB (AP) 1979 Earl Campbell, RB (AP, FW) Earl Campbell, RB (AP) 1980 Warren Moon, QB (AP) 1990

2009	Chris Johnson, RB (AP)
2020	Derrick Henry, RB (AP)

ISIVE PLAYER OF YEAR

y Culp, DT (NEA) Baker, DT (FW)

E OF YEAR

Campbell, RB (AP) Baker, DT (FW) George, RB (SN, FW, SI) Young, QB (SI, DP)

ISIVE ROOKIE OF YEAR

Campbell, RB (FW) George, RB (AP, FW, FD, CP) Young, QB (AP, PF, WA)

ISIVE ROOKIE OF YEAR

rt Brazile, LB (AP) Baker, DT (FW)

Kearse, DE (AP, FN, FW, CP, FD)

R OF YEAR

Campbell, RB (SN, NY) George, RB (FN)

ISIVE PLAYER OF YEAR

Campbell, RB (UPI, KC) en Moon, QB (UPI)

ISIVE PLAYER OF YEAR

ert Brazile, LB (SN) 1979 Jesse Baker, DT (FW) Mike Reinfeldt, S (KC)

DIET PEPSI ROOKIE OF YEAR

2006 Vince Young, QB

Bob Hamm

1984

ED BLOCK COURAGE AWARD

(nominee from each NFL team for courage in battling injuries)

Pat Howell 1985 1986 Dean Steinkuhler Kent Hill 1987 Alonzo Highsmith 1988 Doug Smith 1989 1990 Mike Munchak 1991 **Bubba McDowell** 1992 Warren Moon Curtis Duncan 1993 1994 Marcus Robertson 1995 Barron Wortham Blaine Bishop 1996 Bruce Matthews 1997 1998 Steve Jackson 1999 Steve McNair 2000 Kenny Holmes Kevin Dyson 2001 2002 Eddie George

2003 **Kevin Carter** 2004 Keith Bulluck 2005 Tank Williams 2006 **Brandon Jones**

2007 **David Thornton** Chris Hope 2008 2009 Kevin Mawae

Will Witherspoon 2010 2011 Derrick Morgan

2012 Kenny Britt 2013 David Stewart 2014 Michael Griffin 2015 Craig Stevens 2016 Jason McCourty 2017 Karl Klug 2018 Jack Conklin 2019 Jonnu Smith Jeffery Simmons 2020

TITANS MAN OF THE YEAR

(nominee from each NFL team for Walter Payton NFL Man of the Year)

1996 Marcus Robertson 1997 Al Del Greco 1998 Al Del Greco 1999 **Chris Sanders** 2000 Kenny Holmes 2001 Jason Fisk 2002 **Kevin Carter** 2003 **Kevin Carter** 2004 Kevin Carter 2005 Steve McNair Keith Bulluck 2006 2007 Keith Bulluck 2008 David Thornton 2009 Kyle Vanden Bosch 2010 Cortland Finnegan Cortland Finnegan 2011 Jared Cook 2012 2013 Delanie Walker 2014 Jason McCourty 2015 Delanie Walker 2016 Jurrell Casey Wesley Woodyard 2017 2018 Jurrell Casev 2019 Ben Jones 2020 Kevin Byard Derrick Henry 2021

NFL PLAYER OF WEEK

1984 Larry Moriarty, RB, Week 11 (AFC Offensive) 1985 Steve Brown, CB, Week 1

(AFC Defensive) Bo Eason, S, Week 12

(AFC Defensive) 1987 Eugene Seale, LB, Week 4

(AFC Defensive) 1988 Ray Childress, DT, Week 1

(AFC Defensive) Allen Pinkett, RB, Week 4 (AFC Offensive) Drew Hill, WR, Week 9

(AFC Offensive) Warren Moon, QB, Week 6 1989

(AFC Offensive) 1990 Warren Moon, QB, Week 6

(AFC Offensive) Johnny Meads, LB, Week 7

(AFC Defensive) Warren Moon, QB, Week 11

(AFC Offensive) Lorenzo White, RB, Week 12 (AFC Offensive)

Warren Moon, QB, Week 15 (AFC Offensive)

Cody Carlson, QB, Week 17 (AFC Offensive)

Lamar Lathon, LB, Week 2 1991 (AFC Defensive)

Ernest Givins, WR, Week 6

	(150.05)			_	
	(AFC Ofensive)		Randall Godfrey, LB, Week 8, 17		Keith Bulluck, LB, Week 14
	Haywood Jeffires, WR, Week 7		(AFC Defensive)	2040	(AFC Defensive)
	(AFC Offensive) Warren Moon, QB, Week 12		Samari Rolle, CB, Week 9 (AFC Defensive)	2010	Chris Johnson, RB, Week 5 (AFC Offensive)
	(AFC Offensive)		Al Del Greco, K, Week 14		Marc Mariani, KR/PR, Week 11
	Ray Childress, DT, Week 15		(AFC Special Teams)		(AFC Special Teams)
	(AFC Defensive)		Eddie Robinson, LB, Week 14	2011	Marc Mariani, KR/PR, Week 10
	William Fuller, DE, Week 16		(AFC Defensive)		(AFC Special Teams)
	(AFC Defensive)		Eddie George, RB, Week 16		Chris Johnson, RB, Week 12
1992	Cody Carlson, QB, Week 13		(AFC Offensive)		(AFC Offensive)
	(AFC Offensive)	2001	Joe Nedney, K, Week 5		Colin McCarthy, LB, Week 13
	Lorenzo White, RB, Week 16		(AFC Special Teams)		(AFC Defensive)
	(AFC Offensive)		Joe Nedney, K, Week 6	2012	Darius Reynaud, KR/PR, Week 3
	Ray Childress, DT, Week 17		(AFC Special Teams)		(AFC Special Teams)
1993	(AFC Defensive) Marcus Robertson, S, Week 2		Steve McNair, QB, Week 8 (AFC Offensive)		Chris Johnson, RB, Week 7 (AFC Offensive)
1993	(AFC Defensive)		Derrick Mason, WR, Week 10		Darius Reynaud, KR/PR, Week 17
	Greg Montgomery, P, Week 7		(AFC Special Teams)		(AFC Special Teams)
	(AFC Special Teams)		Steve McNair, QB, Week 12	2013	Alterraun Verner, CB, Week 4
	Warren Moon, QB, Week 8		(AFC Offensive)		(AFC Defensive)
	(AFC Offensive)	2002	Carlos Hall, DÉ, Week 1	2014	Jurrell Casey, DT, Week 6
	Gary Brown, RB, Week 11		(AFC Defensive)		(AFC Defensive)
	(AFC Offensive)		Steve McNair, QB, Week 9	2015	Marcus Mariota, QB, Week 1, 9
	Marcus Robertson, S, Week 12		(AFC Offensive)		(AFC Offensive)
	(AFC Defensive)		Frank Wycheck, TE, Divisional	2016	Marcus Mariota, QB, Week 10
	William Fuller, DE, Week 13		(NFL Offensive)		(AFC Offensive)
	(AFC Defensive)	2003	Craig Hentrich, P, Week 1		Ryan Succop, K, Week 15
	Steve Jackson, CB, Week 14		(AFC Special Teams)	0047	(AFC Special Teams)
	(AFC Defensive)		Rocky Boiman, LB, Week 4	2017	Ryan Succop, K, Week 6
	Gary Brown, RB, Week 16 (AFC Offensive)		(AFC Defensive) Jevon Kearse, DE, Week 7		(AFC Special Teams) Kevin Byard, S, Week 7, 17
	Blaine Bishop, S, Week 17		(AFC Defensive)		(AFC Defensive)
	(AFC Defensive)		Justin McCareins, WR, Week 12	2018	Dane Cruikshank, S, Week 2
	Ray Childress, DT, Week 18		(AFC Special Teams)		(AFC Special Teams)
	(AFC Defensive)		Craig Hentrich, P, Week 16		Marcus Mariota, QB, Week 4
1995	Chris Chandler, QB, Week 4		(AFC Special Teams)		(AFC Offensive)
	(AFC Offensive)		Gary Anderson, K, Week 17		Wesley Woodyard, LB, Week 10
	John Henry Mills, LB, Week 4		(AFC Special Teams)		(AFC Defensive)
	(AFC Special Teams)		Gary Anderson, K, Wild Card		Derrick Henry, RB, Week 14
	Cris Dishman, CB, Week 9		(AFC Special Teams)	0040	(AFC Offensive)
4000	(AFC Defensive)	2004	Chris Brown, RB, Week 5	2019	Cameron Wake, OLB, Week 1
1996	Eddie George, RB, Week 2	2005	(AFC Offensive)		(AFC Defensive)
	(AFC Offensive) Mel Gray, KR, Week 6	2005	Pacman Jones, CB, Week 14 (AFC Special Teams)		Ryan Tannehill, QB, Week 14 (AFC Offensive)
	(AFC Defensive)	2006	Vince Young, QB, Week 16		Derrick Henry, RB, Week 17
1997	Eddie George, RB, Week 1	2000	(AFC Offensive)		(AFC Offensive)
	(AFC Offensive)		Casey Cramer, TE, Week 6	2020	Stephen Gostkowski, K, Week 3
	M. Robertson, FS, Week 14		(AFC Special Teams)		(AFC Special Teams)
	(AFC Defensive)		Rob Bironas, K, Week 13		Derrick Henry, RB, Week 6, 17
1998	Blaine Bishop, SS, Week 6		(AFC Special Teams)		(AFC Offensive)
	(AFC Defensive)	2007	Chris Brown, RB, Week 1		Jeffery Simmons, DT, Week 9
	Mike Archie, RB, Week 7		(AFC Offensive)		(AFC Defensive)
	(AFC Special Teams)		Keith Bulluck, LB, Week 3	2021	Derrick Henry, RB, Week 2
	Eddie George, RB, Week 10		(AFC Defensive)		(AFC Offensive)
	(AFC Offensive)		Kyle Vanden Bosch, DE, Week 16		Derrick Henry, RB, Week 6
	Craig Hentrich, P, Week 10		(AFC Defensive)		(AFC Offensive)
1000	(AFC Special Teams) Al Del Greco, K, Divisional		Rob Bironas, K, Week 7 (AFC Special Teams)	NEL O	OMALL UEADT
1999	(AFC Special Teams)		Rob Bironas, K, Week 17		OM ALL-HEART
	Steve McNair, QB, Week 8, 16,		(AFC Special Teams)	PLAYI	ER OF WEEK
	AFC Champ.	2008	Cortland Finnegan, Week 1	2000	Eddie George, RB, Week 6
	(AFC Offensive)	2000	(AFC Defensive)		Bruce Matthews, G, Week 7
	Derrick Mason, WR/KR,		Keith Bulluck, LB, Week 2		
	Week 12, AFC Champ.		(AFC Special Teams)		LAYER OF MONTH
	(AFC Special Teams)		Craig Hentrich, P, Week 10	1988	Drew Hill, WR, September
	Eddie Robinson, LB, Week 14		(AFC Special Teams)		(AFC Offensive)
	(AFC Defensive)		Chris Hope, S, Week 8	1990	Warren Moon, QB, November
	Kevin Dyson, Frank Wycheck,		(AFC Defensive)	1004	(AFC Offensive)
	Wild Card	2009	Chris Johnson, RB, Week 8	1991	Cris Dishman, CB, October
2000	(AFC Special Teams)		(AFC Offensive)	1992	(AFC Defensive) Lorenzo White, RB, December
2000	Derrick Mason, KR/PR, Week 4 (AFC Special Teams)		Vince Young, QB, Week 12 (AFC Offensive)	1332	(AFC Offensive)
	(ALO Special lealits)	I	(ALC OHERSIVE)	I	(5 0

			ALL-TIME NUNUKS		
1993	Gary Brown, RB, November (AFC Offensive)		Derrick Henry, RB, Week 3 Derrick Henry, RB, Week 5	2005 2006	Pacman Jones, CB/PR/KR Vince Young, QB
	Al Del Greco, K, November		V 00011110 DI AVED 05 VEAD	2008	Chris Johnson, RB
	(AFC Special Teams) Cris Dishman, CB, December	1	X GROUND PLAYER OF YEAR	2010 2014	Marc Mariani, PR/KR Taylor Lewan, T
	(AFC Defensive)	2009	Chris Johnson, RB	2014	Jack Conklin. T
1996	Al Del Greco, K, October	2019 2020	Derrick Henry, RB Derrick Henry, RB	2019	A.J. Brown, WR
	(AFC Special Teams)	2020	Deffice Helliy, ND		,
1998	Craig Hentrich, P, November	\ \/E E	DOOKIE OF MONTH	PRO E	BOWL PLAYER OF GAME
	(AFC Special Teams)	1	ROOKIE OF MONTH	1976	Billy Johnson, PR
1999	Jevon Kearse, DE, December	1996 1999	Eddie George, RB, Sept. Jevon Kearse, DE, Sept., Nov., Dec.	2017	Delanie Walker, TE (Offensive MVP)
2000	(AFC Defensive)	2008	Chris Johnson, RB, Sept.		
2000	Derrick Mason, KR/PR, October (AFC Special Teams)	2015	Marcus Mariota, QB, Sept.	NFL 7	5th ANNIVERSARY TEAM
2002	Steve McNair, QB, December	2019	A.J. Brown, WR, Dec.		Ken Houston, S
	(AFC Offensive)				Billy Johnson, PR
2003	Steve McNair, QB, October	PEPS	I NFL ROOKIE OF THE WEEK	451.4	TIME TO AM
	(AFC Offensive)	2006	Vince Young, QB, Week 12	AFLA	LL-TIME TEAM
2007	Rob Bironas, K, October		Vince Young, QB, Week 13		George Blanda, K (First Team) Miller Farr, CB (Second Team)
2000	(AFC Special Teams)		Vince Young, QB, Week 14		Charlie Hennigan, WR (Second Team)
2008	Albert Haynesworth, DT, September (AFC Defensive)	2000	Vince Young, QB, Week 16		Bob Talamini, G (Second Team)
2009	Chris Johnson, RB, November	2008	Chris Johnson, RB, Week 7 Chris Johnson, RB, Week 9		George Webster, LB (First Team)
	(AFC Offensive)	2011	Colin McCarthy, LB, Week 13		•
2010	Michael Griffin, S, October	2015	Marcus Mariota, QB, Week 1	NFL A	LL-DECADE TEAM
	(AFC Defensive)	2019	A.J. Brown, WR, Week 12	1970s	Robert Brazile, LB (Second Team)
2012	Darius Reynaud, KR/PR, September				Earl Campbell, RB (Second Team)
2016	(AFC Special Teams) Marcus Mariota, QB, November	AFC (OFFENSIVE ROOKIE OF YEAR		Ken Houston, S (First Team)
2010	(AFC Offensive)	1996	Eddie George, RB (PF, FD, CP)	4000-	Billy Johnson, KR (Second Team)
2017	Ryan Succop, K, September	2006	Vince Young, QB (AP, PF, WA)	1980s	Billy Johnson, PR (First Team) Mike Munchak, G (Second Team)
	(AFC Special Teams)	450.		1990s	Mel Gray, PR & KR (Second Team)
2018	Derrick Henry, RB, December	1	DEFENSIVE ROOKIE OF YEAR		Bruce Matthews, G (First Team)
0040	(AFC Offensive)	1999	Jevon Kearse, DE (AP, PFW, FN, CPFW)		Mark Stepnoski, C (Second Team)
2019	Ryan Tannehill, QB, December (AFC Offensive)			2000s	Kevin Mawae, C (First Team)
2020	Stephen Gostkowski, K, September	AFLA	LL-ROOKIE		
	(AFC Special Teams)	1967	George Webster, LB		FOOTBALL HALL OF FAME
	Derrick Henry, RB, October		-	ALL-7	TIME TEAM
	(AFC Offensive)	NFL A	LL-ROOKIE		Bruce Matthews, G
2021	Kevin Byard, S, October	1972	Guy Murdock, C		George Blanda, K
	(AFC Defensive)	1973	Gregg Bingham, LB	NEI A	LUMNI
FEDE	X AIR PLAYER OF WEEK	1975	John Matuszak, DT Robert Brazile, LB	1999	Jevon Kearse, DE
2003	Steve McNair, QB, Week 6	1977	Rob Carpenter, RB	1333	(Pass Rusher of the Year)
2004	Billy Volek, QB, Week 14		Bill Currier, DB	2000	Bruce Matthews, G
2015	Marcus Mariota, QB, Week 9		George Reihner, G		(Offensive Lineman of the Year)
2016	Marcus Mariota, QB, Week 10	1978	Earl Campbell, RB		
2019	Ryan Tannehill, QB, Week 14	1979	Jesse Baker, DT Vernon Perry, S		CAPTAINS (SINCE 2007)
2020	Ryan Tannehill, QB, Week 6	1980	Carl Roaches, KR	2007	Vince Young, QB (offense)
FFDE	X GROUND PLAYER OF WEEK	1983	Steve Brown, CB		Kevin Mawae, C (offense) Keith Bulluck, LB (defense)
2004	Chris Brown, RB, Week 5		Bruce Matthews, T		Kyle Vanden Bosch, DE (defense)
2007	Chris Brown, RB, Week 1		Harvey Salem, T		Craig Hentrich, P (special teams)
2009	Chris Johnson, RB, Week 8	4004	Brian Sochia, DT	2008	Vince Young, QB (offense)
0040	Chris Johnson, RB, Week 12	1984	Warren Moon, QB Dean Steinkuhler, T		Kevin Mawae, C (offense)
2012	Chris Johnson, RB, Week 7	1985	Ray Childress, DT		Keith Bulluck, LB (defense)
2013 2016	Chris Johnson, RB, Week 9 DeMarco Murray, RB, Week 10	1986	Ernest Givins, WR		Kyle Vanden Bosch, DE (defense) Craig Hentrich, P (special teams)
2018	Derrick Henry, RB, Week 14	1989	Bubba McDowell, S	2009	Kerry Collins, QB (offense)
_3.3	Derrick Henry, RB, Week 15	1991	John Flannery, C		Kyle Vanden Bosch, DE (defense)
2019	Derrick Henry, RB, Week 10	1992	Eddie Robinson, LB		Craig Hentrich, P (special teams)
	Derrick Henry, RB, Week 12	1993	Brad Hopkins, T		Donnie Nickey, S (special teams)
	Derrick Henry, RB, Week 13	1995	Chris Sanders, WR	2010	Vince Young, QB (offense)

Gary Walker, DT

Kevin Long, C

Eddie George, RB

Kenny Holmes, DE

Jevon Kearse, DE

John Thornton, DT

Carlos Hall, DE

Jacob Bell. G

2010

2011

2012

Vince Young, QB (offense)

Ahmard Hall, FB (offense)

Stephen Tulloch, LB (defense)

Matt Hasselbeck, QB (offense)

Tim Shaw, LB (special teams)

Steve Hutchinson, G (offense)

Jake Locker, QB (offense)

Donnie Nickey, S (special teams)

Cortland Finnegan, CB (defense)

1996

1997

1998

1999

2002

2004

Derrick Henry, RB, Week 13

Derrick Henry, RB, Week 14

Derrick Henry, RB, Week 17

Derrick Henry, RB, Week 6

Derrick Henry, RB, Week 11

Derrick Henry, RB, Week 12

Derrick Henry, RB, Week 14

Derrick Henry, RB, Week 15

Derrick Henry, RB, Week 2

2020

2021

2013	Jason McCourty, CB (defense) Colin McCarthy, LB (defense) Tim Shaw, LB (special teams) Jake Locker, QB (offense) Michael Roos, T (offense) Nate Washington, WR (offense) Jason McCourty, CB (defense)	2016	Jason McCourty, CB (defense) Brian Orakpo, OLB (defense) Wesley Woodyard, LB (special teams) Marcus Mariota, QB (offense) Delanie Walker, TE (offense) Jurrell Casey, DT (defense) Brian Orakpo, OLB (defense)	2019	Wesley Woodyard, LB (defense) Daren Bates, LB (special teams) Ben Jones, C (offense) Marcus Mariota, QB (offense) Kevin Byard, S (defense) Jurrell Casey, DT (defense) Wesley Woodyard, LB (special teams)
2014	Bernard Pollard, S (defense) Patrick Bailey, LB (special teams) Jake Locker, QB (offense) Nate Washington, WR (offense) Jurrell Casey, DT (defense)	2017	Daimion Stafford, S (special teams) Wesley Woodyard, LB (special teams) Marcus Mariota, QB (offense) Delanie Walker, TE (offense) Jurrell Casey, DT (defense)	2020	Derrick Henry, RB (offense) Ryan Tannehill, QB (offense) Kevin Byard, S (defense) DaQuan Jones, NT (defense) Brett Kern, P (special teams)
2015	Wesley Woodyard, LB (defense) George Wilson, S (special teams) Taylor Lewan, T (offense) Delanie Walker, TE (offense) Jurrell Casey, DT (defense) Marcus Mariota, QB (offense) Dexter McCluster, RB (offense)	2018	Brian Orakpo, OLB (defense) Tim Shaw, Alumni (special teams) Wesley Woodyard, LB (special teams) Ben Jones, C (offense) Marcus Mariota, QB (offense) Delanie Walker, TE (offense) Jurrell Casey, DT (defense)	2021	Derrick Henry, RB (offense) Ryan Tannehill, QB (offense) Kevin Byard, S (defense) Jeffery Simmons, DT (defense) Brett Kern, P (special teams)

TITANS/OILERS HALL OF FAME

In recognition of the 40th season of the Houston Oilers/Tennessee Titans organization in 1999, the team's late owner K.S. "Bud" Adams, Jr. created an official team Hall of Fame, featuring players and staff from the past, while creating a special place for Titans stars of the future to be recognized. Through 2020, 14 individuals were named to the franchise's Hall of Fame. In 2021, the franchise announced plans to add former head coaches Bum Phillips and Jeff Fisher and former general manager Floyd Reese to the Hall of Fame.

NAME	POSITION	YEARS WITH FRANCHISE	INDUCTED
K.S. "Bud" Adams, Jr.	Team Owner/Founder	1959-2013	Sept. 7, 2008
Elvin Bethea	Defensive End	1968-83	Dec. 9, 1999
George Blanda	Quarterback/Kicker	1960-66	Dec. 9, 1999
Robert Brazile	Linebacker	1975-84	Oct. 14, 2018
Earl Campbell	Running Back	1978-84	Dec. 9, 1999
Jeff Fisher	Head Coach	1994-2010	To be inducted in 2021
Eddie George	Running Back	1996-2003	Oct. 27, 2008
Mike Holovak	General Manager	1981-99	Dec. 9, 1999
Ken Houston	Safety	1967-72	Dec. 9, 1999
Bruce Matthews	Offensive Lineman	1983-2002	Dec. 8, 2002
Steve McNair	Quarterback	1995-2005	Oct. 27, 2008
Warren Moon	Quarterback	1984-93	Oct. 1, 2006
Mike Munchak	Guard	1982-93	Dec. 9, 1999
Jim Norton	Safety/Punter	1960-68	Dec. 9, 1999
Floyd Reese	General Manager	1986-2006	To be inducted in 2021
O.A. "Bum" Phillips	Head Coach	1975-80	Sept. 26, 2021
Frank Wycheck	Tight End	1995-2003	Oct. 27, 2008



Eddie George, Steve McNair and Frank Wycheck were inducted into the team's Hall of Fame during the 2008 season.

FRANCHISE PRO FOOTBALL HALL OF FAMERS

GEORGE BLANDA

QUARTERBACK/KICKER • 6'2" • 215 lbs • COLLEGE: KENTUCKY NFL SEASONS: 26 • YEARS WITH OILERS: 7 (1960-66) HOMETOWN: YOUNGWOOD, PA. • BORN: SEPT. 27, 1927 GAMES PLAYED: 340 • HALL OF FAME INDUCTION: 1981

George Blanda, who came out of retirement with the emergence of the American Football League in 1960, was the offensive catalyst for the explosive Oiler squads of the early 1960s. He played quarterback and handled the placekicking chores in Columbia blue for seven of his NFLrecord 26 seasons in the league. Blanda was the team's leading passer and scorer in each of those seven seasons and still owns franchise records for most extra points (299), most touchdown passes in a season (36) and most touchdown passes in a game (7). He is also third in points scored with 596. The 36 scoring tosses stood as an NFL record for an astounding 23 years. Blanda's NFL career records included most games (340). most points (2,002) and most extra points (943). He also passed for 236 touchdowns. Blanda captained the Oilers to two consecutive AFL titles in 1960 and 1961, earning AFL Player of the Year honors in 1961. Blanda's career was divided into three distinct parts, 10 years with the Chicago Bears, seven seasons with the Houston Oilers and nine years with the Oakland Raiders. In 1970, he became the oldest quarterback to play in a title game. He was just a month shy of his 49th birthday when he retired before the 1976 season. Blanda passed away at age 83 on Sept. 27, 2010.

KEN HOUSTON

SAFETY • 6'3" • 197 lbs • COLLEGE: PRAIRIE VIEW A&M NFL SEASONS: 14 • YEARS WITH OILERS: 6 (1967-72) HOMETOWN: LUFKIN, TEXAS • BORN: NOV. 12, 1944 GAMES PLAYED: 196 • HALL OF FAME INDUCTION: 1986

Considered one of the best safeties in football history, Ken Houston picked off 49 passes (898 yards), recovered 21 fumbles and scored 12 touchdowns over his 14-season NFL career, earning Pro Bowl honors 12 consecutive times (1968-69 AFL, 1970-79 NFL). Houston returned an NFLrecord nine interceptions for a touchdown in his six seasons as an Oiler. Four of those scores came in 1971, tying an NFL record. He returned two in one game against San Diego in the 1971 season finale, which also ties an NFL mark. His other three touchdowns came on a punt return, a fumble return and a blocked field goal return. Houston also holds the Oilers record for most career interception return yards with 650. With a long, fluid stride, Houston had excellent speed and quickness. His 6-3, 197-pound frame made him an ideal pass defender. Yet his lean, muscular body helped him to become a punishing tackler. Originally a ninth-round draft choice out of Prairie View A&M, Houston earned a starter's role by the third game of his rookie season. Two weeks later in a game against the New York Jets, he scored two touchdowns, one on a 71-yard blocked field goal attempt, and the other on a 43-vard interception return. After excelling for six years with the Oilers, Ken was traded to the Redskins for five veteran players in 1973. The Redskins once referred to Houston as "pro football's most underrated superstar," but his capabilities were widely recognized. He won all-league acclaim with the Oilers in 1969 and 1971, and then was either All-Pro or All-NFC with the Redskins every year from 1973 to 1979. He was selected for either the AFL All-Star game or the AFC-NFC Pro Bowl 12 straight seasons from 1968 through 1979. He played in 183 consecutive games before suffering a broken arm against the New York Giants Nov. 25, 1979.

EARL CAMPBELL

RUNNING BACK • 5'11" • 232 lbs • COLLEGE: TEXAS NFL SEASONS: 8 • YEARS WITH OILERS: 7 (1978-84) HOMETOWN: TYLER, TEXAS • BORN: MARCH 29, 1955 GAMES PLAYED: 115 • HALL OF FAME INDUCTION: 1991

Earl Campbell, a 5-11, 232-pound ball-carrying dynamo from the University of Texas, joined the Houston Oilers as the first player taken in the 1978 National Football League Draft. The first player to earn All-Southwest Conference honors four years, Campbell was a consensus All-America

and the Heisman Trophy winner in 1977. Campbell took the NFL by storm from the outset. In 1978, he was named the NFL's Most Valuable Player, All-Pro, and Rookie of the Year. He won the league rushing championship with a club-record 1,450 yards and was named to the AFC Pro Bowl squad. It was more of the same the next two years with NFL rushing titles, MVP honors, and consensus All-Pro acclaim each season. He followed his rookie campaign with 1,697 yards in 1979, but his finest year came in 1980 when he rushed for 1,934 yards, which at the time was second only to 0. J. Simpson's 2,003 yards gained in 1973. That year, Campbell gained over 200 yards in four games. In 1981, he won his fourth straight AFC rushing title with 1,376 yards. A sensational runner, Campbell was picked for the Pro Bowl five of his first six NFL seasons (1978-81, 1983). In his eight-year career, which finished in New Orleans, Campbell rushed 2,187 times for 9,407 yards, and 74 touchdowns, retiring as the NFL's seventh all-time leading rusher. He also gained 806 yards on 121 receptions to bring his career combined net vards total to 10.213. He set Oilers records for most career yards (8,574), most career attempts (1,979), most touchdown runs (73) and most consecutive games with a rushing touchdown (5). His most famous performance came in a Monday night game against Miami in his rookie season. That night, he rushed for 199 yards and four touchdowns to lead the Oilers to a spectacular 35-30 victory. In spite of the constant pounding he took from opposing defenders, Earl missed only six games out of 115 because of injuries. Midway into his seventh season, he was traded by the Oilers to the New Orleans Saints for a first-round draft pick. He played a season and a half with the Saints before retiring after the 1985 campaign. Campbell is one of just four people officially designated a Texas Legend by the Texas State Legislature. The others are Davy Crockett, Sam Houston and Stephen F. Austin. Campbell was the only designee of the 20th century.

CHARLIE JOINER

WIDE RECEIVER • 5'11" • 188 lbs • COLLEGE: GRAMBLING NFL SEASONS: 18 • YEARS WITH OILERS: 4 (1969-72) HOMETOWN: MANY, LA. • BORN: OCT. 14, 1947 GAMES PLAYED: 239 • HALL OF FAME INDUCTION: 1996

Charlie Joiner played 18 seasons in the NFL, including his first four with the Houston Oilers. One of the league's most prolific receivers, he amassed 750 career receptions for 12,146 yards and 65 touchdowns, ranking as the league's leading receiver of all-time when he retired at the age of 39 in 1986. His 18 seasons played were longer than any other wide receiver in history at the time of his retirement. The Oilers originally targeted Joiner for the defensive backfield when they picked the 5-11, 180-pounder from Grambling in the fourth round of the 1969 AFL-NFL Draft. Joiner played briefly on defense and the kickoff return team but soon became established as a premier pass catcher. Joiner caught 82 of his 750 career passes as an Oiler, totaling 1,480 yards and 12 touchdowns. He paced the squad with 681 yards and seven touchdown grabs in 1971. In his fourth season in 1972, Houston sent him to the Cincinnati Bengals in a four-player swap. Four years later in 1976, he was traded to San Diego. With the Chargers, Joiner blossomed into super-stardom. He and quarterback Dan Fouts formed a lethal pass-catch team that accounted for the preponderance of his 586 receptions as a Charger. During his 11 years in San Diego, Joiner caught 50 or more passes seven times and had 70 or more receptions three seasons. Injuries cut into his playing time at the beginning, but in a 193-game span over his final 13 seasons, Joiner missed only one game. He was an All-NFL pick in 1980 and a Pro Bowl choice three times. In the 1980 AFC title game, he led the Chargers with six receptions for 130 yards and two touchdowns. Blessed with excellent speed and tantalizing moves, Joiner averaged 16.2 yards per catch and accounted for 12,146 yards and 65 touchdowns. When he was inducted into the Pro Football Hall of Fame in 1996, Joiner ranked fifth in receptions and sixth in receiving yardage on the NFL's all-time list. Joiner was once described by San Francisco 49ers coaching great Bill Walsh as "the most intelligent, the smartest, the most calculating receiver the game has ever known."

FRANCHISE PRO FOOTBALL HALL OF FAMERS

MIKE MUNCHAK

GUARD • 6'3" • 281 lbs • COLLEGE: PENN STATE
NFL SEASONS: 12 • YEARS WITH OILERS: 12 (1982-93)
HOMETOWN: SCRANTON, PA. • BORN: MARCH 5, 1960
GAMES PLAYED: 159 • HALL OF FAME INDUCTION: 2001

Mike Munchak was the eighth player overall and the first offensive lineman chosen in the 1982 National Football League draft. Selected by the Oilers, the former Penn State standout was an immediate success with the Houston club, earning the starting left guard spot in his first training camp. The 6-3, 281-pound lineman wasted little time establishing himself as one of the premier guards in the NFL. In 1984, in just his third year in the league, he was named to the first of seven All-AFC teams. That same year he received the first of nine Pro Bowl invitations. Not coincidentally, the Oilers' on-the-field successes increased as Munchak's development and experience increased. From their dismal 1-8 record in the strike-shortened 1982 season, the Oilers improved nearly every year that Munchak played. Along the way, the team advanced to the playoffs seven consecutive years (1987-1993) and captured the 1991 and 1993 AFC Central Divisional crowns. Munchak was a devastating blocker and considered the key to an offensive line that kept the Oilers at or near the top of the NFL's offensive statistical categories. In 1988 he led the Oilers' offensive line that gave up just 24 quarterback sacks which was third in the NFL. It was also the fewest sacks allowed by the team in 10 seasons. The following season the offensive line held opponents to no sacks in six games. In 1991, the Oilers offensive line finished second in the AFC and fourth in the NFL in the fewest quarterback sacks allowed. Behind the Munchak-led line, Houston led the NFL in total offense in 1990 and passing offense in 1990 and 1991. The Oilers finished second in points scored in 1990 and second in total offense in 1991. Equally effective as a run blocker, Munchak led the Oilers offensive charge in 1993 as the team finished fourth in the NFL in both average gain per rushing play (4.4) and average gain per offensive play (5.3). Although he suffered from chronic knee problems, Munchak played in 159 regular season games. His 12 seasons with the Oilers tied him for second longest in the franchise's history at the time of his retirement. He became the first player inducted into the Hall of Fame who played his entire career with the Oilers. Long-time teammate Bruce Matthews presented Munchak for induction.

ELVIN BETHEA

DEFENSIVE END • 6'2" • 260 lbs • COLLEGE: NORTH CAROLINA A&T NFL SEASONS: 16 • YEARS WITH OILERS: 16 (1968-83) HOMETOWN: TRENTON, N.J. • BORN: MARCH 1, 1946 GAMES PLAYED: 210 • HALL OF FAME INDUCTION: 2003

Defensive end Elvin Bethea, an eight-time Pro Bowl selection during his outstanding career with the Houston Oilers, was named to the five-man class of the 2003 Pro Football Hall of Fame that included running back Marcus Allen, guard Joe DeLamielleure, wide receiver James Lofton, and coach Hank Stram. A third-round draft pick in 1968 (77th player overall) Bethea played in 210 games over 16 seasons, never missing a game until breaking his arm on Nov. 13, 1977. He was considered a "steal" in a draft class that produced three future Hall of Fame players in Larry Csonka, Art Shell, and Ron Yary. When he retired, he held three team records relating to career service: most seasons (16), most career regular season games played (210), and most consecutive regular season games played (135). Having led the team in sacks in six seasons. Bethea's unofficial 105-career sack total still ranks first in franchise history, including his team-best 17 sacks in 1973. He recorded four sacks and a fumble recovery in his best single game performance against San Diego in 1976. He played in eight playoff games and posted 691 career tackles. Bethea also played in eight Pro Bowls (1970, 1972-1976, 1979, 1980) and earned All-Pro secondteam honors in 1973, 1975, 1978, and 1979. More than just a pass rusher, Bethea was also effective against the run. Eventhough 1974 was the first year such statistics were compiled by the Oilers, his 691 career tackles, are still among the best in franchise history, even excluding the first six years of his career. "When people ask me who the best guy I ever played against was I always tell them Elvin Bethea and Lyle Alzado because both

of them were complete ballplayers," said Art Shell, Hall of Fame member of the Oakland Raiders. "Elvin was one of the quickest guys I've ever been around. We always had to double-team him. There were times when I was supposed to block him when he would get by me so quick. And then Gene Upshaw was supposed to pick him up and he also got by him so quick that we would get back to the huddle and Upshaw would say, 'Did you see that?' and I'd say, 'Yeah, I saw that. He just beat the heck out of me too!' Elvin was just a great player."

WARREN MOON

QUARTERBACK • 6'3" • 212 lbs • COLLEGE: WASHINGTON NFL SEASONS: 17 • YEARS WITH OILERS: 10 (1984-93) HOMETOWN: LOS ANGELES, CALIF. • BORN: NOVEMBER 18, 1956 GAMES PLAYED: 208 • HALL OF FAME INDUCTION: 2006

Warren Moon, the fourth leading passer in NFL history, was inducted into the 2006 class of the Pro Football Hall of Fame. Moon played 10 years (1984-93) with the Oilers/Titans organization and holds the franchise records for passing yards (33,685) and touchdowns (196), while leading the Oilers to seven consecutive playoff appearances from 1987-93. During a 17-year NFL career, Moon played for the Houston Oilers, Minnesota Vikings, Seattle Seahawks and Kansas City Chiefs and amassed 49,325 passing yards, 291 touchdowns and 102 wins. He earned nine Pro Bowl invitations (tied for the most by a quarterback with John Elway and Dan Marino), posted nine 3,000 yard seasons, 49 300-yard games and led his team to nine playoff appearances. His eight consecutive playoff berths matched a feat accomplished by Terry Bradshaw and Joe Montana. At the time of his retirement, he held the single-season passing yardage record for three different franchises: Oilers (4,367 in 1991), Vikings (4,364 in 1994) and Seahawks (3,678 in 1997). Moon tallied many accomplishments during his Oiler career. His finest season came in 1990, throwing for 4,689 yards (363 for 584) and 33 touchdowns in only 15 games. He earned AP NFL Offensive Player of the Year for his efforts and his third of nine Pro Bowl invitations. Against Kansas City in 1990, Moon threw for 527 yards, which ranks as the second highest single-game total in NFL history (Norm Van Brocklin, 554 yards in 1951). In 1991, he surpassed the previous season's yardage total with 4,690 yards and became just the third player (Marino, Fouts) in NFL history to produce consecutive 4,000 yard passing seasons. Moon joined the Oilers and the NFL in 1984, after six seasons in the Canadian Football League, where he led his team to five Grey Cups (League Champions). In the CFL, Moon threw for 21,228 yards and 144 touchdowns. Moon was driven to play in the CFL after drawing little interest from the NFL as a starting quarterback following his senior season at the University of Washington. Moon became the first African-American quarterback to be inducted into the Pro Football Hall of Fame and his legacy as a minority quarterback cannot be underestimated. At the time of his arrival in the NFL only two black quarterbacks had been significant starters for their NFL teams (Shack Harris, Rams; Doug Williams, Tampa

BRUCE MATTHEWS

GUARD/TACKLE/CENTER • 6'5" • 305 lbs • COLLEGE: USC NFL SEASONS: 19 • YEARS WITH OILERS: 19 (1983-2001) HOMETOWN: ARCADIA, CALIF. • BORN: AUGUST 8, 1961 GAMES PLAYED: 296 • HALL OF FAME INDUCTION: 2007

Arguably one of the best offensive linemen to ever play the game, Bruce Matthews became the first Tennessee Titan to be inducted into the Pro Football Hall of Fame. At the time of his retirement, Matthews played in more NFL games (296) than any non-kicker in the league's history. Longevity and durability were his hallmarks, but that coupled with his unparalleled play, earning a league record 14 consecutive Pro Bowl (9 at guard and 6 at center) selections (tied with Merlin Olsen) and seven times named AP All-Pro, made him one of the all-time greats. He rose to the challenges presented to him in starting at every position on the offensive line during his NFL career (87 C, 99 LG, 67 RG, 22 RT, 17 LT). He becomes the first Hall of Fame offensive lineman to play significant time

FRANCHISE PRO FOOTBALL HALL OF FAMERS

at all five offensive line positions. A constant for the Oilers/Titans franchise, Matthews started in a team record 229 consecutive games (streak started at Indianapolis, Nov. 29, 1987) and never missed a game because of injury. His 19 seasons also are a team record and he ranks second in NFL history for years with one team behind Jackie Slater, who spent 20 seasons with the Rams. Matthews and G Randall McDaniel (Vikings) were the only two NFL players to play in every game during the decade of the 90's. Matthews was a part of nearly one-half of the franchise's first 42-years of history and helped the team win 146 games, make the playoffs nine times, earn the only three AFC Central titles in team history, earn an AFC Championship and the franchise's only Super Bowl appearance. He blocked for 15 quarterbacks and 27 running backs, including five different 1,000-yard rushers (Earl Campbell, Mike Rozier, Lorenzo White, Gary Brown and Eddie George). During his career, he played in offenses that produced nine 1,000-yard rushing seasons and eight 3,000-yard passers. Additionally, he played in 42 different stadiums during his NFL career. During his career, Matthews blocked on a line that helped produce 65 100-yard rushing performances and 48 300-yard passing performances. Originally drafted by the Houston Oilers in the first round (ninth overall) of the 1983 NFL Draft, Matthews earned All-America honors at the University of Southern California. Matthews and his brother, Clay, each played 19 NFL seasons and the duo set an NFL record for games played by a pair of brothers with 574 games. Clay Matthews played in 278 games during his NFL career. Matthews had his number 74 jersey retired by the team and was inducted into the organization's Hall of Fame during a December, 2002 ceremony. Matthews joined a 2007 Hall of Fame class that included Dallas Cowboys WR Michael Irvin, Buffalo Bills RB Thurman Thomas, Detroit Lions TE Charlie Sanders, Cleveland Browns G Gene Hickerson, and St. Louis CB Roger Wehrli.

CURLEY CULP

DEFENSIVE TACKLE • 6'2" • 265 lbs • COLLEGE: ARIZONA STATE NFL SEASONS: 14 • YEARS WITH OILERS: 7 (1974-1980) HOMETOWN: YUMA, ARIZ. • BORN: MARCH 10, 1946 GAMES PLAYED: 179 • HALL OF FAME INDUCTION: 2013

Curley Culp was voted into the Pro Football Hall of Fame in 2013. A sixtime Pro Bowl selection, Culp played in 179 games during his NFL career with the Kansas City Chiefs (1968-1974), Houston Oilers (1974-1980) and Detroit Lions (1980-81). He was considered the prototypical nose tackle and helped pioneer the 3-4 defense. Hailing from Arizona State, where he was an All-American in both football and wrestling, Culp was selected in the second round of the 1968 NFL Draft by the Denver Broncos, who intended to use him as an offensive guard. However, his brief stint in Denver ended when he was traded to the Chiefs, who inserted him permanently on the defensive side. In 1969, the Chiefs won Super Bowl IV, and Culp was an instrumental member of one of the league's top defenses. He helped the Chiefs defeat the Oakland Raiders in the AFL Championship Game and the Minnesota Vikings in the Super Bowl. In 1974, during his seventh campaign in Kansas City, Culp was traded to the Oilers along with a first-round draft pick (used to select Robert Brazile) in exchange for John Matuszak. The move paid almost immediate dividends for the Oilers, who previously suffered through 1-13 records in both 1972 and 1973. In 1975, Culp's first full season in Houston, he helped the Oilers to a record of 10-4, the first winning mark for the club in eight years. With Culp anchoring the defense, the Oilers finished with the AFC's top-ranked run defense (third in the NFL). Individually, Culp produced arguably the finest season of his career, recording 11.5 sacks and earning NFL Defensive Player honors by the Newspaper Enterprise Association. Culp continued as a leader of the Oilers defense that culminated in back-to-back appearances in the AFC championship games in 1978 and 1979. He was named to one AFL All-Star Game and five Pro Bowls during his career. Culp also was picked as a first-team All-Pro in 1975 and a second-team selection in 1971, 1977, 1978, and 1979. He was selected first- or second-team All-AFC five times. "Curley Culp was perhaps the strongest man I ever lined up against," said Raiders Hall of Fame center Jim Otto. Culp used his strong wrestling background to create havoc for opposing guards and centers. He was the 1968 NCAA heavyweight wrestling champion and was named to the U.S.

Olympic wrestling team that year. Culp joined a 2013 Hall of Fame class that included offensive linemen Larry Allen and Jonathan Ogden, wide receiver Cris Carter, coach Bill Parcells, linebacker Dave Robinson and defensive lineman Warren Sapp.

ROBERT BRAZILE

LINEBACKER • 6'4" • 241 lbs • COLLEGE: JACKSON STATE NFL SEASONS: 10 • YEARS WITH OILERS: 10 (1975-84) HOMETOWN: MOBILE, ALA. • BORN: FEB. 7, 1953 GAMES PLAYED: 147 • HALL OF FAME INDUCTION: 2018

Robert Brazile was voted into the Pro Football Hall of Fame in 2018. As a rookie in 1975, he made an instant impact as he helped Houston notch the franchise's first winning season in eight years with a 10-4 record. He went on to win Defensive Rookie of the Year in 1975. With his speed. strength, tackling and coverage ability, Brazile helped revolutionize the outside linebacker position in a 3-4 defense. Nicknamed 'Dr. Doom,' Brazile started all 147 regular season games during his career and made seven postseason starts, including back-to-back AFC Championship Games (1978-79). He recorded nine tackles and one fumble recovery in the 1978 AFC Championship game. He was elected to seven career Pro Bowls and named All-Pro for five consecutive seasons (1976-80). Brazile registered a career-best 185 tackles in 1978 on his way to helping the Oilers secure three consecutive 10-win seasons and three consecutive playoff berths (1987-80). His career statistics include 13 interceptions, 14 fumble recoveries and 6.5 sacks in both 1976 and 1980. Brazile was named to the NFL's All-Decade Team of the 1970s.

KEVIN MAWAE

CENTER • 6'4" • 289 lbs • COLLEGE: LOUISIANA STATE NFL SEASONS: 16 • YEARS WITH TITANS: 4 (2005-09) HOMETOWN: LEEVILLE, LA. • BORN: JAN. 23, 1971 GAMES PLAYED: 241 • HALL OF FAME INDUCTION: 2019

Kevin Mawae was elected to the Pro Football Hall of Fame Class of 2019 and became the first established Titan without connections to the Houston Oilers to receive the honor. He played four seasons (2006-09) in Tennessee. Mawae entered the NFL as a second-round pick of the Seattle Seahawks in the 1994 NFL Draft. He began his career at right guard before being moved to center at the start of the 1996 season and remained at that position for the rest of his NFL career. After four seasons (1994-97) in the Northwest, the Louisiana State product signed a free agent deal with the New York Jets in 1998. In his first season in New York, Mawae helped running back Curtis Martin rush for a Jets franchise record eight 100-yard rushing games en route to 1,287-yard season. In 1999, he was named to his first of eight Pro Bowls and paved the way for Martin's then franchise-record 1,464 rushing yards. The 6-foot-4-inch, 289-pounder played in an astounding 177 consecutive games before a serious triceps injury ended his 2005 campaign after six games. Mawae signed a free agent deal with the Titans in 2006. In his first season with Tennessee, he made an immediate impact and was a part of an offense that ranked third in the AFC and fifth in the NFL in rushing with 2,214 yards. Three seasons later, he helped Chris Johnson amass a franchise-best 2,006 rushing yards, becoming just the sixth player all-time to accomplish the feat. In 241 career games over 16 seasons, Mawae was extremely durable and known for his toughness in the trenches. He was a first-team, all-decade center for the 2000s and blocked for a 1,000-yard rusher in 13 of his 16 seasons. Running backs Chris Warren (1,545 yards in 1994), Martin (1,697 in 2004), LenDale White (1,110 in 2007) and Johnson (2,006 in 2009) had the highest season rushing totals of their careers with Mawae on the line. He played 90 games in which there was a 100-yard rusher, the most by any offensive lineman in NFL history.

RETIRED JERSEY NUMBERS

In the history of the Oilers/Titans franchise, only eight players have had the distinction of having their jersey number retired — Jim Norton (No. 43), Elvin Bethea (No. 65), Earl Campbell (No. 34), Mike Munchak (No. 63), Bruce Matthews (No. 74), Warren Moon (No. 1), Eddie George (No. 27) and Steve McNair (No. 9).



Jim Norton played nine seasons for the Oilers (1960-68) as a safety and as a punter, establishing team records at both positions. As a rookie from the University of Idaho, Norton was a member of the Oilers' 1960 AFL Championship team. A four-time league all-star, he holds the club record for most interceptions in a career with 45. Also an accomplished punter, Norton was tops in club history with 519 career punts for a 42.3-yard career average and a long kick of 79 yards (11/22/64 vs. Kansas City).



Elvin Bethea joined the Oilers in 1968 after an outstanding career at North Carolina A&T. He started at defensive end in the 1968 season opener and didn't miss a game until breaking his arm in November 1977. That streak of 135 consecutive games played stands third in team history. An eight-time Pro Bowler (1970, 1972-76, 1978-80), Bethea ranks second for most seasons played (1968-83), while his 210 games played (1968-83) also stands second behind Bruce Matthews. Bethea led the team

in sacks six times, including a career-best mark of 17 in 1973. The Oilers honored him with an "Elvin Bethea Appreciation Night" on Aug. 4, 1983. He became the sixth player in franchise history to be inducted into the Pro Football Hall of Fame on Aug. 3, 2003.



Earl Campbell, the franchise's second leading rusher and a member of the Pro Football Hall of Fame, was honored by having his number retired at ceremonies on Aug. 13, 1987. He set a single-season club record with a league-leading 1,450 yards his rookie season. Campbell followed that performance with 1,697 yards in 1979 and an astounding 1,934 yards in 1980. Both those totals led the NFL and the latter was second only to O.J. Simpson's 2,003 yards in 1973. Campbell was selected to five

Pro Bowls (1978-81, 1983) and retired as the NFL's seventh all-time leading rusher (9,407). He ranks second in franchise history in career rushing yards (8,574) and attempts (1,979), first in touchdown runs (73) and first in most consecutive games with a rushing touchdown (5).



Mike Munchak joined the Oilers as a first-round draft pick in 1982 out of Penn State. He was the first offensive lineman selected in the draft and the eighth overall selection. Munchak won the starting left guard position as a rookie and went on to play in 12 campaigns (1982-93) and 159 games (156 starts) for the Oilers. He is tied for third on the team's all-time list for seasons played and ranks fifth in games played. Munchak became a fixture on an offensive line that helped the Oilers to seven consecutive

playoff appearances (1987-93). One of the premier guards in the National Football League, Munchak was selected to NFL's "Team of the Decade" for the 1980s and was chosen in 1989 to Oilers' 30th Anniversary "Dream Team." He ranks second in club annals with nine Pro Bowl selections, seven as a starter. Munchak announced his retirement on July 21, 1994, and on the same day, K.S. "Bud" Adams, Jr,. announced that jersey No. 63 would be retired on "Mike Munchak Appreciation Day" on Nov. 6, 1994.



Bruce Matthews played in more games (296) than any non-kicker in NFL history. Longevity and durability were his hallmark. And that, coupled with his unparalleled play, in which he tied a league record with 14 Pro Bowl selections (tied with Merlin Olsen) and earned All-Pro honors six times, made him one of the all-time greats. He rose to the challenges presented to him in playing every position on the offensive line during his NFL career (87 at center, 99 at left guard, 67 at right guard, 22 at right tackle,

and 17 at left tackle). His number was retired during a halftime ceremony in Nashville on Dec. 8, 2002.



Warren Moon, the fourth leading passer in NFL history at the time his number was retired, played 10 years (1984-93) with the organization and holds the franchise records for passing yards (33,685) and touchdowns (196), while leading the Oilers to seven consecutive playoff appearances from 1987-93. Moon's finest season came in 1990, throwing for 4,689 yards (363-for-584) and 33 touchdowns in only 15 games and becoming the third player in NFL history to produce consecutive 4,000-yard

passing seasons. He earned AP NFL Offensive Player of the Year for his efforts and his third Pro Bowl berth. His jersey was retired in a halftime ceremony in Nashville on Oct. 1, 2006.



Eddie George became the organization's all-time leading rusher as well as its all-time scrimmage yards leader in eight seasons with the team. His 10,009 rushing yards from 1996–2003 ranked second in the NFL (Curtis Martin), while his 12,153 scrimmage yards in the same time frame were third (Marshall Faulk, Martin). His accolades included four Pro Bowl selections (1997–2000), AP All-Pro honors (2000) and the AP Rookie of the Year Award (1996). George also set franchise standards for career rushing

attempts (2,733), career touchdowns (74), 1,000-yard rushing seasons (seven), seasons as the team's leading rusher (eight) and career playoff rushing yards (776). During his time with the Titans he amassed 36 100-yard rushing performances (second to Earl Campbell's 39), resulting in a 30-6 record in those contests. He established an NFL mark with 130 consecutive starts by a running back to begin a career—a total which ranked second in NFL history for consecutive starts by a running back at any point. His jersey was retired in a halftime ceremony in Nashville on Sept. 15, 2019.



Steve McNair played 11 seasons with the organization (1995–2005), becoming its second all-time leading passer (27,141 yards) and recording the most wins as a starting quarterback (76). At the time his jersey was retired, he trailed only Warren Moon on the franchise's all-time passing yards list and also ranked second for the organization in completions (2,305), completion percentage (59.5) and passer rating (83.3). He ranked third in touchdown passes (156). His 3,439 rushing yards and 36 touchdown runs

were the most in team history by a quarterback. McNair earned three of his four career Pro Bowl berths with the Titans (2000, 2003 and 2005), and in 2003, he shared Associated Press NFL Most Valuable Player honors with Peyton Manning after leading the league with a 100.4 rating. He became the first African-American quarterback to win MVP honors. McNair was the third player in the history of the NFL to pass for 30,000 yards and rushed for 3,500 yards, along with Fran Tarkenton and Steve Young. Only Brett Favre and Manning started more combined NFL regular season and postseason games than McNair (134) from the time he became a full-time starter in 1997 through 2005. He was selected with the third overall draft pick in 1995. His jersey was retired in a halftime ceremony in Nashville on Sept. 15, 2019.

THE "FOOLISH CLUB"

In 1959, after numerous failed attempts to enter the NFL as owners through expansion or purchase (Chicago Cardinals), Lamar Hunt and K.S. "Bud" Adams, Jr. agree that forming a new league is a viable option to NFL ownership. They would recruit a number of other future owners, who like themselves were looking to enter the world of football ownership, but had been rebuffed. The eight original teams, which would later be dubbed the "Foolish Club" for taking on the NFL were: Dallas (Hunt), Houston (Adams), Denver (Bob Howsam), New York (Harry Wismer), Los Angeles (Barron Hilton), Buffalo (Ralph Wilson), Boston (William Sullivan) and Oakland (Wayne Valley). Minneapolis was set to become one of the original AFL teams, but they were replaced by Oakland when the NFL awarded an expansion franchise to the Minneapolis market in 1960

All eight teams agreed to contribute \$25,000 to create a league office, which was headed by the first AFL commissioner, Joe Foss. The AFL held their first draft on Nov. 22, 1959 and began play in the fall of 1960 with games televised on ABC.

1959

August 3 - K.S. "Bud" Adams, Jr., announces Houston's entry into the American Football League.

August 15 – AFL formally organized with six cities: Los Angeles, New York, Denver, Dallas, Houston and Minneapolis-St Paul.

 ${\bf October~31}$ – Adams names the team "Oilers" — "for sentimental and social reasons."

November 22 – AFL conducts first player draft. Oilers select Heisman Trophy winner Billy Cannon of LSU.

December 8 – Oilers sign first players, Don Hitt and Tony Banfield, both of Oklahoma State.

1960

January 1 – Oilers sign their first draft choice in LSU's Billy Cannon.

January 3 – Oilers name former Cleveland great Lou Rymkus as first head coach.

February 20 - Oilers sign veteran pro quarterback George Blanda.

March 8 – Houston School Board approves lease of Jeppesen Stadium to K.S. "Bud" Adams, Jr., and gives permission to increase seating capacity from 22,000 to 36,000.

June 21 – Court rules that Billy Cannon will play with the Houston Oilers. **July 15** – Houston opens first training camp at the University of Houston with daily practices to be held at Busch Field during season.

August 6 – Oilers lose 27-10 to Dallas Texans in first preseason game at Tulsa.

August 20 - Oilers defeat Denver 42-3 before 18,500 in home debut at Jeppesen.

September 11 – Oilers win first regular season contest 37-22 over Oakland at San Francisco. Charles Hennigan scores first Oiler TD on a 43-yard pass from George Blanda. Dave Smith scores first Oiler rushing TD on eight-yard run.

December 11 – Oilers clinch AFL Eastern Division title with 31-23 win over Buffalo at Houston.

December 29 - Lou Rymkus named AFL's first Coach of the Year.

1961

January 1 – Oilers win first AFL Championship by defeating Los Angeles Chargers 24-16 before 32,000 fans at Jeppesen Stadium. Billy Cannon is named game's MVP; Blanda completes 16 of 32 passes for 301 yards and three TDs. Winning players share: \$1,016.42.

September 9 – Oilers open regular season with a 55-0 rout of Oakland at Jeppesen despite threats from Hurricane Carla.

October 16 - Wally Lemm replaces Lou Rymkus as head coach after Oilers open with 1-3-1 record.

October 22 – Oilers defeat Dallas Texans 38-7 in first outing under Wally Lemm. George Blanda comes off the bench to throw three TD passes, make a 53-yard field goal, and kick three PAT's.

October 29 – George Blanda sets AFL passing record with 464 yards on 18-of-32 passing for four TDs as Oilers win 28-16 at Buffalo.

November 19 – George Blanda throws seven touchdown passes against New York in 49-13 win to set AFL record and the all-time pro record.

December 3 – Oilers defeat previously unbeaten San Diego 33-13 before Houston's largest crowd, 37,845. Charles Hennigan catches 10 passes for 214 yards and three TDs. George Blanda hits on 20 of 34 attempts for 351 yards and four TDs and kicks AFL-record 55-yard field goal.

December 17 – Oilers win second consecutive Eastern Division crown by beating Oakland 47-16 in Oakland. Oilers become first pro team in history to score over 500 points in one season with 513 points in 14 games.

December 20 - Wally Lemm is named AFL Coach of the Year.

December 23 - George Blanda is named AFL Player of the Year.

December 24 – Oilers win second consecutive AFL title, defeating Chargers 10-3 at San Diego. Billy Cannon wins MVP award for second consecutive year. Winning players share: \$1,724.00.

1962

February 23 – Wally Lemm resigns to become the head coach of St. Louis Cardinals.

March 5 - Oilers name Frank "Pop" Ivy as head coach.

September 16 – Oilers lose to Boston 34-21 in first pro game in historic Harvard Stadium.

October 14 - Oilers set AFL scoring record with 56-17 win over New York

EARLY DOMINANCE & AFL SUPREMACY

With a mix of cast-off players from other professional leagues (QB George Blanda, C Bob Schmidt, T Al Jamison), pro football rookies (RB Billy Cannon, G Bob Talamini) and local college players who never entered the NFL (WR Charles Hennigan, DT Orville Trask), the Oilers quickly became the dominant team in the newly formed American Football League. In each of the league's first three years, the Oilers advanced to the AFL title game, winning the first two league championships (1960 and 1961). Amazingly, the Oilers reached each of those title games under three different coaches: Lou Rymkus (1960), Wally Lemm (1961) and Frank "Pop" Ivy (1962).

The fiery Rymkus led the inaugural Oilers to the Eastern Division title with a 10-4 mark. They met the Western Division winner Los Angeles Chargers at Jeppesen Stadium in Houston to crown the first AFL champion. The two teams split their two matchups during the regular season. The Oilers took a one-point lead into the fourth quarter and then Blanda hit Cannon for an 88-yard score early in the fourth quarter to end the scoring, 24-16. Blanda tallied 301 passing yards and three touchdowns in the game.

After the Oilers opened the 1961 season 1-3-1, head coach Lou Rymkus was replaced by Wally Lemm, who had been on the 1960 staff but left for private business prior to the 1961 season. The Oilers would win nine consecutive games under Lemm to end the regular season with a 10-3-1 mark and first place in the Eastern Division. The 1961 AFL Championship game was a defensive struggle as the Oilers defeated the San Diego Chargers 10-3 in San Diego.

After leading the Oilers to a second title, the St. Louis Cardinals hired Wally Lemm as their head coach for the 1962 season. The Oilers tabbed Frank "Pop" lvy to lead the team in 1962. The team again won the Eastern Division with an 11-3 record and faced the Dallas Texans at Jeppesen Stadium for the 1962 AFL title. Dallas raced out to a 17-0 halftime lead, but the Oilers mounted a second half rally to knot the scored at 17 with five minutes remaining in the game. The game would go to overtime and was eventually decided in double overtime (6th quarter) with a Dallas 25-yard field goal.

OILERS' AFL SUMMARY

In the 10-year history of the AFL from 1960-69, the Oilers amassed a 70-66-5 record, reached the AFL title game four times (1960, '61, '62, '67) and won two AFL titles (1960 and 1961). They had some of the greats of the game, including QB George Blanda, WR Charlie Hennigan, G Bob Talamini, CB Ken Houston and DE Elvin Bethea. Four decades removed from their playing days, these names still sit atop several catagories throughout the franchise record book: Blanda threw a franchise-best 36 touchdowns in 1961, Hennigan caught a franchise-best 101 balls in 1964, Houston returned nine interceptions for touchdowns during his Oilers career, and Bethea (unofficially) totaled 105 sacks during his career. The Oilers also saw profound popularity growth as they averaged 20,000 fans in their inaugural 1960 season at Jeppesen Stadium all the way to moving into the Astrodome in 1968, and averaging 44,000 fans in their final AFL campaign.

as George Blanda throws six TD passes.

December 15 – Oilers win third consecutive Eastern Division title with 44-10 victory over New York. Charlie Tolar gets 107 yards on 18 carries to become the first Oiler back to gain over 1,000 yards in a season. Oilers compile best regular season record in club's history with 11-3 mark.

December 23 – Oilers lose AFL title to Dallas Texans 20-17 in historic six-quarter game.

1963

December 22 – Oilers lose 52-49 at Oakland in "Pop" Ivy's final game as head coach.

1964

March 1 – Oilers announce building of a new training site at Fannin and Braeswood in Houston.

June 2 – Frank "Pop" Ivy relieved of head coach-general manager duties. "Bud" Adams names Sammy Baugh as head coach and Carroll Martin as general manager.

July 15 – Oilers open training camp at new site—Fannin and Braeswood. September 8 – Oilers trade Billy Cannon to Oakland for Bob Jackson, Sonny Bishop and Dobie Craig.

September 13 – Rookie Sid Blanks sets AFL record with 91-yard TD run against New York at Houston.

December 18 - Sammy Baugh resigns as Oiler head coach.

December 20 – Oilers play final game in Jeppesen Stadium, defeating Denver 34-15 to end season with 4-10 record. Charles Hennigan catches 101st pass of season to set new all-time pro record.

December 22 – Hugh "Bones" Taylor named Oiler head coach as Sammy Baugh stays on staff as assistant.

1965

June 5 – Oilers announce they will not play in Harris County Dome Stadium because of "unrealistic lease agreement"; sign five-year lease with Rice University for use of Rice Stadium.

1966

January 13 – K.S. "Bud" Adams, Jr., names Don Klosterman as Oilers' Executive Vice-President and General Manager.

January 29 – Wally Lemm is named Oiler Head Coach by Dan Klosterman. **June 8** – Oilers sign Ernie Ladd; Commissioner awards Willie Frazier and Pete Jaquess to San Diego in compensation.

June 9 – The AFL and NFL announce plans to merge into one league by 1970. Common draft and championship game are scheduled immediately. September 3 – Oilers open regular season play with 45-7 home victory over the Denver Broncos. Denver was held to no first downs, an AFL record.

1967

March 14 - First common draft between AFL and NFL; Oilers take

Michigan State All-America George Webster as their No. 1 choice.

April 2 – Oilers announce they will hold 1967 training camp at Schreiner Institute in Kerrville, Texas. Only third time in history Oilers will have trained outside Houston.

December 17 – Oilers clinch Eastern Division title with 24-17 win over San Diego at Rice Stadium and become first team to go from cellar to division title in one season, a feat accomplished with 15 rookies on the squad.

December 20 – Four Oilers are named to All-AFL team. DE Pat Holmes, CB Miller Farr, G Bob Talamini and rookie LB George Webster named to AFL elite unit.

December 23 – Oiler LB George Webster is unanimous choice as AFL's Defensive Rookie of the Year.

December 31 – Oakland Raiders break open close game in second quarter and defeat Oilers 40-7 in AFL Championship Game. The only Oiler touchdown comes in fourth quarter on pass from Pete Beathard to Charles Frazier.

1968

February 10 – Oiler owner K.S. "Bud" Adams, Jr., announces that the Oilers will move to the Harris County Dome Stadium for the 1968 season. Contract with Rice will be settled.

September 9 – Oilers play their first game in the Astrodome, a 25-21 loss to Kansas City before 45,083 fans, and become the first professional football team to play their home games in a domed stadium.

1969

January 25 – Oiler LB George Webster is one of four AFL players named to Pro Football Writers Association's first combined All-Pro team.

April 15 – Jim Norton, last of the original Houston Oilers, announces his retirement after nine years and Oiler owner K.S. "Bud" Adams, Jr., retires his No. 43 jersey.

December 14 – Oilers need victory over Boston in Astrodome to assure playoff spot as runner-up team in Eastern Division despite 5-6-2 record. Oilers come from behind to take 27-23 triumph.

December 21 – Oilers lose bid for championship in 56-7 loss to Oakland in playoff game. Daryle Lamonica hurls six TD passes for Raiders.

1970

January 15 – Oiler LB George Webster named to Pro Football Hall of Fame's All-Time AFL defensive unit. The three-year Oiler veteran was youngest player named to the team.

June 30 – Oiler veterans join NFL Players Association strike. Owners bar veterans from training camps. Dispute revolved around pension plan.

July 14 – Oilers open training camp at Schreiner Institute in Kerrville, Texas with only rookies reporting.

August 3 – Veterans report to training camp after settlement of NFL-NFLPA pension dispute.

November 1 – Oiler Head Coach Wally Lemm, who led Oilers to AFL title in 1961 and to Eastern Division title in 1967, announces he will retire at the end of 1970 season.

1971

January 21 – Oiler owner K.S. "Bud" Adams, Jr., names Ed Hughes to be the sixth head coach in Oiler history.

January 26 - Oilers trade RB Hoyle Granger, T Terry Stoepel and DE Charles Blossom to New Orleans for DT Dave Rowe and WR Ken Burrough.

January 28 – The Oilers, who pick third behind Boston and New Orleans in the college draft, select QB Dan Pastorini of Santa Clara in the first round and grab QB Lynn Dickey of Kansas State in the third round.

May 5 – Oilers name John W. Breen as general manager, replacing Bob Brodhead. Breen was the first employee hired by Oiler owner K.S. "Bud" Adams, Jr., in 1959 when the American Football League was formed.

December 12 – S Ken Houston ties all-time pro record for touchdowns on interceptions with theft against Buffalo in Oilers' 20-14 victory. Houston tied record of seven set by Erich Barnes and Herb Adderley.

December 19 – Oilers close out season with third straight victory by blasting San Diego 49-33 for highest point production since 1963. S Ken Houston establishes all-time pro record with two touchdowns on interceptions. The five-year veteran intercepted successive John Hadl passes in the third quarter and returned them for touchdowns of 35 and 29 yards to run his

career total to nine. His four returns of interceptions for TDs in one year is also an NFL record.

December 24 – Oiler DE Elvin Bethea and S Ken Houston are named to AFC Pro Bowl squad. It is second straight selection for Houston.

December 30 – Oilers name former Florida State and Rice University coach Bill Peterson as their new head coach.

1972

March 21 - K.S. "Bud" Adams, Jr., spearheads a drive which lands the 1974 Super Bowl game for Houston. The game will be played in Rice Stadium on January 13, 1974.

October 1 - Oilers stun Joe Namath and New York Jets 26-20 in the Astrodome for only victory of 1972 season.

1973

March 2 – Veteran coach and front office executive Sid Gillman accepts position of Executive Vice-President and General Manager of Houston Oilers, replacing John Breen, who retired.

October 16 – Bill Peterson is fired as head coach of Oilers after 48-20 loss to Denver, making Peterson's regular season record in 1 1/2 years 1-18. Sid Gillman assumes dual role of General Manager/Head Coach for the rest of year.

November 5 – Oilers win only game of 1973 season, 31-27, over Baltimore Colts as QB Lynn Dickey completes 22-of-32 passes for 340 yards and three touchdowns.

December 19 – Oiler DE Elvin Bethea named to Pro Bowl team for third straight year.

1974

January 18 – Sid Gillman announces decision to remain as General Manager/Head Coach for at least one more season, ending speculation that a new head coach would be named.

February 8 – Former New Orleans and New York Jets coach Ed Biles joins Oilers as defensive assistant.

March 7 - O.A. "Bum" Phillips, a veteran Texas high school and college coach who was with Sid Gillman at San Diego, is hired by Oilers as defensive coordinator.

August 28 - Oiler T John Matuszak tries to jump his contract and sign with World Football League Houston Texans. Oilers obtain temporary restraining order and present it to Matuszak at Texans' game with New York Stars. Matuszak is put on inactive list until trial.

September 9 – State District Judge Arthur Lesher grants temporary injunction against John Matuszak playing for any other team than Oilers until further court hearings. Matuszak remains on inactive list.

October 22 – Oilers trade John Matuszak and No. 3 draft choice to Kansas City for Curley Culp and draft choice, ending court battle.

BUM PHILLIPS

If ever there was a coach made for a team and a team that embodied their coach, it was the marriage between O.A. "Bum" Phillips and the Houston Oilers. A native of Orange, Texas, Phillips spent the majority of his first 15 years in coaching in the Texas high school ranks before moving up the ladder as a defensive coordinator in the college and pro level. He would join the Oilers as a defensive coordinator in 1974 and was named head coach in 1975, where he would remain through the 1980 season. Known for strolling the sidelines in his cowboy hat and boots, he was the face of the Oilers for six seasons (59-38 record) and saw the birth of the "Luv Ya Blue" era. In 1978, he led the Oilers back to the playoffs for the first time in 11 years with their march to the AFC Championship. The Oilers would again reach the AFC Championship game in 1979 and wild card round in 1980. Phillips was let go by the Oilers following the 1980 season.

LUV YA BLUE!

With Oiler fever in full bloom following the march to the AFC Championship game in the 1978 season, the team looked to tap into the frenzy with a marketing campaign that captured that team spirit. The result was the "Luv Ya Blue!" phrase that would sweep the area and be forever remembered with the 1979 and 1980 seasons. The phrase was trademarked by the team and became as popular as regular Oilers merchandise. The campaign included a song which was written and sung by Mack Hayes, a local musician and was performed before each game at the Astrodome during those seasons.

1975

January 25 – O.A. "Bum" Phillips named Oiler head coach by Sid Gillman, who says he will remain in single role as general manager.

February 14 – Sid Gillman leaves Oilers as general manager by mutual consent with owner "Bud" Adams. Bum Phillips adds title of general manager to head coaching duties.

October 19 – Oilers come from behind to defeat Washington 13-10 in Astrodome for first win ever over NFC team.

November 16 – Oilers get 20-19 win over Miami as Billy Johnson ties all-time pro record for return TDs in one season (4).

December 21 – Oilers close out finest season since 1962 with 21-10 win over Cleveland, giving Bum Phillips a 10-4-0 record in his first year as a head coach. Oilers set a new home attendance record, averaging 48,000 in seven home games.

1976

February 10 – Wade Phillips, son of Head Coach Bum Phillips, named to Oiler coaching staff as LB coach. Phillips had been an assistant at University of Kansas.

April 1 – Oilers lose Fred Hoaglin, Mark Cotney and Jesse O'Neal in NFL expansion draft.

April 2 – Oilers trade QB Lynn Dickey to Green Bay for QB John Hadl, CB Ken Ellis, draft choices and cash.

1977

October 9 – Oilers march into first place in the AFC Central Division after whipping Pittsburgh 27-10 at the Astrodome, but lose Dan Pastorini to an ankle and back injury.

November 13 – Oakland holds off Oilers 34-29 as Houston DE Elvin Bethea suffers a broken arm after playing in 135 consecutive games, a team record.

1978

January 7 – Owner K.S. "Bud" Adams, Jr., announces the appointment of Ladd K. Herzeg as Senior Vice-President and Chief Administrative Officer of the Houston Oilers.

January 24 – Curley Culp, Ken Burrough, Billy Johnson and Robert Brazile play for AFC on Pro Bowl team.

April 24 – Oilers trade three draft picks and TE Jimmie Giles to Tampa Bay for rights to 1978 number one draft selection in order to choose Texas All-America and Heisman Trophy winner Earl Campbell.

October 23 – Houston ends Pittsburgh's seven-game win streak with Monday night victory over the Steelers, 21-17. It marks Houston's first win ever on Monday Night Football.

November 12 – Houston comes from 23-0 deficit to capture 26-23 win over New England Patriots.

November 20 – Earl Campbell rushes for four touchdowns against Miami Dolphins in Oilers' 35-30 victory. Campbell's two Monday night appearances net him 7 of his 13 season TDs.

November 26 – Earl Campbell gains 100 yards rushing vs. Cincinnati before home crowd to tie NFL record for most 100-yard games by a rookie – 7 (ties Franco Harris and Don Woods). Also breaks Oiler single season records for most yards rushing (Hoyle Granger, 1,194 yards in 1967) and most rushing attempts (Charlie Tolar, 224 yards in 1962).

December 10 - Houston captures 17-12 decision over New Orleans Saints

EARL CAMPBELL

Tabbed the "Tyler Rose", Earl Campbell was a Texas high school legend who would go on to the University of Texas and earn the 1977 Heisman Trophy. The Oilers pulled off a draft blockbuster to acquire Campbell, trading four picks and TE Jimmie Giles to acquire the first pick in the 1978 draft from the Tampa Bay Buccaneers. Campbell made an immediate impact as a rookie, gaining 1,450 yards and scoring 13 touchdowns in his initial campaign and earning NFL Rookie of the Year and NFL Offensive Player of the Year honors. In one of the most famous performances in Monday Night Football history, Campbell gained 199 yards and scored four touchdowns on 28 carries against the Miami Dolphins in November of 1978. From 1978 to 1984 Campbell led the Oilers to three playoff appearances, gained 8,547 yards and earned five Pro Bowl invitations. During the 1984 season, Campbell was traded to New Orleans to be reunited with Bum Phillips for a first round draft choice. He was inducted into the Pro Football Hall of Fame in 1991.

to clinch berth in AFC Wild Card game versus Miami.

December 24 – Houston wins first playoff game since 1961 by defeating Miami 17-9 in the Orange Bowl.

December 31 – Oilers continue playoff march with 31-14 win against New England before 61,297 chilled fans in Foxboro, Mass.

1979

January 7 – Houston playoff dreams end as Pittsburgh takes 34-5 victory in AFC Championship Game. Oilers welcomed by 50,000 loyal fans in the Astrodome as radio station KILT sponsors homecoming.

January 30 – Earl Campbell, Elvin Bethea, Robert Brazile and Curley Culp represent Houston in the Pro Bowl in Los Angeles.

August 3 – Oiler T Greg Sampson undergoes brain surgery which signals the end to a promising career.

December 10 – Before national television audience, Houston defeats division nemesis Pittsburgh 20-17, giving Oilers spot in 1979 playoffs.

December 17 – Several Oilers lock up individual titles: Earl Campbell is NFL rushing champion for the second consecutive year; Mike Reinfeldt captures the crown for most interceptions in NFL with 12; Toni Fritsch is the most accurate field goal kicker, connecting on 21-25 attempts; and Jesse Baker leads the AFC in QB sacks with 15 1/2.

December 23 – In first playoff game played in Houston since 1962, Oilers defeat Denver Broncos 13-7. Key offensive players Earl Campbell, Dan Pastorini and Ken Burrough are all injured in the contest.

December 29 – Oilers defeat San Diego 17-14 without injured Earl Campbell, Dan Pastorini and Ken Burrough. Backup QB Gifford Nielsen plays conservative offense as Rob Carpenter, who was injured earlier in the week and was on crutches the night before the game, gains 67 yards rushing in his best effort of the season. The big star of the game is S Vernon Perry, as he intercepts an NFL-record four passes in a playoff game.

1980

January 6 – In a rematch of the 1978 AFC Championship Game, the Steelers win 27-13 in a game that saw a controversial call keep Mike Renfro from scoring what would have been the tying score late in third quarter.

January 7 – In the wee hours of the morning, the Oilers return from Pittsburgh to an excited throng of 70,000 people at the Astrodome.

January 28 - Six Oilers represent Houston in the Pro Bowl: RB Earl Campbell, T Leon Gray, PK Toni Fritsch, LB Robert Brazile, S Mike Reinfeldt and DE Elvin Bethea.

September 15 – Before the largest stadium crowd to ever witness an Oilers' game (80,243), Houston defeats the Browns in Cleveland Stadium 16-7. The game was also televised before a national audience on Monday Night Football.

October 14 – Oilers acquire All-Pro TE Dave Casper from Oakland for undisclosed draft picks.

October 19 – Earl Campbell becomes only the second RB in the history of the Oiler franchise to rush for over 200 yards in a single game when he leads the Oilers to a 21-14 triumph over Tampa Bay with 206 yards. Club rushing record for single game is 216 yards by Billy Cannon (Dec. 10, 1961 vs. New York Titans).

October 26 – Earl Campbell ties NFL record for most consecutive 200-yard games rushing (two) with 202 yards vs. Cincinnati in the Astrodome. Campbell now shares record with O.J. Simpson (Buffalo, 1973, 1976). Oilers defeat Bengals 23-3.

December 4 – Houston's defense shuts out the Pittsburgh Steelers 6-0. Toni Fritsch provides all the points the Oilers need with two field goals. This marked the third evening prime-time win of the season for the Oilers as the game was played in the Astrodome before a sellout crowd and a national television audience. It marked the first shutout registered by the Oilers since a 47-0 win over the Chicago Bears. (November 6, 1977).

December 21 – Oilers clinch third playoff spot in as many years with 20-16 victory over the Minnesota Vikings in the Astrodome. Earl Campbell sets NFL record by rushing for over 200 yards in single game four times in one season. He finishes season with 1,934 yards, second highest total in NFL history behind O.J. Simpson's 2,003 yards in 1973. The Oilers must wait until the final game of the season to see who their playoff opponent will be, as their 11-5 record equals that of division foe Cleveland, but Oilers become Wild Card participant due to tie-breaker procedures.

December 28 – Oilers season comes to an end with disappointing AFC Wild Card loss at the hands of the eventual Super Bowl champion Oakland Raiders. The loss marks the third consecutive year that the Oilers have been eliminated from the playoff picture by the eventual Super Bowl champions (Pittsburgh Steelers in both 1978 and 1979).

December 31 – K.S. "Bud" Adams Jr., relieves Bum Phillips of his duties as Head Coach and General Manager. Ladd K. Herzeg is promoted from post of Senior Vice-President/Chief Administrative Officer to the position of Executive Vice-President and General Manager of the Oilers.

1981

January 3 – announce the selection of Ed Biles as their new head coach. Biles had been Oilers' defensive coordinator since 1975.

February 8 – Dick Nolan, former Head Coach for the New Orleans Saints and the San Francisco 49ers. is named defensive coordinator.

February 15 – Mike Holovak is named as Assistant General Manager by the Oilers.

September 6 – Oilers defeat Rams at season opener at Los Angeles 27-20 as rookie Willie Tullis returns kickoff 95 yards for score in final minute of game. Win gives Ed Biles his first as head coach of NFL club.

1982

January 19 – Former All-Pro S Ken Houston returns to Oilers as defensive assistant assigned to work with the DBs. Houston had been All-Pro performer before being traded to Washington where he retired following 1980 season.

January 31 – Oilers open 2.5 million dollar training facility less than two miles from Astrodome. Owner-President K.S. "Bud" Adams, Jr., provides funds for what is considered one of top facilities in the NFL.

February 3 – Oilers announce new three-year contract with Mutual Broadcasting System for radio rights to Houston's games. KTRH-AM in Houston will serve as flagship station.

March 18 - Oilers announce that head coach Ed Biles has been given a contract extension.

April 28 – Oilers select Penn State G Mike Munchak in first round of NFL draft. It is the first number one choice in the draft that Oilers have had since Earl Campbell was selected in first round in 1978.

May 3 - Computer added to Oilers offices to assist club with player personnel, college scouting, ticket and business operations as well as many other functions within the organization.

September 17 – Oilers acquire QB Archie Manning from New Orleans Saints in one-for-one swap for T Leon Gray.

September 20 - NFL Players Association strike announced.

November 16 – Settlement of 57-day player strike announced by NFL Management Council and NFL Players Association.

1983

January 2 - Oilers fall to Cincinnati Bengals 35-27 to conclude 1982

regular season play in a game that was re-scheduled from November 14 (canceled due to players' strike).

January 25 – Chuck Studley joins Oilers as defensive coordinator after successful stints with San Francisco 49ers (Super Bowl champs following '81 season) and Cincinnati Bengals.

February 1 – Oilers perennial All-Pro DE Elvin Bethea decides not to retire following 1982 season and will return for his 16th year in the NFL, all with the Oilers.

February 2 – Oilers announce promotion of Mike Holovak from Assistant General Manager to VP/Player Personnel.

April 23 – The Oilers announce trade of their second pick in first round to Los Angeles Rams for the third pick overall in draft. Oilers receive Rams' fourth-round choice in 1983 and fourth-round choice in 1984 for moving down one notch in first round.

April 24 – The Oilers announce their second trade in as many days involving Oilers' first-round draft pick. Oilers trade third choice overall in first round to Seattle for ninth choice overall in first round plus Seahawks' second- and third-round picks in 1983 (combining trades of April 24-25, Oilers moved from second position in first round to ninth and acquired Seahawks' second- and third-round choice in 1983 and Rams' fourth round choice in 1983 and 1984, a total of four additional picks).

April 26 – Oilers select T Bruce Matthews from USC in round one of NFL draft with the ninth choice in the round. Also, for first time since 1969, the Oilers had each of their choices through the first nine rounds.

August 4 – In preseason opener, ceremonies honoring Elvin Bethea's 16 years with the club occur at halftime. Bethea's jersey, No. 65, will be retired at the conclusion of the season.

October 10 - Head Coach Ed Biles resigns after two and one-half years as head coach.

October 11 – The Oilers appoint Defensive Coordinator Chuck Studley as interim head coach.

October 20 – Oilers trade QB Archie Manning and TE Dave Casper to Minnesota for second- and fourth-round picks in 1984 draft.

December 18 – Oilers close season with 20-10 loss at Baltimore in what would be the Colts' final game played in Baltimore before moving to Indianapolis.

1984

January 3 – The Oilers name Hugh Campbell as new head coach.

January 30 – Announcement is made that Kay Dalton will remain as offensive coordinator and also that Jerry Glanville will become new defensive coordinator.

February 3 – The Oilers announce that they win the "recruiting war" for free agent QB Warren Moon.

February 10 – Entire organization loses tremendous friend with the passing of radio talk-show host John Breen. Breen was first employee hired by the Oilers in 1959 and served in numerous front office capacities, including General Manager and Director of Player Personnel.

May 1 – Oilers draft Dean Steinkuhler among a total of 14 players during the one-day marathon. Of the 14 players selected, 10 were defensive players.

September 6 – Oilers and City of Houston celebrate 25th season of professional football at "Silver Salute," which is held on the floor of the Astrodome. The black-tie gala consists of dinner, dancing and an auction with all proceeds benefiting the Ronald McDonald House. This date is also proclaimed "Houston Oilers Day" by Mayor Kathryn J. Whitmire.

October 9 – Oilers trade RB Earl Campbell to New Orleans Saints for first round choice in 1985 draft. The Oilers also obtain C Jim Romano from Raiders for Houston's third- and sixth-round picks in 1985.

October 26 – Oilers announce that KODA-FM will be new flagship station for Oilers' radio broadcasts beginning in 1985. The Oilers and KODA-FM sign a multi-year contract.

November 11 – Oilers defeat Chiefs 17-16 in Kansas City after losing opening 10 games of the season, as Hugh Campbell gets first win as NFL head coach.

December 2 – Houston defeats Steelers in overtime thriller 23-20 for third win in four weeks before home crowd. Joe Cooper kicks winning field goal with 5:53 elapsed in extra period. It is the first overtime loss in Steeler history.

December 12 – G Mike Munchak is selected to play in the AFC-NFC Pro Bowl game in Honolulu.

December 17 – Warren Moon completes his first NFL season with 3,338 yards passing, breaking the team record set by George Blanda in 1961 (3,330). Tim Smith's 1,141 yards receiving enabled him to become third player in Oilers' history to post consecutive 1,000-yard receiving seasons after gaining 1,176 in 1983. Bill Groman (1960-61) and Charlie Hennigan (1963-64) were the others.

1985

July 1 – The Oilers sign 1983 Heisman Trophy winner Mike Rozier. Rozier was selected by the Oilers in the first round of the 1984 Supplemental Draft of USFL players.

July 2 – WR Drew Hill is acquired by the Oilers in a trade with the Los Angeles Rams.

August 3 – The Oilers battle the New York Giants in the annual NFL Hall of Fame Game in Canton, Ohio, with the Giants winning 21-20. The game also makes radio history as the first stereo broadcast of an NFL game on KODA-FM.

December 9 – Hugh Campbell is relieved of his duties as head coach. The club names Defensive Coordinator Jerry Glanville as interim head coach for the season's remaining two games.

1986

January 2 – The Oilers release seven assistant coaches from their employment contracts: John Devlin, Joe Faragalli, Gene Gaines, Ken Houston, Bruce Lemmerman, Bob Padilla and Al Roberts.

January 20 – Jerry Glanville signs a five-year contract as Head Coach of the Oilers.

February 2 – G Mike Munchak starts for the AFC in the annual Pro Bowl in Honolulu, Hawaii.

April 29 – The Oilers select Purdue QB Jim Everett with their first selection in the 1986 NFL Draft. The team follows by selecting Louisville WR Ernest Givins in the second round and RB Allen Pinkett of Notre Dame in the third round.

September 18 – The Oilers trade QB Jim Everett, the third player selected in the 1986 draft, to the Los Angeles Rams in exchange for G Kent Hill, DE William Fuller, the Rams' number one draft choices in 1987 and '88 and L.A.'s fifth rounder in 1987.

December 21 – Houston concludes the 1986 season on a positive note, defeating the Buffalo Bills 16-7. WR Drew Hill catches five passes for 114 yards giving him 1,112 yards for the season as he joins rookie Ernest Givins (1,062 yards) to form the 19th tandem in NFL history to each surpass the 1,000-yard receiving mark. In addition, QB Warren Moon throws for 208 yards to finish the year with 3,489 yards and break his own single-season club record. PK Tony Zendejas connects on all three of his field goal attempts and his 22 three-pointers establishes a new Oiler high.

1987

July 1 – The Oilers announce plans to retire the No. 34 jersey of former RB Earl Campbell, the leading rusher in club history. The ceremony is scheduled for August 13.

October 4 – The Oilers win their first "replacement" game in Denver 40-10 as QB Brent Pease throws for 260 yards and a TD and LB Eugene Seale returns an interception 73 yards for a touchdown.

October 25 – With the players' strike over, the Oiler "regulars" return to action with a 37-33 win over the Falcons as RB Mike Rozier rushes for 144 yards while rookie WR Curtis Duncan catches two TD passes including the game-winner.

October 28 – First-round draftee FB Alonzo Highsmith ends his holdout by agreeing to a multi-year contract.

November 3 – The Oilers acquire veteran T Bruce Davis from the Raiders for what later becomes a 1988 second-round draft choice.

November 4 – T/G Bruce Matthews ends his holdout by agreeing to terms with the Oilers.

December 15 – Along with several prominent Houston business leaders, K.S. "Bud" Adams, Jr., holds a press conference to announce that the goal of marketing 75% of the new Columbia Suites by December 15 has been met

December 23 – The Oilers place three players on the AFC Pro Bowl roster, their largest contingent since 1981. Chosen to play in the Honolulu all-star game are S Keith Bostic, G Mike Munchak and RB Mike Rozier.

December 27 – The Oilers clinch their first playoff berth since 1980 as they

defeat the Bengals 21-17 before an SRO crowd at the Astrodome. Rookie FB Alonzo Highsmith scores two TDs and QB Warren Moon throws his 21st scoring pass of the season. That marks the most TD passes by an Oiler since George Blanda tossed 24 in 1963.

1988

January 3 – In an AFC Wild Card Playoff, the Oilers defeat the Seahawks 23-20 in overtime on Tony Zendejas' 42-yard field goal.

January 10 – The Oilers' season ends as the Broncos defeat them 34-10 in an AFC Divisional Playoff before 75,968 fans in Mile High Stadium.

April 21 – The Oilers acquire DE Sean Jones from Raiders along with L.A.'s second-round draft choice. Houston gives up one of its first-round draft picks, a fourth-round selection and changes places with Raiders in the third round.

May 6 – The Oilers announce that they will hold training camp at Southwest Texas State University in San Marcos. SWTSU thus becomes the Oilers' eighth training camp site since the team's inception in 1960.

May 17 - Oilers re-assign Mike Holovak as Assistant to the General Manager.

November 7 – The Oilers appear on Monday Night Football for the first time since 1982 and defeat the Cleveland Browns 24-17.

December 14 – The rosters for the AFC-NFC Pro Bowl are released and feature eight Oilers: DE Ray Childress, WR Drew Hill, G Bruce Matthews, QB Warren Moon, G Mike Munchak and RB Mike Rozier.

December 24 – The Oilers beat the Cleveland Browns 24-23 in an AFC Wild Card Playoff Game as RB Allen Pinkett scores two touchdowns.

1989

January 1 – In an AFC Divisional Playoff Game, the Oilers drop a 17-10 decision to the Bills before 79,532 fans at Rich Stadium in Buffalo.

February 1 – Executive Vice-President/General Manager Ladd K. Herzeg announces his resignation.

February 2 – The Oilers announce the promotion of Mike Holovak to General Manager, replacing Ladd Herzeg. Also, under NFL's new "Plan B" free agency, 21 Oilers are left unprotected while 37 are protected.

February 22 – The Oilers name Kevin Gilbride to the post of Quarterbacks Coach. He joins the club after serving as Offensive Coordinator at East Carolina.

April 1 – The Oilers end up losing 15 players and signing seven under the NFL's first "Plan B" free agency system.

April 7 – The Oilers sign QB Warren Moon to a new long-term contract. **September 24** – Despite a sellout crowd in the first game in the newly-expanded Astrodome, the Oilers lose to the Buffalo Bills, 47-41 in OT.

October 1 – The Oilers defeat the Miami Dolphins 39-7 as QB Warren Moon completes a career-best 82.6% of his passes (19/23). In addition, Houston's defense holds Dolphin QB Dan Marino to his worst game as a starter (11/29, 103 yds.).

October 22 – The Oilers record the ninth shutout in club history and their first in nine years (spanning 132 games) with a 27-0 whitewash of the Pittsburgh Steelers. Pittsburgh manages just 132 total yards, the fewest yards allowed by Houston in 12 seasons.

December 3 – The Oilers win at Pittsburgh 23-16 despite a blizzard and windchill temperatures of -20 degrees. RB Lorenzo White's one-yard run with 21 seconds remaining wins it as the Oilers claim sole possession of first place after the season's 13th game, the latest the team has been in first place in a season since 1967.

December 10 – The Oilers honor their 30th Anniversary "Dream Team" while defeating the T.B. Buccaneers 20-17.

December 20 – G Bruce Matthews, QB Warren Moon and G Mike Munchak are named starters for the February 4 Pro Bowl.

December 23 – In a regular season finale battle for the AFC Central Division title, the Oilers lose to the Cleveland Browns 24-20 on RB Kevin Mack's TD with 39 seconds left. The Oilers fall short after battling back from a 17-0 deficit as QB Warren Moon establishes personal bests for attempts (51), completions (32) and yards (414, most since George Blanda's 418 in 1961). Oilers set all-time single season attendance record with 451,027 fans, eclipsing 411,652 in 1978.

December 31 – In an AFC Wild Card playoff game, the Oilers lose a 26-23 OT decision to the Pittsburgh Steelers as PK Gary Anderson kicks a 50-yard field goal. Houston WR Ernest Givins catches 11 passes for 136 yards and two TDs.

MOON ERA

In February of 1984, the Oilers won a recruiting battle for a fivetime Canadian Football League champion quarterback named Warren Moon and by doing so, changed the future of the franchise. Houston had a leg up on the competition with the hiring of Hugh Campbell, who coached Moon for five seasons in Canada, just a month earlier. Moon would play 10 seasons for the Oilers and lead them to the playoffs in each of his final seven seasons (1987-93) with the team and earn six Pro Bowl invitations. Moon established many of the franchise's passing records, including career passing yards (33,685), career touchdowns (196), single season passing yards (4,690 in 1991), passing yards in a game (527 at KC in 1990) and career 300-yard passing games (38). His quick release, decision-making and mobility made him a perfect fit for the Oilers high-octane passing offense. Moon's reign at quarterback for the Oilers came to end with the advent of the salary cap prior to the 1994 season. Most of the Oilers' high-priced talent was released or traded away to comply with the new NFL structure, including Moon, who was traded to Minnesota in April 1994. In 2006, Moon became the first African-American quarterback to be inducted into the Pro Football Hall of Fame.

1990

January 6 – Jerry Glanville leaves his position as Oilers' head coach by "mutual agreement."

January 9 – Jack Pardee signs a five-year contract to become the 14th head coach in Houston Oiler history. Pardee joins the Oilers after enjoying a successful three seasons as the head coach at the University of Houston. January 30 – The Oilers extend the contract of Executive Vice President/ General Manager Mike Holovak. In addition, the team names former LBs Coach Floyd Reese to the newly-created position of Assistant General Manager and promotes Quarterbacks Coach Kevin Gilbride to Offensive Coordinator. Also, the team announces the signing of a multi-year contract that allows KTRH-AM/KLOL-FM to broadcast all Oiler football games beginning in 1990.

September 23 – The Oilers win their 1990 home opener 24-10 over the Indianapolis Colts as QB Warren Moon becomes the all-time leading passer in club history. Moon throws for 308 yards (plus three TDs) to surpass George Blanda's team record of 19,149 yards. The record fell on a third quarter seven-yard pass to WR Haywood Jeffires. WR Drew Hill catches ten passes for 123 yards to help key the victory.

October 14 – QB Warren Moon passes for 369 yards and a career-best five TDs as the Oilers hammer the Cincinnati Bengals 48-17. Moon thus becomes the first player in pro football history to throw for over 20,000 yards in two different leagues (21,228 in Canadian Football League).

December 9 – The Oilers shatter several team records while drubbing Cleveland 58-14. Included among the records set are most points in a game, in a quarter (31) and in a half (45). RB Lorenzo White ties a club mark with four rushing touchdowns, the first time that has been accomplished in the NFL in two years.

December 16 – The Oilers win a key road game, beating Kansas City 27-10 at Arrowhead Stadium. QB Warren Moon again supplies the big news, completing 27-of-45 passes for 527 yards. That represents the second-best single-game passing performance in NFL history. The record belongs to the Rams' Norm Van Brocklin, who threw for 554 yards against the New York Yanks on September 28, 1951. Moon had an opportunity to break the record but declined to do so based on the Oilers' comfortable lead. Almost overshadowed by Moon's effort was WR Haywood Jeffires catching nine balls for 245 yards (including an 87-yard TD), which marked the second best receiving day in Oiler history. Charles Hennigan had 272 receiving yards versus the Patriots on October 13, 1961.

December 19 – Six Oilers are named to the AFC squad for the Feb. 3 Pro Bowl. The six include starters G Bruce Matthews, QB Warren Moon and G Mike Munchak, plus reserves DT Ray Childress, WR Ernest Givins and WR Drew Hill.

RUN 'N SHOOT

Born in the 1970's under the offensive master "Mouse" Davis, the "Run 'N Shoot" offense and its concepts started to enter the NFL in the late 1980's. The Houston Oilers were one of the first teams to run the pass oriented offense that featured one running back and four wide receivers. The Oilers hired June Jones, a Mouse Davis disciple, in 1987 as quarterback coach and he integrated some of the "Run 'N Shoot" concepts into offense. Jones left following the 1988 season to join Wayne Fontes in Detroit. Kevin Gilbride, who also had worked with Davis, took over in 1989 and continued to mold the offense. With Jack Pardee's arrival as head coach in 1990, the Oilers offense became a full-time "Run 'N Shoot" offense, where in previous years it was only used in passing situations. During a three-year stretch (1990-92), the Oilers ranked first in the NFL in passing yards (avg. 4,485 passing yards per season) and second in total yards (avg. 5,954 yards per season). They set a then-franchise record for points scored in 1990 with 405. Warren Moon drove the offense and under his leadership the offense took flight and his receiving corps of Drew Hill, Haywood Jeffires, Ernest Givens and Curtis Duncan totaled unbelievable numbers as they tortured NFL defenses. Head coach Jack Pardee was relieved of his duties 10 games into the 1994 season and with that came the death of the "Run 'N Shoot" offense. New head coach Jeff Fisher moved the offense back to a conventional approach in 1995.

December 30 – Led by backup QB Cody Carlson, who played for the injured Warren Moon (dislocated thumb), the Oilers earn a Wild Card playoff berth by defeating the Pittsburgh Steelers 34-14 in the Astrodome. Carlson completes 22 of 29 passes for 247 yards and three TDs. With the victory, the Oilers end up in a three-way tie for first place with Cincinnati and Pittsburgh in the AFC Central.

1991

January 6 – The Oilers' 1990 season comes to a close as they are eliminated from the playoffs by the Cincinnati Bengals. Houston loses at Riverfront Stadium 41-14 in an AFC Wild Card game.

January 26 – It is announced that Earl Campbell has been voted into the Pro Football Hall of Fame. The announcement is made in Tampa, Florida. Campbell is to be enshrined on July 27.

May 17 – The Oilers and the City of San Antonio formally sign six-year contract which will allow the Oilers to hold training camp there. Trinity University is chosen as the host school.

September 16 – In a pre-game ceremony, Earl Campbell receives his Hall of Fame ring from Hall Executive Director Pete Elliott. In the game that follows, the Oilers defeat Kansas City 17-7 to signal the first 3-0 start in franchise history.

October 13 – In a 23-20 victory over the Jets at Giants Stadium, WR Haywood Jeffires ties Charlie Hennigan's 30-year-old team record for receptions in a game with 13 (186 yards). QB Warren Moon completes 35-of-50 passes for 423 yards, which is the fifth-best total in team annals. Also, WR Drew Hill surpasses Hennigan's 410 catches to become the all-time leading receiver in Oiler history.

November 3 – Despite a 16-13 OT loss at Washington, WR Drew Hill moves past WR Ken Burrough's 6,907 receiving yards to become the Oilers' all-time leader in that category.

November 10 – QB Warren Moon establishes career highs for completions (41) and attempts (56) as he throws for 432 yards, which is fourth best in team history, in Oilers' 26-23 OT victory over Dallas. Moon also passes Fran Tarkenton's 47,003 yards and moves into second place behind Ron Lancaster on all-time professional passing yards chart.

December 8 – The Oilers defeat the Steelers 31-6 in the Astrodome as Houston captures its first-ever undisputed AFC Central Division championship. QB Warren Moon throws for 254 yards and becomes just the third QB in NFL history (Miami's Dan Marino, San Diego's Dan Fouts) to have back-to-back 4,000-yard seasons.

December 15 - QB Warren Moon surpasses Dan Marino's NFL record

(378 in 1986) for completions in a season as the Oilers beat the Browns 17-14.

December 18 – Eight Oilers (tied NFL-best), including a league-high six starters are named to the AFC team for the February 2 Pro Bowl. The six starters include CB Cris Dishman, DE William Fuller, WR Haywood Jeffires, C Bruce Matthews, G Mike Munchak and LB Al Smith. DT Ray Childress and QB Warren Moon are also named to the squad although Childress was eventually unable to play because of a back/rib injury.

December 21 – WR Haywood Jeffires becomes just the fifth player in NFL history to record 100 receptions in a single season despite the Oilers' 24-20 road loss to the Giants. Coupled with Drew Hill's 90 catches, that pair's 190 represents the most receptions by two teammates in one season in league annals. In addition, QB Warren Moon eclipses Dan Marino's NFL record (623 in 1986) for attempts in a season. DE William Fuller registers his 15th sack of the season and thus becomes the first Oiler ever to lead the conference in that category.

December 29 – The Oilers defeat the New York Jets 17-10 in an AFC Wild Card playoff game before 61,485 fans in the Astrodome. S Bubba McDowell intercepts two key passes inside the Oiler five-yard line to preserve the win.

1992

January 4 – After leading for most of the game, the Oilers end up losing a 26-24 decision to the Denver Broncos in an AFC Divisional Playoff game in front of 75,301 fans at Mile High Stadium. PK David Treadwell's 28-yard field goal with 16 seconds left in the game proves to be the deciding points. The loss mars a great performance by Oiler QB Warren Moon, who completes 75% of his passes (27 of 36) for 325 yards and three touchdowns.

March 6 – The Oilers name Steve Underwood as General Counsel. Underwood joins the Oilers from the Houston firm of Caldwell and Hurst where he has handled most of the team's legal work since 1977.

August 1 - The Oilers defeat the Dallas Cowboys 34-23 in the American Bowl in Tokyo, Japan, which marks Houston's first game outside of the United States

August 31 – The Oilers and QB Warren Moon reach agreement on a new multi-year contract that includes a settlement of a controversial escalator clause.

September 29 – The Oilers sign free agent WR Webster Slaughter to a two-year contract. Slaughter had been one of four players who were declared free agents by a Minneapolis judge on September 24.

October 11 – In a 38-24 win at Cincinnati, QB Warren Moon ties a personal best with five TD passes to eclipse George Blanda's team record for career touchdown passes (165, Moon now has 169). Also, WR Haywood Jeffires catches three TD passes to tie the franchise record, and RB Lorenzo White rushes for a career-best 149 yards.

October 18 – QB Warren Moon becomes the leading passer in professional football history by surpassing Ron Lancaster's 50,535 yards (in 19 years). After the Oilers' heartbreaking 27-21 loss at Denver, Moon now has 50,589 yards. Moon's total, accumulated in less than 15 seasons, includes 21,228 yards in the CFL and 29,361 yards in the NFL.

November 15 – In Houston's 17-13 win at Minnesota, QB Warren Moon suffers a fractured upper left arm on a fourth quarter hit by Viking S Vencie Glenn and misses the next five games. Despite the injury, Moon becomes just the 14th NFL QB to surpass 30,000 passing yards as he accomplishes that faster (125 games) than any player in league history except for Miami's Dan Marino (114 games).

November 26 – Subbing for the injured Warren Moon, QB Cody Carlson throws for a career-high 338 yards as the Oilers defeat the Lions 24-21 on Thanksgiving Day in Detroit.

December 11 – After being diagnosed with kidney cancer, Offensive Coordinator Kevin Gilbride undergoes surgery for the removal of his cancerous kidney. He misses two games as Receivers Coach Chris Palmer and injured QB Warren Moon help to handle Gilbride's game day responsibilities.

December 23 – An NFL-best nine Oilers earn Pro Bowl honors with four players designated as starters for the February 7 game. The starters include WR Haywood Jeffires, C Bruce Matthews, G Mike Munchak and LB Al Smith. The Houston reserves feature DT Ray Childress, WR Curtis Duncan, WR Ernest Givins, QB Warren Moon and RB Lorenzo White. The inclusion of Jeffires, Givins and Duncan represents the first time ever that

three receivers from the same team have been designated as Pro Bowlers. **December 20** – Shortly after their exciting, come-from-behind 17-14 win at Cleveland, the Oilers learn that they have clinched a playoff berth for the sixth straight season. That represents the longest current post-season streak in the NFL.

December 27 – As Houston routs Buffalo 27-3 in the regular season finale, WR Haywood Jeffires catches six passes to finish with 90 receptions. He thus leads the AFC in that category for the third straight season, becoming only the second player since the 1970 AFL-NFL merger to accomplish that feat.

1993

January 3 – The Oilers lose a 41-38 OT decision at Buffalo in an AFC Wild Card playoff game. QB Warren Moon completes 36 of 50 passes for 371 yards and four first-half touchdowns.

January 29 - The Oilers name Buddy Ryan as the team's defensive coordinator.

July 2 – NFL Commissioner Paul Tagliabue rules in a dispute between the Oilers and Washington. Tagliabue completes a trade which sends Washington LB Wilber Marshall to Houston in exchange for the Oilers' thirdround draft choice in 1994 and their fifth-round selection in 1995.

November 21 – RB Gary Brown explodes for 194 rushing yards to lead Houston to its fifth consecutive win, a 27-20 victory at Cleveland. Brown's rushing total is the highest by any AFC back in three years and the most by an Oiler in 13 years. His back-to-back running sum of 360 yards is also the team's best in 13 seasons. Brown becomes the first NFL back in ten years to gain over 100 yards in his first two career starts.

November 28 – In the Oilers' 23-3 Astrodome victory over the Steelers, WR Ernest Givins passes Drew Hill's 480 catches to become Houston's all-time leading receiver.

December 5 – As Houston captures its seventh straight win with a 33-17 home decision over Atlanta, the Oilers' defense forces seven turnovers (including a team record-tying six interceptions) for its highest such total in 16 years.

December 14 – Oilers DT Jeff Alm commits suicide following the death of his best friend in a traffic accident. The Oilers hold a memorial service for their teammate the following day.

December 19 – The Oilers clinch their second outright AFC Central Division championship with a 26-17 win over the Steelers at Three Rivers Stadium. Houston thus cements a playoff berth for the seventh consecutive season, the longest current streak in the NFL. The Oilers also become just the second team since the 1970 AFL-NFL merger to go undefeated within the AFC's Central Division (also 1975 Steelers). Against Pittsburgh, PK Al Del Greco surpasses the team record of 115 points in a single season. **December 28** – G Mike Munchak establishes an Oiler record by being named to the Pro Bowl for the ninth time (Elvin Bethea had eight appearances).

1994

January 2 – The Oilers close the regular season with their club record 11th consecutive win, a 24-0 shutout of the Jets in the Astrodome. The winning streak is the longest in the NFL in nine years as the Oilers become just the fifth team in league history to close a season with 11 straight victories. The Oilers also set a franchise record with 12 wins for the season and go undefeated in both November and December for just the third time ever. Amazingly, RB Gary Brown finished with 1,002 yards in just eight starts.

January 27 – The Oilers promote Assistant General Manager Floyd Reese to the position of Executive Vice-President/General Manager. Reese succeeds Mike Holovak, who assumes the title of Vice-President/Player Personnel and Scouting.

February 9 – Houston names Jeff Fisher as its new Defensive Coordinator, replacing Buddy Ryan, who left the Oilers to become General Manager/Head Coach of the Arizona Cardinals.

April 13 – The Minnesota Vikings announce that they have reached an agreement to acquire QB Warren Moon from the Oilers in exchange for draft choices.

August 15 – The Oilers defeat the Dallas Cowboys 6-0 before 112,376 fans at Azteca Stadium in Mexico City. The in-house attendance is the largest ever for an NFL game.

September 4 – WR Ernest Givins becomes Oilers' all-time receiving yardage leader, surpassing Drew Hill's mark of 7,477. Givins would end the

season with 7,935 yards on 542 career receptions.

November 6 – G Mike Munchak, who announced his retirement on July 21, 1994 to join the Oilers under the title of Assistant to Football Operations, is honored by Oiler Owner/President K.S. "Bud" Adams, Jr., by having his No. 63 jersey retired at halftime ceremonies of Oilers-Steelers game.

November 14 – After a 1-9 start, Head Coach Jack Pardee and Assistant Head Coach/Offense Kevin Gilbride are relieved of their duties. Jeff Fisher is elevated to title of Head Coach/Defensive Coordinator.

December 24 – Houston closes out season with 24-10 victory over the N.Y. Jets for Fisher's first win as a head coach.

1995

January 5 – Oilers announce that Jeff Fisher will remain as head coach, officially becoming the 15th head coach in franchise history.

January 17 – As his first hire, Fisher brings in Jerry Rhome under the title of Offensive Coordinator.

March 3 – The Oilers jump into the free-agent pool and sign the NFL's all-time leading kickoff returner, Mel Gray. Gray joins the Oilers after successful stints with the Detroit Lions and New Orleans Saints.

March 7 – The team announces five-year contract with KHTV/Channel 39 to broadcast Oilers' preseason games. The pact reunites the team and KHTV, which carried Oilers preseason action in '89.

March 23 – Houston lures in one of the most coveted unrestricted free agents by signing C Mark Stepnoski from the Dallas Cowboys.

March 28 - The Oilers sign veteran QB Chris Chandler from the Rams.

April 22 – With the third overall choice in the draft, Houston selects Alcorn State QB Steve McNair.

July 25 - QB Steve McNair signs contract at press conference held at Oilers' training camp.

August 11 – Tennessee newspaper reports that Nashville Mayor Phil Bredesen is meeting with Oiler officials. Nashville is willing to build new stadium if it will attract a professional team. K.S. "Bud" Adams, Jr. and Bredesen execute an agreement that gives the City of Nashville a 70-day exclusive negotiating period with the Houston Oilers to build a stadium and relocate the team.

August 19 – Oilers-Chargers preseason game is canceled by NFL after field is deemed unplayable for safety reasons.

September 3 – The Oilers travel to Jacksonville and defeat the Jaguars 10-3 in the expansion team's inaugural game.

September 24 – QB Chris Chandler connects on 23 of 26 passes for 352 yards and four touchdowns, leading Oilers to a 38-28 win over the Bengals at Riverfront Stadium. Chandler's 88.46 completion percentage misses the NFL record by one completion. Chandler, who hooked up with rookie WR Chris Sanders on touchdown passes of 58 and 46 yards, is named AFC Offensive Player of the Week.

November 2 – Oilers' long-time equipment assistant Bill "Mojo" Lackey passes away after a massive stroke.

November 5 – Oilers win 37-10 over Browns and dedicate game to "Mojo" and his family. The win marks the Oilers' largest margin of victory at Cleveland since a 40-10 decision on Oct. 12, 1975.

November 12 – K.S. "Bud" Adams, Jr. and the Oilers announce the establishment of the Bill "Mojo" Lackey Memorial Award, which would be given to the player, coach or front office staff member that best exemplifies the qualities of the former equipment assistant. A \$10,000 check is given to the winner to be awarded to charity in his or her name.

November 16 – K.S. "Bud" Adams, Jr. and Nashville Mayor Phil Bredesen sign a relocation agreement to move the Oilers to Tennessee.

December 14 – G Bruce Matthews, S Blaine Bishop, CB Darryll Lewis and C Mark Stepnoski are selected to the Pro Bowl. Matthews sets the Oiler mark for consecutive selections with his eighth consecutive Pro Bowl bonor

December 17 – Paul "Hoss" Noska, equipment assistant, is honored with the first Bill "Mojo" Lackey Memorial Award.

1996

March 26 - Oilers sign veteran WR Willie Davis from the Kansas City Chiefs.

April 20 – After trading down in the first round (from 9th to 17th) to acquire extra picks from Oakland, General Manager Floyd Reese and Head Coach

McNAIR AND GEORGE

First round draft picks in consecutive years, QB Steve McNair (drafted in 1995) and RB Eddie George (drafted in 1996) became the centerpieces of a team that advanced to the playoffs in four of five years (1999, 2000, 2002, 2003). From 1997, McNair's first season as a starter, until Eddie George's final season as a Titan in 2003, the two combined to pull the franchise to new heights, including the team's first Super Bowl appearance (XXXIV).

The duo started in the same backfield 107 times during their seven seasons together and posted a 67-40 record (.626 winning percentage) in those games, and 5-4 in postseason. The 2003 season would be memorable for both as McNair was named Co-MVP of the NFL, becoming only the franchise's second player to garner the honor (Campbell in 1979) and George became the franchise's all-time leading rusher, passing Earl Campbell and becoming only the 17th running back to reach 10,000 career rushing yards.

Each player personified toughness with legendary stories told of McNair returning from injuries to lead his team to victory and George never missing a start in his eight year franchise career - 128 games - which represented the most consecutive starts in NFL history for a running back to start a career.

On June 12, 2019, Titans controlling owner Amy Adams Strunk announced that McNair's No. 9 jersey and George's No. 27 jersey would be retired by the club.

Jeff Fisher execute a trade with the Seattle Seahawks to move back up to the 14th spot in the 1996 draft to select Heisman Trophy winner Eddie George from Ohio State. Sent to the Seahawks in the trade was DT Glenn Montgomery.

April 30 – The National Football League approves the team's relocation to Nashville in a special owners' meeting held in Atlanta, Ga.

May 3 – Adding more weapons to the offense, the Oilers agree to terms with RB Ronnie Harmon from the San Diego Chargers.

May 7 – Voters of Davidson County in Nashville, Tenn., overwhelmingly approve a referendum held to decide on the use of public funding for a new downtown stadium.

October 20 – With a 22-yard field goal, K Al Del Greco sets the club record for most career field goals, surpassing K Tony Zendejas (117).

October 27 – Del Greco kicks the longest field goal in team history with a 56-yarder at the end of the first half versus the 49ers.

November 17 – In a clash with the Miami Dolphins, G Bruce Matthews becomes the Oilers' all-time leader in games played with his 211th contest, breaking Elvin Bethea's mark of 210. Matthews would go on to also set the team marks for most consecutive games played and started.

December 12 – G Bruce Matthews, S Blaine Bishop, C Mark Stepnoski and ST player John Henry Mills are selected to the Pro Bowl. Matthews extends the Oiler mark for consecutive selections (9) and ties G Mike Munchak for most overall selections (9).

December 15 – Oilers play their final game in Houston with a 21-13 loss to the Cincinnati Bengals in the Astrodome.

December 22 – RB Eddie George finishes the 1996 season with 1,368 yards rushing en route to Rookie of the Year accolades. In addition, George's ground totals were only 82 yards shy of RB Earl Campbell's rookie record of 1,450. On this day, George would also help the Oilers to a 24-21 win over the Baltimore Ravens for a franchise-best 6-2 road record.

1997

January 1 – The team promotes linebackers coach Gregg Williams to defensive coordinator.

January 3 – After relieving Jerry Rhome of his duties, the Oilers make wide receivers coach Les Steckel the team's offensive coordinator/quarterbacks

coach.

February 24 – Oilers trade QB Chris Chandler to the Atlanta Falcons for two 1997 draft choices (4th and 6th).

May 3 – City of Nashville holds ground-breaking ceremonies for the team's downtown stadium.

May 8 – After formulating an agreement earlier with Harris County (Houston), K.S. "Bud" Adams, Jr. and Astrodome USA owner Drayton McLane, Jr. reach a settlement for the final year of Oilers' lease at the Astrodome. Under appointed mediator Alice Oliver Parrott, the two sides clear the biggest step in the team's ability to play games in Tennessee for the 1997 season.

June 5 – Oilers reach agreement with Memphis Sports Authority, clearing the way for the team to play its games in the Liberty Bowl.

June 12 – Oilers hold press conference in Nashville to formally announce the club's intention to play the 1997 season in Tennessee, and introduce an inaugural patch and logo which merges the Oilers traditional "Oil derrick" with the Tennessee state flag.

July 18 – Oilers players report to Tennessee State University for their first training camp in the state of Tennessee. Also, Oilers sign DE Kenny Holmes, 1997 first-round selection, to a four-year contract.

July 19 - Oilers sign GM Floyd Reese to a four-year extension running through 2001 season.

August 2 – Oilers play first preseason game of 1997 season at Liberty Bowl in Memphis, falling to the New Orleans Saints 21-12.

August 9 – Oilers play their first ever game at Vanderbilt Stadium, an 18-12 preseason loss to Washington.

August 15 – Oilers move into their temporary training facility in Bellevue.

August 23 – Oilers promote Don MacLachlan to Executive Vice President of Marketing, Broadcasting, and Ticketing.

August 27 - Oilers sign free agent SS Blaine Bishop.

August 31 – Oilers open their inaugural season in the state of Tennessee with a 24-21 overtime win over the Oakland Raiders at Liberty Bowl. RB Eddie George ties Billy Cannon's franchise record for rushing yards in a game with 216 yards on 35 carries. With the game-winning field goal in overtime, K Al Del Greco becomes the Oilers all-time points leader, surpassing George Blanda's total of 596 points.

October 27 – In their first-ever trip to Arizona, the Oilers defeat the Cardinals 41-14.

November 27 – Oilers defeat Dallas 27-14 on Thanksgiving Day in front of a national-television audience. It marked the first regular season game in Texas for the Oilers since their move to Tennessee.

December 11 – G Bruce Matthews, RB Eddie George, and SS Blaine Bishop are selected to the Pro Bowl. Matthews extends the mark for consecutive selections (10) and surpasses G Mike Munchak for most overall selections (9).

December 14 – Oilers fall to the Baltimore Ravens 21-19 in the final game at Baltimore's Memorial Stadium. It marked the second time the Oilers closed the stadium, because on Dec. 18, 1983, the Oilers played at the Baltimore Colts in what would be their final game in Baltimore.

December 21 – Oilers close their inaugural season in Tennessee with an 8-8 record after a 16-6 win over Pittsburgh in Memphis.

1998

February 14 – Oilers agree to terms with free agent WR Yancey Thigpen from Pittsburgh.

February 19 – Oilers agree to terms with free agent P/K Craig Hentrich from Green Bay.

February 24 – Oilers reach agreement with Shelby County Sports Authority and Memphis Park Commission to be released from the final year of their lease at the Liberty Bowl.

March 4 – Oilers and Vanderbilt University reach tentative agreement for the Oilers to play at Vanderbilt Stadium for the 1998 season.

March 11 – Oilers agree to terms with free agent TE Jackie Harris from Tampa Bay.

April 16 – A tornado rips through Nashville, damaging three cranes and 10 portable trailers at the Oilers East Bank Stadium construction site.

April 18 - In the franchise's first draft as the Tennessee Oilers, the club selects WR Kevin Dyson from Utah with its first-round selection (16th

HOUSTON OILERS TO TENNESSEE TITANS

After trying unsuccessfully for many years to construct a deal with the city of Houston for a new football or multi-use stadium, Oilers owner K.S. "Bud" Adams, Jr. decided that moving his franchise to another city might be the only solution left to keep the team financially competitive. In the spring of 1995, research was completed and several cities were identified as desirable for relocation and at the top of the list was Nashville, Tenn.


In the summer of 1995, Adams contacted Nashville's mayor, Phil Bredesen, to see if the city would be interested in having the team relocate to the region. A 70-day exclusive negotiating period was agreed to and in November the two had signed a relocation agreement that would bring the Oilers to Nashville. In April of 1996, the NFL approved the team's relocation and on May 7th, the voters of Davidson County approved a referendum on using public funding for the new downtown stadium.

Dec. 15, 1996 would mark the Oilers final home game at the Astrodome in Houston – a 21-13 loss to Cincinnati in front of 15, 131 fans. In May of 1997, the team reached a settlement with the Astrodome that let them escape the final year of the contract and allowing the team to play the 1997 season in Tennessee.

With the new stadium in Nashville still two years from completion, the team decided to play at Memphis' Liberty Bowl until the stadium was complete. The Tennessee Oilers opened their inaugural season in the state of Tennessee with a 24-21 overtime win over the Oakland Raiders at the Liberty Bowl in front only 30,000 fans.

The Oilers struggled with low attendance throughout the 1997 season and by March of 1998, the Oilers reached an agreement to play the 1998 season at Vanderbilt Stadium in Nashville. Crowds at Vanderbilt Stadium were an improvement from the previous year, but the team could only muster a 3-5 home mark. During the 1998 season, Adams announced the Oilers name would be retired and the team would be renamed the Titans as they entered their new stadium for the 1999 season.

In April of 1999, the team unveiled their new Titans uniforms and in August the team played its first game at Nissan Stadium (named Adelphia Coliseum at the time. The 1999 season ended with the franchise's first Super Bowl berth in the team's 40-year history. A total of 20 players endured the entire odyssey of playing in Houston in 1996, Memphis in 1997, Vanderbilt in 1998 and LP Field in 1999.



Bud Adams presents Nashville Mayor Phil Bredesen with an official team jersey.

overall) in the NFL Draft.

April 23 – Oilers finalize deal to play at Vanderbilt Stadium for the 1998 season.

May 15 – Oilers finalize deal to acquire land in MetroCenter for a permanent practice facility to be finished in the summer of 1999.

May 28 – Oilers reach agreement with Tennessee State University to hold the Oilers 1998 Training Camp on TSU's campus. It marks the first time in club history that the Oilers have had consecutive training camps outside the state of Texas.

July 29 – Owner K.S. "Bud" Adams, Jr., listens to the Tennesssee fans and announces that he will change the name of the team. An advisory council is later formed to research names and a "Guess the Name" contest is introduced to fans to gain additional feedback.

Oct. 18 - Oilers win first home game in Nashville, a 44-14 victory over Cincinnati.

Oct. 29 – Former Oiler and nine-time Pro Bowl Guard Mike Munchak is announced among 76 nominees for the Pro Football Hall of Fame.

Sept. 12 – Oilers play first regular season home game in Nashville vs. San Diego Chargers.

Nov. 4 - First Oilers coach, Lou Rymkus, passes away at 78.

Nov. 14 – Oilers owner K.S. "Bud" Adams, Jr., announces that the Oilers will become the "Tennessee Titans" beginning in 1999. "We wanted a new nickname to reflect strength, leadership and other heroic qualities," Adams said.

Dec. 22 – Oilers owner K.S. "Bud" Adams, Jr., unveils new Tennessee Titans logo and colors, featuring the fire of the Titans and exemplifying power, strength, knowledge and excellence. "I feel we have developed a logo that fans throughout the state of Tennessee and around the country will embrace for years to come," Adams said.

Dec. 26 - Oilers era comes to end against Minnesota Vikings.

1999

January 1 – G Bruce Matthews and P Craig Hentrich earn All-Pro honors. **February 8** – G Bruce Matthews, P Craig Hentrich, RB Eddie George & TE Frank Wycheck represent AFC in Pro Bowl.

February 26 - Steve Walters (WR's) and Jim Washburn (DL) added to coaching staff.

April 13 – Titans unveil new uniforms and helmets before packed crowd at the new stadium.

April 17 – Titans make Florida DE Jevon Kearse their first selection in the 1999 NFL Draft.

May 3 – Veteran players tour stadium and practice facilty. Mr. Adams presents pair of tickets to each stadium worker in appreciation of their hard work

May 3 – George Henshaw promoted to Assistant Head Coach/Running game. Jim Schwartz added to staff as Defensive Assistant/Quality Control Coach.

May 8 - Final auditions determine first ever Titans cheerleading squad.

May 13 - 11-time Pro Bowl offensive lineman Bruce Matthews re-signs with team.

May 14 - Stadium lights turned on for 100-hour test.

May 17 - Titans announce that 1999 training camp will be held at Baptist



Eddie George, Frank Wycheck, Craig Hentrich and Blaine Bishop model the Titans' new uniforms in 1999.

HOME SWEET HOME

The newly-named Tennessee Titans opened their new stadium, Adelphia Coliseum (eventually to be named Nissan Stadium) with the regular season opener on Sept. 12, 1999 against the Cincinnati Bengals. The back and forth game would end with the Titans hanging on for a 36-35 win. The win would start a historic streak of 12 consecutive wins to open the new stadium. The 12 consecutive wins were the most in the modern era for a new stadium (Texas Stadium, 9 wins in 1971) and one short of the all-time record by the Buffalo Americans in 1920. The Titans first loss in their new home would come against the Baltimore Ravens on Nov. 12, 2000. The winning streak actually began in the spring of 1998, when a devastating tornado ripped through Nashville, but only gave a glancing blow to the under construction stadium and sparing it from destruction.

Sports Park in Bellevue.

May 18 - Stadium sod is laid down.

July 8 - Adelphia Coliseum name and logo are unveiled at a downtown ceremony.

July 23 - Titans name former Minnesota Senior Vice President Jeff Diamond President and Chief Operating Officer, and agree to terms with former Pittsburgh Pro Bowl guarterback Neil O'Donnell.

July 27 - The Titans sign their first-round draft selection, Florida DE Jevon Kearse, to a multi-year contract.

August 15 - The Tennessee franchise plays its first preseason game under the name Titans, a 22-20 loss at Kansas City. The game is the first in franchise history played in a uniform other than the Oilers.

August 27 - Titans defeat Atlanta, 17-3, in the first preseason game at Adelphia

September 2 - Owner K.S. "Bud" Adams, Jr. and his wife, Nancy, announce the creation of the Tennessee Titans Foundation, an organization established to serve the charitable interests of the state of Tennessee by providing financial Faith Hill sings at inaugural game support and other resources to non-profit of the new stadium. organizations, enriching and strengthening



communities throughout the state. Adams donates \$500,000 to start the foundation.

September 5 - Cornerback Darryll Lewis, the team leader in interceptions in each of the past five seasons, is released.

September 12 - Al Del Greco kicks a 33-yard field goal to lift the Titans to a 36-35 win over Cincinnati in the first regular season game and victory at Adelphia Coliseum. The win, in front of 65,272 fans, is the team's first as the Titans, and quarterback Steve McNair passes for a career-high 341 vards in the victory.

September 26 - The team wins its first road contest as the Titans, a 20-19 victory at Jacksonville sealed by a Samari Rolle interception in the end zone with under a minute remaining.

October 31 - Steve McNair returns after missing five games because of a back injury to lead the Titans to defeat the previously-unbeaten St. Louis Rams, 24-21 at Adelphia Coliseum. McNair is named Miller Lite NFL Player of the Week for his performance in the victory.

December 19 - Tennessee clinches the franchise's first playoff berth since 1993 with a 30-17 win over Atlanta at Adelphia Coliseum.

December 22 - G Bruce Matthews, RB Eddie George, DE Jevon Kearse and TE Frank Wycheck are named to the AFC team for the Pro Bowl. Matthews extends his franchise records for consecutive and overall selections (12), and Kearse becomes the first rookie defensive end selected to the Pro Bowl in AFC history and the first in the NFL since 1978. December 26 - Tennessee defeats Jacksonville for the fourth consecutive time, a 41-14 victory in which Steve McNair throws five touchdown passes. McNair earns his first AFC Offensive Player of the Week and his second Miller Lite NFL Player of the Week honor this season for his efforts. The win completes the first unbeaten home regular season in club history.

2000

January 8 - In a play known as the "Music City Miracle," Kevin Dyson returns a Frank Wycheck lateral on a kickoff return 75 yards for a touchdown, lifting the Titans to a 22-16 victory in the AFC Wild Card playoff game over the Buffalo Bills. The improbable play, which occurred with just 16 seconds remaining in the game, gives the franchise its first playoff win in Tennessee in addition to its first since 1993.

January 16 - Eddie George rushes for 162 yards, including a 68-yard touchdown run, as the Titans defeat the Indianapolis Colts, 19-16, in an AFC Divisional Playoff game at the RCA Dome.



Kevin Dyson races down the sideline in the Music City Miracle.

January 23 - The Titans beat Jacksonville for the third time of the season and fifth consecutive time, using 23 second-half points en route to a 33-14 win at Alltel Stadium in Jacksonville. Steve McNair runs for two touchdowns and Derrick Mason returns a kickoff 80 yards in the win. The win sends Tennessee to its first Super Bowl in franchise history and its first AFC/AFL Championship since 1961.

January 30 - The Titans fall short in their quest to win Super Bowl XXXIV, as Kevin Dyson is stopped one yard short of the end zone on the final play of the game in a 23-16 St. Louis Rams victory.



The Titans battle the Rams at Super Bowl XXXIV in Atlanta.

February 16 - The Titans sign unrestricted free agents LB Randall Godfrey (Dallas) and T Fred Miller (St. Louis).

March 7 - Mike Heimerdinger is named offensive coordinator, replacing Les Steckel.

March 13 - Craig Johnson (quality control/offense) and Ronnie Vinklarek (quality control/defense) are added to the coaching staff, while Jim Schwartz is promoted to linebackers coach.

June 15 - The Titans extend the contract of Head Coach Jeff Fisher and expand his title to Executive Vice President.

July 19 - The Titans extend the contract of RB Eddie George.

August 14 – The Titans host Monday Night Football for the first time since moving to Tennessee. A sell-out crowd of 68,072 at Adelphia Coliseum watch the Titans defeat St. Louis, 30-3, in a preseason Super Bowl XXXIV rematch.

October 16 - The Titans host their first regular season Monday Night Football game at Adelphia Coliseum, a 27-13 victory over the Jacksonville

November 12 - Tennessee's NFL record of 12 consecutive victories to

open a new stadium ends in a 24-23 loss to the Baltimore Ravens.

December 14 - S Blaine Bishop, RB Eddie George, T Brad Hopkins, DE Jevon Kearse, KR Derrick Mason, G Bruce Matthews, CB Samari Rolle and TE Frank Wycheck are named to the AFC team for the Pro Bowl. QB Steve McNair is added as an alternate, giving the Titans nine players on the Pro Bowl roster, the most for the franchise since nine players were selected in 1992.

December 17 - At Cleveland, Bruce Matthews passes brother Clay on NFL games played list at 279 games. Both are honored in pre-game ceremony. December 25 – The Titans clinch the AFC Central Division Championship with a 31-0 victory against the Dallas Cowboys, earning a 13-3 record for the second-consecutive season and home-field advantage throughout the playoffs. The defensive unit finishes the season ranked first overall in the NFL.

January 7 - Baltimore defeats the Titans, 24-10, in an AFC Divisional Playoff game at Adelphia Coliseum.

February 1 - Defensive coordinator Gregg Williams is hired as head coach of the Buffalo Bills.

February 2 – Jim Schwartz is promoted to defensive coordinator.

February 6 - Gunther Cunningham, former Kansas City Chiefs head coach, is named assistant head coach defense/linebackers.

February 22 - Everett Withers is named defensive backs coach.

March 2 - The Titans re-sign unrestricted free agent WR/KR Derrick Mason, who set an NFL record in 2000 with 2,690 all-purpose yards.

March 7 - The Titans agree to terms with unrestricted free agent K Joe Nedney from the Carolina Panthers.

March 8 - Former Pro Bowl safety Chuck Cecil is hired as defensive quality control coach.

March 28 - The Titans agree to trade their first pick (29th overall) in the 2001 NFL Draft to the St. Louis Rams for defensive end Kevin Carter.

April 21 - The Titans select DB Andre Dyson with their first selection (2nd round/60th overall) in the 2001 NFL Draft.

May 22 - The NFL announces its plans to realign divisions beginning in 2002, placing the Titans in the new AFC South with the Jacksonville Jaguars, Indianapolis Colts and expansion Houston Texans.

August 4 - Mike Munchak, Titans offensive line coach and former Houston Oilers guard, is inducted in the Pro Football Hall of Fame after being selected for enshrinement on Jan. 27.

September 25 - Former Nashville Kats (Arena Football League) Head Coach Pat Sperduto is hired as director of arena football league operations. October 7 - Starting at center in Baltimore, Bruce Matthews plays in his 283rd NFL game and surpasses Jim Marshall for first place on league's all-time list for games played among non-kickers.

December 30 - Eddie George records a season-high 130 yards rushing against Cleveland, marking the 30th 100-yard game of his career. Additionally, George becomes the first RB in franchise history to post 200 career pass receptions.

2002

January 2 - Bruce Matthews is named to his 14th consecutive Pro Bowl, tying him with Merlin Olsen for the most Pro Bowl selections in league history. Jevon Kearse also is selected for the third consecutive year.

April 5 - The team begins its fifth annual Tennessee Titans Caravan. With 16 players plus staff participating, Titans Caravan V goes on to make 64 stops, including 27 schools, in Tennessee, Kentucky and Alabama over a two-week period.

April 20 - The Titans select DT Albert Haynesworth with their first pick (15th overall) in the 2002 NFL Draft.

April 30 - Titans owner K.S. "Bud" Adams announces that he has purchased an expansion Arena Football League team that will begin play in Nashville in 2004. The team will keep the name of the previous AFL team that played in Nashville, the Nashville Kats.

May 15 - The Titans reach an agreement with Citadel Communications to move the Titans' flagship radio station to Nashville's 103 WKDF (103.3

May 30 - Craig Johnson is promoted to quarterbacks coach. Ned James

is hired as offensive assistant.

June 4 - The Titans reach a tentative agreement with Adelphia Business Solutions to have Adelphia's name removed from the coliseum, pending

July 15 - Offensive lineman Bruce Matthews officially announces his NFL retirement from the offices of Titans owner K.S. "Bud" Adams, Jr., in Houston, Texas

September 7 - Titans owner Bud Adams unveils his team's PSL Founder's Club display at Coliseum.

December 1 - RB Eddie George becomes franchise's all-time leading rusher, passing Earl Campbell, in victory at New York Giants.

December 8 - Former Titans/Oilers offensive lineman Bruce Matthews is inducted into Titans' Hall of Fame and has his jersey retired during special halftime ceremony during Colts game.

December 22 - Titans clinch inaugural AFC South Division with 28-10 victory at Jacksonville.

December 29 - Titans go undefeated in inaugural AFC South division with 13-3 victory at Houston, securing a first-round bye in playoffs. The Titans become NFL's third team to advance to playoffs after starting their season 1-4.

2003

January 1 - QB Steve McNair finishes third in league MVP voting behind Rich Gannon and Brett Favre.

January 11 - Titans defeat Steelers 34-31 in bruising AFC Divisional Playoff Game.

January 19 - Titans play in franchise's fourth AFC Championship Game, but fall short at Oakland, 41-24.

January 25 - Former Houston Oilers DE Elvin Bethea named to the Pro Football Hall of Fame's 2003 class.

February 3 - Head coach Jeff Fisher coaches the AFC to a 45-20 victory in Pro Bowl.

February 7 - Titans president Jeff Diamond signs a new one-year contract.

April 26 - Titans select CB Andre Woolfolk with their first pick (28th overall) in the 2003 NFL Draft.

Joe Nedney's field goal beats

Steelers.

June 25 - Head coach Jeff Fisher agrees to terms on a long-term contract extension.

December 7 – Frank Wycheck becomes the fourth tight end in NFL history to record 500 career receptions in Tennessee's 29-27 loss at home to Indianapolis.

December 7 - WR Derrick Mason catches six passes for 64 yards at home vs. Indianapolis to record his third consecutive 1,000-yard receiving

December 18 - The NFL announces that four Titans are going to the 2004 Pro Bowl - QB Steve McNair (named the starter), along with LB Keith Bulluck, WR Derrick Mason, and P Craig Hentrich. OT Brad Hopkins would later be named to the Pro Bowl as a reserve.

December 21 - QB Steve McNair leads a miraculous comeback at Houston, throwing the game-winning touchdown to Drew Bennett with 17 seconds left in Tennessee's 27-24 victory on the road. In the process, McNair surpasses 3,000 passing yards for the season, joining Warren Moon as only the second QB in franchise history to do so four times.

December 28 - Recently re-signed QB Neil O'Donnell starts following injuries to Steve McNair and Billy Volek. He threw for 232 yards and a pair of touchdowns in Tennessee's season-ending 33-13 victory over the defending Super Bowl Champion Tampa Bay Buccaneers. It marked O'Donnell's last NFL game as he would announce his retirement following the season. Eddie George becomes the 17th running back in NFL history to record 10,000 rushing yards in the team's victory over the Bucs. George rushes for 87 yards to push him over the 1,000-yard rushing mark for the seventh time in his eight NFL seasons. It marked the final regular season game and the final home game for George as a Titan.



Eddie George salutes the fans following his final home game as a Titan.

2004

January 2 – QB Steve McNair named NFL's co-MVP along with Colts QB Peyton Manning. Each player receives 16 votes from a national panel of 50 journalists.

January 3 – Titans defeat Ravens 20-17 in AFC Wild Card Playoff Game in Baltimore. January 10 – Titans fall at New England in AFC Divisional Playoff Game, the coldest playoff game in franchise history (four degrees, minus 10 wind chill).

January 11 – K Gary Anderson, the NFL's all-time leading scorer (2,346 points), announces his retirement after 22 seasons. January 20 – Titans owner K.S. "Bud" Adams re-assumes team president role after Jeff Diamond's contract expires.

January 23 – TE Frank Wycheck announces his retirement from the NFL after 11 seasons in the league.

April 24 – Titans select a league-high 13 players in the 2004 NFL Draft, including three players in the second round (the team



Steve McNair is named NFL co-MVP at the conclusion of the 2003 season.

traded its first-round pick) – TE Ben Troupe, DE Travis LaBoy and DE Antwan Odom.

July 22 - Titans release RB Eddie George.

September 11 – The Titans season opener at Miami is played on Saturday instead of Sunday due to impending Hurricane Ivan. Titans running back Chris Brown rushes for 100 yards in his first NFL start en route to the team's 17-7 victory.

October 11 – On Monday Night Football, Steve McNair quarterbacks the Titans to a 48-27 victory over Green Bay to give him 71 career wins as a starter, surpassing Warren Moon's previous franchise record of 70 victories. The 48 points set a Lambeau Field record for a visiting team. Also in the game, running back Chris Brown carries 27 times for 148 yards and two touchdowns, joining Stump Mitchell (St. Louis Cardinals) and Don Calhoun (New England Patriots) to become the third player in NFL history to gain 100 or more rushing yards in four of his first five NFL starts.

December 13 – Running back Chris Brown totals 91 yards against Kansas City to become the franchise's eighth player to eclipse 1,000 season rushing yards. He finishes the season with 1,067 yards on 220 carries.

December 19 – Titans quarterback Billy Volek becomes fourth quarterback in NFL history to pass for 400 or more yards in two consecutive games after passing for 426 yards against Kansas City (12/13) and 492 yards at Oakland (12/19). The 918-yard total is the second-best two-game total in NFL history behind Phil Simms' record of 945 yards (1985).

2005

January 28 – The Arena Football League's Nashville Kats begin play under owner K.S. "Bud" Adams, Jr., winning 47-38 at the Columbus Destroyers. February 9 – University of Southern California assistant Norm Chow is hired as Titans offensive coordinator after a 32-year career in college football.

February 21 – Titans part ways with six veterans – K Joe Nedney, DE Kevin Carter, CB Samari Rolle, RB/FB Robert Holcombe, T Fred Miller and WR Derrick Mason – due to salary cap concerns.

April 23 – Titans select West Virginia cornerback Adam "Pacman" Jones with the sixth overall pick in the 2005 NFL Draft.

May 6 – Titans owner K.S. "Bud" Adams, Jr. pledges \$600,000 over three years for scholarship program that provides money for college for one student-athlete from every high school in Tennessee.

September 6 – Through his foundation, quarterback Steve McNair organizes a relief drive for victims of Hurricane Katrina. Titans fans respond in droves, arriving at LP Field to fill over 20 tractor trailers worth of goods to be sent to the Gulf Coast region.

September 18 – Titans General Manager Floyd Reese becomes the first GM in team history to record 100 wins as the Titans defeat the Ravens by a score of 25-10.

October 9 – Head Coach Jeff Fisher becomes the 34th coach in NFL history and the first in franchise history to notch 100 wins as the Titans win at Houston by a score of 34-20. Also in the game, quarterback Steve McNair became the 49th player in NFL history and second player in franchise history to reach 25,000 career passing yards.

2006

February 12 – Titans defensive end Kyle Vanden Bosch plays in his first career Pro Bowl. In his first season with the Titans, Vanden Bosch finished fourth in the NFL with 12.5 sacks, the most by a team member since 1999. **February 24** – K.S. "Bud" Adams, Jr. is inducted into the Tennessee Sports Hall of Fame.

March 13-15 – After a delay to the start of the NFL year due to collective bargaining talks between the league and the NFL Players Association, the Titans strike quickly in the initial days of free agency. They agree to terms with four veteran unrestricted free agents – linebacker David Thornton (Indianapolis), wide receiver David Givens (New England), center Kevin Mawae (N.Y. Jets) and safety Chris Hope (Pittsburgh) – within a three day span.

April 29 – Titans select quarterback Vince Young out of the University of Texas with the third overall pick in the 2006 NFL Draft.

June 6 – Titans and Louisiana Pacific Corporation reach an agreement on a new naming rights sponsorship that calls for the team's home stadium to be named LP Field. LP obtains the naming rights for 10 years.

June 9 – Titans trade quarterback Steve McNair to the Baltimore Ravens in exchange for a fourth-round draft choice in 2007.

June 14 – Offensive tackle Brad Hopkins announces his retirement from the NFL. Hopkins retires after playing in 194 games, the third-most in franchise history at the time (Matthews, Bethea). His 188 starts were the second-most in team history for an offensive lineman (Matthews).

July 29 - Titans sign first-round pick, QB Vince Young.

August 26 – Steve Underwood promoted to Senior Executive Vice President/Chief Operating Officer.

September 3 – Titans bring back Robaire Smith after the defensive tackle was waived by Houston.

August 5 – Former Houston Oilers QB Warren Moon is inducted into the Pro Football Hall of Fame.

November 26 – Trailing 21-0 entering the fourth quarter, Vince Young leads the Titans to 24 unanswered points, posting the largest comeback by a rookie QB in NFL history. Rob Bironas' 49-yard field goal caps the stunning victory over the Giants at LP Field.

December 3 – Rob Bironas kicks franchise-long 60-yard field goal to beat the Colts, 20-17, at LP Field. The 60-yarder tied Steve Cox and Morten Andersen for the fourth-longest field goal in NFL history.

December 10 – Vince Young returns to his hometown and runs for a 39-yard touchdown in overtime to defeat the Texans, 26-20, at Reliant Stadium.

December 31 – Titans exercise 2007 option on head coach Jeff Fisher's contract.

2007

January 3 – Vince Young named the Associated Press Offensive Rookie of the Year.

January 5 – After 13 seasons at the helm, Floyd Reese resigns as general manager of the Titans.

February 1 - Vince Young named Diet Pepsi NFL Rookie of the Year.

February 3 – Former offensive lineman Bruce Matthews becomes the first franchise player that wore the Titans uniform to be voted into the Pro Football Hall of Fame.

February 10 – Vince Young becomes the first rookie quarterback in NFL history to play in the Pro Bowl.

February 12 – Titans name former Oilers safety Mike Reinfeldt the team's new General Manager.

February 28 – Vincent Marino hired from NFL office as Senior Director of Football Administration.

April 10 - NFL suspends Adam "Pacman" Jones for 2007 season.

April 23 - Titans hire Lake Dawson as Director of Pro Personnel.

April 28 – Titans select Texas DB Michael Griffin with the 19th overall pick in the NFL Draft.

May 3 – Titans announce they will conduct 2007 training camp at Baptist Sports Park.

August 4 - Bruce Matthews inducted into Pro Football Hall of Fame.

August 4 – NFL Commissioner Roger Goodell visits Titans training camp. September 24 – Keith Bulluck intercepts a career-high three passes as the Titans cruise to a 31-14 victory at New Orleans on Monday Night Football. October 21 – Rob Bironas kicks an NFL-record eight field goals, including a game-winning 29-yarder, as the Titans defeat the Houston Texans 38-36 at Reliant Stadium.

December 30 – Titans win last three regular season games, including a 16-10 victory at Indianapolis in the season finale to clinch the AFC's final playoff spot and the team's first postseason berth since 2003.

2008

January 6 – Vince Young becomes the youngest quarterback in franchise history to start in playoffs as the Titans fall 17-6 at San Diego in an AFC Wild Card game.

January 15 - Titans release offensive coordinator Norm Chow of his duties.

January 17 – Titans hire Mike Heimerdinger as offensive coordinator.

February 10 – Albert Haynesworth, Kyle Vanden Bosch and Rob Bironas play in Pro Bowl.

February 20 – Titans use franchise tag on DT Albert Haynesworth.

February 27 - Titans agree to terms with WR Justin Gage to long-term contract.

March 6 - Titans sign former Eagles DE Jevon Kearse as unrestricted free agent.

March 12 – Titans sign former Jets WR Justin McCareins as an unrestricted free agent.

March 27 – Veteran guard Benji Olson announces retirement after 10 NFL seasons.

April 5 – Titans unveil new logo to celebrate team's 10th anniversary.

April 17 - Titans hold press conference honoring retirement of former franchise QB Steve McNair.

April 26 – Titans select East Carolina RB Chris Johnson with first pick (24th overall) in NFL Draft.

April 26 – Titans trade CB Pacman Jones to Dallas Cowboys for fourth-round draft pick and additional considerations (resulted in 4th-round pick in 2009 from Titans to Cowboys).

July 25 – The Titans reach a one-year contract agreement with franchised free agent defensive tackle Albert Haynesworth.

September 7 – On the same day Titans owner K.S. "Bud" Adams, Jr. is added to the Titans/Oilers Hall of Fame, he unveils a Titans/Oilers Ring of Honor at LP Field during the season opener against Jacksonville. The initial members of the Ring of Honor include Adams, Elvin Bethea, George Blanda, Earl Campbell, Mike Holovak, Ken Houston, Mike Munchak, Jim Norton, Warren Moon and Bruce Matthews.

September 21 – Cornerback Cortland Finnegan sets a club record with a 99-yard INT return for a TD in a win against the Houston Texans.

September 28 – A 30-17 victory over the Minnesota Vikings at LP Field gives the Titans four consecutive wins to open the season for the first time in franchise history.

October 19 – In a 34-10 victory at Kansas City, the Titans set a franchise rushing record with 332 rushing yards, including 168 yards by Chris Johnson and 149 yards by LenDale White.

October 27 – At halftime of a Monday night game against the Colts at LP Field, the Titans induct Steve McNair, Eddie George and Frank Wycheck to the Titans/Oilers Hall of Fame and the Ring of Honor.

November 2 – On a day in which the Titans win in overtime against the Green Bay Packers, the club celebrates its 100th consecutive sellout at LP Field, including every preseason, regular season and playoff game from the time the stadium opened in 1999.



Jevon Kearse celebrates the Titans' 10-0 start in 2008.

November 16 - With a 24-14 win at

Jacksonville, the Titans win their 10th consecutive game to open the 2008 season and their 13th consecutive regular season game dating back to the last three regular season games of 2007.

November 27 – At Detroit on Thanksgiving, the Titans defeat the Lions 47-10, the team's seventh-highest margin of victory of all-time and Detroit's highest margin of defeat on Thanksgiving.

December 7 – The Titans clinch the AFC South title with a 28-9 victory over the Cleveland Browns at LP Field. It is the ninth division crown in club history.

December 16 – Six Titans are selected to the Pro Bowl – center Kevin Mawae, left tackle Michael Roos, running back Chris Johnson, defensive tackle Albert Haynesworth, safety Chris Hope and cornerback Cortland Finnegan. Additionally, quarterback Kerry Collins and safety Michael Griffin are named to the roster at a later date as alternates.

December 31 – The Titans defeat the Pittsburgh Steelers 31-14 to secure home-field advantage throughout the AFC Playoffs and tie the franchise record for most regular season wins (13).

2009

February 1 – Nancy Adams, co-owner, vice chairman of the board and wife of K.S. "Bud" Adams, Jr., passes away in Houston at the age of 84.

February 12 – Chuck Cecil is elevated from secondary coach to defensive coordinator, replacing Jim Schwartz, who was hired as head coach by the Detroit Lions.

February 27 – The Titans re-sign unrestricted free agent quarterback Kerry Collins.

April 1 – The Titans unveil a new logo to celebrate the club's 50th season, incorporating the Oilers' oil derrick logo with the fireball logo and the number 50.

 ${\bf March\ 2}$ – The Titans sign unrestricted free agent wide receiver Nate Washington from the Pittsburgh Steelers.

April 25 – The Titans select Rutgers WR Kenny Britt with the 24th overall selection in the 2009 NFL Draft, the first of 11 Titans draft choices.

July 4 - Former Titans quarterback Steve McNair is shot and killed in Nashville.

July 8-9 – The Titans open LP Field to the public for fans to pay their respects to Steve McNair. On July 9, a memorial service is held at Mt. Zion Baptist Church in Whites Creek, Tenn.

July 11 – After a funeral service at Reed Green Coliseum in Hattiesburg, Miss., Steve McNair's body is laid to rest at Griffith Cemetery, approximately 20 miles from his home in Mt. Olive, Miss.

August 3 – The Titans celebrate the 50th anniversary (Aug. 3, 1959) of K.S. "Bud" Adams, Jr.'s announcement of Houston's entry in the American Football League.

August 6 – The Titans announce that they will wear a "9" helmet sticker during the season to honor the late Steve McNair. The sticker appears on the back of the helmet and remains in place throughout the entire 2009 season.

August 9 – In a 21-18 Hall of Fame Game victory over the Buffalo Bills in Canton, Ohio, the Titans debut their 50th anniversary "legacy" uniforms.

They wear the uniforms a total of four times in 2009.

September 10 – The Titans open the season with a 13-10 overtime loss at Pittsburgh in the NFL's Thursday night season opener.

October 18 – The Titans suffer the worst loss in franchise history at New England, losing 59-0 in their sixth consecutive loss to open the season. After a bye the next week, they win five consecutive games and finish at 8-8, becoming the only team in NFL history to win more than six games after starting the season at 0-6.

November 1 – At LP Field, Chris Johnson rushes for 228 yards in a victory over the Jacksonville Jaguars to set a new franchise single-game rushing record.

November 29 – Quarterback Vince Young leads a 99-yard drive in the final minutes of a game against the Arizona Cardinals to give the Titans a 20-17 win at LP Field. Young connects with rookie wide receiver Kenny Britt on a 10-yard touchdown pass as time expires.

2010

January 3 – With a 134-yard rushing performance in the season finale at Seattle, running back Chris Johnson becomes the sixth player in NFL history to reach 2,000 rushing yards in a season. Totaling 2,006 yards on 358 carries, he joined Eric Dickerson, Jamal Lewis, Barry Sanders, Terrell Davis and O.J. Simpson as the only players to accomplish the feat. He also set a new team single-season rushing record (Earl Campbell), and he became the NFL's new single-season leader in total yards from scrimmage (2,509), surpassing Marshall Faulk's former record. The Titans defeat the Seahawks 17-13.



Johnson poses with offensive players and coaches after becoming just the sixth player in NFL history to reach 2,000 yards rushing in a season.

January 13 – Running back Chris Johnson is named Associated Press NFL Offensive Player of the Year.

February 18 - The Titans' all-time leading punter, Craig Hentrich, announces his NFL retirement.

April 22 – The Titans select Georgia Tech defensive end Derrick Morgan with the 16th overall pick in the NFL Draft.

October 24 – The Titans open the season with a 5-2 start after defeating the Philadelphia Eagles 37-19. Wide receiver Kenny Britt amasses the fifthmost receiving yards in franchise history with 225 yards on a career-high seven receptions with three touchdowns.

November 21 – Marc Mariani returns a punt 87 yards for a touchdown against Washington becoming just the second Titans/Oilers player to record a punt return and a kickoff return for touchdowns in the same regular season.

2011

January 21 – The Titans release defensive coordinator Chuck Cecil of his duties.

January 28 – The Titans and head coach Jeff Fisher agree to part ways. **February 7** – The Titans name Mike Munchak the 16th head coach in franchise history.

February 8 – The Titans release offensive coordinator Mike Heimerdinger of his duties

February 12 - The Titans hire Jerry Gray as defensive coordinator.

February 15 - The Titans hire Chris Palmer as offensive coordinator.

March 4 – The Collective Bargaining Agreement between the NFL and the Players Association expires.

March 11 – NFL players are locked out of team facilities due to the collective bargaining stalemate between the clubs and NFL Players Association.

April 28 – The Titans select Washington quarterback Jake Locker with the eighth overall pick in the NFL Draft.

July 25 - The lockout ends after a new CBA is reached.

July 28 - The Titans terminate quarterback Vince Young's contract.

July 29 – On the day players report to training camp, the Titans sign unrestricted free agent quarterback Matt Hasselbeck. In total, within a week of the lockout ending, the Titans sign contracts with nine draft choices, 14 rookie free agents, three restricted free agents and eight unrestricted free agents.

September 1 – The Titans and Chris Johnson agree to terms on a new, multi-year contract, ending the running back's holdout.

September 18 – Mike Munchak notches his first victory as a head coach as the Titans defeat the Baltimore Ravens 26-13 at LP Field.

October 19 – The Titans and Nashville Mayor Karl Dean announce proposed renovation plans for LP Field, including much larger and sharper video screens, a greatly enhanced sound system, elevators to provide service for upper deck seat holders, and general improvements to LP Field infrastructure. The team announces that the improvements would not require new revenues, but instead will be covered by user fees already being collected.

December 7 – Metro Council approves a bond issuance of up to \$28 million to finance renovations at LP Field.

2012

January 1 – With a 23-22 victory in the season finale at Houston, the franchise records its 400th all-time win in the regular season and playoffs, all under the ownership of K.S. "Bud" Adams, Jr. In the victory, Matt Hasselbeck eclipses 3,500 passing yards on the season and Nate Washington reaches the 1,000-yard receiving mark. Additionally, Chris Johnson records 1,000 rushing yards for the fourth consecutive season.

January 18 – The Titans elevate Mike Reinfeldt to senior executive vice president/chief operating officer and Ruston Webster to executive vice president/general manager. Lake Dawson is promoted to vice president of player personnel.

February 4 – Titans Owner K.S. "Bud" Adams, Jr. is named the first winner of the NFL's Salute To Service Award. Adams is recognized at the NFL Honors event for his outstanding efforts in supporting U.S. service members and veterans.

March 5 – The Titans use the franchise tag on safety Michael Griffin, who was scheduled to become an unrestricted free agent on March 13.

April 26 – The Titans select Baylor wide receiver Kendall Wright with the 20th overall pick in the 2012 NFL Draft.

June 19 – The Titans reach an agreement with franchise player Michael Griffin on a long-term contract.

July 30 – Wide receiver O.J. Murdock is found dead in Tampa, Fla., of a self-inflicted wound.

August 3 – Former Titans linebacker Keith Bulluck announces his retirement from the NFL during a press conference at Baptist Sports Park. **September 9** – Quarterback Jake Locker records his first career NFL start, as the Titans fall to the Patriots 34-13 in the season opener.

September 23 – In a 44-41 overtime victory over the Detroit Lions, the Titans become the first team in NFL history to score five touchdowns of 60 yards or longer in a game, reaching the end zone on a punt return by Tommie Campbell, a kickoff return by Darius Reynaud, a fumble return by Alterraun Verner and touchdown receptions by Jared Cook and Nate Washington. Locker passes for 378 yards in his first career win as a starter. November 26 – The Titans dismiss offensive coordinator Chris Palmer and name quarterbacks coach Dowell Loggains as the new offensive coordinator.

December 17 – In a 14-10 victory over the New York Jets on *Monday Night Football*, Chris Johnson sets a franchise record with a 94-yard touchdown run.

December 30 – The Titans defeat the Jacksonville Jaguars 38-20 and become the first team in NFL history with two punt return touchdowns (both by Darius Reynaud) and two interception return touchdowns (both by Zach Brown) in the same game. They also become only the second team in NFL history with four total return touchdowns in a game.

December 31 – Mike Reinfeldt is dismissed as senior executive vice president/chief operating officer.

2013

February 2 – Former Oilers defensive tackle Curley Culp is selected for enshrinement in the Pro Football Hall of Fame.

February 7 – The Titans add Gregg Williams to the coaching staff as senior assistant/defense.

March 14 – The Titans sign tight end Delanie Walker as an unrestricted free agent from the San Francisco 49ers.

April 1 - Former Oilers head coach Jack Pardee passes away.

April 25 – The Titans select Alabama guard Chance Warmack with the 10th overall pick in the 2013 NFL Draft.

July 11 – Titans team headquarters is renamed Saint Thomas Sports Park after Saint Thomas Hospital announces it is renaming its Baptist Hospital properties.

October 18 - Former Oilers head coach Bum Phillips passes away.

October 21 – At his home in Houston, Titans Founder, Owner, Chariman of the Board, President and CEO K.S. "Bud" Adams, Jr. passes away from natural causes at the age of 90. Called a "pioneer and innovator" by NFL Commissioner Roger Goodell upon his death, Adams was in his 54th year leading the organization.

October 28 - K.S. "Bud" Adams, Jr. is entombed at Forest Park Westheimer Cemetery in Houston.

October 29 – The Titans announce Tommy Smith will be team president and chief executive officer; Susie Adams Smith and Amy Adams Hunt will serve as co-chairpersons; and Kenneth Adams IV will join the Titans board as a director.

2014

January 4 – The Titans and head coach Mike Munchak agree to part ways. January 13 – San Diego Chargers offensive coordinator and former Arizona Cardinals head coach Ken Whisenhunt is hired as the 17th head coach in Titans/Oilers history.

April 4 - The Titans release running back Chris Johnson.

May 8 - The Titans select Michigan tackle Taylor Lewan with the 11th overall pick in the 2014 NFL Draft.

2015

March 20 – President and CEO Tommy Smith announces he is retiring from that role. The Titans begin the search process for a new team CEO/ president and install Steve Underwood as interim president.

April 30 – The Titans select Oregon quarterback Marcus Mariota with the second overall pick in the 2015 NFL Draft.

June 25 – The Titans and Nissan announce a 20-year agreement to rename the team's home venue Nissan Stadium.

September 1 – Following a bout with cancer, 85-year-old Titans scout C.O. Brocato dies. Brocato spent 40 years with the organization after joining the club in 1975.

September 13 – Quarterback Marcus Mariota makes his regular season debut, completing 13 of 15 passes for 209 yards with four touchdowns and no interceptions (158.3 passer rating). He becomes the second rookie in NFL history to throw four touchdown passes in a season opener, joining Fran Tarkenton (1961).

November 3 – The Titans relieve head coach Ken Whisenhunt of his duties and name assistant head coach/tight ends Mike Mularkey as interim head coach for the remainder of the season.

2016

January 4 – The Titans relieve general manager Ruston Webster of his duties. Steve Underwood is named as the team's president and chief executive officer on a permanent basis, with the interim tag removed from his title.

January 14 – The Titans hire Tampa Bay Buccaneers director of player personnel Jon Robinson as general manager.

January 16 – Mike Mularkey is named as the 18th head coach in franchise history, taking over the role after serving the final nine games of 2015 as the interim head coach.

April 14 – Two weeks prior to the 2016 NFL Draft, the Titans trade the first overall pick to the Los Angeles Rams. The Titans also deal a fourth-round pick and a sixth-round pick in the deal. In exchange, the Titans receive a first-round pick (15th overall), a pair of second-round picks and a third-round pick in 2016, plus the Rams' 2017 first- and third-rounders.

December 20 – Running back DeMarco Murray, tight end Delanie Walker, tackle Taylor Lewan, outside linebacker Brian Orakpo and defensive tackle Jurrell Casey are named to the Pro Bowl, giving the Titans five or more Pro Bowl selections for the first time since 2008.

2017

January 5 – Jon Robinson is promoted to executive vice president/general manager.

April 27 – The Titans select wide receiver Corey Davis (fifth overall) and cornerback Adoree' Jackson (18th overall) in the first round of the 2017 NFL Draft, marking the first time the team makes two picks in the first round since 1987.

December 19 – Defensive tackle Jurrell Casey, punter Brett Kern and tackle Taylor Lewan are named to the Pro Bowl. Safety Kevin Byard, special teamer Brynden Trawick and tight end Delanie Walker are later named to the squad, giving the Titans five or more Pro Bowl selections in consecutive seasons.

December 31 – The Titans clinch their 22nd playoff berth in franchise history with a 15-10 victory over the Jacksonville Jaguars in the regular season finale at Nissan Stadium.

2018

January 6 – The Titans open the NFL postseason with a 22-21 win over the Kansas City Chiefs at Arrowhead Stadium, giving the franchise its first postseason win since Jan. 3, 2004. After the Titans trailed 21-3 at the start of the second half, their victory tied for the second-largest comeback by a road team in NFL playoff history.

January 15 – The Titans and head coach Mike Mularkey agree to part ways.

January 20 – Houston Texans defensive coordinator Mike Vrabel is hired as the 19th head coach in Titans/Oilers history.

February 3 – Former Oilers outside linebacker Robert Brazile is elected to the Pro Football Hall of Fame (inducted Aug. 4, 2018).

April 4 – In downtown Nashville, the Titans unveil new uniforms in front of an estimated audience of 15,000-20,000 fans. The event marked the first significant uniform alterations for the club since 1999.



April 26 – The Titans select Alabama linebacker Rashaan Evans with the 22nd overall pick in the 2018 NFL Draft.

May 23 - In Atlanta at the annual Spring League Meeting, the NFL announces that the 2019 NFL Draft will take place in Nashville.

September 9 – The Titans and Dolphins open the 2018 season with a seven-hour, 10-minute contest, the longest NFL game since the 1970 merger. The game features two seperate lightning delays that totaled three hours and 59 minutes.

October 21 – The Titans travel to London to face the Los Angeles Chargers at Wembley Stadium. The contest marks the franchise's first regular season game at an overseas location.

December 6 – Running back Derrick Henry sets a franchise record with 238 rushing yards and ties a franchise mark with four rushing touchdowns, including an NFL-record-tying 99-yard rushing score against Jacksonville. **December 20** – Defensive tackle Jurrell Casey, punter Brett Kern and

2019

tackle Taylor Lewan are named to the Pro Bowl.

February 2 – Former Titans center Kevin Mawae is elected to the Pro Football Hall of Fame (inducted Aug. 3, 2019).

April 25-27 – The 2019 NFL Draft is held in downtown Nashville. Nashville shatters a draft record with more than 600,000 fans attending during the three-day event and sets another draft record with more than 47.5 million television viewers. For the city of Nashville, the event generated a record \$133 million in direct spending, a 79 percent increase over the previous draft in Dallas (\$74 million). The economic impact was another record-breaker at \$224 million, also a 79 percent increase over the \$125 million in 2018.



April 25 – The Titans select Mississippi State defensive lineman Jeffery Simmons with the 19th overall pick in the first round of the 2019 NFL Draft. June 12 – Titans controlling owner Amy Adams Strunk announces that the franchise will retire Steve McNair's No. 9 jersey and Eddie George's No. 27 jersey.

July 30 – Titans controlling owner Amy Adams Strunk announces \$450,000 in grant funding to 10 local non-profit organizations in the spaces of education, African American history and culture, social justice, diversionary and re-entry programs, immigrant outreach and domestic violence and sexual assault. The National Museum of African American Music and the NAACP Freedom Fund each receive \$100,000 grants.

September 15 – During a halftime ceremony in a game against the Indianapolis Colts, the Titans retire Steve McNair's No. 9 jersey and Eddie George's No. 27 jersey.

November 13 – The Titans announce plans to begin a 60,000-square-foot expansion of Saint Thomas Sports Park, nearly doubling the footprint of the team's headquarters in Nashville.

December 13 – The Titans hold a groundbreaking ceremony for the expansion of Saint Thomas Sports Park. Controlling owner Amy Adams Strunk is joined by Tennessee Governor Bill Lee and U.S. Senators Lamar Alexander and Marsha Blackburn.

December 29 – The Titans conclude the 2019 season with a 35-14 victory at Houston. They finish the regular season 9-7 and clinch a wild card playoff berth. Derrick Henry rushes for 211 yards (fifth-most in franchise history) and three touchdowns, and in the process, he captures the 2019 NFL rushing title with 1,540 rushing yards. A.J. Brown's 124 yards in the game

make him the franchise's third 1,000-yard rookie receiver (Bill Groman and Ernest Givins).

2020

January 4 – The Titans defeat the New England Patriots 20-13 in a wild card game. Derrick Henry rushes for 182 yards to set a new franchise postseason record.

January 11 – The Titans defeat the Baltimore Ravens 28-12 in a divisional playoff game. Derrick Henry rushes for 195 yards to establish a franchise postseason record for the second consecutive week.



January 19 – The Titans play at Kansas City in their first AFC Championship Game since Jan. 19, 2003. Their playoff run comes to an end with a 35-24 loss to the Chiefs.

March 4 – The Titans Foundation and controlling owner Amy Adams Strunk announce a donation of \$1 million to The Community Foundation of Middle Tennessee following the devastation of an EF-3 tornado that swept through the region on the night of March 2-3. The NFL Foundation also contributes \$250,000. On March 6, Titans players and staff members volunteer with the cleanup and relief effort in Nashville.

March 15 – A new collective bargaining between the NFL and NFL Players Association is ratified. The agreement runs through the 2030 season.

March 15 – The Titans announce a multi-year contract extension with quarterback Ryan Tannehill.

March 16 – The NFL announces the postponement of all in-person offseason programs in response to the coronavirus pandemic. Teams are later given the option of conducting virtual offseason programs but are prohibited from gathering at team facilities for the duration of the offseason. **March 16** – The Titans place the franchise tag on running back Derrick Henry and later come to terms on a long-term contract agreement.

April 23 – The 2020 NFL Draft is held in a virtual setting with all team personnel and draftees at their own homes due to the COVID-19 pandemic. **May 8** – The Titans elevate Burke Nihill to team president/CEO after Steve Underwood announces his retirement from a full-time role.

June 11 – Titans controlling owner Amy Adams Strunk adds her voice and the voice of the organization to support the peaceful protests calling for equality and denouncing racism in the wake of the death of George Floyd. "Hearts, minds and institutions need to change throughout our country," she says. "Those who face racism need to be heard, and more importantly, understood by those who haven't listened before ... Hearing our players and coaches speak over the last two weeks has been constructive to this vital discussion. I support our players using peaceful protests and their platforms to advance us as a nation. I would encourage those who haven't thought about these issues before to understand the pain, anger and frustration of the black community. Black lives matter. We should all agree on that."

July 25 - The NFL cancels all 2020 preseason contests and modifies all team's training camps because of safety protocols involving the COVID-19 pandemic. However, the 2020 regular season starts as scheduled.

October 13 - The Titans defeat the Buffalo Bills 42-16 at Nissan Stadium in the NFL's second Tuesday game since 1946. Positive COVID-19 test results force the Titans to close their headquarters on Tuesday, Sept. 29,

and reschedule their game with the Pittsburgh Steelers. The facility does not reopen until Saturday, Oct. 10. Following just three days of in-person activities, the Titans take the field against the previously unbeaten Bills and win convincingly. At the time of the Bills game, the Titans had eight players on their reserve/COVID-19 lists, including five from their active/inactive roster. At the outbreak's peak, there were a total of 14 players on the reserve/COVID-19 lists.

December 18 - The Titans and the City of Nashville announce that they are engaged in formal discussions regarding the future of Nissan Stadium. The discussions aim to secure the Titans' future in Nashville and facilitate the creation of a new Nashville neighborhood surrounding the facility.

2021

January 3 - The Titans clinch the AFC South division crown with a 41-38 victory over the Houston Texans after practice squad call-up kicker Sam Sloman bounces a 37-yard field goal attempt off the right upright and through as time expires in regulation. It gives the Titans their first AFC South championship since 2008. In the victory, Derrick Henry captures his second consecutive NFL rushing title after posting a franchise-record 250 rushing yards. He accumulates 2,027 rushing yards on the 2020 season, making him just the eighth player in NFL history to reach the 2,000-yard rushing mark.



February 6 – Running back Derrick Henry is named Associated Press NFL Offensive Player of the Year.

June 6 – The Titans acquire wide receiver Julio Jones in a trade with the Atlanta Falcons. The Titans send a 2022 second-round pick and a conditional 2023 fourth-round selection to Atlanta in exchange for Jones and a 2023 sixth-round pick.

July 14 – Titans controlling owner Amy Adams Strunk announces that the franchise will add O.A. "Bum" Phillips, Jeff Fisher and Floyd Reese to the team's Ring of Honor during the upcoming season.

SITUATIONAL REGULAR SEASON WIN-LOSS RECORD

VS. AFC TEAMS

Total: 357-386-5 Home: 213-162-1 Away: 144-224-4

VS. AFC SOUTH TEAMS

Total: 59-60-0 Home: 32-28-0 Away 27-32-0

VS. AFC NORTH/CENTRAL TEAMS

Total: 121-132-1 Home: 65-61-1 Away: 56-71-0

VS. AFC EAST TEAMS

Total: 92-89-2 Home: 55-32-0 Away: 37-57-2

VS. AFC WEST TEAMS

Total: 87-105-2 Home: 59-42-0 Away: 28-63-2

VS. NFC TEAMS

Total: 101-95-1 Home: 52-47-1 Away: 49-48-0

VS. NFC SOUTH TEAMS

Total: 14-7-0 Home: 7-4-0 Away: 7-3-0

VS. NFC NORTH/CENTRAL TEAMS

Total: 35-25-0 Home: 20-11-0 Away: 15-14-0

VS. NFC EAST TEAMS

Total: 28-31-0 Home: 13-16-0 Away: 15-15-0

VS. NFC WEST TEAMS

Total: 24-32-1 Home: 12-16-1 Away: 12-16-0

MONDAY NIGHT FOOTBALL

Total: 25-18-0 Home: 15-9-0 Away: 10-9-0

WEEK AFTER MNF

Total: 21-22-0 Home: 15-8-0 Away: 6-14-0

SUNDAY NIGHT FOOTBALL

Total: 12-11-0 (ESPN 8-6; TNT 2-2; NBC 2-3) Home: 8-5-0

Away: 4-6-0

TUESDAY FOOTBALL

Total: 1-0-0 (CBS 1-0) Home: 1-0-0 Away: 0-0-0

THURSDAY NIGHT FOOTBALL

Total: 6-10-0 (ABC 2-0; ESPN 1-1; TNT 0-1; NBC 0-2*; NFLN 3-7*^; FOX 1-1^; Amazon 1-1^)

Home: 6-4-0 Away: 0-6-0

*11/16/17 at Pittsburgh was broadcasted on both

NBC and NFLN.

^12/6/18 vs. Jacksonville and 11/12/20 vs. Indianapolis were broadcasted on NFLN, FOX and Amazon.

FRIDAY FOOTBALL

Total: 0-1-0 (NFLN 0-1)

Home: 0-1-0 Away: 0-0-0

SATURDAY FOOTBALL

Total: 2-2-0 (ABC 1-0, ESPN 0-2, FOX/NFLN

Home: 1-2-0 Away 1-0-0

OVERTIME

Total: 21-22-0 Home: 13-11-0 Away 8-11-0

SEASON OPENERS

Total: 31-30-0 Home: 15-13-0 Away: 16-17-0

LONDON GAMES SERIES

Total: 0-1-0 Home: 0-0-0 Away: 0-1-0

DOMES

Total: 141-142-2

Astrodome (Houston): 113-103-2 AT&T Stadium (Dallas): 2-0-0 Edward Jones Dome (St. Louis): 0-1-0 Ford Field (Detroit): 2-0-0 Georgia Dome (Atlanta): 2-1-0

Kingdome (Seattle): 1-6-0
Lucas Oil Stadium (closed) (Indianapolis): 2-9-0

U.S. Bank Stadium (Minnesota): 1-0

Mercedes-Benz Stadium (closed) (Atlanta): 1-0 Metrodome (Minneapolis): 1-6-0 NRG Stadium (closed) (Houston): 6-6-0 RCA Dome (Indianapolis): 4-7-0 Silverdome (Detroit): 2-1-0 Superdome (New Orleans): 6-2-0

HOTTEST/COLDEST GAMES

SIX HOTTEST GAMES

DATE	OPPONENT	SCORE	WEATHER
9/11/83	at L.A. Raiders	6-20 (L)	96°, clear
9/9/90	at Atlanta	27-47 (L)	94°, partly cloudy
10/7/62	BUFFALO	17-14 (W)	93°, showers
9/14/65	N.Y. JETS	27-21 (W)	93°, sunny
9/15/19	INDIANAPOLIS	17-19 (L)	93°, sunny
10/6/63	at Kansas City	7-28 (L)	92°, sunny

14 COLDEST GAMES

DATE	OPPONENT	SCORE	WEATHER
12/18/16	at Kansas City	19-17 (W)	1°, clear (-9° wind chill)
*1/10/04	at New England	14-17 (L)	4°, clear (-10° wind chill)
12/11/77	at Cleveland	19-15 (W)	7°, clear (-7° wind chill)
12/17/89	at Cincinnati	7-61 (L)	9°, overcast (0° wind chill)
*1/19/20	at Kansas City	24-35 (L)	17°, sunny (5° wind chill)
12/8/13	at Denver	28-51 (L)	18°, clear (11° wind chill)
12/26/10	at Kansas City	14-34 (L)	19°, cloudy (10° wind chill)
12/17/00	at Cleveland	24-0 (W)	20°, snow (-10° wind chill)
12/14/80	at Green Bay	22-3 (W)	20°, clear (9° wind chill)
*1/6/80	at Pittsburgh	13-27 (L)	22°, part. cloudy (12° wind chill)
12/15/85	at Cleveland	21-28 (L)	22°, overcast (-7° wind chill)
12/18/88	at Cleveland	23-28 (L)	22°, overcast (0° wind chill)
12/16/07	at Kansas City	26-17 (W)	22°, clear (14° wind chill)
12/31/17	vs. Jacksonville	15-10 (W)	23°, clear, (16° wind chill)

^{*} Playoff game

ALL-TIME OFFENSIVE YARDS AND RANKINGS

	ALL	IIIIL OI	ENSIVE IA	KDS AILD IX		
.,	Total	First	Rush	Net Pass	Total	Total
Year	Plays	Downs	Yards (Rank)	Yards (Rank)	Yards (Rank)	Points
1960	930	262	1,565 (3)	3,371 (1)	4,936 (1)	379
1961 1962	964 943	293 266	1,896 (2) 1,742 (4)	4,392 (1) 3,229 (2)	6,288 (1) 4,971 (2)	513 387
1963	870	254	1,210 (7)	3,229 (2)	4,432 (4)	302
1964	942	284	1,347 (7)	3,527 (2)	4,874 (4)	310
1965	905	227	1,178 (7)	2,813 (2)	3,991 (5)	298
1966	926	246	1,515 (5)	2,897 (4)	4,412 (7)	335
1967	828	207	2,122 (1)	1,381 (9)	3,503 (8)	258
1968	905	240	1,804 (4)	2,548 (4)	4,352 (5)	303
1969	965	256	1,706 (5)	2,825 (2)	4,531 (4)	278
1970	922	232	1,556 (19)	2,506 (7)	4,062 (10)	217
1971	815	201	1,106 (26)	2,409 (6)	3,515 (22)	251
1972	817	183	1,518 (23)	1,673 (23)	3,191 (26)	164
1973	840	193	1,388 (26)	1,919 (16)	3,307 (24)	199
1974	817	200	1,361 (26)	1,977 (20)	3,338 (24)	236
1975	900	234	2,068 (12)	1,869 (23)	3,937 (19)	293
1976	878	199	1,498 (27)	2,072 (15)	3,570 (24)	222
1977	879	228	1,989 (14)	1,875 (17)	3,864 (18)	299
1978	993	276	2,476 (6)	2,338 (18)	4,814 (16)	283
1979	1,034	268	2,571 (4)	2,256 (25)	4,827 (22)	362
1980	1,063	329	2,635 (2)	3,007 (17)	5,642 (4)	295
1981	947	241	1,734 (23)	2,777 (23)	4,511 (27)	281
1982	551	138	799 (26)	1,574 (19)	2,373 (28)	136
1983	1,033	295	1,998 (18)	2,902 (23)	4,900 (24)	288
1984	969	284	1,656 (23)	3,228 (17)	4,884 (23)	240
1985 1986	998 1,089	270 299	1,570 (25) 1,700 (19)	3,082 (19)	4,652 (24)	284 274
1987	998	299 294	1,700 (19)	3,449 (13) 3,300 (7)	5,149 (16) 5,223 (8)	345
1988	1,010	308	2,249 (4t)	2,956 (22)	5,205 (14)	424
1989	1,010	327	1,928 (12)	3,499 (10)	5,427 (9)	365
1990	1,006	376	1,417 (24)	4,805 (1)	6,222 (1)	405
1991	1,022	353	1,366 (23)	4,621 (1)	5,987 (2)	386
1992	958	339	1,626 (18)	4,029 (1)	5,655 (3)	352
1993	1,066	330	1,792 (12)	3,866 (3)	5,658 (3)	368
1994	1,036	278	1,682 (12)	2,799 (25)	4,481 (26)	226
1995	1,046	295	1,664 (18)	3,241 (19)	4,905 (23)	348
1996	972	287	1,950 (6)	3,098 (21)	5,048 (18)	345
1997	993	288	2,414 (3)	2,505 (29)	4,919 (18)	333
1998	1,016	308	1,970 (9)	3,291 (15)	5,261 (9)	330
1999	1,011	294	1,811 (13)	3,479 (13t)	5,290 (13)	392
2000	1,036	299	2,084 (7)	3,266 (16)	5,350 (14)	346
2001	1,026	288	1,794 (12)	3,558 (8t)	5,352 (8)	336
2002	1,032	312	1,952 (11)	3,320 (20)	5,272 (17)	367
2003	1,013	310	1,623 (26)	3,878 (5)	5,501 (8)	435
2004	1,053	308	1,871 (14)	3,616 (10)	5,487 (11)	344
2005	1,022	279	1,525 (23)	3,597 (9)	5,122 (17)	299
2006 2007	945 1,037	261 306	2,214 (5)	2,596 (30)	4,810 (27) 4,987 (21)	324 301
2007	973	268	2,109 (5) 2,199 (7)	2,878 (27) 2,819 (27)	5,018 (21)	375
2009	990	288	2,199 (7)	3,031 (23)	5,623 (12)	354
2010	907	252	1,727 (17)	3,107 (25)	4,834 (27)	356
2011	984	281	1,438 (31)	3,923 (12)	5,361 (17)	325
2012	957	260	1,687 (21)	3,323 (22)	5,010 (26)	330
2013	1,032	311	1,894 (14)	3,496 (21)	5,390 (22)	362
2014	919	258	1,447 (26)	3,412 (22)	4,859 (29)	254
2015	976	298	1,485 (25)	3,503 (25t)	4,988 (30)	299
2016	1,008	322	2,187 (3)	3,541 (25)	5,728 (11)	381
2017	974	290	1,833 (15)	3,191 (23)	5,024 (23)	334
2018	938	289	2,023 (7)	2,975 (29)	4,998 (25)	310
2019	949	317	2,223 (3)	3,582 (21)	5,805 (12)	402
2020	1,031	381	2,690 (2)	3,653 (23)	6,343 (2t)	491

ALL-TIME DEFENSIVE YARDS AND RANKINGS

	ALL		LIISIVE IA	KDS AND K		
	Total	First	Rush	Net Pass	Total	Total
Year	Plays	Downs	Yards (Rank)	Yards (Rank)	Yards (Rank)	Points
1960	995	282	1,027 (2)	3,874 (8)	4,901 (6)	285
1961	899	235	1,634 (6)	2,391 (2)	4,025 (2)	242
1962	880	217	1,569 (3)	2,561 (2)	4,130 (2)	270
1963	873	256	1,710 (7)	2,606 (3)	4,316 (6)	372
1964	896	267	1,961 (7)	3,280 (6)	5,241 (8)	355
1965	946	271	2,683 (8)	2,470 (2)	5,153 (8)	429
1966	881	244	1,833 (7)	3,162 (8)	4,995 (9)	396
1967	910	233 198	1,637 (7)	2,418 (3) 1,671 (1)	4,055 (4)	199
1968 <u>1969</u>	854 833	183	1,704 (4) 1,556 (5)	2,217 (2)	3,375 (1) 3,773 (2)	248 279
1909	840	227	1,793 (17)	2,605 (24)	4,398 (25)	352
1970	880	237	1,723 (11)	2,003 (24)	3,795 (9)	330
1972	894	263	2,591 (25)	2,143 (11)	4,734 (23)	380
1973	929	274	2,410 (23)	2,237 (20)	4,647 (24)	447
1973	919	268	2,050 (19)	2,375 (20)	4,425 (22)	282
1975	952	264	1,680 (3)	2,457 (17)	4,137 (11)	226
1976	935	226	2,072 (16)	1,915 (8)	3,987 (10)	273
1977	933	247	1,815 (10)	2,142 (20)	3,957 (14)	230
1978	1,021	292	2,072 (9)	2,842 (24)	4,914 (17t)	298
1979	1,038	304	2,225 (17)	2,765 (14)	4,990 (13)	331
1980	932	259	1,811 (8)	2,801 (4)	4,612 (5)	251
1981	1,084	325	2,411 (24)	3,315 (17)	5,726 (24)	355
1982	613	187	1,225 (23)	2,213 (25)	3,438 (28)	245
1983	1,031	332	2,787 (28)	2,845 (4)	5,632 (22)	460
1984	1,075	345	2,789 (28)	3,179 (11)	5,968 (27)	437
1985	1,091	356	2,814 (28)	3,341 (18)	6,155 (27)	412
1986	1,054	285	2,035 (20)	2,999 (8)	5,034 (13)	329
1987	976	287	1,848 (17)	3,145 (17)	4,993 (17)	349
1988	985	304	1,592 (4)	3,266 (13)	4,858 (8)	365
1989	940	314	1,669 (9)	3,542 (17)	5,211 (13)	412
1990	890	279	1,575 (8)	3,060 (14)	4,635 (11)	307
1991	984	280	1,540 (6)	3,208 (14)	4,748 (9)	251
1992	907	254	1,634 (9)	2,577 (3)	4,211 (3)	258
1993	1,003	289	1,273 (1)	3,601 (23)	4,874 (14)	238
1994	971	275	2,120 (28)	2,795 (2)	4,915 (9)	352
1995	983	267	1,526 (8)	3,125 (3)	4,651 (5)	324
1996	956	271	1,385 (2)	3,225 (13)	4,610 (6)	319
1997	992	292	1,573 (4)	3,658 (27)	5,231 (22)	310
1998	955	279	1,610 (9t)	3,511 (20)	5,121 (16)	320
1999	994	300	1,550 (10)	3,695 (25)	5,245 (17)	324
2000	908	215	1,390 (3)	2,423 (1)	3,813 (1)	191
2001	996	300	1,431 (5)	4,084 (31)	5,515 (25)	388
2002	974	297	1,424 (2)	3,540 (25)	4,964 (10)	324
2003	926	275	1,295 (1)	3,606 (30)	4,901 (12)	324
2004	977	318	1,917 (18)	3,807 (26)	5,724 (27)	439
2005	960	294	1,894 (22)	3,216 (17)	5,110 (19)	421
2006	1,062	329	2,313 (30)	3,602 (27)	5,915 (32)	400
2007	978	268	1,478 (5)	3,187 (10)	4,665 (5)	297
2008	1,022	276	1,502 (6)	3,196 (9)	4,698 (7)	234
2009	1,038	323	1,711 (10t)	4,139 (31)	5,850 (28)	402
2010	1,139	356	1,851 (20)	4,032 (29)	5,883 (26)	339
2011	1,080	324	2,053 (24)	3,629 (14)	5,682 (T-18)	317
2012	1,086	358	2,035 (24)	3,964 (26)	5,999 (27)	471
2013	1,027	329	1,795 (20)	3,612 (11)	5,407 (14)	381
2014	1,099	357	2,195 (31)	3,773 (15)	5,968 (27)	438
2015	1,003	317	1,797 (18)	3,678 (7)	5,475 (12)	423
2016	1,031	324	1,413 (2)	4,307 (30)	5,720 (20)	378
2017	1,046	323	1,420 (4)	3,828 (25)	5,248 (13)	356
2018	1,001	298	1,863 (18)	3,471 (6)	5,334 (8)	303
2019	1,056	335	1,672 (12)	4,080 (24)	5,752 (21)	331
2020	1,076	391	1,933 (19)	4,439 (29)	6,372 (28)	439



UPDATED RECORDS

ALL-PRO AND PRO BOWL LEADERS

Most Associated Press All-Pro Seasons

Bruce Matthews, 7 Tony Banfield, 3 Charlie Hennigan, 3 Al Jamison, 3 Bob Talamini, 3 George Webster, 3 Robert Brazile, 2 Miller Farr, 2 Don Floyd, 2 Leon Gray, 2 Mike Munchak, 2

Most Pro Bowl Seasons

(AFL All-Star Game 1962-70; AFC-NFC Pro Bowl 1971-present)

Bruce Matthews, 14 Mike Munchak, 9 Elvin Bethea, 8 Robert Brazile, 7 Warren Moon, 6 Bob Talamini, 6 Earl Campbell, 5 Jurrell Casey, 5 Ray Childress, 5 Charlie Hennigan, 5 Ken Houston, 5 Blaine Bishop, 4 Curley Culp, 4 Eddie George, 4 Tony Banfield, 3 George Blanda, 3 Miller Farr, 3 Fred Glick, 3 Ed Husmann, 3 Haywood Jeffires, 3 Chris Johnson, 3 Jevon Kearse, 3 Brett Kern, 3 Taylor Lewan, 3 Steve McNair, 3 Jim Norton, 3 Bob Schmidt, 3 Delanie Walker, 3 George Webster, 3 Frank Wycheck, 3

Most Consecutive Pro Bowl Seasons

(AFL All-Star Game 1962-70; AFC-NFC Pro Bowl 1971-present)

Bruce Matthews, 14 Robert Brazile, 7 Mike Munchak, 7 Warren Moon, 6 Bob Talamini, 6 Jurrell Casey, 5 Charlie Hennigan, 5 Earl Campbell, 4 Ray Childress, 4 Curley Culp, 4 Eddie George, 4 Tony Banfield, 3 Blaine Bishop, 3 George Blanda, 3 Miller Farr, 3 Fred Glick, 3 Ed Husmann, 3 Haywood Jeffires, 3 Chris Johnson, 3 Jevon Kearse, 3 Brett Kern, 3 Taylor Lewan, 3 Bob Schmidt, 3 Delanie Walker, 3 George Webster, 3 Frank Wycheck, 3

ALL-TIME LEAGUE SEASON LEADERS

Rushing Yards

2020: **Derrick Henry**, 378-2,027 2019: **Derrick Henry**, 303-1,540 2009: Chris Johnson, 358-2,006 1980: Earl Campbell, 373-1,934 1979: Earl Campbell, 368-1,697 1978: Earl Campbell*, 302-1,450 1961: Billy Cannon, 200-948

Passing Touchdowns

1990: Warren Moon, 33 1961: George Blanda, 36

Passer Rating

2019: **Ryan Tannehill**, 117.5 2003: Steve McNair, 100.4

Receptions

1991: Haywood Jeffires, 100 1964: Charlie Hennigan, 101

Receiving Yards

1975: Ken Burrough, 1,063 1964: Charlie Hennigan, 1,546 1961: Charlie Hennigan, 1,746

Touchdowns

1979: Earl Campbell, 19 (19r) 1961: Bill Groman, 18 (1r, 17p)

Interceptions

2017: **Kevin Byard**, 8 1979: Mike Reinfeldt, 12 1967: Miller Farr, 10 1965: W.K. Hicks, 9 1963: Fred Glick, 12

Punting (Gross Avg.)

2017: **Brett Kern**, 49.7 1998: Craig Hentrich, 47.2 1993: Greg Montgomery, 45.6 1992: Greg Montgomery, 46.9

Punt Returns

2006: Pacman Jones, 12.9 1977: Billy Johnson, 15.4 1975: Billy Johnson, 15.3 1964: Bobby Jancik, 18.3

Kickoff Returns

2018: Darius Jennings, 31.7 1967: Zeke Moore*, 28.9 1963: Bobby Jancik, 29.3 1962: Bobby Jancik*, 30.3 1960: Ken Hall, 31.3

* Rookie

ALL-TIME TEAM LEADERS BY CATEGORY

CAR	REER RU	SHING	3 YARD	S				SE	ASON	RUSHING	YAR	DS		
Player	Years	Att	Yds	Avg	Lg	TD	Player		Year	Att	Yds	Avg	Lg	TD
Eddie George	1996-03	2,733	10,009	3.7	76	64	1. Derrick I	Henry	2020	378	2,027	5.4	94t	17
2. Earl Campbell	1978-84	1,979	8,574	4.3	81t	73	2. Chris Joh	-	2009	358	2,006	5.6	91t	14
Chris Johnson	2008-13	1,742	7,965	4.6	94t	50	3. Earl Cam	pbell	1980	373	1,934	5.2	55t	13
4. Derrick Henry	2016-21	1,401	6,797	4.9	99t	65	4. Earl Cam	pbell	1979	368	1,697	4.6	61t	19
Lorenzo White	1988-94	1,000	4,079	4.1	44	29	Derrick I		2019	303	1,540	5.1	74t	16
Hoyle Granger	1966-70,72	773	3,514	4.5	69t	18	Eddie Ge	-	2000	403	1,509	3.7	35t	14
7. Steve McNair (QB)		614	3,439	5.6	71t	36	7. Earl Cam	•	1978	302	1,450	4.8	81t	13
8. Mike Rozier	1985-90	910	3,426	3.8	41	27	8. Eddie Ge	0	1997	357	1,399	3.9	30	6
9. Charles Tolar	1960-66	907	3,277	3.6	40	21	9. Earl Cam	•	1981	361	1,376	3.8	43	10
10. Ronnie Coleman	1974-81	700	2,769	4.0	46t	16	10. Eddie Ge	•	1996	335	1,368	4.1	76	8
11. Chris Brown 12. LenDale White	2003-07 2006-09	643 628	2,757 2,349	4.3 3.7	52 80t	16 24	11. Chris Joh		2010 1999	316 320	1,364 1,304	4.3 4.1	76t 40	11 9
13. Allen Pinkett	1986-91	561	2,349	3. <i>1</i> 4.1	60	21	12. Eddie Ge 13. Earl Cam	•	1983	322	1,304	4.1	40	12
14. Gary Brown	1991-95	477	2,324	4.4	39t	12	14. Eddie Ge		1998	348	1,294	3.7	37t	5
15. Fred Willis	1972-76	603	2,113	3.5	44	11	15. DeMarco	•	2016	293	1,287	4.4	75t	9
16. Billy Cannon	1960-63	512	2,111	4.1	64	14	16. Chris Joh	,	2012	276	1,243	4.5	94t	6
DeMarco Murray	2016-17	477	1,946	4.1	75t	15	17. Chris Joh		2008	251	1,228	4.9	66t	9
18. Rodney Thomas	1995-00	495	1,847	3.7	74t	12	18. Lorenzo		1992	265	1,226	4.6	44	7
19. Rob Carpenter	1977-81	433	1,788	4.1	77	12	19. Travis He		2006	270	1,211	4.5	70t	7
20. Larry Moriarty	1983-86	415	1,624	3.9	80	13	20. Hoyle Gr	•	1967	236	1,194	5.1	67	6
				CAR	EER	PAS	SING YA	RDS						
Player	Years	Att	Cmp	_	Pct	Yd	_	TD	Int	Lg	Sk	Lst	Ra	te
Warren Moon	1984-93	4,546	2,632		57.9	33,68		196	166		315	2,403	80	
2. Steve McNair	1995-05	3,871	2,305		59.5	27,14		156	103		229	1,398	83	
3. George Blanda	1960-66	2,784	1,347	4	18.4	19,14		165	189	95	-	· -	62	
4. Dan Pastorini	1971-79	2,768	1,426	į	51.5	16,86	4 6.09	96	139	85t	222	1,977	61	.0
Marcus Mariota	2015-19	1,765	1,110	(32.9	13,20	7 7.48	76	44	75	155	992	89	.6
6. Ryan Tannehill	2019-21	1,219	815	(66.9	9,67	9 7.94	69	27	91t	96	675	100	.5
Vince Young	2006-10	1,190	689	į	57.9	8,09		42	42		75	415	75	
Kerry Collins	2006-10	1,081	613		56.7	6,80		33	29		36	253	74	
Ken Stabler	1980-81	742	458		31.7	5,19		27	46		56	518	69	
10. Pete Beathard	1967-69	822	379		46.1	5,12		26	51		-		51	
11. Jake Locker	2011-14	709	408		57.5	4,96		27	22		60	378	79	
12. Matt Hasselbeck	2011-12	739	457		31.8	4,93		25	19		33	256	82	
13. Chris Chandler	1995-96	676	409		30.5	4,55		33	21		46	326	83	
14. Cody Carlson	1988-94	659	370		56.1	4,46		21	28		54	374	70	
15. Don Trull	1964-69	556 517	249		44.8	3,53		29 26	21		- 45	306	67 86	
16. Billy Volek	2001-05 1960-67	409	312 210		30.3 51.3	3,50 3,29		25	13 30			300	68	
17. Jacky Lee 18. Gifford Nielsen	1960-67	409	273		51.3 54.8	3,25		20	30 22		- 47	354	70	
19. Neil O'Donnell	1999-03	367	215		58.6	2,66		16	11		18	144	83	
Oliver Luck	1983-86	413	233		56.4	2,54		13	21		33	261	64	
Player	Year	Att	Cmp	SEA	SON Pct	PAS Yd	SING YA	KDS TD	Int	Lg	Sk	Lst	Ra	te
1. Warren Moon	1991	655	404		31.7	4,69		23	21		23	174	81	
Warren Moon	1990	584	362		32.0	4,68		33	13		36	252	96	
3. Ryan Tannehill	2020	481	315	(65.5	3,81		33	7		24	173	106	
Warren Moon	1989	464	280		30.3	3,63		23	14		35	267	88	
Matt Hasselbeck	2011	518	319		31.6	3,57		18	14		19	153	82	
6. Warren Moon	1986	488	256		52.5	3,48		13	26		41	332	62	
7. Warren Moon	1993	520	303		58.3	3,48		21	21		34	218	75	
8. Marcus Mariota	2016	451	276		31.2	3,42		26	9		23	156	95	
9. Steve McNair	2002	492	301		31.2	3,38		22			21	121	84	
10. Steve McNair	2001	431	264		31.3	3,35		21	12		37 47	251	90	
11. Warren Moon	1984	450 362	259 187		57.6 51.7	3,33		12 36			47	371	76 91	
12. George Blanda	1961 1964	362 505	187 262		51.7 51.9	3,33		36 17	22 27		-	-	91 61	
13. George Blanda 14. Marcus Mariota	2017	453	262 281		51.9 52.0	3,28 3,23		13	27 15		- 27	- 173	79	
15. Steve McNair	1998	492	289		52.0 58.7	3,23		15	10		33	173	80	
16. Steve McNair	2003	400	250		32.5	3,22		24	7		19	108	100	
17. Ken Stabler	1980	457	293		34.1	3,20		13	28		27	264	68	
18. Steve McNair	2005	476	292		31.3	3,16		16	11		20	134	82	
19. Ryan Tannehill	2021	452	299		66.2	3,11		14			41	290	83	
20. George Blanda	1963	423	224		53.0	3,00		24			-	-	70	

ALL-TIME TEAM LEADERS BY CATEGORY

SEASON RECEPTIONS

CAREER RECEPTIONS

CA	KEEK	KECE	PHON	3			SEASON RECEPTIONS							
Player	Years	No	Yds	Avg	Lg	TD	Player	Year	No	Yds	Avg	Lg	TD	
 Ernest Givins 	1986-94	542	7,935	14.6	83t	46	Charlie Hennigan	1964	101	1,546	15.3	53	8	
Haywood Jeffires	1987-95	515	6,119	11.9	87t	47	Haywood Jeffires	1991	100	1,181	11.8	44	7	
Frank Wycheck (TE	1995-03	482	4,958	10.3	42	27	Derrick Mason	2004	96	1,168	12.2	37t	7	
Drew Hill	1985-91	480	7,477	15.6	81t	47	4. Derrick Mason	2003	95	1,303	13.7	50t	8	
Derrick Mason	1997-04	453	6,114	13.5	71t	37	Delanie Walker	2015	94	1,088	11.6	61t	6	
Charlie Hennigan	1960-66	410	6,823	16.6	80t	51	Kendall Wright	2013	94	1,079	11.5	45	2	
7. Ken Burrough	1971-81	408	6,907	16.9	85t	47	7. Drew Hill	1991	90	1,109	12.3	61t	4	
8. Delanie Walker (TE) 2013-19	381	4,423	11.6	68	28	Haywood Jeffires	1992	90	913	10.1	47	9	
9. Curtis Duncan	1987-93	322	3,935	12.2	72	20	9. Tim Smith	1983	83	1,176	14.2	47t	6	
10. Nate Washington	2009-14	307	4,591	15.0	80t	28	10. Curtis Duncan	1992	82	954	11.6	72	1	
11. Kendall Wright	2012-16	280	3,244	11.6	52t	18	Charlie Hennigan	1961	82	1,746	21.3	80	12	
12. Drew Bennett	2001-06	273	4,033	14.8	55	25	12. Drew Bennett	2004	80	1,247	15.6	48t	11	
13. Chris Johnson (RB)	2008-13	272	2,003	7.4	69t	8	Butch Woolfolk	1985	80	814	10.2	80t	4	
14. Eddie George (RB)	1996-03	259	2,144	8.3	54	10	14. Derrick Mason	2002	79	1,012	12.8	40	5	
15.Bo Scaife (TE)	2005-10	251	2,383	9.5	44	12	15. Webster Slaughter	1993	77	904	11.7	41	5	
16. Corey Davis	2017-20	207	2,851	13.8	75t	11	16. Delanie Walker	2017	74	807	10.9	42	3	
17. Tim Smith	1980-86	206	3,107	15.1	75t	12	Drew Hill	1990	74	1,019	13.8	57	5	
18. Alvin Reed (TE)	1967-72	199	2,818	14.2	60	11	Haywood Jeffires	1990	74	1,048	14.2	87t	8	
19. Webster Slaughter	1992-94	184	2,236	12.2	57	11	Nate Washington	2011	74	1,023	13.8	57	7	
Lorenzo White (RB)	1988-94	184	1,674	9.1	69t	6	20. Derrick Mason	2001	73	1,128	15.5	71t	9	
` '														
CADE	ED DE	FIVII	NG VA	PDG			SEVS	ON PE	ECEIVIN	IC AV	PDG			
	ER REC				La	TD			ECEIVIN			La	TD	
Player	Years	No	Yds	Avg	Lg 83t	TD	Player	Year	No	Yds	Avg	Lg 80	TD	
Player 1. Ernest Givins	Years 1986-94	No 542	Yds 7,935	Avg 14.6	83t	46	Player 1. Charlie Hennigan	Year 1961	No 82	Yds 1,746	Avg 21.3	80	12	
Player 1. Ernest Givins 2. Drew Hill	Years 1986-94 1985-91	No 542 480	Yds 7,935 7,477	Avg 14.6 15.6	83t 81t	46 47	Player 1. Charlie Hennigan 2. Charlie Hennigan	Year 1961 1964	82 101	Yds 1,746 1,546	Avg 21.3 15.3	80 53	12 8	
Player 1. Ernest Givins 2. Drew Hill 3. Ken Burrough	Years 1986-94 1985-91 1971-81	No 542 480 408	7,935 7,477 6,906	14.6 15.6 16.9	83t 81t 85t	46 47 47	Player 1. Charlie Hennigan 2. Charlie Hennigan 3. Bill Groman	Year 1961 1964 1960	82 101 72	Yds 1,746 1,546 1,473	21.3 15.3 20.5	80 53 -	12 8 12	
Player 1. Ernest Givins 2. Drew Hill 3. Ken Burrough 4. Charlie Hennigan	Years 1986-94 1985-91 1971-81 1960-66	No 542 480 408 410	7,935 7,477 6,906 6,823	14.6 15.6 16.9 16.6	83t 81t 85t 83	46 47 47 51	Player 1. Charlie Hennigan 2. Charlie Hennigan 3. Bill Groman 4. Derrick Mason	Year 1961 1964 1960 2003	No 82 101 72 95	Yds 1,746 1,546 1,473 1,303	21.3 15.3 20.5 13.7	80 53 - 50t	12 8 12 8	
Player 1. Ernest Givins 2. Drew Hill 3. Ken Burrough 4. Charlie Hennigan 5. Haywood Jeffires	Years 1986-94 1985-91 1971-81 1960-66 1987-95	No 542 480 408 410 515	7,935 7,477 6,906 6,823 6,119	Avg 14.6 15.6 16.9 16.6 11.9	83t 81t 85t 83 87t	46 47 47 51 47	Player 1. Charlie Hennigan 2. Charlie Hennigan 3. Bill Groman 4. Derrick Mason 5. Drew Bennett	Year 1961 1964 1960 2003 2004	82 101 72 95 80	Yds 1,746 1,546 1,473 1,303 1,247	21.3 15.3 20.5 13.7 15.6	80 53 - 50t 48t	12 8 12 8 11	
Player 1. Ernest Givins 2. Drew Hill 3. Ken Burrough 4. Charlie Hennigan 5. Haywood Jeffires 6. Derrick Mason	Years 1986-94 1985-91 1971-81 1960-66 1987-95 1997-04	No 542 480 408 410 515 453	7,935 7,477 6,906 6,823 6,119 6,114	Avg 14.6 15.6 16.9 16.6 11.9 13.5	83t 81t 85t 83 87t 71t	46 47 47 51 47 37	Player 1. Charlie Hennigan 2. Charlie Hennigan 3. Bill Groman 4. Derrick Mason 5. Drew Bennett 6. Haywood Jeffires	Year 1961 1964 1960 2003 2004 1991	82 101 72 95 80 100	Yds 1,746 1,546 1,473 1,303 1,247 1,181	21.3 15.3 20.5 13.7 15.6 11.8	80 53 - 50t 48t 44	12 8 12 8 11 7	
Player 1. Ernest Givins 2. Drew Hill 3. Ken Burrough 4. Charlie Hennigan 5. Haywood Jeffires 6. Derrick Mason 7. Frank Wycheck	Years 1986-94 1985-91 1971-81 1960-66 1987-95 1997-04 1995-03	542 480 408 410 515 453 482	7,935 7,477 6,906 6,823 6,119 6,114 4,958	Avg 14.6 15.6 16.9 16.6 11.9 13.5 10.3	83t 81t 85t 83 87t 71t 42	46 47 47 51 47 37 27	Player 1. Charlie Hennigan 2. Charlie Hennigan 3. Bill Groman 4. Derrick Mason 5. Drew Bennett 6. Haywood Jeffires 7. Tim Smith	Year 1961 1964 1960 2003 2004 1991 1983	82 101 72 95 80 100 83	7ds 1,746 1,546 1,473 1,303 1,247 1,181 1,176	Avg 21.3 15.3 20.5 13.7 15.6 11.8 14.2	80 53 - 50t 48t 44 47t	12 8 12 8 11 7 6	
Player 1. Ernest Givins 2. Drew Hill 3. Ken Burrough 4. Charlie Hennigan 5. Haywood Jeffires 6. Derrick Mason 7. Frank Wycheck 8. Nate Washington	Years 1986-94 1985-91 1971-81 1960-66 1987-95 1997-04 1995-03 2009-14	542 480 408 410 515 453 482 307	7,935 7,477 6,906 6,823 6,119 6,114 4,958 4,591	Avg 14.6 15.6 16.9 16.6 11.9 13.5 10.3 15.0	83t 81t 85t 83 87t 71t 42 80t	46 47 47 51 47 37 27 28	Player 1. Charlie Hennigan 2. Charlie Hennigan 3. Bill Groman 4. Derrick Mason 5. Drew Bennett 6. Haywood Jeffires 7. Tim Smith 8. Bill Groman	Year 1961 1964 1960 2003 2004 1991 1983 1961	82 101 72 95 80 100 83 50	Yds 1,746 1,546 1,473 1,303 1,247 1,181 1,176 1,175	Avg 21.3 15.3 20.5 13.7 15.6 11.8 14.2 23.5	80 53 - 50t 48t 44 47t 80	12 8 12 8 11 7 6	
Player 1. Ernest Givins 2. Drew Hill 3. Ken Burrough 4. Charlie Hennigan 5. Haywood Jeffires 6. Derrick Mason 7. Frank Wycheck 8. Nate Washington 9. Delanie Walker	Years 1986-94 1985-91 1971-81 1960-66 1987-95 1997-04 1995-03 2009-14 2013-19	No 542 480 408 410 515 453 482 307 381	7,935 7,477 6,906 6,823 6,119 6,114 4,958 4,591 4,423	Avg 14.6 15.6 16.9 16.6 11.9 13.5 10.3 15.0 11.6	83t 81t 85t 83 87t 71t 42 80t 68	46 47 47 51 47 37 27 28 28	Player 1. Charlie Hennigan 2. Charlie Hennigan 3. Bill Groman 4. Derrick Mason 5. Drew Bennett 6. Haywood Jeffires 7. Tim Smith 8. Bill Groman 9. Drew Hill	Year 1961 1964 1960 2003 2004 1991 1983 1961 1985	82 101 72 95 80 100 83 50 64	Yds 1,746 1,546 1,473 1,303 1,247 1,181 1,176 1,175 1,169	Avg 21.3 15.3 20.5 13.7 15.6 11.8 14.2 23.5 18.3	80 53 - 50t 48t 44 47t 80 57t	12 8 12 8 11 7 6 17	
Player 1. Ernest Givins 2. Drew Hill 3. Ken Burrough 4. Charlie Hennigan 5. Haywood Jeffires 6. Derrick Mason 7. Frank Wycheck 8. Nate Washington 9. Delanie Walker 10. Drew Bennett	Years 1986-94 1985-91 1971-81 1960-66 1987-95 1997-04 1995-03 2009-14 2013-19 2001-06	No 542 480 408 410 515 453 482 307 381 273	7,935 7,477 6,906 6,823 6,119 6,114 4,958 4,591 4,423 4,033	Avg 14.6 15.6 16.9 16.6 11.9 13.5 10.3 15.0 11.6 14.8	83t 81t 85t 83 87t 71t 42 80t 68 55t	46 47 47 51 47 37 27 28 28 28	Player 1. Charlie Hennigan 2. Charlie Hennigan 3. Bill Groman 4. Derrick Mason 5. Drew Bennett 6. Haywood Jeffires 7. Tim Smith 8. Bill Groman 9. Drew Hill 10. Derrick Mason	Year 1961 1964 1960 2003 2004 1991 1983 1961 1985 2004	82 101 72 95 80 100 83 50 64	Yds 1,746 1,546 1,473 1,303 1,247 1,181 1,176 1,175 1,169 1,168	Avg 21.3 15.3 20.5 13.7 15.6 11.8 14.2 23.5 18.3 12.2	80 53 - 50t 48t 44 47t 80 57t 37t	12 8 12 8 11 7 6 17 9	
Player 1. Ernest Givins 2. Drew Hill 3. Ken Burrough 4. Charlie Hennigan 5. Haywood Jeffires 6. Derrick Mason 7. Frank Wycheck 8. Nate Washington 9. Delanie Walker 10. Drew Bennett 11. Curtis Duncan	Years 1986-94 1985-91 1971-81 1960-66 1987-95 1997-04 1995-03 2009-14 2013-19 2001-06 1987-93	No 542 480 408 410 515 453 482 307 381 273 322	7,935 7,477 6,906 6,823 6,119 6,114 4,958 4,591 4,423 4,033 3,935	14.6 15.6 16.9 16.6 11.9 13.5 10.3 15.0 11.6 14.8 12.2	83t 81t 85t 83 87t 71t 42 80t 68 55t 72	46 47 47 51 47 37 27 28 28 25 20	Player 1. Charlie Hennigan 2. Charlie Hennigan 3. Bill Groman 4. Derrick Mason 5. Drew Bennett 6. Haywood Jeffires 7. Tim Smith 8. Bill Groman 9. Drew Hill 10. Derrick Mason 11. Drew Hill	Year 1961 1964 1960 2003 2004 1991 1983 1961 1985 2004 1988	82 101 72 95 80 100 83 50 64 96 72	Yds 1,746 1,546 1,473 1,303 1,247 1,181 1,176 1,175 1,169 1,168 1,141	21.3 15.3 20.5 13.7 15.6 11.8 14.2 23.5 18.3 12.2 15.8	80 53 - 50t 48t 44 47t 80 57t 37t 57t	12 8 12 8 11 7 6 17 9 7	
Player 1. Ernest Givins 2. Drew Hill 3. Ken Burrough 4. Charlie Hennigan 5. Haywood Jeffires 6. Derrick Mason 7. Frank Wycheck 8. Nate Washington 9. Delanie Walker 10. Drew Bennett 11. Curtis Duncan 12. Chris Sanders	Years 1986-94 1985-91 1971-81 1960-66 1987-95 1997-04 1995-03 2009-14 2013-19 2001-06 1987-93 1995-01	No 542 480 408 410 515 453 482 307 381 273 322 177	Yds 7,935 7,477 6,906 6,823 6,119 6,114 4,958 4,591 4,423 4,033 3,935 3,285	14.6 15.6 16.9 16.6 11.9 13.5 10.3 15.0 11.6 14.8 12.2 18.6	83t 81t 85t 83 87t 71t 42 80t 68 55t 72 83t	46 47 47 51 47 37 27 28 28 25 20	Player 1. Charlie Hennigan 2. Charlie Hennigan 3. Bill Groman 4. Derrick Mason 5. Drew Bennett 6. Haywood Jeffires 7. Tim Smith 8. Bill Groman 9. Drew Hill 10. Derrick Mason 11. Drew Hill Tim Smith	Year 1961 1964 1960 2003 2004 1991 1983 1961 1985 2004 1988 1984	82 101 72 95 80 100 83 50 64 96 72 69	Yds 1,746 1,546 1,473 1,303 1,247 1,181 1,176 1,175 1,169 1,168 1,141 1,141	21.3 15.3 20.5 13.7 15.6 11.8 14.2 23.5 18.3 12.2 15.8 16.5	80 53 - 50t 48t 44 47t 80 57t 37t 57t 75t	12 8 12 8 11 7 6 17 9 7 10 4	
Player 1. Ernest Givins 2. Drew Hill 3. Ken Burrough 4. Charlie Hennigan 5. Haywood Jeffires 6. Derrick Mason 7. Frank Wycheck 8. Nate Washington 9. Delanie Walker 10. Drew Bennett 11. Curtis Duncan 12. Chris Sanders 13. Kendall Wright	Years 1986-94 1985-91 1971-81 1960-66 1987-95 1997-04 1995-03 2009-14 2013-19 2001-06 1987-93 1995-01 2012-16	No 542 480 408 410 515 453 482 307 381 273 322 177 280	Yds 7,935 7,477 6,906 6,823 6,119 6,114 4,958 4,591 4,423 4,033 3,935 3,285 3,244	14.6 15.6 16.9 16.6 11.9 13.5 10.3 15.0 11.6 14.8 12.2 18.6 11.6	83t 81t 85t 83 87t 71t 42 80t 68 55t 72 83t 52t	46 47 47 51 47 37 27 28 28 25 20 17	Player 1. Charlie Hennigan 2. Charlie Hennigan 3. Bill Groman 4. Derrick Mason 5. Drew Bennett 6. Haywood Jeffires 7. Tim Smith 8. Bill Groman 9. Drew Hill 10. Derrick Mason 11. Drew Hill Tim Smith 13. Charley Frazier	Year 1961 1964 1960 2003 2004 1991 1983 1961 1985 2004 1988 1984 1966	82 101 72 95 80 100 83 50 64 96 72 69 57	Yds 1,746 1,546 1,473 1,303 1,247 1,181 1,176 1,175 1,169 1,168 1,141 1,141 1,129	21.3 15.3 20.5 13.7 15.6 11.8 14.2 23.5 18.3 12.2 15.8 16.5 19.8	80 53 - 50t 48t 44 47t 80 57t 37t 57t 75t 79	12 8 12 8 11 7 6 17 9 7 10 4 12	
Player 1. Ernest Givins 2. Drew Hill 3. Ken Burrough 4. Charlie Hennigan 5. Haywood Jeffires 6. Derrick Mason 7. Frank Wycheck 8. Nate Washington 9. Delanie Walker 10. Drew Bennett 11. Curtis Duncan 12. Chris Sanders 13. Kendall Wright 14. Tim Smith	Years 1986-94 1985-91 1971-81 1960-66 1987-95 1997-04 1995-03 2009-14 2013-19 2001-06 1987-93 1995-01 2012-16 1980-86	No 542 480 408 410 515 453 482 307 381 273 322 177 280 206	Yds 7,935 7,477 6,906 6,823 6,119 6,114 4,958 4,591 4,423 4,033 3,935 3,285 3,244 3,107	14.6 15.6 16.9 16.6 11.9 13.5 10.3 15.0 11.6 14.8 12.2 18.6 11.6 15.1	83t 81t 85t 83 87t 71t 42 80t 68 55t 72 83t 52t 75t	46 47 47 51 47 37 27 28 28 25 20 17 18	Player 1. Charlie Hennigan 2. Charlie Hennigan 3. Bill Groman 4. Derrick Mason 5. Drew Bennett 6. Haywood Jeffires 7. Tim Smith 8. Bill Groman 9. Drew Hill 10. Derrick Mason 11. Drew Hill Tim Smith 13. Charley Frazier 14. Derrick Mason	Year 1961 1964 1960 2003 2004 1991 1983 1961 1985 2004 1988 1984 1966 2001	82 101 72 95 80 100 83 50 64 96 72 69 57	Yds 1,746 1,546 1,473 1,303 1,247 1,181 1,176 1,175 1,169 1,168 1,141 1,141 1,129 1,128	21.3 15.3 20.5 13.7 15.6 11.8 14.2 23.5 18.3 12.2 15.8 16.5 19.8 15.5	80 53 - 50t 48t 44 47t 80 57t 37t 57t 75t 79 71t	12 8 12 8 11 7 6 17 9 7 10 4 12 9	
Player 1. Ernest Givins 2. Drew Hill 3. Ken Burrough 4. Charlie Hennigan 5. Haywood Jeffires 6. Derrick Mason 7. Frank Wycheck 8. Nate Washington 9. Delanie Walker 10. Drew Bennett 11. Curtis Duncan 12. Chris Sanders 13. Kendall Wright 14. Tim Smith 15. Charley Frazier	Years 1986-94 1985-91 1971-81 1960-66 1987-95 1997-04 1995-03 2009-14 2013-19 2001-06 1987-93 1995-01 2012-16 1980-86 1962-68	No 542 480 408 410 515 453 482 307 381 273 322 177 280 206 179	Yds 7,935 7,477 6,906 6,823 6,119 6,114 4,958 4,591 4,423 4,033 3,935 3,285 3,244 3,107 3,060	14.6 15.6 16.9 16.6 11.9 13.5 10.3 15.0 11.6 14.8 12.2 18.6 11.6 15.1 17.1	83t 81t 85t 83 87t 71t 42 80t 68 55t 72 83t 52t 75t 80	46 47 47 51 47 37 27 28 28 25 20 17 18 12	Player 1. Charlie Hennigan 2. Charlie Hennigan 3. Bill Groman 4. Derrick Mason 5. Drew Bennett 6. Haywood Jeffires 7. Tim Smith 8. Bill Groman 9. Drew Hill 10. Derrick Mason 11. Drew Hill Tim Smith 13. Charley Frazier 14. Derrick Mason 15. Drew Hill	Year 1961 1964 1960 2003 2004 1991 1983 1961 1985 2004 1988 1984 1966 2001 1986	82 101 72 95 80 100 83 50 64 96 72 69 57 73 65	Yds 1,746 1,546 1,473 1,303 1,247 1,181 1,176 1,175 1,169 1,168 1,141 1,141 1,129 1,128 1,112	21.3 15.3 20.5 13.7 15.6 11.8 14.2 23.5 18.3 12.2 15.8 16.5 19.8 15.5 17.1	80 53 - 50t 48t 44 47t 80 57t 37t 57t 75t 79 71t 81t	12 8 12 8 11 7 6 17 9 7 10 4 12 9 5	
Player 1. Ernest Givins 2. Drew Hill 3. Ken Burrough 4. Charlie Hennigan 5. Haywood Jeffires 6. Derrick Mason 7. Frank Wycheck 8. Nate Washington 9. Delanie Walker 10. Drew Bennett 11. Curtis Duncan 12. Chris Sanders 13. Kendall Wright 14. Tim Smith 15. Charley Frazier 16. Bill Groman	Years 1986-94 1985-91 1971-81 1960-66 1987-95 1997-04 1995-03 2009-14 2013-19 2001-06 1987-93 1995-01 2012-16 1980-86 1962-68 1960-62	No 542 480 408 410 515 453 482 307 381 273 322 177 280 206 179 143	7,935 7,477 6,906 6,823 6,119 6,114 4,958 4,591 4,423 4,033 3,935 3,285 3,244 3,107 3,060 2,976	14.6 15.6 16.9 16.6 11.9 13.5 10.3 15.0 11.6 14.8 12.2 18.6 11.6 15.1 17.1 20.8	83t 81t 85t 83 87t 71t 42 80t 68 55t 72 83t 52t 75t 80 80	46 47 47 51 47 37 27 28 28 25 20 17 18 12 22 32	Player 1. Charlie Hennigan 2. Charlie Hennigan 3. Bill Groman 4. Derrick Mason 5. Drew Bennett 6. Haywood Jeffires 7. Tim Smith 8. Bill Groman 9. Drew Hill 10. Derrick Mason 11. Drew Hill Tim Smith 13. Charley Frazier 14. Derrick Mason 15. Drew Hill 16. Drew Hill	Year 1961 1964 1960 2003 2004 1991 1983 1961 1985 2004 1988 1984 1966 2001 1986 1991	82 101 72 95 80 100 83 50 64 96 72 69 57 73 65 90	Yds 1,746 1,546 1,473 1,303 1,247 1,181 1,176 1,175 1,169 1,168 1,141 1,141 1,129 1,128 1,112 1,109	21.3 15.3 20.5 13.7 15.6 11.8 14.2 23.5 18.3 12.2 15.8 16.5 19.8 15.5 17.1 12.3	80 53 - 50t 48t 44 47t 80 57t 37t 57t 75t 79 71t 81t 61t	12 8 12 8 11 7 6 17 9 7 10 4 12 9 5 4	
Player 1. Ernest Givins 2. Drew Hill 3. Ken Burrough 4. Charlie Hennigan 5. Haywood Jeffires 6. Derrick Mason 7. Frank Wycheck 8. Nate Washington 9. Delanie Walker 10. Drew Bennett 11. Curtis Duncan 12. Chris Sanders 13. Kendall Wright 14. Tim Smith 15. Charley Frazier 16. Bill Groman 17. Corey Davis	Years 1986-94 1985-91 1971-81 1960-66 1987-95 1997-04 1995-03 2009-14 2013-19 2001-06 1987-93 1995-01 2012-16 1980-86 1962-68 1960-62 2017-20	No 542 480 408 410 515 453 482 307 381 273 322 177 280 206 179 143 207	7,935 7,477 6,906 6,823 6,119 6,114 4,958 4,591 4,423 4,033 3,935 3,285 3,244 3,107 3,060 2,976 2,851	14.6 15.6 16.9 16.6 11.9 13.5 10.3 15.0 11.6 14.8 12.2 18.6 11.6 15.1 17.1 20.8 13.8	83t 81t 85t 83 87t 71t 42 80t 68 55t 72 83t 52t 75t 80 80 75t	46 47 47 51 47 37 27 28 28 25 20 17 18 12 22 32 11	Player 1. Charlie Hennigan 2. Charlie Hennigan 3. Bill Groman 4. Derrick Mason 5. Drew Bennett 6. Haywood Jeffires 7. Tim Smith 8. Bill Groman 9. Drew Hill 10. Derrick Mason 11. Drew Hill Tim Smith 13. Charley Frazier 14. Derrick Mason 15. Drew Hill 16. Drew Hill 17. Delanie Walker	Year 1961 1964 1960 2003 2004 1991 1983 1961 1985 2004 1988 1984 1966 2001 1986 1991 2015	82 101 72 95 80 100 83 50 64 96 72 69 57 73 65 90	Yds 1,746 1,546 1,473 1,303 1,247 1,181 1,176 1,175 1,169 1,168 1,141 1,141 1,129 1,128 1,112 1,109 1,088	21.3 15.3 20.5 13.7 15.6 11.8 14.2 23.5 18.3 12.2 15.8 16.5 19.8 15.5 17.1 12.3 11.6	80 53 - 50t 48t 44 47t 80 57t 37t 57t 75t 79 71t 81t 61t	12 8 12 8 11 7 6 17 9 7 10 4 12 9 5 4 6	
Player 1. Ernest Givins 2. Drew Hill 3. Ken Burrough 4. Charlie Hennigan 5. Haywood Jeffires 6. Derrick Mason 7. Frank Wycheck 8. Nate Washington 9. Delanie Walker 10. Drew Bennett 11. Curtis Duncan 12. Chris Sanders 13. Kendall Wright 14. Tim Smith 15. Charley Frazier 16. Bill Groman 17. Corey Davis 18. Alvin Reed	Years 1986-94 1985-91 1971-81 1960-66 1987-95 1997-04 1995-03 2009-14 2013-19 2001-06 1987-93 1995-01 2012-16 1980-86 1962-68 1960-62 2017-20 1967-72	No 542 480 408 410 515 453 482 307 381 273 322 177 280 206 179 143 207 199	7,935 7,477 6,906 6,823 6,119 6,114 4,958 4,591 4,423 4,033 3,935 3,285 3,244 3,107 3,060 2,976 2,851 2,818	14.6 15.6 16.9 16.6 11.9 13.5 10.3 15.0 11.6 14.8 12.2 18.6 11.6 15.1 17.1 20.8 13.8 14.2	83t 81t 85t 83 87t 71t 42 80t 68 55t 72 83t 52t 75t 80 80 75t 60	46 47 47 51 47 37 27 28 28 25 20 17 18 12 22 32 11	Player 1. Charlie Hennigan 2. Charlie Hennigan 3. Bill Groman 4. Derrick Mason 5. Drew Bennett 6. Haywood Jeffires 7. Tim Smith 8. Bill Groman 9. Drew Hill 10. Derrick Mason 11. Drew Hill Tim Smith 13. Charley Frazier 14. Derrick Mason 15. Drew Hill 16. Drew Hill 17. Delanie Walker 18. Kendall Wright	Year 1961 1964 1960 2003 2004 1991 1983 1961 1985 2004 1988 1984 1966 2001 1986 1991 2015 2013	82 101 72 95 80 100 83 50 64 96 72 69 57 73 65 90 94	Yds 1,746 1,546 1,473 1,303 1,247 1,181 1,176 1,175 1,169 1,168 1,141 1,141 1,129 1,128 1,112 1,109 1,088 1,079	21.3 15.3 20.5 13.7 15.6 11.8 14.2 23.5 18.3 12.2 15.8 16.5 19.8 15.5 17.1 12.3 11.6 11.5	80 53 - 50t 48t 44 47t 80 57t 37t 57t 75t 79 71t 81t 61t 45	12 8 12 8 11 7 6 17 9 7 10 4 12 9 5 4 6 2	
Player 1. Ernest Givins 2. Drew Hill 3. Ken Burrough 4. Charlie Hennigan 5. Haywood Jeffires 6. Derrick Mason 7. Frank Wycheck 8. Nate Washington 9. Delanie Walker 10. Drew Bennett 11. Curtis Duncan 12. Chris Sanders 13. Kendall Wright 14. Tim Smith 15. Charley Frazier 16. Bill Groman 17. Corey Davis	Years 1986-94 1985-91 1971-81 1960-66 1987-95 1997-04 1995-03 2009-14 2013-19 2001-06 1987-93 1995-01 2012-16 1980-86 1962-68 1960-62 2017-20	No 542 480 408 410 515 453 482 307 381 273 322 177 280 206 179 143 207	7,935 7,477 6,906 6,823 6,119 6,114 4,958 4,591 4,423 4,033 3,935 3,285 3,244 3,107 3,060 2,976 2,851	14.6 15.6 16.9 16.6 11.9 13.5 10.3 15.0 11.6 14.8 12.2 18.6 11.6 15.1 17.1 20.8 13.8	83t 81t 85t 83 87t 71t 42 80t 68 55t 72 83t 52t 75t 80 80 75t	46 47 47 51 47 37 27 28 28 25 20 17 18 12 22 32 11	Player 1. Charlie Hennigan 2. Charlie Hennigan 3. Bill Groman 4. Derrick Mason 5. Drew Bennett 6. Haywood Jeffires 7. Tim Smith 8. Bill Groman 9. Drew Hill 10. Derrick Mason 11. Drew Hill Tim Smith 13. Charley Frazier 14. Derrick Mason 15. Drew Hill 16. Drew Hill 17. Delanie Walker	Year 1961 1964 1960 2003 2004 1991 1983 1961 1985 2004 1988 1984 1966 2001 1986 1991 2015	82 101 72 95 80 100 83 50 64 96 72 69 57 73 65 90	Yds 1,746 1,546 1,473 1,303 1,247 1,181 1,176 1,175 1,169 1,168 1,141 1,141 1,129 1,128 1,112 1,109 1,088	21.3 15.3 20.5 13.7 15.6 11.8 14.2 23.5 18.3 12.2 15.8 16.5 19.8 15.5 17.1 12.3 11.6	80 53 - 50t 48t 44 47t 80 57t 37t 57t 75t 79 71t 81t 61t	12 8 12 8 11 7 6 17 9 7 10 4 12 9 5 4 6	

CAREER	SCORING
---------------	----------------

					. — —				
Player	Years	TD	Rush	Rec	Ret	XPM	FGM	2PT	Points Points
1. Al Del Greco	1991-00	0	0	0	0	322	246	0	1,060
Rob Bironas	2005-13	0	0	0	0	315	239	0	1,032
George Blanda	1960-66	4	4	0	0	301	91	0	598
Tony Zendejas	1985-90	0	0	0	0	197	117	0	548
Ryan Succop	2014-19	0	0	0	0	178	117	0	529
Eddie George	1996-03	74	64	10	0	0	0	3	450
Earl Campbell	1978-84	73	73	0	0	0	0	0	438
8. Derrick Henry	2016-21	68	65	3	0	0	0	2	412
Toni Fritsch	1977-81	0	0	0	0	149	81	0	392
10. Chris Johnson	2008-13	58	50	8	0	0	0	1	350
11. Skip Butler	1972-77	0	0	0	0	122	70	0	332
12. Charlie Hennigan	1960-66	51	0	51	0	0	0	0	306
13. Ken Burrough	1971-81	48	1	47	0	0	0	0	288
Ernest Givins	1986-94	48	1	46	1	0	0	0	288
Haywood Jeffires	1987-95	47	0	47	0	0	0	3	288
16. Drew Hill	1985-91	47	0	47	0	0	0	0	282
17. Derrick Mason	1997-04	40	0	37	3	0	0	1	242
18. Steve McNair	1995-05	36	36	0	0	0	0	3	222
19. Lorenzo White	1988-94	36	29	6	1	0	0	0	216
20. Billy Cannon	1960-63	35	14	20	1	0	0	1	212

ALL-TIME TEAM LEADERS BY CATEGORY

		SEASON SCORING							
Player	Year	TD	Rush	Rec	Ret	XPM	FGM	2PT	Points
Ryan Succop	2017	0	0	0	0	31	35	0	136
Al Del Greco	1998	0	0	0	0	28	36	0	136
Rob Bironas	2007	0	0	0	0	28	35	0	133
Al Del Greco	1996	0	0	0	0	35	32	0	131
Rob Bironas	2008	0	0	0	0	40	29	0	127
Al Del Greco	1993	0	0	0	0	39	29	0	126
Gary Anderson	2003	0	0	0	0	42	27	0	123
8. Rob Bironas	2011	0	0	0	0	34	29	0	121
Rob Bironas	2009	0	0	0	0	37	27	0	118
Al Del Greco	2000	0	0	0	0	37	27	0	118
11. Rob Bironas	2013	0	0	0	0	41	25	0	116
12. George Blanda	1960	4	4	0	0	46	15	0	115
Tony Zendejas	1989	0	0	0	0	40	25	0	115
14. Earl Campbell	1979	19	19	0	0	0	0	0	114
Al Del Greco	1995	0	0	0	0	33	27	0	114
Tony Zendejas	1988	0	0	0	0	48	22	0	114
17. Al Del Greco	1997	0	0	0	0	32	27	0	113
18. George Blanda	1961	0	0	0	0	64	16	0	112
19. Joe Nedney	2002	0	0	0	0	36	25	0	111
20. Rob Bironas	2012	0	0	0	0	35	25	0	110
Rob Bironas	2010	0	0	0	0	38	24	0	110

CAREER I	SEASON	KICK	OFF R	ETURI	NS (A)	/G.)							
Player	Years	No	Yds	` Avg	Lģ	TD	Player	Year	No	Yds	Avg	Ĺg	TD
Bobby Jancik	1962-67	158	4,185	26.5	61	0	Darius Jennings	2018	22	698	31.7	94t	1
Derrick Mason	1997-04	156	3,496	22.4	101t	1	2. Ken Hall	1960	19	594	31.3	104t	1
Carl Roaches	1980-84	150	3,276	21.8	97t	2	3. Bobby Jancik	1962	24	726	30.3	61	0
Billy Johnson	1974-80	121	2,902	24.0	81t	2	Bobby Jancik	1963	45	1,317	29.3	53	0
Marc Mariani	2010-13,16	118	2,838	24.1	98t	1	Chris Carr	2008	35	984	28.1	52	0
Mel Gray	1995-97	111	2,592	23.4	88	0	Carl Roaches	1981	28	769	27.5	96t	1
7. Adam Jones	2005-06	63	1,648	26.2	85	0	7. Billy Johnson	1974	29	785	27.1	67	0
Zeke Moore	1967-77	64	1,618	25.3	92t	1	8. Derrick Mason	2000	42	1,132	27.0	66	0
9. Darius Reynaud	2012-13	68	1,595	23.5	105t	1	Bob Gresham	1973	27	723	26.8	103t	1
10. Willie Drewrey	1985-93	75	1,581	21.1	50	0	10. Adam Jones	2005	43	1,127	26.2	85	0
11. Allen Pinkett	1986-91	80	1,577	19.7	48	0	11. Linzy Cole	1971	32	834	26.1	45	0
12. Jerry LeVias	1969-70	64	1,538	24.0	87	0	12. Adam Jones	2006	20	521	26.1	70	0
13. Bobby Wade	2005-06	50	1,194	23.9	48	0	13. Bobby Jancik	1966	34	875	25.7	53	0
14. Billy Cannon	1960-63	46	1,186	25.8	88t	1	14. Steve Brown	1983	31	795	25.6	93t	1
15. Leonard Harris	1987-93	53	1,130	21.3	63	0	15. Marc Mariani	2010	60	1,530	25.5	98t	1
16. Leon Washington	2013-14	47	1,219	25.9	95	0	16. Billy Johnson	1977	25	630	25.2	76t	1
17. Chris Carr	2008	35	984	28.1	52	0	17. Alvin Haymond	1973	28	703	25.1	47	0
18. Mike Archie	1996-98	46	961	20.9	50	0	18. Jerry Le Vias	1969	38	940	24.7	87	0
19. Bob Gresham	1973-74	36	903	25.1	103t	1	19. Willie Drewrey	1985	26	642	24.7	50	0
20. Willie Tullis	1981-84	38	886	23.3	95t	1	20. Zeke Moore	1968	32	787	24.6	45	0

CAREER PUNT RETURNS (YARDS)								SEASON PUNT RETURNS (AVG.)							
Player	Years	No	FC	Yds	Avg	Ĺg	TD	Player	Year	No	FC	Yds	Avg	Ĺg	TD
 Billy Johnson 	1974-80	155	21	2,040	13.2	87t	5	Billy Johnson	1977	35	8	539	15.4	87t	2
Derrick Mason	1997-04	182	94	1,590	8.7	69t	2	Billy Johnson	1975	40	1	612	15.3	83t	3
Carl Roaches	1980-84	151	31	1,095	7.3	68	0	3. Billy Johnson	1974	30	3	409	13.6	49	0
 Marc Mariani 	2010-13,16	102	57	1,054	10.3	87t	2	Darius Reynaud	2012	31	17	410	13.2	81t	2
Willie Drewrey	1985-93	104	45	771	7.4	25	0	Derrick Mason	2000	51	17	662	13.0	69t	1
Adam Jones	2005-06	63	11	712	11.3	90t	4	6. Adam Jones	2006	34	3	440	12.9	90t	3
Mel Gray	1995-97	69	45	652	9.4	40	0	7. Marc Mariani	2010	27	17	329	12.2	87t	1
Bobby Jancik	1962-67	67	-	647	9.7	82	1	Justin McCareins	2003	29	17	330	11.4	58t	1
Darius Reynaud	2012-13	49	25	545	11.1	81t	2	Marc Mariani	2011	46	18	490	10.7	79t	1
10. Jerry LeVias	1969-70	60	19	505	8.4	46	0	10. Billy Johnson	1976	38	9	403	10.6	46	0
Kenny Johnson	1986-89	73	32	488	6.7	26	0	11. Mel Gray	1995	30	20	303	10.1	20	0
12. Adoree' Jackson	2017-20	53	19	464	8.8	46	0	12. Chris Carr	2008	32	20	323	10.1	44	0
13. Justin McCareins	2001-08	37	21	403	10.9	58t	1	13. Chris Davis	2007	31	12	293	9.5	39	0
14. Ernest Givins	1986-94	56	-	397	7.1	78t	1	14. Adam Jones	2005	29	8	272	9.4	52t	1
15.Larry Carwell	1967-68	36	6	381	10.6	54	0	15. Mel Gray	1996	22	15	205	9.3	40	0
Dexter McCluster	2014-15	46	29	372	8.1	48	0	Adoree' Jackson	2018	16	9	148	9.3	26	0
17. Fred Glick	1961-66	44	-	326	7.4	-	0	17. Dexter McCluster	2015	24	15	217	9.0	37	0
18. Chris Carr	2008	32	20	323	10.1	44	0	18. Fred Glick	1963	19	-	171	9.0	22	0
19. Chris Davis	2007-08	33	13	299	9.1	39	0	19. Willie Drewrey	1985	24	10	215	9.0	23	0
20. Ken Houston	1967-72	45	12	252	5.6	33	0	20. Derrick Mason	1999	26	15	225	8.7	65t	1

ALL-TIME TEAM LEADERS BY CATEGORY

			C	AREER	PUNTII	NG (PI	JNTS)		
Player	Years	Punt	Blk	Yds	Avg	TÈ	In20 [*]	Lg	NetAvg
1. Brett Kern	2009-21	910	5	41,729	45.9	47	367	79	40.8
Craig Hentrich	1998-09	861	1	36,926	42.9	95	295	78	37.2
Jim Norton	1960-68	522	7	21,961	42.1	-	-	79	-
 Cliff Parsley 	1977-82	431	3	17,136	39.8	33	85	62	32.3
Dan Pastorini	1971-79	316	1	12,530	39.7	-	-	74	-
Greg Montgomery	1988-93	310	6	13,529	43.6	35	74	77	36.6
Lee Johnson	1985-87	212	0	8,739	41.2	20	53	66	35.1
8. John James	1982-84	198	1	7,878	39.8	15	36	56	32.4
Rich Camarillo	1994-95	173	1	7,280	42.1	17	61	60	35.7
10. Reggie Roby	1996-97	140	1	6,022	43.0	8	50	68	36.7

SEASON	PUNTING	(AVERAGE)

Player	Year	Punt	Blk	Yds	Avg	TB	In20	Lg	NetAvg
1. Brett Kern	2017	75	0	3,728	49.7	5	28	74	44.6
2. Brett Kern	2012	81	2	3,855	47.6	5	30	71	40.4
3. Brett Kern	2015	88	0	4,175	47.4	1	34	61	40.3
Craig Hentrich	1998	69	0	3,258	47.2	11	18	71	39.2
5. Brett Kern	2019	78	0	3,672	47.1	2	37	70	43.1
Brett Kern	2018	74	1	3,483	47.1	3	39	62	41.7
7. Greg Montgomery	1992	53	2	2,487	46.9	9	14	66	37.3
8. Brett Kern	2014	88	1	4,118	46.8	7	28	79	40.8
9. Brett Kern	2020	37	0	1,695	45.8	3	22	66	41.5
10 Grea Montgomery	1993	54	0	2 462	45.6	5	13	77	39 1

CAREER I	NTERCEP'	TIONS
		110110

9/11/		–	 : :::	9110		
Player	Years	No	Yds	Avg	Lg	TD
1. Jim Norton	1960-68	45	592	13.2	56	1
Cris Dishman	1988-96	31	348	11.2	43	1
Fred Glick	1961-66	30	390	13.0	45	1
Tony Banfield	1960-65	27	224	8.3	58	0
W.K. Hicks	1964-69	27	457	16.9	62	0
Darryll Lewis	1991-98	27	540	20.0	98t	5
Mike Reinfeldt	1976-83	26	375	14.4	39	0
Michael Griffin	2007-15	25	328	13.1	83t	1
Ken Houston	1967-72	25	650	26.0	78	9
10. Zeke Moore	1967-77	24	444	18.5	74	2
11. Kevin Byard	2016-21	23	276	12.0	33	1
Willie Alexander	1971-79	23	379	16.5	95t	1
Samari Rolle	1998-04	23	349	15.2	81t	1
14. Marcus Robertson	1991-00	22	428	19.5	69	0
15. Gregg Bingham	1973-84	21	279	13.3	54	0
16. Keith Bulluck	2000-09	19	192	10.1	35	1
Miller Farr	1967-69	19	416	21.9	67	5
18. Steve Brown	1983-90	18	264	14.7	44t	1
19. Andre Dyson	2001-04	16	260	16.3	51t	3
Bubba McDowell	1989-94	16	190	11.9	26t	1
Chris Hope	2006-11	16	266	16.6	61t	1

SEASON INTERCEPTIONS

OLA	COIT		<u> </u>	0110		
Player	Year	No	Yds	Avg	Lg	TD
Fred Glick	1963	12	180	15.0	45	1
Mike Reinfeldt	1979	12	205	17.1	39	0
Miller Farr	1967	10	264	26.4	67	3
4. W.K. Hicks	1965	9	156	17.3	31	0
Ken Houston	1971	9	220	24.4	48t	4
Jim Norton	1961	9	150	16.7	36	0
7. Kevin Byard	2017	8	130	16.3	33	0
Tony Banfield	1961	8	136	17.0	58	0
Pete Jaquess	1964	8	141	17.6	98t	1
Richard Johnson	1990	8	100	12.5	35	1
Jim Norton	1962	8	75	9.4	36	0
12. Tony Banfield	1963	7	21	3.0	14	0
Michael Griffin	2008	7	172	24.6	83t	1
Jim Norton	1965	7	52	7.4	18	0
Marcus Robertson	1993	7	137	19.6	69	0
Samari Rolle	2000	7	140	20.0	81t	1
Jack Tatum	1980	7	100	14.3	35	0
18.(15 tied with 6)						

CAREER SACKS

Pla	ayer	Years	No
1.	Elvin Bethea	1968-83	105.0
2.	Ray Childress	1985-95	75.5
3.	Jesse Baker	1979-87	66.0
4.	William Fuller	1986-93	59.0
5.	Sean Jones	1988-93	57.5
6.	Jevon Kearse	1999-03, 08-09	52.0
7.	Jurrell Casey	2011-19	51.0
8.	Robert Brazile	1975-84	48.0
9.	Ted Washington	1973-82	45.0
10	Derrick Morgan	2010-18	44.5
11.	Kyle Vanden Bosch	2005-09	38.5
12	.Curley Culp	1974-80	31.0

SEASON SACKS

	U	
ayer	Year	No
Elvin Bethea	1973	17.0
Jesse Baker	1979	15.5
William Fuller	1991	15.0
Elvin Bethea	1976	14.5
Jevon Kearse	1999	14.5
Elvin Bethea	1971	13.0
Ray Childress	1992	13.0
Sean Jones	1993	13.0
Jason Babin	2010	12.5
Sean Jones	1990	12.5
Kyle Vanden Bosch	2005	12.5
	Elvin Bethea Ray Childress Sean Jones Jason Babin Sean Jones	Elvin Bethea 1973 Jesse Baker 1979 William Fuller 1991 Elvin Bethea 1976 Jevon Kearse 1999 Elvin Bethea 1971 Ray Childress 1992 Sean Jones 1993 Jason Babin 2010 Sean Jones 1990

ALL-TIME TEAM LEADERS BY CATEGORY

CAREE	R TACKLES	S (SINCE 1974)		SEASON TACKLES (SINCE 1974)				
Player	Years	<u>No</u>	Pla	ayer	Year	<u>No</u>		
 Gregg Bingham 	1973-84	1,970	1.	Gregg Bingham	1978	223		
Robert Brazile	1975-84	1,281	2.	Gregg Bingham	1980	212		
Keith Bulluck	2000-09	1,265	3.	Gregg Bingham	1974	206		
Michael Griffin	2007-15	912	4.	Gregg Bingham	1979	203		
Ted Washington	1973-82	907	5.	John Grimsley	1986	199		
6. Al Smith	1987-96	877	6.	Robert Abraham	1984	198		
John Grimsley	1984-90	836	7.	Gregg Bingham	1976	191		
8. Blaine Bishop	1993-01	788	8.	Gregg Bingham	1977	190		
Ray Childress	1985-95	784	9.	Gregg Bingham	1975	185		
10. Steve Kiner	1974-78	738		Robert Brazile	1978	185		

	YEAR-BY-YEAR LEADERS														
		RUS	HING				PASSING								
Year	Player	Att	Yds	Avg	Lg	TD	Year	Player	Att	Cmp	Yds	Pct	TD	Int	Avg
1960	Billy Cannon	152	644	4.2	39	1	1960	George Blanda	363	169	2,413	46.6	24	22	6.7
1961	Billy Cannon	200	948	4.7	61t	6	1961	George Blanda	362	187	3,330	51.7	36	22	9.2
1962	Charles Tolar	244	1,012	4.1	25	7	1962	George Blanda	418	197	2,810	47.1	27	42	6.7
1963	Charles Tolar	194	659	3.4	33	3	1963	George Blanda	423	224	3,003	52.9	24	25	7.0
1964	Sid Blanks	145	756 500	5.2	91t	6	1964	George Blanda	505	262	3,282	51.9	17	27	6.4
1965 1966	Ode Burrell Ode Burrell	130 122	528 406	4.1	63 45	3 0	1965	George Blanda	442 271	186 122	2,542 1,764	42.1 45.0	20 17	30 21	5.8
1967	Hoyle Granger	236	1,194	3.3 5.1	67t	6	1966 1967	George Blanda Pete Beathard	231	94	1,704	40.7	9	14	6.4 4.8
1968	Hoyle Granger	202	848	4.2	47	7	1967	Pete Beathard	223	105	1,559	47.1	7	16	6.9
1969	Hoyle Granger	186	740	4.0	23	3	1969	Pete Beathard	370	180	2,455	48.6	10	21	6.4
1970	Joe Dawkins	124	517	4.2	49t	2	1970	Charley Johnson	281	144	1,652	51.2	7	12	5.9
1971	Robert Holmes	112	323	2.9	31	4	1971	Dan Pastorini	270	127	1,702	47.0	7	21	6.3
1972	Fred Willis	134	461	3.4	43	0	1972	Dan Pastorini	299	144	1,711	48.2	7	11	5.7
1973	Fred Willis	171	579	3.4	25	4	1973	Dan Pastorini	290	154	1,482	53.1	5	17	5.1
1974	Willie Rodgers	122	413	3.4	20	5	1974	Dan Pastorini	247	140	1,571	56.7	10	10	6.4
1975	Ronnie Coleman	175	790	4.5	46t	5	1975	Dan Pastorini	342	163	2,053	47.7	14	16	6.0
1976	Ronnie Coleman	171	684	4.0	39	2	1976	Dan Pastorini	309	167	1,785	53.5	10	10	5.7
1977	Ronnie Coleman	185	660	3.6	22	5	1977	Dan Pastorini	319	169	1,987	53.0	13	18	6.2
1978	Earl Campbell	302	1,450	4.8	81t	13	1978	Dan Pastorini	368	199	2,473	54.1	16	17	6.7
1979	Earl Campbell	368	1,697	4.6	61t	19	1979	Dan Pastorini	324	163	2,090	50.3	14	18	6.5
1980	Earl Campbell	373	1,934	5.2	55t	13	1980	Ken Stabler	454	293	3,202	64.5	13	28	7.0
1981	Earl Campbell	361	1,376	3.9	43	10	1981	Ken Stabler	285	165	1,988	57.9	14	18	6.9
1982	Earl Campbell Earl Campbell	157 322	538 1,301	3.4 4.0	22 42	2 12	1982 1983	Archie Manning	125 217	66	877 1,375	52.8 57.1	6 8	6 13	7.0 6.3
1983 1984	Larry Moriarty	322 189	785	4.0	42 51	6	1983	Oliver Luck Warren Moon	450	124 259	3,338	57.1 57.6	6 12	13	0.3 7.4
1985	Mike Rozier	133	462	3.5	30	8	1985	Warren Moon	377	200	2,709	53.1	15	19	7.4
1986	Mike Rozier	199	662	3.3	19t	4	1986	Warren Moon	488	256	3,489	52.5	13	26	7.2
1987	Mike Rozier	229	957	4.2	41	3	1987	Warren Moon	368	184	2,806	50.0	21	18	7.6
1988	Mike Rozier	251	1,002	4.0	28	10	1988	Warren Moon	294	160	2,327	54.4	17	8	7.9
1989	Alonzo Highsmith	128	531	4.1	25	4	1989	Warren Moon	464	280	3,631	60.3	23	14	7.8
1990	Lorenzo White	168	702	4.2	22	8	1990	Warren Moon	584	362	4,689	62.0	33	13	8.0
1991	Allen Pinkett	171	720	4.2	32	9	1991	Warren Moon	655	404	4,690	61.7	23	21	7.2
1992	Lorenzo White	265	1,226	4.6	44	7	1992	Warren Moon	346	224	2,521	64.7	18	12	7.3
1993	Gary Brown	195	1,002	5.1	26	6	1993	Warren Moon	520	303	3,485	58.3	21	21	6.7
1994	Lorenzo White	191	757	4.0	33	3	1994	Billy Joe Tolliver	240	121	1,287	50.4	6	7	5.4
1995	Rodney Thomas	251	947	3.8	74t	5	1995	Chris Chandler	356	225	2,460	63.2	17	10	6.9
1996	Eddie George	335	1,368	4.1	76	8	1996	Chris Chandler	320	184	2,099	57.5	16	11	6.6
1997	Eddie George	357	1,399	3.9	30 37t	6	1997	Steve McNair	415	216	2,665	52.0	14	13 10	6.4
1998 1999	Eddie George	348 320	1,294 1,304	3.7 4.1	40	5 9	1998 1999	Steve McNair Steve McNair	492 331	289 187	3,228 2,179	58.7 56.5	15 12	8	6.5 6.6
2000	Eddie George Eddie George	403	1,504	3.7	35t	14	2000	Steve McNair	396	248	2,179	62.6	15	13	7.2
2001	Eddie George	315	939	3.0	27	5	2000	Steve McNair	431	264	3,350	61.3	21	12	7.8
2002	Eddie George	343	1,165	3.4	35	12	2002	Steve McNair	492	301	3,387	61.2	22	15	6.9
2003	Eddie George	312	1,031	3.3	27	5	2003	Steve McNair	400	250	3,215	62.5	24	7	8.0
2004	Chris Brown	220	1,067	4.9	52	6	2004	Billy Volek	357	218	2,486	61.1	18	10	7.0
2005	Chris Brown	224	851	3.8	38t	5	2005	Steve McNair	476	292	3,161	61.3	16	11	6.6
2006	Travis Henry	270	1,211	4.5	70t	7	2006	Vince Young	357	184	2,199	51.5	12	13	6.2
2007	LenDale White	303	1,110	3.7	28	7	2007	Vince Young	382	238	2,546	62.3	9	17	6.7
2008	Chris Johnson	251	1,228	4.9	66t	9	2008	Kerry Collins	415	242	2,676	58.3	12	7	6.5
2009	Chris Johnson	358	2,006	5.6	91t	14	2009	Vince Young	259	152	1,879	58.7	10	7	7.3
2010	Chris Johnson	316	1,364	4.3	76t	11	2010	Kerry Collins	278	160	1,823	57.6	14	8	6.6
2011	Chris Johnson	262	1,047	4.0	48t	4	2011	Matt Hasselbeck	518	319	3,571	61.6	18	14	6.9
2012	Chris Johnson	276	1,243	4.5	94t	6	2012	Jake Locker	314	177	2,176	56.4	10	11	6.9
2013	Chris Johnson	279	1,077	3.9	30t	6	2013	Ryan Fitzpatrick	350	217	2,454	62.0	14	12	7.0
2014 2015	Bishop Sankey Antonio Andrews	<i>15</i> 2 143	<i>569</i> 520	3.7 3.6	22 38	2 3	2014 2015	Zach Mettenberger Marcus Mariota	179 370	107 230	1,412 2,818	59.8 62.2	8 19	7 10	7.9 7.6
2015	DeMarco Murray	293	520 1,287	3.6 4.4	75t	9	2015	Marcus Mariota	451	230 276	2,878 3,426	61.2	26	9	7.6 7.6
2010	Derrick Henry	1 76	744	4.4	75t	5	2010	Marcus Mariota	453	281	3,232	62.0	13	15	7.0
2018	Derrick Henry	215	1,059	4.9	99t	12	2017	Marcus Mariota	331	228	2,528	68.9	11	8	7.6
2019	Derrick Henry	303	1,540	5.1	74t	16	2019	Ryan Tannehill	286	201	2,742	70.3	22	6	9.6
2020	Derrick Henry	378	2,027	5.4	94t	17	2020	Ryan Tannehill	481	315	3,819	65.5	33	7	7.9

YEAR-BY-YEAR LEADERS

	ı	RECI	EIVING						SCO	RING			
Year	Player	No	Yds	Avg	Lg	TD	Year	Player	TD TD	PAT	FG	Tot	
1960	Bill Groman	72	1,473	20.5	80t	12	1960	George Blanda	4	46	15	115	
1961	Charlie Hennigan	82	1,746	21.3	80t	12	1961	George Blanda	0	64	16	112	
1962	Charlie Hennigan	54	867	16.1	75t	8	1962	George Blanda	0	48	11	81	
1963	Charlie Hennigan	61	1,051	17.2	83t	10	1963	George Blanda	0	37	9	64	
1964	Charlie Hennigan	101	1,546	15.3	53t	8	1964	George Blanda	0	38	13	76	
1965	Ode Burrell (RB)	55	650	11.8	52t	4	1965	George Blanda	0	28	11	61	
1966 1967	Charles Frazier	57 31	1,129 300	19.8 9.6	79t 43	12 3	1966	George Blanda	0	39	16	87	
1968	Hoyle Granger (RB) Alvin Reed (TE)	46	747	16.2	60	5 5	1967	John Wittenborn	0	30	14	72	
1969	Alvin Reed (TE)	51	664	13.0	43	2	1968	Wayne Walker	0	26	8	50	
1970	Alvin Reed (TE)	47	604	12.9	34	2	1969	Roy Gerela	0	29	19	86	
1971	Jim Beirne	38	550	14.5	40	1	1970 1971	Roy Gerela	0	23 25	18 16	77 73	
1972	Fred Willis (RB)	45	297	6.6	27	2	1971	Mark Moseley Skip Butler	0	12	16	73 51	
1973	Fred Willis (RB)	57	371	6.5	50	1	1972	Skip Butler	0	15	21	66	
1974	Ken Burrough	36	492	13.7	51	2	1973	Skip Butler	0	29	9	56	
1975	Ken Burrough	53	1,063	20.1	77t	8	1975	Skip Butler	0	31	18	85	
1976	Ken Burrough	51	932	18.2	69	7	1976	Skip Butler	0	24	16	72	
1977	Ken Burrough	43	816	19.0	85t	8	1977	Toni Fritsch	0	19	12	55	
1978	Ken Burrough	47	624	13.3	44	2	1978	Earl Campbell (RB)	13	0	0	78	
1979	Ken Burrough	40	752	18.8	55t	6	1979	Earl Campbell (RB)	19	0	0	114	
1980	Mike Barber (TE)	59	712	12.1	79t	5	1980	Toni Fritsch	0	26	19	83	
1981	Ken Burrough	40	668	16.7	71t	7	1981	Toni Fritsch	0	32	15	77	
1982 1983	Dave Casper (TE) Tim Smith	36 83	573 1,176	15.9 14.2	38 47t	6 6	1982	Dave Casper (TE)	6	0	0	36	
1984	Tim Smith	69	1,170	16.5	75t	4	1983	Florian Kempf	0	33	17	84	
1985	Butch Woolfolk (RB)	80	814	10.3	80t	4	1984	Joe Cooper	0	13	11	46	
1986	Drew Hill	65	1,112	17.1	81t	5	1985	Tony Zendejas	0	29	21	92	
1987	Ernest Givins	53	933	17.6	83t	6	1986	Tony Zendejas	0	28	22	94	
1988	Drew Hill	72	1,141	15.8	57t	10	1987	Tony Zendejas	0	32	20	92	
1989	Drew Hill	66	938	14.2	50	8	1988	Tony Zendejas	0	48	22	114	
1990	Haywood Jeffires	74	1,048	14.2	87t	8	1989	Tony Zendejas	0	40	25	115	
	Drew Hill	74	1,019	13.8	57	5	1990	Lorenzo White (RB)	12	0	0	72	
1991	Haywood Jeffires	100	1,181	11.8	44	7	1991	lan Howfield	0	25	13	64	
1992	Haywood Jeffires	90	913	10.1	47	9	1992	Al Del Greco	0	41	21	104	
1993	Webster Slaughter	77	904	11.7	41	5	1993	Al Del Greco	0	39	29	126	
1994	Webster Slaughter	68	846	12.4	57	2	1994	Al Del Greco	0	18	16	66	
1005	Haywood Jeffires	68	783	11.5	50	6	1995 1996	Al Del Greco Al Del Greco	0	33 35	27 32	114 131	
1995 1996	Haywood Jeffires Frank Wycheck (TE)	61 53	684 511	11.2 9.6	35t 29	8 6	1990	Al Del Greco	0 0	32	32 27	113	
1990	Frank Wycheck (TE)	63	748	11.9	42	4	1997	Al Del Greco	0	28	36	136	
1998	Frank Wycheck (TE)	70	768	11.0	38	2	1999	Al Del Greco	0	43	21	106	
1999	Frank Wycheck (TE)	69	641	9.3	35	2	2000	Al Del Greco	0	37	27	118	
2000	Frank Wycheck (TE)	70	636	9.1	26	4	2001	Joe Nedney	0	34	20	94	
2001	Derrick Mason	73	1,128	15.5	71t	9	2002	Joe Nedney	0	36	25	111	
2002	Derrick Mason	79	1,012	12.8	40	5	2003	Gary Anderson	0	42	27	123	
2003	Derrick Mason	95	1,303	13.7	50t	8	2004	Gary Anderson	0	37	17	88	
2004	Derrick Mason	96	1,168	12.2	37t	7	2005	Rob Bironas	0	30	23	99	
2005	Drew Bennett	58	738	12.7	55t	4	2006	Rob Bironas	0	32	22	98	
2006	Drew Bennett	46	737	16.0	39	3	2007	Rob Bironas	0	28	35	133	
2007	Justin Gage	55	750	13.6	73	2	2008	Rob Bironas	0	40	29	127	
2009	Roydell Williams	55 58	719 561	13.1 9.7	48 44	4	2009	Rob Bironas	0	37	27	118	
2008 2009	Bo Scaife (TE) Chris Johnson (RB)	50 50	503	9.7 10.1	69t	2 2	2010	Rob Bironas	0	38	24	110	
2010	Chris Johnson (RB)	44	245	5.6	25	1	2011	Rob Bironas	0	34	29	121	
2010	Nate Washington	74	1,023	13.8	57	7	2012	Rob Bironas	0	35	25	110	
2012	Kendall Wright	64	626	9.8	38	4	2013	Rob Bironas	0	41	25	116	
2013	Kendall Wright	94	1,079	11.5	45	2	2014	Ryan Succop	0	27	19	84	
2014	Delanie Walker	63	890	14.1	68	4	2015	Ryan Succop	0	29	14	71 105	
2015	Delanie Walker	94	1,088	11.6	61t	6	2016	Ryan Succop	0	39	22	105	
2016	Rishard Matthews	65	945	14.5	60	9	2017	Ryan Succop	0 0	31 28	35 26	136 106	
	Delanie Walker	65	800	12.3	47	7	2018 2019	Ryan Succop		28 0	26 0	106 108	
2017	Delanie Walker	74	807	10.9	42	3	2019	Derrick Henry Derrick Henry	18 17	0	0	108	
2018	Corey Davis	65	891	13.7	51	4	2020	Denick Helliy	17	U	U	104	
2019	A.J. Brown	52	1,051	20.2	91t	8							
2020	A.J. Brown	70	1,075	15.4	73t	11							

YEAR-BY-YEAR LEADERS

	KIC	KOFF	RETU	RNS				Pl	JNT RI	ETURN	NS		
Year	Player	No	Yds	Avg	Lg	TD	Year	Player	No	Yds	Avg	Lg	TD
1960	Ken Hall	19	594	31.3	104t	1	1960	Billy Cannon	4	96	24.0	51	0
1961	Billy Cannon	18	439	24.4	47	0	1961	Billy Cannon	9	70	7.8	20	0
1962	Bobby Jancik	24	726	30.3	61	0	1962	Bobby Jancik	14	164	11.7	21	0
1963	Bobby Jancik	45	1,315	29.3	53	0	1963	Bobby Jancik	13	145	11.2	56	0
1964	Ode Burrell	17	449	26.4	93t	1	1964	Bobby Jancik	14	220	15.7	82t	1
1965	Bobby Jancik	18	430	23.9	43	0	1965	Bobby Jancik	12	85	7.1	25	0
1966	Bobby Jancik	34	875	25.7	53	0	1966	Ode Burrell	8	76	9.5	29	0
1967	Zeke Moore	14	405	28.9	92	1	1967	Larry Carwell	9	154	17.1	54	0
1968	Zeke Moore	32	787	24.6	45	0	1968	Sid Blanks	22	179	8.1	39	0
1969	Jerry LeVias	38	940	24.7	87	0	1969	Jerry LeVias	35	292	8.3	46	0
1970	Jerry LeVias	26	598	23.0	37	0	1970	Jerry LeVias	25	213	8.5	33	0
1971	Linzy Cole	32	834	26.1	45	0	1971	Linzy Cole	14	107	7.6	31	0
1972	Willie Rodgers	17	335	19.7	31	0	1972	Ken Houston	25	148	5.9	33	0
1973 <i>1974</i>	Bob Gresham	27 29	723 785	26.8 <i>27.1</i>	103t <i>67</i>	1 0	1973 <i>1974</i>	Jeff Severson	16 <i>30</i>	126 <i>40</i> 9	7.9 13.6	74 <i>4</i> 9	0 <i>0</i>
1974	Billy Johnson Billy Johnson	33	765 798	24.2	81t	1	1974	Billy Johnson Billy Johnson	40	612	15.3	83t	3
1975	Billy Johnson	26	579	22.2	53	0	1975	Billy Johnson	39	397	10.2	46	0
1977	Billy Johnson	25	630	25.2	76t	1	1977	Billy Johnson	35	539	15.4	87t	2
1978	Johnnie Dirden	32	780	24.4	60	0	1978	Ronnie Coleman	16	142	8.9	32	0
1979	Richard Ellender	24	514	21.4	35	0	1979	Richard Ellender	31	203	6.5	36	0
1980	Carl Roaches	37	746	20.2	46	0	1980	Carl Roaches	47	384	8.2	68	0
1981	Carl Roaches	28	769	27.5	96t	1	1981	Carl Roaches	39	296	7.6	40	0
1982	Carl Roaches	21	441	21.0	45	0	1982	Carl Roaches	19	104	5.5	25	0
1983	Steve Brown	31	795	25.6	93t	1	1983	Carl Roaches	20	159	8.0	23	Ö
1984	Carl Roaches	30	679	22.6	49	0	1984	Carl Roaches	26	152	5.8	18	0
1985	Willie Drewrey	26	642	24.7	52	0	1985	Willie Drewrey	24	215	9.0	23	0
1986	Willie Drewrey	25	500	20.0	32	0	1986	Willie Drewrey	25	262	7.7	25	0
	Allen Pinkett	26	519	20.0	48	0	1987	Kenny Johnson	24	196	8.2	26	0
1987	Curtis Duncan	28	546	19.5	62	0	1988	Kenny Johnson	30	170	5.7	16	0
1988	Leonard Harris	34	678	19.9	56	0	1989	Kenny Johnson	19	122	6.4	19	0
1989	Kenny Johnson	21	372	17.7	39	0	1990	Gerald McNeil	30	172	5.7	26	0
1990	Gerald McNeil	27	551	20.4	64	0	1991	Pat Coleman	22	138	6.3	24	0
1991	Allen Pinkett	26	508	19.5	41	0	1992	Webster Slaughter	20	142	7.1	20	0
1992	Pat Coleman	14	290	20.7	28	0	1993	Willie Drewrey	41	275	6.7	18	0
1993	Willie Drewrey	15	293	19.5	34	0	1994	Ernest Givins	37	210	5.7	78t	1
1994	Todd McNair	23	481	20.9	44	0	1995	Mel Gray	30	303	10.1	20	0
1995	Mel Gray	53	1,183	22.3	54	0	1996	Mel Gray	22	205	9.3	40	0
1996	Mel Gray	50	1,224	24.5	88	0	1997	Mel Gray	17	144	8.5	30	0
<i>1997</i> 1998	Derrick Mason	26	551 013	21.2	<i>54</i> 50	0	1998 1999	Derrick Mason	31	228	7.4	25	0
1998	Mike Archie Derrick Mason	42 41	913 805	21.7 19.6	41	0 0	2000	Derrick Mason Derrick Mason	26 51	225 662	8.7 13.0	65t 69t	1 1
2000	Derrick Mason	42	1,132	27.0	66	0	2000	Derrick Mason	20	128	6.4	20	0
2000	Derrick Mason	34	748	22.0	101t	1	2001	John Simon	13	113	8.7	30	0
2002	John Simon	20	371	18.6	29	Ö	2002	Justin McCareins	29	330	11.4	58t	1
2003	Jake Schifino	35	703	20.1	39	0	2004	Derrick Mason	24	93	3.9	13	0
2004	Jason McAddley	38	849	22.3	45	Ő	2005	Pacman Jones	29	272	9.4	52t	1
2005	Pacman Jones	43	1,127	26.2	85	0	2006	Pacman Jones	34	440	12.9	90t	3
2006	Bobby Wade	50	1,194	23.9	48	0	2007	Chris Davis	31	293	9.5	39	0
2007	Michael Griffin	18	422	23.4	48	0	2008	Chris Carr	32	323	10.1	44	0
2008	Chris Carr	35	984	28.1	52	0	2009	Alvin Pearman	11	112	10.2	18	0
2009	Kenny Britt	24	523	21.8	56	0	2010	Marc Mariani	27	329	12.2	87t	1
2010	Marc Mariani	60	1,530	25.5	98t	1	2011	Marc Mariani	46	490	10.7	79t	1
2011	Marc Mariani	32	748	23.4	49	0	2012	Darius Reynaud	31	410	13.2	81t	2
2012	Darius Reynaud	53	1,240	23.4	105t	1	2013	Darius Reynaud	18	135	7.5	35	0
2013	Leon Washington	16	481	30.1	95	0	2014	Dexter McCluster	22	155	7.0	48	0
2014	Leon Washington	31	738	23.8	52	0	2015	Dexter McCluster	24	217	9.0	37	0
2015	Dexter McCluster	13	285	21.9	32	0	2016	Marc Mariani	29	235	8.1	18	0
2016	Marc Mariani	26	560	21.5	37	0	2017	Adoree' Jackson	34	290	8.5	46	0
2017	Adoree' Jackson	25	578	23.1	57	0	2018	Adoree' Jackson	16	148	9.3	26	0
2018	Darius Jennings	22	698	31.7	94t	1	2019	Adam Humphries	12	78	6.5	21	0
2019	Kalif Raymond	18	403	22.4	45	0	2020	Kalif Raymond	23	208	9.0	40	0
2020	Kalif Raymond	15	275	18.3	30	0							

YEAR-BY-YEAR LEADERS

	INTE	RCEF	PTIONS	S				SA	CKS	
Year	Player	No	Yds	Avg	Lg	TD	Year	Player	Total	
1960	Mark Johnston (CB)	4	42	10.5	33	0	1960	Don Floyd (DE)	4	
	Dennit Morris (LB)	4	32	8.0	26	0	1961	Doug Cline (LB)	6	
4004	Julian Spence (S)	4	5	1.3	5	0	1962	Ed Husmann (DT)	10	
1961 1962	Jim Norton (S)	9 8	150 75	16.7 9.4	36 36	0 0	1963	Ed Husmann (DT)	5 5	
1962	Jim Norton (S) Fred Glick (S)	12	180	15.0	40	1	1964	Gary Cutsinger (DE) Ed Husmann (DT)	4	
1964	Pete Jaguess (CB)	8	141	17.6	98t	1	1004	Don Floyd (DE)	4	
1965	W.K. Hicks (CB)	9	156	17.3	31	0	1965	Gary Cutsinger (DE)	7	
1966	Jim Norton (S)	4	125	31.3	56	0	1966	Gary Cutsinger (DE)	5	
4007	Fred Glick (S)	4	47	11.8	41	0	1967	George Rice (DT)	6	
1967 1968	Miller Farr (CB)	10 5	264	26.4 32.0	67 66t	3 2	1968 1969	Pat Holmes (DE)	6 14	
1969	Ken Houston (S) Miller Farr (CB)	6	160 48	8.0	35	0	1909	Elvin Bethea (DE) Elvin Bethea (DE)	9.5	
1970	Zeke Moore (CB)	6	85	14.2	32	0	1971	Elvin Bethea (DE)	13	
1971	Ken Houston (S)	9	220	24.4	48t	4	1972	Mike Tilleman (DŤ)	12	
1972	Bob Atkins (S)	2	37	18.5	34	0	1973	Elvin Bethea (DE)	17	
4070	John Charles (S)	2	6	3.0	6	0	1974	Ted Washington (LB)	11	
1973	Guy Roberts (LB) Jeff Severson (S)	4 4	55 24	13.8 6.0	27 19	0 0	1975 1976	Curly Culp (DT) Elvin Bethea (DE)	11.5 14.5	
1974	Bob Atkins (S)	6	85	14.2	36	0	1970	James Young (DE)	7.5	
1975	Zeke Moore (CB)	5	137	27.4	74	Ö	1978	Elvin Bethea (DE)	8	
1976	C.L. Whittington (S)	5	103	20.6	50	0	1979	Jesse Baker (DE)	15.5	
1977	Mike Reinfeldt (S)	5	78	15.6	30	0	1980	Mike Stensrud (DE)	7	
1978	Willie Alexander (CB)	5	51	10.2	29	0	1981	Jesse Baker (DE)	10	
1979	Mike Reinfeldt (S)	12	205	17.1	39	0	1982	Jesse Baker (DE)	7.5	
1980 1981	Jack Tatum (S) Greg Stemrick (CB)	7 3	100 94	14.3 31.3	35 38	0 0	1983 1984	Jesse Baker (DE) Jesse Baker (DE)	5.5 11	
1301	Carter Hartwig (DB)	3	78	26.0	36	0	1985	Jesse Baker (DE)	5.5	
1982	Robert Brazile (LB)	1	31	31.0	31	Ö	1986	Ray Childress (DE)	5	
	Gregg Bingham (LB)	1	8	8.0	8	0	1987	Ray Childress (DE)	6	
	Vernon Perry (S)	1	8	8.0	8	0	1988	Ray Childress (DE)	8.5	
1983	Willie Tullis (DB)	5	65	13.0	44	0	1000	William Fuller (DE)	8.5	
1984 1985	Willie Tullis (DB) Steve Brown (CB)	4 5	48 41	12.0 8.2	22 22	0 0	1989 1990	Ray Childress (DE) Sean Jones (DE)	8.5 12.5	
1986	Allen Lyday (S)	3	24	8.0	24	0	1991	William Fuller (DE)	15	
	Patrick Allen (CB)	3	20	6.7	18	0	1992	Ray Childress (DÉ)	13	
1987	Keith Bostic (S)	6	-14	-2.3	7	0	1993	Sean Jones (DE)	13	
1988	Jeff Donaldson (S)	4	29	7.3	23	0	1994	Lamar Lathon (DE)	8.5	
1989 1990	Steve Brown (CB) Richard Johnson (CB)	5 8	54 100	10.8 12.5	41 35	0 1	1995	Anthony Cook (DE) Henry Ford (DE)	<i>4.5</i> 4.5	
1991	Cris Dishman (CB)	6	61	10.2	43	Ö	1996	Anthony Cook (DE)	7.5	
1992	Jerry Gray (CB)	6	24	4.0	22	0	1997	Kenny Holmes (DÉ)	7	
1993	Marcus Robertson (S)	7	137	19.6	69	0		Gary Walker (DT)	7	
1994	Darryll Lewis (CB) Darryll Lewis (CB)	5 6	57 145	11.4	20	0	1998	Lonnie Marts (LB) Jevon Kearse (DE)	4	
1995 1996	Darryll Lewis (CB)	5	103	24.2 20.6	98t 53	1 1	1999 2000	Jevon Kearse (DE)	<i>14.5</i> 11.5	
1997	Darryll Lewis (CB)	5	115	23.0	47t	1	2001	Jevon Kearse (DE)	10.0	
	Marcus Robertson (S)	5	127	25.4	48	0	2002	Kevin Carter (DE)	10.0	
1998	Darryll Lewis (CB)	4	40	10.0	33	0	2003	Jevon Kearse (DE)	9.5	
1999 2000	Samari Rolle (CB) Samari Rolle (CB)	4 7	65 140	16.3	30	0	2004 2005	Kevin Carter (DE)	6.0 12.5	
2000	Andre Dyson (CB)	3	36	20.0 12.0	81t <i>3</i> 6	1 0	2005	Kyle Vanden Bosch (DE) Kyle Vanden Bosch (DE)	6.5	
2001	Samari Rolle (CB)	3	3	1.0	3	Ő	2007	Kyle Vanden Bosch (DE)	12	
2002	Lance Schulters (S)	6	56	9.3	28	0	2008	Albert Haynesworth (DT)	8.5	
2003	Samari Rolle (CB)	6	141	23.5	52	0	2009	Jacob Ford (DE)	5.5	
2004	Andre Dyson (CB)	6	135	22.5	44	0	2010	Jason Babin (DE)	12.5	
2005 2006	Reynaldo Hill (CB) Chris Hope (S)	3 5	<i>88</i> 105	29.3 21.0	<i>52t</i> 61t	<i>1</i> 1	2011 2012	Karl Klug (DT) Derrick Morgan (DE)	<i>7.0</i> 6.5	
2007	Keith Bulluck (LB)	5	63	12.6	35	0	2012	Jurrell Casey (DT)	10.5	
2008	Michael Griffin (S)	7	172	24.6	83t	1	2014	Derrick Morgan (OLB)	6.5	
2009	Cortland Finnegan (CB)	5	194	38.8	80	1	2015	Jurrell Casey (DT)	7.0	
2010	Michael Griffin (S)	4	50	12.5	28	0	0040	Brian Orakpo (OLB)	7.0	
2011	Michael Griffin (S) Jason McCourty (CB)	2 2	0 52	0.0 26.0	0 30	0 0	2016 2017	Brian Orakpo (OLB) Derrick Morgan (OLB)	10.5 7.5	
2012	Michael Griffin (S)	4	59	14.8	33	0	2017	Jurrell Casey (DT)	7.0	
- '-	Jason McCourty (CB)	4	29	7.3	28	Ö	2019	Harold Landry III (OLB)	9.0	
2013	Alterraun Verner (CB)	5	68	13.6	34	1	2020	Harold Landry III (OLB)	5.5	
2014	Jason McCourty (CB)	3	0	0.0	0	0				
2015	Zach Brown (LB) Coty Sensabaugh (CB)	2 2	45 42	22.5 21.0	45 26t	0 1				
2016	Perrish Cox (CB)	3	3	1.0	3	0				
2017	Kevin Byard (S)	8	130	16.3	33	0				
2018	Kevin Byard (S)	4	1	0.3	1	0				
2019 2020	Kevin Byard (S) Malcolm Butler (CB)	5 4	79 111	15.8 27.8	28 68	0 0				
2020	Amani Hooker (S)	4	11	2.8	6	0				
	\- /									

Updated Through Dec. 19, 2021 Tennessee Titans Updated Records

YEAR-BY-YEAR LEADERS

TACKL	ES (SII	NCE 1974)
	Solo	Assist
(LD)	400	70

	TACKEES (SINCE 1974)										
Year	Player	Solo	Assist	Total							
1974	Gregg Bingham (LB)	128	78	206							
1975	Gregg Bingham (LB)	110	75	185							
1976	Gregg Bingham (LB)	100	91	191							
1977	Gregg Bingham (LB)	95	95	190							
1978	Gregg Bingham (LB)	109	114	223							
1979	Gregg Bingham (LB)	100	103	203							
1980	Gregg Bingham (LB)	112	100	212							
1981	Gregg Bingham (LB)	112	60	172							
1982	Daryl Hunt (LB)	61	24	85							
1983	Gregg Bingham (LB)	87	48	135							
1984	Robert Abraham (LB)	106	92	198							
1985	Avon Riley (LB)	80	67	147							
1986	John Grimsley (LB)	112	87	199							
1987	Al Smith (LB)	46	56	102							
1988	John Grimsley (LB)	70	45	115							
1989	John Grimsley (LB)	73	30	103							
1990	Al Smith (LB)	78	26	104							
1991	Al Smith (LB)	101	45	146							
1992	Al Smith (LB)	70	52	122							
1993	Al Smith (LB)	67	28	95							
1994	Al Smith (LB)	97	45	142							
1995	Blaine Bishop (S)	75	22	97							
1996	Blaine Bishop (S)	73	36	100							
1997	Barron Wortham (LB)	61	36	97							
1998	Joe Bowden (LB)	88	57	145							

Year	Player	Solo	Assist	Total	
1999	Blaine Bishop (S)	83	30	113	
	Eddie Robinson (LB)	64	49	113	
2000	Randall Godfrey (LB)	97	72	169	
2001	Randall Godfrey (LB)	79	32	111	
2002	Keith Bulluck (LB)	116	64	180	
2003	Keith Bulluck (LB)	110	61	171	
2004	Keith Bulluck (LB)	108	63	171	
2005	Keith Bulluck (LB)	106	44	150	
2006	Keith Bulluck (LB)	107	54	161	
2007	David Thornton (LB)	97	43	140	
2008	Keith Bulluck (LB)	83	37	120	
2009	Stephen Tulloch (LB)	95	37	132	
2010	Stephen Tulloch (LB)	121	48	169	
2011	Jordan Babineaux (S)	81	36	117	
2012	Akeem Ayers (LB)	79	31	110	
2013	Bernard Pollard (S)	93	49	142	
2014	Wesley Woodyard (LB)	66	68	134	
2015	Avery Williamson (LB)	79	58	137	
2016	Avery Williamson (LB)	76	73	149	
2017	Wesley Woodyard (LB)	104	68	172	
2018	Wesley Woodyard (LB)	85	39	124	
2019	Rashaan Evans (LB)	84	55	139	
2020	Kevin Byard (S)	79	32	111	

INDIVIDUAL RECORDS: SERVICE

Number of Games Played in Regular Season

1960-77: 14 games

1978-81,1983-86, 1988-present: 16 games

1982: 9 games 1987: 15 games

Most Seasons

Bruce Matthews, 1983-2001 19 16 Elvin Bethea, 1968-83 13 Brad Hopkins, 1993-2005 Brett Kern, 2009-21 13 12 Gregg Bingham, 1973-84 12 Mike Munchak, 1982-93 12 Craig Hentrich, 1998-09

Most Seasons, Active

Brett Kern. 2009-21 13 8 Taylor Lewan, 2014-21

Most Games Played

296 Bruce Matthews, 1983-2001 210 Elvin Bethea, 1968-83 Brett Kern, 2009-21 194 194 Brad Hopkins, 1993-2005 177 Craig Hentrich, 1998-2009 173 Gregg Bingham, 1973-84

160 Ray Childress, 1985-95 159 Mike Munchak, 1982-93

157 Keith Bulluck, 2000-09 Benji Olson, 1998-2007 152 151 Al Del Greco, 1991-2000

148 Michael Roos, 2005-14 147 Robert Brazile, 1975-84 146 Ted Thompson, 1975-84

145 Zeke Moore, 1967-77 144 Rob Bironas, 2005-13 144

Ken Burrough, 1971-81 141 Michael Griffin, 2007-15 141 Warren Moon, 1984-93

Most Games Played, Active

Brett Kern, 2009-21 194

Most Consecutive Games Played

Bruce Matthews, 1987-2001 232 Brett Kern. 2009-21 177 147 Robert Brazile, 1975-84 Craig Hentrich, 1998-2007 146 Rob Bironas, 2005-13 144 135 Beau Brinkley, 2012-20

134 Gregg Bingham, 1973-81 128 Eddie George, 1996-2003

Most Consecutive Games Played, Active

Kevin Byard, 2016-21 93

Most Consecutive Games Started

127

229 Bruce Matthews, 1987-2001 147 Robert Brazile, 1975-84 135 Elvin Bethea, 1968-77 Gregg Bingham, 1973-81 134 128 Eddie George, 1996-2003

Most Consecutive Games Started, Active

Keith Bulluck, 2001-09

Kevin Byard, 2016-21 85 49 Harold Landry III, 2018-21

<u>INDIVIDUAL RECORDS: SCORING</u>

Elvin Bethea, 1968-77

Keith Bulluck, 2000-09

Most Seasons Leading Team

Rob Bironas, 2005-13 9 9 Al Del Greco, 1992-2000

7 George Blanda, 1960-66

5 Ryan Succop, 2014-18

5 Tony Zendejas, 1985-90

Most Consecutive Seasons Leading Team

Rob Bironas, 2005-13 9

9 Al Del Greco, 1992-2000

7 George Blanda, 1960-66 5 Ryan Succop, 2014-18

5 Tony Zendejas, 1985-89

POINTS

Career

135

135

1,060 Al Del Greco, 1991-2000 (322 PAT, 246 FG)

1,032 Rob Bironas, 2005-13 (315 PAT, 239 FG)

598 George Blanda, 1960-66 (4 TD, 301 PAT, 91 FG)

548 Tony Zendejas, 1985-90 (197 PAT, 117 FG)

529 Ryan Succop, 2014-19 (178 PAT, 117 FG)

Eddie George, 1996-2003 (74 TD, 3 450 two-point)

438 Earl Campbell, 1978-84 (73 TD)

		INDIVI	DUAL RECORDS: SCORING		
Season		3	21 times, last by Antonio Brown, @	Most Two	o-Point Conversions, Season
136	Ryan Succop, 2017 (31 PAT, 35 FG)	3	Pittsburgh, 11/16/17	3	Haywood Jeffires, 1994
136	Al Del Greco, 1998 (28 PAT, 36 FG)		g,,		ay
133	Rob Bironas, 2007 (28 PAT, 35 FG)	Most Cor	secutive Team Games Scoring TD	Most Two	o-Point Conversions, Game
131	Al Del Greco, 1996 (35 PAT, 32 FG)	8	Bill Groman, 1961	1	36 times, last by MyCole Pruitt at
127	Rob Bironas, 2008 (40 PAT, 29 FG)	6	DeMarco Murray, 2016		N.Y. Jets, 10/3/21 (pass)
126	Al Del Greco, 1993 (39 PAT, 29 FG)	5	Derrick Henry, 2020		
123	Gary Anderson, 2003 (42 PAT, 27	5	Derrick Henry, 2019		o-Point Conversions, Opponent,
	FG)	5	Hoyle Granger, 1967	Game	Objects of the control of the control
Most So	asons, 100 or More Points	5 5	Ken Burrough, 1977 Earl Campbell, 1979	2	Charles Johnson @ Pittsburgh, 11/1/98 (pass, pass)
8	Al Del Greco, 1992-93, 1995-2000	5	Earl Campbell, 1983		11/1/96 (pass, pass)
7	Rob Bironas, 2007-13	5	Chris Sanders, 1995		FIELD COALC
3	Ryan Succop, 2016-18	5	Eddie George, 1998-99		FIELD GOALS
2	George Blanda, 1960-61	5	Kenny Britt, 2010	Moot Att	ampted Career
2	Tony Zendejas, 1988-89			295	empted, Career Al Del Greco, 1991-2000
2	Derrick Henry, 2019-20	POINT	S AFTER TOUCHDOWNS	279	Rob Bironas, 2005-13
_				187	George Blanda, 1960-66
Season,	Rookie Tony Zendejas, 1985 (29 PAT, 21	Career		163	Tony Zendejas, 1985-90
92	FG)	322	Al Del Greco, 1991-2000	140	Ryan Succop, 2014-19
86	Roy Gerela, 1969 (29 PAT, 19 FG)	315	Rob Bironas, 2005-13	122	Skip Butler, 1972-77
72	Bill Groman, 1960 (12 TD)	301	George Blanda, 1960-66		
. –	2 G. G. Harri, 1866 (12 12)	197	Tony Zendejas, 1985-90		empted, Season
Game		178 149	Ryan Succop, 2014-19 Toni Fritsch, 1977-81	42	Ryan Succop, 2017
30	Billy Cannon, @ N.Y. Titans,	149	TOTIL FILESCII, 1977-01	40 39	Roy Gerela, 1969 Al Del Greco, 1998
	12/10/61 (5 TD)	Season		39	Rob Bironas, 2007
26	Rob Bironas, @ Hou., 10/21/07 (8	64	George Blanda, 1961	38	Al Del Greco, 1996
00	FG, 2 PAT)	48	George Blanda, 1962	37	Tony Zendejas, 1989
26	George Blanda, vs. L.A. Chargers, 9/18/60 (3 TD, 5 PAT, 1 FG)		Tony Zendejas, 1988	35	Al Del Greco, 1997
		Game		Most Att	empted, Game
Game, O		8	George Blanda, vs. N.Y. Titans,	8	Rob Bironas, @ Houston, 10/21/07
24 24	Art Powell, @ Oakland, 12/22/63 Corey Dillon, @ Cincinnati, 12/4/97		10/14/62	6	George Blanda, vs. N.Y. Titans,
19	Robbie Gould, @ San Francisco,	7	George Blanda, @ Denver, 11/5/61		10/9/60
13	12/17/17	7	George Blanda, vs. N.Y. Titans,	6	George Blanda, vs. Denver, 9/14/63
19	Cody Parkey, @ Philadelphia,	7	11/19/61	6	Skip Butler, @ Cleveland, 10/12/75
	11/23/14	7	George Blanda, @ Oakland, 12/22/63	6 6	Al Del Greco, vs. Atlanta, 12/5/93
19	Horst Muhlmann, vs. Cincinnati,	7	Teddy Garcia, vs. Cleveland,	0	Stephen Gostkowski, @ Minnesota, 9/27/20
	12/17/72	,	12/9/90		Willinesota, 5/21/20
Moot Co	neocutivo Games Secrica			Most Att	empted, Opponent, Game
67	nsecutive Games Scoring Al Del Greco, 1994-00		le, Opponent, Game	7	Tom Dempsey, Philadelphia,
46	Rob Bironas, 2006-08	8	Stephen Gostkowski, @ New	_	11/12/72
.5		_	England, 10/18/09	6	Roy Gerela, Pittsburgh, 12/9/73
	TOUCHDOWNS	7	Mason Crosby, @ Green Bay,	6	Jim Breech, @ Cincinnati, 11/1/87
	LOCCIDOMIA	7	12/23/12 Cotton Davidson, @ Oakland,	6 6	John Carney, @ San Diego, 9/19/93 Sebastian Janikowski, @ Oakland,
Career		,	12/22/63	0	11/24/13
74	Eddie George, 1996-2003	7	Horst Muhlmann, vs. Cincinnati,	6	Robbie Gould, @ San Francisco,
73	Earl Campbell, 1978-84		12/17/72		12/17/17
68	Derrick Henry, 2016-21	7	Jim Breech, @ Cincinnati, 12/17/89	6	Cody Parkey, @ Philadelphia,
58	Chris Johnson, 2008-13	7	Sebastian Janikowski, @ Oakland,		11/23/14
51	Charlie Hennigan, 1960-66	_	9/29/02	6	Blair Walsh, Minnesota, 9/11/16
48	Kenny Burrough, 1971-81	7	Lawrence Tynes, vs. Kansas City,		da Oaman
	Ernest Givins, 1986-94		12/13/04		de, Career
Season		Most Con	secutive PATs	246 239	Al Del Greco, 1991-2000 Rob Bironas, 2005-13
19	Earl Campbell, 1979	285	Rob Bironas, 2006-13	117	Ryan Succop, 2014-19
18	Derrick Henry, 2019	229	Al Del Greco, 1993-2000	117	Tony Zendejas,1985-90
18	Bill Groman 1961	79	Gary Anderson, 2003-04	91	George Blanda 1960-66

285	Rob Bironas, 2006-13
229	Al Del Greco, 1993-2000
79	Gary Anderson, 2003-04
76	Al Del Greco, 1991-93
75	Skip Butler, 1972-76

91

81

36 35

35

32

29

29

29

Most Made, Season

George Blanda, 1960-66 Toni Fritsch, 1977-81

Al Del Greco, 1998

Ryan Succop, 2017

Rob Bironas, 2007

Al Del Greco, 1996

Al Del Greco, 1993

Rob Bironas, 2008

Rob Bironas, 2011

18

Game

5

4 4

4

Game, Opponent

Bill Groman, 1961

12/10/61

Billy Cannon, @ N.Y. Titans,

Art Powell, @ Oakland, 12/22/63

Corey Dillon, @ Cincinnati, 12/4/97

Bob Hayes, @ Dallas, 12/20/70

Most Two-Point Conversions, Career

3	Eddie George, 1996-2003
3	Haywood Jeffires, 1987-95
3	Steve McNair, 1995-2005
2	Byon Toppobill 2010 2020

Ryan Tannehill, 2019-2021

INDIVIDUAL RECORDS: SCORING

Most Made, Game

- * 8 Rob Bironas, @ Houston, 10/21/07 6 Stephen Gostkowski, @ Minnesota,
- 5 Ryan Succop, vs. Indianapolis, 10/16/17
- 5 Al Del Greco, @ Philadelphia,
- Roy Gerela, vs. Miami, 9/28/69
- * Denotes NFL Record

Most Made, Opponent, Game

- Robbie Gould, @ San Francisco, 12/17/17
- 6 Tom Dempsey, vs. Philadelphia, 11/12/72
- John Carney, @ San Diego, 9/19/93 6
- 5 9 times, last by Nick Folk, @ New England, 11/28/21

Most Consecutive Field Goals Made

- Al Del Greco, 1998-99
- Rob Bironas, 2007-08 20
- Rob Bironas, 2010 20
- 20 Rob Bironas, 2011-12
- Ryan Succop, 2016-17 19
- 19 Rob Bironas, 2007
- Al Del Greco, 1995-96 18
- Ryan Succop, 2017 16
- 15 Ryan Succop, 2014-15
- Al Del Greco, 1999-2000 14
- 14 Rob Bironas, 2011

Most Consecutive Games With Field Goal Made

20 Rob Bironas, 2009-10

- 13 Rob Bironas, 2011-12
- 12 Al Del Greco, 1998
- 12 Gary Anderson, 2003
- 12 Rob Bironas, 2008
- 10 George Blanda, 1964-65 10 George Blanda, 1966
- 10 Ryan Succop, 2016-17

Longest Field Goal

- 60 Rob Bironas, vs. Indianapolis,
 - 12/3/06
- 56 Al Del Greco, vs. San Francisco,
 - 10/27/96
- 56 Rob Bironas, @ Denver, 11/19/07
- Stephen Gostkowski, 55
 - @ Minnesota, 9/27/20
- 55 Rob Bironas, vs. Denver, 10/3/10 55 Rob Bironas, vs. Houston, 12/29/13
- 55 George Blanda, vs. San Diego,
- 12/3/61
- 54 Stephen Gostkowski,
 - @ Minnesota, 9/27/20
- 54 George Blanda, @ Oakland, 11/11/62
- Skip Butler, @ Buffalo, 9/19/76 54
- 54 Al Del Greco, vs. Kansas City,
- 9/20/92
- 54 Ryan Succop, @ Buffalo, 10/7/18

Longest Field Goal, Opponent

- 64 Matt Prater, @ Denver, 12/8/13
- 56 Jason Myers, @ Jacksonville,
- 12/24/16 56 Jason Elam, Denver, 11/26/95
- 55 Chris Bahr, @ Cincinnati, 9/23/79

55 Matt Stover, Cleveland, 11/17/91 54 (six times, last by Jason Myers, N.Y. Jets, 12/2/18)

Highest Field Goal Percentage, Career (100 made)

- 85.7 Rob Bironas, 2005-13, (239 of 279) 83.6
- Ryan Succop, 2014-19 (117 of 140) 83.4 Al Del Greco, 1991-2000, (246 of
 - 295)

Season

- 92.3 Al Del Greco, 1998 (36 of 39)
- Rob Bironas, 2010 (24 of 26) 92.3
- 91.7 Ryan Succop, 2016 (22 of 24)
- 90.6 Rob Bironas, 2011 (29 of 32)
- Rob Bironas, 2007 (35 of 39) 89.7
- 87.9 Rob Bironas, 2008 (29 of 33)
- 87.5 Ryan Succop, 2015 (14 of 16)
- 87.1 Gary Anderson, 2003 (27 of 31)
- 87.1 Al Del Greco, 1995 (27 of 31)
- 86.7 Ryan Succop, 2018 (26 of 30)

SAFETIES

Most Safeties, Career

- Elvin Bethea (1968-83) 2
- 2 James Young (1977-79)

Most Safeties, Game

41 times, last by Cameron Wake at Cleveland (9/8/19), sack in end zone

INDIVIDUAL RECORDS: RUSHING

Most Seasons Leading Team

- Eddie George, 1996-2003 8
- 6 Earl Campbell, 1978-84
- 6 Chris Johnson, 2008-13
- Derrick Henry, 2017-20 4
- 4 Mike Rozier, 1985-90

Most Consecutive Seasons Leading Team

- Eddie George, 1996-2003
- 6 Earl Campbell, 1978-83
- 6 Chris Johnson, 2008-13 4 Derrick Henry, 2017-20
- Mike Rozier, 1985-88

ATTEMPTS

Career

- Eddie George, 1996-2003 2,733
- 1,979 Earl Campbell, 1978-84
- 1,742 Chris Johnson, 2008-13
- 1,401 Derrick Henry, 2016-21
- 1,000 Lorenzo White, 1988-94
- Mike Rozier, 1985-90 910
- 907 Charles Tolar, 1960-66

Hoyle Granger, 1966-70, 72

773 Season

- 403 Eddie George, 2000 Derrick Henry, 2020
- 378 Earl Campbell, 1980 373
- 368 Earl Campbell, 1979
- 361 Earl Campbell, 1981

Game

- 39 Earl Campbell, vs. Seattle, 10/11/81
- 38 Earl Campbell, @ Kansas City,
 - 10/12/80
- 37 Earl Campbell, vs. Cincinnati,
 - 10/4/81

Game, Opponent

- Corey Dillon, @ Cincinnati, 12/4/97 39 34 Rodney Hampton, N.Y. Giants,
- 11/21/94 33 Le'Veon Bell, Pittsburgh, 11/17/14
- Greg Pruitt, Cleveland, 12/3/81 32 32 Tony Collins, @ New England,
- 11/28/82 32 Melvin Gordon, @ San Diego,

YARDS GAINED

Career

- Eddie George, 1996-2003 10,009
- Earl Campbell, 1978-84 8,574 Chris Johnson, 2008-13
- 7,965
- 6,797 Derrick Henry, 2016-21 4,079
- Lorenzo White, 1988-94 3,514 Hoyle Granger, 1966-70, 72
- 3,439 Steve McNair, 1995-05 3,426 Mike Rozier, 1985-90

Season

2,027 Derrick Henry, 2020

- 2,006 Chris Johnson, 2009
- Earl Campbell, 1980 1,934
- 1,697 Earl Campbell, 1979
- 1,540 Derrick Henry, 2019
- 1,509 Eddie George, 2000
- 1,450 Earl Campbell, 1978

Season, Rookie

- 1,450 Earl Campbell, 1978
- Eddie George, 1996 1,368
- 1,228 Chris Johnson, 2008 947 Rodney Thomas, 1995
- 756 Sid Blanks, 1964
- 652 Rob Carpenter, 1977

Game

- 250 Derrick Henry @ Houston, 1/3/21
- 238 Derrick Henry vs. Jacksonville,
 - 12/6/18
- 228 Chris Johnson vs. Jacksonville,
- 11/1/09 216 Billy Cannon, @ N.Y. Titans,
- 12/10/61
- 216 Eddie George, vs. Oakland, 8/31/97 215 Derrick Henry, at Jacksonville,
 - 12/13/20

10/18/20

- Derrick Henry, vs. Houston, 212
- 211 Derrick Henry, @ Houston, 12/29/19
- 206 Earl Campbell, @ Chicago, 11/16/80

INDIVIDUAL RECORDS: RUSHING

Most Consecutive Seasons, 1,000 or More 5.21 Sid Blanks, 1964 Game, Opponent 246 Corey Dillon, @ Cincinnati, 12/4/97 Yards 5.18 Earl Campbell, 1980 215 Eric Dickerson, @ L.A. Rams, Chris Johnson, 2008-13 5.14 Gary Brown, 1993 6 5.08 Derrick Henry, 2019 5 Eddie George, 1996-2000 204 Le'Veon Bell, Pittsburgh, 11/17/14 4 Earl Campbell, 1978-81 5.05 Hoyle Granger, 1967 201 James Brooks, @ Cincinnati, 3 Derrick Henry, 2018-20 12/23/90 2 Eddie George, 2002-03 TOUCHDOWNS Most Games, 200 or More Yards, Season Longest Run Career Derrick Henry vs. Jacksonville, Earl Campbell, 1980 4 73 Earl Campbell, 1978-84 12/6/18 (TD) 3 Derrick Henry, 2020 Derrick Henry, 2016-21 65 94 Derrick Henry vs. Houston, 64 Eddie George, 1996-2003 10/18/20 (TD) Most Games, 100 or More Yards, Career 50 Chris Johnson, 2008-13 Chris Johnson vs. N.Y. Jets, 94 39 Earl Campbell, 1978-84 36 Steve McNair, 1995-2005 36 Eddie George, 1996-03 12/17/12 (TD) 29 Lorenzo White, 1988-94 91 Chris Johnson vs. Houston, 9/20/09 35 Chris Johnson, 2008-13 27 Mike Rozier, 1985-90 Derrick Henry, 2016-21 25 Sid Blanks vs. N.Y. Jets, 12/13/64 (TD) 11 Hoyle Granger, 1966-70, 1972 91 Season 8 Mike Rozier, 1985-90 89 Chris Johnson vs. Jacksonville, 19 Earl Campbell, 1979 11/1/09 (TD) Derrick Henry, 2020 17 87 Marcus Mariota vs. Jacksonville, Most Games, 100 or More Yards, Season 16 Derrick Henry, 2019 Chris Johnson, 2009 12/6/15 (TD) 12 15 LenDale White, 2008 85 Chris Johnson vs. Arizona, 11/29/09 11 Earl Campbell, 1979 14 Eddie George, 2000 10 Earl Campbell, 1980 14 Chris Johnson, 2009 83 Chris Johnson @ Buffalo, 10/21/12 10 Derrick Henry, 2020 Chris Johnson, 2010 (TD) 8 Season, Rookie 81 Earl Campbell vs. Miami, 11/20/78 8 Eddie George, 1997 Earl Campbell, 1978 13 7 Hoyle Granger, 1967 (TD) 7 Earl Campbell, 1978, 1983 Game Longest Run, Opponent Derrick Henry, vs. Jacksonville, Lamar Miller, @ Houston, 11/26/18 Most Consecutive Games, 100 or More Yards 97 12 Chris Johnson, 2009-10 Earl Campbell, vs. Miami, 11/20/78 4 91 Wilbert Montgomery, @ 7 Earl Campbell, 1979 4 Lorenzo White, vs. Cleveland, Philadelphia, 12/19/82 (TD) 6 Earl Campbell, 1980 12/9/90 80 Donald Brown, @ Indianapolis, 5 Eddie George, 1998 5 12/18/11 (TD) Derrick Henry, 2021 Game, Opponent Corey Dillon at Cincinnati, 10/8/2000 80 Corey Dillon, @ Cincinnati, 12/4/97 AVERAGE GAIN 3 12 times, last by Marshall Faulk, @ Wray Carlton, vs. Buffalo, 12/5/65 (TD) 80 Ind., 9/4/94 79 Bill Mathis, @ N.Y. Jets, 11/21/65 Career (Minimum 750 attempts) Most Consecutive Games, Rushing 4.85 Derrick Henry (2016-21) Most Seasons, 1,000 or More Yards 4.57 Chris Johnson (2008-13) Touchdown Eddie George, 1996-2000, 2002-03 4.56 Hoyle Granger (1966-70, 1972) 6 Earl Campbell, 9/4/83-10/16/83 Chris Johnson, 2008-13 6 4 33 Earl Campbell (1978-84) 5 Derrick Henry, 9/27/20-11/1/20 5 Earl Campbell, 1978-81, 1983 4.08 Lorenzo White (1988-94) 5 Derrick Henry, 11/3/19-12/8/19 3 Derrick Henry, 2018-20 5 Earl Campbell, 9/16/79-10/14/79 Nine players, last by DeMarco Season 5 DeMarco Murray, 10/16/16-11/13/16 Murray in 2016 5.60 Chris Johnson, 2009 4 (Eight times, last by Ryan 5.36 Derrick Henry, 2020 Tannehill, 12/20/20-9/12/21) INDIVIDUAL RECORDS: PASSING Most Seasons Leading Team 1,219 Ryan Tannehill, 2019-21 Game, Opponent Warren Moon, 1984-93 Colt McCoy, @ Cleveland, 10/2/11 10 1,190 Vince Young, 2006-10 61 Peyton Manning, @ Denver, 12/8/13 9 Dan Pastorini, 1971-79 1,081 Kerry Collins, 2006-10 59 8 Steve McNair, 1997-2003, 2005 824 Pete Beathard, 1967-69 54 Matt Barkley, @ Chicago, 11/27/16 Ken Stabler, 1980-81 54 Blake Bortles, Jacksonville, 10/27/16 739 54 Matt Schaub, Houston, 12/19/10 **Most Consecutive Seasons Leading Team** 10 Warren Moon, 1984-93 Season 54 Eric Zeier, @ Cleveland, 11/5/95 53 (four times, last by Matt Ryan, @ 9 Dan Pastorini, 1971-79 Warren Moon, 1991 655 7 George Blanda, 1960-66 584 Warren Moon, 1990 Atlanta, 9/29/19) 7 Steve McNair, 1997-2003 520 Warren Moon, 1993 518 Matt Hasselbeck, 2011 COMPLETIONS 505 George Blanda, 1964 **ATTEMPTS** 492 Steve McNair, 1998 Career 492 Steve McNair, 2002 Warren Moon, 1984-93 Career 2,632 2,305 Steve McNair, 1995-2005 4,546 Warren Moon, 1984-93 Game 3.871 Steve McNair, 1995-2005 1.426 Dan Pastorini, 1971-79

George Blanda, @ Buffalo, 11/1/64

Billy Volek, @ Oakland, 12/19/04

George Blanda, vs. Oakland,

11/7/65

1.347

1,110

815

George Blanda, 1960-66

Marcus Mariota, 2015-19

Ryan Tannehill, 2019-21

68

60

60

2.784

2,767

1,765

George Blanda, 1960-66

Marcus Mariota, 2015-19

Dan Pastorini, 1971-79

,,,,,,,,,,,,,,,,,,,,,,,,,,,,,,,,,,,,,,,			
	178 (17)	III'AIBH	PASSING

		TUNIAIN	UAL RELUKUS: PASSING		
689	Vince Young, 2006-10	64.5	Ken Stabler, 1980 (293 of 454)	5	Steve McNair, 1998, 2001-03, 2005
613	Kerry Collins, 2006-10	63.2	Chris Chandler, 1995 (225 of 356)	3	George Blanda, 1961, 1963-64
458	Ken Stabler, 1980-81	62.6	Steve McNair, 2000 (248 of 396)		g,,
	·	62.5	Steve McNair, 2003 (250 of 400)	Most Gam	es, 400 or More Passing Yards,
Season				Career	_
404	Warren Moon, 1991	Game (Mir	n. 20 attempts)	4	Warren Moon, 1984-93
362	Warren Moon, 1990	95.7	Marcus Mariota, @ Houston,	2	Billy Volek, 2000-06
319	Matt Hasselbeck, 2011		11/26/18 (22 of 23)	2	George Blanda, 1960-66
315	Ryan Tannehill, 2020	88.5	Chris Chandler, @ Cincinnati,	1	Ryan Fitzpatrick, 2013
303 301	Warren Moon, 1993 Steve McNair, 2002	85.7	9/24/95 (23 of 26) Ken Stabler, vs. Baltimore, 9/21/80	1 1	Jacky Lee, 1960-63; 1966-67 Steve McNair, 1995-2005
299	Ryan Tannehill, 2021	05.7	(18 of 21)	'	Steve McNail, 1993-2003
293	Ken Stabler, 1980	82.6	Steve McNair, vs. Indianapolis,	Most Gam	es, 400 or More Passing Yards,
200		02.0	12/8/02 (19 of 23)	Season	ise, ise or mere raceing raide,
Game		82.6	Warren Moon, vs. Miami, 10/1/89	2	Billy Volek, 2004
41	Warren Moon, vs. Dallas, 11/10/91		(19 of 23)	2	George Blanda, 1961
40	Billy Volek, @ Oakland, 12/19/04	82.1	Ken Stabler, @ Cleveland, 9/15/80	2	Warren Moon, 1991
39	Billy Volek, @ San Diego, 10/3/04		(23 of 28)		
37	George Blanda, @ Buffalo, 11/1/64	81.8	Marcus Mariota, vs. Jacksonville,		es, 300 or More Passing Yards,
36	Ryan Fitzpatrick, vs. Arizona,	00.0	10/27/16 (18 of 22)	Career	W 4004.00
26	12/15/13 Warren Moon, vs. Seattle, 11/7/93	80.0	Chris Chandler, @ Cleveland,	38 15	Warren Moon, 1984-93
36	warren woon, vs. Seattle, 11/7/93		11/5/95 (16 of 20)	15	George Blanda, 1960-66
Game, Op	nonent		VADDO GAINED	Most Gam	es, 300 or More Passing Yards,
40	Colt McCoy, @ Cleveland, 10/2/11		YARDS GAINED	Season	ise, eve er mere i deemig raide,
39	Peyton Manning, @ Denver, 12/8/13	Caraar		9	Warren Moon, 1990
37	Peyton Manning, @ Indianapolis,	Career 33 685	Warren Moon, 1984-93	6	Warren Moon, 1991
	11/3/02		Steve McNair, 1995-2005		
36	Tim Couch, Cleveland, 9/22/02	· ·	George Blanda, 1960-66		secutive Games, 300 or More Pass-
36	Peyton Manning, Indianapolis,		Dan Pastorini, 1971-79	ing Yards	Manage Manage 4000
36	10/11/09 Drew Brees, New Orleans, 12/11/11	13,207	Marcus Mariota, 2015-19	4 3	Warren Moon, 1990 George Blanda, 1964
36	Patrick Mahomes, Kansas City,	9,679	Ryan Tannehill, 2019-21	3	Warren Moon, 1985
00	11/10/19	8,098	Vince Young, 2006-10	3	Warren Moon, 1991
36	Nick Foles, Chicago, 11/8/20	6,804	Kerry Collins, 2006-10		
		5,190 5,128	Ken Stabler, 1980-81 Pete Beathard, 1967-69	Longest P	ass Completion (All TDs)
	ive Completions in a Game (Since	5,126	rete beatilatu, 1907-09	98	Jacky Lee (to Willard Dewveall), vs.
1997)		Season			S.D., 11/25/62
19	Marcus Mariota, @ Houston,	4,690	Warren Moon, 1991	95	George Blanda (to Dick Compton),
45	11/26/18	4,689	Warren Moon, 1990	00	vs. Buffalo, 12/5/65
15	Marcus Mariota, vs. Philadelphia, 9/30/18	3,819	Ryan Tannehill, 2020	92	Jacky Lee (to Bill Groman), vs. Denver, 11/20/60
	9/30/10	3,631	Warren Moon, 1989		Deliver, 11/20/00
Consecut	ive Completions to Begin a Game	3,571	Matt Hasselbeck, 2011	Longest P	ass Completion, Opponent (All
(Since 199		3,489	Warren Moon, 1986	TDs)	Семения, серения (
` 19	Marcus Mariota, @ Houston,	3,485	Warren Moon, 1993	94	Jack Kemp (to Glenn Bass), Buffalo,
	11/26/18	Game			10/11/64
10	Marcus Mariota, vs. Green Bay,	527	Warren Moon, @ Kansas City,	90	John McCormick (to Bob Scarpitto),
4.0	11/13/16	0	12/16/90		@ Den 10/17/65
10	Steve McNair, @ New England, 9/20/98	492	Billy Volek, @ Oakland, 12/19/04		
	9/20/90	464	George Blanda, @ Buffalo, 10/29/61	TO	UCHDOWN PASSES
COMP	I ETION DEDCENTAGE	457	Jacky Lee, @ Boston, 10/13/61		
COMP	PLETION PERCENTAGE	432	Warren Moon, vs. Dallas, 11/10/91	Career	W M 4004.00
C (M	inimum 4 500 attaments)	0		196	Warren Moon, 1984-93
62.9	inimum 1,500 attempts) Marcus Mariota, 2015-19 (1,110 of	Game, Op 446	Patrick Mahomes, Kansas City,	165 156	George Blanda, 1960-66 Steve McNair, 1995-2005
02.9	1,765)	440	11/10/19	96	Dan Pastorini, 1971-79
59.5	Steve McNair, 1995-2005 (2,305 of	425	Peyton Manning, @ Indianapolis,	00	Barri astorini, 1971 79
	3,871)		12/5/04	Season	
57.9	Warren Moon, 1984-93 (2,632 of	407	Tom Flores, @ Oakland, 12/22/63	36	George Blanda, 1961
	4,546)	406	Tony Romo, @ Dallas, 10/10/10	33	Warren Moon, 1990
51.5	Dan Pastorini, 1971-79 (1,426 of	397	Peyton Manning, @ Denver, 12/8/13	33	Ryan Tannehill, 2020
40.4	2,767)	397	Matt Ryan, @ Atlanta, 9/29/19	27	George Blanda, 1962
48.4	George Blanda, 1960-66 (1,347 of 2,784)	393	Andrew Luck, @ Indianapolis, 9/28/14	26 24	Marcus Mariota, 2016 Steve McNair, 2003
	2,704)	389	Drew Brees, @ New Orleans,	24	George Blanda, 1963
Season		503	11/8/15	24	George Blanda, 1960
70.3	Ryan Tannehill, 2019 (201 of 286)	389	Jim McMahon, @ San Diego,	2-7	553go Bianaa, 1000
68.9	Marcus Mariota, 2018 (228 of 331)		9/17/89	Game	
65.6	Cody Carlson, 1992 (149 of 227)			7*	George Blanda, vs. N.Y. Titans,
65.5	Ryan Tannehill, 2020 (315 of 481)	Most Seas	sons, 3,000 or More Passing Yards		11/19/61
64.7	Warren Moon, 1992 (224 of 346)	6	Warren Moon, 1984-93		

INDIVIDUAL RECORDS: PASSING

- 6 George Blanda, vs. N.Y. Titans. 10/14/62 5 Steve McNair, vs. Jacksonville, 12/26/99 5 Warren Moon, at Cincinnati, 10/11/92
- 5 Warren Moon, at Cleveland, 11/18/90
- 5 Warren Moon, vs. Cincinnati, 10/14/90
- * Tied for NFL record

Game, Opponent

- Tom Flores, @ Oakland, 12/22/63 6
- Tom Brady, @ New England, 6 10/18/09
- 6 Ryan Fitzpatrick, @ Houston, 11/30/14
- 5 Joe Namath, @ N.Y. Jets, 9/18/66
- 5 Craig Morton, @ Dallas, 12/20/70
- 5 Jim Kelly, Buffalo, 9/24/89
- 5 Kerry Collins,@ Oakland, 12/19/04 5 Ben Roethlisberger, @ Pittsburgh,
- 5 Blake Bortles, Jacksonville, 12/6/15

Most Consecutive Games, Touchdown Pass

- Steve McNair, 2001-2002 23
- Warren Moon, 1990-91 21
- 17 Warren Moon, 1992-93
- 15 George Blanda, 1963-64
- 14 George Blanda, 1964-65
- 14 Ryan Tannehill, 2020-21

HAD INTERCEPTED

Career

189 George Blanda, 1960-66 166 Warren Moon, 1984-93 139 Dan Pastorini, 1971-79

Season

- 42 George Blanda, 1962 28 Ken Stabler, 1980 26 Warren Moon, 1986
- Game
 - 6 George Blanda, @ Buffalo, 9/9/62 6 George Blanda, vs. Denver, 11/14/65

Game, Opponent

- Joe Namath, @ N.Y. Jets, 10/15/67 6
- 6 Bobby Hebert, Atlanta, 12/5/93
- 5 Rick Norton, @ Miami, 11/23/69
- 5 Keith Null, St. Louis, 12/13/09
- 8 times, last by Mark Sanchez, N.Y. 4 Jets. 12/17/12

Most Consecutive Passes Attempted, No INT's

- 205 Marcus Mariota, 2018-19 161 Kerry Collins, 2008 159 Jake Locker, 2012-13 154 Billy Joe Tolliver, 1994
- Most Attempts, No Interceptions, Game
 - Warren Moon, vs. Dallas, 11/10/91 56

PASSER RATING

Career (minimum 1,500 attempts)

- 89.6 Marcus Mariota, 2015-19
- 83.3 Steve McNair, 1995-05
- 80.4 Warren Moon, 1984-93
- 62.5 George Blanda, 1960-66

61.0 Dan Pastorini, 1971-79

Season (minimum 14 att. per team game)

- Ryan Tannehill, 2019 117.5
- 106.5 Ryan Tannehill, 2020
- 100.4 Steve McNair, 2003
- 96.8 Warren Moon, 1990
- 95.6 Marcus Mariota, 2016 92.3 Marcus Mariota, 2018
- 91.5 Marcus Mariota, 2015
- 91.3 George Blanda, 1961 90.2 Steve McNair, 2001
- Game (minimum 20 attempts)
 - Chris Chandler, @ Cincinnati, 158.3 9/24/95
 - 149.8 Marcus Mariota, vs. Green Bay, 11/13/16
 - 148.1 Marcus Mariota, vs. Jacksonville, 10/27/16
 - 147.7 Marcus Mariota, @ Houston, 11/26/18
 - 146.8 Steve McNair, vs. Houston, 10/12/03
 - 146.1 Warren Moon, @ Cleveland, 11/18/90
 - 145.8 Ryan Tannehill, vs. Detroit, 12/20/20
 - 145 7 Ryan Tannehill, vs. Jacksonville,
 - 145.1 Warren Moon, vs. Buffalo, 11/26/90
 - 143 1 Chris Chandler, vs. Denver, 11/26/95

INDIVIDUAL RECORDS: PASS RECEIVING

RECEPTIONS

Most Seasons Leading Team

- Ken Burrough, 1971-81 7
- 5 Haywood Jeffires, 1987-95
- 5 Frank Wycheck, 1996-2000

Most Consecutive Seasons Leading Team

- 6 Ken Burrough, 1974-79
- Frank Wycheck, 1996-2000 5
- Delanie Walker, 2014-2017 4
- 4 Charlie Hennigan, 1961-64
- 4 Derrick Mason, 2001-04
- 3 Alvin Reed, 1968-70

Career

- Ernest Givins, 1986-94 542
- 515 Haywood Jeffires, 1987-95
- 482 Frank Wycheck, 1995-2002
- 480 Drew Hill, 1985-91
- Derrick Mason, 1997-2004 453
- 410 Charlie Hennigan, 1960-66
- 408 Ken Burrough, 1971-81

Season

- 101 Charlie Hennigan, 1964
- 100 Haywood Jeffires, 1991
- 96 Derrick Mason, 2004
- 95 Derrick Mason, 2003
- 94 Delanie Walker, 2015

- Kendall Wright, 2013 94
- 90 Drew Hill, 1991
- 90 Haywood Jeffires, 1992

Game

- Charlie Hennigan, @ Boston, 13 10/13/61
- 13 Haywood Jeffires, @ N.Y. Jets,
- 10/13/91 Drew Bennett, @ Oakland, 12/19/04
- 13 12 Sid Blanks, @ San Diego, 9/12/64
- 12 Charlie Hennigan, @ Buffalo, 11/1/64
- 12 Charlie Hennigan, vs. Boston, 11/29/64
- 12 Derrick Mason, vs. Baltimore, 11/12/01
- 12 Derrick Mason, @ NYG, 12/1/02
- 12 Derrick Mason, @ San Diego,
- 12 Drew Bennett, vs. KC, 12/13/04
- 12 Kendall Wright, vs. Arizona, 12/15/13

Game, Opponent

- Cris Carter, @ Minnesota, 10/8/95 12
- 12 Brian Westbrook, @ Philadelphia,
- 12 Chad Johnson, @ Cincinnati, 11/25/07

11/19/06

- 12 Reggie Wayne, @ Indianapolis, 12/30/07
- 12 Jordy Nelson, @ Green Bay, 11/13/16
- 12 Michael Thomas, New Orleans, 12/22/19
- 11 12 times, last by Cooper Kupp, at L.A. Rams, 11/7/21

Most Consecutive Games, Pass Reception

- Frank Wycheck, 1996-2002 99
- 83 Delanie Walker, 2013-19
- 82 Ernest Givins, 1988-93
- 82 Charlie Hennigan, 1960-66 80 Ken Burrough, 1971-78
- 76 Drew Hill, 1986-91
- 71 Nate Washington, 2009-13
- 63 Kendall Wright, 2012-16
- 58 Bob McLeod, 1961-66 55 Charley Frazier, 1962-68

Most Seasons, 50 or More Pass Receptions

- Ernest Givins, 1986-93 8
- 6 Drew Hill, 1985-86, 1988-91
- 6 Haywood Jeffires, 1990-95
- 6 Frank Wycheck, 1996-2001 5
- Delanie Walker, 2013-17
- 5 Derrick Mason, 2000-04 4 Charlie Hennigan, 1961-64
- 3 Curtis Duncan, 1990-92

<u>INDIVIDUAL RECORDS: PASS RECEIVING</u>

4

Justin McCareins, 11/9/2003-

Most Cons. Seasons, 1,000 or More Yds.

		Pass Re	c., Career		12/1/2003
	YARDS	4	Derrick Mason, 2001-04	4	Kevin Dyson, 11/4/2001-11/25/2001
	IANDO	2	A.J. Brown , 2019-20	4	Willie Davis, 9/1/1996-09/29/1996
Career		2	Charlie Hennigan, 1963-64	4	Curtis Duncan, 10/25/1987–
7,935	Ernest Givins, 1986-94	2	Tim Smith, 1983-84		11/15/1987
7,935	•			4	Dave Casper, 9/19/1982-12/5/1982
6,907		Most Ga	mes, 100 or More Yards Pass	4	Charlie Hennigan, 11/19/1961–
6,823	Charlie Hennigan, 1960-66	Receivin	g, Career		12/10/1961
6,119	Haywood Jeffires, 1987-95	26	Charlie Hennigan, 1960-66		
0,110	riaywood defines, 1507-55	24	Drew Hill, 1985-91	RF	CEIVING AVERAGE
Season		18	Ernest Givins, 1986-94	111	EGEIVING AVERAGE
1,746	Charlie Hennigan, 1961			Career (m	ninimum 200 receptions)
1,561	Charlie Hennigan, 1964		mes, 100 or More Yards Pass	16.9	Ken Burrough, 1971-81
1,001	Onamo Homigan, 1004		g, Season	16.6	Charlie Hennigan, 1960-66
Game		9	Charlie Hennigan, 1964	15.6	Drew Hill, 1985-91
272	Charlie Hennigan, @ Boston,			15.1	Tim Smith, 1980-86
	10/13/61		TOUCHDOWNS	15.0	Nate Washington, 2009-14
245	Haywood Jeffires, @ Kansas			14.8	Drew Bennett, 2001-06
	City, 12/16/90	Career		14.6	Ernest Givins, 1986-94
233	Drew Bennett, vs. Kansas City,	51	Charlie Hennigan, 1960-66	13.8	Corey Davis, 2017-20
	12/13/04	47	Ken Burrough, 1971-81	13.5	Derrick Mason, 1997-04
232	Charlie Hennigan, @ Buffa-	47	Drew Hill, 1985-91		
	lo,10/29/61	47	Haywood Jeffires, 1987-95	Season (ı	minimum 32 receptions per 16
225	Kenny Britt, vs. Philadelphia,	46	Ernest Givins, 1986-94	games) `	
	10/24/10			23.5	Chris Sanders, 1995
210	Drew Hill, @ Indianapolis,12/22/85	Season		23.5	Bill Groman, 1961
		17	Bill Groman, 1961	22.0	Charlie Joiner, 1971
Game, O	pponent	12	Bill Groman, 1960	21.3	Charlie Hennigan, 1961
247	Art Powell, @ Oakland, 12/22/63	12	Charlie Hennigan, 1961	20.5	Bill Groman, 1960
238	DeAndre Hopkins, @ Houston,	12	Charles Frazier, 1966	20.2	A.J. Brown , 2019
	11/30/14			20.2	Drew Hill, 1987
212	Don Maynard, @ N.Y. Jets, 10/20/69	Game		20.1	Ken Burrough, 1975
210	Bake Turner, N.Y. Jets, 11/10/63	3	17 times, last by Kenny Britt, vs. Philadelphia, 10/24/10	19.8	Charley Frazier, 1966
Longest	Pass Reception (All TDs)			Game (m	inimum 3 receptions)
98	Willard Dewveall, vs. San Diego,	Game, O	• •	60.7	Bill Groman, vs. Den, 11/20/60 (3
	11/25/62	4	Art Powell, @ Oakland,12/22/63		rec.)
95	Dick Compton, vs. Buffalo, 12/5/65	4	Bob Hayes, @ Dallas, 12/20/70	46.3	Willard Dewveall, at SD, 11/25/62 (3
92	Bill Groman, vs. Denver, 11/20/60	3	12 times, last by Davante Adams, @		rec.)
			Green Bay, 12/27/20	44.7	Bill Groman, vs. Den, 11/05/61 (3
	Pass Reception, Opponent (All TDs)				rec.)
94	Glenn Bass, Buffalo, 10/11/64		nsecutive Games Catching TD Pass	42.0	Ernest Givins, at Cle, 11/22/87 (3
90	Bob Scarpitto, @ Denver 10/17/65	8	Bill Groman, 10/1/1961–11/19/1961	44.0	rec.)
86	Warrick Dunn, @ Atlanta, 11/23/03	6	Bill Groman, 10/16/1960–11/25/1960	41.3	Drew Bennett, at Ind, 12/05/04 (3
M 1 C		5	A.J. Brown , 10/13/2020–11/8/2020	40.7	rec.)
	sons, 1,000 or More Yds. Pass	5	Kenny Britt, 9/26/2010–10/24/2010	40.7	Derrick Mason, vs. Cle, 12/02/01 (3
Receiving		5	Chris Sanders, 11/12/1995–	40.0	rec.)
4	Derrick Mason, 2001-04		12/10/1995	40.0	Butch Woolfolk, vs. Mia, 09/08/85 (3

INDIVIDUAL RECORDS: PUNTING

Ken Burrough, 11/6/1977-12/4/1977

Kenny Britt, 12/26/2010-9/18/2011

PUNTS

Charlie Hennigan, 1960-66

Drew Hill, 1985-91

Career 910 **Brett Kern**, 2009-21 Craig Hentrich, 1998-09 861 522 Jim Norton, 1960-68 431 Cliff Parsley, 1977-82 316 Dan Pastorini, 1971-79 310 Greg Montgomery, 1988-93 Season

3

3

3

Kendall Wright, 2012-14

96	Rich Camarillo, 1994
93	Cliff Parsley, 1979
91	Cliff Parsley, 1978

Game

5

4

11 Rich Camarillo, vs. Pittsburgh, Rich Camarillo, @ Pittsburgh, 11

12/3/95

10 10 times, last by Brett Kern, at Miami, 10/8/17

Game, Opponent

Wayne Crow, @ Oakland, 9/11/60 11 11 Bob Parsons, Chicago, 11/6/77 Mark Royals, Pittsburgh, 11/6/94 11

7 times, last by Donnie Jones, 10

Houston, 12/2/12

Longest Punt

79 Brett Kern, vs. Indianapolis, 12/28/14 79 Jim Norton, vs. Kansas City, 11/22/64 78 Craig Hentrich, @ Pittsburgh, 1/2/2000 77 Greg Montgomery, @ San Diego, 9/19/93

Longest Punt, Opponent

rec.)

Paul Maguire, @Buffalo, 9/21/69 78 78 Marv Bateman, @Buffalo, 9/19/76 74 Chris Hanson, Jacksonville,

11/20/05

INDIVIDUAL RECORDS: PUNTING

AVERAGE GROSS YARDS

Career (minimum 250 attempts)

- 45 9 Brett Kern, 2009-21
- Greg Montgomery, 1988-93 43.6
- 42 9 Craig Hentrich, 1998-2009
- Jim Norton, 1960-68 42.1

Season

- Brett Kern, 2017 497
- 47.6 Brett Kern, 2012
- 47.4 Brett Kern, 2015
- 47.2 Craig Hentrich, 1998
- 47.1 Brett Kern, 2019
- Brett Kern. 2018 47.1
- Greg Montgomery, 1992 46.9
- Brett Kern, 2014 46.8
- 45.8 Brett Kern, 2020
- Greg Montgomery, 1993 45.6
- 45.0 Greg Montgomery, 1990

Game (4 punts)

- Brett Kern, vs. Pittsburgh, 10/25/20 60.5
- 59.2 Greg Montgomery vs. Buffalo,
 - 12/27/92
- Greg Montgomery @ San Diego. 57.6 9/19/93
- Craig Hentrich vs. Jacksonville, 57.5 11/4/01
- 56.8 Brett Kern vs. Seattle, 9/24/17
- Brett Kern vs. Cincinnati, 11/12/17 56.5
- 55.3 Craig Hentrich vs. Pittsburgh, 11/15/98
- 54.9 Brett Kern @ Miami. 10/8/17
- 54.7 Brett Kern vs. Indianapolis, 12/28/14

Brett Kern @ New England, 12/20/15 54.4

Game, Opponent (4 punts)

- Rohn Stark, @ Indianapolis, 9/13/92 58.3
- Brad Maynard, vs. N.Y. Giants, 55.4 10/1/00
- 55.3 Dave Jennings, @ N.Y. Giants, 12/5/82
- 55.1 Paul Maguire. @ Buffalo. 9/21/69
- 55.0 Lee Johnson, vs. Cincinnati, 10/24/93
- 55.0 Chris Jones, vs. Dallas, 9/14/14

AVERAGE NET YARDS (SINCE 1976)

Career (minimum 250 attempts)

- Brett Kern, 2009-21 40.8
- 37.2 Craig Hentrich, 1998-09
- Greg Montgomery, 1988-93 36.6
- 32.3 Cliff Parsley, 1977-82

Season (minimum 40 attempts per 16 games)

- 44.6 Brett Kern, 2017
- 43.1 Brett Kern, 2019
- 41.7 Brett Kern, 2018
- 40.8 Brett Kern, 2014
- Brett Kern, 2012 40.4
- 40.3 Brett Kern, 2015 39.7 Brett Kern, 2013
- Brett Kern, 2011 394
- 39.2 Craig Hentrich, 1998
- 39.1 Greg Montgomery, 1993

Game (minimum 4 punts)

- Brett Kern @ Miami, 10/8/17 50.2
- Brett Kern vs. Kansas City, 49.8 11/10/19
- 498 Greg Montgomery vs. San Diego, 9/19/93
- 49.4 Greg Montgomery vs. Buffalo, 12/27/92
- 49.2 Brett Kern vs. Buffalo. 10/6/19 49.0 Brett Kern @ Jacksonville, 11/25/12
- 48.8 Brett Kern @ Baltimore, 11/9/14
- 48.7 Brett Kern vs. Houston, 10/26/14
- 48.6 Brett Kern @ San Diego, 9/16/12
- 48 5 Craig Hentrich vs. Jacksonville, 11/4/01
- 48.2 Brett Kern vs. Seattle, 9/24/17

Game, Opponent (minimum 4 punts)

- Rohn Stark, @ Indianapolis, 9/13/92 59.5
- 50.0 Pat McAfee, vs. Indianapolis,
 - 9/27/15
- 49.8 Pat McAfee, @ Indianapolis, 12/9/12
- Shane Lechler, vs. Oakland, 9/12/10 49.5
- 49.4 Matt Haack, @ Miami, 10/8/17
- 493 Josh Miller, vs. Pittsburgh, 11/21/99 49.0
- Kevin Huber, @ Cincinnati, 9/21/14 Ben Graham, vs. Arizona, 11/29/09 48.0
- 48.0 Brian Hansen, vs. N.Y. Jets,
- 12/24/94
- 47.8 Bryan Anger, @ Houston, 12/29/19

INDIVIDUAL RECORDS: PUNT RETURNS

Most Seasons Leading Team

- Carl Roaches, 1980-84 5
- 5 Derrick Mason, 1998-2001, 2004
- 4 Billy Johnson, 1974-80
- 4 Bobby Jancik, 1962-67

Most Consecutive Seasons Leading Team

- Carl Roaches, 1980-84 5
- 4 Billy Johnson, 1974-80
- 4 Bobby Jancik, 1962-67 4
 - Derrick Mason, 1998-2001

PUNT RETURNS

Career

- Derrick Mason, 1997-2004 182
- 155 Billy Johnson, 1974-80
- 151 Carl Roaches, 1980-84
- 104 Willie Drewrey, 1985-88, 1993
- 102 Marc Mariani, 2010-11, 2016

Season

- 51 Derrick Mason, 2000
- 47 Carl Roaches, 1980
- Marc Mariani, 2011 46
- 41 Willie Drewrey, 1993
- 40 Billy Johnson, 1975 39 Carl Roaches, 1981
- 38 Billy Johnson, 1976

- Game 8
 - Pacman Jones, @ Miami, 12/24/05
 - 7 Billy Johnson, vs. Tampa Bay, 9/12/76
 - 7 Willie Drewrey, vs. Indianapolis. 11/23/86

Game, Opponent

- Mike Fuller, San Diego, 12/17/78
- 7 Ron Fellows, Dallas, 12/13/82
- 7 Eric Metcalf, Cleveland, 11/8/92
- 6 6 times, last by Travis Benjamin, @
 - Cleveland, 9/20/15

YARDS GAINED

Career

- 2,040 Billy Johnson, 1974-80
- 1,590 Derrick Mason, 1997-2004
- 1,095 Carl Roaches, 1980-84
- 1,054 Marc Mariani, 2010-11, 2016
- Willie Drewrey, 1985-88, 1993 771

Season

- Derrick Mason, 2000 662
- 612 Billy Johnson, 1975
- Billy Johnson, 1977 539

Game

Darius Reynaud, vs. Jacksonville, 160 12/30/12

- 127 Billy Johnson, vs. Cincinnati,
- 10/5/75 117 Derrick Mason, vs. Cleveland,
- 11/19/2000 113 Billy Johnson, @ San Francisco,
- 12/7/75 110 Billy Johnson, vs. Cleveland, 10/16/77
- 104 Billy Johnson, @ Cleveland, 9/22/74
- 104 Carl Roaches, @ Cincinnati, 9/28/80
- 103 Billy Johnson, vs. N.Y. Jets, 9/18/77
- 103 Marc Mariani, @ Carolina, 11/13/11 101 Pacman Jones, vs. New England,
 - 12/31/06

Game, Opponent

100

- Pete Athas, New Orleans, 10/3/76 161
- 154 Travis Benjamin, @ Cleveland, 9/20/15
- 133 Bruce Taylor, San Francisco, 11/15/70
- 126 Billy Johnson, Boston, 11/5/67 105 Dennis Northcutt, Cleveland,
- 9/22/02 102 R.W. McQuarters, Chicago, 11/14/04

Jon Staggers, Green Bay, 11/19/72

Longest Punt Return (All TDs)

Pacman Jones, @ Philadelphia, 90 11/19/06

INDIVIDUAL RECORDS: PUNT RETURNS

87 Billy Johnson, vs. Cleveland, 10/16/77 87 Marc Mariani, vs. Washington, 11/21/10

83 Billy Johnson, vs. Miami, 11/16/75

Longest Return, Opponent (All TDs)

Bill Baird, N.Y. Jets, 11/10/63 Jon Staggers, Green Bay, 11/19/72 85 83 Phillip Buchanan, @ Oakland,

9/29/02

82 Keith Moody, Buffalo, 10/15/78

82 Corey Sawyer, Cincinnati, 9/25/94 YARDAGE AVERAGE

Career

13.2 Billy Johnson, 1974-80

Season

Billy Johnson, 1977 15.4

TOUCHDOWNS

Career

5 Billy Johnson, 1974-80 4 Pacman Jones, 2005-06

Season

Billy Johnson, 1975 3 3 Pacman Jones, 2006 Game

2 Darius Reynaud, vs. Jacksonville (69 and 81 yards), 12/30/12 19 times, last by Tommie Campbell 1

(65 yds), vs. Detroit, 9/23/12

Game, Opponent

15 times, last by Jakeem Grant (74 yds), @ Miami, 10/9/16

INDIVIDUAL RECORDS: KICKOFF RETURNS

KICKOFF RETURNS

Most Seasons Leading Team

4 Billy Jancik, 1962-67 4 Billy Johnson, 1974-80 4 Carl Roaches, 1980-84

Most Consecutive Seasons Leading Team

Billy Johnson, 1974-77

Career

Bobby Jancik, 1962-67 158 Derrick Mason, 1997-2004 156 150 Carl Roaches, 1980-84 121 Billy Johnson, 1974-80 Marc Mariani, 2010-11, 2016 118 Mel Gray, 1995-97 111

Marc Mariani, 2010

Season 60

53 Darius Reynaud, 2012 53 Mel Gray, 1995 50 Mel Gray, 1996 50 Bobby Wade, 2006 Bobby Jancik, 1963 45 43 Pacman Jones, 2005 42 Mike Archie, 1998 42 Derrick Mason, 2000

Game

Bobby Jancik, vs. Boston, 12/8/63 8 8 Bobby Jancik, @ Oakland, 12/22/63 8 Jason McAddley, vs. Denver, 12/25/04

Game, Opponent

8 Brian Baschnagel, Chicago, 11/6/77 8 Antonio Chatman, @ Green Bay,

7 Bo Roberson, @ Oakland, 12/22/63

7 Glyn Milburn, Denver, 11/26/95 7 David Dunn, @ Cincinnati, 9/24/95

Aveion Cason, @ Detroit, 11/27/08

7 Deji Karim, @ Jacksonville, 10/18/10

7 Michael Walker, vs. Jacksonville, 11/24/19

YARDS GAINED

Career

Bobby Jancik, 1962-67 4,185 3.496 Derrick Mason, 1997-2004 3.276 Carl Roaches, 1980-84 2,902 Billy Johnson, 1974-80 2.838 Marc Mariani, 2010-11, 2016 2,592 Mel Gray, 1995-97

Season

1,530 Marc Mariani, 2010 1,317 Bobby Jancik, 1963 1,240 Darius Reynaud, 2012 1,224 Mel Gray, 1996 Bobby Wade, 2006 1.194 1,183 Mel Gray, 1995 1,132 Derrick Mason, 2000 1,127 Pacman Jones, 2005

Game

240 Bobby Jancik. @ Oakland. 12/22/63 221 Bobby Jancik, vs. Boston, 12/8/63 209 Leon Washington, @ Denver,

Game, Opponent

Brian Baschnagel, Chicago, 11/6/77 185 178 Glyn Milburn, Denver, 11/26/95 168 Deji Karim, @ Jacksonville, 10/18/10 167 LaRod Stephens-Howling, Arizona, 11/29/09

Longest Kickoff Return (All TDs)

Darius Reynaud, vs. Detroit, 9/23/12 105 104 Ken Hall, @ N.Y. Titans, 10/23/60

Bob Gresham, @ Cincinnati, 9/23/73

103

Derrick Mason, @ Cincinnati, 101 11/18/01

100 Marc Mariani (16 yards) & Tommie Campbell (84 yards), vs. Tampa Bay, 11/27/11

98 Marc Mariani, vs. Denver, 10/3/10

97 Carl Roaches, vs. Pittsburgh, 9/18/83

96 Carl Roaches, vs. Cincinnati, 10/4/81

Kickoff Return, Opponent (All TDs) Longest

Josh Huff, @ Philadelphia, 11/23/14 107 102 Jakeem Grant, @ Miami, 9/9/18 101 Eric Metcalf, Cleveland, 12/9/90 100 Art Baker, @ Buffalo, 9/9/62 100 Goldie Sellers, @ Denver, 10/2/66 99 Tremain Mack, @ Cincinnati, 11/14/99 99 LaRod Stephens-Howling, Arizona,

11/29/09 98 Alvis Whitted, Jacksonville, 12/26/99

97 Marc Logan, Miami, 10/1/89

AVERAGE YARDAGE

Career (75 returns) Bobby Jancik, 1962-67

Marc Mariani, 2010-11, 2016 24.1 24.0 Billy Johnson, 1974-80 23.4 Mel Gray, 1995-97

Derrick Mason, 1997-2004 22.4 21.8 Carl Roaches, 1980-84

Season

26.5

31.7 Darius Jennings, 2018 31.3 Ken Hall, 1960 30.3 Bobby Jancik, 1962

INDIVIDUAL RECORDS: KICKOFF RETURNS

TOUCHDOWNS

Career

Billy Johnson, 1974-80 2 2 Carl Roaches, 1980-84

Season 1

18 times, last by A.J. Brown, 2020

Game 1

18 times, last by A.J. Brown, @ Indianapolis, 11/29/20

Game, Opponent

13 times, last by Jakeem Grant, @ Miami, 9/9/18

INDIVIDUAL RECORDS: COMBINED YARDS

Combined Yards = Rushing + Receiving + Interception Returns + Kickoff Returns + Punt Returns + Fumble Returns

Career

- 12,153 Eddie George, 1996-03 (10,009 rushing, 2,144 receiving)
- 11,202 Derrick Mason, 1997-2004 (6,114 rec., 3,496 KO returns, 1,590 PR, 2 rushina)
- 9,985 Chris Johnson, 2008-2013 (7,966 rushing, 2,003 receiving, 17 KO returns)
- 9,292 Earl Campbell, 1978-84 (8,574 rushing, 718 receiving)
- Ernest Givins, 1986-94 (7,935 re-8,704 ceiving, 397 PR, 345 rushing, 27 KO returns)

- 7,643 **Derrick Henry**, 2016-21 (6,797 rushing, 846 receiving)
- 7,500 Drew Hill, 1985-91 (1 rushing, 7,477 receiving, 22 KO returns)
- Ken Burrough, 1971-81 (6,907 re-7,421 ceiving, 455 KO returns, 59 rushing)

Season

- 2.690 Derrick Mason, 2000 (1 rushing, 895 receiving, 1,132 kickoff returns, 662 punt returns)
- Chris Johnson, 2009 (2,006 rushing, 2.509 503 receiving)
- Derrick Henry, 2020 (2,027 rush-2,141 ing, 114 receiving)
- Billy Cannon, 1961, (948 rushing, 2,043 586 receiving, 70 punt returns, 439 kickoff returns)

- 2,004 Derrick Mason, 2001, (1,128 receiving, 748 kick returns, 128 punt returns)
- 1.981 Earl Campbell, 1980, (1,934 rushing, 47 rec.)
- 1,962 Eddie George, 2000 (1,509 rushing, 453 rec.)

Game

373 Billy Cannon, @ N.Y. Titans, 12/10/61

INDIVIDUAL RECORDS: YARDS FROM SCRIMMAGE

Scrimmage Yards = Rushing + Receiving

Career

- 12,153 Eddie George, 1996-2003 (10,009 rushing, 2,144 receiving) 9,968 Chris Johnson, 2008-2013 (7,966
- rushing, 2,003 receiving) 9,292 Earl Campbell, 1978-1984 (8,574 rushing, 718 receiving)
- Ernest Givins, 1986-1994 (345 rush-8,280 ing, 7,935 receiving)
- **Derrick Henry**, 2016-21 (6,797 rushing, 846 receiving)
- 7.478 Drew Hill, 1985-1991 (1 rushing, 7,477 receiving)

Season

- *2,509 Chris Johnson, 2009 (2,006 rushing, 503 receiving)
- Derrick Henry, 2020 (2,027 rush-2,141 ing, 114 receiving)
- 1,981 Earl Campbell, 1980 (1,934 rushing, 47 receiving)
- 1.962 Eddie George, 2000 (1,509 rushing, 453 receiving)
- * Denotes NFL Record

Game

- Billy Cannon, @ N.Y. Titans, 330 12/10/61
- 284 Chris Johnson, vs. Houston, 9/20/09

- Charlie Hennigan, @ Boston, 272 10/13/61
- 264 Derrick Henry, at Houston, 1/3/21
- 250 Derrick Henry, vs. Houston,
- 10/18/20
- 249 Eddie George, vs. Oakland, 12/9/99 245 Haywood Jeffires, @ Kansas City,
- 12/16/90 239 Chris Johnson, vs. Jacksonville,
- 11/1/09 238 Derrick Henry, vs. Jacksonville,
- 12/6/18
- 237 Derrick Henry, at Seattle, 9/19/21

INDIVIDUAL RECORDS: INTERCEPTIONS

Most Seasons Leading Team

- Darryll Lewis, 1991-98 5 4 Samari Rolle, 1998-04
- 4 Michael Griffin, 2008, 2010-12
- 3 Kevin Bvard. 2017-19
- 3 Jason McCourty, 2011-12, 2014
- 3 Jim Norton, 1960-68

Most Consecutive Seasons Leading Team

Darryll Lewis, 1994-98 5

Career

45 Jim Norton, 1960-68 31 Cris Dishman, 1988-96 30 Freddy Glick, 1961-66

- 27 Tony Banfield, 1960-65
- 27 W.K. Hicks, 1964-69
- 27 Darryll Lewis, 1991-98
- 26 Mike Reinfeldt, 1976-83
- 25 Ken Houston, 1967-72
- 25 Michael Griffin, 2007-15
- 24 Zeke Moore, 1967-77
- 23 Kevin Byard, 2016-21
- 23 Willie Alexander, 1971-79
- 23 Samari Rolle, 1998-2004

Season

- 12 Freddy Glick, 1963 12 Mike Reinfeldt, 1979
- 10 Miller Farr, 1967

Game

Nine players, last by Kevin Byard, @ Cleveland, 10/22/17

Game, Opponent

- Bobby Hunt, @ Kansas City, 10/4/64
- 3 8 times, last by Glover Quin, @ Houston, 11/28/10

Consecutive Games Intercepted By

- Pete Jaquess, 1964 5
- 4 Freddy Glick, 1963
- 4 Jim Norton, 1967
- Miller Farr, 1967

INDIVIDUAL RECORDS: INTERCEPTIONS

- 4 Cris Dishman, 1991, 19934 Bo Orlando, 1991
- 4 Michael Griffin, 2010

YARDS GAINED

Career

650 Ken Houston, 1967-72
592 Jim Norton, 1960-68
540 Darryll Lewis, 1991-98
457 W.K. Hicks, 1964-69

Season

264 Miller Farr, 1967 220 Ken Houston, 1971 205 Mike Reinfeldt, 1979

Game

Miller Farr, @ N.Y. Jets, 10/15/67
Michael Griffin, vs. Pittsburgh, 12/21/08
Zach Brown, vs. Jacksonville, 12/30/12

Game, Opponent

177 Charlie McNeil, @ San Diego, 9/24/61

108 Bobby Hunt, @ Kansas City, 10/4/64

100 Rod Woodson, @ Oakland, 9/29/02

Cortland Finnegan, vs. Houston,

Longest Interception Returns (All TDs)

9/21/08
Pete Jaquess, @ Oakland, 9/19/64
Parryll Lewis, @ Chicago, 10/22/95
Jordan Babineaux, @ Cleveland, 10/2/11
Willie Alexander, @ Green Bay,

9/25/77

Longest Interception Returns, Opponent

98 Bob Suci, @ Boston, 11/1/63 (TD) 95 Marlon McCree, @ Houston, 12/21/03 (TD)

91 Booker Edgerson, @ Buffalo, 11/1/64 (TD)

86 Glen Edwards, Pittsburgh, 9/30/73

Whitney Mercilus, Houston, 12/15/19

85 Adam Archuleta, @ St. Louis, 9/25/05 (TD)

82 Rod Woodson, @ Oakland, 9/29/02

82 Kamu Grugier-Hill, Houston, 11/21/21

TOUCHDOWNS

Career

9 Ken Houston, 1967-72
 5 Miller Farr, 1967-69
 5 Darryll Lewis, 1991-98

Season 4

Ken Houston, 1971

Game

Zach Brown, vs. Jacksonville, 12/30/12

Miller Farr, vs. Buffalo, 12/7/68
Ken Houston, vs. San Diego, 12/19/71

Game, Opponent

Lemar Parrish, Cincinnati, 12/17/72
 many times, last by Trumaine Johnson, vs. N.Y. Jets, 12/2/18

INDIVIDUAL RECORDS: SACKS

Career

105.0 Elvin Bethea, 1968-8374.5 Ray Childress, 1985-9566.0 Jesse Baker, 1979-87

Season

17.0 Elvin Bethea, 1973
15.5 Jesse Baker, 1979
15.0 William Fuller, 1991
14.5 Jevon Kearse, 1999

Game

4.0 Ed Hussmann, vs. Dallas, 11/4/624.0 Ed Hussmann, vs. N.Y. Jets,

11/14/62

- 4.0 Elvin Bethea, @ San Diego, 10/17/76
- 4.0 Jesse Baker, vs. Kansas City, 9/16/79
- 4.0 William Fuller, vs. Pittsburgh, 11/28/93
- 3.5 Jason Jones, vs. Pittsburgh, 12/21/08
- 3.0 35 times, last by **Jeffery Simmons**, at L.A. Rams, 11/7/21

Consecutive Games, One or More Sacks

8 Curley Culp, 1974-758 Jevon Kearse, 1999

7 Sean Jones, 1990

6 Jesse Baker, 1979

6 Jesse Baker, 1981-82

6 Jevon Kearse, 2003

5 Harold Landry III, 2021

5 Harold Landry III, 2019

5 Brian Orakpo, 2016

5 Sean Jones, 19925 William Fuller, 1991

10

Most Games with Two or More Sacks, Career

Jevon Kearse, 1999-2003

26 Elvin Bethea, 1968-83
13 Jesse Baker, 1979-87
13 Ray Childress, 1985-95
12 Sean Jones, 1988-93

INDIVIDUAL RECORDS: FUMBLE RETURNS

Opponents' Fumble Returned for TD's, Career

- 4 Keith Bulluck, 2000-09
- 3 Doug Cline, 1960-66
- 3 Marcus Robertson, 1991-2000
- 2 Johnny Peacock, 1969-70
- 2 Robert Lyles, 1984-90
- 2 Ray Childress, 1985-95
- 2 Cris Dishman, 1988-96
- 2 Antwan Odom, 2004-07
- 2 Jason McCourty, 2009-16
- Wesley Woodyard, 2014-19

Opponents' Fumble Returned for TD's, Season

- 2 Doug Cline, 1961
- 2 Marcus Robertson, 1997

2 Antwan Odom, 2005

Opponents' Fumble Returned for TD's, Game

1 60 times, last by Kevin Byard at Jacksonville, 10/10/21

Longest Fumble Return (All TDs)

- 96 C.L. Whittington, @ New Orleans, 10/3/76
- 93 Robert Lyles, @ Cincinnati, 10/19/86
- 92 Cortland Finnegan, vs. Jacksonville, 12/17/06

INDIVIDUAL RECORDS: BLOCKED KICKS

Blocked Punts Returned for Touchdowns, Career

Cris Dishman, 1988-96 2

Blocked Punts Returned for Touchdowns,

13 times, last by Jason McCourty, vs. Indianapolis. 10/30/11

Blocked Field Goals Returned for Touchdowns, Game

1

Mark Johnston, 62 yards (11/26/61 1 vs. Denver)

- 1 Tony Banfield, 50 yards (12/9/62 vs. Oak)
- Ken Houston, 71 yards (10/15/67 @ 1 N.Y. Jets)
- 1 Donald Mitchell, 69 yards (10/21/01 @ Detroit)
- Tye Smith, 63 yards (12/1/19 @ 1 Indianapolis)

Blocked Field Goal, Last Time

1 DaQuan Jones @ Jacksonville, 12/13/20

Blocked Punt, Last time

Tim Shaw vs. Pittsburgh, 10/11/12

TEAM RECORDS: GAMES WON & LOST

GAMES WON

Most Consecutive Games Won

13 (Dec. 16, 2007-Nov. 16, 2008) 11 (Oct. 17, 1993-Jan. 2, 1994)

Most Consecutive Games Without Defeat

13 (Dec. 16, 2007-Nov. 16, 2008) 11 (Oct. 13, 1961-Sept. 9, 1962) (Oct. 17, 1993-Jan. 2, 1994) 11

Most Games Won, Season

13 (1999, 2000, 2008)

(1993, 2003)12

11 (1962, 1979, 1980, 1991, 2002, 2020)

Most Consecutive Games Won, Season

(Oct. 17, 1993-Jan. 2, 1994)

Most Consecutive Games Won, Start of Season

10 (Sept. 7-Nov. 16, 2008) 5 (Sept. 14-Oct. 18, 2020) 3 (Sept. 12-Sept. 26, 1999) 3 (Sept. 1-Sept. 16, 1991)

Most Consecutive Games Won, End of Season

11 (Oct. 17, 1993-Jan. 2, 1994)

Most Consecutive Games Without Defeat, Season

(Oct. 17, 1993-Jan. 2, 1994) 11

Most Consecutive Games w/out Defeat, Start of Season

10 (Sept. 7-Nov. 16, 2008) 5 (Sept. 14-Oct. 18, 2020) 3 (Sept. 12-Sept. 26, 1999) 3 (Sept. 1-Sept. 16, 1991)

Most Consecutive Games w/out Defeat, End of Season

11 (Oct. 17, 1993-Jan. 2, 1994)

Most Home Games Won, Season

(1999)

7 (1988, 1991, 1993, 2000, 2003, 2008)

Most Consecutive Home Games Won

12 (Sept. 12, 1999-Nov. 5, 2000) 10 (Oct. 6, 2002-Nov. 16, 2003) 9 (Dec. 6, 1987-Nov. 20, 1988) (Nov. 26, 1990-Nov. 17, 1991) 9

Most Consecutive Home Games Without Defeat

(Sept. 12, 1999-Nov. 5, 2000) 12 10 (Oct. 6, 2002-Nov. 16, 2003) (Dec. 6, 1987-Nov. 20, 1988) q 9 (Nov. 26, 1990-Nov. 17, 1991)

Most Road Games Won, Season

(1996, 2000, 2008, 2020)

Most Consecutive Road Games Won

(Dec. 16, 2007-Nov. 27, 2008) (Dec. 1, 2019-Sept. 27, 2020) 5 5 (Nov. 19, 2006-Sept. 24, 2007) 5 (Oct. 17-Dec. 25, 1993) (Oct. 29, 1961-Sept. 9, 1962)

Most Consecutive Road Games Without Defeat

8 (Dec. 16, 2007-Nov. 27, 2008) 6 (Oct. 13, 1961-Sept. 9, 1962)

Most Shutout Games Won or Tied, Season

(1966, 1977, 1993) 2

Overtime Wins, Regular Season

(@ Cincinnati, 9/23/79) 30-27 27-24 (vs. N.Y. Jets, 10/28/79) 23-20 (vs. Pittsburgh, 12/2/84) (@ Indianapolis, 9/4/88) 17-14 (vs. Dallas, 11/10/91) 26-23 (vs. Kansas City, 9/20/92)

23-20 (@ Cincinnati, 10/6/96) 30-27

24-21

(vs. Oakland, 8/31/97)

(vs. Kansas City, 9/10/00) 17-14

31-28 (vs. Tampa Bay, 10/14/01)

32-29 (@ N.Y. Giants, 12/1/02)

(@ Houston, 12/10/06) 26-20

19-16 (vs. Green Bay, 11/2/08)

27-24 (vs. Miami, 12/20/09) 44-41 (vs. Detroit, 9/23/12)

34-28 (@ New Orleans, 11/8/15)

12-9 (@ Cleveland, 10/22/17)

26-23 (vs. Philadelphia, 9/30/18)

42-36 (vs. Houston, 10/18/20)

(@ Baltimore, 11/22/20) 30-24

33-30 (@ Seattle, 9/19/21) (@Indianapolis, 10/31/21) 34-31

GAMES LOST

Most Consecutive Games Lost

(Oct. 9, 1972-Oct. 28, 1973) 18

Most Consecutive Games Without a Victory

(Oct. 9, 1972-Oct. 28, 1973) 18

Most Games Lost, Season

14 (1983, 1994, 2014)

Most Consecutive Games Lost, Season

(Oct. 9-Dec. 17, 1972)

Most Consecutive Games Lost, Start of Season

(Sept. 4-Nov. 6, 1983) 10

Most Consecutive Games Lost, End of Season

11 (Oct. 9-Dec. 17, 1972)

Most Consecutive Games Without Victory, Season

11 (Oct. 9-Dec. 17, 1972)

Most Consecutive Games Without Victory, Start of Season

(Sept. 4-Nov. 6, 1983) 10

Most Consecutive Games Without Victory, **End of Season**

(Oct. 9-Dec. 17, 1972)

Most Consecutive Home Games Lost

(Oct. 9, 1972-Dec. 16, 1973)

Most Consecutive Home Games Without Victory

13 (Oct. 9, 1972-Dec. 16, 1973)

TEAM RECORDS: GAMES WON & LOST

Most Consecutive Road Games Lost

23 (Sept. 27, 1981-Nov. 4, 1984)

Most Consecutive Road Games Without Victory

23 (Sept. 27, 1981-Nov. 4, 1984)

Most Shutout Games Lost or Tied, Season

2 (1972, 1985)

TIE GAMES

Ties

31-31 (@ Boston, 10/13/61) 28-28 (@ N.Y. Jets, 10/15/67)

31-31 (vs. Cincinnati, 11/9/69)

20-20 (@ Denver, 11/16/69)

31-31 (@ San Diego, 10/25/70)

13-13 (vs. New Orleans, 10/3/71)

Most Tie Games, Season

2 (1969)

TEAM RECORDS: SCORING

Most Points, Season

513 (1961) 491 (2020)

435 (2003)

424 (1988)

Fewest Points, Season

136 (1982, nine games)

199 (1967)

Most Points, Game

58 (vs. Cleveland, 12/9/90)

56 (vs. N.Y. Titans, 10/14/62)

(vs. Oakland, 9/9/61)(at Denver, 11/5/61)

49 (vs. San Diego, 12/19/71)

49 (at Oakland, 12/22/63)

49 (vs. N.Y. Titans, 11/19/61)

48 (vs. Cincinnati, 10/14/90)

48 (at N.Y. Titans, 12/10/61)

48 (at Green Bay, 10/11/04)

Most Points, Both Teams, Game

101 (Oakland 52, Oilers 49, @ Oakland,

12/22/63)

88 (Buffalo 47, Oilers 41, @ Houston,

9/24/89)

Fewest Points, Game

0 (21 times, last at Denver, 10/13/19)

Fewest Points, Both Teams, Game

6 (Oilers 6, Pittsburgh 0, @ Houston,

12/4/80)

Most Points, Shutout Victory, Game

55 (Oilers vs. Oakland, 9/9/61)

Fewest Points, Shutout Victory, Game

6 (Oilers vs. Pittsburgh, 12/4/80)

Largest Margin of Victory, Game

55 (Oilers 55, Oakland 0, @ Houston,

9/9/61)

Largest Margin of Defeat, Game

59 (Titans 0 at New England 59,

10/18/09)

54 (Oilers 7 at Cincinnati 61, 12/17/89)

Smallest Margin of Victory, Game

1 (14 times, last Titans 31, Vikings 30,

@ Min., 9/27/20)

Smallest Margin of Defeat, Game

1 (22 times, last Titans 19 @ Chargers

20, 10/21/18)

Most Points Overcome to Win Game

24 (at Cincinnati, 9/23/79)

23 (at New England, 11/12/78)

21 (at Atlanta, 11/23/03)

21 (vs. N.Y. Giants, 11/26/06)

Most Points, One Half

45 (vs. Cleveland, 12/9/90)

Most Points, First Quarter

24 (@ Indianapolis, 12/5/04)

21 (vs. Green Bay, 11/13/16)

21 (@ Tampa Bay, 9/13/15)

21 (vs. Houston, 12/19/10)

21 (@ Detroit, 11/27/08)

21 (vs. St. Louis, 10/31/99)

Most Points, Second Quarter

31 (vs. Cleveland, 12/9/90)

28 (vs. Cincinnati, 11/18/79)

Most Points, Third Quarter

28 (vs. Jacksonville, 11/24/19)

28 (vs. San Diego, 12/19/71)

28 (vs. Kansas City, 10/24/65)

Most Points, Fourth Quarter

27 (vs. Philadelphia, 10/24/10)

24 (vs. Denver, 11/26/61)

24 (vs. N.Y. Giants, 11/26/06)

24 (vs. Buffalo, 11/15/09)

Most Consecutive Games Scoring

160 (Nov. 14, 1999 - Dec. 21, 2008)

155 (Dec. 3, 1989 – Oct. 31, 1999)

121 (1977-85)

TOUCHDOWNS

Most Touchdowns, Season

66 (1961)

Fewest Touchdowns, Season

18 (1967)

Most Touchdowns, Game

(Oilers vs. N.Y. Titans, 10/14/62;

Oilers vs. Clev., 12/9/90)

Most Touchdowns, Both Teams, Game

14 (Oilers 7, Oakland 7, @ Oakland, 12/22/63)

POINTS AFTER TOUCHDOWN

Most PATs, Season

65 (1961)

Most PATs, Game

8 (Oilers vs. N.Y. Titans, 10/14/62)

7 (four times, last vs. Cleveland,

12/9/90)

Most PATs, Both Teams, Game

14 (Oilers 7, Oakland 7, @ Oakland,

12/22/63)

TWO-POINT CONVERSIONS

Most Two-Point Conversions, Season

4 (2020)

4 (1994)

Most Two-Point Conversions, Opponent, Season

4 (1999)

4 (1998)

Most Two-Point Conversions, Game

2 (vs. N.Y. Jets, 9/10/06)

1 (34 times, last at N.Y. Jets, 10/3/21)

Most Two-Point Conversions, Opponent, Game

3 (@ Pittsburgh, 11/1/98)

Most Two-Point Conversion Attempts, Season

7 (2020) 7 (1994)

Most Two-Point Conversion Attempts, Opp., Season

8 (2020)

6 (1999)

TEAM RECORDS: SCORING

FIELD GOALS

Most Field Goals Attempted, Season

(2017)40 (1969)39 (2007)38 (1996)37 (1989)

Most Field Goals Attempted, Game

(at Houston, 10/21/07) 8 6 (five times, last @ Minnesota, 9/27/20)

Most Field Goals Attempted, Both Teams, Game

(Buffalo 7, @ Oilers 3, 12/5/65) 10 9 (Tennessee 6, @ New England 3, 10/5/03)

9 (Washington 6, @ Tennessee 3, 11/21/10)

9

9 (Tennessee 3, @ Oakland 6, 11/24/13)

(Tennessee 3, @ San Francisco 6, 12/17/17)

(Detroit 4. @ Tennessee 5, 9/23/12)

Most Field Goals, Season

36 (1998)(2017)35 35 (2007)32 (1996)

9

29 (1993, 2008, 2011)

Fewest Field Goals, Season

8 (2019)8 (1968)

Most Field Goals, Game

(@ Houston, 10/21/07) (@ Minnesota, 9/27/20) 6

5 (vs. Miami. 9/28/69: @Philadelphia. 12/3/00)

Most Field Goals, Both Teams, Game

9 (Tennessee 3, @ San Francisco 6, 12/17/17)

8 (Tennessee 3, @ Buffalo 5, 12/24/06)

8 (Tennessee 8, @ Houston 0, 10/21/07)

8 (Indianapolis 3, @ Tennessee 5, 10/16/17

7 (19 times, last Tennessee 6, @ Minnesota 1, 9/27/20)

TEAM RECORDS: FIRST DOWNS

Most First Downs, Season

381 (2020)376 (1990)

Fewest First Downs, Season

138 (1982, nine games) 199 (1976)

Most First Downs, Game

(vs. Cleveland, 12/9/90)

Fewest First Downs, Game

4 (at Cleveland, 10/21/73) 5 (vs. Jacksonville, 12/17/06)

Most First Downs, Both Teams, Game

(Tennessee 21, Detroit 36, @ Tennessee, 9/23/12, OT)

56 (Tennessee 31, Houston 25, @ Tennessee, 10/18/20, OT)

56 (Tennessee 32, Arizona 24, @ Tennessee, 12/15/13, OT)

(Houston 33, Buffalo 23, @ 56 Houston, 9/24/89, OT)

55 (Three times, last Tennessee 28, Detroit 27, @ Tennessee, 12/20/20)

Most First Downs Rushing, Season

155 (1980)

Fewest First Downs Rushing, Season 52 (1982, nine games)

62 (1971)

Most First Downs Rushing, Game

(three times, last @ Houston, 17 1/3/21)

Fewest First Downs Rushing, Game

(six times, last @ Denver, 10/13/19)

Most First Downs Passing, Season

251 (1990)

Fewest First Downs Passing, Season

81 (1982, nine games)

86 (1967)

Most First Downs Passing, Game

(@ Oakland, 12/19/04)

Fewest First Downs Passing, Game

(twice, last @ Buffalo, 11/10/85)

Most First Downs By Penalty, Season

37 (2015)36 (2020) 36 (2019)36 (2017)36 (2013)32 (2016)30 (1989)

Fewest First Downs By Penalty, Season

5 (1982, nine games)

10 (1967)

Most First Downs By Penalty, Game

7 (vs. Indianapolis, 11/12/20)

7 (@ Atlanta, 9/9/90)

TEAM RECORDS: NET YARDS GAINED

Most Yards Gained, Season

6.343 (2020)6,288 (1961)6,222 (1990)

Fewest Yards Gained, Season

2,373 (1982, nine games)

3,191 (1972)

Most Yards Gained, Game

607 (vs. Houston, 10/18/20, overtime) (vs. Dallas, 11/10/91, overtime) 583

Fewest Yards Gained, Game

81 (vs. Dallas, 11/24/74)

TEAM RECORDS: RUSHING

Most Rushing Attempts, Season

616 (1979)605 (1978)

Fewest Rushing Attempts, Season

225 (1982, nine games)

324 (1965)

Most Rushing Attempts, Game

(vs. San Diego, 9/28/75) 56 55 (vs. Oakland, 9/9/61)

Fewest Rushing Attempts, Game

(vs. N.Y. Giants, 12/8/85) q (vs. Cincinnati, 10/24/76) (@ San Diego, 9/16/12) 10

Most Yards Gained Rushing, Season

2,690 (2020)2,635 (1980)2,592 (2009)

2,571 (1979)

Fewest Yards Gained Rushing, Season

799 (1982, nine games)

1,106 (1971)

Most Yards Gained Rushing, Game

(@ Kansas City, 10/19/08) 332 (vs. Jacksonville, 11/1/09) 305 296 (vs. Kansas City, 11/27/77) 292 (@ Detroit, 11/27/08)

Fewest Yards Gained Rushing, Game

(twice, last vs. San Diego, 12/12/65) 19

Highest Average Gain Rushing, Season

5.2 (2009)5.2 (2020)5.0 (2019)4.7 (2006)

4.6 (three times, last in 2016) Most Touchdowns Rushing, Season

(2020)26 26 (1988)

Fewest Touchdowns Rushing, Season

(1982, nine games)

(2014)6 6 (1976)

Most Touchdowns Rushing, Game

(vs. L.A. Chargers, 9/18/60)

TEAM RECORDS: PASSING

Most Passes Attempted, Season

(1991)667

Fewest Passes Attempted, Season

287 (1982, nine games) 333 (1967)

Most Passes Attempted, Game

(@ Buffalo, 11/1/64 - 37 complet-

(vs. Oakland, 11/7/65 - 27 com-61

pleted)

61 (@ Oakland, 12/19/04 - 40 completed)

Fewest Passes Attempted, Game

(vs. Cincinnati, 10/4/81)

Most Passes Attempted, Both Teams

(Titans 61, Oakland 37, @ Oakland, 98 12/19/04)

97 (Oilers 44, Denver 53, @ Houston, 12/2/62)

97 (Titans 42, Detroit 55, @ Tennessee, 9/23/12)

Most Passes Completed, Season

411 (1991)

Fewest Passes Completed, Season

(1967)144

Most Passes Completed, Game

(vs. Dallas, 11/10/91 — overtime)

Fewest Passes Completed, Game

(vs. Cincinnati, 10/4/81)

Most Yards Gained Passing, Season

4,805 (1990)

Fewest Yards Gained Passing, Season

1,381 (1967)

Most Yards Gained Passing, Game

527 (@ Kansas City, 12/16/90)

Fewest Yards Gained Passing, Game

(@ New England, 10/18/09)

Most Times Sacked, Season

(1994)65 (1985)58

Fewest Times Sacked, Season

11 (1962)(2008)12

Most Times Sacked, Game

(vs. Dallas, 9/29/85)

Most Times Sacked, Both Teams, Game

(Oilers 12, Dallas 2, @ Houston, 14 9/29/85)

Most Touchdowns Passing, Season

(1961)

Fewest Touchdowns Passing, Season

(2007)

Most Touchdowns Passing, Game

(twice, last vs. N.Y. Titans, 10/14/62)

Most Touchdowns Passing, Both Teams, Game

11 (Oilers 5, Oakland 6, @ Oakland, 12/22/63)

Most Passes Had Intercepted, Season

48 (1962)*

Fewest Passes Had Intercepted, Season

(2020)7 8 (2019)9 (2003, 2008)(1998)10

Most Passes Had Intercepted, Game

(six times, last @ Cleveland, 11/30/86)

* Denotes League Record

TEAM RECORDS: PUNTING

Most Punts, Season Most Punts, Game

100 (1976)(1994)96 93 (1979)

Fewest Punts. Season

(1990)

11 (three times, last @ Pittsburgh, 12/3/95)

Fewest Punts, Game

0 (five times, last vs. Cincinnati. 10/27/91)

Highest Average Distance, Punting, Season

49.7 (2017)47.4 (2015)47.2 (1998)

47 1 (2019)46.8 (2014)

46.4 (2018)

45.3 (1993)

TEAM RECORDS: PUNTING

45.2	(1992)	Highest N 44.6	let Average, Punting, Season (2017)	40.1 39.4	(2020) (2012)
Highest A	Average Distance, Punting, Game	43.1	(2019)	39.4	(2011)
60.5	(vs. Pittsburgh, 10/25/20)	41.7	(2018)	39.2	(1998)
59.2	(vs. Buffalo, 12/27/92)	40.8	(2014)	39.2	(2013)
	,	40.3	(2015)		, ,

TEAM RECORDS: PUNT RETURNS & KICKOFF RETURNS

PUNT RETURNS

Most Punt Returns, Season

53 (2000) 52 (1968)

Fewest Punt Returns, Season

15 (1960)

Most Punt Returns, Game

10 (vs. Tampa Bay, 9/12/76)

Most Yards, Punt Returns, Season

671 (2000) 620 (1975)

Fewest Yards, Punt Returns, Season

104 (1982, 9 games)

118 (1961)

Highest Average, Punt Returns, Season

15.3 (2012) 15.0 (1977)

Most Touchdowns, Punt Returns, Season

3 (1975, 2006 and 2012)

Most Touchdowns, Punt Returns, Game

(vs. Jacksonville, 12/30/12)
 (19 times, last vs. Detroit, 9/23/12)

KICKOFF RETURNS

Most Kickoff Returns, Season

83 (1983)

Fewest Kickoff Returns, Season

23 (2018) 28 (2017) 30 (2019) 31 (1993) 32 (2011) 33 (2016) 33 (2015)

Most Kickoff Returns, Game

10 (twice, last at Cincinnati, 12/17/89)

Most Yards, Kickoff Returns, Season

1,835 (2006) 1,721 (1981) Fewest Yards, Kickoff Returns, Season

589 (1993) 618 (2017) 629 (2016) 638 (2019) 680 (2015) 737 (2018) 767 (2020)

Highest Average, Kickoff Returns, Season

32.0 (2018)* 26.1 (2000) 26.0 (2011) 25.9 (1962)

Most Touchdowns, Kickoff Returns, Season

2 (three times, last in 1983)

Most Touchdowns, Kickoff Returns, Game

1 (18 times, last @ Indianapolis, 11/29/20)

TEAM RECORDS: FUMBLES

Most Fumbles, Season

42 (1994) 41 (1985)

Fewest Fumbles, Season

10 (2017)

14 (1982, nine games)

15 (2020)

17 (1962, 1999, 2011 and 2016)

Most Fumbles, Game

8 (@ Pittsburgh, 12/9/73)

Most Fumbles Lost, Season

25 (1994)

Fewest Fumbles Lost, Season

5 (2020) 6 (2018)

7 (1967, 2006 and 2016) 8 (2008, 2011 and 2017)

Most Fumbles Lost, Game

5 (twice, last vs. Philadelphia, 12/2/91)

Most Opponents' Fumbles Recovered, Season

28 (1977)

Most Opponents' Fumbles Recovered, Game

7 (@ Kansas City, 10/12/69)

Fewest Opponents' Fumbles Recovered, Season

4 (2014) 5 (2012)

6 (2016 and 2018)

7 (2009)

8 (five times, last in 2020)

TEAM RECORDS: BLOCKED KICKS

Most Blocked Field Goals, Season

6 (1961)

Most Blocked Field Goals, Game

2 (at Indianapolis, 12/1/19)2 (at Baltimore, 12/14/97)

2 (at Cleveland, 9/13/81) 2 (vs. Denver, 11/26/61) Most Blocked Extra Points, Season

3 (1975)

Most Blocked Extra Points, Game

2 (at Cincinnati, 12/23/90) 2 (vs. Miami, 11/16/75) Most Blocked Punts, Season

3 (1988)

Most Blocked Punts, Game

2 (at Pittsburgh, 10/16/88)2 (at Philadelphia, 10/2/88)

TEAM RECORDS: PENALTIES

Fewest Penalties, Season (any)

52 (1982, nine games)

58 (1963)

Fewest Penalties, 16-Game Season

82 (2018) 84 (1983)

Most Penalties, Season

148 (1989)

Fewest Penalties, Game

0 (vs. Jacksonville, 12/24/11)

0 (@ Cincinnati, 10/29/72) 0 (@ Buffalo, 11/1/64)

0 (vs. Kansas City, 10/27/63)

0 (vs. Oakland, 12/9/62)

Most Penalties, Game

18 (@ Jacksonville, 1/1/06)

Fewest Yards Penalized, Season (any)

424 (1982, nine games)

Fewest Yards Penalized, 16-Game Season

727 (2018)

773 (2007)

Most Yards Penalized, Season

1,150 (twice, last in 1988)

Most Yards Penalized, Game

212 (vs. Baltimore, 10/10/99)

TEAM RECORDS: DEFENSE

SCORING

Fewest Points Allowed, Season

191 (2000) 199 (1967) 226 (1975)

Most Points Allowed, Season

471 (2012) 460 (1983) 447 (1973)

Fewest Points Allowed, Game

0 (17 times, last vs. Jacksonville, 12/12/21)

Most Points Allowed, Game

61 (twice, last @ Cincinnati, 12/17/89)

Fewest Touchdowns Allowed, Season

18 (1967)

Most Touchdowns Allowed, Season

55 (2012) 55 (2020) 53 (1983)

FIRST DOWNS

Fewest First Downs Allowed, Season

183 (1969)

Most First Downs Allowed, Season

391 (2020) 358 (2012) 357 (2014) 356 (1985) 356 (2010)

Most First Downs Allowed, Game (since 1991)

39 (@ Denver, 12/8/13) 36 (vs. Detroit, 9/23/12) 34 (@ Cincinnati, 12/4/97) 33 (@ Houston, 10/1/17)

Fewest First Downs Allowed, Rushing, Season

62 (2000)

Most First Downs Allowed, Rushing, Season

147 (1972)

Fewest First Downs Allowed, Passing, Season

89 (1976)

Most First Downs Allowed, Passing, Season

247 (2020) 231 (2017) 227 (2016) 214 (2010) 213 (2019)

Fewest First Downs Allowed, Penalty, Season

13 (twice, last in 1969)

Most First Downs Allowed, Penalty, Season

48 (1985)

NET YARDS

Fewest Yards Allowed, Season

3,375 (1968)

Most Yards Allowed, Season

6,372 (2020) 6,155 (1985)

Fewest Yards Allowed, Game

26 (vs. Denver, 9/3/66)

Most Yards Allowed, Game

619 (@ New England, 10/18/09) 584 (@ Cincinnati, 12/17/89) 583 (vs. Detroit, OT, 9/23/12)

Fewest Total Plays Allowed, Season

610 (1982, nine games)

840 (1970)

Most Total Plays Allowed, Season

1,139 (2010) 1,099 (2014) 1,091 (1985)

Fewest Total Plays Allowed, Game

36 (vs. Denver, 9/3/66)

Most Total Plays Allowed, Game

92 (vs. Detroit, OT, 9/23/12) 91 (@ Philadelphia, 11/19/06)

91 (@ Denver, 12/8/13)

87 (@ Cleveland, 10/2/11)

86 (vs. Washington, 11/21/10)

(three times, last @ Cleveland, 11/30/86, OT)

RUSHING

Fewest Yards Allowed, Rushing, Season

1,027 (1960)

Most Yards Allowed, Rushing, Season

2,814 (1985)

Fewest Yards Allowed, Rushing, Game

4 (vs. Buffalo, 11/23/97) 5 (at San Francisco, 12/7/75) 8 (vs. Jacksonville, 12/12/21) 8 (at Boston, 11/25/60)

Most Yards Allowed, Rushing, Game

398 (@ Dallas Texans, 10/1/61) 302 (vs. Kansas City, 10/24/65)

Fewest Touchdowns Allowed, Rushing, Season

5 (1996 and 2017)

Most Touchdowns Allowed, Rushing, Season

7 (1984)

Fewest Attempts Allowed, Rushing, Season

298 (1982, nine games) 356 (2016) 362 (1962)

Most Attempts Allowed, Rushing, Season

596 (1984)

Fewest Attempts Allowed, Rushing, Game

8 (vs. Jacksonville, 12/12/21) 9 (vs. Denver, 12/11/16) 10 (@ Indianapolis, 12/30/07) 11 (vs. Miami, 10/1/89)

Most Attempts Allowed, Rushing, Game

56 (@ Dallas Texans, 10/1/61)

PASSING

Fewest Net Yards Allowed, Passing, Season 1,671 (1968)

Most Net Yards Allowed, Passing, Season

4,439 (2020)

4,307 (2016)

TEAM RECORDS: DEFENSE

4,139	(2009)
4,084	(2001)

Fewest Net Yards Allowed, Passing, Game

-52	(vs. Cincinnati, 10/31/71)
-16	(vs. Chicago, 11/6/77)

Most Net Yards Allowed, Passing, Game

442	(vs. Detroit, OT, 9/23/12)
433	(vs. Kansas City, 11/10/19)
426	(@ New England, 10/18/09)
425	(@ Indianapolis, 12/5/04)
407	(@ Oakland, 12/22/63)
405	(vs. Buffalo, 10/11/64)

Fewest Touchdowns Allowed, Passing, Season

10 (1967, 2000)

Most Touchdowns Allowed, Passing, Season

36	(2020)
35	(1966)

Fewest Attempts Allowed, Passing, Season

west /	Attempts /	Allo۱	wed,	Pas
284	(1982,	nine	gam	es)

324 (1972)

Most Attempts Allowed, Passing, Season

635	(2016)
630	(2020)
625	(2010)
605	(2017)
604	(2009)
598	(2019)
591	(2011)

Fewest Attempts Allowed, Passing, Game

11 (@ Pittsburgh, 9/11/05)

Most Attempts Allowed, Passing, Game

61	(@ Cleveland, 10/2/11)
59	(@ Denver, 12/8/13)
57	(@ Pittsburgh, 12/19/93)

Fewest Completions Allowed, Season

158 (1968)

Most Completions Allowed, Season

423	(2020)
410	(2010)
404	(2009)
388	(2016)
386	(2019)
374	(2012)
369	(2011)
369	(2017)

Fewest Completions Allowed, Game

2 (vs. Denver, 9/3/66)

Most Completions Allowed, Game

WIOST COIII	pietions Anowed, Game
43	(vs. Detroit, OT, 9/23/12)
40	(@ Cleveland, 10/2/11)
39	(@ Denver, 12/8/13)
38	(@ New England, 10/18/09)
37	(@ Indianapolis, 11/3/02)
36	(six times, last vs. Chicago, 11/8/20)

SACKS

Most Sacks, Season

55	(2000)
54	(1999)
52	(1993)
51	(1979)

Fewest Sacks, Season

19	(2020
21	(1966

Most Sacks, Game

9 vs. N.Y. Tita	ns, 10/14/62
9 vs. Cincinna	ti, 10/31/71
8 at Arizona, 1	12/10/17
8 at Indianapo	olis, 11/26/17
8 at San Dieg	o, 10/17/76
8 at Buffalo, 1	1/10/85
8 at Cincinnat	i, 9/12/82

INTERCEPTIONS

Most Interceptions, Season

36 (1963)

Fewest Interceptions, Season

3	(1982, nine games) ³
6	(1972)

Most Interceptions, Game

6 (six times, last vs. Atlanta, 12/5/93)

Most Interceptions, Both Teams, Game

13 (Oilers 5, Denver 8, @ Houston, 12/2/62)

Most Yards Returning Interceptions, Season

676 (1962)

Most Yards Returning Interceptions, Game

245 (@ N.Y. Jets, 10/15/67)

Most TDs, Returning Interceptions, Season

(1967)

Most TDs, Returning Interceptions, Game

(vs. San Diego, 12/19/71)

PUNT RETURNS

Fewest Opponent Punt Returns, Season

(2020
(1961
(1990

Most Opponent Punt Returns, Season

64	(1979)
60	(twice, last in 1976

Fewest Yards Allowed, Punt Returns, Season

(2005)
(2000)
(2020)
(1990)

Most Yards Allowed, Punt Returns, Season

```
748 (1979)
668 (1976)
```

Lowest Average Allowed, Punt Returns, Season

0400	
4.5	(2005)
5.3	(1969)

Highest Average Allowed, Punt Returns, Season

13.9 (2002) 13.6 (1961)

Most Touchdowns Allowed, Punt Returns, Season

3 (2002)

2 (1962, 1965 and 2016)

KICKOFF RETURNS

Fewest Opponent Kickoff Returns, Season

21	(2016)
22	(2015)
25	(2018)
26	(1982, nine games)
30	(2011)
31	(2014)
32	(1970, 1986, 2017)

Most Opponent Kickoff Returns, Season

81	(2003)
78	(1995, 1996)
76	(1999, 2000)
74	(2002)
71	(1990, 1997, 2009)

Fewest Yards Allowed, Kickoff Returns, Season

cuson	
462	(2016)
564	(1982, nine games)
599	(2015)
680	(2011)
695	(1986)

Most Yards Allowed, Kickoff Returns, Season

1,714	(2009)
1,675	(1996)
1,596	(1999)
1,587	(2000)
1,528	(1997)

Lowest Average Allowed, Kickoff Returns, Season

15.7 (1992)

Highest Average Allowed, Kickoff Returns, Season

uson	
27.8	(2018)
27.6	(2014)
27.2	(2015)
26.1	(2012)
25.0	(2008)
24.9	(1985, 2001)

Most Touchdowns Allowed, Kickoff Returns, Season

2 (1966, 1999)

PUNTING

Most Punts Forced, Season

105 (2000) 96 (1976)

TEAM RECORDS: DEFENSE

Fewest Punts Forced, Season

38 (1982, 9 games) 45 (2020) 56 (1964, 1989)

Most Punts Forced, Game

11 (five times, last vs. Pittsburgh, 11/6/94)

Fewest Punts Forced, Game

5 times (11/12/78 at New England; 11/5/95 at Cleveland; 12/5/04 at Indianapolis; 9/26/10 at N.Y. Giants; 12/27/20 at Green Bay) Lowest Punting Average Allowed (Gross), Season

37.1 (1960)

* Denotes League Record

ALL-TIME TWO-POINT CONVERSIONS

TITANS

1994 Oilers: 4-7		Run	0-0, Pass 4-7
9/4/94 vs. Ind	Bucky Richardson to Reggie Brow	wn	Good
	Bucky Richardson to Haywood Je		NG
10/13/94 vs. Cle	Billy Joe Tolliver to Haywood Jeff	ries	Good
12/11/94 vs. Sea	Billy Joe Tolliver to Haywood Jeff	ries	Good
	Billy Joe Tolliver to Todd McNair		NG
12/18/94 vs. KC	Billy Joe Tolliver to Webster Slaug	ghter	NG
12/24/94 vs. NYJ	Bucky Richardson to Haywood Je	effries	Good
1995 Oilers: 2-5		Pun	2-3, Pass 0-2
10/8/95 vs. Min	Rodney Thomas run	Kuii	Good
10/22/95 vs. Chi	Chris Chandler run		Good
11/12/95 vs. Cin	Will Furrer to Haywood Jeffires		NG
11/19/95 vs. KC	Rich Camarillo to Bruce Matthew	S	NG
12/24/95 vs. Buf	Rodney Thomas run	3	NG
12/24/33 V3. Dui	Rouncy momastum		110
1996 Oilers: 0-0			No Attempts
None			
1997 Oilers: 2-4		Run	1-3, Pass 1-1
8/31/97 vs. Oak	Eddie George Run	Itali	Good
9/28/97 vs. Pitt	Steve McNair to Frank Wycheck		Good
11/16/97 vs. Jax	Rodney Thomas run		NG
12/14/97 vs. Bal	Steve McNair run		NG
,,			
1998 Oilers: 1-4		Pass	0-0, Run 1-4
9/27/98 vs. Jax	Eddie George run		NG
10/11/98 vs. Bal	Eddie George run		NG
11/29/98 vs. Sea	Eddie George run		NG
12/20/98 vs. GB	Eddie George run		Good
1999 Titans: 1-3		Pass	1-1, Run 0-2
10/3/99 vs. SF	Eddie George run		NG
11/28/99 vs. Cle	Frank Wycheck run		NG
12/5/99 vs. Bal	Steve McNair to Jackie Harris		Good
2000 Titans: 0-0			No Attempts
None			
2001 Titans: 3-4		Pace	3-4, Run 0-0
10/14/01 vs. TB	Steve McNair to Kevin Dyson	1 433	Good
10/21/01 vs. Det	Steve McNair to Drew Bennett		Good
12/16/01 vs. GB	Steve McNair to Kevin Dyson		NG
,.,,,,,,,,,,,,,,,,,,,,,,,,,,,,,,,,,,,	Steve McNair to Derrick Mason		Good
2002 Titans: 2-6		Pass	0-2, Run 2-4
9/8/02 vs. Phi	Steve McNair run		NG
	Eddie George run		Good
9/29/02 vs. Oak	Steve McNair to Derrick Mason		NG
	Steve McNair to Frank Wycheck		NG
	Eddie George Run		NG
12/1/02 vs. NYG	Steve McNair run		Good

2002 Titones 2 4		Dans 4.0 Dum 0.0
2003 Titans: 3-4	Chave Manie to Tempera Calica	Pass 1-2, Run 2-2
10/5/03 vs. NE	Steve McNair to Tyrone Calico	Good
12/7/03 vs. Ind	Steve McNair Run	Good
40/44/00 D.: (Steve McNair to Derrick Mason	NG
12/14/03 vs. Buf	Robert Holcombe run	Good
2004 Titans: 1-2		Pass 0-1, Run 1-1
9/26/04 vs. Jax	Steve McNair to Derrick Mason	NG
11/21/04 vs. Jax	Steve McNair run	Good
11/21/04 VS. Jax	Steve McNail Tull	3000
2005 Titans: 0-1		Pass 0-1, Run 0-0
10/30/05 vs. Oak	Steve McNair to Chris Brown	NG
10/00/00 Voi Guit	Clove Mertan to Chile Brown	110
2006 Titans: 3-3		Run 2-2, Pass 1-1
9/10/06 vs. NYJ	Travis Henry run	Good
	Kerry Collins pass to Drew Benn	
10/1/06 vs. Dal	Vince Young run	Good
	3	
2007 Titans: 0-0		No Attempts
None		-
2008 Titans: 1-1		Run 0-0, Pass 1-1
10/27/08 vs. Ind	Kerry Collins pass to Ahmard Ha	II Good
2009 Titans: 1-2		Run 1-1, Pass 0-1
10/4/09 at Jax	Kerry Collins pass to Nate Wash	•
	Chris Johnson run	Good
0040 Titana 4 0		D 0.0 D 4.0
2010 Titans: 1-2	Karra Oallina aasa ta Karra Daitt	Run 0-0, Pass 1-2
9/19/10 vs. Pit	Kerry Collins pass to Kenny Britt	
10/31/10 at SD	Vince Young pass incomplete to	Chris Johnson NG
2011 Titans: 0-0		No Attempts
None		No Attempts
140110		
2012 Titans: 1-1		Run 0-0, Pass 1-1
11/4/12 vs. Chi	Matt Hasselbeck pass to Kenny	
	,	
2013 Titans: 0-0		No Attempts
None		-
2014 Titans: 0-1		Run 0-1, Pass 0-0
10/26/14 vs.Hou	Leon Washington run	NG
2015 Titans: 3-5		Run 0-1, Pass 3-4
9/27/15 vs. Ind	Jalston Fowler run	NG
11/8/15 at NO	Marcus Mariota pass to Delanie	
11/29/15 vs. Oak	Marcus Mariota pass to Dorial G	
	s Marcus Mariota pass to Dexter N	
12/27/15 vs. Hou	Zach Mettenberger pass to Antho	ony Fasano NG

ALL-TIME TWO-POINT CONVERSIONS

TITANS

2016 Titans: 0-5	Run 0-0, Pa	<u>ss 0-5</u>
9/11/16 vs. Min	Marcus Mariota pass to DeMarco Murray	NG
9/18/16 at Det	Marcus Mariota sacked	NG
10/23/16 vs. Ind	Aborted play, Brett Kern pass to Ryan Succop	NG
11/13/16 vs. GB	Marcus Mariota pass to Rishard Matthews	NG
	•	NG
12/18/16 at KC	Marcus Mariota pass incomplete	NG
2017 Titans: 0-0	Run 0-0, Pa	ss 0 - 0
None	ran o o, i a	55 5 5
None		
2018 Titans: 0-1	Run 0-0. Pa	ss 0-1
10/21/18 at LAC		NG
10/21/10 at LAC	Marcus Mariota pass to Taywan Taylor	NG
0040 Titana 4 0	D 4.4 D-	0.4
2019 Titans: 1-2	Run 1-1, Pa	
2019 Titans: 1-2 11/3/19 at Car	Run 1-1, Pa	ss 0-1 NG
11/3/19 at Car	Ryan Tannehill pass to Adam Humphries	NG
11/3/19 at Car	Ryan Tannehill pass to Adam Humphries	NG Good
11/3/19 at Car 11/10/19 vs. KC	Ryan Tannehill pass to Adam Humphries Ryan Tannehill run	NG Good
11/3/19 at Car 11/10/19 vs. KC 2020 Titans: 4-7	Ryan Tannehill pass to Adam Humphries Ryan Tannehill run Run 3-4, Pa Ryan Tannehill pass to Jonnu Smith	NG Good
11/3/19 at Car 11/10/19 vs. KC 2020 Titans: 4-7 9/27/20 at Min	Ryan Tannehill pass to Adam Humphries Ryan Tannehill run Run 3-4, Pa Ryan Tannehill pass to Jonnu Smith Ryan Tannehill pass to Nick Westbrook-Ikhine	NG Good ss 1-3 NG
11/3/19 at Car 11/10/19 vs. KC 2020 Titans: 4-7 9/27/20 at Min 10/18/20 vs. Hou 11/1/20 at Cin	Ryan Tannehill pass to Adam Humphries Ryan Tannehill run Run 3-4, Pa Ryan Tannehill pass to Jonnu Smith Ryan Tannehill pass to Nick Westbrook-Ikhine Brett Kern pass intercepted by Josh Bynes	NG Good ss 1-3 NG Good
11/3/19 at Car 11/10/19 vs. KC 2020 Titans: 4-7 9/27/20 at Min 10/18/20 vs. Hou 11/1/20 at Cin 11/22/20 at Bal	Ryan Tannehill pass to Adam Humphries Ryan Tannehill run Run 3-4, Pa Ryan Tannehill pass to Jonnu Smith Ryan Tannehill pass to Nick Westbrook-Ikhine Brett Kern pass intercepted by Josh Bynes Ryan Tannehill run	NG Good ss 1-3 NG Good NG
11/3/19 at Car 11/10/19 vs. KC 2020 Titans: 4-7 9/27/20 at Min 10/18/20 vs. Hou 11/1/20 at Cin 11/22/20 at Bal 12/6/20 vs. Cle	Ryan Tannehill pass to Adam Humphries Ryan Tannehill run Run 3-4, Pa Ryan Tannehill pass to Jonnu Smith Ryan Tannehill pass to Nick Westbrook-Ikhine Brett Kern pass intercepted by Josh Bynes Ryan Tannehill run Derrick Henry run	NG Good NG Good NG Good NG
11/3/19 at Car 11/10/19 vs. KC 2020 Titans: 4-7 9/27/20 at Min 10/18/20 vs. Hou 11/1/20 at Cin 11/22/20 at Bal 12/6/20 vs. Cle 12/6/20 at Cle	Ryan Tannehill pass to Adam Humphries Ryan Tannehill run Run 3-4, Pa Ryan Tannehill pass to Jonnu Smith Ryan Tannehill pass to Nick Westbrook-Ikhine Brett Kern pass intercepted by Josh Bynes Ryan Tannehill run Derrick Henry run Ryan Tannehill run	NG Good SS 1-3 NG Good NG Good NG Good
11/3/19 at Car 11/10/19 vs. KC 2020 Titans: 4-7 9/27/20 at Min 10/18/20 vs. Hou 11/1/20 at Cin 11/22/20 at Bal 12/6/20 vs. Cle	Ryan Tannehill pass to Adam Humphries Ryan Tannehill run Run 3-4, Pa Ryan Tannehill pass to Jonnu Smith Ryan Tannehill pass to Nick Westbrook-Ikhine Brett Kern pass intercepted by Josh Bynes Ryan Tannehill run Derrick Henry run	NG Good NG Good NG Good NG

2021 Titans: 2-2	F	Run 1-1, Pass 1-1
9/26/21 vs. Ind	Derrick Henry run	Good
10/3/21 at NYJ	Ryan Tannehill pass to MyCole Pru	itt Good

Titans Overall Two-Point Statistics: 36-72 (50.0%)

OPPONENTS

1994 Opponents:	2-2	Run 2-2, Pass 0-0
10/13/94 vs. Cle	Tom Tupa Run	Good
12/4/94 vs. Ari	Ronald Moore Run	Good
12/4/04 VO. AII	Tonaid Woold Turi	Cood
1995 Opponents:	0-2	Run 0-0, Pass 0-2
11/26/95 vs. Den	John Elway to Shannon Sharpe	NG
12/17/95 vs. NYJ	Boomer Esiason to Fred Baxter	NG
1996 Opponents:		Run 1-1, Pass 0-2
9/15/96 vs. Bal	Vinny Testaverde pass	NG
11/10/96 at NO	Michael Haynes run	Good
10/13/96 at Atl	Bobby Hebert pass to Roell Prest	on NG
1997 Opponents:		Run 0-0, Pass 0-1
10/5/97 vs. Sea	Rick Tuten (kicking form.) bad sna	p, inc. pass NG
1998 Opponents:		Run 0-0, Pass 4-5
11/1/98 vs. Pit	Kordell Stewart to Charles Johnson	
	Mike Tomczak to Charles Johnson	
	Mike Tomczak to Will Blackwell	Good
11/8/98 vs. TB	Trent Dilfer to Bert Emanuel	NG
12/26/98 vs. Min	Randall Cunningham to Randy Mo	
12/20/30 V3. WIIII	Nanuali Cullingham to Nanuy Mi	oss Good
	,	
1999 Opponents:	4-6	Run 0-1, Pass 4-5
	4-6 Jeff Blake to Willie Jackson	Run 0-1, Pass 4-5 Good
1999 Opponents:	4-6 Jeff Blake to Willie Jackson Ki-Jana Carter run	Run 0-1, Pass 4-5 Good NG
1999 Opponents: 9/12/99 vs. Cin	4-6 Jeff Blake to Willie Jackson Ki-Jana Carter run Jeff Blake to Brian Milne	Run 0-1, Pass 4-5 Good NG Good
1999 Opponents: 9/12/99 vs. Cin 9/19/99 vs. Cle	Jeff Blake to Willie Jackson Ki-Jana Carter run Jeff Blake to Brian Milne Tim Couch Pass incomplete	Run 0-1, Pass 4-5 Good NG Good NG
1999 Opponents: 9/12/99 vs. Cin 9/19/99 vs. Cle 10/17/99 vs. NO	Jeff Blake to Willie Jackson Ki-Jana Carter run Jeff Blake to Brian Milne Tim Couch Pass incomplete B.J. Tolliver to Brett Bech	Run 0-1, Pass 4-5 Good NG Good NG Good
1999 Opponents: 9/12/99 vs. Cin 9/19/99 vs. Cle	Jeff Blake to Willie Jackson Ki-Jana Carter run Jeff Blake to Brian Milne Tim Couch Pass incomplete	Run 0-1, Pass 4-5 Good NG Good NG
1999 Opponents: 9/12/99 vs. Cin 9/19/99 vs. Cle 10/17/99 vs. NO 1/2/00 vs. Pit	Jeff Blake to Willie Jackson Ki-Jana Carter run Jeff Blake to Brian Milne Tim Couch Pass incomplete B.J. Tolliver to Brett Bech Mike Tomczak to Hines Ward	Run 0-1, Pass 4-5 Good NG Good NG Good Good
1999 Opponents: 9/12/99 vs. Cin 9/19/99 vs. Cle 10/17/99 vs. NO 1/2/00 vs. Pit 2000 Opponents:	Jeff Blake to Willie Jackson Ki-Jana Carter run Jeff Blake to Brian Milne Tim Couch Pass incomplete B.J. Tolliver to Brett Bech Mike Tomczak to Hines Ward	Run 0-1, Pass 4-5 Good NG Good NG Good
1999 Opponents: 9/12/99 vs. Cin 9/19/99 vs. Cle 10/17/99 vs. NO 1/2/00 vs. Pit	Jeff Blake to Willie Jackson Ki-Jana Carter run Jeff Blake to Brian Milne Tim Couch Pass incomplete B.J. Tolliver to Brett Bech Mike Tomczak to Hines Ward	Run 0-1, Pass 4-5 Good NG Good NG Good Good
1999 Opponents: 9/12/99 vs. Cin 9/19/99 vs. Cle 10/17/99 vs. NO 1/2/00 vs. Pit 2000 Opponents: None	Jeff Blake to Willie Jackson Ki-Jana Carter run Jeff Blake to Brian Milne Tim Couch Pass incomplete B.J. Tolliver to Brett Bech Mike Tomczak to Hines Ward 0-0	Run 0-1, Pass 4-5 Good NG Good NG Good Good Good
1999 Opponents: 9/12/99 vs. Cin 9/19/99 vs. Cle 10/17/99 vs. NO 1/2/00 vs. Pit 2000 Opponents: None	Jeff Blake to Willie Jackson Ki-Jana Carter run Jeff Blake to Brian Milne Tim Couch Pass incomplete B.J. Tolliver to Brett Bech Mike Tomczak to Hines Ward 0-0	Run 0-1, Pass 4-5 Good NG Good NG Good Good NO Attempts Run 1-1, Pass 0-1
1999 Opponents: 9/12/99 vs. Cin 9/19/99 vs. Cle 10/17/99 vs. NO 1/2/00 vs. Pit 2000 Opponents: None 2001 Opponents: 10/7/01 vs. Bal	Jeff Blake to Willie Jackson Ki-Jana Carter run Jeff Blake to Brian Milne Tim Couch Pass incomplete B.J. Tolliver to Brett Bech Mike Tomczak to Hines Ward 0-0 1-2 Elvis Grbac to Brandon Stokley	Run 0-1, Pass 4-5 Good NG Good NG Good Good NO Attempts Run 1-1, Pass 0-1 NG
1999 Opponents: 9/12/99 vs. Cin 9/19/99 vs. Cle 10/17/99 vs. NO 1/2/00 vs. Pit 2000 Opponents: None	Jeff Blake to Willie Jackson Ki-Jana Carter run Jeff Blake to Brian Milne Tim Couch Pass incomplete B.J. Tolliver to Brett Bech Mike Tomczak to Hines Ward 0-0	Run 0-1, Pass 4-5 Good NG Good NG Good Good NO Attempts Run 1-1, Pass 0-1

2002 Opponents:	3-4	Run 0-0, Pass 3-4
11/3/02 vs. Ind	Peyton Manning to Marvin Harriso	on Good
11/17/02 vs. Pit	Kordell Stewart to Dan Kreider	Good
	Antwaan Randle El to Hines Ward	l Good
12/1/02 vs. NYG	Kerry Collins to Jeremy Shockey	NG
2003 Opponents:		Run 0-0, Pass 0-1
12/14/03 vs. Buf	Drew Bledsoe to Bernard Shaw	NG
2004 Opponents:		Run 0-0, Pass 1-2
9/26/04 vs. Jax	Byron Leftwich to Reggie Williams	
1/2/05 vs. Det	Joey Harrington to Roy Williams	NG
2005 Opponents:		Run 0-0, Pass 2-2
10/11/05 vs. Hou	David Carr to Corey Bradford	Good
11/27/05 vs. SF	Ken Dorsey to Terry Jackson	Good
2006 Opponents:		Run 0-0, Pass 1-2
10/22/06 at Was	Mark Brunell to Santana Moss	Good
10/29/06 vs. Hou	Sage Rosenfels to Andre Johnson	n NG
0007 0	4.4	D 0.0 D 4.4
2007 Opponents:		Run 0-0, Pass 1-1
10/21/07 at Hou	Sage Rosenfels to Andre Davis	Good
2008 Opponents:	0.1	Run 0-1, Pass 0-0
9/21/08 vs. Hou	Aborted kick, Matt Turk run	NG
3/21/00 VS. HOU	Aported Rick, Matt Turk Turi	NG
2009 Opponents:	1_1	Run 1-1. Pass 0-0
9/20/09 vs. Mia	Ricky Williams run	Good
0/20/00 V3. WIIG	rtiony viniamo ran	0000
2010 Opponents:	0-2	Run 0-2, Pass 0-0
10/31/10 at SD	Aborted kick, Kris Brown run	NG
11/14/10 at Mia	Ronnie Brown run	NG
		110
2011 Opponents:	0-2	Run 0-2, Pass 0-0
12/11/11 vs. NO	Pierre Thomas run	NG
1/1/12 at Hou	Snap over Jake Delhomme's head	d, rec. by Ten. NG
		, ,

ALL-TIME TWO-POINT CONVERSIONS

OPPONENTS

2012 Opponents:		Run 0-0, Pass 1-2
9/23/12 vs. Det	Matthew Stafford pass to Nate Bu	rleson Good
12/30/12 vs. Jax	Chad Henne pass incomplete	NG
	·	
2013 Opponents:	1-1	Run 1-1, Pass 0-0
9/15/13 at Hou	Arian Foster run	Good
2014 Opponents:	0-1	Run 0-0, Pass 0-0
12/14/14 vs. NYJ	Geno Smith pass incomplete	NG
	·	
2015 Opponents:	0-1	Run 0-0, Pass 0-1
12/6/15 vs. Jax	Blake Bortles pass incomplete	NG
2016 Opponents:	1-3	Run 1-2, Pass 0-1
10/16/16 vs. Cle	Cody Kessler pass incomplete	NG
10/27/16 vs. Jax	Blake Bortles run	Good
11/13/16 vs. GB	James Starks run	NG
2017 Opponents:	0-2	Run 0-0, Pass 0-2
9/17/17 at Jax	Blake Bortles pass incomplete	NG
9/24/17 vs. Sea	Russell Wilson pass incomplete	NG
2018 Opponents:	0-0	No Attempts
None		
2019 Opponents:	2-4	Run 0-0, Pass 2-4
10/27/19 vs. TB	Jameis Winston pass incomplete	NG
10/27/19 vs. TB	Jameis Winston pass to Chris Go	
11/24/19 vs. Jax	Nick Foles pass to DJ Chark	Good
11/24/19 vs. Jax	Nick Foles pass incomplete	NG
, = -, 10 vs. vax	THE TOTAL PAGE INCOMPLETE	140

2020 Opponents:	1-8 Run	0-2, Pass 1-6
9/27/20 at Min	Kirk Cousins pass to Adam Thielen	NG
10/13/20 vs. Buf	Josh Allen pass to Cole Beasley	NG
10/18/20 vs. Hou	Deshaun Watson pass to Randall Cobb	NG
11/22/20 at Bal	Lamar Jackson pass to J.K. Dobbins	Good
11/29/20 at Ind	Jacoby Brissett run	NG
11/29/20 at Ind	Philip Rivers pass to Zach Pascal	NG
12/27/20 at GB	Aaron Jones run	NG
1/3/21 at Hou	Deshaun Watson pass to Chad Hansen	NG
2021 Opponents:	1-3 Run (0-0, Pass 1-3
10/10/21 at Jax	Trevor Lawrence pass to Jamal Agnew	NG
10/18/21 vs Buf	Dawson Knox pass to Josh Allen	Good
11/14/21 vs NO	Trevor Siemian pass to Mark Ingram II	NG

Opponents Overall Statistics: 28-64 (43.8%)

ALL-TIME SHUTOUTS

ALL-TIME DEFENSIVE SHUTOUTS				
Date	Opponent	Score		
9/9/61	Oakland	55-0		
9/10/66	Oakland	31-0		
10/16/66	New York	24-0		
10/13/68	at Boston	16-0		
9/21/75	at New England	7-0		
9/12/76	Tampa Bay	20-0		
9/18/77	NY Jets	20-0		
11/6/77	Chicago	47-0		
12/4/80	Pittsburgh	6-0		
10/22/89	Pittsburgh	27-0		
9/27/92	San Diego	27-0		
9/12/93	Kansas City	30-0		
1/2/94	NY Jets	24-0		
12/17/00	at Cleveland	24-0		
12/25/00	Dallas	31-0		
12/16/18	at NY Giants	17-0		
12/12/21	Jacksonville	20-0		

ALL-TIME OPPONENT SHUTOUTS				
Date	Opponent	Score		
12/4/60	at Dallas	0-24		
12/1/63	at San Diego	0-27		
10/12/69	at Kansas City	0-24		
11/2/69	at Boston	0-24		
11/1/70	at St. Louis	0-44		
9/19/71	at Cleveland	0-31		
10/9/72	Oakland	0-34		
11/5/72	at Cleveland	0-20		
11/25/73	New England	0-32		
11/24/74	Dallas	0-10		
12/11/76	Pittsburgh	0-21		
9/22/85	at Pittsburgh	0-20		
11/10/85	at Buffalo	0-20		
12/7/86	at San Diego	0-27		
11/26/89	at Kansas City	0-34		
11/7/99	at Miami	0-17		
12/28/08	at Indianapolis	0-23		
10/18/09	at New England	0-59		
11/28/10	at Houston	0-20		
10/14/18	Baltimore	0-21		
10/13/19	at Denver	0-16		

GAME-WINNING FIELD GOALS

The franchise has totaled 52 game-winning field goals since 1960, including three playoff game winners. **Rob Bironas** leads the franchise with 11 game-winning field goals, followed by the 10 by former Oiler/Titan **AI Del Greco** (1991-00). Bironas' 60-yard field goal vs. Indianapolis (12/3/06) ranks as the longest game-winning field goal in franchise history. A game-winning field goal is defined as one that was the final score of the game and gave the kicker's team the lead at any time in the fourth quarter or overtime.

Date	Opp.	Kicker	Length	Final Score
10/24/65	Kansas City	Spikes	15	38-36
10/31/65	at Buffalo	Blanda	8	19-17
10/26/69	Denver	Gerela	22	24-21
12/1/74	at Pittsburgh	Butler	34	13-10
9/17/78	San Francisco	Fritsch	19	20-19
10/1/78	at Cleveland	Fritsch	19	16-13
9/23/79	at Cincinnati	Fritsch	29	30-27*
10/28/79	N.Y. Jets	Fritsch	35	27-24*
9/28/80	at Cincinnati	Fritsch	29	13-10
12/2/84	Pittsburgh	Cooper	30	23-20*
11/3/85	Kansas City	Zendejas	38	23-20
11/24/85	San Diego	Zendejas	51	37-35
1/3/88	Seattle	Zendejas	42	23-20*
9/4/88	at Indianapolis	Zendejas	35	17-14*
11/13/89	Cincinnati	Zendejas	28	26-24
11/10/91	Dallas	Del Greco	23	26-23*
9/20/92	Kansas City	Del Greco	39	23-20*
12/12/93	Cleveland	Del Greco	25	19-17
10/6/96	at Cincinnati	Del Greco	49	30-27*
8/31/97	Oakland	Del Greco	33	24-21*
12/13/98	at Jacksonville	Del Greco	41	16-13
9/12/99	Cincinnati	Del Greco	33	36-35
9/10/00	Kansas City	Del Greco	36	17-14*
11/5/00	Pittsburgh	Del Greco	29	9-7
12/3/00	at Philadelphia	Del Greco	50	15-13
10/14/01	Tampa Bay	Nedney	49	31-28*
10/21/01	at Detroit	Nedney	46	27-24
12/22/01	at Oakland	Nedney	21	13-10
12/01/02	at N.Y. Giants	Nedney	38	32-29*
1/11/03	Pittsburgh	Nedney	26	34-31*
1/3/04	at Baltimore	Anderson	46	20-17
12/11/05	Houston	Bironas	21	13-10

Date	Орр.	Kicker	Length	Final Score
10/15/06	at Washington	Bironas	30	25-22
11/26/06	N.Y. Giants	Bironas	49	24-21
12/3/06	Indianapolis	Bironas	60	20-17
12/24/06	at Buffalo	Bironas	30	30-29
10/21/07	at Houston	Bironas	29	38-36
11/2/08	Green Bay	Bironas	41	19-16*
11/23/09	at Houston	Bironas	53	20-17
12/20/09	Miami	Bironas	46	27-24*
9/23/12	Detroit	Bironas	26	44-41*
10/11/12	Pittsburgh	Bironas	40	26-23
1218/16	at Kansas City	Succop	53	19-17
10/22/17	at Cleveland	Succop	47	12-9*
9/16/18	Houston	Succop	31	20-17
9/23/18	at Jacksonville	Succop	28	9-6
9/14/20	at Denver	Gostkowski	25	16-14
9/20/20	Jacksonville	Gostkowski	49	33-30
9/27/20	at Minnesota	Gostkowski	55	31-30
1/3/21	at Houston	Sloman	37	41-38
9/19/21	at Seattle	Bullock	36	33-30*
10/31/21	at Indianapolis	Bullock	44	34-31*

^{*}Overtime games Playoff games in **bold**

ALL-TIME RETURN TOUCHDOWNS

INTERCEPTION RETURN TOUCHDOWNS

Yards	Player	Date	Орр	Result
99	Cortland Finnegan	9/21/2008	Hou	W, 31-12
98	Darryll Lewis	10/22/1995	@ Chi	L, 32-35
97	Jordan Babineaux	10/2/2011	@ Cle	W, 31-13
95	Willie Alexander	9/25/1977	@ GB	W, 16-10
95	Pete Jaquess	9/19/1964	Oak	W, 42-28
90	Mark Johnston	10/27/1963	KC	W, 28-7
87	Perry Phenix	11/12/2000	Bal	L, 23-24
83	Michael Griffin	12/21/2008	Pit	W, 31-14
83	Adam Jones	12/17/2006	Jax	W, 24-17
81	Samari Rolle	10/30/2000	@ Was	W, 27-21
79	Zach Brown	12/30/2012	Jax	W, 38-20
76	Vincent Fuller	10/7/2007	Atl	W, 20-13
75	Vernon Perry	1/6/1980	@ Pit *	L, 13-27
73	Eugene Seale	10/4/1987	@ Den	W, 40-10
66	Ken Houston	9/14/1968	@ Mia	W, 24-10
62	Blaine Bishop	11/5/1995	@ Cle	W, 37-10
62	Miller Farr	11/26/1967	NE	W, 27-6
61	Chris Hope	12/17/2006	Jax	W, 24-17
61	Vincent Fuller	9/24/2007	@ NO	W, 31-14
60	Rocky Boiman	9/28/2003	@ Pit	W, 30-13
58	Bubba McDowell	1/3/1993	@ Buf *	L, 38-41
56	Malcolm Butler	12/22/2018	Was	W, 25-16
52	Lamar Lathon	9/8/1991	@ Cin	W, 30-7
52	Miller Farr	12/7/1968	Buf	W, 35-6
52	Reynaldo Hill	10/30/2005	Oak	L, 25-34
51	Andre Dyson	10/12/2003	Hou	W, 38-17

Yards	Player	Date	Орр	Result
51	Ken Houston	10/5/1969	Buf	W, 28-14
51	Miller Farr	10/15/1967	@ NYJ	T, 28-28
51	Zeke Moore	10/20/1969	@ NYJ	L, 17-26
49	Eddie Robinson	11/12/1995	Cin	L, 25-32
49	Colin McCarthy	11/11/2012	@ Mia	W, 37-3
48	Ken Houston	10/31/1971	Cin	W, 10-6
47	Darryll Lewis	9/19/1993	@ SD	L, 17-18
47	Darryll Lewis	11/2/1997	Jax	L, 24-30
45	Benny Nelson	9/19/1964	Oak	W, 42-28
45	Vincent Fuller	12/13/2009	STL	W, 47-7
44	Steve Brown	9/4/1988	@ Ind	W, 17-14
43	Ken Houston	10/15/1967	@ NYJ	T, 28-28
42	Donald Mitchell	10/17/1999	@ NO	W, 24-21
41	Cortland Finnegan	10/24/2010	Phi	W, 37-19
40	Will Witherspoon	12/9/2012	@ Ind	L, 23-27
40	Larry Carwell	11/17/1968	Den	W, 38-17
40	Miller Farr	12/7/1968	Buf	W, 35-6
39	Denard Walker	10/26/1997	@ Ari	W, 41-14
39	Cortland Finnegan	11/8/2009	@ SF	W, 34-27
39	Miller Farr	10/1/1967	Den	W, 10-6
38	Malcolm Butler	9/8/2019	@ Cle	W, 43-13
38	Bo Orlando	12/19/1993	@ Pit	W, 26-17
37	Lamont Thompson	9/11/2004	@ Mia	W, 17-7
36	Cris Dishman	12/4/1994	Ari	L, 12-30
36	Darryll Lewis	9/29/1996	@ Pit	L, 16-30
36	Domingo Bryant	12/18/1988	@ Cle	L, 23-28
35	Ken Houston	12/19/1971	SD	W, 49-33
34	J.C. Wilson	9/30/1979	Cle	W, 31-10

ALL-TIME RETURN TOUCHDOWNS

	D	D (- L
Yards 33	Player	Date 10/20/1991	Opp Mic	Result
	Darryll Lewis Peter Sirmon		@ Mia	W, 17-13
32		12/22/2002	@ Jax	W, 28-10
31	Roderick Hood	11/15/2009	Buf	W, 41-17
31	Gene Babb	11/11/1962	@ Oak	W, 28-20
30	Zach Brown	12/30/2012	Jax	W, 38-20
30	Richard Johnson	10/14/1990	Cin	W, 48-17
30	Ken Houston	12/23/1967	@ Mia	W, 41-10
29	Ken Houston	12/19/1971	SD	W, 49-33
28	Don Floyd	12/2/1962	Den	W, 34-17
27	Lonnie Marts	11/1/1998	@ Pit	W, 41-31
26	Coty Sensabaugh	9/13/2015	@ TB	W, 42-14
26	Vincent Fuller	11/15/2009	Buf	W, 41-17
26	Bubba McDowell	12/7/1992	Chi	W, 24-7
25	Bob Atkins	12/19/1971	SD	W, 49-33
24	Kevin Byard	11/7/2021	@LAR	W, 28-16
24	Randall Godfrey	10/22/2000	@ Bal	W, 14-6
24	Rich Coady	12/16/2002	NE	W, 24-7
23	Jim Norton	10/22/1967	@ KC	W, 24-19
23	Marqueston Huff	12/7/2014	NYG	L, 7-36
23	Alterraun Verner	9/15/2013	@ Hou	L, 24-30
22	Ken Houston	12/15/1968	NE	W, 45-17
22	Zeke Moore	11/3/1974	@ NYJ	W, 27-22
22	Steve Jackson	10/17/1993	@ NE	W, 28-14
22	Jayon Brown	12/30/2018	Ind	L, 17-33
21	Brad Kassell	9/18/2005	Bal	W, 25-10
20	Chuck Cecil	10/8/1995	@ Min	L, 17-23
17	Ken Houston	12/12/1971	@ Buf	W, 20-14
17	Johnny Baker	9/27/1964	@ Den	W. 38-17
16	Andre Dyson	9/22/2002	Cle	L, 28-31
15	Fred Glick	9/14/1963	Den	W. 20-14
15	Dave Ball	11/27/2008	@ Det	W, 47-10
11	Andre Dyson	11/9/2003	Mia	W, 31-7
9	Logan Ryan	1/4/20	@ NE*	W, 20-14
8	Keith Bulluck	12/25/2000	Dal	W, 31-0
2	Elijah Molden	10/31/2021	@ Ind	W, 34-31
1	Joe Bowden	11/8/1998	@ TB	W, 31-22
			_	•

^{*} Postseason

FUMBLE RETURN TOUCHDOWNS

Yards	Player	Date	Орр	Result
96	C.L. Whittington	10/3/1976	@ NO	W, 31-26
93	Robert Lyles	10/19/1986	@ Cin	L, 28-31
92	Cortland Finnegan	12/17/2006	Jax	W, 24-17
83	Denard Walker	1/2/2000	@ Pit	W, 47-36
80	Marcus Robertson	9/5/1993	@ NO	L, 21-33
77	Jason McCourty	10/13/2013	@ Sea	L, 13-20
72	Alterraun Verner	9/23/2012	Det	W, 44-41
72	Terry Kinard	12/9/1990	Cle	W, 58-14
70	Al Smith	12/8/1991	Pit	W, 31-6
68	Ken Houston	9/26/1971	KC	L, 16-20
66	Zeke Moore	11/13/1977	@ Oak	L, 29-34
63	Desmond King II	11/8/2020	Chi	W, 24-17
62	Jason McCourty	11/30/2014	@ Hou	L, 21-45
61	Keith Bulluck	11/3/2002	@ Ind	W, 23-15
61	Samari Rolle	12/21/2003	@ Hou	W, 27-24
58	Cris Dishman	9/12/1993	KC	W, 30-0
55	Robert Lyles	12/6/1987	SD	W, 33-18
53	Rashaan Evans	11/10/2019	KC	W, 35-32
48	Willie Germany	9/21/1975	@ NE	W, 7-0
46	Jayon Brown	12/8/2019	@ Oak	W, 42-21
43	John Corker	12/14/1980	@ GB	W, 22-3
42	Marcus Robertson	11/27/1997	@ Dal	W, 27-14
41	Johnny Peacock	12/20/1970	@ Dal	L, 10-52
40	Tony Brown	10/29/2006	Hou	W, 28-22
39	Keith Bulluck	1/2/2005	Det	W, 24-19
38	Curley Culp	9/28/1975	SD	W, 33-17
38	Elvin Bethea	10/27/1974	@ Cin	W, 34-21
38	Tom Domres	11/16/1969	@ Den	T, 20-20
34	Gregg Bingham	11/6/1977	Chi	W, 47-0

Yards	Player	Date	Орр	Result
32	Keith Bulluck	10/19/2003	@ Car	W, 37-17
30	Kevin Byard	10/10/2021	@ Jax	W, 37-19
30	Henry Ford	12/25/2000	Dal	W, 31-0
27	Marcus Robertson	11/23/1997	Buf	W, 31-14
27	Antwan Odom	11/20/2005	Jax	L, 28-31
27	Johnny Peacock	12/6/1969	NYJ	L, 26-34
25	Antwan Odom	9/25/2005	@ STL	L, 27-31
25	Keith Bostic	11/25/1984	@ Cle	L, 10-27
20	Jesse Baker	10/14/1979	@ Bal	W, 28-16
19	Garland Boyette	11/28/1971	Cle	L, 24-37
19	Cris Dishman	10/6/1991	Den	W, 42-14
19	Mike Dumas	9/1/1991	Oak	W, 47-17
16	Keith Bulluck	11/19/2006	@ Phi	W, 31-13
15	Johnny Meads	9/6/1992	Pit	L, 24-29
14	Jevon Kearse	1/2/2000	@ Pit	W, 47-36
14	Bobby Myers	9/9/2001	Mia	L, 23-31
12	Doug Cline	11/12/1961	NE	W, 27-15
12	Joe Bowden	10/18/1998	Cin	W, 44-14
10	William Fuller	11/26/1992	@ Det	W, 24-21
8#	Mike Munchak	9/14/1986	Cle	L, 20-23
8	Ray Childress	11/1/1992	@ Pit	L, 20-21
7	Doug Cline	9/10/1966	Oak	W, 31-0
5	Greg Stemrick	10/9/1977	Pit	W, 27-10
4	Wesley Woodyard	12/24/2017	LAR	L, 23-27
3#	MyCole Pruitt	12/6/2020	Cle	L, 35-41
3	Wesley Woodyard	12/6/2015	Jax	W, 42-39
0#	Anthony Firkser	11/21/2021	Hou	L, 13-22
0	DaQuan Jones	1/1/2017	Hou	W, 24-17
0	Karl Klug	9/29/2013	NYJ	W, 38-13
0#	Erron Kinney	12/28/2003	TB	W, 33-13
0	Michael Roan	11/15/1998	Pit	W, 23-14
0	Ray Childress	12/5/1993	Atl	W, 33-17
0	Jeff Donaldson	9/21/1986	@ KC	L, 13-27
0	Mike Reinfeldt	9/19/1982	Sea	W, 23-21
0	Doug Cline	11/26/1961	Den	W, 45-14

Own fumble recovery (all others opponent fumble recoveries)

PUNT RETURN TOUCHDOWNS

Yards	Player	Date	Орр	Result
90	Adam Jones	11/19/2006	@ Phi	W, 31-13
87	Billy Johnson	10/16/1977	Cle	L, 23-24
87	Marc Mariani	11/21/2010	Was	L, 16-19
83	Billy Johnson	11/16/1975	Mia	W, 20-19
82	Bobby Jancik	12/20/1964	Den	W, 34-15
81	Adam Jones	12/31/2006	NE	L, 23-40
81	Darius Reynaud	12/30/2012	Jax	W, 38-20
79	Marc Mariani	11/13/2011	@ Car	W, 30-3
78	Ernest Givins	12/11/1994	Sea	L, 14-16
72	Billy Johnson	12/11/1977	@ Cle	W, 19-15
69	Darius Reynaud	12/30/2012	Jax	W, 38-20
69	Ronnie Coleman	10/24/1976	Cin	L, 7-27
69	Derrick Mason	10/30/2000	@ Was	W, 27-21
65	Tommie Campbell	9/23/2012	Det	W, 44-41
65	Derrick Mason	11/28/1999	@ Cle	W, 33-21
63	Billy Johnson	10/5/1975	Cin	L, 19-21
58	Justin McCareins	11/23/2003	@ Atl	W, 38-31
53	Adam Jones	10/29/2006	Hou	W, 28-22
52	Billy Johnson	10/26/1975	Det	W, 24-8
52	Adam Jones	12/11/2005	Hou	W, 13-10
23	Don Floyd	12/13/1964	NYJ	W, 33-17

KICKOFF RETURN TOUCHDOWNS

Yards	Player	Date	Орр	Result
105	Darius Reynaud	9/23/2012	Det	W, 44-41
104	Ken Hall	10/23/1960	@ NYJ	W, 42-28
103	Bob Gresham	9/23/1973	@ Cin	L, 10-24
101	Derrick Mason	11/18/2001	@ Cin	W, 20-7

ALL-TIME RETURN TOUCHDOWNS

	D:	5.4	_	- ·
<u>Yards</u>	Player	Date	Орр	Result
98	Marc Mariani	10/3/2010	Den	L, 20-26
97	Carl Roaches	9/18/1983	Pit	L, 28-40
96	Carl Roaches	10/4/1981	Cin	W, 17-10
95	Willie Tullis	9/6/1981	@ LAR	W, 27-20
94	Darius Jennings	9/9/2018	@ Mia	L, 20-27
93	Steve Brown	12/11/1983	Cle	W, 34-27
93	Ode Burrell	11/29/1964	NE	L, 17-34
92	Zeke Moore	10/22/1967	@ KC	W, 24-19
90	Lorenzo White	12/4/1988	Pit	L, 34-37
88	Billy Cannon	12/18/1960	NE	W, 37-21
84	Tommie Campbell	11/27/2011	TB	W, 23-17
81	Billy Johnson	10/12/1975	@ Cle	W, 40-10
80	Derrick Mason	1/23/2000	@ Jax *	W, 33-14
75	Billy Johnson	11/6/1977	Chi	W, 47-0
75	Kevin Dyson	1/8/2000	Buf *	W, 22-16
42	A.J. Brown	11/29/2020	@ Ind	W, 45-26

^{*} Postseason

BLOCKED PUNTS RETURNED FOR TOUCHDOWNS

Yards	Player	Date	Орр	Result
26	Donald Mitchell	10/7/2001	@ Bal	L, 7-26
20	Mike Akiu	10/27/1985	@ STL	W, 20-10
14	Larry Eaglin	10/7/1973	LAR	L, 26-31
10	Cris Dishman	10/2/1988	@ Phi	L, 23-32
7	Cris Dishman	9/24/1989	Buf	L, 41-47
0	Norm Evans	11/28/1965	@ KC	L, 21-52
0	Larry Onesti	12/18/1965	@ NE	L, 14-42

Yards	Player	Date	Орр	Result
0	Ward Walsh	10/15/1972	@ Pit	L, 7-24
0	Eugene Seale	11/13/1989	Cin	W, 26-24
0	Bubba McDowell	10/6/1991	Den	W, 42-14
0	Keith Bulluck	9/14/2008	@ Cin	W, 24-7
0	Patrick Bailey	10/30/2011	Ind	W, 27-10

BLOCKED/MISSED FIELD GOALS RETURNED FOR TOUCHDOWNS

Yards	Player	Date	Орр	Result
71	Ken Houston	10/15/1967	@ NYJ	T, 28-28
69	Donald Mitchell	10/21/2001	@ Det	W, 27-24
63	Tye Smith	12/1/2019	@ Ind	W, 31-17
62	Mark Johnston	11/26/1961	Den	W, 45-14
58	Tony Banfield	12/9/1962	Oak	W, 32-17

TOP PERFORMANCES: 100-YARD RUSHING GAMES

Yards	Player	Date	Орр	Att	Avg	TD	Yards	Player	Date	Орр	Att	Avg	TD
250	Derrick Henry	01/03/21	Hou	34	7.4	2	168	Chris Johnson	10/19/08	KC	18	9.3	1
238	Derrick Henry	12/06/18	Jac	17	14.0	4	167	Eddie George	10/16/00	Jac	29	5.8	1
228	Chris Johnson	11/01/09	Jac	24	9.5	2	166	Gary Brown	11/14/93	Cin	26	6.4	1
216	Billy Cannon	12/10/61	NYT	25	8.6	3	166	Earl Campbell	09/02/79	Was	32	5.2	2
216	Eddie George	08/31/97	Oak	35	6.2	1	160	Hoyle Granger	12/23/67	Mia	21	7.6	1
215	Derrick Henry	12/13/20	Jax	26	8.3	2	159	Derrick Henry	11/24/19	Jax	19	8.5	2
212	Derrick Henry	10/18/20	Hou	22	9.6	2	158	Earl Campbell	09/23/79	Cin	34	4.6	1
211	Derrick Henry	12/29/19	Hou	32	6.6	3	157	Earl Campbell	11/02/80	Den	36	4.4	2
206	Earl Campbell	11/16/80	Chi	31	6.6	0	157	Derrick Henry	10/03/21	NYJ	33	4.8	1
203	Earl Campbell	10/19/80	TB	33	6.2	0	156	Lorenzo White	11/21/94	NYG	27	5.8	0
203	Earl Campbell	12/21/80	Min	29	7.0	1	155	Eddie George	10/17/99	NO	28	5.5	0
202	Earl Campbell	10/26/80	Cin	27	7.5	2	154	Chris Johnson	11/29/09	Ari	18	8.6	1
199	Earl Campbell	11/20/78	Mia	28	7.1	4	153	Eddie George	11/01/98	Pit	34	4.5	1
199	Eddie George	12/09/99	Oak	28	7.1	2	153	Chris Johnson	12/04/11	Buf	23	6.7	2
197	Chris Johnson	09/20/09	Hou	16	12.3	2	152	Chris Brown	09/19/04	Ind	26	5.8	1
195	Earl Campbell	11/22/79	Dal	33	5.9	2	152	Eddie George	10/06/96	Cin	26	5.8	1
195	Chris Johnson	10/21/12	Buf	18	10.8	2	151	Chris Johnson	11/23/09	Hou	29	5.2	0
194	Gary Brown	11/21/93	Cle	34	5.7	1	150	Chris Johnson	11/03/13	StL	23	6.5	2
190	Chris Johnson	11/27/11	TB	23	8.3	0	150	Mike Rozier	09/20/87	Buf	29	5.2	1
188	Derrick Henry	11/10/19	KC	23	8.2	2	149	Derrick Henry	12/01/19	Ind	26	5.7	1
186	Earl Campbell	10/11/81	Sea	39	4.8	2	149	Earl Campbell	10/14/79	Bal	22	6.8	3
183	Hoyle Granger	12/04/66	SD	19	9.6	0	149	Rob Carpenter	11/27/77	KC	14	10.6	0
182	Earl Campbell	10/04/81	Cin	37	4.9	1	149	LenDale White	10/19/08	KC	17	8.8	3
182	Derrick Henry	09/19/21	Sea	35	5.2	3	149	Lorenzo White	10/11/92	Cin	25	6.0	0
181	Earl Campbell	12/14/80	GB	36	5.0	2	148	Chris Brown	10/11/04	GB	27	5.5	2
181	Eddie George	10/08/00	Cin	36	5.0	1	147	Chris Brown	10/31/04	Cin	32	4.6	1
179	Sid Blanks	12/13/64	NYJ	21	8.5	3	147	Derrick Henry	12/20/20	Det	24	6.1	1
178	Earl Campbell	10/12/80	KC	38	4.7	1	145	Billy Cannon	12/17/61	Oak	21	6.9	1
178	Derrick Henry	11/29/20	Ind	27	6.6	3	144	Allen Pinkett	09/01/91	LAA	26	5.5	1
178	Travis Henry	10/15/06	Was	32	5.6	1	144	Mike Rozier	10/25/87	Atl	29	5.0	1
176	Eddie George	12/17/00	Cle	34	5.2	3	143	Joe Dawkins	11/22/70	Cle	22	6.5	2
175	Chris Brown	09/09/07	Jac	19	9.2	0	143	Eddie George	09/08/96	Jac	17	8.4	1
170	Derrick Henry	12/16/18	NYG	33	5.2	2	143	Derrick Henry	10/18/21	Buf	20	7.2	3

TOP PERFORMANCES: 100-YARD RUSHING GAMES

Yards	Player	Date	Орр	Att	Avg	TD	Yards	Player	Date	Орр	Att	Avg	TD
143	Travis Henry	11/19/06	Phi	18	7.9	1	119	Fred Willis	11/12/72	Phi	21	5.7	0
142	Earl Campbell	09/19/82	Sea	30	4.7	1	118	Billy Cannon	11/05/61	Den	11	10.7	1
142	Earl Campbell	09/25/83	Buf	30	4.7	1	117	Chris Johnson	11/14/10	Mia	17	6.9	1
142	Ronnie Coleman	09/12/76	TB	25	5.7	0	117	Chris Johnson	12/13/09	StL	28	4.2	2
142	Hoyle Granger	11/12/67	Den	22	6.5	0	117	Larry Moriarty	11/11/84	KC	29	4.0	0
142	Skip Hicks	12/16/01	GB	17	8.4	1	116	Eddie George	10/05/97	Sea	26	4.5	0
142	Chris Johnson	12/25/09	SD	21	6.8	1	116	Derrick Henry	09/14/20	Den	31	3.7	0
142	Chris Johnson	09/12/10	Oak	27	5.3	2	116	Lorenzo White	12/09/90	Cle	18	6.4	4
142	Charley Tolar	09/23/62	SD	18	7.9	1	116	Lorenzo White	12/07/92	Chi	21	5.5	1
141	Woody Campbell	12/03/67	Mia	18	7.8	1	115	Eddie George	11/23/03	Atl	26	4.4	1
141	Eddie George	12/01/96	NYJ	28	5.0	2	115	DeMarco Murray	09/24/17	Sea	14	8.2	1
141	Mike Rozier	10/09/88	KC	27	5.2	0	115	Lorenzo White	12/03/89	Pit	23	5.0	1
141	Chris Johnson	09/30/12	Hou	25	5.6	0	114	Gary Brown	12/25/93	SF	19	6.0	0
141	Chris Johnson	11/04/12	Chi	16	8.8	1	114	Rob Carpenter	09/21/80	Bal	24	4.8	1
139	Hoyle Granger	12/14/69	BPA	25	5.6	0	114	Ronnie Coleman	10/23/77	Pit	26	4.4	0
138	Earl Campbell	12/04/83	Mia	28	4.9	1	114	DeMarco Murray	09/25/16	Oak	16	7.1	1
138	Hoyle Granger	10/01/67	Den	20	6.9	0	114	Dave Smith	10/14/62	NYT	20	5.7	1
138	Larry Moriarty	11/18/84	NYJ	23	6.0	1	113	Eddie George	11/28/99	Cle	26	4.3	2
137	Earl Campbell	09/03/78	Atl	15	9.1	1	113	Eddie George	10/13/02	Jac	31	3.6	1
137	Eddie George	10/25/98	Chi	21	6.5	0	113	Derrick Henry	09/26/21	Ind	28	4.0	0
136	Chris Johnson	12/07/08	Cle	19	7.2	1 0	113	Chris Johnson	12/06/09	Ind	27	4.2	0 1
135	Travis Henry	12/24/06 11/08/09	Buf SF	25 25	5.4 5.4	2	113 112	LenDale White	12/09/07	SD KC	30 14	3.8 8.0	
135 134	Chris Johnson	12/16/79	or Phi	25 16	5.4 8.4	1	112	Ode Burrell	11/28/65 11/18/79	Cin	19	6.0 5.9	2 2
134	Earl Campbell Eddie George	11/19/00	Cle	36	3.7	3	112	Earl Campbell	09/28/75	SD	16	7.0	1
	U		TB	36 27		3 1	1	Ronnie Coleman		Cin	18	6.2	1
134 134	Eddie George Chris Johnson	11/08/98 01/03/10	Sea	36	5.0 3.7	2	112 112	Derrick Henry Mike Rozier	11/01/20 11/15/87	Pit	29	3.9	0
133	Derrick Henry	11/22/20	Bal	28	4.8	1	112	Marcus Mariota	12/6/15	Jax	9	12.4	1
133	LenDale White	10/28/07	Oak	25	5.3	0	111	Hoyle Granger	12/0/13	Mia	25	4.4	1
132	Chris Johnson	11/15/09	Buf	26	5.1	2	111	Chris Johnson	10/18/10	Jax	26	4.3	1
131	Derrick Henry	10/16/17	Ind	19	6.9	1	111	Chris Johnson	12/09/10	Hou	22	5.0	1
131	Dontrell Hilliard	11/28/21	NE	12	10.9	1	110	Ronnie Coleman	10/12/75	Cle	14	7.9	Ö
131	Chris Johnson	10/10/10	Dal	19	6.9	2	110	Eddie George	11/27/97	Dal	34	3.2	0
131	Earl Campbell	09/16/79	KC	32	4.1	1	110	Charley Tolar	11/04/62	DLT	24	4.6	0
130	Earl Campbell	11/10/80	NE	30	4.3	2	109	Gary Brown	12/12/93	Cle	23	4.7	0
130	Earl Campbell	12/11/83	Cle	32	4.1	1	109	Earl Campbell	12/10/79	Pit	33	3.3	0
130	Earl Campbell	10/16/83	Min	29	4.5	1	109	Earl Campbell	11/30/80	Cle	27	4.0	1
130	Eddie George	12/30/01	Cle	26	5.0	2	109	D'Onta Foreman	11/28/21	NE	19	5.7	0
130	Derrick Henry	10/10/21	Jax	29	4.5	3	109	Eddie George	10/13/96	Atl	23	4.7	0
130	Chris Johnson	11/13/11	Car	27	4.8	1	109	Derrick Henry	12/03/17	Hou	11	9.9	1
130	Chris Johnson	12/19/10	Hou	24	5.4	1	109	Chris Johnson	09/14/08	Cin	19	5.7	0
130	Chris Johnson	11/21/10	Was	21	6.2	0	109	Charley Tolar	09/09/62	Buf	17	6.4	1
129	Eddie George	12/14/97	Bal	26	5.0	0	108	Earl Campbell	12/02/79	Cle	22	4.9	1
128	Chris Johnson	10/18/09	NE	17	7.5	0	108	D'Onta Foreman	12/19/21	Pit	22	4.9	0
127	Sid Blanks	09/19/64	Oak	6	21.2	0	108	Rodney Thomas	11/05/95	Cle	17	6.4	0
127	Chris Johnson	12/29/13	Hou	27	4.7	1	107	Earl Campbell	11/11/79	Oak	32	3.3	1
126	Mike Rozier	12/11/88	Cin	22	5.7	3	107	Earl Campbell	09/10/78	KC	22	4.9	2
126	Chris Johnson	11/11/12	Mia	23	5.5	1	107	Earl Campbell	11/13/83	Det	28	3.8	0
125	Chris Johnson	09/26/10	NYG	32	3.9	2	107	Eddie George	10/18/98	Cin	25	4.3	0
125	Eddie George	10/01/00	NYG	35	3.6	1	107	Hoyle Granger	12/16/67	SD	27	4.0	1
125	Eddie George	10/19/97	Was	31	4.0	2	107	Don Hardeman	09/28/75	SD	27	4.0	1
125	Chris Johnson	11/27/08	Det	16	7.8	2	107	Travis Henry	11/12/06	Bal	27	4.0	1
125	Lorenzo White	11/26/90	Buf	18	6.9	1	107	Roy Hopkins	10/26/69	Den	14	7.6	2 1
124	Hoyle Granger	11/26/67	BPA	22	5.6	1	107 107	DeMarco Murray	10/23/16	Ind	25	4.3 8.9	0
123	Earl Campbell Ronnie Coleman	09/04/83	GB	27	4.6	3 0		Dave Smith Charley Tolar	10/30/60 12/15/62	Buf	12	6.9 3.7	
123 123		09/15/74	SD	21 29	5.9 4.2	2	107 106	Earl Campbell		NYT	29 18	5. <i>1</i> 5.9	1 0
123	Eddie George Travis Henry	11/14/99 10/08/06	Cin Ind	29 19	6.5	0	106	Eddie George	09/15/80 10/27/02	Cle Cin	21	5.0	0
123	DeMarco Murray	10/03/00	Jax	21	5.9	1	106	Eddie George	09/07/97	Mia	23	4.6	1
123	DeMarco Murray	11/13/16	GB	17	7.2	1	106	Eddie George	10/12/97	Cin	30	3.5	Ó
122	Earl Campbell	09/06/81	LAN	27	4.5	0	106	LenDale White	11/27/08	Det	23	4.6	2
122	Earl Campbell	11/26/78	Cin	27	4.5	0	105	Earl Campbell	10/15/78	Buf	19	5.5	0
122	Eddie George	11/09/97	NYG	32	3.8	1	105	Billy Cannon	11/06/60	Den	16	6.6	0
122	Mike Rozier	11/29/87	Ind	26	4.7	0	105	Charley Tolar	11/11/62	Oak	28	3.8	1
122	Chris Johnson	12/17/12	NYJ	21	5.8	1	104	Chris Brown	12/05/04	Ind	19	5.5	0
121	Eddie George	10/11/98	Bal	30	4.0	0	104	Earl Campbell	10/08/78	Oak	25	4.2	0
121	Herman Hunter	10/11/87	Cle	28	4.3	0	104	Hoyle Granger	11/09/69	Cin	15	6.9	0
121	DeMarco Murray	10/09/16	Mia	27	4.5	0	104	Hoyle Granger	12/15/68	BPA	18	5.8	2
120	Earl Campbell	11/05/79	Mia	32	3.8	0	104	Chris Johnson	12/20/09	Mia	29	3.6	0
120	Rob Carpenter	11/13/77	Oak	19	6.3	0	104	Dave Smith	09/11/60	Oak	19	5.5	1
119	Derrick Henry	9/27/20	Min	26	4.6	2	104	Rodney Thomas	11/26/95	Den	13	8.0	1
	-						I .						

TOP PERFORMANCES: 100-YARD RUSHING GAMES

Yards	Player	Date	Орр	Att	Avg	TD
104	LenDale White	10/21/07	Hou	27	3.9	1
103	Derrick Henry	11/12/20	Ind	19	5.4	0
103	Derrick Henry	12/08/19	Oak	18	5.7	2
103	Billy Cannon	12/15/62	NYT	9	11.4	1
103	Mike Rozier	12/27/87	Cin	20	5.2	0
103	LenDale White	12/23/07	NYJ	23	4.5	0
102	Earl Campbell	10/29/78	Cin	18	5.7	0
102	Eddie George	12/26/99	Jac	26	3.9	0
102	Eddie George	12/29/02	Hou	25	4.1	1
102	Travis Henry	12/31/06	NE	21	4.9	0
102	Larry Moriarty	12/09/84	LAN	24	4.3	1
101	Chris Brown	09/26/04	Jac	23	4.4	1
101	Gary Brown	09/03/95	Jac	29	3.5	0
101	Earl Campbell	10/09/83	Den	19	5.3	1
101	Woody Campbell	11/12/67	Den	16	6.3	1
101	Ronnie Coleman	11/27/77	KC	15	6.7	0
101	Eddie George	12/03/00	Phi	32	3.2	0
101	Eddie George	12/16/02	NE	31	3.3	0
101	Hoyle Granger	09/09/67	KC	13	7.8	1
101	Chris Johnson	10/02/11	Cle	23	4.4	0
101	Allen Pinkett	09/08/91	Cin	21	4.8	1
101	Charley Tolar	09/09/61	Oak	18	5.6	1
101	Butch Woolfolk	11/03/85	KC	14	7.2	1
100	Chris Brown	09/11/04	Mia	16	6.3	0
100	Gary Brown	12/19/93	Pit	20	5.0	0

Yards	Player	Date	Орр	Att	Avg	TD
100	Eddie George	09/21/03	NO	29	3.4	1
100	Eddie George	09/20/98	NE	23	4.3	0
100	Derrick Henry	09/29/19	Atl	27	3.7	0
100	Paul Robinson	12/16/73	Cin	20	5.0	1
100	Mike Rozier	09/04/88	Ind	25	4.0	1
100	LenDale White	11/04/07	Car	31	3.2	1
100	Lorenzo White	09/06/92	Pit	13	7.7	0

TOP PERFORMANCES: 300-YARD PASSING GAMES

Yard	Yards Player		Орр	Att	Cmp	Pct	TD	Int	Rate
527	Warren Moon	Date 12/16/90	KC	45	27	60.0	3	0	123.1
492	Billy Volek	12/19/04	Oak	60	40	66.7	4	1	107.1
464	George Blanda	10/29/61	Buf	32	18	56.3	4	4	101.0
457	Jacky Lee	10/13/61	BPA	41	27	65.9	2	2	99.3
432	Warren Moon	11/10/91	Dal	56	41	73.2	0	0	95.2
426	Billy Volek	12/13/04	KC	43	29	67.4	4	0	130.6
423	Warren Moon	10/13/91	NYJ	50	35	70.0	2	2	92.3
421	Steve McNair	10/12/03	Hou	27	18	66.7	3	0	146.8
418	George Blanda	11/19/61	NYT	32	20	62.5	7	1	132.8
414	Warren Moon	12/23/89	Cle	51	32	62.7	2	1	93.1
413	Pete Beathard	09/09/68	KC	48	23	47.9	2	3	65.7
402	Ryan Fitzpatrick	12/15/13	Ari	58	36	62.1	4	2	91.3
399	Warren Moon	11/17/91	Cle	44	31	70.5	3	1	111.8
398	Steve McNair	09/29/02	Oak	46	32	69.6	2	4	74.4
398	Warren Moon	10/05/86	Det	38	21	55.3	1	3	67.7
397	Warren Moon	09/09/90	Atl	52	31	59.6	4	2	93.2
393	George Blanda	11/01/64	Buf	68	37	54.4	1	3	58.0
391	Ryan Tannehill	12/08/19	Oak	27	21	77.8	3	1	140.4
389	Ryan Tannehill	12/06/20	Cle	45	29	64.4	3	1	104.8
388	Ken Stabler	11/23/80	NYJ	51	33	64.7	4	4	81.2
387	Vince Young	11/29/09	Ari	43	27	62.8	1	0	99.7
386	George Blanda	09/16/62	BPA	36	20	55.6	3	4	81.3
381	Warren Moon	10/28/90	NYJ	43	30	69.8	1	0	104.9
378	Jake Locker	09/23/12	Det	42	29	69.0	2	0	113.0
377	Gifford Nielsen	12/20/81	Pit	37	24	64.9	3	2	103.1
371	Marcus Mariota	11/08/15	NO	39	28	71.8	4	0	135.7
369	Warren Moon	10/14/90	Cin	33	21	63.6	5	1	128.7
369	Warren Moon	11/07/93	Sea	55	36	65.5	2	2	81.6
367	Marcus Mariota	09/27/15	Ind	44	27	61.4	2	2	84.2
366	George Blanda	11/13/60	LAC	55	31	56.4	3	4	64.7
366	Ryan Tannehill	10/18/20	Hou	41	30	73.2	4	1	122.6
365	Warren Moon	09/09/84	Ind	43	23	53.5	0	0	82.0
364	Warren Moon	12/22/85	Ind	40	22	55.0	2	2	81.7
361	Warren Moon	09/13/92	Ind	39	29	74.4	2	0	119.7
360	Steve McNair	10/05/03	NE	45	23	51.1	0	1	68.8
358	Matt Hasselbeck	09/18/11	Bal	42	30	71.4	1	1	95.1
356	Warren Moon	10/21/84	SF	33	25	75.8	2	2	105.1
355	Warren Moon	09/30/90	SD	46	27	58.7	2	1	88.6
355	Neil O'Donnell	10/03/99	SF	40	20	50.0	2	1	87.0
354	Dan Pastorini	10/20/74	StL	40	26	65.0	1	0	101.5
352	Chris Chandler	09/24/95	Cin	26	23	88.5	4	0	158.3
351	George Blanda	12/03/61	SD	33	20	60.6	4	1	123.9
350	George Blanda	12/17/61	Oak	31	18	58.1	4	2	110.2
	-								

Yard	s Player	Date	Орр	Att	Cmp	Pct	TD	Int	Rate
350	Matt Hasselbeck	12/24/11	Jac	40	24	60.0	1	2	76.0
348	Archie Manning	09/04/83	GB	34	22	64.7	1	2	83.9
347	Ryan Tannehill	09/19/21	Sea	40	27	67.5	0	0	94.5
345	Zach Mettenberge	er11/23/14	Phi	39	20	51.3	2	1	88.1
345	Warren Moon	11/05/89	Det	38	30	78.9	2	1	111.1
344	Marcus Mariota	09/30/18	Phi	43	30	69.8	2	1	99.4
343	Steve McNair	11/27/05	SF	41	23	56.1	3	1	97.9
343	Warren Moon	11/04/90	LAN	43	26	60.5	1	2	74.1
342	George Blanda	12/22/63	Oak	32	20	62.5	5	2	112.2
342	Warren Moon	10/25/92	Cin	40	27	67.5	2	1	100.2
342	Warren Moon	12/05/93	Atl	42	24	57.1	1	0	91.6
341	Steve McNair	09/12/99	Cin	32	21	65.6	3	1	119.4
340	Lynn Dickey	11/04/73	Bal	32	22	68.8	3	2	108.9
339	Warren Moon	12/15/85	Cle	48	22	45.8	2	2	66.2
338	Pete Beathard	11/16/69	Den	41	20	48.8	1	1	75.1
338	Cody Carlson	11/26/92	Det	33	24	72.7	1	2	90.2
338	Warren Moon	09/24/89	Buf	42	28	66.7	1	2	79.3
334	Steve McNair	11/25/01	Pit	37	23	62.2	2	2	87.0
334	Steve McNair	12/01/02	NYG	43	30	69.8	3	0	115.8
334	Warren Moon	10/06/91	Den	31	19	61.3	2	1	106.1
334	Billy Volek	11/14/04	Chi	44	27	61.4	2	1	90.5
331	Jacky Lee	11/25/60	BPA	38	21	55.3	1	0	93.2
331	Ryan Tannehill	11/03/19	Car	39	27	69.2	1	2	82.3
330	Cody Carlson	12/13/92	GB	36	25	69.4	0	2	75.0
330	Warren Moon	12/08/85	NYG	47	26	55.3	2	2	73.9
330	Warren Moon	09/06/92	Pit	45	29	64.4	2	5	61.6
329	Dan Pastorini	10/17/76	SD	39	25	64.1	3	1	105.6
329	Don Trull	11/13/66	BPA	45	23	51.1	3	0	97.4
328	George Blanda	11/06/64	BPA	44	20	45.5	2	1	76.7
327	Warren Moon	11/29/87	Ind	44	24	54.5	3	2	82.3
326	Jake Locker	10/20/13	SF	41	25	61.0	2	1	92.1
324	Warren Moon	11/24/91	Pit	48	24	50.0	2	5	46.2
323	Ryan Tannehill	11/21/21	Hou	52	35	67.3	1	4	58.4
322	Warren Moon	11/18/90	Cle	32	24	75.0	5	0	146.1
321	Warren Moon	10/18/92	Den	39	23	59.0	2	1	91.9
321	Ryan Tannehill	09/27/20	Min	37	23	62.2	0	1	78.8
320	Ryan Fitzpatrick	11/24/13	Oak	42	30	71.4	2	0	109.2
317	Warren Moon	10/15/89	Chi	26	16	61.5	2	2	97.8
315	Warren Moon	09/08/91	Cin	37	22	59.5	1	1	84.9
315	Jerry Rhome	12/13/70	Cin	54	27	50.0	2	2	65.0
314	Pete Beathard	10/20/69	NYJ	47	23	48.9	1	3	51.2
313	Marcus Mariota	11/06/16	SD	43	27	62.8	3	2	88.6
312	George Blanda	10/25/64	SD	37	22	59.5	1	2	73.3

TOP PERFORMANCES: 300-YARD PASSING GAMES

Yard	s Player	Date	Opp	Att	Cmp	Pct	TD	Int	Rate
312	Ryan Tannehill	10/20/19	LAC	29	23	79.3	2	1	120.1
311	Matt Hasselbeck	09/25/11	Den	36	27	75.0	2	0	119.1
310	Steve McNair	12/18/05	Sea	38	23	60.5	2	0	104.1
310	Warren Moon	11/09/86	Cin	44	25	56.8	1	0	86.4
310	Warren Moon	09/26/93	LAN	42	19	45.2	1	2	58.6
310	Warren Moon	09/13/87	LAN	43	21	48.8	2	2	68.9
310	Neil O'Donnell	09/19/99	Cle	40	31	77.5	1	0	107.3
309	Jake Locker	12/02/12	Hou	45	21	46.7	1	3	49.2
308	George Blanda	09/22/63	NYJ	37	25	67.6	1	2	79.6
308	George Blanda	11/07/65	Oak	60	27	45.0	2	3	51.3
308	Steve McNair	12/08/96	Jac	37	24	64.9	1	1	88.6
308	Warren Moon	09/23/90	Ind	39	29	74.4	3	1	111.9
306	Marcus Mariota	11/16/17	Pit	33	22	66.7	1	4	66.8
306	Marcus Mariota	10/16/17	Ind	32	23	71.9	1	1	99.2
306	Warren Moon	12/16/84	Cle	31	19	61.3	0	0	94.3
305	Vince Young	11/19/07	Den	41	26	63.4	1	2	73.7
304	George Blanda	10/24/65	KC	33	19	57.6	5	0	128.0
304	Marcus Mariota	09/19/19	Jax	40	23	57.5	0	0	81.7
304	Warren Moon	10/26/86	LAA	46	18	39.1	0	4	26.0

Yard	sPlayer	Date	Орр	Att	Cmp	Pct	TD	Int	Rate
303	George Blanda	09/25/66	Buf	54	23	42.6	2	5	34.7
303	Marcus Mariota	11/26/18	Hou	23	22	95.7	2	0	147.7
303	Warren Moon	12/02/84	Pit	45	27	60.0	1	3	59.8
302	Steve McNair	12/09/01	Min	33	25	75.8	2	0	123.5
300	George Blanda	10/02/66	Den	37	15	40.5	5	2	86.7
300	Archie Manning	09/18/83	Pit	35	16	45.7	1	4	45.8
300	Warren Moon	11/26/90	Buf	22	16	72.7	2	0	145.1
300	Kerry Collins	01/02/11	Ind	39	28	71.8	2	0	111.1

TOP PERFORMANCES: 100-YARD RECEIVING GAMES

Yards	Player	Date	Орр	Rec	Avg	TD	Yards	Player	Date	Орр	Rec	Avg	TD
272	Charlie Hennigan	10/13/61	BPA	13	20.9	1	148	Drew Bennett	11/14/04	Chi	6	24.7	1
245	Haywood Jeffires	12/16/90	KC	9	27.2	1	148	Drew Hill	10/30/88	Was	9	16.4	3
233	Drew Bennett	12/13/04	KC	12	19.4	3	147	Justin Gage	11/16/08	Jac	4	36.8	2
232	Charlie Hennigan	10/29/61	Buf	9	25.8	2	147	Chris Sanders	11/26/95	Den	5	29.4	2
225	Kenny Britt	10/24/10	Phi	7	32.1	3	147	Tim Smith	09/25/83	Buf	11	13.4	0
214	Charlie Hennigan	12/03/61	SD	10	21.4	3	145	Ken Burrough	11/03/74	NYJ	7	20.7	0
210	Drew Hill	12/22/85	Ind	9	23.3	2	145	Charlie Hennigan	09/09/62	Buf	10	14.5	2
202	Charlie Hennigan	09/16/62	BPA	8	25.3	2	145	Charlie Hennigan	10/25/64	SD	8	18.1	2
197	Tim Smith	09/04/83	GB	8	24.6	1	144	Drew Hill	11/17/91	Cle	11	13.1	2
188	Charlie Hennigan	09/27/64	Den	11	17.1	0	143	Kenny Britt	12/09/12	Ind	8	17.9	0
186	Charlie Hennigan	09/22/63	NYJ	9	20.7	1	143	Charley Frazier	11/06/64	BPA	9	15.9	1
186	Haywood Jeffires	10/13/91	NYJ	13	14.3	0	143	Charlie Joiner	12/13/70	Cin	6	23.8	2
186	Derrick Mason	01/06/02	Cin	9	20.7	2	143	Yancey Thigpen	10/03/99	SF	6	23.8	1
185	Drew Hill	11/09/86	Cin	10	18.5	0	142	Delanie Walker	09/14/14	Dal	10	14.2	1
182	Corey Davis	12/06/20	Cle	11	16.5	1	141	Drew Hill	12/23/89	Cle	10	14.1	2
182	Charley Frazier	09/19/65	BPA	6	30.3	2	140	Bill Groman	10/16/60	DLT	10	14.0	1
182	Bill Groman	11/20/60	Den	3	60.7	2	139	Dave Casper (TE)	12/20/81	Pit	6	23.2	3
181	Charlie Hennigan	11/29/64	BPA	12	15.1	0	139	Willard Dewveall (TE)	11/25/62	SD	3	46.3	2
180	Ken Burrough	11/06/77	Chi	6	30.0	2	139	Drew Hill	11/13/88	Sea	8	17.4	1
179	Mike Montgomery	10/20/74	StL	9	19.9	1	139	Haywood Jeffires	11/28/93	Pit	7	19.9	1
177	Ken Burrough	11/02/75	KC	7	25.3	2	138	Charlie Hennigan	10/17/64	NYJ	8	17.3	1
177	Derrick Mason	10/12/03	Hou	6	29.5	3	138	Drew Hill	10/26/86	LAA	7	19.7	0
171	Bill Groman	11/25/60	BPA	9	19.0	1	138	Billy Johnson	12/18/77	Cin	6	23.0	1
169	Jared Cook (TE)	12/24/11	Jac	8	21.1	1	137	Willard Dewveall (TE)	12/22/63	Oak	7	19.6	2
167	Tim Smith	12/16/84	Cle	7	23.9	0	137	Derrick Mason	12/14/03	Buf	9	15.2	0
162	Kevin Dyson	09/12/99	Cin	9	18.0	2	136	Kenny Britt	09/11/11	Jax	5	27.2	2
161	Corey Davis	09/30/18	Phi	9	17.9	1	136	Ken Burrough	10/17/76	SD	5	27.2	2
160	Drew Bennett	12/19/04	Oak	13	12.3	2	135	A.J. Brown	11/24/19	Jax	4	33.8	1
160	Charlie Hennigan	11/01/64	Buf	12	13.3	0	135	Kenny Britt	09/18/11	Bal	9	15.0	1
159	Tim Smith	09/16/84	SD	5	31.8	1	135	Webster Slaughter	11/07/93	Sea	9	15.0	1
158	Charley Frazier	11/13/66	BPA	6	26.3	2	134	Bill Groman	11/05/61	Den	3	44.7	2
156	Ernest Givins	11/16/86	Pit	8	19.5	1	134	Drew Hill	11/29/87	Ind	7	19.1	2
155	A.J. Brown	10/31/21	Ind	10	15.5	1	133	A.J. Brown	10/24/21	KC	8	16.6	1
155	Delanie Walker	11/23/14	Phi	5	31.0	0	133	Curtis Duncan	10/18/92	Den	5	26.6	0
155	Ernest Givins	10/05/86	Det	5	31.0	0	133	Charlie Hennigan	09/14/63	Den	4	33.3	0
155	Bill Groman	11/06/60	Den	7	22.1	2	133	Derrick Mason	12/01/03	NYJ	11	12.1	1
154	Charley Frazier	10/02/66	Den	5	30.8	3	132	Drew Hill	10/27/85	StL	6	22.0	1
153	A.J. Brown	10/25/20	Pit	6	25.5	1	132	Alvin Reed (TE)	10/27/68	Buf	4	33.0	2
153	A.J. Brown	12/08/19	Oak	5	30.6	2	132	Kendall Wright	11/30/14	Hou	7	18.9	1
152	Bill Groman	11/19/61	NYT	5	30.4	3	131	Sid Blanks (RB)	09/12/64	SD	13	10.1	0
151	A.J. Brown	01/03/21	Hou	10	15.1	1	131	Nate Washington	09/22/13	SD	8	16.4	0
151	Ernest Givins	10/06/91	Den	5	30.2	0	130	Curtis Duncan	11/18/90	Cle	7	18.6	1
150	Dave Casper (TE)	11/30/80	Cle	7	21.4	1	130	Charlie Hennigan	10/17/65	Den	7	18.6	0
150	Bill Groman	12/18/60	BPA	7	21.4	0	130	Butch Woolfolk (RB)	12/01/85	Cin	9	14.4	1
150	Jerry LeVias	11/16/69	Den	7	21.4	1	130	Nate Washington	12/11/11	NO	6	21.7	1
150	Tim Smith	12/11/83	Cle	7	21.4	2	129	Ken Burrough	12/21/75	Cle	5	25.8	1
150	Kendall Wright	12/15/13	Ari	12	12.5	0	129	Mac Haik	12/07/68	Buf	6	21.5	1
	-												

TOP PERFORMANCES: 100-YARD RECEIVING GAMES

Yards	Player	Date	Орр	Rec	Avg	TD	Yards	Player	Date	Орр	Rec	Avg	TD
129	Drew Hill	12/01/85	Cin	7	18.4	0	113	Corey Davis	11/22/20	Bal	5	22.6	0
129	Drew Hill	10/27/91	Cin	6	21.5	1	113	Anthony Firkser (TE)	10/18/20	Hou	8	14.1	1
128	Kenny Britt	12/19/10	Hou	6	21.3	0	113	Dorial Green-Beckham	12/20/15	NE	6	18.8	0
128	Kenny Britt	11/29/09	Ari	7	18.3	1	113	Charlie Hennigan	09/09/61	Oak	4	28.3	1
128	Corey Davis	11/01/20	Cin	8	16.0	1	113	Charlie Hennigan	11/25/60	BPA	7	16.1	0
128	Charley Frazier	09/25/66	Buf	6	21.3	1	113	Drew Hill	11/24/88	Dal	9	12.6	1
128	Ernest Givins	10/08/89	NE	5	25.6	0	112	A.J. Brown	12/13/20	Jax	7	16.0	1
128	Drew Hill	10/15/89	Chi	5	25.6	1	112	Ken Burrough	12/14/75	Oak	4	28.0	2
128	Mike Holston	12/20/81	Pit	5	25.6	0	112	Pat Coleman	09/25/94	Cin	4	28.0	0
128	Julio Jones	09/19/21	Sea	6	21.3	0	112	Kevin Dyson	11/25/01	Pit	4	28.0	1
127	Billy Parks	11/04/73	Bal	5	25.4	1	112	John White (TE)	09/24/61	SD	6	18.7	1
127	Chris Sanders	12/08/96	Jac	7	18.1	0	112	Nate Washington	09/23/12	Det	3	37.3	1
126	Ernest Givins	11/22/87	Cle	3	42.0	1	111	Ken Burrough	10/26/75	Det	3	37.0	1
125	Corey Davis	11/11/18	NE	7	17.9	1	111	Charlie Hennigan	11/22/64	KC	8	13.9	2
125	Tim Smith	12/15/85	Cle	7	17.9	1	110	Corey Davis	12/20/20	Det	4	27.5	1
124	Drew Bennett	12/05/04	Ind	3	41.3	3	110	Kevin Dyson	12/02/01	Cle	6	18.3	0
124	A.J. Brown	12/29/19	Hou	4	31.0	1	110	Charlie Hennigan	11/13/60	LAC	8	13.8	0
124	Delanie Walker	11/13/16	GB	9	13.8	1	110	Jerry LeVias	12/06/69	NYJ	9	12.2	1
124	Oliver Williams	10/18/87	NE	9	13.8	1	110	Webster Slaughter	09/18/94	Buf	4	27.5	0
124	Roydell Williams	10/21/07	Hou	5	24.8	0	109	Drew Bennett	10/03/04	SD	9	12.1	0
124	Butch Woolfolk (RB)	10/06/85	Den	8	15.5	1	109	Ken Burrough	11/11/79	Oak	3	36.3	2
123	Ken Burrough	11/18/79	Cin	6	20.5	0	109	Eddie George (RB)	11/26/00	Jac	7	15.6	0
123	Bill Groman	10/22/61	DLT	4	30.8	2	109	Ernest Givins	09/09/90	Atl	4	27.3	2
123	Charlie Hennigan	12/17/61	Oak	5	24.6	0	109	Bill Groman	10/13/61	BPA	5	21.8	1
123	Charlie Hennigan	11/19/61	NYT	8	15.4	1	109	Charlie Hennigan	09/24/61	SD	6	18.2	0
123	Charlie Hennigan	09/28/63	Buf	8	15.4	3	109	Charlie Hennigan	10/08/61	Buf	4	27.3	0
123	Drew Hill	09/23/90	Ind	10	12.3	0	109	Drew Hill	12/20/87	Pit	4	27.3	2
123	Webster Slaughter	12/24/94	NYJ	8	15.4	0	109	Drew Hill	12/27/87	Cin	6	18.2	0
122	Ken Burrough	12/19/71	SD	4	30.5	1	109	Justin Hunter	11/24/13	Oak	6	18.2	1
122	Billy Cannon (RB)	11/19/61	NYT	7	17.4	3	109	Derrick Mason	09/08/02	Phi	7	15.6	0
122	Charlie Hennigan	12/08/63	BPA	9	13.6	2	109	Delanie Walker	11/19/15	Jac	8	13.6	0
122	Haywood Jeffires	11/24/91	Pit	8	15.3	1	108	Willard Dewveall (TE)	12/17/61	Oak	3	36.0	2
122	Jerry LeVias	10/26/69	Den	4	30.5	1	108	Ernest Givins	09/11/88	LAA	9	12.0	1
122	Derrick Mason	12/02/01	Cle	3	40.7	2	108	Ernest Givins	12/14/86	Min	6	18.0	1
122	Rishard Matthews	11/20/16	Ind	9	13.6	0	108	Ronnie Harmon (RB)	11/10/96	NO	7	15.4	1
122	Alvin Reed (TE)	09/29/68	Oak	8	15.3	0	108	Charlie Hennigan	10/22/61	DLT	4	27.0	1
121	Derrick Mason	12/19/04	Oak	9	13.4	1	108	Webster Slaughter	12/05/93	Atl	8	13.5	1
120	Dave Casper (TE)	12/21/80	Min	7	17.1	1	108	Tim Smith	12/02/84	Pit	7	15.4	0
120	Tim Smith	12/08/85	NYG	7	17.1	1	107	Ken Burrough	10/10/76	Den	5	21.4	0
120	Butch Woolfolk (RB)	09/08/85	Mia	3	40.0	1	107	Billy Cannon (RB)	12/02/62	Den	5	21.4	2
119	Charley Frazier	11/20/66	Buf	4	29.8	1	107	Ernest Givins	09/26/93	LAN	3	35.7	1
119	Ernest Givins	12/18/88	Cle	6	19.8	0	107	Drew Hill	11/15/87	Pit	4	26.8	1
119	Dorial Green-Beckham	12/06/15	Jax	5	23.8	1	107	Derrick Mason	12/16/01	GB	8	13.4	1
119	Charlie Hennigan	09/19/64	Oak	7	17.0	1	107	Alvin Reed (TE)	09/09/68	KC	4	26.8	0
119	Alvin Reed (TE)	10/20/69	NYJ	7	17.0	0	107	Tim Smith	11/11/84	KC	8	13.4	0
118	Ernest Givins	11/20/88	Pho	5	23.6	2	107	Nick Westbrook-Ikhine		Hou	7	15.3	0
118	Derrick Mason	09/15/02	Dal	7	16.9	0	107	Damian Williams	11/13/11	Car	5	21.4	1
118	Kalif Raymond	09/27/20	Min	3	39.3	0	106	Drew Bennett	09/10/06	NYJ	8	13.3	0
117	Ken Burrough	11/04/73	Bal	7	16.7	0	106	Ken Burrough	12/03/72	Atl	4	26.5	0
117	Ernest Givins	09/13/87	LAN	6	19.5	1	106	Charley Frazier	10/20/63	Buf	3	35.3	1
117	Bill Groman	11/12/61	BPA	6	19.5	1	106	Bill Groman	10/09/60	NYT	6	17.7	0
117	Haywood Jeffires	09/06/92	Pit	7	16.7	0	106	Gary Wellman	01/02/94	NYJ	8	13.3	0
117	Nate Washington	12/22/13	Jac	6	19.5	1	106	Lorenzo White (RB)	09/13/92	Ind	4	26.5	1
117	Nate Washington	11/21/10	Was	5	23.4	0	105	Mike Barber (TE)	11/10/80	NE	3	35.0	1
117	Nate Washington	10/31/10	SD	4	29.3	1	105	Drew Bennett	09/21/03	NO	8	13.1	1
116	Derrick Mason	12/01/02	NYG	12	9.7	1	105	Kenny Britt	10/04/09	Jac	7	15.0	0
116	Ben Troupe (TE)	12/18/05	Sea	6	19.3	0	105	Chris Brown (RB)	11/27/05	SF	3	35.0	1
115 115	Drew Bennett Bill Groman	11/12/06 09/11/60	Bal	6 6	19.2 19.2	0	105 105	Rishard Matthews Carl Pickens	12/18/16 09/24/00	KC Pit	4 2	26.3 52.5	0 0
			Oak	9		1 2							
115 114	Nate Washington Jim Beirne	11/20/11 11/09/69	Atl	6	12.8 19.0		105 105	Bo Scaife (TE) Nate Washington	09/07/08 09/29/13	Jac NYJ	6 4	17.5 26.3	0 2
			Cin			2		<u> </u>					0
114	A.J. Brown	12/15/19	Hou	8	14.3	1	105	Lorenzo White (RB)	12/20/92	Cle	6	17.5	
114	Billy Cannon (RB)	12/10/61	NYT	5	22.8	2	104	Kevin Dyson	09/10/00	KC	6	17.3	1
114	Drew Hill	12/21/86	Buf	5	22.8	0	104	Justin Gage	12/30/07	Ind	7	14.9	0
114	Justin Hunter	12/08/13	Den Dit	4 7	28.5	1	104	Justin Gage	12/21/08 10/16/88	Pit Dit	5 5	20.8	1
114	Derrick Mason	11/25/01	Pit		16.3	0	104	Ernest Givins		Pit		20.8	1
114	Rishard Matthews	01/01/17	Hou	9	12.7	1	104 104	Leonard Harris	10/11/87	Cle	6	17.3	0 0
114 114	Rishard Matthews Bob McLeod (TE)	11/16/17 12/09/62	Pit Oak	5 5	22.6 22.8	1	104	Charlie Hennigan Billy Johnson	11/15/64 11/28/76	Oak ^{Δtl}	6 5	17.3 20.8	1
114	Drew Bennett		Oak Hou	5 6	22.8 18.8	1 0	104	Derrick Mason		Atl Ind	5 8	20.8 13.0	0
113	PIEM PRIMER	12/10/06	1100	U	10.0	U	104	DELLICK MISSOLI	09/19/04	iiiu	O	13.0	U

	TOP PERFORMANCES: IOO-YARD RECEIVING GAMES												
Yards	Player	Date	Орр	Rec	Avg	TD	Yards	Player	Date	Орр	Rec	Avg	TD
104	Chris Sanders	09/24/95	Cin	2	52.0	2	101	Mike Holston	11/29/81	Atl	8	12.6	1
104	Taywan Taylor	12/02/18	NYJ	3	34.7	0	101	Roy Hopkins (RB)	11/08/70	KC	6	16.8	0
103	Jim Beirne	11/28/68	KC	4	25.8	1	101	Brandon Jones	12/24/06	Buf	5	20.2	1
103	Drew Hill	12/08/85	NYG	6	17.2	0	101	Jerry LeVias	11/29/70	Den	3	33.7	2
103	Haywood Jeffires	09/11/94	Dal	6	17.2	0	101	Jerry LeVias	11/23/69	Mia	4	25.3	1
103	Derrick Mason	10/01/00	NYG	6	17.2	1	101	Chris Sanders	10/18/98	Cin	3	33.7	0
103	Jared Cook (TE)	12/18/11	Ind	9	11.4	0	101	Tajaé Sharpe	10/21/18	LAC	7	14.4	0
103	Kendall Wright	11/24/13	Oak	6	17.2	1	101	Tim Smith	10/21/84	SF	6	16.8	1
102	Dave Casper (TE)	12/19/82	Phi	5	20.4	1	101	Kendall Wright	09/13/15	TB	4	25.3	1
102	Willie Frazier (TE)	11/06/64	BPA	2	51.0	1	100	Dave Casper (TE)	11/28/82	NE	6	16.7	1
102	Ernest Givins	11/23/86	Ind	7	14.6	0	100	Curtis Duncan	12/13/92	GB	6	16.7	0
102	Bill Groman	10/23/60	NYT	5	20.4	3	100	Charley Frazier	09/03/66	Den	6	16.7	3
102	Drew Hill	11/26/90	Buf	6	17.0	0	100	A.J. Brown	09/08/19	Cle	3	33.3	0
102	Drew Hill	12/13/87	NO	4	25.5	0	100	Ernest Givins	10/25/92	Cin	8	12.5	1
102	Chris Sanders	12/01/96	NYJ	3	34.0	1	100	Ernest Givins	11/26/92	Det	4	25.0	0
102	Tim Smith	09/09/84	Ind	6	17.0	0	100	Bill Groman	10/29/61	Buf	2	50.0	2
102	Yancey Thigpen	09/27/98	Jac	6	17.0	2	100	Drew Hill	11/20/88	Pho	5	20.0	1
102	Nate Washington	12/14/14	NYJ	6	17.0	0	100	Chris Johnson (RB)	11/15/09	Buf	9	11.1	0
101	A.J. Brown	11/08/20	Chi	4	25.3	1	100	Marcus Johnson	11/14/21	NO	5	20.0	0
101	Corey Davis	09/14/20	Den	7	14.4	0	100	Charlie Joiner	10/25/70	SD	5	20.0	1
101	Ernest Givins	10/14/90	Cin	6	16.8	1	100	Chris Sanders	12/19/99	Atl	5	20.0	1
101	Bill Groman	12/10/61	NYT	5	20.2	0	100	Chris Sanders	12/14/97	Bal	7	14.3	0
101	Bill Groman	12/11/60	Buf	3	33.7	1	100	Chris Sanders	10/13/96	Atl	4	25.0	1
101	Charlie Hennigan	10/01/61	DLT	3	33.7	1	100	Frank Wycheck (TE)	10/21/01	Det	7	14.3	1
101	Charlie Hennigan	09/07/63	Oak	7	14.4	1		- , ,					
101	Drew Hill	11/05/89	Det	9	11.2	1							
404		4440040=	~=		~- ~	•							

25.3

0

101

Drew Hill

11/08/87

SF

4

CAREER 100-YARD RECEIVING GAMES

No.	Player	W-L-T
26	Charlie Hennigan	12-14-0
24	Drew Hill	15-9-0
18	Ernest Givins	7-11-0
14	Ken Burrough	12-2-0
13	Derrick Mason	7-6-0
11	A.J. Brown	9-2-0
10	Tim Smith	3-7-0
9	Drew Bennett	3-6-0
9	Nate Washington	4-5-0
8	Charles Frazier	3-5-0
8	Bill Groman	8-0-0
8	Chris Sanders	6-2-0
7	Kenny Britt	4-3-0
7	Corey Davis	5-2-0
6	Haywood Jeffires	3-3-0
5	Jerry LeVias	3-1-1
5	Kendall Wright	3-2-0
4	Kevin Dyson	3-1-0
4	Rishard Matthews	2-2-0
4	Alvin Reed	1-3-0
4	Webster Slaughter	2-2-0
4	Delanie Walker	1-3-0
3	Curtis Duncan	1-2-0
3	Justin Gage	3-0-0
2	Mike Barber	2-0-0
2	Jim Bierne	0-1-1
2	Jared Cook	1-1-0
2	Willard Dewveall	1-1-0
2	Dorial Green-Beckham	1-1-0
2	Justin Hunter	1-1-0
2	Billy Johnson	2-0-0
2	Charlie Joiner	0-1-1
2	Yancey Thigpen	0-2-0
2	Lorenzo White	2-0-0
2	Butch Woolfolk	1-1-0
1	Sid Blanks	0-1-0
1	Chris Brown	1-0-0
1	Pat Coleman	1-0-0
1	Anthony Firkser	1-0-0
1	Willie Fraizer	1-0-0
1	Eddie George	0-1-0
1 1	Mac Haik Ronnie Harmon	1-0-0
1	Leonard Harris	1-0-0
1	Mike Holston	1-0-0 0-1-0
1		0-1-0
1	Roy Hopkins Chris Johnson	1-0-0
1	Marcus Johnson	1-0-0
1	Brandon Jones	1-0-0
1	Julio Jones	1-0-0
1	Mike Montgomery	0-1-0
1	Dave Parks	1-0-0
1	Carl Pickens	1-0-0
1	Kalif Raymond	1-0-0
1	Bo Scaife	1-0-0
1	Tajaé Sharpe	0-1-0
1	Taywan Taylor	1-0-0
1	Ben Troupe	0-1-0
1	Gary Wellman	1-0-0
1	Nick Westbrook-Ikhine	0-1-0
1	John White	0-1-0
1	Damian Williams	1-0-0
1	Oliver Williams	0-1-0
1	Roydell Williams	1-0-0
1	Frank Wycheck	1-0-0
	, -····	

CAREER 100-YARD RUSHING GAMES

No.	Player	W-L-T
39	Earl Campbell	28-11-0
36	Eddie George	30-6-0
35	Chris Johnson	26-9-0
25	Derrick Henry	22-3-0
11	Hoyle Granger	8-2-1
8	Mike Rozier	6-2-0
7	Chris Brown	4-3-0
7	LenDale White	6-1-0
7	Lorenzo White	4-3-0
6	Gary Brown	6-0-0
6	Ronnie Coleman	5-1-0
6	DeMarco Murray	4-2-0
6	Charlie Tolar	6-0-0
6	Travis Henry	3-3-0
5	Billy Cannon	5-0-0
3	Rob Carpenter	2-1-0
3	Larry Moriarty	2-1-0
3	Dave Smith	3-0-0
2 2 2	Sid Blanks	2-0-0
2	Woody Campbell	2-0-0
2	D'Onta Foreman	0-2-0
2	Allen Pinkett	2-0-0
2	Rodney Thomas	2-0-0
1	Ode Burrell	0-1-0
1	Joe Dawkins	0-1-0
1	Don Hardeman	1-0-0
1	Dontrell Hilliard	0-1-0
1	Skip Hicks	1-0-0
1	Roy Hopkins	1-0-0
1	Marcus Mariota	1-0-0
1	Paul Robinson	0-1-0
1	Fred Willis	0-1-0
1	Butch Woolfolk	1-0-0

CAREER 300-YARD PASSING GAMES

No.	Player	W-L-T
38	Warren Moon	20-18-0
15	George Blanda	5-10-0
10	Steve McNair	4-6-0
8	Ryan Tannehill	6-2-0
8	Marcus Mariota	3-5-0
3	Matt Hasselbeck	3-0-0
3	Jake Locker	1-2-0
3	Billy Volek	0-3-0
3	Dan Pastorini	0-3-0
2	Cody Carlson	1-1-0
2	Ryan Fitzpatrick	1-1-0
2	Jacky Lee	1-0-1
2	Archie Manning	0-2-0
2	Neil O'Donnell	1-1-0
2	Vince Young	1-1-0
1	Pete Beathard	0-0-1
1	Chris Chandler	1-0-0
1	Kerry Collins	0-1-0
1	Lynn Dickey	1-0-0
1	Zach Mettenberger	0-1-0
1	Gifford Nielsen	1-0-0
1	Jerry Rhome	0-1-0
1	Ken Stabler	0-1-0
1	Don Trull	0-1-0

TOP PERFORMANCES BY TEAMMATES

GAMES WITH MORE THAN ONE 100-YARD RUSHER

Dec. 15, 1962	@ New York, Billy Cannon (9-103) and Charlie Tolar (29-107)
Nov. 12, 1967	@ Denver, Woody Campbell (16-101) and Hoyle Granger (22-142)
Dec. 3, 1967	vs. Miami, Woody Campbell (18-141) and Hoyle Granger (25-111)
Sep. 28, 1975	vs. San Diego, Ronnie Coleman (16-112) and Don Hardeman (27-107)
Nov. 27, 1977	vs. Kansas City, Rob Carpenter (14-149) and Ronnie Coleman (15-101)
Oct. 19, 2008	@ Kansas City, Chris Johnson (18-168) and LenDale White (17-149)
Nov. 27, 2008	@ Detroit, Chris Johnson (16-125) and LenDale White (23-106)
Nov. 28, 2021	@ New England, Dontrell Hilliard (12-131) and D'Onta Foreman (19-109)

GAMES WITH MORE THAN ONE 100-YARD RECEIVER

Nov. 25, 1960	@ Boston, Bill Groman (9-171) and Charlie Hennigan (7-113)
Sep. 24, 1961	@ San Diego, Charlie Hennigan (6-109) and John White (6-112)
Oct. 13, 1961	@ Boston, Bill Groman (8-148) and Charlie Hennigan (13-272)
Oct. 22, 1961	vs. Dallas, Bill Groman (4-123) and Charlie Hennigan (4-108)
Sep. 12, 1964	@ San Diego, Sid Banks (12-131) and Charlie Hennigan (7-104)
Nov. 6, 1964	@ Boston, Charles Frazier (9-143) and Willie Frazier (2-102)
Nov. 4, 1973	@ Baltimore, Ken Burrough (7-117) and Dave Parks (5-127)
Nov. 20, 1978	vs. Miami, Mike Barber (4-112) and Ken Burrough (6-103)
Nov. 20, 1988	vs. Phoenix, Ernest Givens (5-118) and Drew Hill (5-100)
Nov. 25, 2001	vs. Pittsburgh, Kevin Dyson (4-112) and Derrick Mason (7-114)
Dec. 2, 2001	@ Cleveland, Kevin Dyson (6-110) and Derrick Mason (3-122)
Dec. 19, 2004	@ Oakland, Derrick Mason (9-121) and Drew Bennett (13-160)
Nov. 24, 2013	@ Oakland, Justin Hunter (6-109) and Kendall Wright (6-103)

GAMES WITH 300-YARD PASSER, TWO 100-YARD RECEIVERS

Nov. 25, 1960	at Boston, Jackie Lee (331 yards passing), Bill Groman (171 receiving), Charlie Hennigan (113 receiving)
Oct. 13, 1961	at Boston, Jacky Lee (457 yards passing), Charlie Hennigan (272 receiving), Bill Groman (148 receiving)
Nov. 6, 1964	at Boston, George Blanda (328 yards passing), Charles Frazier (143 receiving), Willie Frazier (102 receiving)
Nov. 4, 1973	at Baltimore, Lynn Dickey (340 yards passing), Dave Parks (127 receiving), Ken Burrough (117 receiving)
Nov. 25, 2001	vs. Pittsburgh, Steve McNair (334 yards passing), Derrick Mason (114 receiving), Kevin Dyson (112 receiving)
Dec. 19, 2004	at Oakland, Billy Volek (492 yards passing), Drew Bennett (160 receiving), Derrick Mason (121 receiving)
Nov. 24, 2013	at Oakland, Ryan Fitzpatrick (320 yards passing), Justin Hunter (109 receiving), Kendall Wright (103 receiving)

GAMES WITH 100-YARD RUSHER, 100-YARD RECEIVER & 300-YARD PASSER

Dec. 17, 1961	at Oakland, George Blanda (350 yards passing), Billy Cannon (145 rushing), Charlie Hennigan (123 receiving), Willard Dewveall (108 receiving)
Sep. 4, 1983	vs. Green Bay, Archie Manning (348 yards passing), Earl Campbell (123 rushing), Tim Smith (197 receiving)
Nov. 29, 1987	at Indianapolis, Warren Moon (327 yards passing), Mike Rozier (122 rushing), Drew Hill (134 receiving)
Nov. 26, 1990	vs. Buffalo, Warren Moon (300 yards passing), Lorenzo White (125 rushing), Drew Hill (102 receiving)
Sep. 6, 1992	vs. Pittsburgh, Warren Moon (330 yards passing), Lorenzo White (100 rushing) and Haywood Jeffires (117 receiving)
Nov. 29, 2009	vs. Arizona, Vince Young (387 yards passing), Chris Johnson (154 rushing) and Kenny Britt (128 receiving)
Dec. 8, 2019	at Oakland, Ryan Tannehill (391 yards passing), Derrick Henry (103 rushing) and A.J. Brown (153 receiving)
Sept. 27, 2020	at Minnesota, Ryan Tannehill (321 yards passing), Derrick Henry (119 rushing) and Kalif Raymond (118 receiving)
Oct. 18, 2020	vs. Houston, Ryan Tannehill (366 yards passing), Derrick Henry (212 rushing) and Anthony Firkser (113 receiving)
Sept. 19, 2021	at Seattle, Ryan Tannehill (347 yards passing), Derrick Henry (182 rushing) and Julio Jones (128 receiving)

LARGEST WIN/LOSS MARGINS

LARGEST MARGI	N OF VICTORY	1		LARGEST MARG	LARGEST MARGIN OF DEFEAT			
MARGIN	SCORE	DATE	OPPONENT	MARGIN	SCORE	DATE	OPPONENT	
1. 55 points	55-0	9/9/61	OAKLAND	1. 59 points	59-0	10/18/09	at New England	
2. 47 points	47-0	11/6/77	CHICAGO	2. 54 points	61-7	12/17/89	at Cincinnati	
3. 44 points	58-14	12/9/90	CLEVELAND	3. 48 points	55-7	12/23/12	at Green Bay	
4. 42 points	55-13	11/5/61	at Denver	4. 44 points	44-0	11/1/70	at St. Louis	
5. 40 points	47-7	12/13/09	ST. LOUIS	44 points	61-17	12/17/72	CINCINNATI	
6. 39 points	56-17	10/14/62	N.Y. TITANS	6. 43 points	57-14	10/1/17	at Houston	
7. 38 points	45-7	9/3/66	DENVER	7. 42 points	45-3	11/1/63	at Boston	
8. 37 points	47-10	11/27/08	at Detroit	42 points	52-10	12/20/70	at Dallas	
9. 36 points	49-13	11/19/61	N.Y. TITANS	42 points	45-3	9/18/88	at N.Y. Jets	
10.35 points	41-6	12/11/88	CINCINNATI	10.41 points	55-14	11/6/83	CINCINNATI	
35 points	38-3	11/14/93	at Cincinnati	41 points	51-10	10/13/74	at Minnesota	
12.34 points	37-3	11/11/12	at Miami	12.39 points	52-13	9/18/66	at N.Y. Jets	
34 points	44-10	12/15/62	at N.Y. Titans	13.34 points	34-0	10/9/72	OAKLAND	
13.32 points	35-3	12/10/00	CINCINNATI	34 points	34-0	11/26/89	at Kansas City	
32 points	35-3	10/27/91	CINCINNATI	34 points	41-7	10/23/11	HOUSTON	
32 points	39-7	10/1/89	MIAMI	16.33 points	40-7	11/22/87	CLEVELAND	
				33 points	40-7	9/17/06	at San Diego	