## **PRESS RELEASE**



## TENNESSEE TITANS

SAINT THOMAS SPORTS PARK | 460 Great Circle Road | Nashville, TN 37228 | 615-565-4100 | TennesseeTitans.com | @Titans

**ROBBIE BOHREN** Senior Director of Communications | **DWIGHT SPRADLIN** Assistant Director of Media Relations JARED PUFFER Media Relations Manager | KATE GUERRA Team Publicist | KIM SMITH Media Relations Coordinator

#### FOR IMMEDIATE RELEASE



## TITANS TRAVEL TO CINCINNATI TO FACE BENGALS



OCTOBER 26, 2020

#### Tennessee Titans (5-1) vs. Cincinnati Bengals (1-5-1)

Sunday, Nov. 1, 2020 • 1 p.m. EST/Noon CST • Paul Brown Stadium • Cincinnati, Ohio • TV: CBS

NASHVILLE — The Tennessee Titans (5-1) travel to Cincinnati this week to face the Bengals (1-5-1). Kickoff at Paul Brown Stadium is scheduled for 1 p.m. EST/noon CST on Sunday, Nov. 1.

The game marks the Titans' first appearance in Cincinnati since a loss there on Sept. 21, 2014. The Titans took the most recent matchup in Nashville on Nov. 12, 2017 by a final score of 24-20.

This will be the Titans' first road game of 2020 with fans in the stands. The Bengals will be able to accommodate up to 12,000 spectators in the 65,535-seat stadium according to guidelines set by the Ohio Department of Health.

#### THE BROADCAST

This week's contest will be regionally televised on CBS, including Nashville affiliate WTVF NewsChannel 5. The broadcast team includes play-by-play announcer **Spero Dedes** and analyst **Adam Archuleta**.

Fans can livestream the game on their mobile devices from the Titans Mobile App (iOS and Android) and on TennesseeTitans.com mobile web. Restrictions apply. For more information visit <u>TennesseeTitans.com</u> or <u>NFL.com/ways-to-watch</u>.

The Titans Radio Network, including Nashville flagship 104.5 The Zone, will carry the game across the Mid-South with the "Voice of the Titans" **Mike Keith**, analyst **Dave McGinnis**, sideline reporter **Amie Wells**, and gameday hosts **Rhett Bryan** and **Jonathan Hutton**.

#### TITANS MOVE FORWARD AFTER FIRST LOSS

Last week the Titans hosted the Pittsburgh Steelers in the sixth contest in the Super Bowl era featuring undefeated teams in Week 7 or later. Both teams were 5-0 entering the matchup, but it was the Steelers who escaped with a 27-24 victory to hand the Titans their first loss.

The Titans fell behind 27-7 early in the third quarter before scoring the game's next 17 points. However, trailing 27-24 with 19 seconds remaining in regulation, the Titans' 45-yard field goal that would have tied the score sailed wide right.

In the loss, Titans quarterback **Ryan Tannehill** completed two touchdown passes, including a 73-yarder to wide receiver **A.J. Brown**. The game was Tannehill's 16th regular season start since being inserted into the lineup in Week 7 of 2019, and since that week, he leads the NFL with a 116.5 passer rating.

Brown's 153 receiving yards against the Steelers tied his career high, and he tallied his third consecutive game with at least one touchdown catch.

Running back **Derrick Henry** reached the end zone on a one-yard plunge in the fourth quarter and totaled 75 rushing yards, marking the 13th time in his last 15 games he had at least 75 rushing yards. He leads the NFL in 2020 with 663 rushing yards and is tied atop the league with seven rushing touchdowns.

Meanwhile, the Titans defense produced a season-high three interceptions. Linebacker **Jayon Brown** and defensive backs **Dane Cruikshank** and **Amani Hooker** each picked off passes to give the defense a total of nine in 2020, tied for the second most in the NFL. The Titans also lead the NFL with a plus-nine turnover differential.

#### THE BENGALS

The Bengals hosted the AFC North rival Cleveland Browns last week and lost 37-34 in a back-and-forth affair that featured a total of one punt. The Browns scored the game-winning touchdown pass with 11 seconds on the clock in the fourth quarter.

Bengals quarterback **Joe Burrow** is seven starts into his NFL career. He was the first overall draft pick in 2020 after winning the Heisman Trophy and leading Louisiana State University to a national title in 2019. Against the Browns, he became the first rookie quarterback in NFL history with 400 passing yards (406), three passing touchdowns and a rushing touchdown in a single game.

Bengals head coach **Zac Taylor** is in his second year with the team after two seasons with the Los Angeles Rams, where he was the assistant wide receivers coach (2017) and quarterbacks coach (2018). The Bengals went 2-14 in his first season.

## **2020 TITANS SCHEDULE**

			Result,	Score,
Day	Date	Opponent	Kickoff	TV
Mon.	Sept. 14	at Denver	W	16-14
Sun.	Sept. 20	JACKSONVILLE	W	33-30
Sun.	Sept. 27	at Minnesota	W	31-30
Sun.	Oct. 4	Вуе		
Tue.	Oct. 13	BUFFALO	W	42-16
Sun.	Oct. 18	HOUSTON	W	42-36 (OT)
Sun.	Oct. 25	PITTSBURGH	L	24-27
Sun.	Nov. 1	at Cincinnati	Noon	CBS
Sun.	Nov. 8	CHICAGO	Noon*	FOX
Thur.	Nov. 12	INDIANAPOLIS	7:20 p.m.	FOX/NFLN/
				Amazon
Sun.	Nov. 22	at Baltimore	Noon*	CBS
Sun.	Nov. 29	at Indianapolis	Noon*	CBS
Sun.	Dec. 6	CLEVELAND	Noon*	CBS
Sun.	Dec. 13	at Jacksonville	Noon*	CBS
Sat./Sun.	Dec. 19/20	DETROIT	TBD	TBD
Sun.	Dec. 27	at Green Bay	7:20 p.m.*	NBC
Sun.	Jan. 3	at Houston	Noon*	CBS

All kickoff times Central

\* Time, TV subject to change

## AFC SOUTH STANDINGS

TEAM	W	L.	Т	РСТ	DIV	CONF
Tennessee Titans	5	1	0	.833	2-0	4-1
Indianapolis Colts	4	2	0	.667	0-1	2-2
Houston Texans	1	6	0	.143	1-1	1-4
Jacksonville Jaguars	1	6	0	.143	1-2	1-5

LAST WEEK: GB 35 at Hou 20, Pit 27 at Ten 24, Jax 29 at LAC 39, Ind (bye)

THIS WEEK (central time): Ten at Cin (Sun 12:00), Ind at Det (Sun 12:00), Hou (bye), Jax (bye)

NEXT WEEK (central time): Bal at Ind (Sun 12:00), Hou at Jax (Sun 12:00), Chi at Ten (Sun 12:00)

## GAME INFORMATION

Date of Game	
Venue	Paul Brown Stadium
Location	Cincinnati, Ohio
Opened in	2000
Surface	Twenty-Four/Seven synthetic turf
Normal Capacity	65,515
This Week's Capacity	12,000

#### Visiting Team Tennessee Titans (5.1)

visiting realitions of the second sec	
Website	www.TennesseeTitans.com
Media Guide	www.TennesseeTitans.com/Media
Franchise since	1960 (1960-96 Houston Oilers; 1997-98 Tennessee Oilers)
Ownership	Amy Adams Strunk (Controlling Owner and Co-Chairman, Board of Directors); Susie Adams Smith (Co-Chairman, Board of Directors); Kenneth S. Adams, IV (Board of Directors); Barclay Adams; Susan Lewis
President/CEO	Burke Nihill
EVP/General Manager	Jon Robinson
Head Coach	Mike Vrabel (since 2018)
Offensive Coordinator	Arthur Smith
2020 NFL Offensive Rank	5 (Total), 5 (Rush), 16 (Pass)
2020 NFL Defensive Rank	25 (Total), 23 (Rush), 26(Pass)

Home TeamCincinnati Bengais (1-5-1)	
Website www.bengals.com	
Franchise since	
President Mike Brown	
VP of Player Personnel Paul Brown	
Head Coach Zac Taylor (since 2019)	
Asst HC/Special Teams Coord Darrin Simmons	
Defensive Coordinator Lou Anarumo	
Offensive Coordinator Brian Callahan	
<b>2020 NFL Offensive Rank</b> 20 (Total), 26 (Rush), 13 (Pass)	
<b>2020 NFL Defensive Rank</b> 24 (Total), 28 (Rush), 25 (Pass)	

#### Referee. ..... Scott Novak

#### Television.....CBS

Sideline Reporter. . . . . . . . . Amie Wells

Nashville Affiliate	. WTVF NewsChannel 5
Mobile*	. Titans Mobile Site, Titans App, CBS All Access, NFL App, Yahoo! Sports App
*Geographic and device restrict	ions apply. Data charges may apply.
Play-by-Play	. Spero Dedes
Analyst	. Adam Archuleta
Radio	Titans Radio Network
Flagship	. WGFX 104.5 FM-The Zone
Flagship	. WGFX 104.5 FM-The Zone . Sirius 119, XM 387, SXM 387 (Streaming 830)
Radio         Flagship         Satellite Radio         Play-by-Play         Analyst	. WGFX 104.5 FM-The Zone . Sirius 119, XM 387, SXM 387 (Streaming 830) . Mike Keith
Flagship	. WGFX 104.5 FM-The Zone . Sirius 119, XM 387, SXM 387 (Streaming 830) . Mike Keith



- > Overall series (regular & postseason): Titans lead 40-34-1
- Regular season series: Titans lead 40-33-1
- Postseason series: Bengals lead 1-0
- Total points: Titans 1,725, Bengals 1,754
- Current streak: One win by Titans
- Titans at home vs. Bengals: 23-13-1
- Titans on the road vs. Bengals: 17-21 (including 0-1 in playoffs)
- Longest winning streak by Titans: 7 (twice, last 1998-2001)
- Longest losing streak by Titans: 7 (1981-84)
- Titans vs. Bengals at Nissan Stadium: 4-3
- Last time at Nissan Stadium: Bengals 20 at TITANS 24 (11-12-17)
- Titans vs. Bengals at Paul Brown Stadium: 4-2
- Last time at Paul Brown Stadium: Titans 7 at BENGALS 33 (9-21-14)
- First time: Bengals 17 at OILERS 27 (11-3-68)
- Mike Vrabel's record vs. Bengals: 0-0
- Zac Taylor's record vs. Titans: 0-0
- Mike Vrabel's record vs. Zac Taylor: 0-0

## A TITANS VICTORY WOULD ...

- Give the Titans at least six wins in their first seven games for the first time since 2008 (7-0) and for the fourth time since 1999 (1999, 2000 and 2008).
- Give the Titans an all-time record against the Bengals of 41-34-1.
- Give the Titans six consecutive road wins in regular season games dating back to 2019.
- Improve Mike Vrabel's career record to 26-16 as a head coach, including playoffs.
- Improve QB Ryan Tannehill's combined starting record in the regular season and playoffs to 57-51, including a 15-5 record with the Titans.



## WHAT TO LOOK FOR THIS WEEK

- LS Beau Brinkley (134 consecutive games played) can pass Gregg Bingham (134) and tie Elvin Bethea (135) and Keith Bulluck (135) for sixth place on the franchise's all-time consecutive games played list.
- WR A.J. Brown can record his fourth consecutive game with at least one touchdown reception. He would be the team's first player to do so since Kenny Britt's four-game streak from 2010 to 2011 and the team's first player to do so in a single season since Britt had a separate fivegame streak in 2010.
- WR A.J. Brown can record consecutive 100-yard receiving games for the second time in his career.
- RB Derrick Henry can record at least one rushing touchdown for the fifth consecutive game. It would mark the fifth such streak in franchise history, matching a feat he achieved in 2019 to tie Earl Campbell (1979) and DeMarco Murray (2016) for the second-longest streak in team annals behind Campbell's franchise-record six-game streak from 1983.
- RB Derrick Henry (48 total career touchdowns) needs two touchdowns to be the fifth player in franchise history to score at least 50 career touchdowns of any kind.
- RB Derrick Henry can notch his 17th career 100-yard rushing game, including regular season and playoffs.
- WR Adam Humphries (2,922 career receiving yards) needs 78 receiving yards to reach 3,000 for his career.
- P Brett Kern (176 games with the Titans) can tie Craig Hentrich (176) for fourth place on the franchise's all-time games played list behind only Bruce Matthews (296), Elvin Beathea (210) and Brad Hopkins (194).
- P Brett Kern (857 punts with the Titans) needs four punts to tie Craig Hentrich (861) and five punts to surpass him for the most punts in franchise history.
- TE Jonnu Smith (five touchdown receptions in 2020) needs two touchdown receptions to tie Delanie Walker (seven in 2016) for the most single-season touchdown receptions by a tight end in the franchise's "Titans era" (1999–present).
- QB Ryan Tannehill (24,766 career passing yards) needs 234 passing yards to reach 25,000 for his career.
- QB Ryan Tannehill can record his fourth consecutive game with multiple touchdown passes and a passer rating of at least 100.0. It would match his franchise-best and career-best streak from 2019 (Nov. 10–Dec. 8).

## SERIES HISTORY

In the 61-year history of the organization, only one other NFL team the Pittsburgh Steelers—has faced the Titans/Oilers more frequently than the Cincinnati Bengals. There have been 75 all-time meetings with the Bengals, while the Steelers have squared off 79 times against the Titans/ Oilers.

The Bengals began play in 1968 as an expansion franchise in the American Football League and that season played the then-Oilers for the first time, a 27-17 Houston win at Cincinnati's Nippert Stadium.

In 1970, Riverfront Stadium (later named Cinergy Field) opened, where the Bengals would call home until Paul Brown Stadium opened in 2000. The start of the 1970 season also marked the beginning of the newly-formed AFC Central Division, giving new life to the Bengals and Oilers rivalry. The two teams met at least twice per season each year from 1970–2001, until realignment split up the division in 2002. The Titans moved to the AFC South, while the Bengals were placed in the AFC North.

During their time as division rivals, the Oilers and Bengals met only once in the playoffs. In 1990, the Wild Card Oilers traveled to face the AFC Central Champion Bengals and were defeated 41-14.

They have played eight times since moving to different divisions, with an even 4-4 split. Most recently, the Titans defeated the Bengals 24-20 at Nissan Stadium on Nov. 12, 2017. In the most recent contest at Paul Brown Stadium went decidedly in the Bengals' favor, 33-7, on Sept. 21, 2014.

The Titans have won the majority of their games with the Bengals since moving to Tennessee. They are 12-6 in that time period (1997–present), including a seven-game winning streak from 1998-01. The streak included five consecutive road victories for the Titans, three of which occurred at Paul Brown Stadium.

On Sept. 12, 1999, the Bengals helped the Titans open their new home in the first regular season game at Nissan Stadium. The Titans won dramatically 36-35 on a last-second field goal by **AI Del Greco**.

## MOST RECENT MATCHUPS

#### 2008 Week 2 • Sept. 14, 2008 • TITANS 24 at Bengals 7

Starting in place of an injured Vince Young, Kerry Collins passes for 128 yards and a touchdown ... Rookie running back Chris Johnson tops the 100yard rushing mark for the first time in his career, including a 51-yard scamper in the second quarter to set up the go-ahead touchdown ... Defensively, the Titans hold Cincinnati to 215 total yards ... Defensive backs Cortland Finnegan and Michael Griffin each intercept Bengals quarterback Carson Palmer.

#### 2011 Week 9 • Nov. 6, 2011 • BENGALS 24 at Titans 17

Bengals score 17 unanswered points in the second half after the Titans take a 17-7 lead at halftime ... Bengals rookie quarterback Andy Dalton completes three touchdown passes, while rookie receiver A.J. Green posts game-high seven receptions for 83 yards ... Matt Hasselbeck completes touchdown passes to Damian Williams and Lavelle Hawkins.

#### 2014 Week 3 • Sept. 21, 2014 • Titans 7 at BENGALS 33

Bengals quarterback Andy Dalton passes for 169 yards and also catches an 18-yard touchdown pass from wide receiver Mohamed Sanu ... The Bengals get a pair of one-yard touchdown runs from Giovani Bernard and a four-yard touchdown run from Jeremy Hill ... The Titans outgain the Bengals 326 yards to 300, but quarterback Jake Locker is intercepted twice, and the Titans go 2-of-12 on third down.

#### 2017 Week 10 • Nov. 12, 2017 • Bengals 20 at TITANS 24

Marcus Mariota caps a 73-yard drive with a seven-yard, game-winning touchdown pass to DeMarco Murray with 36 seconds remaining in the fourth quarter ... Murray scores all three of the team's touchdowns (two rushing, one receiving) ... The Titans never trail until Andy Dalton's 70-yard touchdown pass to A.J. Green (115 receiving yards) with 5:03 remaining in the fourth quarter ... The Titans record a time of possession of 40:09 and go seven-of-15 on third down, while the Bengals are one-of-10 on third down.

## ALL-TIME SERIES RESULTS

#### TITANS vs. BENGALS Titans lead 40-34-1, including playoffs

Date	Site	W/L	Score	Date	Site	W/L	Score
11-3-68	Cin	W	27-17	10-23-88	Cin	L	21-44
11-9-69	Hou	Т	31-31	12-11-88	Hou	W	41-6
10-4-70	Cin	W	20-13	11-13-89	Hou	W	26-24
12-13-70	Hou	L	20-30	12-17-89	Cin	L	7-61
10-31-71	Hou	W	10-6	10-14-90	Hou	W	48-17
11-21-71	Cin	L	13-28	12-23-90	Cin	L	20-40
10-29-72	Cin	L	7-30	1-6-91	Cin	L	14-41 (WC)
12-17-72	Hou	L	17-61	9-8-91	Cin	W	30-7
9-23-73	Cin	L	10-24	10-27-91	Hou	W	35-3
12-16-73	Hou	L	24-27	10-11-92	Cin	W	38-24
10-27-74	Cin	W	21-34	10-25-92	Hou	W	26-10
11-17-74	Hou	W	20-3	10-24-93	Hou	W	28-12
10-5-75	Hou	L	19-21	11-14-93	Cin	W	38-3
11-30-75	Cin	L	19-23	9-25-94	Hou	W	20-13
10-24-76	Hou	L	7-27	11-13-94	Cin	L	31-34
11-14-76	Cin	L	27-31	9-24-95	Cin	W	38-28
10-30-77	Cin	L	10-13 OT	11-12-95	Hou	L	25-32
12-18-77	Hou	W	21-16	10-6-96	Cin	W	30-27 OT
10-29-78	Cin	L	13-28	12-15-96	Hou	L	13-21
11-26-78	Hou	W	17-10	10-12-97	Tenn	W	30-7
9-23-79	Cin	W	30-27 OT	12-4-97	Cin	L	14-41
11-18-79	Hou	W	42-21	9-6-98	Cin	W	23-14
9-28-80	Cin	W	13-10	10-18-98	Tenn	W	44-14
10-26-80	Hou	W	23-3	9-12-99	Tenn	W	36-35
10-4-81	Hou	W	17-10	11-14-99	Cin	W	24-14
11-1-81	Cin	L	21-34	10-8-00	Cin	W	23-14
9-12-82	Cin	L	6-27	12-10-00	Tenn	W	35-3
1-2-83	Hou	L	27-35	11-18-01	Cin	W	20-7
11-6-83	Hou	L	14-55	1-6-02	Tenn	L	21-23
11-20-83	Cin	L	10-38	10-27-02	Cin	W	30-24
10-7-84	Cin	L	3-13	10-31-04	Tenn	W	27-20
10-28-84	Hou	L	13-31	10-16-05	Tenn	L	23-31
10-20-85	Hou	W	27-44	11-25-07	Cin	L	6-35
12-1-85	Cin	L	27-45	9-14-08	Cin	W	24-7
10-19-86	Cin	L	28-31	11-6-11	Tenn	L	17-24
11-9-86	Hou	W	32-28	9-21-14	Cin	L	7-33
11-1-87	Cin	W	31-29	11-12-17	Tenn	W	24-20
12-27-87	Hou	W	21-17				
				1			

Week 8: Titans vs. Bengals

## TITANS-BENGALS: THE LAST MEETING



Titans 24, Bengals 20 Sunday, Nov. 12, 2017 • 12:00 p.m. CT • Nissan Stadium



In Week 10 of the 2017 season, the Titans had their second consecutive home game as they hosted the Cincinnati Bengals and won by a score of 24-20. After forcing the Bengals to go three-and-out on Cincinnati's opening drive, Tennessee took control of the scoreboard early with a 10-play, 84-yard scoring drive. RB DeMarco Murray rushed in his first touchdown of the day, a two-yarder to put the Titans up 7-0 early.

On the following drive, Cincinnati responded as Bengals QB Andy Dalton led his team on an eight-play, 75-yard scoring drive that resulted in Dalton passing a 37-yard touchdown to Bengals WR Brandon LaFell. However, Bengals K Randy Bullock missed the extra point attempt as Tennessee maintained a 7-6 lead.

In the second quarter, the Titans drove their way down the field into Bengals territory. Tennessee was forced to try for a field goal, but K Ryan Succop missed the 48-yard attempt as his NFL record consecutive field goals made inside the 50 came to an end at 56. On the Bengals following possession, OLB Brian Orakpo strip-sacked Dalton and OLB Derrick Morgan recovered the ball to give possession back to the Titans at the Cincinnati 27-yard line. The Titans capitalized by handing the ball off to Murray for his second rushing touchdown of the day, a one-yard score and a 14-6 lead.

With the Bengals driving in the second quarter, Dalton fumbled at the Tennessee 10yard line and Morgan recovered his second fumble of the day. However, on the next play QB Marcus Mariota threw a 20-yard interception to Bengals CB Darqueze Dennard. Cincinnati capitalized on the turnover, as Bengals RB Joe Mixon scored on a four-yard touchdown rush to even the score at 14-14.

With five seconds remaining on the clock in the first half, Mariota completed a nineyard pass to WR Eric Decker who immediately called a time out as the Titans entered field goal range. With two seconds remaining, the Titans were able to bring the field goal unit on and convert a 44-yard attempt to close out the first half on top, 17-13.

In the fourth quarter, Tennessee lost the lead it had maintained so far through the second half, as Dalton completed a 70-yard touchdown pass to Bengals WR A.J. Green



#### TEAM STATISTICS

		_
	Bengals	Titans
TOTAL FIRST DOWNS	15	27
THIRD DOWN EFFICIENCY	1-10-10%	7-15-47%
FOURTH DOWN EFFICIENCY	1-1-100%	0-0-0%
TOTAL NET YARDS	308	416
Plays - Avg.	50-6.2	84-5.0
NET YARDS RUSHING	53	180
Rushes - Avg.	14-3.8	36-5.0
NET YARDS PASSING	255	236
Sacks - Yards Lost	1-10	4-28
PASS ATT-COMP-INT	35-20-0	44-25-1
PUNTS - Avg.	7-50.1	6-56.5
PUNT RETURNS - Yards	4-46	3-17
KICKOFF RETURNS - Yards	1-26	3-71
NTERCEPTIONS - Yards	1-20	0-0
PENALTIES Number and Yards	12-84	5-55
FUMBLES - Lost	2-2	1-1
TOUCHDOWNS	3	3
EXTRA POINTS Made-Attempts	2-3	3-3
FIELD GOALS Made-Attempts	0-0	1-2
RED ZONE EFFICIENCY	1-2-50%	3-3-100%
GOAL TO GO EFFICIENCY	1-2-50%	2-2-100%
SAFETIES	0	0
GIVEAWAYS	2	2
TAKEAWAYS	2	2
TIME OF POSSESSION	19:51	40:09

STATISTICS

ROSTERS

RB 29 D.Murray CB 36 L.Sims TITANS INDIVIDUAL STATISTICS Rushing Att Yds Ava TD Lg D. Henry 11 52 4.7 23 0 0 M. Mariota 6 51 8.5 28 D. Murray 42 3.0 9 2 14 0 A. Jackson 3 30 10.0 20 T. Taylor 4 4.0 4 0 1 J. Fowler 0 1.0 1 1 1 Total 36 180 5.0 28 2 Passing Att Cmp Yds TD Lg IN Rt M. Mariota 264 20 72.5 44 25 1 1 Total 44 25 264 1 20 1 72.5 Receiving No Yds Avg Lg TD D.Walker 10.5 20 0 6 63 R.Matthews 50 10.0 20 0 5 C.Davis 48 19 0 4 12.0 D.Murrav 30 9 4 7.5 1 T.Taylor 2 34 17 0 20 0 J.Smith 2 20 10.0 12 0 E.Decker 2 19 9.5 10 0 Total 25 264 10.6 20 1 TD Interceptions No Yds Avg Lg Total 0 0 0 Leading Tacklers (Coaching Totals)

W. Woodyard 9-5-4; J. Brown 6-4-2; L. Ryan 5-4-1; K. Bvard 5-3-2

Sacks: B. Orakpo 1 FF: B. Orakpo 1 FR: D. Morgan 2

for a 20-17 lead. Needing to respond quickly, Mariota led the Titans on a 12-play, 73yard drive that resulted in a seven-yard pass to Murray on third-and-seven. Tennessee converted the extra point attempt and sealed a 24-20 home victory.

SCORING					
	1	2	3	4	Final
Cincinnati	6	7	0	7	20
Tennessee	7	10	0	7	24

TEAM	SCORING PLAY	TIME
Titans	D.Murray 2 yd. run (R.Succop kick)	1-7:56
Bengals	B.LaFell 37 yd. pass from A.Dalton (kick failed, wl)	1-4:44
Titans	D.Murray 1 yd. run (R.Succop kick)	2-5:08
Bengals	J.Mixon 3 yd. run (R.Bullock kick)	2-1:42
Titans	R.Succop 44 yd. Field Goal	2-0:00
Bengals	A.Green 70 yd. pass from A.Dalton (R.Bullock kick)	4-5:03
Titans	D.Murray 7 yd. pass from M.Mariota (R.Succop kick)	4-0:36

TITANS STARTERS OFFENSE

R.Matthews

B.Schwenke ILB

D.Walker

T.Lewan

**B.Jones** 

J.Conklin

M.Mariota

C.Davis

J.Smith

J.Kline

WR 18

TF 82

LT 77

LG 62

С 60

RG 64

RT 78

WR 84

QB

8 TE 81

Missed FGs: Succop, 48WR Attendance: 67,432 Time of Game: 3:17 Weather: Cloudy, 53° F, wind SSW 4 mph Referee: Jeff Triplette



D.Jones

J.Casey D.Morgan

W.Woodyard

A.Williamson

B.Orakpo

A.Jackson

J.Cyprien K.Byard

L.Ryan

DEFENSE

59

DE 90

DT 99

OLB 91

ILB 54

OLB 98

CB 25

SS 37

FS 31

CB 26

BENGALS STARTERS											
OFFENS	-	DEFE									
WR 18	A.Green	LDE	96	C.Dunlap							
LOT 70	C.Ogbuehi	NT	99	A.Billings							
LG 65	C.Boling	DT	97	G.Atkins							
C 61	R.Bodine	RDE	90	M.Johnson							
RG 66	T.Hopkins	SLB	59	N.Vigil							
ROT 71	A.Smith	MLB	55	V.Burfict							
TE 81	T.Kroft	WLB	57	V.Rey							
WR 80	J.Malone	LCB	27	D.Kirkpatrick							
WR 11	B.LaFell	RCB	24	A.Jones							
QB 14	A.Dalton	SS	42	C.Fejedelem							
HB 28	J.Mixon	FS	43	G.Iloka							

#### **BENGALS INDIVIDUAL STATISTICS**

Rushing		Att	Yds	Avg		Lg	TD
J. Mixon		9	37	4.1		13	1
G. Bernard		2	10	5.0		8	0
A. Erickson		2	6	3.0		7	0
A. Dalton		1	0	0.0		0	0
Total		14	53	3.8		13	1
Passing	Att	Cmp	Yds	TD	Lg	IN	Rt
A. Dalton	35	20	265	2	70	01	00.3
Total	35	20	265	2	70	01	00.3
Receiving		No	Yds	Avg		Lg	TD
B.LaFell		6	95	15.8		37	1
A.Green		5	115	23.0		70	1
G.Bernard		5	38	7.6		15	0
J.Malone		1	6	6.0		6	0
T.Kroft		1	4	4.0		4	0
A.Erickson		1	4	4.0		4	0
J.Mixon		1	3	3.0		3	0
Total		20	265	13.3		70	2
Interceptions		No	Yds	Avg		Lg	TD
D. Dennard		1	20	20.0		20	0
Total		1	20	20.0		20	0

Leading Tacklers (Press Box Totals)

N. Vigil 8-3-5; J. Shaw 7-7-0; G. Iloka 7-3-4

Sacks: G Atkins 1: C Smith 1: W Jackson 1: C Lawson 1 FF: D. Kirkpatrick 1 FR: None

## 2020 SCHEDULE & RESULTS

#### **CINCINNATI** GALS 4 В Ε.

	REGULAR SE	ASON	
Date	Opponent	W/L	Score
09/14	at Denver	W	16-14
09/20	Jacksonville	W	33-30
09/27	at Minnesota	W	31-30
10/13	Buffalo	W	42-16
10/18	Houston	W (OT)	42-36
10/25	Pittsburgh	L	24-27
11/01	at Cincinnati		
11/08	Chicago		
11/12	Indianapolis		
11/22	at Baltimore		
11/29	at Indianapolis		
12/06	Cleveland		
12/13	at Jacksonville		
12/19-20	Detroit		
12/27	at Green Bay		
01/03	at Houston		

TENNESSEE

	REGULAR SEA	ASON	
Date	Opponent	W/L	Score
09/13	L.A. Chargers	L	13-16
09/17	at Cleveland	L	30-35
09/27	at Philadelphia	T (OT)	23-23
10/04	Jacksonville	W	33-25
10/11	at Baltimore	L	3-27
10/18	at Indianapolis	L	27-31
10/25	Cleveland	L	34-37
11/01	Tennessee		
11/15	at Pittsburgh		
11/22	at Washington		
11/29	N.Y. Giants		
12/06	at Miami		
12/13	Dallas		
12/21	Pittsburgh		
12/27	at Houston		
01/03	Baltimore		

	J20 REGU			AJU						ADENU
Passing		Att	Cmp	Yds	Pct	Y/Att	TD	Int	Lg	Sack/Los
Titans	R. Tannehill	203		1,590	68.5	7.8	15	2	73t	7/5
Bengals	J. Burrow	293	195	2,023	66.6	6.9	9	5	67	28/20
Rushing		No.	Yds	Avg	Long	TD				
Titans	D. Henry	143	663	4.6	94t	7				
	J. McNichols	17	88	5.2	20	0				
Bengals	J. Mixon	119	428	3.6	34t	3				
	J. Burrow	32	121	3.8	23t	3				
Receiving		No.	Yds	Avg	Long	TD				
Titans	A. Brown	23	332	14.4	73t	4				
	A. Humphries	22	219	10.0	23	2				
	C. Davis	21	241	11.5	38	2				
	J. Smith	20	243	12.2	63	5				
Bengals	T. Boyd	48	517	10.8	25	2				
_	A. Green	29	297	10.2	22	0				
	T. Higgins	27	410	15.2	67	3				
	G. Bernard	21	174	8.3	42	1				
Interceptio	ons	No.	Yds	Avg	Long	TD				
Titans	M. Butler	2	97	48.5	68	0				
	A. Hooker	2	3	1.5	3	0				
Bengals	L. Wilson	2	0	0.0	0	0				
Punting		No.	Yds	Avg	Net	тв	In	Lg	в	
Titans	B. Kern	18	893	49.6	43.1	1	10	66	0	
Bengals	K. Huber	26	1,248	48.0	41.5	6	7	70	0	
Punt Retur	ms	No.	FC	Yds	Avg	Lg	TD			
Titans	K. Raymond	12	3	89	7.4	40	0			
Bengals	A. Erickson	10	6	93	9.3	22	0			
Kickoff Re	turns	No.	Yds	Avg	Lg	TD				
Titans	K. Raymond	13	242	18.6	30	0				
Bengals	B. Wilson	11	273	24.8	45	0				
Scoring/Ki	ckers		PAT	FG	Pts					
Titans	S. Gostkowski		18/20	10/16	48					
Bengals	R. Bullock			17/19	67					
Sacks			Tot							
Titans	J. Simmons		2.0							
Bengals	C. Lawson		3.5							
Tackles		Tot	Solo	Asst						
Titans	J. Brown	43	25	18						
Bengals	V. Bell	53	29	24						

## **2020 TALE OF THE TAPE**

LOLU IAI			
OFFENSE	Tenn.	Cin.	NFL/Avg
GAMES (Won-Lost)	5-1	1-5-1	
FIRST DOWNS	143	166	143.5
Rushing Passing	46 84	40 115	44.6 85.5
Penalty	13	11	13.4
YDS GAINED (tot)	2408	2528	2370.2
Avg per Game	401.3	361.1	364.6
RUSHING (net)	871	692	770.8
Avg per Game Rushes	145.2 186	98.9 185	118.6 175.9
Yards per Rush	4.7	3.7	4.4
PASSING (net)	1537	1836	1599.5
Avg per Game	256.2	262.3	246.1
Passes Att.	204 139	294 196	229.6 151.0
Completed Pct Completed	68.1	66.7	65.8
Yards Gained	1590	2039	1697.8
Sacked	8	28	14.7
Yards Lost	53	203	98.4
Had intercepted Yards Opp Ret	2 16	5 23	5.4 70.8
Opp TDs on Int	0	23	0.4
PUNTS	18	26	22.6
Avg Yards	49.6	48.0	46.2
PUNT RETURNS	12	10	9.5
Avg Return Returned for TD	7.4 0	9.3 0	8.2 0.0
KICKOFF RETURNS	0 14	0 13	0.0 11.9
Avg Return	17.4	23.9	22.5
Returned for TD	0	0	0.1
PENALTIES	33	45	37.2
Yards Penalized FUMBLES BY	304 4	340 11	327.5 6.9
Fumbles Lost	1	5	3.0
Opp Fumbles	12	3	6.9
Opp Fum Lost	3	1	3.0
POSS. TIME (avg)	28:40	32:14	30:00
TOUCHDOWNS Rushing	23 8	16 7	19.0 6.8
Passing	15	9	11.4
Returns	0	0	0.8
EXTRA-PT KICKS	18/20	16/16	94%
2-PT CONVERSIONS FIELD GOALS/FGA	1/2 10/16	0/0 17/19	48% 11/13
POINTS SCORED	188	163	165.5
	100		10010
DEFENSE	Tenn.	Cin.	NFL/Avg
POINTS ALLOWED	153	194	165.5
OPP FIRST DOWNS Rushing	142 44	157 53	143.5 44.6
Passing	91	90	85.5
Penalty	7	14	13.4
OPP YARDS GAINED	2411	2766	2370.2
Avg per Game	401.8	395.1	364.6
OPP RUSHING(net) Avg per Game	779 129.8	936 133.7	770.8 118.6
Rushes	160	191	175.9
Yards per Rush	4.9	4.9	4.4
OPP PASSING(net)	1632	1830	1599.5
Avg per Game Passes Att.	272.0	261.4 250	246.1
Completed	238 157	250 159	229.6 151.0
Pct Completed	66.0	63.6	65.8
Sacked	7	10	14.7
Yards Lost	62	40	98.4
INTERCEPTED BY Yards Returned	9 167	7 51	5.4 70.8
Returned for TD	0	51 0	70.8 0.4
OPP PUNT RETURNS		10	9.5
Avg return	12.3	4.9	8.2
OPP KICKOFF RET	12	5	11.9
Avg return OPP TOUCHDOWNS	20.1 20	28.8 22	22.5 19.0
Rushing	20 5	6	6.8
Passing	15	15	11.4
Returns	0	1	0.8

**GAME PREVIEW** 

**Rtg** 112.3 89.4

## 2020 INDIVIDUAL NFL RANKINGS

(qualifiers only, where applicable)

Cataman	<b>T</b> a a	Diawan	04-4	NEL David
Category	Team	Player	Stat	NFL Rank
Passer Rating	Titans	Ryan Tannehill	112.3	4
	Bengals	Joe Burrow	89.4	24
Passing Yards	Titans	Ryan Tannehill	1,590	17
	Bengals	Joe Burrow	2,023	3
Passing TDs	Titans	Ryan Tannehill	15	t-6
	Bengals	Joe Burrow	9	t-22
Rushing Yards	Titans	Derrick Henry	663	1
	Bengals	Joe Mixon	428	13
<b>Rushing Average</b>	Titans	Derrick Henry	4.6	t-17
	Bengals	Joe Mixon	3.6	t-42
Rushing TDs	Titans	Derrick Henry	7	t-1
	Bengals	Joe Mixon	3	t-17
Receptions	Titans	A.J. Brown	23	t-59
	Bengals	Tyler Boyd	48	t-3
<b>Receiving Yards</b>	Titans	A.J. Brown	332	42
	Bengals	Tyler Boyd	517	11
Receiving TDs	Titans	Jonnu Smith	5	t-5
	Bengals	Tee Higgins	3	t-20
Sacks	Titans	Jeffery Simmons	2.0	t-55
	Bengals	Carl Lawson	3.5	t-25
Interceptions	Titans	(two tied)	2	t-7
	Bengals	Logan Wilson	2	t-7

## NOTABLE PERFORMANCES VS. THE BENGALS

#### **OLB JADEVEON CLOWNEY**

- On 12/24/16 against Cincinnati, Clowney posted three tackles and one sack while with the Houston Texans.
- On 9/14/17 at Cincinnati, Clowney tallied four tackles and a 49-yard fumble recovery as a Texan. It was the first fumble recovery of his career.
- On 9/8/19 against Cincinnati, Clowney had two tackles and one sack as a member of the Seattle Seahawks.

#### JACK CRAWFORD DL

On 9/30/18 against Cincinnati, Crawford tallied four tackles and 0.5 sacks while with the Atlanta Falcons.

#### WR COREY DAVIS

≻

On 11/12/17 against Cincinnati, Davis posted four catches for 48 yards, including a long of 19, as a rookie.

#### K STEPHEN GOSTKOWSKI

- On 10/1/07 at Cincinnati, Gostkowski converted both field goal tries and all four extra point attempts as a member of the New England Patriots.
- On 10/5/14 against Cincinnati, Gostkowski was five-for-five on field goal attempts, including a long of 48, and made all four extra point tries during his tenure as a Patriot.

#### **RB DERRICK HENRY**

On 11/12/17 against Cincinnati, Henry carried the ball 11 times for 52 yards, including a long of 23.

#### WR ADAM HUMPHRIES

On 10/28/18 at Cincinnati, Humphries caught seven passes for 76 yards while with the Tampa Bay Buccaneers.

#### **CB JOHNATHAN JOSEPH**

- In seven career regular and postseason games against the Cincinnati Bengals, Joseph has tallied 28 tackles and four interceptions, including a pick-six against the team that selected him in the first round (24th overall) of the 2006 NFL Draft.
- On 1/7/12 against Cincinnati on Wild Card Weekend, Joseph had six tackles and one interception as a member of the Houston Texans.
- On 1/5/13 against Cincinnati on Wild Card Weekend, Joseph tallied five tackles and one interception for a career postseason-best 14 yards while with the Texans.
- On 11/23/14 against Cincinnati, Joseph had three tackles and a 60-yard pick six during his tenure with the Texans.
- On 11/16/15 at Cincinnati, Joseph posted four tackles and a two-yard interception as a member of the Texans.

## LAST WEEK'S STARTERS

Week 8: Titans vs. Bengals

WR

ΤE

LT

LG

RG

RT

TE

WR

QB

RB

NT

DT

OLB

ILB

ILB

СВ

CB

SS

FS

СВ

OLB

С

Titans vs. Steelers | Bengals vs. Browns

TI	TANS OFFENSE		BEN	IGALS DEFENSE
84	Corey Davis	DT	76	Mike Daniels
81	Jonnu Smith	NT	99	Christian Covington
70	Ty Sambrailo	DE	91	Amani Bledsoe
76	Rodger Saffold III	RDE	58	Carl Lawson
60	Ben Jones	LB	56	Josh Bynes
64	Nate Davis	LB	57	Germaine Pratt
71	Dennis Kelly	LB	55	Logan Wilson
85	MyCole Pruitt	СВ	23	Darius Phillips
11	A.J. Brown	СВ	38	LeShaun Sims
17	Ryan Tannehill	S	24	Vonn Bell
22	Derrick Henry	S	30	Jessie Bates III
ТГ	TANS DEFENSE			IGALS OFFENSE
90	DaQuan Jones	WR	18	A.J. Green
	DaQuan Jones	LOT	18	
90 98	DaQuan Jones		18 73	A.J. Green
90 98 99	DaQuan Jones Jeffery Simmons	LOT	18 73	A.J. Green Jonah Williams Michael Jordan
90 98 99 55	DaQuan Jones Jeffery Simmons Jadeveon Clowney	LOT LG	18 73 60	A.J. Green Jonah Williams Michael Jordan Trey Hopkins
90 98 99 55 54	DaQuan Jones Jeffery Simmons Jadeveon Clowney Jayon Brown	LOT LG C	18 73 60 66 62	A.J. Green Jonah Williams Michael Jordan Trey Hopkins
90 98 99 55 54	DaQuan Jones Jeffery Simmons Jadeveon Clowney Jayon Brown Rashaan Evans	LOT LG C RG	18 73 60 66 62	A.J. Green Jonah Williams Michael Jordan Trey Hopkins Alex Redmond Bobby Hart
90 98 99 55 54 58 26	DaQuan Jones Jeffery Simmons Jadeveon Clowney Jayon Brown Rashaan Evans Harold Landry III	LOT LG C RG ROT	18 73 60 66 62 68	A.J. Green Jonah Williams Michael Jordan Trey Hopkins Alex Redmond Bobby Hart Drew Sample
90 98 99 55 54 58 26	DaQuan Jones Jeffery Simmons Jadeveon Clowney Jayon Brown Rashaan Evans Harold Landry III Kristian Fulton Tye Smith	LOT LG C RG ROT TE	18 73 60 66 62 68 89 86	A.J. Green Jonah Williams Michael Jordan Trey Hopkins Alex Redmond Bobby Hart Drew Sample
90 98 99 55 54 58 26 23	DaQuan Jones Jeffery Simmons Jadeveon Clowney Jayon Brown Rashaan Evans Harold Landry III Kristian Fulton Tye Smith	LOT LG C RG ROT TE TE	18 73 60 66 62 68 89 86	A.J. Green Jonah Williams Michael Jordan Trey Hopkins Alex Redmond Bobby Hart Drew Sample Mason Schreck

## THIS WEEK'S NFL SCHEDULE

All Times Central

Thursday, Octobe	e <u>r 29</u>	
Atlanta	at Carolina	(FOX/NFLN/Amazon) 7:20
Sunday, Novemb	<u>er 1</u>	
Pittsburgh	at Baltimore	(CBS) 12:00
New England	at Buffalo	(CBS) 12:00
Tennessee	at Cincinnati	(CBS) 12:00
Las Vegas	at Cleveland	(FOX) 12:00
Indianapolis	at Detroit	(CBS) 12:00
Minnesota	at Green Bay	(FOX) 12:00
N.Y. Jets	at Kansas City	(CBS) 12:00
L.A. Rams	at Miami	(FOX) 12:00
L.A. Chargers	at Denver	(CBS) 3:05
New Orleans	at Chicago	(FOX) 3:25
San Francisco	at Seattle	(FOX) 3:25
Dallas	at Philadelphia	(NBC) 7:20
Monday, October	26	
Tampa Bay	at N.Y. Giants	(ESPN) 7:15

Open Date: Arizona, Houston, Jacksonville, Washington

## WHERE THE TEAMS RANK IN 2020

2020 OFFENSIV	E STATISTICS AND	NFL RANKING	2020 DEFENSIVE STATISTICS AND NFL RANKING					
	TITANS	BENGALS		TITANS	BENGALS			
OFFENSIVE CATEGORY	STAT (RANK)	STAT (RANK)	DEFENSIVE CATEGORY	STAT (RANK)	STAT (RANK)			
Yards / Game	401.3 (5)	361.1 (20)	Yards / Game	401.8 (25)	395.1 (24)			
Yards / Play	6.05 (8)	4.99 (27)	Yards / Play	5.95 (23)	6.13 (28)			
Rushing Yards / Game	145.2 (5)	98.9 (26)	Rushing Yards / Game	129.8 (23)	133.7 (28)			
Rushing Yards / Play	4.68 (11)	3.74 (31)	Rushing Yards / Play	4.87 (26)	4.90 (27)			
Passing Yards / Game	256.2 (16)	262.3 (13)	Passing Yards / Game	272.0 (26)	261.4 (25)			
Passing Yards / Play	7.53 (11)	6.24 (26)	Passing Yards / Play	6.86 (16)	7.32 (24)			
Interception Rate	0.98% (4)	1.70% (11)	Interception Rate	3.78% (6)	2.80% (10)			
Sacks / Pass Attempt	3.92% (8)	9.52% (29)	Sacks / Pass Attempt	2.94% (30)	4.00% (25)			
First Downs / Game	23.8 (6t)	23.7 (8)	First Downs / Game	23.7 (25)	22.4 (17)			
Punt Return Avg	7.4 (18)	9.3 (12)	Punt Return Avg	12.3 (30)	4.9 (4)			
Kickoff Return Avg	17.4 (30)	23.9 (10)	Kickoff Return Avg	20.1 (11)	28.8 (29)			
Field Goals Made	62.50% (32)	89.47% (14)	3rd Down Pct	60.98% (32)	47.73% (22)			
3rd Down Pct	46.58% (11)	38.78% (25)	4th Down Pct	66.67% (20t)	33.33% (4t)			
4th Down Pct	75.00% (7t)	91.67% (2)	Red Zone Pct	80.95% (31)	72.00% (26)			
Red Zone Pct	80.00% (2)	50.00% (29)	Goal to Go%	90.00% (23t)	71.43% (10)			
Goal to Go%	100.00% (1t)	60.00% (29)	Points / Game	25.5 (16t)	27.7 (21)			
Avg Time of Possession	28:40 (25)	32:14 (4)	Point Differential / Game	5.8 (11)	-4.4 (22)			
Points / Game	31.3 (4)	23.3 (23t)	Yard Differential / Game	-0.5 (15)	-34.0 (26)			
Turnover Ratio	+9 (1)	-2 (22t)		• •				

## BENGALS HEAD COACH ZAC TAYLOR

## ZAC TAYLOR AT A GLANCE

- Regular season record: 3-19
- Postseason record: 0-0
- Overall record: 3-19
- vs. Titans: 0-0
- on the road vs. Titans: 0-0
- at home vs. Titans: 0-0
- vs. Mike Vrabel: 0-0
- Year as Bengals head coach: 2
- Year as NFL head coach: 2

#### Zac Taylor's Assistant Coaching Staff:

Lou Anarumo Defensive Coordinator Brian Callahan Offensive Coordinator **Darrin Simmons** Asst. Head Coach/Special Teams Coordinator Colt Anderson **Assistant Special Teams** Wide Receivers **Bob Bicknell** Joey Boese Strength and Conditioning James Casey Tight Ends Gerald Chatman **Defensive Assistant** Mark Duffner Senior Defensive Assistant Nick Eason **Defensive Line** Al Golden Linebackers Todd Hunt Assistant Strength and Conditioning Steve Jackson Cornerbacks Jordan Kovacks **Defensive Quality Control** Brad Kragthorpe **Offensive Assistant** Secondary/Safeties **Robert Livingston** Ben Martin Assistant Offensive Line Dan Pitchner Quarterbacks Doug Rosfeld **Director of Coaching Operations** Jemal Singleton Running Backs Garrett Swanson Assistant Strength and Conditioning Jim Turner Offensive Line **Troy Walters** Assistant Wide Receivers

Zac Taylor was named the 10th head coach in Cincinnati Bengals history on Feb. 4, 2019.

Despite a 2-14 record in his first season, Taylor helped key an improved offensive attack that saw its yards-per-game rushing average jump 70.6 yards from the first half of the season (59.5) to the second (130.1). The team's average yards per rushing attempt also jumped 1.26 yards (3.17 to 4.43) in the final eight games, and the offense allowed 10 fewer sacks (29 to 19).

Cincinnati also saw sweeping improvement on defense throughout last season. The defense notched 11 more sacks in the second half of 2019 compared to the first eight games, and allowed 84.1 fewer yards per game (57.5 fewer rushing yards, 26.6 fewer passing yards). Opposing quarterbacks completed just 59.3 percent of their passes against the Bengals the second half of the season, compared to 64.3 percent over the first eight games.

Taylor came to Cincinnati after two seasons (2017-18) with the L.A. Rams, where he served as assistant wide receivers coach in 2017 and quarterbacks coach in 2018. Taylor helped guide Rams quarterback **Jared Goff** to career highs in every major passing category — completions (364), attempts (561), passing yards (4688), passing touchdowns (32), completion percentage (64.9), yards per attempt (8.36) and passer rating (101.1) — in 2018. Goff ranked fourth in the NFL in passing yards and eighth in passer rating.

In 2017, Taylor helped oversee an emerging Rams passing offense that ranked 10th in the NFL in pass yards per game (239.4). Taylor directed the Rams' young receiving corps, headed by rookie **Cooper Kupp**, who finished the season with 62 catches and a team-high 869 receiving yards.

Prior to his time with the Rams, Taylor had a one-year stint in the college ranks, serving as offensive coordinator and quarterbacks coach at the University of Cincinnati in 2016.

Taylor broke into NFL coaching in 2012 with the Miami Dolphins as assistant quarterbacks coach. He was elevated to quarterbacks coach from 2013-15, and spent the final five games of 2015 as the Dolphins' interim offensive coordinator and primary play-caller.

Taylor's coaching career began at Texas A&M University, where he served as offensive graduate assistant and tight ends coach under head coach **Mike Sherman** from 2008-11.

As a player, Taylor began his collegiate career at Wake Forest (2002-03), before transferring to Butler County Community College in Kansas (2004) and then playing his final two seasons (2005-06) at the University of Nebraska. Taylor set numerous school records, passing for a combined 5,850 yards and 45 touchdowns. In his senior season (2006), Taylor was named Big 12 Offensive Player of the Year after passing for 3,197 yards and leading the Cornhuskers to a 9-3 record and a berth in the Cotton Bowl. He was inducted into the Nebraska Football Hall of Fame in 2017.

Taylor joined the Tampa Bay Buccaneers as a college free agent in 2007, but he was waived prior to the start of training camp and never saw NFL action.



GAME PREVIEW

## TITANS-BENGALS CONNECTIONS

#### FORMER TITANS

- Bengals defensive line coach Nick Eason spent 2014-17 with the Tennessee Titans, serving his first two seasons (2014-15) as assistant defensive line coach before moving to the defensive line coach role for his final two years (2016-17).
- Bengals secondary/cornerbacks coach Steve Jackson played safety in the NFL for nine seasons (1991-99), all of which were with the Houston Oilers/Tennessee Titans. He entered the league as a third-round draft choice of the Oilers in 1991. Jackson returned to the Titans and spent two seasons (2016-17) with Tennessee as the team's assistant secondary coach.
- Bengals cornerback LeShaun Sims was selected by Tennessee in fifth round of the 2016 NFL Draft (157th overall) and spent his first four seasons (2016-19) with the Tennessee Titans.
- Bengals guard Xavier Su'A-Filo (injured reserve) signed as unrestricted free agent with Tennessee in April of 2018 and remained with the Titans through the 2018 offseason.
- Bengals defensive end Amani Bledsoe signed with the Titans as a rookie free agent following the 2019 NFL Draft. He spent the 2019-20 season on the practice squad before being released in training camp.

#### FORMER BENGALS

- Titans inside linebackers coach **Jim Haslett** arrived in Tennessee after spending three seasons (2016-18) as the linebackers coach for the Cincinnati Bengals.
- Titans cornerback Johnathan Joseph originally entered the NFL as a first-round pick (24th overall) with the Bengals in 2006 and remained with the team through 2010, playing in 67 games (58 starts) and compiling 14 interceptions and 273 tackles.
- Titans quarterback Logan Woodside was originally drafted by the Bengals in the seventh round (249th overall) of the 2018 NFL Draft.

#### TITANS WITH CINCINNATI AREA/OHIO CONNECTIONS

- Titans head coach Mike Vrabel is a native of Akron, Ohio, and attended Walsh Jesuit High School. He went on to play four years at Ohio State (1993-96), earning back-to-back All-American honors and became the first two-time winner of the Big Ten Conference Defensive Lineman of the Year Award (1995 and 1996). After his playing career, Vrabel returned to Ohio State and began his coaching career as a linebackers coach in 2011. He then coached the defensive line from 2012–2013.
- Titans special teams coach Craig Aukerman has 10 years of coaching experience on the collegiate level, the majority of which occurred in the state of Ohio. He spent time coaching at University of Findlay (Ohio) (2000) and Miami (Ohio) (2001-02, 2005-08). Prior to coaching, Aukerman was a two-time NAIA All-American at the University of Findlay, where he played defensive back and wide receiver from 1995-98.
- ➢ Titans outside linebackers coach Shane Bowen is a native of Pickerington, Ohio. He served as a defensive graduate assistant at Ohio State in 2012.
- Titans assistant special teams coach Ryan Crow is a native of Findlay, Ohio, and worked as a defensive graduate assistant for Ohio State in 2017.
- Titans defensive assistant Matt Edwards served as the defensive coordinator at Tiffin University from 2014-17. In 2011, Edwards returned to his alma mater and coached the Miami Redhawks' defensive ends for one season before taking on the responsibility of special teams coordinator and linebackers coach in 2012. Edwards began his coaching career in 2003 as the linebackers coach at the College of Wooster. Edwards played college football at Miami (Ohio), where he served as a linebacker and defensive end and was named a team captain during his senior season. He earned his bachelor's degree in sport organization in 2002.
- Titans quality control coach Zak Kuhr was an intern under Urban Meyer at Ohio State for two seasons (2011-12), working with running backs and special teams units.
- Titans strength and conditioning coach Frank Piraino is a native of Cleveland, Ohio, and served as an assistant coach at Walsh Jesuit High School in Cuyahoga Falls, Ohio.
- Titans coordinator of football development John Streicher is a native of Cincinnati and from 2012-13 was a defensive student assistant at Ohio State, where he earned his bachelor's and master's degrees.
- Titans linebacker David Long Jr. is a native of Cincinnati and attended Winton Woods High School.
- Titans guard Rodger Safflord III is a native of Bedford, Ohio, and was a

two-way lineman at Bedford High School.

- Titans quarterback Logan Woodside attended the University of Toledo and holds Toledo career record for passing yards (10,514), touchdowns (93) and passing efficiency (162.87). Woodside tied for fourth in completion percentage (65.1 percent), first in 300-yard passing games (17) and ranks fifth all-time in MAC history with 93 touchdown passes.
- Titans punter Brett Kern played collegiately at the University of Toledo (2004-06), only missing two games over the course of three seasons. Kern averaged over 40 yards per punt during his tenure.

#### BENGALS WITH TENNESSEE CONNECTIONS

- Bengals defensive assistant Gerald Chatman spent 2017-18 at Tennessee State University, where he worked as defensive ends/ linebackers coach in 2017 and then added duties as special teams coordinator for the 2018 season.
- Bengals wide receiver Tee Higgins grew up in Oak Ridge, Tenn., and attended Oak Ridge High School. He won Tennessee's Mr. Football award for the AAAAA level as both a junior and senior. Higgins was also a finalist for Tennessee's Mr. Basketball award.
- Glenn Ford, the father of Bengals defensive tackle D.J. Reader (injured reserve), played football at University of Tennessee from 1978-80.
- Bengals secondary/safeties coach Robert Livingston served as Vanderbilt's defensive quality control coach in 2011.

#### COACH-PLAYER CONNECTIONS

- Titans quarterback Ryan Tannehill played quarterback/wide receiver at Texas A&M while Bengals head coach Zac Taylor served as a graduate assistant from 2008-11.
- Titans quarterback Ryan Tannehill was on the Miami Dolphins' roster while Bengals head coach Zac Taylor, defensive coordinator Lou Anarumo, senior defensive assistant Mark Duffner, defensive quality control coach Jordan Kovacs, and assistant offensive line coach Ben Martin were on staff during the 2015-16 season.
- Titans wide receiver Kalif Raymond was on the New York Giants roster while Bengals defensive coordinator Lou Anarumo served as the defensive backs coach during the 2018 season.
- Titans tackle Dennis Kelly was on the Philadelphia Eagles roster while Bengals assistant special teams coach Colt Anderson played safety (2013-14).
- Titans wide receiver Adam Humphries was on the Tampa Bay Buccaneers roster while Bengals senior defensive assistant Mark Duffner served as the linebackers coach (2018-19).
- Titans tackle Taylor Lewan (injured reserve) was on University of Michigan's roster while Bengals defensive quality control coach Jordan Kovaks played safety from 2009-12.
- Titans cornerback Kristian Fulton was on Louisiana State's roster while Bengals offensive assistant Brad Kragthorpe was a graduate assistant during the 2016-17 season.

#### **COACHING CONNECTIONS**

- Titans head coach Mike Vrabel played linebacker for the Kansas City Chiefs while Bengals wide receivers coach Bob Bicknell served as the tight ends coach from 2009-10.
- Titans assistant offensive line coach Mike Sullivan served in the same role for the Cleveland Browns while Bengals defensive line coach Nick Eason played defensive tackle during the 2004-05 season.
- Titans defensive line coach Terrell Williams and Bengals head coach Zac Taylor, defensive assistant Lou Anarumo, senior defensive assistant Mark Duffner, defensive quality control coach Jordan Kovacs, and assistant offensive line coach Ben Martin all served on the Miami Dolphins coaching staff during the 2015-16 season.
- Titans assistant special teams coach Ryan Crow served as the assistant strength and conditioning coach while Bengals defensive coordinator Lou Anarumo served as the defensive backs coach at Purdue in 2011.
- Titans running backs coach Tony Dews served as wide receivers/punt team coordinator while Bengals defensive quality control coach Jordan Kovacs played safety for Michigan during the 2009-10 season.
- Titans tight ends coach Todd Downing served as a coaching assistant for the Minnesota Vikings while Bengals assistant wide receivers coach Troy Walters played wide receiver during the 2001-02 season.
- Titans strength and conditioning assistant Mondray Gee served in the same role for the Detroit Lions while assistant wide receivers coach Troy Walters played wide receiver during the 2007-08 season.

STATISTICS

#### NOTABLE COLLEGE TEAMMATES

Titans running back Derrick Henry and linebacker Rashaan Evans ≻ with Bengals cornerback Tony Brown at Alabama ... Titans linebacker Rashaan Evans with Bengals offensive tackle Jonah Williams at Alabama ... Titans running back Darrynton Evans (injured reserve) with Bengals linebacker Akeem Davis-Gaither at Appalachian State ... Titans guard/center Jamil Douglas and cornerback Kareem Orr with Bengals defensive tackle Renell Wren (injured reserve) at Arizona State ... Titans wide receiver Adam Humphries and outside linebacker Vic Beasley Jr. with Bengals defensive tackle D.J. Reader (injured reserve) and cornerback Mackensie Alexander at Clemson ... Titans offensive lineman Ben Jones with Bengals safety Shawn Williams, wide receiver A.J. Green and defensive tackle Geno Atkins at Georgia ... Titans

cornerback Kristian Fulton with Bengals guarterback Joe Burrow at Louisiana State ... Titans defensive lineman Larrell Murchison with Bengals quarterback Ryan Finley and linebacker Germaine Pratt at North Carolina State ... Titans defensive back Joshua Kalu with Bengals tight end Cethan Carter at Nebraska ... Titans safety Kenny Vaccaro with Bengals center Trev Hopkins at Texas ... Titans guarterback Ryan Tannehill with Bengals kicker Randy Bullock at Texas A&M ... Titans linebacker Jayon Brown with Bengals guard Alex Redmon and guard Xavier Su'a-Filo (injured reserve) at UCLA ... Titans linebackers Jayon Brown and linebacker Matt Dickerson with Bengals guard Alex Redmon at UCLA ... Titans wide receiver Corey Davis with Bengals cornerback Darius Phillips at Western Michigan.

## CAREER GAME-BY-GAME STATS VS. THE BENGALS: TITANS OFFENSE **QUARTERBACKS**

							<u>u</u>		INDAON	<u></u>							
Ryan Tann	ehill (Pass	ing)															
Date	Орр	W-L	G/S	Att	Cmp	Pct	Yds	Yd/A	T	D TE	0%	Int	Int%	Lg	Sk	Lst	Rate
10/7/12	@ Cin	W	QB	26	17	65.4	223	8.6	i -	0 0	0.0	0	0.0	30	2	12	92.3
10/31/13	Cin	W	QB	28	20	71.4	208	7.4		0 0	0.0	0	0.0	40	3	20	92.6
9/29/16	@ Cin	L	QB	25	15	60.0	189	7.6	i	1 4	4.0	1	4.0	74	5	29	80.3
10/7/18	@ Cin	L	QB	35	20	57.1	185	5.3	i i	1 2	2.9	2	5.7	22	3	16	57.4
Totals		2-2	4/4	114	72	63.2	805	7.1		2 <sup>·</sup>	1.8	3	2.6	74	13	77	79.0
Ryan Tann	ehill (Rush	ing)															
Date	Орр	W-L	G/S	Att	Yds	Avg	Lg	TD									
10/7/12	@ Cin	W	QB	4	-4	-1.0	-1	0	1								
10/31/13	Cin	W	QB	1	1	1.0	1	1									
9/29/16	@ Cin	L	QB	0	0	-	0	0	I								
10/7/18	@ Cin	L	QB	3	17	5.7	9	0	I								
Totals	-	2-2	4/4	8	14	1.8	9	1									
Logan Woo	odside																
Date	Орр	W-L	G/S	Att	Cmp	Pct	Yds	Yd/A	T	D TE	0%	Int	Int%	Lg	Sk	Lst	Rate
None																	
Totals		0-0	0/0	0	0	-	0	-		0	-	0	-	-	0	0	
							R	UNNING	G BACK	S							
Khari Blas	ingame (FE	3)			Ru	Ishing				R	eceiving	9					
Date	Орр	W-L	G/S	Att	Yds	Avg	Lg	TD	Rec	Yds	Avg	Ĺ	.g TD				
None																	
Totals		0-0	0/0	0	0	-	-	0	0	0	-		- 0				
Derrick He	nry				Ru	Ishing				R	eceiving	a					
Date	Орр	W-L	G/S	Att	Yds	Avg	Lg	TD	Rec	Yds	Avg	L	.g TD				
11/12/17	Cin	W		11	52	4.7	23	0	0	0	-		- 0				
Totals		1-0	1/0	11	52	4.7	23	0	0	0	-		- 0				
Jeremy Mo	Nichols				Ru	Ishing				R	eceiving	9					
Date	Орр	W-L	G/S	Att	Yds	Avg	Lg	TD	Rec	Yds	Avg	-	.g TD				
None																	
Totals		0-0	0/0	0	0	-	-	0	0	0	-		- 0				
				-	-			-	-	2			•				

#### WIDE RECEIVERS

A.J. Brown								
Date	Орр	W-L	G/S	Rec	Yds	Avg	Lg	TD
None								
Totals		0-0	0/0	0	0	-	-	0
Corey Davi	s							
Date	Орр	W-L	G/S	Rec	Yds	Avg	Lg	TD
11/12/17	Cin	W	WR	4	48	12.0	19	0
Totals		1-0	1/1	4	48	12.0	10	0
Adam Hum	phries							
Date	Орр	W-L	G/S	Rec	Yds	Avg	Lg	TD
10/28/18	@ Cin	L		7	76	10.9	17	0
Totals	-	0-1	1/0	7	76	10.9	17	0

ond							
Орр	W-L	G/S	Rec	Yds	Avg	Lg	TD
	0-0	0/0	0	0	-	-	0
rook-lkhii	ne						
Орр	W-L	G/S	Rec	Yds	Avg	Lg	TD
	0-0	0/0	0	0	-	-	0
	prook-lkhii	Opp W-L 0-0 prook-Ikhine Opp W-L	Opp W-L G/S 0-0 0/0 prook-lkhine Opp W-L G/S	Opp W-L G/S Rec 0-0 0/0 0 prook-Ikhine Opp W-L G/S Rec	Opp W-L G/S Rec Yds 0-0 0/0 0 0 prook-lkhine Opp W-L G/S Rec Yds	Opp W-L G/S Rec Yds Avg 0-0 0/0 0 0 - prook-lkhine Opp W-L G/S Rec Yds Avg	Opp W-L G/S Rec Yds Avg Lg 0-0 0/0 0 0 prook-Ikhine Opp W-L G/S Rec Yds Avg Lg

# CAREER GAME-BY-GAME STATS VS. THE BENGALS: TITANS OFFENSE

#### TIGHT ENDS

Anthony	Firkser								Jonnu Smi	th							
Date	Орр	W-L	G/S	Rec	Yds	Avg	Lg	TD	Date	Орр	W-L	G/S	Rec	Yds	Avg	Lg	TD
None									11/12/17	Cin	W	TE	2	20	10.0	12	0
Totals		0-0	0/0	0	0	-	-	0	Totals		1-0	1/1	2	20	10.0	12	0
MyCole P	ruitt								Geoff Swai	im							
	Орр	W-L	G/S	Rec	Yds	Avg	Lg	TD	Date	Орр	W-L	G/S	Rec	Yds	Avg	Lg	TD
Date	Opp																
Date None	Орр								10/9/16	Cin	W	TE	0	0	-	-	0

## CAREER GAME-BY-GAME STATS VS. THE BENGALS: TITANS SPECIALISTS

**KICKERS** 

1-19

0-0

0-0

0-0

1-1

1-1

0-0

2-2

ΤВ

0

1

2

2

**PUNTERS** 

20-29

1-1

0-0

0-0

0-0

1-1

0-0

2-2

In20 NetAvg

3

1

0

1

5

30-39

0-0

2-2

1-1

0-0

1-1

1-1

5-5

36.4

41.6

25.3

42.2

37.4

40-49

0-1

0-0

0-1

1-1

2-2

1-1

4-6

50+

0-0

0-0

0-1

0-0

0-0

0-0

0-1

Lg

24

36

32

42

48

46

48

KO

7

7

7

3

10

7

41

TB

4

1

3

2

3

4

17

L.
CD
Ë

**GAME PREVIEW** 

Date

10/1/06

10/1/07

9/12/10

10/6/13

10/5/14

Totals

10/16/16

Stephen Gostkowski

Opp

@ Cin

@ Cin

@ Cin

Cin

Cin

Cin

MEDIA

STATISTICS

Brett Kern							
Date	Орр	W-L	Num	Blk	Yds	Avg	Lg
9/13/09	@ Cin	W	8	0	340	42.5	56
11/6/11	Cin	L	7	0	320	45.7	54
9/21/14	@ Cin	L	4	0	141	35.3	45
11/12/17	Cin	W	6	0	339	56.5	74
Totals		2-2	25	0	1,140	45.6	74

FGM

1

2

1

2

5

2

13

W-L

W

W

W

L

W

W

5-1

FGA

2

2

3

2

5

2

16

Pct

50.0

100.0

33.3

100.0

100.0

100.0

81.3

XPM

5

4

5

0

4

3

21

XPA

5

4

5

0

4

4

22

## 5 RETURNERS

Adam Hum	phries												
Date	Орр	W-L	PR	FC	Yds	Avg	Lg	TD	KR	Yds	Avg	Lg	TD
10/28/18	@ Cin	L	1	2	8	8.0	8	0	0	0	-	-	0
Totals		0-1	1	2	8	8.0	8	0	0	0	-	-	0
Kalif Raym	ond												
Date	Орр	W-L	PR	FC	Yds	Avg	Lg	TD	KR	Yds	Avg	Lg	TD
None													
Totals		0-0	0	0	0	-	-	0	0	0	-	-	0

#### VS. CAREER **GAME-BY-GAME** STATS THE **BENGALS: TITANS DEFENSE**

Vic Beasle	y Jr. (OLB)								Jadeveon	Clowney (C	DLB)						
Date	Орр	W-L	G/S	Tackle	Sack	Int	FF	FR	Date	Орр	W-L	G/S	Tackle	Sack	Int	FF	FR
9/30/18	Cin	L	OLB	1	0.0	0	0	0	11/23/14	Cin	L	JACK	3	0.0	0	0	0
Totals		0-1	1/1	1	0.0	0	0	0	12/24/16	Cin	W	JACK	3	1.0	0	0	0
									9/14/17	@ Cin	W	JACK	4	0.0	0	0	1
Jayon Brow	wn (LB)								9/8/19	Cin	W		2	1.0	0	0	0
Date	Орр	W-L	G/S	Tackle	Sack	Int	FF	FR	Totals		3-1	4/3	12	2.0	0	0	1
11/12/17	Cin	W		6	0.0	0	0	0									
Totals		1-0	1/0	6	0.0	0	0	0	Will Compt	on (LB)							
									Date	Орр	W-L	G/S	Tackle	Sack	Int	FF	FR
Malcolm B	utler (CB)								10/30/16	@ Cin	Т	LB	10	0.0	1	0	0
Date	Орр	W-L	G/S	Tackle	Sack	Int	FF	FR	11/17/19	Cin	W		0	0.0	0	0	0
10/16/16	Cin	W	CB	3	0.0	0	0	0	Totals		1-0-1	2/1	10	0.0	1	0	0
Totals		1-0	1/1	3	0.0	0	0	0									
									Jack Craw	ford (DL)							
Kevin Byar	rd (S)								Date	Орр	W-L	G/S	Tackle	Sack	Int	FF	FR
Date	Орр	W-L	G/S	Tackle	Sack	Int	FF	FR	10/9/16	Cin	W	DE	2	0.5	0	0	0
11/12/17	Cin	W	FS	5	0.0	0	0	0	9/30/18	Cin	L	DT	4	0.5	0	0	0
Totals		1-0	1/1	5	0.0	0	0	0	Totals		1-1	2/2	6	1.0	0	0	0

11/12/17

Totals

Date

12/11/11

11/23/14

11/16/15

12/24/16

9/14/17

Totals

1/5/13

**Playoff Totals** 

Playoffs 1/7/12

Cin

Opp

Cin

Cin

Cin

Cin

@ Cin

@ Cin

@ Cin

Johnathan Joseph (CB)

W

1-0

W-L

W

L

W

W

W

4-1

W

W

2-0

DE

1/1

G/S

CB

CB

СВ

СВ

4/3

СВ

СВ

2/2

0

0

Tackle

5

3

4

2

3

17

6

5

11

0.0

0.0

Sack

0.0

0.0

0.0

0.0

0.0

0.0

0.0

0.0

0.0

0

0

Int

0

1

1

0

0

2

1

1

2

0

0

FF

0

0

0

0

0

0

0

0

0

0

0

FR

0

0

0

0

0

0

0

0

0

Tenno	esseeTitans.	.com/we	uia				wee	KO. IIId	ns vs. Bengal	5						Page 1	
$\sim$	C,	AREE	R G	AME-I	BY-G/	AME	STA	TS V	S. THE	BENGA	L <b>S</b> : T	ITA	NS DE	FENS	E	5	٢
ane Crui	kshank (DB)	)							Joshua Ka	alu (DB)							
Date	Орр	W-L	G/S	Tackle	Sack	Int	FF	FR	Date	Орр	W-L	G/S	Tackle	Sack	Int	FF	FR
None									None								
otals		0-0	0/0	0	0.0	0	0	0	Totals		0-0	0/0	0	0.0	0	0	0
/latt Dicke	erson (DE)								Harold La	ndry III (OLI	3)						
Date	Орр	W-L	G/S	Tackle	Sack	Int	FF	FR	Date	Орр	W-L	G/S	Tackle	Sack	Int	FF	FR
None									None								
Totals		0-0	0/0	0	0.0	0	0	0	Totals		0-0	0/0	0	0.0	0	0	0
lick Dzub	nar (LB)								David Lon	g Jr. (LB)							
Date	Орр	W-L	G/S	Tackle	Sack	Int	FF	FR	Date	Орр	W-L	G/S	Tackle	Sack	Int	FF	FR
9/20/15	@ Cin	L		0	0.0	0	0	0	None								
12/9/18	Cin	W		0	0.0	0	0	0	Totals		0-0	0/0	0	0.0	0	0	C
otals		1-1	2/0	0	0.0	0	0	0									
									Isaiah Mad	. ,							
	Evans (LB)								Date	Орр	W-L	G/S	Tackle	Sack	Int	FF	FR
Date	Орр	W-L	G/S	Tackle	Sack	Int	FF	FR	None								
None									Totals		0-0	0/0	0	0.0	0	0	0
<b>Fotals</b>		0-0	0/0	0	0.0	0	0	0									
									Chris Milto	· · /							
	ulton (CB)								Date	Орр	W-L	G/S	Tackle	Sack	Int	FF	FR
Date	Орр	W-L	G/S	Tackle	Sack	Int	FF	FR	10/29/17	@ Cin	L		0	0.0	0	0	C
None				-		-	-	-	9/9/18	Cin	L		0	0.0	0	0	C
<b>Fotals</b>		0-0	0/0	0	0.0	0	0	0	Totals		0-2	2/0	0	0.0	0	0	0
Amani Ho	oker (DB)								Larrell Mu	rchison (DL	.)						
Date	Орр	W-L	G/S	Tackle	Sack	Int	FF	FR	Date	Орр	W-L	G/S	Tackle	Sack	Int	FF	FR
None									None								
<b>Fotals</b>		0-0	0/0	0	0.0	0	0	0	Totals		0-0	0/0	0	0.0	0	0	0
Adoree' Ja	ackson (CB)	)							Derick Rol	berson (OL	В)						
Date	Орр	W-L	G/S	Tackle	Sack	Int	FF	FR	Date	Орр	W-L	G/S	Tackle	Sack	Int	FF	FR
11/12/17	Cin	W	CB	5	0.0	0	0	0	None								
<b>Fotals</b>		1-0	1/1	5	0.0	0	0	0	Totals		0-0	0/0	0	0.0	0	0	0
Chris Jack	(Son (DB)								Jeffery Sir	nmons (DL)	)						
Date	Opp	W-L	G/S	Tackle	Sack	Int	FF	FR	Date	Орр	W-L	G/S	Tackle	Sack	Int	FF	FR
None					-	-			None								
Totals		0-0	0/0	0	0.0	0	0	0	Totals		0-0	0/0	0	0.0	0	0	C
DaQuan Jo	ones (DL)								Tye Smith	(CB)							
Date	Opp	W-L	G/S	Tackle	Sack	Int	FF	FR	Date	Opp	W-L	G/S	Tackle	Sack	Int	FF	FF
	000		0/3		Jaur				11/12/17	Cin	W	2.2	0	0.0	0	0	

11/12/17

Kenny Vaccaro (S)

Totals

Date

Totals

11/16/14

W

1-0

W-L

L

0-1

1/0

G/S

S

1/1

0

0

Tackle

4

4

0.0

0.0

Sack

0.0

0.0

0

0

Int

0

0

0

0

FF

0

0

Cin

Орр

Cin

0

0

FR

0

0

MEDIA

GAME PREVIEW

**TEAM NOTES** 

PLAYER NOTES

two touchdowns in 2019. G

4

46

G

6

2020 G/GS: 6/1, Career G/GS: 63/14

2020 G/GS: 6/6, Career G/GS: 136/133

2020 G/GS: 6/6, Career G/GS: 133/112

games during his first four seasons in Tennessee.

51

GS

4

40

GS

6

45

**OFFENSIVE STARTERS** 

Rec

21

Rec

20

that time. He was added by the Titans as a free agent in 2020.

163 2,108

84-Corey Davis (6-3, 209, 4th Year, Western Michigan) - The fifth-overall

draft pick in 2017 led the Titans in receptions (142) and receiving yards

(1,867) over his first three seasons. He had 43 catches for 601 yards and

Yds

241

81-Jonnu Smith (6-3, 248, 4th Year, Florida International) - The 2017

third-round draft pick was the team's leading receiver among tight ends from 2018 through 2019 with 55 receptions, 697 yards and six touchdowns.

Yds

243

93 1,097

70-Tv Sambrailo (6-5, 311, 6th Year, Colorado State) - The former

second-round pick spent his first five NFL seasons with the Broncos (2015-16) and Falcons (2017-19), appearing in 57 games with 13 starts in

76-Rodger Saffold (6-5, 325, 11th Year, Indiana) - The former second-

round pick was signed in 2019 as an unrestricted free agent from the

Rams. He started every game at left guard in 2019, his second consecutive

60-Ben Jones (6-3, 308, 9th Year, Georgia) - Added as an unrestricted free agent in 2016, the former fourth-round pick played in 64 games in four

previous seasons with the Houston Texans. He started 63 of 64 possible

Avg

11.5

12.9

Avg

12.2

11.8

TD

2

8

TD

5

13

La

38

51

Lg

63

63

## **REGULAR TITANS LINEUP**

# **GAME PREVIEW**

WR

TE

LT

LG

С

RG

RT

WR

WR

QB

RB

2020

2020

Career

season to do so.

Career

TEAM NOTES

ROSTERS

64-Nate Davis (6-3, 316, 2nd Year, Charlotte) - The 2019 third-round pick appeared in 41 games with 37 starts at Charlotte. As a rookie, he started 12 contests at right guard. WR 2020 G/GS: 6/6, Career G/GS: 19/18 71-Dennis Kelly (6-8, 321, 9th Year, Purdue) - The former fifth-round pick was acquired in a 2016 trade with the Eagles. In his first four seasons in Tennessee, he played in 58 games, with five starts at right tackle in 2018 and four starts at left tackle in 2019. 2020 G/GS: 6/6, Career G/GS: 94/37 10-Adam Humphries (5-11, 195, 6th Year, Clemson) - After entering the NFL as a rookie free agent, Humphries played four seasons in Tampa Bay before signing with the Titans in 2019. He appeared in 12 games in his first т season in Tennessee, totaling 37 receptions for 374 yards and two scores. Receiving G GS Rec Yds Avg Lg TD 2020 5 219 10.0 23 2 1 22 Career 77 21 278 2,922 10.5 51 13 Returns PR FC Yds Avg Lg TD KR Yds Avg Lg TD QB 2020 0 0 0 0 0 0 0 63 63 503 8.0 25 0 6 10.7 Career 64 17 0 11-A.J. Brown (6-1, 226, 2nd Year, Mississippi) - The second-round pick led all rookie receivers in 2019 with 1,051 receiving yards and ranked second in the NFL in receiving average (20.2). No NFL player had more receiving yards than him (605) over the final six games of 2019. G GS Rec Yds Avg Lg TD 2020 4 3 23 332 14.4 4 73 Career 20 14 75 1,383 18.4 91 12 17-Ryan Tannehill (6-4, 217, 9th Year, Texas A&M) - Acquired via trade from Miami in 2019, Tannehill took over the starting role for the Titans in P Week 7. He was named to his first Pro Bowl after leading the NFL in passer rating (117.5) and passing average (9.6). G GS Att Cmp Pct Yds TD Int Lg Sk Rate 2020 139 68.5 1,590 2 73 6 6 203 15 7 112.3 Career 106 104 3,400 2,169 63.8 24,766 160 83 91 286 91.1 22-Derrick Henry (6-3, 247, 5th Year, Alabama) - The 2016 secondround pick and former Heisman winner led the Titans in rushing in 2017 κ (744 yards) and 2018 (1,059). In 2019, he earned Pro Bowl honors and won the NFL rushing title (1,540), followed by 446 playoff rushing yards.

	G	GS	Att	Yds	Avg	Lg	TD	Rec	Yds	Avg	Lg	TD
2020	6	6	143	663	4.6	94t	7	10	81	8.1	53	0
Career	68	37	947	4,496	4.8	99t	45	67	659	9.8	75t	3

#### **OFFENSIVE RESERVES**

31-Khari Blasingame (6-0, 233, 2nd Year, Vanderbilt) - Originally an FB undrafted free agent with the Vikings, he was signed by the Titans off Minnesota's practice squad during the 2019 campaign.

	G	GS	Att	Yds	Avg	Lg	TD	Rec	Yds	Avg	Lg	TD
2020	5	2	0	0	-	Õ	0	1	5	5.0	5	0
Career	11	5	0	0	-	0	0	5	59	11.8	24	0

G/C 75-Jamil Douglas (6-4, 309, 3rd Year, Arizona State) - Douglas arrived on the Titans practice squad in 2018 after previous experience with the Dolphins, Patriots, Falcons and Colts. He was a fourth-round pick with Miami in 2015.

2020 G/GS: 4/0, Career G/GS: 36/11

86-Anthony Firkser (6-2, 246, 3rd year, Harvard) - The former undrafted TE free agent joined the Titans in 2018 after previous stints with the Jets and Chiefs. He appeared in a career-high 15 games in 2019.

	G	GS	Rec	Yds	Avg	Lg	TD
2020	6	1	19	189	9.9	45	1
Career	33	2	52	618	11.9	45	3

28-Jeremy McNichols (5-9, 205, 1st Year, Boise State) - Originally a RB fifth-round pick by Tampa Bay in 2017, McNichols re-joined the Titans after spending time with the team in 2018 and in the 2019 preseason. He also has spent time with San Francisco, Indianapolis, Denver and Jacksonville.

	G	GS	Att	Yds	Avg	Lg	TD	Rec	Yds	Avg	Lg	TD
2020	6	0	17	88	5.2	20	0	4	19	4.8	9	0
Career	10	0	19	92	4.8	20	0	4	19	4.8	9	0

85-MyCole Pruitt (6-2, 245, 5th year, Southern Illinois) - Pruitt was TE signed off Houston's practice squad in September 2018 after previous stints with the Vikings and Bears. He played in 31 games in his first two seasons in Tennessee, totaling 15 catches for 192 yards and two scores.

	G	GS	Rec	Yds	Avg	Lg	TD
2020	4	2	3	17	5.7	10	1
Career	56	16	30	311	10.4	42	3

14-Kalif Raymond (5-8, 182, 3rd Year, Holy Cross) - After joining the Titans practice squad in 2018, he posted career highs with nine catches,

170 receiv	ving y	alus	anu a t	ouchac		2013	9.				
Receiving	g	G	GS	Rec	Yds	A	vg	Lg	TD		
2020		6	2	8	176	22	2.0	61	0		
Career		26	3	18	358	19	9.9	61	1		
Returns	PR	FC	Yds	Avg	Lg	TD	KR	Yds	Avg	Lg	TD
<u>Returns</u> 2020	<b>PR</b> 12			<b>Avg</b> 7.4	<b>Lg</b> 40		<b>KR</b> 13	<b>Yds</b> 242	-	-	

- 79-Isaiah Wilson (6-6, 350, Rookie, Georgia) The first-round pick (29th overall) started 24 total games (all at right tackle) for the Bulldogs from 2018 to 2019. As a sophomore (2019), Wilson was named second-team Associated Press All-SEC.
- 2020 G/GS: 0/0, Career G/GS: 0/0
- 5-Logan Woodside (6-1, 213, 1st Year, Toledo) Originally a seventhround draft pick with Cincinnati in 2018, he spent time on the practice squad as a rookie with the Titans in 2018 and re-signed in 2019. He spent the entire 2019 campaign on practice squad/injured list.

	G	GS	Att	Cmp	Pct	Yds	TD	Int	Lg	Sk I	Rate
2020	0	0	0	0	-	0	0	0	-	0	-
Career	0	0	0	0	-	0	0	0	-	0	-

#### SPECIALISTS

6-Brett Kern (6-2, 214, 13th Year, Toledo) - Claimed off waivers from the Broncos during the 2009 season, he was named to the Pro Bowl in 2017, 2018 and 2019. He is the franchise's career and single-season leader (2017) in both gross and net punting average.

	G	Punt	Blk	Yds	Avg	Lg	ΤВ	120	NetAvg
2020	6	18	0	893	49.6	66	1	10	43.1
Career	198	930	5	42,821	46.0	79	55	365	40.5

3-Stephen Gostkowski (6-1, 215, 15th Year, Memphis) - Signed by the Titans on Sept. 3, the four-time Pro Bowler and three-time Super Bowl champion played 14 seasons in New England, where he became the team's all-time leading scorer (1,775 points). Through 2019, his 87.4 field goal percentage (374 of 428) ranked fifth in NFL history.

55		FGM					XPA	Pts
2020	6	10	16	62.5	55	18	20	48
Career	210	384	444	86.5	62	671	684	1,823

# REGULAR TITANS LINEUP DEFENSIVE STARTERS CB 33-Johnathan Johnathan Joh

				FENS				13			
DE	was sigr eight se	ned as asons	an u with	( <b>6-5, 274</b> nrestricte Oakland ot miss a	ed free d (201:	agent 2-13),	in 202 Dallas	0 afte ; (201	er sper 14-16)	nding I and	nis first
	(2011-10	GP	GS	Tackle				Int	PD	FF	FR
	2020 Career	6 99	3 29	6 138	1.0 17.0	1 23	3 NA	0	0	0	0
NT	90- <u>DaQı</u> round pie	u <mark>an Jo</mark> ck star	ones ted e	(6-4, 322 very cont 1 quarter	2, 7th N est fror	<b>/ear, l</b> n 2015	<b>Penn S</b> 5-16 an	<b>itate)</b> d 201	- The 8-19. I	2014 He set	fourth- career
	Ingrio III	GP		Tackle				Int	PD	FF	FR
	2020	6 89	6 83	17 249	0.5 7.5	2 13	3 73	0	0	0	0
DT		ry Sin	nmon	249 1 <u>s</u> (6-4, 3 ion and	05, 2nd	d Year	, Missi	ssipp	oi Stat	e) - Th	ne two-
		nine r	egula	r season	games	as a	rookie.			-	
		GP		Tackle			QBP	Int	PD	<u> </u>	FR
	2020 Career	5 14	5 12	21 61	2.0 4.0	2 4	9 23	0 0	2 3	0 0	1 1
OLB	start of th	rall dra ne sea six NF imbles	aft pick ison. / L sea s in 75	k (2014, l A three-til isons inc games.	Houstor me Pro luded 3	n) join Bowl 82 sac	ed the selectio ks, 71	Titans on, his	a wee caree s for l	ek prio r stats oss ar	r to the during nd nine
		GP		Tackle			QBP	Int	PD	FF	FR
	2020 Career	6 81	6 72	14 186	0.0 32.0	3 74	6 86	0 1	4 18	1 10	0 7
ILB	in 2018,	he pla	ayed i	( <b>6-2, 23</b> ) n 15 gam 9 tackles <u>Tackle</u> 35	nes with and 1	i seve	n starts	as a			
	Career	37	29	237	2.5	13	18	0	5	0	2
ILB	appeare	d in 46 set ca	ð gam areer ed.	<b>5-0, 226,</b> les in his highs in 2	first thr 2019 wi	ree sea th 117	asons.	After s (thiro	posting	g six s	acks in
	2020	6	<u>GS</u> 6	Tackle 43	<b>Sack</b> 0.0	<u>TFL</u> 3	3	<u>Int</u> 1	<u>6</u>	<u>-                                    </u>	0
	Career	52	29	334	8.5	15	33	3	26	3	3
OLB		lraft pi e sack	ck in s. His	2018 sta 28 quart	rted all erback	16 g press	ames ir ures in	1 201 2019	9 and ranke	led th d seco	e team ond.
		GP		Tackle				Int	PD	<u> </u>	FR
	2020 Career	6 37	6 25	26 153	1.5 15.0	4 10	11 57	1 2	3 6	0 2	0 2
СВ	with the England	Titans , wher	in 20 e he	(5-11, 19 18 after s won two njured res Tackle	spendir Super serve af	ng his Bowls Iter nir	first fou and ea	ir NFL arned	seaso two Pi	ons wi	th New
	2020	6	6	41	0.0	1	0	2	7	0	0
SS	round pie	ck was	s sign	331 (6-0, 214 ed by the ennessee	Titans	as a f	ree age	ent in	Augus	t 2018	. In his
	one inter	rceptic GP	on. GS	Tackle	Sack	TFL	QBP	Int	PD	FF	FR
	2020	6	6	38	1.0	4	2	0	4	0	0
	Career	103	102	694	11.5	NA	NA	10	43	5	3
FS	2016 thi his first f	rd-rou four se tions fi	nd pi eason rom 2	<b>-11, 212,</b> ck appea s. He ha 017-19 w	ared in d five i /ere the	all 6 nterce most	4 game ptions in the	es wit in 20 <sup>-</sup> NFL.	th 55 19, and	starts d his ´	during I7 total
		GP	GS	Tackle	Sack	TFL	QBP	Int	PD	FF	FR

	GP	GS	Tackle	Sack	TFL	QBP	Int	PD	FF	FR	
2020	6	6	32	0.0	0	0	0	3	1	0	
Career	70	61	369	3.0	11	11	17	45	1	2	

CB 33-Johnathan Joseph (5-11, 186, 15th Year, South Carolina) - The twotime Pro Bowl selection arrived in Tennessee with 31 career interceptions and 194 passes defensed in 14 seasons with the Cincinnati Bengals (2006-10) and Houston Texans (2011-19).

<b>(</b>	- /			· ·	- /					
	GP	GS	Tackle	Sack	TFL	QBP	Int	PD	FF	FR
2020	6	5	19	0.0	2	0	1	4	1	0
Career	206	191	769	0.0	15	2	32	198	8	5

#### **DEFENSIVE RESERVES**

OLB 44-<u>Vic Beasley Jr.</u> (6-3, 246, 6th Year, Clemson) - After spending five seasons in Atlanta, the former first-round pick signed with the Titans as an unrestricted free agent in 2020. He totaled 37.5 sacks in 78 games with the Falcons, including eight sacks in 2019.

	GP	GS	Tackle	Sack	TFL	QBP	Int	PD	FF	FR
2020	4	0	3	0.0	1	0	0	0	1	0
Career	82	60	159	37.5	37	NA	1	12	12	2

**DE** 92-<u>Matt Dickerson</u> (6-5, 292, 3rd Year, UCLA) - Originally signed by the Titans as an undrafted free agent in 2018, Dickerson played in eight total games with five tackles during his first two seasons.

-	GP	GS	Tackle	Sack	TFL	QBP	Int	PD	FF	FR
2020	3	0	2	0.0	0	0	0	0	0	0
Career	11	0	7	0.0	1	1	0	0	0	0

CB 26-Kristian Fulton (5-11, 197, Rookie, Louisiana State) - The secondround pick appeared in 28 games for the Tigers, totaling 65 tackles, 25 passes defensed and two interceptions. As a senior in 2019, he started all 15 games for the national champions and earned second-team All-SEC recognition by the Associated Press.

GP	GS	Tackle	Sack	TFL	QBP	Int	PD	FF	FR
' <b>20/Career</b> 5	2	15	1.0	1	1	1	1	0	0

**DB** 37-<u>Amani Hooker</u> (5-11, 210, 2nd Year, Iowa) - The fourth-round pick in 2019 played in all 16 games as a rookie, appearing on special teams and on defense in sub packages.

	GP	GS	Tackle	Sack	TFL	QBP	Int	PD	FF	FR
2020	6	0	9	0.0	0	0	2	4	0	0
Career	22	0	22	0.0	0	0	2	4	0	0

- - Defense GP GS Tackle Sack TFL QBP PD FF FR Int 2020 0 0 0 0.0 0 0 0 0 0 0 Career 43 39 176 0.0 9 2 2 41 3 0
- **DB** 35-<u>Chris Jackson</u> (5-10, 193, Rookie, Marshall) The seventh-round pick started 48 games during a four-year collegiate career. His 45 passes defensed rank first in Marshall history, and he added 189 tackles and seven interceptions.

GP	GS	Tackle	Sack	TFL	QBP	Int	PD	FF	FR	
'20/Career 4	2	14	0.0	0	0	0	1	0	0	

**ILB** 51-<u>David Long Jr.</u> (5-11, 227, 2nd Year, West Virginia) - As a rookie in 2019, the fifth-round pick appeared in 14 games during the regular season and all three playoff contests (one start).

	GP	GS	Tackle	Sack	TFL	QBP	Ínt	PD	FF	FR	
2020	5	0	5	0.0	1	0	0	0	0	0	
Career	19	0	20	0.0	3	0	0	1	1	0	

DT 97-Isaiah Mack (6-1, 299, 2nd Year, Chattanooga) - As an undrafted rookie in 2019, Mack appeared in 13 games with one start. GP GS Tackle Sack TFL QBP Int PD FF FR

50 Daviak	Daha		(0.2	250	0 m d	Veer	C	11.0.00	4	Ctoto)	^
Career	18	1	13	1.	5	0	9	0	0	0	1
2020	5	0	2	0.	0	0	1	0	0	0	0

**OLB 50-Derick Roberson (6-3, 250, 2nd Year, Sam Houston State)** - As an undrafted free agent in 2019, he spent most of his rookie year on the practice squad before finishing the season on the 53-man roster.

				0						
	GP	GS	Tackle	Sack	TFL	QBP	Int	PD	FF	FR
2020	1	0	0	0.0	0	0	0	0	0	0
Career	4	0	4	3.0	0	0	0	0	0	0

LAST WEEK VS. THE STEELERS





In Week 7 of the 2020 season the Titans hosted the Pittsburgh Steelers in a showdown between two undefeated teams, marking just the sixth contest in the Super Bowl era that featured two unbeaten squads in Week 7 or later. The game was initially scheduled for Week 4 but postponed after Tennessee's COVID-19 outbreak. Pittsburgh came out with a victory by a score of 27-24, handing the Titans their first loss of the season.

Pittsburgh got on the board on the team's opening possession with a 16-play drive. Steelers QB Ben Roethlisberger threw first down passes to Steelers WR Diontae Johnson and WR Ray-Ray McCloud, and Steelers RB James Conner added a first down on the ground before Roethlisberger connected with Johnson for an 11-yard touchdown as Pittsburgh took an early 7-0 lead.

In the second quarter, Pittsburgh doubled the lead with a 61-yard touchdown drive. Steelers TE Eric Ebron contributed a 22-yard reception, and Steelers WR JuJu Smith-Schuster added a 21-yard catch before Steelers RB Benny Snell Jr. scored on a one-yard touchdown rush to make it 14-0 Pittsburgh. On the ensuing Tennessee possession, the Titans replied with a touchdown drive of their own. QB Ryan Tannehill threw a 13-yard pass to WR A.J. Brown and a 19-yard gain to WR Adam Humphries before connecting with WR Corey Davis for a four-yard touchdown strike. Tennessee cut the lead, 14-7.

Pittsburgh added two more scores in the second quarter. First, Steelers RB James Conner accounted for 50 of the 55 yards on a possession that resulted in a 38-yard field goal. Next, McCloud returned a punt 57 yards to give Pittsburgh the ball at the Tennessee 17-yard line. Roethlisberger was able to toss a nine-yard touchdown to Johnson to make it a 24-7 game heading into halftime.

On the Steelers opening drive of the second half, Pittsburgh tacked on a 30-yard field goal for a 27-7 advantage, which ultimately became the only points scored by the Steelers in the second half. However, on the ensuing possession, Tannehill quickly found Brown for a 73-yard touchdown as Tennessee inched closer, 27-14.

Later in the third quarter, Roethlisberger's pass was tipped by DT Jeffery Simmons and caught by LB Jayon Brown at the Steelers 30-yard line. Tennessee capitalized on the turnover with a 51-yard field goal to make it a 27-17 game.

In the fourth quarter, Tennessee constructed a 70-yard scoring drive that featured RB Derrick Henry accounting for 43 yards. Ultimately, Henry dove into the end zone for a one-yard



#### TEAM STATISTICS

Steelers	Titans
23	15
13-18-72%	5-13-38%
0-0-0%	0-1-0%
362	292
74-4.9	56-5.2
94	82
25-3.8	23-3.6
268	210
0-0	2-10
49-32-3	31-18-0
2-50.0	4-60.5
47.5	39.8
3-83	1-5
1-17	3-43
0-0	3-18
8-69	7-73
2-0	1-0
3	3
3-3	3-3
2-2	1-2
3-5-60%	
2-2-100%	2-2-100%
0	0
3	0
0	3
36:37	23:23
	23 13-18-72% 0-0-0% 362 74-4.9 94 25-3.8 268 0-0 49-32-3 2-50.0 47.5 3-83 1-17 0-0 8-69 2-0 3 3-3 2-2 3-5-60% 2-2-100% 0 3 0

touchdown to make it a one possession game, 27-24. On the following Pittsburgh possession, the Steelers drove from their own nine-yard line to the Tennessee 19-yard line. However, Roethlisberger threw an interception in the end zone to DB Amani Hooker for a touchback. With two and a half minutes remaining in regulation and the Titans trailing by three, Tennessee moved the ball efficiently from their own 25-yard line to the Pittsburgh 28-yard line. With 19 seconds remaining, K Stephen Gostkowski attempted a game-tying 45-yard field goal, but the kick went wide right as Pittsburgh handed Tennessee their first loss of the season, 27-24, SCOPING

SCORING									
	1		2	3	4	Final			
Pittsburgh	7	1	7	3	0	27			
Tennessee	. 0		7 <sup>.</sup>	10	7	24			
TEAM	SCORING	PLAY						TIME	
Steelers	D.Johnson '	11 yd. pa	ass from	B.Roethlist	berger	(C.Boswe	ell kick)	1-5:42	
Steelers	B.Snell 1 ye	d. run (	C.Boswe	ell kick)				2-12:16	
Titans	C.Davis 4	/d. pass	s from R	.Tannehill	(S.Go	stkowski	kick)	2-5:26	
Steelers	C.Boswell	38 yd. F	Field Go	al				2-2:50	
Steelers	D.Johnson	9 yd. pa	ss from I	B.Roethlist	berger	(C.Boswe	ell kick)	2-0:52	
Steelers	C.Boswell	30 yd. F	Field Go	al				3-10:26	
Titans	A.Brown 73	3 yd. pa	ss from l	R.Tannehil	ll (S.G	ostkowsk	i kick)	3-9:36	
Titans	S.Gostkow	ski 51 y	d. Field	Goal				3-2:55	
Titans	D.Henry 1	yd. run	(S.Gost	kowski kic	k)			4-10:13	
						_			

Missed FGs: S. Gostkowski 45WR Attendance: 10.355 Time of Game: 3:06 Weather: 55°, Cloudy, wind NNW 3 mph Referee: Shawn Hochuli

**CLICK TO WATCH** HIGHLIGHTS

STE	STEELERS STARTERS						
OFF	ENS	E	DEFE	NSE			
WR	18	D.Johnson	DT	97	C.Heyward		
LT	78	A.Villanueva	NT	94	T.Alualu		
LG	71	M.Feiler	DE	91	S.Tuitt		
С	53	M.Pouncey	LOLB	90	T.Watt		
RG	66	D.DeCastro	LILB	41	R.Spillane		
RT	76	C.Okorafor	RILB	98	V.Williams		
ΤE	85	E.Ebron	ROLB	48	B.Dupree		
RB	30	J.Conner	LCB	23	J.Haden		
ΤE	11	C.Claypool	FS	39	M.Fitzpatrick		
QB	7	B.Roethlisberger	SS	34	Te.Edmunds		
WR	19	J.Smith-Schuster	RCB	22	S.Nelson		

#### STEELERS INDIVIDUAL STATISTICS

Rushing	Att	Yds	Avg	Lg	TD
J.Conner	20	82	4.1	24	0
A.McFarland	1	6	6.0	6	0
J.Samuels	1	5	5.0	5	0
B.Snell	2	2	1.0	1	1
B.Roethlisberge	er 1	-1	-1.0	-1	0
Total	25	94	3.8	24	1
Passing	Att Cı	mp Yd	s TD	Lg IN	Rt
B.Roethlisberger		32 26	-	28 3	67.4
Total	49	32 26		28 3	67.4
Receiving	No	Yds	Avg	Lg	TD
J.Smith-Schuste	er 9	85	9.4	28	0
D.Johnson	9	80	8.9	14	2
E.Ebron	6	50	8.3	22	0
J.Conner	3	29	9.7	18	0
V.McDonald	2	14	7.0	9	0
R.McCloud	2	12	6.0	9	0
C.Claypool	1	-2	-2.0	-2	0
Total	32	268	8.4	28	2
Interceptions	No	Yds	Avg	Lg	TD
None	NO	105	Aug	-9	10

Leading Tacklers (Press Box Totals) V. Williams 10-9-1; J. Haden 7-4-3; T. Watt 5-4-1

Sacks: V. Williams 1; T. Watt 1 FF: None FR: J None

TITA	NS S	STARTERS					
OFFENSE			DEFENSE				
WR	84	C.Davis	NT	90	D.Jones		
ΤE	81	J.Smith	DT	98	J.Simmons		
LT	70	T.Sambrailo	OLB	99	J.Clowney		
LG	76	R.Saffold	ILB	54	R.Evans		
С	60	B.Jones	ILB	55	J.Brown		
RG	64	N.Davis	OLB	58	H.Landry		
RT	71	D.Kelly	CB	23	T.Smith		
ΤE	85	M.Pruitt	CB	26	K.Fulton		
WR	11	A.Brown	SS	24	K.Vaccaro		
QB	17	R.Tannehill	FS	31	K.Byard		
RB	22	D.Henry	СВ	21	M.Butler		

#### TITANS INDIVIDUAL STATISTICS

Rushing		Att	Yds	Avg		Lg	TD
D.Henry		20	75	3.8		17	1
R.Tannehill		2	5	2.5		4	0
J.McNichols		1	2	2.0		2	0
Total		23	82	3.6		17	1
Passing	Att	Cmp	Yds	TD	Lg	IN	Rt
R.Tannehill	30	18	220	2	73	01	04.9
B.Kern	1	0	0	0	0	0	39.6
Total	31	18	220	2	73	01	01.5
Receiving		No	Yds	Avg		Lg	TD
A.Brown		6	153	25.5		73	1
C.Davis		6	35	5.8		7	1
A.Firkser		2	7	3.5		4	0
D.Henry		2	-3	-1.5		-1	0
A.Humphries		1	19	19.0		19	0
J.Smith		1	9	9.0		9	0
Total		18	220	12.2		73	2
Interceptions		No	Yds	Avg		Lg	TD
D.Cruikshank		1	13	13.0		13	0
J.Brown		1	0	0.0		0	0
A.Hooker		1	0	0.0		0	0
Total		3	18	6.0		13	0

#### Leading Tacklers (Press Box Totals)

J. Brown 8-7-1; M. Butler 8-7-1; K. Byard 6-6-0

Sacks: None FF: J. Clowney 1; V. Beasley 1 FR: None

## NOTES FROM LAST WEEK'S GAME

#### **TEAM NOTES**

- The Titans-Steelers game was the sixth contest in the Super Bowl era—and the eighth overall game in NFL history—matching <u>undefeated</u> <u>teams in Week 7 or later</u>. The most recent instance prior to Sunday occurred in 2015 between the 6-0 Broncos and 6-0 Packers.
- The game was the Titans' first contest of 2020 without any players on their COVID-19 reserve list.
- The Titans were successful scoring touchdowns on both of the offense's red zone possessions. In 2020, they have <u>scored touchdowns on 80.0</u> <u>percent of their trips inside the opponent's 20-yard line</u> (20 of 25).
- The Titans totaled a <u>season-high three interceptions</u>—one each by linebacker Jayon Brown and defensive backs Dane Cruikshank and Amani Hooker. The Titans' three interceptions were the most by the team in a game since they had three interceptions at Cleveland on Sept. 8, 2019.
- The three interceptions in the game were the most by Steelers <u>quarterback Ben Roethlisberger since Nov. 18, 2018</u> at Jacksonville.
- The Titans registered <u>multiple interceptions for the fourth time in six</u> <u>games</u> in 2020.
- The Titans improved their season turnover margin to plus-nine, which leads the NFL.

#### **OLB VIC BEASLEY JR.**

Credited with a <u>forced fumble</u> in the first quarter (recovered by the Steelers) to give him his first forced fumble in 2020 and the 12th of his career.

#### LS BEAU BRINKLEY

Tied Gregg Bingham for eighth place on the franchise's all-time consecutive games played list with his 134th consecutive game.

#### WR A.J. BROWN

- Led the team and tied his career high with 153 receiving yards. He matched the 153 yards he posted at Oakland on Dec. 8, 2019. His six receptions tied for the team lead against the Steelers and tied for the sixth best total of Brown's career.
- Recorded a <u>73-yard touchdown reception</u> in the third quarter. It was the second-longest reception of his career behind a 91-yard score



at Oakland on Dec. 8, 2019. The play gave him four touchdown receptions in 2020 and 12 career touchdown catches.

- Joined Robby Anderson (two) as the <u>only NFL players with multiple</u> touchdown receptions of at least 73 yards since the start of the 2019 season (through Oct. 25).
- Joined Kenny Britt (two) and Nate Washington (two) as the only players in the franchise's "Titans era" (since 1999) with multiple career touchdown receptions of at least 73 yards.
- Registered his <u>third consecutive game with at least one touchdown</u> <u>catch</u>. He is the first Titans player with such a streak since **Rishard Matthews** accomplished the feat in 2016.
- His 153 receiving yards tied for the 10th-highest total by a player in the franchise's "Titans era" (since 1999).
- Recorded his <u>sixth career game with at least 100 receiving yards</u> (first of 2020). He went over the 100-yard mark on a 20-yard grab in the fourth quarter.

#### **ILB JAYON BROWN**

- Intercepted a Ben Roethlisberger pass in the third quarter for his first interception of 2020 on a pass that was deflected by Jeffery Simmons. The play gave Brown three career interceptions.
- Helped cause an interception in the fourth quarter when he defended a pass from Ben Roethlisberger to JuJu Smith-Schuster that was then picked off by Amani Hooker.
- Credited with a <u>team-high and career-high four passes defensed</u> and tied for the team lead with eight tackles.

#### CB MALCOLM BUTLER

Shared the team lead with eight total tackles in the game.

#### **OLB JADEVEON CLOWNEY**

Credited with a forced fumble in the second quarter (recovered by the Steelers) to give him his first forced fumble of 2020 and the 10th forced fumble of his career. He generated four total tackles in the contest.

#### **DB DANE CRUIKSHANK**

- Returned from injured reserve to play in his <u>first game of the season</u>.
- Recorded his <u>first career interception</u>, picking off a **Ben Roethlisberger** pass in the end zone on the final play of the first half.

#### WR COREY DAVIS

- Tied for the team lead with six receptions. He totaled 35 receiving yards with a touchdown.
- Recorded a <u>five-yard touchdown reception</u> in the second quarter. It was his second touchdown reception of 2020 and his eighth career touchdown catch.

#### K STEPHEN GOSTKOWSKI

Made one of two field goal attempts, including a <u>successful field goal</u> from 51 yards. He also made all three extra point attempts.

#### **RB DERRICK HENRY**

- Totaled 20 rushing attempts for 75 yards and one touchdown. He scored on a one-yard plunge in the fourth quarter, reaching the end zone for the seventh time in 2020. He now has 45 career rushing touchdowns, ranking fourth in franchise history.
- Tallied his <u>fourth consecutive game with at least one rushing</u> touchdown.

## NOTES FROM LAST WEEK'S GAME



Reached <u>75 rushing yards for the fifth time in 2020</u> and for the 13th time in his last 15 games.

## <u>S AMANI HOOKER</u>

Registered his <u>second interception of 2020</u> and his second career interception, picking off a **Ben Roethlisberger** pass in the end zone in the fourth quarter.

#### WR ADAM HUMPHRIES

Recorded a <u>19-yard reception</u> during a second-quarter scoring drive.

#### P BRETT KERN

- Established a new <u>franchise record and a career high with a gross</u> <u>punting average of 60.5 yards</u> (minimum requirement of four punts). His four punts went, in order, for 63 yards, 59 yards, 61 yards and 59 yards. He eclipsed the old franchise record of 59.2 yards set by **Greg Montgomery** against Buffalo on Dec. 27, 1992. Kern's net average against Pittsburgh was 39.8 yards with one punt inside the 20.
- His <u>60.5-yard gross average ranked third in the NFL since 1970</u>, trailing only **Andy Lee's** 63.0-yard average for Carolina at Denver on Sept. 8, 2016 and Kansas City's **Tommy Townsend** against New England on Oct. 5, 2020.

#### T TY SAMBRAILO

Recorded his <u>first start in a Titans uniform</u> at left tackle, replacing **Taylor Lewan**, who was placed on injured reserve earlier in the week. Sambrailo notched his first start since 2018 as a member of the Atlanta Falcons and his first start at left tackle since he was a rookie with the Denver Broncos in 2015.

#### **DT JEFFERY SIMMONS**

Deflected a Ben Roethlisberger pass in the third quarter that was subsequently intercepted by linebacker Jayon Brown. It was the second time in 2020 that Simmons tipped a pass that was then intercepted (Sept. 20 vs. Jacksonville). He added three total tackles against the Steelers.

#### **CB TYE SMITH**

Recorded his <u>first start of 2020</u> and his fifth career start.

#### **QB RYAN TANNEHILL**

- Completed 18 of 30 passes for 220 yards with two touchdowns and no interceptions for a passer rating of 104.9. His <u>passer rating reached</u> <u>100 for the fourth time in six games in 2020</u> and for the 12th time in 16 starts with the Titans.
- His two touchdown passes included a five-yarder to Corey Davis in the second quarter and a 73-yarder to A.J. Brown in the third quarter. The latter tied for his fourth-longest career pass and his secondlongest pass in a Titans uniform.
- Registered his 53rd career regular season game with multiple touchdown passes. It was his <u>third consecutive game with multiple</u> <u>touchdown passes</u> and his fifth such outing in six contests in 2020.
- Made his 16th regular season start with the Titans since first appearing in the starting lineup against the Los Angeles Chargers on Oct. 20, 2019. In that span of time, his is 327-of-473 passing (69.1 percent) for 4,188 yards, 37 touchdowns, seven interceptions and a NFL-best passer rating of 116.5 (through afternoon games of Oct. 25). <u>His 116.5</u> <u>passer rating is the best in NFL history by a player in his first 16 starts</u> with a team (starts only), topping the 111.8 passer rating by Kansas City's **Patrick Mahomes** in his first 16 starts from 2017-18.
- Reached <u>160 career touchdown passes</u>.



## SELECT TITANS POSTGAME QUOTES

#### SUNDAY, OCT. 25, 2020

#### HEAD COACH MIKE VRABEL

#### (on if the team's late-game magic ran out today or if the loss was due to falling behind against a good team)

Probably a little bit of both. You know, you certainly can't fall behind. I appreciate the way we fight, but I expected that. We've got to coach and we've got to play better.

#### (on why the team struggled with third-down defense)

Because it hasn't gotten any better. Didn't improve. You know, we'll evaluate what we're doing, who we're doing it with and see how we improve.

#### (on the team starting sow today)

16 plays on the first series, not being able to get off the field on third down, playing some good defense, and then third-and-longs, again, over and over again. Three-and-out, and then another long drive. You can't fall behind against a good football team. Give Pittsburgh a lot of credit, this was clearly the best team we've played to this point, and if we didn't play our best, we

were going to lose.

## (on the defense playing better in the second half and what was different)

Played better, got some stops, got some turnovers, tipped a couple passes and caught them.

## (on if adjustments were made for quarterback Ryan Tannehill to be max protected and to get rid of the ball quicker)

Yeah, I think that that's always something you're conscious of is the ability to protect the quarterback, and I think that's good defense, and we have to continue to try to find ways to protect Ryan (Tannehill) and get the ball off, not throw it into traffic or feel like he's under duress every single time.

(on if not generating enough of a pass rush is frustrating to watch) Losing is difficult to watch. When we win a football game we'll coach them, and when we lose we've got to fix things, and that's what happened today. We weren't very good in all three phases, special teams, too many mistakes, uncharacteristic of our team in all three phases.

#### (on the thought process behind running a lot on first down and if that

GAME PREVIEW

## SELECT TITANS POSTGAME QUOTES

#### becomes predictable)

Yeah, well, there's a lot of times that we like the call and that's kind of the thought process is seeing what we can do and try to take advantage of the game and slow the game down a little bit, be able to get back into it with the run. We had some positive plays and then some ones that we certainly would like to have back and be more efficient.

## (on what happened up front that caused Ryan Tannehill to face a lot of pressure)

Either we didn't block them good enough or long enough, or we didn't get open quick enough. We'll take a look at the film and be able to kind of tell you, but our guys fought. I'm proud of their effort. In the end it just wasn't enough.

#### (on his confidence level in kicker Stephen Gostkowski)

Confident that he'll make the next one. It's unfortunate. I fully expected him to make it, he expected to make it, and it didn't turn out that way. We all have a lot to improve on, starting with me, and then going all the way down to the coaching staff and the players.

#### (on the intentional grounding penalty and 'what has to happen there')

What has to happen? I would say that that's probably the – that's the one call that they tell us there's a lot of leeway. Sometimes it gets called and sometimes it doesn't. Officials thought that the quarterback was either under duress, still inside the pocket, and there wasn't a receiver in the area. That's why they threw it.

## (on if there was a potential late hit on Ryan Tannehill on the intentional grounding call)

Late? I mean, late? I don't know what late is anymore. I think I was looking at full body weight, and it looked like the player slid off to the side from the quick replay I got.

#### (on the punt fake where the ball was snapped low)

Looked like a low snap and the punter threw the ball down the field in my eyes.

#### **QUARTERBACK RYAN TANNEHILL**

## (on what it's like to make a comeback in the fourth quarter but lose the game)

Yeah, it's tough. We put ourselves in a position to have a chance to tie it up there, but really it just comes down to earlier in the game. We didn't do enough offensively. The defense played huge for us in the second half, kept us in it. But offensively we didn't do nearly what we expect to do. Got to give them credit. They did a good job, but we didn't come out and execute and it starts with me. So, got to come to work this week and clean things up, be ready to go next week.

#### (on the intentional grounding penalty and if he felt there was a possible late hit on the play)

Yeah, we tried to get A.J. (Brown) down the field. The guy kind of grabbed him at the line. I was trying to come back inside, find another option. Felt (Cameron) Heyward come in off the edge. Didn't want to take a sack there. Tried to throw it over CD (Corey Davis)'s head in his general direction. He was coming in, but I thought the ball was over his head and close enough to him to not get a call, but they called it, so that's the way it goes.

## (on what changed in the fourth quarter after finding a rhythm with the receivers)

Yeah, we let them get off and running early in the game. We weren't moving the ball efficiently. We got ourselves in long-yardage situations. They were doing a good job of being disruptive. But really, we had some opportunities there and just didn't execute well enough. So, like I said, got to give them credit for what they did earlier in the game, but we expect to come out and play better earlier in the game, that we were not in that situation.

#### (on what was hindering the offense in the first half)

It was a little bit of everything. We had some penalties, some inefficient plays, some plays where I could have been better. It was really all the way around. It just wasn't a clean half. Just couldn't get it going. Proud of the way our guys battled back into it in the second half, but really it comes down to the first half. You play a good team like Pittsburgh and basically spot them 21 points or whatever we did, you're going to be in a tough situation. So, we

have to be cleaner earlier in the game.

## (on if mistakes are magnified in a loss rather than in a win)

I don't know. I think that we've got guys that want to get better and take a real look at what we did wrong. I think we have a lot more on this tape than some of our other tape that we can do better, so there's definitely going to be a critical eye on this game. We'll watch it as a team, as a group, and like I said there's a lot of things that we can get better and we'll be able to take a look at that and be able to have an opportunity to clean it up throughout this week.

#### (on if he noticed a difference without tackle Taylor Lewan)

No, I think Ty (Sambrailo) stepped in and did a good job for us. Obviously, we'll have to go back and look at the tape, but it wasn't like I was getting consistent pressure from my left side or anything like that. So, I have a lot of confidence in Ty (Sambrailo) and look forward to having him in the lineup and continuing to come through.

## (on running the ball consistently on first down and the thought process behind that)

We just came in and played our game. We have a lot of confidence in what we do. Obviously, we want to establish the run in every game that we play. It's no secret. Obviously, we had – I have a lot of respect for their defense and what they can do, but we did end up running the ball and gaining some yards once we executed and blocked them. So, really just comes down to executing earlier in the game and being more efficient.

#### (on the feeling when the potential game-tying kick is missed)

Yeah, it's a gut punch. Obviously, we didn't play well early in the game, but we battled back and guys never stopped believing. Defense made some huge plays with the interceptions. Gave us opportunity. We were able to score some points and put ourselves in position there to tie it up with the field goal at the end. So proud of the way our guys battled. It was a gut punch to see that kick go wide right. I had a ton of confidence going out there that he was going to nail that kick. Unfortunately, obviously it was a little bit wide. But it doesn't come down to him. It's a lot that I can do better and we can do better as an offense throughout the games so we're not in that situation at the end.

#### (on being pressured and if that caused some of his passes to go high)

Yeah, I knew I was going to have to get the ball out coming in. A lot of respect for these guys. Obviously believed in my offensive line. But the reality of the situation is they've got a good front and I have to be able to quickly go through your progressions and get the ball out. So, I've got to be better in putting the ball in the right spot and giving our guys a chance to make plays down the field.

(on playing better in the second half and if that helps to ease the loss) Yeah, I mean we – at the end of the second quarter there just about everything that could go wrong did. We didn't execute in any phase of the game right there, except for making the pick to stop the onslaught there at the last play. But there's so much that we can clean up as a team, starting with the offense, and what we can do there and in the first half. But like I said, I'm proud of the way our guys battled back in the second half, there was no flinch. Obviously we didn't feel good about where we were at, we knew we were going to have to come out and play better, but there was no flinch, our guys kept believing, we just knew we had to get it going a little bit and we were able to do that in the second half and then put ourselves three at the end to tie it up.

#### **RUNNING BACK DERRICK HENRY**

(on what Pittsburgh was showing that slowed the offense down early) They've just got a really good front. They had momentum early. We couldn't get anything going, and they have a big – just up in front, and they were just causing disruption as far as trying to make plays. They did a good job.

#### (on the difficulty of seeing the game-tying kick go wide)

I mean, there was plenty of times in the game where we shot ourselves in the foot. We just came up short, didn't make all the reads. Got to play better in that situation. But it can go throughout the game and we could have done a lot of things better to not put ourselves in that situation.

## SELECT TITANS POSTGAME QUOTES

Yeah, definitely can't do those types of things against a team like that. They're a great team. I feel like we did a lot of good things to put ourselves back in the game, a lot of things that we need to improve on all around as a whole team, but all the things that we did, there's definitely a lot of room for improvement, and I'm sure we'll take those things, address them and just get better this week coming up.

#### (on if he noticed a difference without tackle Taylor Lewan)

Like I said earlier this week with Taylor (Lewan), he's a big part of what we did. He did a very good job at his position, but next guy up. Ty (Sambrailo) has been doing a good job. He came in there like he came in last week. We've just got to play better. That's all it is. We've just got to play better.

#### (on the mindset of the team at halftime)

We knew that wasn't us the first half, the type of game we played in the first half, and then it was time for us to battle back, show what type of resiliency we have, what time of team we are, not going to lay down and quit, going to fight back and give ourselves a great chance at the end.

## (on what was happening that caused him to get hit in the backfield by Steelers LB T.J. Watt)

I think he was just stepping inside. He's a great player. He did a good job. They were making plays, and sometimes it happens like that in a game. But overall, we just have to be better.

#### (on if today's game gives him confidence that the Titans can go toeto-toe with the best teams in the NFL despite not producing the team's best outing)

Yeah, definitely. Like I said before, we just can't give a team like that that big of a lead in the beginning. But you can't question the heart of this team, the way we fight back.

#### SAFETY KEVIN BYARD

#### (on today's game)

Obviously, I'm very proud of our team by the way we fought back, obviously. But at the end of the day we can't spot a great team, a good team that's probably going to be in the playoffs, we can't spot them 27 points at halftime. As a defense, I love the resilience in the second half. We didn't give up any points. But at the end of the day our third-down defense and red zone defense has to be better if we're going to continue to win games.

#### (on how the third-down defense can improve)

It starts everywhere, honestly. It starts with communication, it starts with the coverage, the rush. Everything has to be coordinated, because I don't think that we're really – we're not as detailed as we need to be, whether it's third-and-short, third-and-medium, or third-and-long, we're giving up all the varieties. So, we have to be better and we have to go watch this film and continue to correct those things. It comes down to pride, honestly, I think it comes down to pride and taking pride that we have to be better on third down.

#### (on what Pittsburgh did to exploit matchups)

I think we had a great gameplan. Obviously, we worked on the gameplan. It was a couple times where I just didn't think we challenged them good enough, especially on the third-and-longs, we were letting guys run free. But we have to be better. Obviously, I still have to watch the film to see every little detail about everything, but we just have to be better if we're going to win any type of ball games, especially against a good team.

#### (on what the defense did better in the second half to get off of the field on third down)

Obviously just communication, anticipating different things. Obviously in the beginning of the game, teams are doing different things, you're getting from the sidelines, you're getting adjustments. I think we got some great adjustments in the second half. But like I said, it's a pride thing. It's about going into halftime saying that we have to be better. We played a terrible first half, forget about it. We're going to come out here and we're going to be very critical of ourselves when it comes to effort, details in everything single thing. But like I said, we're a resilient bunch. That's just who we are. But at the end of the day, to spot a team 27 points in the first half, you can do that against teams that aren't that good, but when you're going against a team, a playoff team – it's not going to happen.

#### (on the importance of starting quick and not needing to have lategame comebacks which runs the risk of failure)

That's what it's all about. That's the story of the Titans right now. We're not starting fast enough on defense. It's kind of like we're anticipating or expecting the offense to always pull – dig us out of a hole and that can't be the mentality. That definitely can't be the mentality going forward. Our offense, I think they did a great job in the second half by getting points for us, but we just have to be better in the first half. It's all – we preached consistency this week and we were consistent in the second half, but in the first half it was the total opposite.

## (on talking about correcting the third-down defense each week but those corrections not being reflected in-game)

Obviously if I can turn that switch and be able to be great on third downs every week, I would do it. But it takes all of us. It takes, from top to bottom, it takes every single one of us doing everything that we possibly can do to be better at it. I've been saying it before, but it's a pride thing, honestly. You have to take pride on third downs, especially third-and-longs when we have a good percentage of actually getting off the field, to get off the field, and it's just the bottom line. We have to continue to watch the film. But we have to be better, have to be a pride deal.

#### (on turnovers helping to balance out third-down difficulties)

Most definitely. The turnovers came in crucial times of the game. We actually should have had more turnovers. Had a couple tips that we weren't able to get to, fumbles and different things like that, but we have been doing a great job of getting turnovers. But it's those third downs, that red zone defense. It's almost like a broken record, but we have to be better.

#### (on if third-down struggles snowball at a certain point)

No, I wouldn't say it snowballs. Obviously in certain situations when you have third-and-shorts, the percentages go up to the offense. When we get in third-and-medium, third-and-longs, we have to be better at communication, we have to be better at coordinating every single thing that we're doing and really just challenging guys. Challenging them and taking pride in it and say, 'Hey, no matter what happens,' and just be better in situations, but understanding – while we're watching film through the week – understanding what we're going to get, what offenses are trying to do to us. We just have to be more detailed.

#### (on what the team can learn from today's game)

Every game is a learning process for us. At the end of the day, we're still 5-1. The group is obviously not falling through. We still played good football up until this point. But like I said, it's a game that we learn from. Obviously, we know that we're a resilient team and we can come back from a big deficit. But it's the consistency. That has to be the learning process that has to be continued to progress throughout the season. Watching that second half and seeing how we were fighting, see the effort, see everything that we were doing, and watching the first half as well, and being critical and say, 'How do we play how we played in the second half, throughout the entire game?' That's going to be the key, especially on defense.

#### WIDE RECEIVER A.J. BROWN

#### (on the differences between the two halves)

In the second half we just started playing better. It's tough. You can't spot a really good team 27 points, but definitely we just started playing better. We started executing better and defense started helping us out and we got the ball rolling.

#### (on if he was to shift momentum with his touchdown)

I think we were just needing a big play. I think that fast track, that score kind of gave us some boost. You know, that's what we needed.

#### (on if a loss like this is an opportunity to improve)

Most definitely, regardless if we were winning every game. If we would have won today? There's still something always to improve on. Again, a loss, it kind of magnifies what we didn't do well, so I think moving forward, I think there's a lot to kind of help us, to be honest. You know, when you're winning, sometimes you sweep a lot of stuff under the rug. A lot of stuff goes unnoticed because you're winning. I think we came out, we played better in the second half. We've just got to play better the whole game, be more consistent.

## (on if the offense does more to help the team win when the defense is struggling)

## SELECT TITANS POSTGAME QUOTES

We try to focus on us, and we try to let them do them. We don't try to get caught up in all of that. I mean, we try to do our job whenever we're on the field. They got to play just like us, so we got to hold our own just like they've got to hold their own. We don't get caught up in offense defense. Whenever we are out there, we're expect to score every drive. We're that confident in our offense that we can score every drive that we play. That's our mindset. It's not about that defense stuff.

#### (on if today's game was a measuring stick between the teams and how the Titans compare to the Steelers)

I mean, we're a play away. We're a play away. In this league, you've just got to keep playing. You've got to keep fighting. Regardless of the game, you don't know who is going to win. Regardless of what the stats say, 5-0, 0-5. It don't matter. We're in the NFL. These guys are really good. We're good. It's the competitive edge, the details that's going to show up every time and give the winning edge. Comparing? I think we're close. I think we've got to clean up some stuff of course, but it's still early in the year. We don't try to get caught up into 5-0 and all that stuff, like undefeated. We're just trying to win. 1-0 every week, you know. That's my mindset. That's our mindset, and today we fell short but it was a play away. That's a really good team, like I said. You cannot spot a good team 27 points and expect to win. This is not a video game, you know? I think we're OK. We're going to go back and we're going to get to work. Hammer out the details and we're going to know.

#### **GUARD RODGER SAFFOLD III**

#### (on playing from behind)

Absolutely, I think we needed to have a better since of urgency when starting in the beginning of the game. We need to be able to handle adversity while it's happening so that we can be able to make corrections on the field, on the sideline, be able to produce. We weren't able to that. I didn't really think the guy's minds were out of it, which is why we came out with so much vigor in the second half. Just little things, little things came to get us today I think it was really just kind of like a culture shock to the team, because we realize like, 'Hey, we can fight to the end and give ourselves a chance to win, but we need to be the better right from the start and continue to put the peddle to the metal so that we don't put ourselves in these situations.' Only thing that I know to do is to go back to work. I think that is what the rest of the team thinks, and I am excited to see how this team responds next week.

#### (on if the team rallying back in the second half is a positive takeaway)

Absolutely. You don't want to completely make the entire game negative. I think we need to take a really good detailed look at the film, and see where it was, see if it's just more of a, 'Hey, we need to play more cohesively as a group in each one of our phases to be able to stop them on third down, be able to produce longer drives,' and then just play really sound, sound defense and offense and special teams.'

#### KICKER STEPHEN GOSTKOWSKI

#### (on the field goal attempt in the fourth quarter)

I had an opportunity to tie the game up. I felt pretty good all game, and came out there and it went right down the middle and faded to the right. I'll have to look at it. Just very disappointed to let the team down like that. I was confident going out there but didn't get it done. Just not very good right now.

#### **DEFENSIVE BACK AMANI HOOKER**

#### (on spotting Pittsburgh points early in the game)

They're a great team. We have got to come out and come out firing fast. We can't come out slow on a great team like that because they will take advantage of it. I love the way that we fought back though in the second half, brought it back as a defense. They only scored, I think, three points so we've just got to come back this week and keep improving.

#### (on what the Titans did differently in the second half defensively)

Honestly, guys were playing hard and fighting. We could have gave up and didn't care, but guys were still flying around and still trying to make plays and played until the end.

#### (on his interception in the end zone)

Jayon (Brown), he played great defense. He punched right through his

hands, tipped the ball up, and we're always taught run to the ball and that's we what did. If I didn't get it, KB (Kevin Byard) would have got it. So, we got that, just try to help the offense get a drive going and hopefully win the game, but we didn't. But at the end of the day, we have to come back this week.

#### **DEFENSIVE TACKLE JEFFERY SIMMONS**

#### (on playing from behind)

We know especially as a defense, we know we never know how the game will to go, but at the same time, the defense has to start fast. We got to come out and stop whatever they give. We knew Ben (Roethlisberger) was going to get the ball out fast. Playing defensive line, we have to help the corners out. Everybody has to help each other out. We've got to help them boys out by just getting our hands up and stuff like that with the tipped passes. Overall, we've just got to start faster.

#### (on getting into rhythm in the second half)

We just settled down and started playing our ball. Just settled down and played Titans football, played Titans defense. They only scored three points in the second half. But the thing is we can't start off slow especially against a good team like the Steelers. We can't start off slow. We have just got to attack from the first drive to the end. Like we played the second half, that should be our identity.

# (on the play he tipped the ball and it was intercepted by linebacker Jayon Brown)

That's just what I was saying earlier. We know that the ball is coming out fast and we know that he has a low release. Once we get our hands up, we can make plays. It was there more than that. We had a couple of tipped balls today and that just shows that if we do the right things and we do little things like that, just by getting our hands up, you never know when that time will come to affect the play. I've been saying you never know when your time will come to make that play. If you just do the little things all the time, or just try to practice getting your hands up, you never know what might happen.

#### LINEBACKER JAYON BROWN

#### (on the slow start in today's game)

With a good team like the Steelers are, you can't have the start to the game that we did. We had a good fight to get ourselves back in the game and ended up coming up short, but credit to those guys and Big Ben (Roethlisberger) and that offense and the defense for doing their jobs and ultimately getting the win.

#### (on some of the things that ail the Titans defense on third down)

Just got to do better tackling and covering and getting a better rush on the quarterback and making plays on third down. It's pretty detrimental to our team when we can't get off the field on third downs, and the Steelers did a really good job with taking advantage of that today.

#### (on if the defense and outside linebackers coach playcaller Shane Bowen are on the same page or if it's a work in progress)

Definitely on the same page. Just have to make the plays when they present themselves, and as of today, we had a really good second half as a team to help give us a chance to win the game. But we can't, against really good teams like the Steelers are, we cannot perform how we did today and be on the field and keep on letting them convert third downs. We have to be better, but shoutout to them again on taking advantage of us not being able to get them off the field on third down.

# (on how he felt the momentum shift in the Titans' favor late in the second half)

I think when they came out, they got some points on us, and then it started with a good offensive drive, and I think we got some turnovers I believe and just one thing led to another. But it started with us making plays defensively, and then the offense got rolling and put up points. We had a shot and we took it, and we have a really good football team and we didn't display that today. We ended up losing the game, but the Steelers came out today and they got the victory. We have to perform better overall as a team, especially defensively, getting off the field on third downs and making more turnovers to set our offense up in field position. We'll watch the film and get these corrections and move on to next week.

## **EVP/GENERAL MANAGER JON ROBINSON**

Video: Titans GM Jon Robinson on Social Justice

Video: Titans All Access recaps the 2020 NFL Draft

Video: Jon Robinson from the 2020 NFL Scouting Combine

<u>Video: Jaimie Robinson's Work with Diabetes</u> <u>Nonprofit JDRF</u>

JDRF Event a Success, with Help of Titans GM Jon Robinson

**Jon Robinson** was hired as Titans general manager on Jan. 14, 2016 after spending two years as director of player personnel for the Tampa Bay Buccaneers. Nearly one year later, on Jan. 5, 2017, he was promoted to executive vice president/general manager.

In his first four years on the job, the Titans finished with four consecutive 9-7 seasons. It marked the first time the organization produced at least four consecutive winning seasons since a seven-year run of winning records from 1987–1993. The Titans were one of four NFL teams to accomplish the feat from 2016–2019, joining New England, Seattle and Kansas City.

Robinson became only the second general manager in franchise history whose first four teams finished above the .500 mark, joining **Mike Holovak** (1989-92).

Robinson's work helped the team go from three wins in the season prior to his arrival (2015) to a divisional round playoff finish following the 2017 campaign. He became the fifth general manager in franchise history to have the team in the playoffs within his first two full seasons.

Then, in 2019, the team he constructed advanced to the AFC Championship game. It was the organization's first appearance in the conference title game in 17 seasons (2002).

When the Titans took the field for the 2019 postseason, only seven players remained on the 53-man roster from prior to Robinson's arrival—a turnover rate of 87 percent. That included 23 free agents, 18 draft picks, four players acquired via trade and one waiver pickup. An additional six players he acquired (four free agents, one draft pick and one waiver claim) ended 2019 on injured reserve.

The 2020 NFL Draft was Robinson's fifth draft as general manager. In those five drafts, he selected 35 total players, and 21 of those players remained with the club at the beginning of training camp in 2020. During that same time period (as of July 28, 2020), he engineered 20 trades and made 11 waiver claims.

**2020:** Prior to the 2020 free agent signing period, the Titans reached an agreement on a multi-year contract to keep quarterback **Ryan Tannehill** in Tennessee. The Titans also re-signed tackle **Dennis Kelly**, among others.

After initially placing the franchise tag on running back **Derrick Henry**, the Titans and Henry were able to come to an agreement on a multi-year contract extension in July 2020.

Robinson also led the acquisition of unrestricted free agent outside linebacker Vic Beasley from the Atlanta Falcons. The former first-round



The Titans used their first-round pick in 2018 on Rashaan Evans.

pick spent his first five NFL seasons (2015-19) in Atlanta, capping his tenure there with eight sacks in 2019. He led the NFL with 15.5 sacks in 2016, and from his rookie season through 2019, he ranked 16th in the NFL in sacks by edge rushers (outside linebackers and defensive ends).

Robinson patiently waited to add two more significant free agents just prior to the beginning of the 2020 regular season, picking up kicker **Stephen Gostkowski** and outside linebacker **Jadeveon Clowney** during the first week of September. Gostkowski earned four Pro Bowl berths and three Super Bowl rings during 14 seasons with the Patriots, becoming the team's all-time leading scorer (1,775 points). Through 2019, he was the NFL's fifth-most accurate kicker in history (374 of 428). Clowney, a three-time Pro Bowl selection, joined **Aaron Donald** and **Chandler Jones** as the only NFL players with at least 60 tackles for loss, eight forced fumbles and 150 quarterback pressures from 2016 through 2019.

In the 2020 NFL Draft, the Titans had six total picks. The first of those was Georgia tackle **Isaiah Wilson** (first round, 29th overall), followed by Louisiana State cornerback **Kristian Fulton** (second round, 61st overall) and Appalachian State running back **Darrynton Evans** (third round, 93rd overall) in the first three rounds.

**2019:** Near the beginning of the 2019 free agent signing period, Robinson worked quickly to add several veterans from other teams who played key roles in 2019: Buccaneers wide receiver **Adam Humphries**, Rams guard **Rodger Saffold** and Tannehill in a trade with the Dolphins. Robinson also worked to re-sign starting safety **Kenny Vaccaro** and punter **Brett Kern**.

Then, in the 2019 NFL Draft, Robinson directed the selection of six total players, including Mississippi State defensive lineman **Jeffery Simmons** in the first round (19th overall), Ole Miss wide receiver **A.J. Brown** in the second round (51st overall) and Charlotte offensive lineman **Nate Davis** in the third round (82nd overall).

Tannehill, who proved to be one of the NFL's top acquisitions of 2019, started every game after Week 6, leading the team into the playoffs. He led the NFL and set franchise records with a 117.5 passer rating and a 9.6-yard passing average. In addition to being named to his first Pro Bowl, he earned Associated Press Comeback Player of the Year honors.

As a rookie, Brown led the Titans in every major receiving category. Among all rookies in 2019, he ranked first in receiving yards (1,051), tied for the rookie lead in touchdown receptions (eight) and placed fifth in receptions (52). Among all NFL players in 2019—rookies and veterans— Brown finished second in receiving average (20.2), behind only the Los Angeles Chargers' **Mike Williams** (20.4).

**2018:** The Titans' 2018 free agent class included Pro Bowl cornerback **Malcolm Butler**. In his first two seasons in Tennessee, Butler played in 25 games (20 starts) and totaled five interceptions. In early August, the Titans signed Vaccaro, who went on to start 13 games his first season in Tennessee and all 16 games in 2019.

Robinson's 2018 draft class was comprised of four players after he used multiple trades to go up and get his targets. It included first-round linebacker **Rashaan Evans** from Alabama (22nd overall pick) and second-round outside linebacker **Harold Landry III** from Boston College (41st overall). Evans started all 16 games in 2019 and led the team with 139 tackles. Landry appeared in 31 games (19 starts) in his first two seasons, and his 13.5 sacks from 2018–2019 (nine in 2019) ranked first on the team.

**2017:** During the 2017 offseason, Robinson used free agency to address needs on defense and special teams. Most notably, he spearheaded deals for cornerback **Logan Ryan** (New England) and special teams contributor and 2017 Pro Bowler **Brynden Trawick** (Oakland).

In the 2017 NFL Draft, Robinson spent first-round picks on wide receiver **Corey Davis** (fifth overall) and cornerback **Adoree' Jackson** (18th overall). It marked the first time the franchise had a pair of first-round draft selections since 1987. The Titans' 2017 draft haul also featured tight end **Jonnu Smith** in the third round and linebacker **Jayon Brown** in the fifth round.

The 2017 Titans advanced to the playoffs for the first time since 2008. Robinson became the fifth general manager in franchise history to have the team in the postseason within his first two full seasons.

**2016:** In his first year as an NFL general manager, Robinson's leadership and decision-making helped the Titans triple their win total from the previous season, finishing 9-7 in 2016 after a 3-13 finish in 2015. The sixwin improvement tied for the most in franchise history (1967 and 1974) and doubled the previous club benchmark for the most wins in the first year

**STATISTICS** 

TITANS FOOTBALL ADMINISTRATION/ PLAYER PERSONNEL STAFF

Jon Robinson	Executive Vice President/General Manager
	Vice President of Football Administration
	Vice President of Player Personnel
	Director of Player Personnel
	Director of Pro Scouting
	Director of College Scouting
Kevin Turks	Assistant Director of Pro Scouting
Jay Thomas	Personnel Analyst
Mike Boni	National Scout
Dale Thompson	National Scout
Brandon Taylor	
Casey Callahan	
Patrick Callaway	
T.J. Earley	
Tom Roth	
Wes Slay	
	Scouting Coordinator
Patrick Woo	Scouting Coordinator
Matt Miller	Scouting Assistant
Blaise Tavlor	Scouting Assistant
	Executive Assistant to EVP & General Manager/
	Football Administration Coordinator
	- Consult Administration Cool dillator

under a new general manager (three by Bum Phillips in 1975).

Within the first four months at his post, Robinson pulled the trigger on several key personnel decisions. On March 9, 2016, he made his first major acquisition, swapping fourth-round draft picks with the Philadelphia Eagles in exchange for running back **DeMarco Murray**. The trade provided major dividends in 2016, as Murray led the AFC and ranked third in the NFL with 1,287 rushing yards.

Around the same time, Robinson began to work the free agent market. Center **Ben Jones** and wide receiver **Rishard Matthews** highlighted the haul, and both were instrumental in helping to transform the Titans offense into the 11th-ranked unit in the NFL.

On April 14, 2016, two weeks before the NFL Draft, Robinson and the Titans dealt the first overall pick to the Los Angeles Rams in one of the biggest trades in recent NFL history. The Titans gave up the No. 1 pick and a fourth-rounder in order to receive the 15th overall pick, two second-rounders and a third-rounder in 2016, plus the Rams' first- and third-round picks in 2017. From 1990–2015, there were seven trades involving the No. 1 overall pick, but this was the first since 2004, when the San Diego Chargers selected **Eli Manning** with the first pick and dealt his rights to the New York Giants.

The Titans had their hands at one point or another on 17 selections in the 2016 draft due to five different trades (including one trade in 2015), and in the end, they ended up with a class of 10 players, including four of the top 45 picks. Robinson swung a draft-day trade with the Cleveland Browns to move back up to the eighth slot to choose Michigan State tackle **Jack Conklin**.

All 10 members of Robinson's first draft class played in at least one game in 2016. They accumulated a total of 110 games played and 38 starts, including 16 starts at right tackle by Conklin. The eighth-overall pick capped his successful rookie campaign by being named first-team All-Pro by Associated Press.

Henry, a second-rounder in 2016, led the Titans in rushing every season from 2017 through 2019. In 2019, he won the NFL's rushing crown with 1,540 yards and tied for the NFL lead with 16 rushing touchdowns.

Third-round safety **Kevin Byard** earned first-team All-Pro honors in his second campaign. He led the NFL from 2017–2019 with 17 total interceptions also was named to the Pro Bowl in 2017.

**PRIOR HISTORY:** Robinson arrived in Tennessee with a wide range of experience from working his way up on the personnel side of the NFL. From 2014–2015, he served as director of player personnel for the Buccaneers

and oversaw both college and pro departments as the team rebuilt its roster. The 2015 Buccaneers draft class made a significant impact, including four rookie starters: quarterback **Jameis Winston**, tackle **Donovan Smith**, guard **Ali Marpet** and linebacker **Kwon Alexander**.

Prior to joining Tampa Bay, Robinson spent 12 years with the New England Patriots, including his last five years (2009-13) as the director of college scouting. In the five years heading up their college scouting, the Patriots added a number of key components to their roster that won the Super Bowl in 2014, including wide receiver **Julian Edelman**, defensive back **Devin McCourty**, tight end **Rob Gronkowski**, tackle **Nate Solder** and defensive end **Chandler Jones**. He joined the Patriots as an area scout in 2002, a role he served for four seasons. Robinson then spent two years (2006-07) as a regional scout, before being promoted to assistant director of college scouting in 2008 and then director of college scouting in 2009. In his time scouting for the Patriots the team won 10 division titles, four conference titles and two Super Bowls (2003, 2004).

Robinson played three years at Southeast Missouri State as a defensive lineman after starting his college career at the Air Force Academy. Following his college career as a player, he spent one season (1998) coaching at his alma mater and three years (1999-2001) coaching at Nicholls State.

A native of Union City, Tenn., Robinson and his wife, Jaimie, have two daughters, Taylor and Bailey.

#### JON ROBINSON'S BACKGROUND:

2017-20:	Tennessee Titans - Executive Vice President/General Manager
2016:	Tennessee Titans - General Manager
2014-15:	Tampa Bay Buccaneers - Director of Player Personnel
2009-13:	New England Patriots - Director of College Scouting
2008:	New England Patriots - Assistant Director of College Scouting
2006-07:	New England Patriots - Regional Scout
2002-05:	New England Patriots - Area Scout
1999-01:	Nicholls State - Assistant Coach
4000.	Couth a set Missouri State Assistant Cooch

**1998:** Southeast Missouri State - Assistant Coach

#### FOUR WINNING SEASONS

**Jon Robinson** constructed a roster that produced four consecutive winning seasons in Robinson's first four years on the job. The club went 9-7 in 2016, 2017, 2018 and 2019 with postseason berths following the 2017 and 2019 campaigns.

Robinson became only the second general manager in franchise history whose first four teams finished above the .500 mark, joining **Mike Holovak** (1989-92).

Most winning seasons in a general manager's first four seasons, franchise history:

	1st 4 Seasons	Seasons	4	-Year	Total	
New GM	(or fewer)	Over .500	W	L	Т	Pct
Mike Holovak	1989-92	4	39	25	0	.609
Jon Robinson	2016-19	4	36	28	0	.563
Bum Phillips	1975-78	3	33	25	0	.569
Don Suman	1961-62 (2)	2	21	6	1	.768
Mike Reinfeldt	2007-10	2	37	27	0	.578
Don Klosterma	n 1966-69	1	25	28	3	.473
Frank "Pop" Ivy	/ 1963 (1)	0	6	8	0	.429
Floyd Reese	1994-97	0	25	39	0	.390
Sid Gillman	1973-74 (2)	0	8	20	0	.286
Carroll Martin	1964-65 (2)	0	8	20	0	.286
Ruston Webste	er 2012-15	0	18	46	0	.281
Ladd Herzeg	1981-84	0	13	44	0	.228
John Breen	1971-72 (2)	0	5	22	1	.196

## ROBINSON TO THE PLAYOFFS IN YEAR 2

In January 2016, Titans controlling owner Amy Adams Strunk hired general manager Jon Robinson, who helped turn the Titans into a playoff team by his second season.

Robinson became the fifth general manager in franchise history to have the team in the playoffs within his first two full seasons.

Titans/Oilers general managers in the playoffs within their first two full seasons:

Head Coach	First Full Season as General Manager	Postse in First
Jon Robinson	2016	201
Mike Reinfeldt	2007	2007, 20
Mike Holovak	1989	1989, 19
Don Klosterman	1966	196
Don Suman	1961	1961, 196

# EAM NOTES

G Rodger Saffold

Free Agents Signed

WR Michael Campanaro LB Will Compton

**CB** Malcolm Butler

**QB** Blaine Gabbert

**RB** Dion Lewis

S Kendrick Lewis

DL Bennie Logan

**G** Kevin Pamphile

S Kenny Vaccaro

WR Nick Williams

OL Xavier Su'a-Filo

**DL Brent Urban** 

Free Agents Signed

**DB** Ibraheim Campbell

OLB Vic Beasley Jr.

#### 2019

Free Agents Signed Former Team WR Adam Humphries Tampa Bay L.A. Rams Baltimore **OLB** Cameron Wake Miami

Free Agents Lost TE Luke Stocker G Quinton Spain

#### 2018

New Team

Atlanta

Buffalo

Former Team
New England
Baltimore
Washington
Arizona
New England
Baltimore
Kansas City
Tampa Bay
Houston
New Orleans
Atlanta

GAME PREVIEW

eason Berths **Two Seasons** 17 (Year 2) 08 (Years 1 & 2) 90 (Years 1 & 2) 67 (Year 2) 62 (Years 1 & 2)

#### FREE AGENCY UNDER ROBINSON

#### 2020

Former Team

L.A. Chargers

Atlanta

Atlanta

Houston

Buffalo

Atlanta

New Team

N.Y. Giants

Las Vegas

Minnesota

Cincinnati

L.A. Chargers

Cleveland

Green Bay



Free Agents Lost New Team **DB** Curtis Riley N.Y. Giants QB Brandon Weeden Houston LB Avery Williamson N.Y. Jets G/C Brian Schwenke New England WR Eric Decker New England

#### 2017

Free Agents Signed	Former Team
LB Daren Bates	Oakland
S Johnathan Cyprien	Jacksonville
WR Eric Decker	N.Y. Jets
CB Demontre Hurst	Chicago
OL Tim Lelito	New Orleans
CB Logan Ryan	New England
S Brynden Trawick	Oakland
OLB Erik Walden	Indianapolis
KR/WR Eric Weems	Atlanta
NT Sylvester Williams	Denver
Free Agents Lost	New Team

New Team T/G Byron Bell Dallas CB Valentino Blake N.Y. Giants TE Anthony Fasano Miami C/G Brian Schwenke Indianapolis (later re-signed in Tennessee) LB Sean Spence Indianapolis G Chance Warmack Philadelphia WR Kendall Wright Chicago

#### 2016

- Free Agents Signed Former Team Miami **CB Brice McCain** C Ben Jones Houston QB Matt Cassel Dallas WR Rishard Matthews Miami LB Sean Spence Pittsburgh **CB** Valentino Blake Pittsburgh S Rashad Johnson Arizona Free Agents Lost New Team
- LB Zach Brown Buffalo LB Steven Johnson Pittsburgh **OL Joe Loonev** Dallas CB Coty Sensabaugh Los Angeles

1

## JON ROBINSON'S DRAFT CLASSES

Bold = currently on the Titans roster, practice squad or reserve lists

2020							
Rd. Pick Player Pos. College							
1	29	Isaiah Wilson	Т	Georgia			
2	61	Kristian Fulton	СВ	Louisiana State			
3	93	Darrynton Evans	RB	Appalachian State			
5	174	Larrell Murchison	DL	North Carolina State			
7	224	Cole McDonald	QB	Hawaii			
7	243	Chris Jackson	DB	Marshall			
		204	•				
		201	-	0.11			
Rd.	Pick	Player	Pos.	College			
1	19	Jeffery Simmons	DL	Mississippi State			
2	51	A.J. Brown	WR	Mississippi			
3	82	Nate Davis	OL	Charlotte			
4	116	Amani Hooker	DB	lowa			
5	168	D'Andre Walker	OLB	Georgia			
6	188	David Long Jr.	LB	West Virginia			
		201	8				
Rd.	Pick	Player	Pos.	College			
1	22	Rashaan Evans	LB	Alabama			
2	41	Harold Landry III	OLB	Boston College			
5	152	Dane Cruikshank	DB	Arizona			
6	199	Luke Falk	QB	Washington State			

Rd.	Pick	Player	Pos.	College		
1	5	Corey Davis	WR	Western Michigan		
1	18	Adoree' Jackson	СВ	Southern California		
3	72	Taywan Taylor	WR	Western Kentucky		
3	100	Jonnu Smith	TE	Florida International		
5	155	Jayon Brown	LB	UCLA		
6	217	Corey Levin	OL	Chattanooga		
7	227	Josh Carraway	OLB	Texas Christian		
7	236	Brad Seaton	Т	Villanova		
7	241	Khalfani Muhammad	RB	California		
2016						
Rd.	Pick	Player	Pos.	College		
1	8	Jack Conklin	Т	Michigan State		
1 2	8 33	Jack Conklin Kevin Dodd	T OLB	Michigan State Clemson		
	-		·	0		
2	33	Kevin Dodd	OLB	Clemson		
2 2	33 43	Kevin Dodd Austin Johnson	OLB DL	Clemson Penn State <b>Alabama</b>		
2 2 <b>2</b>	33 43 <b>45</b>	Kevin Dodd Austin Johnson <b>Derrick Henry</b>	olb Dl <b>RB</b>	Clemson Penn State <b>Alabama</b>		
2 2 2 3	33 43 <b>45</b> 64	Kevin Dodd Austin Johnson Derrick Henry Kevin Byard	OLB DL RB S	Clemson Penn State Alabama Middle Tennessee St		
2 2 2 3 5 5 6	33 43 <b>45</b> <b>64</b> 140	Kevin Dodd Austin Johnson <b>Derrick Henry Kevin Byard</b> Tajaé Sharpe	OLB DL RB S WR	Clemson Penn State Alabama Middle Tennessee St Massachusetts		
2 2 2 3 5 5	33 43 <b>45</b> <b>64</b> 140 157	Kevin Dodd Austin Johnson <b>Derrick Henry Kevin Byard</b> Tajaé Sharpe LeShaun Sims	OLB DL <b>RB</b> S WR CB	Clemson Penn State Alabama Middle Tennessee St Massachusetts Southern Utah		

2017

## 2020 TITANS DRAFT CLASS

## **OL ISAIAH WILSON** | 6-6, 350, Georgia 1st round, 29th overall

**College:** Following a redshirt season, Wilson started 24 total games for the Bulldogs from 2018 to 2019. All of his starts came at right tackle. As a sophomore (2019), Wilson was named second-team Associated Press All-SEC and was the co-winner of the Offensive "Up



Front" Award. Wilson was named to the Football Writers

Association of America Freshman All-America team and

the 2018 Coaches Freshman All-SEC Team his redshirt freshman year (2018).

# **CB KRISTIAN FULTON** | 5-11, 197, Louisiana State 2nd round, 61st overall

**College:** In a three-year career at LSU (2016-19), Fulton appeared in 28 games and made 25 starts. He finished his career with 65 tackles, 25 passes defended, two interceptions, and one forced fumble. As a senior in 2019, Fulton started all 15 games and posted 38 tackles, one tackle for loss, 15 passes defensed and one interception. He also earned second-team All-SEC recognition by the Associated Press. During his junior season (2018), Fulton started 10 games and tallied 25 tackles, one tackle for loss, 10 passes defensed, one interception and one forced fumble.

## **RB DARRYNTON EVANS** | 5-10, 203, Appalachian State 3rd round, 93rd overall

**College:** In three on-field seasons at Appalachian State (2016, 2018-19), Evans appeared in 39 games and made 22 starts. He was a two-time All-Sun Belt first-team selection and was the Sun Belt's Offensive Player of the Year in 2019. Evans was a two-time Sun Belt Championship Game MVP and MVP of the 2019 New Orleans Bowl. He finished his career with 2,884 rushing yards (ninth all-time at Appalachian State) despite being the primary running back for just 23 career games. Evans set school records for most career rushes without a fumble (482) and singleseason rushes without a fumble (255 in 2019). Evans had 4,642 allpurpose yards, including 1,439 yards on kickoff returns and 319 yards as a receiver, plus 14 passing yards. Evans scored 34 total touchdowns with 25 rushing, six receiving and a program-record three as a kick returner. Evans totaled 11 runs of at least 50 yards in his final two seasons.

#### DL LARRELL MURCHISON | 6-2, 297, North Carolina State

#### 5th round, 174th overall

**College:** During a two-year stint as a defensive tackle at North Carolina State, Murchison started all 25 contests. As a senior in 2019, Murchison started all 12 games at defensive tackle and registered 51 tackles. He led the Wolfpack with 12 tackles for loss and seven sacks. Murchison was named a second-team All-ACC choice by the league and an honorable mention All-ACC by Pro Football Focus. Murchison ranked sixth in the ACC in sacks with 0.58 per game. In 2018 as a reshirt junior, Murchison ranked second on the team with four sacks, earned the team's Cary Brewbaker Award for Defensive Lineman of the Year. He finished his Wolfpack career with 85 tackles, 11 sacks, 20 tackles for loss, five quarterback hits, an interception, three passes defensed and three fumble recoveries. He started his collegiate career at Louisburg College and was named a NJCAA junior-college honorable mention All-American.

#### QB COLE MCDONALD | 6-3, 215, Hawaii

### 7th round, 224th overall

#### Currently not on the roster

**College:** After redshirting in 2016, McDonald was a reserve in 2017 before taking control as the starter in 2018. In 33 career games, including 24 starts, he completed 616 of 1,004 passes for 8,032 yards, 70 touchdowns and 24 interceptions. He added 880 yards and 12 touchdowns on 251 career rushing attempts. He finished in Hawaii's top five in nearly a dozen career statistical categories, including finishing fourth in all-time passing yards, attempts, completions, touchdowns and total offense (8,912).

#### DB CHRIS JACKSON | 5-10, 193, Marshall

#### 7th round, 243th overall

**College:** During a four-year career at Marshall, started 48 games and posted 189 tackles, 6.5 tackles for loss, two sacks, seven interceptions with one returned for a touchdown, 45 passes defensed and two fumble recoveries with one returned for a score on kickoff coverage for the Thundering Herd. Jackson's 45 passes defensed rank first in Marshall history and his 48 career starts rank 14th in program history. He earned all-conference recognition in all four of his collegiate seasons.

TEAM NOTES

GAME PREVIEW

		TRADE	S BY	JON ROBINSON	
			<u>2020</u>	TRADES	
Trade Date/Teams	Compensation		Overall	Player Selected	Note
1. March 19, 2020					
Tennessee Receives:	Draft Choice:	Round 7, 2020	#237	CB Thakarius Keyes	Pick originally from New England
Denver Receives:	Player:	DT Jurrell Casey			
0 Ameril 05 0000 (Des ft D	<b>T</b>				
2. April 25, 2020 (Draft Da		Davind C. 2021			
Tennessee Receives: Kansas City Receives:	Draft Choice: Draft Choice:	Round 6, 2021 Round 7, 2020	#237	CP Thekerius Koves	Dick originally from New England through Dony
Kansas City Receives.	Drait Choice.	Round 7, 2020	#231	CB Thakarius Keyes	Pick originally from New England through Denv
3. Oct. 14, 2020					
Tennessee Receives:	Draft Choice:	Round 6, 2021			
Jacksonville Receives:	Draft Choice:	Round 7, 2021			
	Player:	OLB Kamalei Corr	rea		
			<u>2019</u>	TRADES	
Trade Date/Teams	Compensation		Overall	Player Selected	Note
1. March 15, 2019	•			*	
Tennessee Receives:	Player:	QB Ryan Tannehil			
	Draft Choice:	Round 6, 2019	#188	LB David Long	
Miami Receives:	Draft Choice:	Round 7, 2019	#233	RB Chandler Cox	
	Draft Choice:	Round 4, 2020	#135	G Kevin Dotson	Pick traded to Pittsburgh
2. April 27, 2019 (Draft Da			11440		
Tennessee Receives:	Draft Choice:	Round 4, 2019	#116	DB Amani Hooker	Pick originally from Miami through New Orleans
N.V. Jote Deserver	Draft Choice:	Round 5, 2019	#168	OLB D'Andre Walker	Pick originally from New Orleans
N.Y. Jets Receive:	Draft Choice: Draft Choice:	Round 4, 2019 Round 5, 2019	#121 #157	TE Trevon Wesco LB Blake Cashman	
	Dialt Choice.	Round 5, 2019	#137	LD DIAKE Castillian	
3. August 29, 2019					
Tennessee Receives:	Player:	OLB Reggie Gilbe	ert		
Green Bay Receives:	Draft Choice:	Round 6, 2020	#208	C Jake Hanson	
,					
4. August 31, 2019					
Tennessee Receives:	Draft Choice:	Round 7, 2020	#224	QB Cole McDonald	
Cleveland Receives:	Player:	WR Taywan Taylo	r		
			2018	TRADES	
	•				N /
Trade Date/Teams	Compensation		Overall	Player Selected	Note
1. April 26, 2018 (Draft Da Tennessee Receives:	Draft Choice:	Round 1, 2018	#22	LB Rashaan Evans	Pick originally from Kansas City through Buffalc
	Draft Choice:	Round 6, 2018	#22 #215	C Bradley Bozeman	Pick traded back to Baltimore
Baltimore Receives:	Draft Choice:	Round 1, 2018	#215	TE Hayden Hurst	
2	Draft Choice:	Round 4, 2018	#25	DB Avonte Maddox	Pick traded to Philadelphia
		., 2			·F · · · ·
2. April 27, 2018 (Draft Da	ay Trade)				
Tennessee Receives:	Draft Choice:	Round 2, 2018	#41	OLB Harold Landry III	
Oakland Receives:	Draft Choice:	Round 2, 2018	#57	DT P.J. Hall	
	Draft Choice:	Round 3, 2018	#89	T Joseph Noteboom	Pick traded to L.A. Rams
3. April 28, 2018 (Draft Da		D 15 00/0	11450		
Tennessee Receives:	Draft Choice:	Round 5, 2018	#152	DB Dane Cruikshank	
Baltimore Receives:	Draft Choice:	Round 5, 2018	#162	WR Jordan Lasley	Diele evining III from Delting and
	Draft Choice:	Round 6, 2018	#215	C Bradley Bozeman	Pick originally from Baltimore
4. August 28, 2018					
Tennessee Receives:	Player:			LB Kamalei Correa	
Baltimore Receives:	Draft Choice:	Round 6, 2019		DB Marcus Epps	Pick traded to Minnesota
Datamore Receives.	Dian Onoice.	100110 0, 2013			FION LIAUCU LO MILITICOULA

GAME PREVIEW

**TEAM NOTES** 

PLAYER NOTES

MEDIA

		TRADE	S BY	JON ROBINSON			
2017 TRADES							
Trade Date/Teams	Compensation		Overall	Player Selected	Note		
1. April 28, 2017 (Draft Day	/ Trade)						
Tennessee Receives:	Draft Choice: Draft Choice:	Round 3, 2017 Round 6, 2017	#72 #200	WR Taywan Taylor T Adam Bisnowaty	Pick originally from Carolina Pick traded to N.Y. Giants; originally from Indianapolis		
New England Receives:	Draft Choice: Draft Choice:	Round 3, 2017 Round 4, 2017	#83 #124	DE Derek Rivers LB Jalen Reeves-Maybin	Pick traded to Detroit		
2. April 29, 2017 (Draft Day							
Tennessee Receives:	Draft Choice:	Round 5, 2017	#155	LB Jayon Brown			
Philadelphia Receives:	Draft Choice: Draft Choice:	Round 5, 2017 Round 6, 2017	#164 #214	G Isaac Asiata DT Elijah Qualls	Pick traded to Miami Pick originally from Atlanta		
3. April 29, 2017 (Draft Day	/ Trade)						
Tennessee Receives:	Draft Choice:	Round 6, 2017	#207	DB Brandon Wilson	Pick traded to Cincinnati		
	Draft Choice:	Round 7, 2017	#241	RB Khalfani Muhammad			
N.Y. Giants Receive:	Draft Choice:	Round 6, 2017	#200	T Adam Bisnowaty	Pick originally from Indianapolis through New England		
4. April 29, 2017 (Draft Day							
Tennessee Receives:	Draft Choice:	Round 6, 2017	#217	OL Corey Levin	Compensatory pick		
Cincinnati Dessivesi	Draft Choice:	Round 7, 2017	#227	OLB Josh Carraway	Disk evining the from N.V. Ciente		
Cincinnati Receives:	Draft Choice:	Round 6, 2017	#207	DB Brandon Wilson	Pick originally from N.Y. Giants		
5. Sept. 1, 2017 Tennessee Receives:	Player:	DE David King					
Kansas City Receives:	Draft Choice:	Round 7, 2018	#243	DB Keion Crossen	Conditional draft choice; traded to New England		
				TRADES			
Trade Date/Teams 1. March 9, 2016	Compensation		Overall	Player Selected	Note		
Tennessee Receives:	Player:	RB DeMarco Mu	rav				
	Draft Choice:	Round 4, 2016	#113	LB Nick Kwiatkoski	Pick traded from Tennessee to Los Angeles to Chicago		
Philadelphia Receives:	Draft Choice:	Round 4, 2016	#100	QB Connor Cook	Pick traded from Philadelphia to Cleveland to Oakland		
2 Amril 11 2010							
2. April 14, 2016 Tennessee Receives:	Draft Choice:	Round 1, 2016	#15	WR Corey Coleman	Pick traded from Tennessee to Cleveland		
Termessee Receives.	Draft Choice:	Round 2, 2016	#43	DL Austin Johnson	Pick originally from Philadelphia		
	Draft Choice:	Round 2, 2016	#45	RB Derrick Henry			
	Draft Choice:	Round 3, 2016	#76	T Shon Coleman	Pick traded from Tennessee to Cleveland		
	Draft Choice:	Round 1, 2017	#5	WR Corey Davis			
	Draft Choice:	Round 3, 2017	#100	TE Jonnu Smith	Compensatory pick		
Los Angeles Receives:	Draft Choice:	Round 1, 2016	#1	QB Jared Goff			
	Draft Choice:	Round 4, 2016	#113	LB Nick Kwiatkoski	Pick originally from Philadelphia; traded from Los Angeles to Chicago		
	Draft Choice:	Round 6, 2016	#177	TE Temarrick Hemingway			
3. April 28, 2016 (Draft Day	/ Trade)						
Tennessee Receives:	Draft Choice:	Round 1, 2016	#8	T Jack Conklin	Pick originally from Miami through Philadelphia		
	Draft Choice:	Round 6, 2016	#176	RB Andy Janovich	Pick traded from Tennessee to Denver		
Cleveland Receives:	Draft Choice:	Round 1, 2016	#15	WR Corey Coleman	Pick originally from Los Angeles		
	Draft Choice: Draft Choice:	Round 3, 2016 Round 2, 2017	#76 #52	T Shon Coleman QB DeShone Kizer	Pick originally from Los Angeles		
4. April 30, 2016 (Draft Day	(Trade)						
Tennessee Receives:	Draft Choice:	Round 5, 2016	#157	CB LeShaun Sims	Pick originally from N.Y. Jets		
	Draft Choice:	Round 7, 2016	#253	CB Kalan Reed			
Denver Receives:	Draft Choice:	Round 6, 2016	#176	RB Andy Janovich	Pick originally from Cleveland		
	Draft Choice:	Round 6, 2017	#203	RB De'Angelo Henderson	· ·		
5. Aug. 16, 2016							
Tennessee Receives:	Player:	G/T Dennis Kelly					
Philadelphia Receives:	Player:	WR Dorial Green	-Beckham				

- Tennessee Receives: Philadelphia Receives:
- G/T Dennis Kelly WR Dorial Green-Beckham

## HEAD COACH MIKE VRABEL

Click For Complete Online Bio

Video: Mike Vrabel Recaps Offseason Program, Looks Ahead to 2020 Season

Video: Watch "The Mike Vrabel Show"

Video: Watch Mike Vrabel's latest press conference

Video: Introducing Mike Vrabel's Second and Seven **Foundation** 

#### Video: Igniting the Fire - Who is Mike Vrabel?

NOTES

GAME PREVIEW

Mike Vrabel enters his third season as head coach in 2020. He was named to the position on Jan. 20, 2018, becoming the 19th head coach in franchise history.

In Vrabel's first two years, he directed the Titans to a 20-15 record, including a 2-1 mark in the 2019 playoffs. His 20 wins made up the secondhighest total in franchise history for a head coach's first two seasons, behind only Jack Pardee's 21 wins from 1990-1991.

Vrabel became the first head coach in the organization's history to win multiple playoff games within his first two seasons. The Titans won a pair of road games-at New England in the wild card round and at Baltimore in the divisional round-to advance to the 2019 AFC championship game, falling at Kansas City to the eventual Super Bowl champion Chiefs.

The Titans began the 2019 campaign with two wins in their first six games but rallied to win seven of their final 10 games in the regular season. From the time the NFL went to its current playoff format in 1990 through 2019, 345 teams went 2-4 or worse in their first six games of a season. From that group, the Titans became only the third team to advance to a conference championship game, joining the 2002 Titans (2-4) and the 1996 Jacksonville Jaguars (2-4).

The 2019 Titans ranked in the NFL's top 10 in scoring margin (eighth, +71), turnover margin (sixth, +6), offensive yards per play (fourth, 6.12), rushing offense (third, 138.9 yards per game), red zone efficiency (first, 75.6 percent), total touchdowns (tied for third, 54) and third-down defense (eighth, 36.3 percent).

From 2018-2019, Vrabel's Titans were the second-least penalized NFL team (181). Over the same period of time, they were the fourth-best

## MIKE VRABEL AT A GLANCE

- Year as Titans head coach: 3
- Year as NFL head coach: 3
- Regular season record: 23-15
- Postseason record: 2-1
- **Overall record: 25-16**
- Regular season home record: 13-7
- Regular season road record: 10-8
- vs. Bengals: 0-0
- At home vs. Bengals: 0-0
- On the road vs. Bengals: 0-0
- vs. Zac Taylor: 0-0

Mike Vrabel's Career Coaching Ledger:

Years	Team	Position
2018-20	Tennessee Titans	Head Coach
2017	Houston Texans	Defensive Coordinator
2014-16	Houston Texans	Linebackers Coach
2012-13	Ohio State University	Defensive Line Coach
2011	Ohio State University	Linebackers Coach

Mike Vrabel's Career Playing Ledger:

**Years** Team 2009-10 Kansas City Chiefs 2001-08 **New England Patriots** 1997-00 **Pittsburgh Steelers** 

Position Linebacker Linebacker Linebacker

rushing offense (129.2 yards per game), the fifth-best scoring defense (19.8 points allowed per game) and the seventh-best third-down defense (36.4 percent).

In his first season as head coach, Vrabel directed the Titans to a 9-7 record. His nine wins tied for the fourthhighest total in franchise history by a first-year head coach.

With only 82 penalties enforced against the Titans in 2018, Vrabel's team led the NFL and set a franchise record (16-game season) for fewest penalties in a season. The 2018 Titans also placed third in points allowed (18.9 per game), eighth in total defense (333.4 yards per game), sixth in passing defense (216.9), second in red zone defense (44.7 percent touchdown rate) and seventh in rushing offense (126.4) in the league rankings.

Vrabel arrived in Tennessee with 18 years of

NFL experience, including four seasons as a coach and 14 seasons as a player. His distinguished playing career included three Super Bowl wins (2001, 2003 and 2004), one Pro Bowl selection (2007) and an All-Pro honor (2007). Vrabel played in 206 NFL games and totaled 57 sacks, 496 tackles, 11 interceptions, 20 forced fumbles, nine fumble recoveries and 10 touchdown receptions. Additionally, his teams advanced to the playoffs eight times (20 postseason games), with Vrabel recording eight postseason sacks and two postseason touchdown receptions.

Mike Vrab

Arthur Sn

Craig Aul

**Brian Bel** 

Scott Boo

Shane Bo Keith Car

Ryan Cro Tony Dew

Todd Dov

Matt Edw

Mondray

Jim Hasle

Chandler

Zak Kuhr

Anthony

Rob Moo

Pat O'Har

Matt Pees

Frank Pira

Luke Stee

John Stre

Mike Sull

**Terrell Wi** 

Vrabel joined the Titans after four seasons with the Houston Texans, spending the first three seasons (2014-16) coaching linebackers and one year (2017) as the team's defensive coordinator. During his time in Houston, the Texans built one of the best defenses in the NFL and experienced tremendous success as a team - earning two division titles (2015, 2016).

Between 2014-16, the Texans defense ranked third in the NFL in vards allowed per game (319.9) and net passing vards (218.4). Houston also ranked first in third-down defense (33.6), fourth in opponent completion percentage (59.5) and sixth in points allowed per game (19.8). The 2016 defense ranked number one in the NFL, for the first time in franchise history, in yards allowed (301.3).

In 2017, his first year as a defensive coordinator, the Texans finished the campaign with 19 players on injured reserve. Despite the injuries, Vrabel led the defense to the fifth-best third-down percentage in the NFL and a franchise-record 3.97 yards per carry by opponents. Houston also



**TITANS 2020** COACHING STAFF

el	Head Coach
nith	Offensive Coordinator
erman	Special Teams
	Strength & Conditioning
	Asst.
oker	Safeties
wen	Outside Linebackers
ter	Offensive Line
w	Asst. Special Teams
s	Running Backs
ning	Tight Ends
ards	Defensive Asst.
Gee	Strength & Conditioning
	Asst.
ett	Inside Linebackers
Henley	Off. Quality Control
	Def. Quality Control
Midget	Secondary
'e	Wide Receivers
a	Quarterbacks
	Quality Control
aino	Strength & Conditioning
kel	Offensive Assistant
icher	Coordinator of Football
	Development
van	Asst. Offensive Line
lliams	Defensive Line



MEDIA



had 18 different players record at least half a sack last year and 26 players tally at least one tackle for loss.

Vrabel spent his career playing and coaching with accomplished leaders, including **Bill Belichick**, **Bill Cowher**, **Romeo Crennel**, **Urban Meyer**, **Bill O'Brien** and **Todd Haley**.

As the Texans linebackers coach from 2014-16, Vrabel developed several players into top-notch performers, including **Jadeveon Clowney** (Pro Bowl, 2016), **Whitney Mercilus**, **Benardrick McKinney** (second-team All-Pro, 2016) and **Brian Cushing**. The 2015 Texans defense had the top third-down defense in the NFL (28.5 percent), which was the lowest percentage in franchise history and the lowest by any NFL team since the 2003 Titans (27.7 percent). The 2015 defense also set a franchise mark for sacks in a season with 45 - 22.5 coming from Vrabel's linebacking corps.

Prior to joining the NFL coaching ranks, Vrabel transitioned immediately from an NFL player to college coach. He started as the linebacker coach at Ohio State in 2011 and coached the defensive line from 2012–2013. The 2012 Buckeyes finished the season undefeated at 12-0. He also was named Big Ten Recruiter of the Year by ESPN.com in 2012.

Vrabel was selected by the Pittsburgh Steelers in the third round (91st overall) of the 1997 NFL Draft, after his playing career at Ohio State, where he earned All-America honors and Big Ten Conference Defensive Lineman of the Year in both 1995 and 1996.

A native of Akron, Ohio, Vrabel attended Walsh Jesuit High School. He and his wife, Jennifer, have two sons: Tyler and Carter.

## FASTEST TO 25 WINS

With the Titans' Oct. 18 overtime win against the Houston Texans, Titans head coach **Mike Vrabel** recorded his 25th win with the franchise, including playoffs.

Vrabel tied **Jack Pardee** as the fastest head coach in franchise history to 25 wins, reaching the number in only his 40th game since being hired in 2018.

The Titans went 9-7 in Vrabel's first two regular seasons, followed by a 2-1 record in the 2019 postseason.

Most wins in a head coach's first 40 games with the Titans/Oilers (regular season and playoffs):

Hea	d Coach	Seasons	Wins	Losses	Ties	Win Pct
1.	Mike Vrabel	2018-2020	25	15	0	.625
	Jack Pardee	1990–1992	25	15	0	.625
3.	Wally Lemm	1961, 1966–1968	22	17	1	.564*
4.	Bum Phillips	1975–1977	21	19	0	.525
5.	Mike Munchak	2011–2013	19	21	0	.475
	Mike Mularkey	2015–2017	19	21	0	.475
7.	Jerry Glanville	1985–1988	18	22	0	.450
8.	Jeff Fisher	1994–1997	17	23	0	.425

\* Prior to 1972, ties were not included in computing team winning percentage. Note: Includes games as interim head coach.

## VRABEL LEADS TITANS TO AFC TITLE GAME

Titans head coach **Mike Vrabel** became the franchise's sixth head coach in franchise annals to have the team in the playoffs within his first two full seasons.

Vrabel is the fourth head coach in Titans/Oilers history to win at least one playoff game in his first two full seasons, joining **Mike Mularkey** (2017 playoff victory), **Jack Pardee** (1991) and **Lou Rymkus** (1960 and 1961). He is the first head coach in the team's history to win multiple playoff games within his first two seasons.

# Titans/Oilers head coaches in the playoffs within their first two full seasons:

Head Coach	1st Full Season as Head Coach	Postseason Berths in 1st 2 Seasons	Playoff Wins in 1st 2 Seasons
Mike Vrabel	2018	2019 (Year 2)	2
Mike Mularkey	2016*	2017 (Year 2)	1
Jack Pardee	1990	1990, 1991 (Years 1 & 2)	) 1
Wally Lemm	1966*	1967 (Year 2)	0
Frank "Pop" Ivy	/ 1962	1962 (Year 1)	0
Lou Rymkus	1960	1960 (Year 1)	1

\* Mularkey served as interim head coach for the final nine games of the 2015 season. Lemm was the head coach for the 1961 AFL Champion Oilers after taking over as head coach for the final nine games of the season. He left the team following the season and returned in 1966.

TITANS/01	LERS HEA			HISTO	۲Y
СОАСН	YEARS	WON	LOST	TIED	PCT.
Lou Rymkus	1960-61	12	7	1	.625
Wally Lemm	1961, 1966-70	38	40	4	.487
Frank "Pop" Ivy	1962-63	17	12	0	.586
Sammy Baugh	1964	4	10	0	.285
Hugh "Bones" Taylor	1965	4	10	0	.285
Ed Hughes	1971	4	9	1	.321
Bill Peterson	1972-73	1	18	0	.052
Sid Gillman	1973-74	8	15	0	.347
O.A. "Bum" Phillips	1975-80	59	38	0	.608
Ed Biles	1981-83	8	23	0	.258
Chuck Studley	1983	2	8	0	.200
Hugh Campbell	1984-85	8	22	0	.266
Jerry Glanville	1985-89	35	35	0	.500
Jack Pardee	1990-94	44	35	0	.556
Jeff Fisher	1994-2010	147	126	0	.538
Mike Munchak	2011-13	22	26	0	.458
Ken Whisenhunt	2014-15	3	20	0	.130
Mike Mularkey	2015-17	21	22	0	.488
Mike Vrabel	2018-20	25	16	0	.610

Records include postseason



## TITANS 2020 ASSISTANT COACHES

#### **ARTHUR SMITH OFFENSIVE COORDINATOR**

#### Click For Complete Online Bio

- Smith was promoted to offensive coordinator on Jan. 21, 2019 after working his way up the coaching ladder under four different head coaches during his time at the Titans.
- In his first season as offensive coordinator, the Titans ranked third in the NFL in rushing, first in red zone efficiency and fourth in yards per play.
- They had the NFL's leading rusher in Derrick Henry (1,540 yards) and the league's leading passer in Ryan Tannehill (117.5 passer rating).
- Seven games into the 2015 campaign, Smith was promoted from offensive assistant/tight ends to tight ends coach. From that point through 2018, the Titans ranked fifth in receiving yards by tight ends (3,779), sixth in receptions by tight ends (326), and tied for fifth in receiving touchdowns by tight ends (30).
- > He was hired in 2011 as a defensive assistant/quality control coach, and from 2012-2013 he served as the offensive assistant/quality control coach.
- > In 2010, he worked at Ole Miss as an administrative assistant/defensive intern and worked primarily with the linebackers.
- He spent two years (2007-2008) working for the Washington Redskins. ≻ He worked two years as defensive quality control coach after joining the organization as a college scouting assistant.
- The Memphis, Tenn., native graduated from North Carolina and played offensive line before joining the coaching staff for one season (2006) as a graduate assistant.

#### **CRAIG AUKERMAN** SPECIAL TEAMS

#### Click For Complete Online Bio

- Aukerman was promoted to special teams coach in 2018. He joined the Titans in January 2017 as the assistant special teams coach.
- In 2019, the Titans finished fourth in the NFL in net punting and tied for the NFL lead with four total blocked kicks. Brett Kern was named to his third consecutive Pro Bowl.
- The 2018 Titans set the NFL kickoff return average record (32.0).
- Prior to his arrival in Tennessee, he gained 17 years of coaching experience,  $\geq$ including 10 seasons on the college level and seven years in the NFL.
- He spent four seasons (2013-16) with the San Diego Chargers working with their special teams, first as an assistant special teams coach (2013-15) and then as the special teams coordinator (2016).
- He also spent time in the NFL on the coaching staffs with the Jacksonville Jaguars (2011-12) and Denver Broncos (2010).
- In the college ranks, he coached at Findlay (2000), Miami (Ohio) (2001-02, 2005-08), Western Kentucky (2003-04), and Kent State (2009).
- > Aukerman was a two-time NAIA All-American at the University of Findlay (Ohio), where he played defensive back and wide receiver from 1995-98.

#### **BRIAN BELL**

#### **STRENGTH & CONDITIONING ASSISTANT** Click For Complete Online Bio

- Bell joined the Titans in 2018 after spending three seasons with the Houston Texans as assistant strength and conditioning coach. He was a member of back-to-back AFC South Division Championships in his first two campaigns in Houston
  - Bell was an assistant strength and conditioning coach at Penn State from 2012-13 and the head football strength and conditioning coach at his high school alma mater, DeMatha Catholic, in
- Hyattsville, Md., from 2011-12. Bell was a tight end and fullback at Kent State from 2002-06. In 2007, Bell signed with the Washington Redskins as an undrafted free agent and served on the team's practice squad.

#### SCOTT BOOKER SAFETIES

#### Click For Complete Online Bio

- Booker joined the Titans in 2018 after spending 15 seasons in the college coaching ranks.
- After two seasons as a defensive assistant, he  $\triangleright$ was promoted to safeties coach in 2020.
- He spent the 2017 season as the safeties coach/ special teams coordinator at Nebraska.
- Previously, Booker spent seven years (2010-16)  $\geq$
- at Notre Dame, as a tight ends/special teams coordinator (2012-16) and offensive intern (2010-11). He coached the secondary at Western Kentucky for one season (2009).
- Booker began his coaching career at his alma mater Kent State as a graduate assistant (2003-04) and secondary coach (2005-08).
- The Pittsburgh, Pa., native played collegiately at Kent State.

#### SHANE BOWEN **OUTSIDE LINEBACKERS**

#### Click For Complete Online Bio

- > Bowen joined the Titans in 2018 after spending two seasons (2016-17) as a defensive assistant for the Houston Texans. He arrived with nine years of coaching experience.
- In 2019, Harold Landry III (nine sacks) and Kamalei Correa (five) achieved career highs in sacks, while undrafted rookie Derick Roberson added three sacks.
- In 2018, the Titans defense ranked eighth overall (333.4 yards per game).
- In 2016, Bowen was part of a Texans staff that produced the NFL's number one defense (yards allowed) for the first time in franchise history. In 2017, the defense ranked fifth in third-down defense and set a franchise record for yards per carry by opponents (3.97).
- $\geq$ He also served at Kennesaw State as linebackers coach (2013-15), at Ohio State as a defensive graduate assistant (2012). He began his coaching career as an assistant at Georgia Tech (2009-11).
- A native of Pickerington, Ohio, Bowen was a three-year letter winner at Georgia Tech as an outside linebacker.

#### **KEITH CARTER** OFFENSIVE LINE

#### Click For Complete Online Bio

- > Carter joined the Titans in 2018 with 13 years of prior coaching experience, including five seasons in the NFL.
- > In 2019, the Titans finished third in the NFL in rushing offense with Derrick Henry leading the league in rushing yards (1,540). Rookie Nate Davis started 15 consecutive games (including playoffs) at right guard.



- > In 2018, the Titans ranked seventh in the NFL in rushing, and left tackle Taylor Lewan was named to the Pro Bowl.
- ≻ Prior to arriving in Tennessee, he spent three seasons with the Atlanta Falcons as running backs coach (2017) and assistant offensive line coach (2015-16). The 2016 Falcons offensive line protected NFL MVP Matt Ryan and paved the way for the NFL's fifth-best rushing attack while also winning the NFC Championship.
- He tallied two seasons as the offensive quality control coach for the  $\geq$ Seattle Seahawks (2012-13).
- In the college ranks, Carter has experience as the offensive line/run game coach at San Jose State (2014), tight ends (2009) and offensive line coach (2010-11) at the University of San Diego, offensive line coach at University of the Redlands (2007-08), tight ends coach at Wagner College (2006) and as an undergraduate assistant at UCLA (2005).
- The Downington, Pa., native was a tight end, H-back and fullback at UCLA.





PLAYER NOTES

MEDIA



## TITANS 2020 ASSISTANT COACHES

#### **RYAN CROW ASSISTANT SPECIAL TEAMS**

Click For Complete Online Bio

- Crow joined the Titans in 2018 with seven previous seasons of coaching experience in the college ranks.
- After serving as a defensive assistant for two seasons, his title was changed to assistant special teams coach in 2020.
- Crow served as a graduate assistant at Ohio State (2017) and worked primarily with linebackers.
- $\triangleright$ Crow spent three seasons at Baldwin Wallace University as offensive coordinator/offensive line coach (2015-16) and offensive line coach (2014). He also spent three seasons at Purdue as a graduate assistant working with the offensive line (2012-13) and one season as assistant strength coach (2011).
- > A native of Findlay, Ohio, Crow played linebacker at Bowling Green and earned a scholarship after initially walking on.

#### **TONY DEWS** RUNNING BACKS

Click For Complete Online Bio

- Dews joined the Titans in 2018 with 20 previous years of coaching in the college ranks.
- In 2019, the Titans finished third in the NFL in rushing offense with Derrick Henry leading the league with 1,540 rushing yards.
- > In 2018, the Titans finished with the NFL's seventhranked rushing offense, and Derrick Henry ranked second in the AFC with 1,059 rushing yards.
- > Prior to his arrival in Tennessee, Dews coached running backs at West Virginia in 2017.
- Dews had stints coaching wide receivers at Arizona (2012-16), tight ends ≻ at Pittsburgh (2011), wide receivers at Michigan (2008-10), wide receivers at West Virginia (2007), linebackers at UNLV (2006), special teams (2005) and tackles/tight ends (2004) at Central Michigan, defensive line at Holy Cross (2002), offensive line at California (Pa.) and defensive line at Millersville (1998). He was a graduate assistant at West Virginia from 1999-2001.
- > A native of Clifton, Va., Dews played tight end at Liberty University, where he was the team's leading receiver in both of his final two seasons.

#### **TODD DOWNING TIGHT ENDS**

Click For Complete Online Bio

- Downing joined the Titans in 2019 with 18 years of previous NFL coaching experience.
- In his first season with the Titans, he helped Jonnu Smith set career highs in receptions (35) and yards (439). Anthony Firkser (15 games) and MyCole Pruitt (10 starts) also saw the most extensive playing time of their careers.
- He spent 2018 as the tight ends coach for the Minnesota Vikings, helping Pro Bowl tight end Kyle Rudolph post the second-highest reception (64) and yardage totals (634) of his career.
- Downing spent three seasons (2015-17) with the Oakland Raiders, first as quarterbacks coach and then one season as offensive coordinator. In all three seasons with the Raiders, guarterback Derek Carr earned Pro Bowl invites.
- > Downing coached the quarterbacks for one season (2014) in Buffalo and spent five seasons (2009-13) with the Detroit Lions. He originally joined the Lions as an offensive quality control coach and worked his way up to quarterbacks coach for the final three seasons.
- ≻ Downing began his NFL coaching career with the Minnesota Vikings (2001-05) and then the St. Louis Rams (2006-08).
- The Minneapolis, Minn., native attended the University of Minnesota.

#### MATT EDWARDS **DEFENSIVE ASSISTANT**

#### Click For Complete Online Bio

- Edwards joined the Titans in 2018 with 15 previous years of collegiate coaching experience.
- After serving as assistant special teams coach for two seasons, his title was changed to defensive assistant in 2020.
- He spent four seasons (2014-17) as the defensive coordinator at Tiffin University.
- > Edwards served as the defensive line/special teams coordinator at Florida Atlantic (2013), the linebackers/special teams coordinator (2012) and defensive ends coach (2011) at Miami (Ohio), and seven seasons (2004-10) at Kent State primarily coaching the defensive line. Edwards began his coaching career as linebackers coach at the College of Wooster.
- > A native of Cincinnati, Ohio, Edwards played linebacker and defensive end at Miami (Ohio).

#### MONDRAY GEE **STRENGTH & CONDITIONING ASSISTANT**

- Click For Complete Online Bio
- Gee (pronounced "jee") joined the Titans in 2019 after spending nine seasons with the Seattle Seahawks (2010-18), where he served as an assistant strength and conditioning coach.
- Prior to joining the Titans, Gee accrued 19 seasons in coaching, including 18 seasons in the NFL.  $\triangleright$



The Seahawks earned playoff berths in seven of his nine seasons there, including a Super Bowl XLVII victory following the 2013 season and an NFC title the following year.

> From 2008-09, Gee was a strength and conditioning assistant with the Green Bay Packers. His stint in Green Bay followed seven seasons (2001-07) with the Detroit Lions as a strength and conditioning assistant.

- Gee also worked at Michigan State (1996-2001), first as an intern as an undergrad and then as a strength and conditioning graduate assistant.
- > He is a native of Detroit, Mich.

#### JIM HASLETT **INSIDE LINEBACKERS**

Click For Complete Online Bio

- Haslett joined the Titans in 2020 with 24 years of NFL coaching experience and nine years of NFL playing experience.
- > He arrived in Tennessee after spending three seasons (2016-18) as the linebackers coach for the Cincinnati Bengals.
- > He holds the distinction as being the only person
- recognized as a College Football Hall of Fame member (as a player), an Associated Press NFL Defensive Rookie of the Year and an AP NFL Coach of the Year.
- > His 12 total seasons as an NFL coordinator include stints with New Orleans (1996), Pittsburgh (1997-99), St. Louis (2006-08) and Washington (2010-14).
- ≻ He coached Mike Vrabel during his stint as defensive coordinator in Pittsburgh.
- > His experience includes six seasons (2000-05) as the head coach for the New Orleans Saints, where he earned AP Coach of the Years honors in 2000. He also had stints as a head coach in 2008 on an interim basis with the St. Louis Rams, and for the Florida Tuskers in the United Football League in 2009.
- > A Pittsburgh native, Haslett was a four-time little All-America defensive player (LB and DE) at Indiana (Pa.) University. He was a second-round draft pick by the Buffalo Bills in 1979.





ROSTERS

GAME PREVIEW

**TEAM NOTES** 

PLAYER NOTES





#### TennesseeTitans.com/Media

**CHANDLER HENLEY** 

QUALITY CONTROL

## TITANS 2020 ASSISTANT COACHES

# GAME PREVIEW

Click For Complete Online Bio Chandler Henley joined the Titans in 2018 after spending the previous three years coaching tight ends at Yale, his alma mater.

play

- NOTES
- TEAM

#### **ZAK KUHR** QUALITY CONTROL

his career.

#### Click For Complete Online Bio

Offensive analyst at the University of Texas in ۶ 2019

The 2019 Titans ranked third in the NFL in rushing,

first in red zone efficiency and fourth in yards per

The 2017 Yale squad earned its first outright lvy

quarterback coach to his responsibilities in 2014.

Graham win first-team All-Ivy League honors.

League title since 1980, and Henley helped starting tight end Jaeden

Henley spent three total seasons at Vanderbilt University, starting as an

offensive/recruiting graduate assistant (2012-13) and adding assistant

06), recording 110 receptions for 1,609 yards and 11 touchdowns during

A native of Littleton, Colo., Henley played wide receiver for Yale (2002-

- Spent two seasons at Texas State. In addition to coaching running backs for the Bobcats from 2017-18, he was the co-offensive coordinator in 2017 and the offensive coordinator/assistant head coach in 2018.
- Coached running backs at Rutgers in 2016.
- ≻ Spent two years on the coaching staff at James Madison, serving as cooffensive coordinator and running backs coach in 2015 after coaching the running backs during the previous season.
- Served as a graduate assistant at Old Dominion in 2013.
- Interned under Urban Meyer at Ohio State for two seasons after a two-≻ year stint as a special teams coordinator at Edward Waters College.
- He is a native of Jacksonville, Fla.

#### **ANTHONY MIDGET** SECONDARY

#### Click For Complete Online Bio

- Midget was hired by the Titans in 2020 to coach the Titans secondary. He arrived in Tennessee with 14 years of coaching experience, including six seasons (2014-19) with the Houston Texans.
- > From 2018-19, he was the Texans secondary coach. In 2018, the Texans finished ninth in the NFL with 15 interceptions and ranked fourth in points allowed (19.8 per game).
  - He joined the Texans in 2014 as the assistant secondary coach and spent four seasons in that role before being promoted.
- Before joining the NFL, he spent one season at Penn State coaching safeties (2013) and five seasons (2008-12) at Georgia State, including his final season there as defensive coordinator.
- His college coaching career started at his alma mater as a graduate assistant at Virginia Tech (2007) after entering coaching at Lake Worth (Fla.) High School from 2003-06.
- A Florida native, Midget was a three-year starter at cornerback for Virginia Tech and was a fifth-round selection by the Atlanta Falcons in 2000.

#### **ROB MOORE** WIDE RECEIVERS

#### Click For Complete Online Bio

- Moore joined the Titans in 2018 with 16 years of NFL experience as a player and coach.
  - In 2019, A.J. Brown led the 2019 NFL rookie class in receiving yards (1,051), tied for the rookie lead in touchdown receptions (eight), ranked fifth among rookies in receptions (52) and ranked second among all NFL players in receiving average (20.2).
- In 2018, Corey Davis, led the offense in his second season with 65 receptions, 891 receiving yards and four touchdowns, seeing dramatic increases from his rookie campaign. Davis' yardage total ranked ninth among all AFC receivers.

- > Moore spent three seasons (2015-17) as the wide receivers coach for the Oakland Raiders and one year (2014) with the Buffalo Bills.
- During his three years in Oakland, he worked with Amari Cooper and Michael Crabtree, who totaled 435 receptions, 5,556 receiving yards and 43 touchdowns in that time.
- During his one year in Buffalo, he worked with Sammy Watkins, who set franchise records for a rookie with 65 receptions for 982 yards.
- Moore also spent time coaching at Syracuse (2010-13), Phoenix (Ariz.) Junior College (2009) and Montclair (N.J.) High School (2002-03).
- A native of Hempstead, N.Y., Moore had a 12-year NFL career playing for > the New York Jets (1990-94) and Arizona Cardinals (1995-2001).

## PAT O'HARA **QUARTERBACKS**

- Click For Complete Online Bio
- > O'Hara joined the Titans in 2018 after spending three seasons (2015-17) with the Houston Texans as an offensive assistant who helped coach quarterbacks. He arrived in Tennessee with 19 previous seasons of coaching experience.



- ≻ In 2019, Ryan Tannehill led the NFL in passer rating (117.5-fourth in NFL history) and passing
- average (9.6). Tannehill set franchise records in both categories in addition to the team's completion percentage benchmark (70.3) ۶ In 2018, quarterback Marcus Mariota set a then-franchise record with a
- 68.9 completion percentage. He also finished with a career-best average of 7.64 yards per attempt and a career-low eight interceptions.
- O'Hara spent 10 years coaching in the Arena Football League, including stints as a head coach for the Los Angeles Avengers (2009), Tri-Cities Fever (AF2, 2009), Orlando Predators (2010-11) and New Orleans Voo-Doo (2012-14).
- O'Hara was an offensive coordinator for the AFL's Tampa Bay Storm for  $\geq$ three seasons (2005, 2007-08).
- > A native of Santa Monica, Calif., O'Hara was a 10th round selection for the Tampa Bay Buccaneers in the 1991 NFL Draft.

#### **FRANK PIRAINO STRENGTH & CONDITIONING**

Click For Complete Online Bio

Piraino joined the Titans in 2019 after serving as head strength and conditioning coach for football at Boston College, where he spent six total seasons (2013-18).



≻ Piraino joined head coach Steve Addazio at Boston College after spending two seasons (2011-12) as his head strength and conditioning coach

at Temple and one year as the head strength and conditioning coach for football at Marshall (2010).

- > He served on the strength and conditioning staff at the University of Florida for five years (2005-09), during a stretch when Florida won a pair of national championships (2006 and 2008) under head coach Urban Meyer.
- He also spent time at Notre Dame (2004), Michigan State (2003-04) and ≻ Walsh Jesuit (Cuyahoga Falls, Ohio) High School (2000-03), as well as an internship with the Cleveland Indians (2000-01).
- Piraino graduated from the University of Akron and later earned a master's degree from Michigan State.

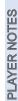
#### LUKE STECKEL **OFFENSIVE ASSISTANT**

- Click For Complete Online Bio
- > Steckel joined the Titans in 2013 as an assistant to the head coach and was promoted to offensive assistant the following season. He also served as assistant wide receivers coach in 2017.
- ≻ The 2019 Titans ranked third in the NFL in rushing. first in red zone efficiency and fourth in yards per play.



- He joined the Titans after spending four seasons (2009-2012) with the Cleveland Browns as the assistant to the head coach.
- He spent three seasons as a linebacker at Princeton (2004-06), where he helped lead the Tigers to an Ivy League Championship.
- He is the son of former Titans offensive coordinator Les Steckel and  $\geq$ attended Brentwood (Tenn.) High School.





MEDIA

STATISTICS



## TITANS 2020 ASSISTANT COACHES

#### JOHN STREICHER **COORDINATOR OF FOOTBALL** DEVELOPMENT

Click For Complete Online Bio

- Streicher joined the Titans in 2018 after spending ≻ the previous two years (2016-17) as Texas State's director of football operations. There he managed the day-to-day operations of the program and oversaw recruiting under Bobcats head coach Everett Withers.
- From 2014-15, Streicher served on James Madison's football staff. He was promoted to the director of football operations and player personnel in 2015 after originally joining JMU as special assistant to the head coach.
- > A native of Cincinnati, Ohio, Streicher went to James Madison after spending six seasons on the football staff at Ohio State.

#### **MIKE SULLIVAN**

## ASSISTANT OFFENSIVE LINE

#### Click For Complete Online Bio

- Sullivan is in his 17th season coaching in the NFL in 2019. His resume includes eight years as an NFL offensive line coach and five campaigns with the Titans.
- > In 2019, the Titans finished third in the NFL in rushing offense with Derrick Henry leading the league in rushing yards (1,540). Rookie Nate
- Davis started 15 consecutive games (including playoffs) at right guard.
- He joined the Titans in 2014 after one season as offensive line coach for the Cleveland Browns (2013).
- Sullivan spent four seasons (2009-12) as offensive line coach for the San Diego Chargers. He had two other stints with the Browns as offensive line coach (2007-08) and assistant offensive line coach (2001-04).
- > He has three seasons of college experience, as offensive line coach for Western Michigan (2005-06) and as a graduate assistant for the University of Miami (Fla.) (2000).
- > Sullivan began his coaching career in 1997, spending five seasons coaching in Europe.
- A native of Chicago, III., Sullivan played in 48 games for the Tampa Bay Buccaneers from 1992-95.

#### **TERRELL WILLIAMS DEFENSIVE LINE**

Click For Complete Online Bio

- Williams joined the Titans in 2018 with 20 previous years of coaching experience, including six seasons in the NFL.
- > In 2019, he helped acclimate first-round rookie Jeffery Simmons to the NFL, while veteran Jurrell Casey earned his fifth consecutive Pro Bowl berth.
- In 2018, Casey was named to the Pro Bowl after leading the defense with seven sacks. The Titans defense ranked eighth overall and third in points allowed.
- > He spent three seasons coaching the defensive line with the Miami Dolphins (2015-17).
- During Williams' tenure with the Dolphins, Cameron Wake tallied 29 sacks, the eighth-highest total by a player, and Ndamukong Suh posted 15.5 sacks, the eighth-highest number of sacks among defensive tackles.
- Williams also spent three seasons coaching the defensive line with the Oakland Raiders (2012-14).
- > Prior to joining the NFL coaching ranks, Williams spent time at Texas A&M (2010-11), Purdue (2006-09), Akron (2004-05), Youngstown State (2002-03), North Carolina A&T (1999-2001) and Fort Scott Community College (1998).
- > A native of Los Angeles, Calif., Williams played collegiately at East Carolina as a nose tackle.

## **KEY NUMBERS**

## 2

NFL players with multiple touchdown receptions of at least 73 yards since the start of the 2019 season—A.J. Brown and Robby Anderson.

#### 5

NFL players with multiple touchdown runs of 90-plus yards in their careers: Derrick Henry, Bo Jackson, Ahman Green, Chris Johnson and Lamar Miller.

## 5

Current streak of consecutive road wins in regular season games by the Titans, dating back to 2019.

## 7

Number of different Titans with at least one interception in 2020, tied with the Indianapolis Colts and Pittsburgh Steelers for the most in the NFL.

## +9

The Titans' NFL-best turnover margin in 2020.

## 12

Touchdown receptions by A.J. Brown in his first 20 career games.

## 17

Interceptions since the beginning of 2017 by fourth-year safety Kevin Byard, who owns the highest total in the NFL in that time period.

## 20

Career game-winning drives by quarterback Ryan Tannehill, including four game-winning drives in 2020.

## 25

Total wins, including playoffs, Mike Vrabel recorded in his first 40 games as a head coach, which tied for the best mark in franchise history through 40 contests (Jack Pardee).

## 31.3

Average points per game in 2020 by the Titans, who rank first in the AFC and fourth in the NFL in average scoring.

## 35

Number of days between the Titans road games on Sept. 27 and Nov. 1. In between, the Titans had three home games and a bye.

Brett Kern's gross punting average last week against the Steelers, which set a new franchise record (min. four punts).

## 80.0

The Titans' touchdown percentage in the red zone in 2020. They have scored touchdowns on 20 of their 25 trips inside the opponent's 20-yard line to rank second in the NFL behind only the Seattle Seahawks (85.7 percent).

## 116.5

Passer rating by Ryan Tannehill in his first 16 starts with the Titans. He ranked first in the NFL in the category during that time.

## 153

Receiving yards last week against the Pittsburgh Steelers by A.J. Brown to tie his career high.

## 663

Rushing yards in 2020 by Derrick Henry, who leads the NFL.



# STATISTICS



## WHAT TO LOOK FOR IN 2020

#### WHAT TO LOOK FOR - TEAM

- With their third win of the season at Nissan Stadium (Oct. 18 vs. Houston), the Titans reached 100 all-time wins there, including postseason. They entered 2020 with a combined regular season and postseason record at Nissan Stadium (opened in 1999) of 97-75.
- The Titans can record their fifth consecutive season with a winning record. It would be the second-longest such streak in franchise history trailing only the Oilers' seven consecutive winning records from 1987 through 1993. Entering 2020, the Titans own the fourth-longest active streak of winning seasons in the NFL behind only the New England Patriots (19), Seattle Seahawks (eight) and Kansas City Chiefs (seven).

#### <u>WR A.J. BROWN</u>

- Needs 1,000 receiving yards to become the 11th player to reach 1,000 receiving yards in each of his first two NFL seasons. He would be the first NFL player since Michael Thomas (2016-17) and the only player in Titans/Oilers history other than Bill Groman (1960-61) to accomplish the feat.
- Needs 1,000 receiving yards, 50 receptions and five receiving touchdowns to become the ninth player in NFL history to accomplish the feat in each of his first two seasons.
- Needs five 100-yard receiving games to become the ninth NFL player with 10 such games through his first two seasons.

#### <u>S KEVIN BYARD</u>

- Needs three interceptions in 2020 (17 interceptions entering the season) to become the 15th player in franchise history to reach 20 career interceptions. The most recent Titans player to do so was safety Michael Griffin.
- Can record four or more interceptions for the fourth consecutive season. He would join **Darryll Lewis** (1994-98) as the only players to do so in franchise history.
- Needs three interceptions and two sacks to become the sixth player with at least 20 interceptions and five sacks through his first five seasons in NFL history. He would join Kenny Easley, David Fulcher, Michael Downs, Erik McMillan and Greg Wesley.

#### **RB DERRICK HENRY**

- Can become the ninth player in NFL history to reach 1,000 rushing yards and 12 rushing touchdowns in three consecutive seasons. The most recent player to do so was LaDainian Tomlinson (2002-07).
- Passed Lorenzo White (4,079 rushing yards) for fourth place on the franchise's all-time rushing list. He trails only Eddie George (10,009), Earl Campbell (8,574) and Chris Johnson (7,965).
- Can become the fourth player in franchise history with three consecutive 1,000-yard rushing seasons, joining Earl Campbell (1978–1981), Eddie George (1996–2000) and Chris Johnson (2008–2013).
- Needs 13 rushing touchdowns in 2020 (38 entering the season) to pass Chris Johnson (50) for third place on the franchise's all-time rushing touchdowns list. He would sit behind only Earl Campbell (73) and Eddie George (64).
- Needs 1,500 rushing yards and 15 rushing touchdowns to become the fourth player in NFL history to accomplish the feat in consecutive seasons. He would join Terrell Davis (1997-98), Shaun Alexander



(2004-05) and Larry Johnson (2005-06).

Needs two games with at least 200 rushing yards to become the third player in NFL history with four such games in his first five seasons. Only Earl Campbell and LaDainian Tomlinson have previously accomplished the feat.

#### **CB JOHNATHAN JOSEPH**

Can record his eighth career season with at least one interception return for a touchdown to tie Charles Woodson and Rod Woodson for first place in NFL history.

#### P BRETT KERN

- Can record his seventh total season and fourth consecutive campaign with a net punting average of at least 40.0 yards. No other punter in franchise history has had one such season.
- Needs 23 punts in 2020 (839 punts with the Titans entering the season) to pass Craig Hentrich (861) for the most career punts in franchise history.
- Became the seventh player in franchise history to play 12 seasons for the organization, joining Bruce Matthews (1983–2001), Elvin Bethea (1968–1983), Brad Hopkins (1993–2005), Gregg Bingham (1973– 1983), Mike Munchak (1982–1993) and Craig Hentrich (1998–2009). Kern is the first to accomplish the feat exclusively in the "Titans era" (1999–present).
- Passed Gregg Bingham (173) for fifth place on the franchise's career games played list. He needs eight total games in 2020 to pass Craig Hentrich (177) for fourth place. He would trail only Bruce Matthews (296), Elvin Bethea (210) and Brad Hopkins (194).

#### **GM JON ROBINSON**

Can become the only Titans/Oilers general manager other than Mike Holovak (1989–1993) to oversee five consecutive winning seasons in his first five years on the job. Only two general managers in franchise history have presided over five total winning seasons with the organization: Bum Phillips and Holovak.

#### **QB RYAN TANNEHILL**

- Can produce his fifth career season with at least 3,000 passing yards and his third career season with at least 4,000 passing yards.
- Can become the first player in franchise history to produce consecutive seasons with a passer rating of at least 100.0 (117.5 in 2019).
- Entered 2020 with a current streak of seven consecutive regular season games with at least two touchdown passes and extended the streak to nine games, which is the best streak of his career (five in 2015) and the best streak in franchise history.
- Entered 2020 with a current streak of 10 consecutive regular season games with at least one touchdown pass and extended the streak to 12 games, the longest streak by a Titans quarterback since Steve McNair's franchise-record 23 straight games from 2001 to 2002.

#### HEAD COACH MIKE VRABEL

Mike Vrabel can become the second head coach in franchise history to produce winning seasons in each of his first three seasons as head coach, joining Jack Pardee (four seasons: 1990–1993).

## NISSAN STADIUM

In 2015, the Titans and Nissan North America announced the formation of a 20-year, exclusive namingrights partnership that



rebranded Nashville's downtown stadium as Nissan Stadium.

Nissan Stadium hosts all Titans home football games, Tennessee State University football games, the Music City Bowl, the CMA Music Festival and numerous other events.

The procurement of naming rights to Nissan Stadium fit the automotive company's 'Fewer, Bigger, Better' marketing strategy, which has included ongoing sponsorships of NBC's 'The Voice,' the Heisman House college football program and a major advertising presence in this year's Super Bowl. Nissan is also now the official automotive partner of the Tennessee Titans.

Nissan's ever-growing footprint in Tennessee includes vehicle and powertrain manufacturing facilities in Smyrna and Decherd respectively, along with its North American headquarters in Franklin.

The Nissan Smyrna Plant began operations in 1983 and employs more than 8,400 people. In 2014, the Smyrna plant assembled more than 648,000 vehicles, making it the highest volume automotive assembly plant in North America. Nissan also has a major manufacturing presence in Canton, Miss., along with research and development groups in California, Arizona and Michigan. In total, the company employs more than 22,000 employees in the U.S.

One component of the Titans-Nissan partnership is assisting charitable organizations throughout Middle Tennessee in an array of community outreach programs. A centerpiece of this is the annual "Taste of Titans" charitable event, for which Nissan serves as presenting sponsor. During the course of a 20-year relationship, a total of more than \$1 million resulting from these annual events is anticipated to be distributed to local non-profit organizations.

Nissan Stadium is a city-owned venue that has housed the Titans since 1999. The naming rights agreement includes the opportunity for Nissan branding on the exterior of the stadium, as well as stadium signage and other unique displays inside the stadium. LP Building Products held the naming rights to the stadium from 2006 until the Nissan partnership was established in 2015.

Titans/Oilers all-time regular-season record by home venue:

Stadium	Seasons	W-L-T	Pct.
Jeppesen Stadium	1960-1964	25-11-0	.694
Rice Stadium	1965-1967	11-10-0	.524
Astrodome	1968-1996	113-103-2	.523
Liberty Bowl	1997	6-2-0	.750
Dudley Field (Vanderbilt Stadium)	1998	3-5-0	.375
Nissan Stadium	1999-2020	98-74-0	.570



## NISSAN STADIUM RECORD WHEN ...

The Titans at Nissan Stadium (1999-present):

	Games	Record	Pct.
Regular Season	172	98-74	.570
Postseason	4	2-2	.500
Combined	176	100-76	.568

Record When	Reg. Season	Playoffs
September	20-15	
October	23-21	
November	22-16	
December	31-21	
January	2-1	2-2
Thursday	4-2	
Friday	0-1	
Saturday	2-1	2-1
Sunday	85-67	0-1
Monday	6-3	
Tuesday	1-0	
Against own division	41-30	0-1
Against AFC	72-58	2-2
Against NFC	26-16	
Overtime games	7-6	1-0
In primetime	12-10	
Temperature 80+	7-6	
Temperature <40	8-10	1-0
Titans score 20 points	81-31	2-0
Titans score 30 points	36-5	1-0
Titans allow <20 points	63-13	1-1
<u>Titans allow &lt;10 points</u>	13-0	
Titans net 300 yards	74-44	1-2
<u>Opponents net &lt;300 yar</u>	ds 48-10	1-2
Titans commit 0 turnover	rs 31-10	
Titans force 2 turnovers	64-23	

## WINNING AT HOME

Since the midway point of the 2016 season, the Titans have been one of the NFL's most successful teams at home. In that time, the Titans have won 23 of their 32 games at Nissan Stadium.

In 2018, the Titans won six games and lost twice at Nissan Stadium. They followed that with a 4-4 home record in 2019.

Since the weekend of their 2016 home victory over the Jaguars (Oct. 27, 2016), the Titans' winning percentage in home games is one of the highest in the NFL.

Highest winning percentage in home games (regular season) since Week 8 of 2016 (Oct. 27, 2016):

Tea	m	Wins	Losses	Ties	Win Pct
1.	New England Patriots	25	7	0	.781
	Baltimore Ravens	25	7	0	.781
3.	New Orleans Saints	25	8	0	.758
4.	Tennessee Titans	23	9	0	.719
	Pittsburgh Steelers	23	9	0	.719
	Kansas City Chiefs	23	9	0	.719
7.	Green Bay Packers	21	8	1	.717
8.	Dallas Cowboys	22	11	0	.667
9.	Seattle Seahawks	21	11	0	.656
10.	Philadelphia Eagles	21	11	1	.652

Fourth Round

Fifth Round

Sixth Round

Undrafted

Seventh Round

## FANS RETURN TO NISSAN STADIUM

On Sept. 17, the Titans announced that Nissan Stadium will open at limited capacity beginning with the Oct. 4 Titans home game against the Pittsburgh Steelers. The three October home games will gradually increase in capacity with the goal of reaching a fixed capacity for the remaining games in November and December.

The Oct. 4 game will be open to season ticket members up to 10 percent of the stadium's capacity, which is roughly 7,000 fans in the lower bowl and club levels. The next October home game (Oct. 11) will allow 12.5 percent and the third (Oct. 18) 15 percent. For November until the end of the season, capacity could reach 21 percent, which is the maximum capacity the facility can accommodate under current CDC guidelines. Outside of the seating bowl, suites will operate at a limited capacity.

"We are thrilled to welcome fans back to Nissan Stadium and can't thank Mayor Cooper and the Metro Nashville Public Health Department enough for their collaboration in making this possible," said Titans President and CEO Burke Nihill. "The health and safety of our fans, players and staff remains our top priority and we felt like a gradual capacity plan was the right call, knowing that we may need to be flexible as time goes on. We feel confident that our Safe Stadium Plan will give everyone a safe and comfortable experience as they return to our gates."

Detailed information on the Safe Stadium Plan can be found at www.tennesseetitans.com/safestadium. Key components include:

- · Socially-distant seating pods accommodating parties of one to a maximum of six people
- · Mobile ticketing and parking, to eliminate physical contact while scanning passes
- · Mandatory face coverings at all times, except when actively eating or drinking
- · Over 300 hand sanitizing stations throughout the stadium
- · Individually-wrapped food items at concession stands
- · Elimination of all smoking and vaping areas in the facility
- · Health screenings and personal protective equipment for all Nissan Stadium employees
- · A comprehensive cleaning plan during events for bathrooms and near concession areas

Fans will be asked to arrive early and head straight to the gates after they arrive. After consulting with local and national health experts, there will be no tailgating or pregame activities allowed outside of the stadium. The stadium will have dedicated security crews throughout Nissan Stadium to enforce all Safe Stadium policies.



## TITANS ROSTER BREAKDOWN

On the Titans' 53-man roster (as of Oct. 24), there are 23 offensive players, 25 defensive players and three specialists with one spot temporarily unfilled. Seventeen of the 52 players were added to the roster since the end of the 2019 campaign.

#### The following is a closer breakdown of the 53-man roster (52 players on roster as of Oct. 25, 2020):

Vooro in NEL (including	2020).	First-Round Draft Picks:
Years in NFL (including 15th	-	T Isaiah Wilson (2020)
13th	2 1	
	·	DL Jeffery Simmons (2019)
12th	0	ILB Rashaan Evans (2018)
11th	1	WR Corey Davis (2017)
10th	0	OLB Vic Beasley Jr. (2015)
9th	5	OLB Jadeveon Clowney (2014)
8th	1	S Kenny Vaccaro (2013)
7th	4	QB Ryan Tannehill (2012)
6th	5	CB Johnathan Joseph (2006)
5th	5	
4th	3	Pro Bowl Seasons:
3rd	8	OLB Vic Beasley (2016)
2nd	9	CB Malcolm Butler (2015-16)
1st	2	S Kevin Byard (2017)
Rookie	6	OLB Jadeveon Clowney (2016-
		18)
By Age (53-man roster	as of the	K Stephen Gostkowski (2008,
first regular season gar	ne, Sept.	2013-15)
14, 2020):		RB Derrick Henry (2019)
20-24	17	CB Johnathan Joseph (2011-12)
25-28	22	P Brett Kern (2017-19)
29-32	11	QB Ryan Tannehill (2019)
33+	3	
		Super Bowl Victories:
By Position:		CB Malcolm Butler (2014, 2016)
ILB	5	K Stephen Gostkowski (2014,
OLB	4	2016, 2018)
OL	9	2010, 2010)
CB	6	Drafted by the Titans: 17
DL	6	New players in 2020: 17
WR	5	Oldest player:
S	5	K Stephen Gostkowski (1/28/84)
TE	4	Youngest player:
RB/FB	3	T Isaiah Wilson (2/12/99)
Specialists	3	Tallest player:
QB	2	OL Dennis Kelly (6-8)
QD	2	Shortest player:
By Draft Round:		WR Kalif Raymond (5-8)
First Round	9	
Second Round	9 6	
	3	
Third Round	3	

## States that produced the most current Titans (high school location):

California - 9 (Jayon Brown, Dane Cruikshank, Matt Dickerson, Jamil Douglas, Nick Dzubnar, Jeremy McNichols, Daniel Munyer, Ty Sambrailo, Geoff Swaim)

Georgia - 5 (Vic Beasley Jr., Kevin Byard, Isaiah Mack, Chris Milton, Kalif Raymond)

Texas - 5 (Aaron Brewer, Joshua Kalu, Derick Roberson, Ryan Tannehill, Kenny Vaccaro)

#### Universities that produced the most current Titans:

5

8

1

3

17

Alabama, Clemson, Georgia, Indiana, Nebraska, Penn State, South Carolina, Texas, Toledo, UCLA (tie) - 2

**STATISTICS** 

ROSTERS

MEDIA

## TITANS/OILERS ALL-TIME RECORD

	w	L	т
Regular Season:	445	471	6
Home	256	204	2
Road	189	267	4
As Titans (1999-present)	178	164	0
As Oilers (1960-1998)	267	307	6
Postseason:	17	21	0
Home	6	5	0
Road	11	15	0
Super Bowl (XXXIV)	0	1	0
As Titans (1999-present)	8	8	0
As Oilers (1960-1998)	9	13	0

**All-time playoff appearances by the Oilers/Titans:** 1960, 1961, 1962, 1967, 1969, 1978, 1979, 1980, 1987, 1988, 1989, 1990, 1991, 1992, 1993, 1999, 2000, 2002, 2003, 2007, 2008, 2017, 2019

**All-time division titles by the Oilers/Titans:** 1960, 1961, 1962, 1967, 1991, 1993, 2000, 2002, 2008

## FOUR CONSECUTIVE WINNING SEASONS

In 2019, the Titans recorded their fourth season with a winning record in four seasons since **Jon Robinson** was hired as general manager.

In the "Titans era" (1999–present), it marks the first time the team has had as many as three consecutive winning campaigns.

With 9-7 records every season from 2016 through 2019, the Titans own the fourth-longest active streak of winning seasons in the NFL through 2019. Only the New England Patriots (19), Seattle Seahawks (eight) and Kansas City Chiefs (seven) have longer streaks.

#### Most current consecutive winning seasons (through 2019):

Теа	m	Total	Seasons
1.	New England Patriots	19	2001-2019
2.	Seattle Seahawks	8	2012-2019
3.	Kansas City Chiefs	7	2013-2019
4.	Tennessee Titans	4	2016-2019
5.	New Orleans Saints	3	2017-2019
	Baltimore Ravens	3	2017-2019
	Philadelphia Eagles	3	2017-2019
	Los Angeles Rams	3	2017-2019

## WINNING IN THE AFC SOUTH

From 2017 through 2019, the Titans were 11-7 in games versus AFC South opponents. Their .611 winning percentage was the best in the division during that time period.

The Titans finished the 2017 regular season with a 5-1 record in the AFC South, giving them their second-best divisional record since the formation of the AFC South in 2002. In 2018 and 2019, the Titans went 3-3 within the division.

#### Best division winning percentage in the AFC South from 2017–2020:

Теа	m	Wins	Losses	Ties	Win %
1.	Tennessee Titans	13	7	0	.650
2.	Houston Texans	10	10	0	.500
3.	Indianapolis Colts	9	10	0	.474
4.	Jacksonville Jaguars	8	13	0	.381

# Best final division records for the Titans since the AFC South was formed in 2002:

Sea	ason	Wins	Losses	Win %
1.	2002	6	0	1.000
2.	2017	5	1	.833
3.	2008	4	2	.667
	2003	4	2	.667
	2006	4	2	.667
	2007	4	2	.667
7.	2019	3	3	.500
	2018	3	3	.500
	2011	3	3	.500

## TOP OFFENSES IN 2020

The 2020 Titans currently rank among the NFL leaders in total offense (yards per game) and scoring offense (points per game).

#### NFL's top-ranked offenses in 2020 (yards per game):

Tea	m	Yards Per Game
1.	Seattle Seahawks	425.2
2.	Arizona Cardinals	419.1
3.	Dallas Cowboys	418.0
4.	Los Angeles Chargers	405.8
5.	Tennessee Titans	401.3
6.	Atlanta Falcons	401.0
7.	Kansas City Chiefs	398.3
8.	Green Bay Packers	393.7
9.	Las Vegas Raiders	390.7
10.	Los Angeles Rams	388.2

#### Most points per game in 2020:

Tea	m	Points Per Game
1.	Seattle Seahawks	33.8
2.	Green Bay Packers	32.8
3.	Tampa Bay Buccaneers	31.7
4.	Tennessee Titans	31.3
5.	Kansas City Chiefs	31.1
6.	Pittsburgh Steelers	30.5
7.	New Orleans Saints	30.0
8.	Baltimore Ravens	29.8
9.	Arizona Cardinals	29.0
10.	Cleveland Browns	28.6

## YARDS PER PLAY, 2019-2020

Since the start of the 2019 season, the Titans rank as one of the top NFL teams in average net yards per offensive play.

The 2019 Titans finished the season with 5,805 total yards on 949 total plays. Their average of 6.12 yards per play was the fourth-best in the NFL.

#### Highest average yards per play since 2019:

Теа	m	Yards Per Play
1.	Dallas Cowboys	6.22
2.	Kansas City Chiefs	6.19
3.	Tennessee Titans	6.10
4.	Baltimore Ravens	6.02
5.	San Francisco 49ers	5.98
6.	Seattle Seahawks	5.97
7.	Minnesota Vikings	5.96
8.	Las Vegas Raiders	5.91
	New Orleans Saints	5.91
10.	Los Angeles Chargers	5.87

## TOUCHDOWNS FROM 2019-2020

Since the beginning of the 2019 season, the Titans are near the top of the NFL in total touchdowns scored.

The Titans tied for third in the NFL in 2019 with 54 total touchdowns. That ranked second all-time for the franchise behind only the 1961 club, which had 66 touchdowns.

#### Most total touchdowns since 2019:

Tear	n	Total Touchdowns
1.	Baltimore Ravens	84
2.	Tampa Bay Buccaneers	81
3.	San Francisco 49ers	78
4.	Tennessee Titans	77
5.	Seattle Seahawks	76
	Kansas City Chiefs	76
7.	New Orleans Saints	73
8.	Dallas Cowboys	70
9.	Green Bay Packers	68
10.	Philadelphia Eagles	66
	Minnesota Vikings	66

## **RED ZONE SUCCESS SINCE 2019**

Since the start of the 2019 season, the Titans have been one of the NFL's most efficient teams in the red zone.

During the 2019 campaign, they scored touchdowns on 75.6 percent (34 of 45) of their drives inside the opponent's 20-yard line to lead the league. That was the third-best figure in the NFL since 1991 and the highest since the 2013 Denver Broncos (76.1 percent).

#### Top red zone offenses (touchdown percentage) from 2019–2020:

Team		uchdowns	Drives	TD Pct.
1.	Tennessee Titans	54	70	77.1%
2.	Tampa Bay Buccaneers	s 57	82	69.5%
3.	Seattle Seahawks	56	81	69.1%
4.	Green Bay Packers	50	75	66.7%
5.	Baltimore Ravens	55	83	66.3%
6.	Philadelphia Eagles	50	77	64.9%
	Cleveland Browns	48	74	64.9%
8.	Minnesota Vikings	49	76	64.5%
9.	Houston Texans	47	74	63.5%
10.	Los Angeles Rams	52	82	63.4%

## SCORING DEFENSE, 2018-20

The Titans defense allowed 18.9 points per game in 2018, which was the third-best average in the NFL. It was the Titans' lowest average points allowed since 2008 (14.6). The Titans surrendered 21 or fewer points in 10 of their 16 games in 2018, **Mike Vrabel's** first season as Titans head coach. Since the beginning of the 2018 campaign, the Titans have allowed the fourth-fewest points in the NFL.

#### Fewest points allowed per game from 2018–2020:

Tea	m	Points Allowed/Game
1.	Baltimore Ravens	17.7
2.	New England Patriots	18.2
3.	Chicago Bears	18.3
4.	Pittsburgh Steelers	20.6
5.	Tennessee Titans	20.7
6.	Buffalo Bills	20.8
7.	Denver Broncos	21.5
8.	Los Angeles Chargers	21.8
9.	Indianapolis Colts	21.9
10.	Minnesota Vikings	22.0

## LEAST PENALIZED TEAMS FROM 2018-2020

Under head coach **Mike Vrabel**, who was named to his current post in 2018, the Titans have been one of the NFL's least penalized teams.

From 2018-19, the Titans were called for the second-fewest total penalties in the NFL—181 total penalties.

In 2018, the Titans were called for only 82 penalties, leading the NFL and setting a team record for the lowest number in a 16-game season (since 1978, excluding strike-shortened 1982 and 1987 seasons). They received no more than four penalties in nine of their 16 games. The previous franchise record for fewest penalties in a 16-game season was 84 by the 1983 Oilers.

#### Fewest total penalties from 2018–2020:

Теа	m	Penalties
1.	New England Patriots	202
2.	Tennessee Titans	214
3.	Minnesota Vikings	215
4.	Carolina Panthers	219
5.	Miami Dolphins	228
6.	Indianapolis Colts	236
7.	Green Bay Packers	238
8.	Los Angeles Rams	238
9.	Philadelphia Eagles	241
10.	New York Giants	241

## TURNOVER DIFFERENTIAL

The Titans currently stand in first place in the NFL with a plus-nine turnover differential in 2020. They have a total of 12 takeaways and three giveaways.

#### Highest turnover differential in 2020:

				Turnover
Team		Takeaways	Giveaways	Differential
1.	Tennessee Titans	12	3	+9
2.	Kansas City Chiefs	13	5	+8
3.	Baltimore Ravens	11	5	+6
4.	Cleveland Browns	14	9	+5
	Tampa Bay Buccanee	rs 12	7	+5
	Seattle Seahawks	12	7	+5
7.	Detroit Lions	7	4	+3
	Indianapolis Colts	10	7	+3
9.	(six tied)			+2

## WINNING CLOSE GAMES

The Titans won their first three games of 2020 by a total of six points—a 16-14 victory at Denver followed by a 33-30 win against the Jaguars and a 31-30 win at Minnesota.

In 2019, with **Ryan Tannehill** piloting the offense, they earned a pair of three-point wins: 23-20 over the Los Angeles Chargers (Oct. 20) and 35-32 against the Kansas City Chiefs (Nov. 10).

Their five total wins in games decided by three points or less since the start of 2019 ties them for the most in the NFL.

#### Most wins in games decided by three points or less, 2019-2020:

Tear	m	Wins
1.	Tennessee Titans	5
	Seattle Seahawks	5
	New Orleans Saints	5
	Houston Texans	5
5.	Detroit Lions	4
6.	San Francisco 49ers	3
	Chicago Bears	3
	Baltimore Ravens	3
	Buffalo Bills	3
	Arizona Cardinals	3
	Indianapolis Colts	3



Name

17

Tannehill, Ryan

Woodside, Logan



no interceptions. It was the best passer rating for the club since Marcus Mariota's 149.8 against Green Bay on Nov. 13, 2016. It was Tannehill's second-highest career passer rating in a game with a minimum of 20 attempts, topped only by his 155.3 against the Oakland Raiders on Sept. 23, 2018. He tied his career high with four touchdown passes, becoming the first Titans quarterback with four or more touchdown passes in a game since Mariota's 2016 performance against Green Bay. Tannehill's four touchdown passes against the Jaguars included a 13-yard pass to tight end Jonnu Smith and a nine-yard strike to wide receiver Corey Davis in the first quarter, a four-yard touchdown to Smith in the second quarter, and finally an 18-yard toss to wide receiver Adam Humphries in the third quarter. He registered his 18th career game with three or more touchdown passes and reached 150 career touchdown passes on his third touchdown pass of the day. He extended his career-best streak and set a franchise record with his ninth consecutive regular season game with at least two touchdown passes. Marcus Mariota established the previous team record with eight consecutive games in 2016 with two touchdown passes. He also extended his streak to 12 consecutive regular season games with at least one touchdown pass, the longest streak by a Titans quarterback since Steve McNair set the franchise record from 2001 to 2002 with 23 consecutive games with a touchdown pass. He posted his NFL-high 10th game with at least two touchdown passes and no interceptions since he stepped into the starting lineup for the Titans in Week 7 of 2019, including the regular season and postseason. Tannehill owns 27 such games in his career. He registered his 18th career game-winning drive and his fifth as a member of the Titans.

> At Minnesota (9/27), completed 23 of 37 passes for 321 yards with one interception. He registered his 20th career 300-yard passing game and his first of 2020. He had three passes of more than 35 yards: a 44-yard completion to Kalif Raymond during the opening series, a 38-yard strike to Corey Davis in the third quarter and a 61-yard bomb to Raymond in the third quarter. He became the first NFL quarterback since Matt Ryan in 2015 with a game-winning drive in each of his team's first three games of a season, logging his 19th career game-winning drive and his sixth as a member of the Titans. He led the offense to eight total scoring drives, including five scoring drives in the second half.

Against Buffalo (10/13), completed 21 of 28 passes (75.0 percent) for 195 yards with three touchdowns and no interceptions. His passer rating of 129.3 was the ninth-best single-game mark of his career (minimum 20 attempts). He added 42 rushing yards, including a 10-yard rushing touchdown in the second quarter and a 23-yard run for a first down in the fourth quarter. He recorded the second game of his career with at least three passing touchdowns and at least one rushing touchdown, matching what he achieved as a member of the Miami Dolphins against the Denver Broncos on Nov. 23, 2014. His three touchdown passes included a 16-yard pass to A.J. Brown on his first attempt of the game, a four-yard touchdown pass to Jonnu Smith in the third quarter and a seven-yard toss to Smith in the fourth guarter.

> Against Houston (10/18), completed 30 of 41 passes for 366 yards with four touchdowns and one interception for a passer rating of 122.6. His yardage total was the fifth-highest number of his career and his secondhighest figure in a Titans uniform. His four touchdown passes tied a career high and included a seven-yard pass to tight end Anthony Firkser and a six-yard strike to wide receiver A.J. Brown in the first quarter, a 22-yard touchdown to wide receiver Adam Humphries in the second quarter, and finally a seven-yard toss to Brown in the fourth quarter. He helped lead the Titans back from a late deficit with his second touchdown pass to A.J. Brown



6-1 213 1 Toledo #17 = QB RYAN TANNEHILL

College

Texas A&M

TITANS

QUARTERBACKS

Exp

9

Wt

217

6-4, 207, 9th Year (2nd with Titans), Texas A&M Click for complete bio

Ht

6-4

Quarterback Ryan Tannehill is in his ninth NFL season and his second campaign with the Titans in 2020. He received a multi-year contract extension during the 2020 offseason.

In 2019, Tannehill took control as the team's starting quarterback in Week 7 and subsequently led the Titans to the playoffs and an appearance in the

AFC championship game. In his 13 starts, including the regular season and playoffs, the Titans went 9-4.

Tannehill set single-season franchise records and led the NFL with a 117.5 passer rating and a passing average of 9.6 yards per attempt. His passer rating was the fourth-highest figure in NFL history among qualifiers. Additionally, he set a club record and placed third in the NFL with a 70.3 completion percentage.

Tannehill was named AFC Offensive Player of the Month for December 2019 and was named to his first career Pro Bowl. He also won the Associated Press Comeback Player of the Year Award.

Originally a first-round selection (eighth overall) by the Miami Dolphins in the 2012 NFL Draft, Tannehill was acquired by the Titans in a trade with the Dolphins on March 15, 2019. The Titans sent a 2019 seventh-round pick and a 2020 fourth-round selection to Miami in exchange for Tannehill and a 2019 sixth-rounder

Over his seven seasons in Miami, he started 88 games, threw for 20,434 yards and 123 touchdowns, and rushed for 1,210 yards and six scores. When he left Miami, he ranked second in franchise history behind Chad Pennington in both career completion percentage (62.8) and career passer rating (87.0). He authored 13 game-winning drives for the Dolphins.

During the first four seasons of his career (2012-15), Tannehill's passing vardage total-15,460 vards-was the third highest mark in NFL history, behind only Peyton Manning and Dan Marino. Tannehill's two 4,000-yard passing seasons (2015 and 2014) were the only ones recorded by a Dolphins quarterback other than Marino (six times). The Dolphins reached the playoffs in 2016, breaking an eight-year postseason drought.

A native of Big Spring, Texas, Tannehill attended Texas A&M, where he earned honorable mention All-America honors as a senior. He played both quarterback and wide receiver, passing for 5,450 yards and 42 touchdowns and adding 112 receptions for 1,596 yards and 10 scores.

#### 2020 Notes:

> At Denver (9/14), opened the season on Monday Night Football with a 97.9 passer rating after completing 29 of 43 passes for 249 yards with two touchdowns and no interceptions. He also rushed for 14 yards on three attempts. He registered his 17th career game-winning drive and his fourth as a member of the Titans. On the team's final drive, which ended with the go-ahead 25-yard field goal by Stephen Gostkowski, Tannehill completed five of seven attempts for 40 yards. His two touchdown passes included a one-yard pass to tight end MyCole Pruitt in the second quarter and a one-yard touchdown toss to tight end Jonnu Smith in the fourth quarter. He extended his streak to 11 consecutive regular season games with at least one touchdown pass and extended his streak to eight consecutive regular season games with at least two touchdown passes. His 43 passing attempts were his most in a game since Sept. 18, 2016 (45 vs. New England).

> Against Jacksonville (9/20), registered his 100th career start in the regular season and recorded a 145.7 passer rating-the seventh best single-game passer rating in franchise history (minimum 20 attempts)by completing 18 of 24 attempts for 239 yards with four touchdowns and GAME PREVIEW

#### TennesseeTitans.com/Media

Week 8: Titans vs. Bengals

GAME PREVIEW

EAM NOTES

**PLAYER NOTES** 

with four seconds remaining in the fourth quarter. The extra point tied the score at 36-36. During the game-tying two-minute drive, he completed eight of nine attempts for 76 yards. The Titans' overtime scoring drive registered as his 20th career game-winning drive and his seventh in a Titans uniform. It was his fourth game-winning drive of 2020. He completed his final 10 passes of the game in the fourth guarter and overtime. His 13 touchdown passes through five games tied for the second-highest total in franchise history through the first five games of a season, trailing only George Blanda, who holds the top spot for the franchise with 14 in 1962 and also had 13 in 1966. Tannehill's 364 passing yards ranked 11th for the franchise in its "Titans era" (since 1999). He registered his third career game with three touchdown passes in the first half. He was named FedEx Air Player of the Week for his performance.

> Against Pittsburgh (10/25), completed 18 of 30 passes for 220 yards with two touchdowns and no interceptions for a passer rating of 104.9. His

two touchdown passes included a five-yarder to Corey Davis in the second quarter and a 73-yarder to A.J. Brown in the third quarter. The latter tied for his fourth-longest career pass and his second-longest pass in a Titans uniform. It was his third consecutive game with multiple touchdown passes and his fifth such outing in six contests in 2020. He made his 16th regular season start with the Titans since first appearing in the starting lineup against the Los Angeles Chargers on Oct. 20, 2019. In that span of time, he was 327-of-473 passing (69.1 percent) for 4,188 yards, 37 touchdowns, seven interceptions and a NFL-best passer rating of 116.5. His 116.5 passer rating was the best in NFL history by a player in his first 16 starts with a team (starts only), topping the 111.8 passer rating by Kansas City's Patrick Mahomes in his first 16 starts from 2017-18. He reached 160 career touchdown passes against Pittsburgh.

Tannehill's	2020	Gam	e-by-C	<u>Same</u> S	tatistic	5:														
					F	assing											R	lushing		
Date/Opp	W-L	G/S	Att	Cmp	Pct	Yds	Yd/Att	TD	TD%	Int	Int%	Lg	Sack	Lost	Rate	Att	Yds	Avg	Lg	TD
9/14 at Den	W	QB	43	29	67.4	249	5.8	2	4.7	0	0.0	23	1	2	97.9	3	14	4.4	11	0
9/20 vs. Jax	k W	QB	24	18	75.0	239	10.0	4	16.7	0	0.0	63	1	8	145.7	4	12	3.0	8	0
9/27 at Min	W	QB	37	23	62.2	321	8.7	0	0.0	1	2.7	61	1	11	78.8	4	9	2.3	10	0
10/13 vs. B	uf W	QB	28	21	75.0	195	7.0	3	10.7	0	0.0	20	0	0	129.3	4	42	10.5	23	1
10/18 vs. H	ou W	QB	41	30	73.2	366	8.9	4	9.8	1	2.4	53	2	26	122.6	0	0	-	-	0
10/25 vs. P	it L	QB	30	18	60.0	220	7.3	2	6.7	0	0.0	73	2	10	104.9	2	5	2.5	4	0
11/1 at Cin																				
<u>11/8 vs. Chi</u>	i i																			
11/12 vs. In	d																			
11/22 at Ba	I																			
11/29 at Ind	l																			
12/6 vs. Cle	)																			
12/13 at Ja	x																			
12/19-20 vs	s. Det																			
12/27 at GE	3																			
1/3 at Hou																				
Tonnohille	Core		aulor	Saaac-	Station	ion (20)	12 10	46 Mi	ami).											
Tannehill's	Care	er <u>Re</u>	guiar	Season	-	assing			ann).							1	R	ushing		
Year	G	s	Att	Cmp	Pct	Yds		TD	TD%	Int	Int%	Lq	Sack	Lost	Rate	Att	Yds	Avg	Lg	TD
2012	16	16	484	282	58.3	3,294	6.8	12	2.5	13	2.7	80	35	234	76.1	49	211	4.3	31	2

Tear	G	3	All	Cillp	FUL	Tus	TU/All	טו	10/0	IIII	IIIL /0	Ly	Jack	LUSI	Nale	All	Tus	Avy	Ly	
2012	16	16	484	282	58.3	3,294	6.8	12	2.5	13	2.7	80	35	234	76.1	49	211	4.3	31	2
2013	16	16	588	355	60.4	3,913	6.7	24	4.1	17	2.9	67	58	399	81.7	40	238	6.0	48	1
2014	16	16	590	392	66.4	4,045	6.9	27	4.6	12	2.0	50	46	337	92.8	56	311	5.6	40	1
2015	16	16	586	363	61.9	4,208	7.2	24	4.1	12	2.0	54	45	420	88.7	32	141	4.4	28	1
2016	13	13	389	261	67.1	2,995	7.7	19	4.9	12	3.1	74	29	216	93.5	39	164	4.2	18	1
2017	0	0						Ir	njured F	leser	/e									
2018	11	11	274	176	64.2	1,979	7.2	17	6.2	9	3.3	75	35	279	92.7	32	145	4.5	20	0
2019	12	10	286	201	70.3	2,742	9.6	22	7.7	6	2.1	91	31	212	117.5	43	185	4.3	25	4
2020	6	6	203	139	68.5	1,590	7.8	15	7.4	2	1.0	73	7	53	112.3	17	82	4.8	23	1
Totals	106	104	3,400	2,169	63.8	24,766	7.3	160	4.7	83	2.4	91	286	2,150	91.1	308	1,477	4.8	48	11

	Passing											R	ushing							
Year	G	S	Att	Cmp	Pct	Yds	Yd/Att	TD	TD%	Int	Int%	Lg	Sack	Lost	Rate	Att	Yds	Avg	Lg	TD
2016	0	0	0	0	-	0	-	0	-	0	-	-	0	0	-	0	0	-	-	0
2019	3	3	60	36	60.0	369	6.2	5	8.3	1	1.7	45	5	40	98.5	13	35	2.7	9	1
Totals	3	3	60	36	60.0	369	6.2	5	8.3	1	1.7	45	5	40	98.5	13	35	2.7	9	1

Tannehill's Regular Season Single-Game Highs:
Attempts - 58 at N.Y. Jets (11/29/15)
Completions - 35 vs. Minnesota (12/21/14)
Passing Yards - 431 at Arizona (9/30/12)
<b>Touchdown Passes -</b> 4 (Four times, last vs. Houston, 10/18/20)
Long Completion - 91t at Oakland (12/8/19)
Completion Percentage - 79.3 vs. L.A. Chargers (10/20/19)
Passer Rating - 155.3 vs. Oakland (9/23/18)
Rushing Attempts - 8 (Twice, last at N.Y. Jets 9/16/18)
Rushing Yards - 56 at Pittsburgh (12/8/13)
Long Rush - 48 at Pittsburgh (12/8/13)
Rushing Touchdowns - 2 vs. Jacksonville (11/24/19)

Tannehill's Playoff Single-Game Highs: Attempts - 31 at Kansas City (1/19/20) Completions - 21 at Kansas City (1/19/20) Passing Yards - 209 at Kansas City (1/19/20) Touchdown Passes - 2 (Twice, last at Kansas City, 1/19/20) Long Completion - 45t at Baltimore (1/11/20) Completion Percentage - 67.7 at Kansas City (1/19/20) Passer Rating - 108.1 at Kansas City (1/19/20) Rushing Attempts - 6 at Baltimore (1/11/20) Rushing Yards - 13 at Baltimore (1/11/20) Long Rush - 9 at Baltimore (1/11/20) Rushing Touchdowns - 1 at Baltimore (1/11/20)

**STATISTICS** 

# 2020 NFL PASSING LEADERS

 $\ensuremath{\textbf{Ryan}}$  Tannehill ranks among the 2020 NFL passing leaders in several categories.

#### Highest passer rating in 2020 (qualifiers only):

Play	/er	Team	Passer Rating
1.	Russell Wilson	Seattle Seahawks	119.5
2.	Aaron Rodgers	Green Bay Packers	113.4
3.	Derek Carr	Las Vegas Raiders	112.8
4.	Ryan Tannehill	Tennessee Titans	112.3
5.	Patrick Mahomes	Kansas City Chiefs	109.8
6.	Deshaun Watson	Houston Texans	108.7
7.	Justin Herbert	Los Angeles Chargers	s 108.1
8.	Drew Brees	New Orleans Saints	105.8
9.	Josh Allen	Buffalo Bills	105.0
10.	Tom Brady	Tampa Bay Buccanee	ers 102.7

#### Highest completion percentage in 2020 (qualifiers only):

Play	<i>y</i> er	Team	Comp. Pct.
1.	Drew Brees	New Orleans Saints	72.6
2.	Teddy Bridgewater	Carolina Panthers	72.2
3.	Derek Carr	Las Vegas Raiders	72.0
4.	Russell Wilson	Seattle Seahawks	71.2
5.	Ryan Fitzpatrick	Miami Dolphins	70.1
6.	Philip Rivers	Indianapolis Colts	69.7
7.	Deshaun Watson	Houston Texans	69.5
8.	Ryan Tannehill	Tennessee Titans	68.5
9.	Ben Roethlisberger	Pittsburgh Steelers	68.2
10.	Dak Prescott	Dallas Cowboys	68.0

#### Most touchdown passes in 2020:

Pla	yer	Team	TD Passes
1.	Russell Wilson	Seattle Seahawks	22
2.	Tom Brady	Tampa Bay Buccaneers	s 18
3.	Aaron Rodgers	Green Bay Packers	17
4.	Patrick Mahomes	Kansas City Chiefs	16
	Josh Allen	Buffalo Bills	16
6.	Ryan Tannehill	Tennessee Titans	15
	Deshaun Watson	Houston Texans	15
	Baker Mayfield	Cleveland Browns	15
9.	(four tied)		13

## A NEW START

Since **Ryan Tannehill's** first start with the Titans, which took place Oct. 20, 2019 against the Los Angeles Chargers, he has been one of the NFL's passing leaders in several categories. He leads the NFL in that time period in passer rating.

# Highest passer rating since Ryan Tannehill became the Titans starter in Week 7 of 2019 (minimum 224 attempts):

Play	/er	Att	Cmp	Pct	Yds	TD	Int	Rating
1.	Ryan Tannehill	473	327	69.1	4,188	37	7	116.5
2.	Lamar Jackson	368	240	65.2	2,755	35	3	115.9
3.	Drew Brees	542	400	73.8	4,189	36	5	114.1
4.	Derek Carr	563	395	70.2	4,663	28	7	106.5
5.	Russell Wilson	546	360	65.9	4,296	39	11	105.2
6.	Patrick Mahomes	496	331	66.7	3,826	28	5	104.5
7.	Aaron Rodgers	558	353	63.3	4,069	35	4	103.1
8.	Jimmy Garoppolo	454	310	68.3	3,827	27	12	102.9
9.	Matthew Stafford	322	208	64.6	2,692	20	7	102.4
10.	Kirk Cousins	464	312	67.2	3,704	28	13	99.8

# 2019 NFL PASSING LEADERS

**Ryan Tannehill** led the NFL in 2019 with a 117.5 passer rating and a 9.6-yard passing average. He also placed third in completion percentage (70.3) and second in touchdown percentage (7.7).

Tannehill became the organization's only quarterback other than **Steve McNair** in 2003 to lead the NFL in passer rating. New Orleans' **Drew Brees** finished in second place behind Tannehill with a 116.3 passer rating.

#### Highest passer rating in 2019 (qualifiers only):

Play	/er	Team	Passer Rating
1.	Ryan Tannehill	Tennessee Titans	117.5
2.	Drew Brees	New Orleans Saints	116.3
3.	Lamar Jackson	Baltimore Ravens	113.3
4.	Kirk Cousins	Minnesota Vikings	107.4
5.	Russell Wilson	Seattle Seahawks	106.3
6.	Matthew Stafford	Detroit Lions	106.0
7.	Patrick Mahomes	Kansas City Chiefs	105.3
8.	Jimmy Garoppolo	San Francisco 49ers	102.0
9.	Derek Carr	Oakland Raiders	100.8
10.	Dak Prescott	Dallas Cowboys	99.7

#### Highest completion percentage in 2019 (qualifiers only):

Play	yer	Team	Comp. Pct.
1.	Drew Brees	New Orleans Saints	74.3
2.	Derek Carr	Oakland Raiders	70.4
3.	Ryan Tannehill	Tennessee Titans	70.3
4.	Kirk Cousins	Minnesota Vikings	69.1
	Jimmy Garoppolo	San Francisco 49ers	69.1
6.	Deshaun Watson	Houston Texans	67.3
7.	Matt Ryan	Atlanta Falcons	66.2
8.	Russell Wilson	Seattle Seahawks	66.1
	Lamar Jackson	Baltimore Ravens	66.1
10.	Philip Rivers	Los Angeles Chargers	66.0

#### Highest passing average in 2019 (yards per attempt; qualifiers only):

Pla	yer	Team	Yards/Att.	
1.	Ryan Tannehill	Tennessee Titans	9.6	
2.	Matthew Stafford	Detroit Lions	8.6	
3.	Jimmy Garoppolo	San Francisco 49ers	8.4	
4.	Patrick Mahomes	Kansas City Chiefs	8.3	
5.	Dak Prescott	Dallas Cowboys	8.2	
	Jameis Winston	Tampa Bay Buccaneers	8.2	
7.	Kirk Cousins	Minnesota Vikings	8.1	
8.	Russell Wilson	Seattle Seahawks	8.0	
9.	Derek Carr	Oakland Raiders	7.9	
	Drew Brees	New Orleans Saints	7.9	

#### Highest touchdown percentage in 2019 (qualifiers only):

ver	Team	TD Pct.
Lamar Jackson	Baltimore Ravens	9.0
Ryan Tannehill	Tennessee Titans	7.7
Drew Brees	New Orleans Saints	7.1
Matthew Stafford	Detroit Lions	6.5
Russell Wilson	Seattle Seahawks	6.0
Kirk Cousins	Minnesota Vikings	5.9
Jimmy Garoppolo	San Francisco 49ers	5.7
Patrick Mahomes	Kansas City Chiefs	5.4
Jameis Winston	Tampa Bay Buccaneers	5.3
Deshaun Watson	Houston Texans	5.3
	Lamar Jackson <b>Ryan Tannehill</b> Drew Brees Matthew Stafford Russell Wilson Kirk Cousins Jimmy Garoppolo Patrick Mahomes Jameis Winston	Lamar JacksonBaltimore RavensRyan TannehillTennessee TitansDrew BreesNew Orleans SaintsMatthew StaffordDetroit LionsRussell WilsonSeattle SeahawksKirk CousinsMinnesota VikingsJimmy GaroppoloSan Francisco 49ersPatrick MahomesKansas City ChiefsJameis WinstonTampa Bay Buccaneers

# SINGLE-SEASON FRANCHISE RECORDS

**Ryan Tannehill's** 2019 regular season totals included 2,742 yards, 22 touchdowns and six interceptions on 201-of-286 passing. His passer rating of 117.5 ranked first in the NFL.

Tannehill set three of the franchise's major single-season passing records. He established new benchmarks for passer rating, completion percentage (70.3) and passing average (9.6).

**Steve McNair** established the franchise's single-season record with a passer rating of 100.4 in 2003, his MVP season. **Marcus Mariota** set the completion percentage mark for the club in 2018, completing 68.9 percent of his passes. For passing average (yards per attempt), **George Blanda** held the team record since 1961, the franchise's second season, when he averaged 9.2 yards per pass.

#### Single-season passer rating leaders, franchise history:

Pla	yer	Season	Rating	
1.	Ryan Tannehill	2019	117.5	
2.	Steve McNair	2003	100.4	
3.	Warren Moon	1990	96.8	
4.	Marcus Mariota	2016	95.6	
5.	Marcus Mariota	2018	92.3	

#### Single-season completion percentage leaders, franchise history:

Player		Season	Comp Pct	
1.	Ryan Tannehill	2019	70.3	
2.	Marcus Mariota	2018	68.9	
3.	Cody Carlson	1992	65.6	
4.	Warren Moon	1992	64.7	
5.	Ken Stabler	1980	64.1	

# Single-season passing average leaders (yards per attempt), franchise history:

Pla	yer	Season	Yards/Att	
1.	Ryan Tannehill	2019	9.6	
2.	George Blanda	1961	9.2	
3.	Steve McNair	2003	8.0	
	Warren Moon	1990	8.0	
5.	Warren Moon	1988	7.9	

## SEASON GAMES WITH A 130 RATING

**Ryan Tannehill** registered a total of six single-game passer ratings of 130 or greater in only 10 starts during the 2019 regular season. He tied Seattle's **Russell Wilson** with the most such performances in 2019 and also tied for the most by any NFL starting quarterback in any season since 1960. Green Bay's **Aaron Rodgers** (2011) and Dallas' **Tony Romo** (2014) are the only other quarterbacks to accomplish the feat.

In franchise history, former Oilers quarterback **Chris Chandler** previously had the most season games with a 130-plus passer rating, with four in 1995.

Most starts by a quarterback with a passer rating of 130.0 or greater, 1960–2019:

Pla	yer	Season	Team	Games
1.	Ryan Tannehill	2019	Tennessee Titans	6
	Russell Wilson	2019	Seattle Seahawks	6
	Tony Romo	2014	Dallas Cowboys	6
	Aaron Rodgers	2011	Green Bay Packers	6
5.	Lamar Jackson	2019	Baltimore Ravens	5
	Kirk Cousins	2019	Minnesota Vikings	5
	Matt Ryan	2016	Atlanta Falcons	5
	Aaron Rodgers	2014	Green Bay Packers	5
	Peyton Manning	2013	Denver Broncos	5
	Steve Young	1993	San Francisco 49ers	5
	Joe Montana	1989	San Francisco 49ers	5

## CONSECUTIVE GAMES WITH A 130 RATING

During the 2019 campaign, **Ryan Tannehill** produced a streak of four consecutive games with a passer rating greater than 130. The run included a 133.9 passer rating against the Kansas City Chiefs (Nov. 10), a 155.8 against the Jacksonville Jaguars (Nov. 24), a 131.2 at the Indianapolis Colts (Dec. 1) and a 140.4 at the Oakland Raiders (Dec. 8).

In franchise history, no quarterback prior to Tannehill had ever produced four consecutive starts with a passer rating of 100 or better (minimum 10 attempts per game). **Marcus Mariota** (2016) was the most recent of six Titans/Oilers signal callers to do so for three games before Tannehill.

# Most consecutive games in a single season with a 100 passer rating, franchise history (minimum 10 attempts each game):

Pla	yer	Dates	Games	
1.	Ryan Tannehill	Nov. 10–Dec. 8, 2019	4	
2.	Marcus Mariota	Nov. 13–Nov. 27, 2016	3	
	Ryan Fitzpatrick	Nov. 10–Nov. 24, 2013	3	
	Steve McNair	Dec. 2–Dec. 16, 2001	3	
	Warren Moon	Oct. 22–Nov. 5, 1989	3	
	Dan Pastorini	Nov. 11–Nov. 22, 1979	3	
	George Blanda	Dec. 3–Dec. 17, 1961	3	
	0			

Tannehill joined **Russell Wilson** (2015) and **John Hadl** (1973) as the only players in NFL history to register four consecutive games with a minimum of 10 pass attempts and a passer rating of at least 130.

Most consecutive games in a single season with a 130 passer rating, NFL history (minimum 10 attempts each game):

Player		Team Dates		Games
1.	Ryan Tannehill	Tennessee	Nov. 10–Dec. 8, 2019	4
	Russell Wilson	Seattle	Nov. 22–Dec. 13, 2015	4
	John Hadl	L.A. Rams	Sept. 16–Oct. 7, 1973	4
4.	(several tied)			3

## SINGLE-SEASON NFL LEADERS

**Ryan Tannehill** established the fourth-highest single-season passer rating in NFL history in 2019. His 117.5 passer rating is surpassed in league annals by only **Aaron Rodgers'** 122.5 passer rating in 2011, **Peyton Manning's** 121.1 in 2004 and **Nick Foles'** 119.2 in 2013.

Meanwhile, his 9.6-yard passing average tied for eighth in NFL annals.

#### NFL all-time single-season passer rating leaders:

Play	yer	Team	Season	Rating
1.	Aaron Rodgers	Green Bay Packers	2011	122.5
2.	Peyton Manning	Indianapolis Colts	2004	121.1
3.	Nick Foles	Philadelphia Eagles	2013	119.2
4.	Ryan Tannehill	Tennessee Titans	2019	117.5
5.	Tom Brady	New England Patriots	2007	117.2
6.	Matt Ryan	Atlanta Falcons	2016	117.1
7.	Drew Brees	New Orleans Saints	2019	116.3
8.	Drew Brees	New Orleans Saints	2018	115.7
9.	Peyton Manning	Denver Broncos	2013	115.1
10.	Patrick Mahomes	Kansas City Chiefs	2018	113.8

#### NFL all-time single-season passing average leaders:

Player		Team	Season	Yds/Att
1.	Sid Luckman	Chicago Bears	1943	10.9
2.	Otto Graham	Cleveland Browns	1953	10.6
3.	Otto Graham	Cleveland Browns	1947	10.2
4.	Norm Van Brocklin	Los Angeles Rams	1954	10.1
5.	Ed Brown	Chicago Bears	1956	9.9
	Kurt Warner	St. Louis Rams	2000	9.9
7.	Otto Graham	Cleveland Browns	1949	9.8
8.	Chris Chandler	Atlanta Falcons	1998	9.6
	Ryan Fitzpatrick	Tampa Bay Buccaneers	2018	9.6
	Ryan Tannehill	Tennessee Titans	2019	9.6

STATISTICS

# RYAN TANNEHILL'S GAME-WINNING DRIVES

In his NFL career, quarterback **Ryan Tannehill** has led 20 game-winning drives in the fourth quarter or overtime, including the regular season and postseason. That includes three games in 2019, his first season with the Titans: a 23-20 win against the Los Angeles Chargers in his first start with the team (10/20), a 27-23 victory against the Tampa Bay Buccaneers (10/27) and a 35-32 win against the Kansas City Chiefs (11/10). He has four such performances in 2020—at Denver (9/14), against Jacksonville (9/20), at Minnesota (9/27) and against Houston (10/18).

Per the Elias Sports Bureau, a game-winning drive is defined as when a quarterback's team scores on an offensive possession to put the team ahead (whether tied or from behind) for good in the fourth quarter or overtime.

#### Ryan Tannehill's game-winning drives:

D. ( . / 0	Largest 4th	Score, Sta		Tannehill's Drive	Drive	Drive		Final
Date/Opp.	Qtr Deficit/Tie	of Drive	Start	Stats (Att-Cmp-Yds, TD, Rushing)	Totals	End	Game-Winning Scoring Play	Score
Dolphins Ca								
11/25/12 at S	ea 14-21	21-21	1:32	4-3-51, 0 TD, 1 rush for 15 yds	7-65-1:32	0:00	D. Carpenter 43-yard FG	24-21
9/22/13 vs. A	tl 20-23	20-23	4:46	12-9-69, 1 TD, 0 rushes	13-75-4:08	0:38	Tannehill 1-yard pass to D. Sims	27-23
12/8/13 at Pit	24-28	24-28	4:31	3-3-25, 1 TD, 0 rushes	4-80-1:38	2:53	Tannehill 12-yard pass to C. Clay	34-28
12/15/13 vs.	NE 17-20	17-20	4:07	8-6-66, 1 TD, 0 rushes	9-60-2:52	1:15	Tannehill 14-yard pass to M. Thigpen	24-20
12/1/14 at N	(J 6-13	13-13	5:42	5-4-43, 0 TD, 0 rushes	9-57-3:45	1:57	C. Sturgis 26-yard FG	16-13
11/15/15 at P	hi 13-16	13-16	3:09 (3rd Q)	3-3-62, 1 TD, 0 rushes	7-87-3:14	14:55	Tannehill 4-yard pass to J. Landry	20-19
1/3/16 vs. NE	10-10	10-10	9:50	4-4-77, 1 TD, 0 rushes	6-82-2:52	6:58	Tannehill 2-yard pass to J. Cameron	20-10
9/25/16 vs. C	le 24-24	24-24	9:39 (OT)	1-1-32, 0 TD, 0 rushes	3-44-1:13	8:26	J. Ajayi 11-yard run	30-24
10/23/16 vs.	Buf 14-17	14-17	7:45	1-1-18, 0 TD, 0 rushes	6-64-3:49	3:56	D. Williams 12-yard run	28-25
11/20/16 at L	AR 0-10	7-10	2:11	5-5-53, 1 TD, 0 rushes	7-75-1:35	0:36	Tannehill 9-yard pass to D. Parker	14-10
9/23/18 vs. C	ak 14-17	14-17	8:06	0-0-0, 0 TD, 1 rush for 18 yds	2-70-0:48	7:18	A. Wilson end around 52-yard pass to J. Grant	28-20
12/2/18 vs. B	uf 14-17	14-17	12:00	3-3-25, 1 TD, 0 rushes	6-75-3:18	8:42	Tannehill 13-yard pass to K. Stills	21-17
12/9/18 vs. N	E 28-33	28-33	0:07	1-1-69, 1 TD, 0 rushes	1-69-0:07	0:00	K. Drake 69-yard pass play by R. Tannehill	34-33
Titans Caree	er:							
10/20/19 vs.	LAC 10-10	10-10	5:20 (3rd Q)	8-6-76, 1 TD, 1 rush for 2 yds	14-85-7:09	13:11	Tannehill 5-yard pass to T. Sharpe	23-20
10/27/19 vs.	TB 20-23	20-23	13:49	11-9-85, 1 TD, 0 rushes	12-90-6:54	6:55	Tannehill 8-yard pass to A. Brown	27-23
11/10/19 vs. l	KC 20-29	27-32	1:21	3-2-43, 1 TD, 1 rush for 18 yds	4-61-0:58	14:37	Tannehill 23-yard pass to A. Humphries	35-32
9/14/20 at De	en 13-14	13-14	3:05	7-5-40, 0 TD, 0 rushes	12-83-2:48	0:17	Gostkowski 25-yard FG	16-14
9/20/20 vs. Ja	ax 30-30	30-30	3:29	2-4-10, 0 TD, 0 rushes	8-29-1:53	1:36	Gostkowski 49-yard FG	33-30
9/27/20 at Mi	n 25-30	28-30	3:42	4-5-34, 0 TD, 0 rushes	9-44-1:58	1:44	Gostkowski 55-yard FG	31-30
10/18/20 vs.	Hou 29-36	36-36	10:00 (OT)	2-2-55, 0 TD, 0 rushes	6-82-3:30	6:30	Henry 5-yard run	42-36

## 2 TD PASSES W/ LESS THAN 2 INTS

To end the 2019 regular season, **Ryan Tannehill** completed multiple touchdown passes for seven consecutive games, one game shy of **Marcus Mariota's** 2016 franchise record of eight consecutive games with multiple touchdown passes.

However, Tannehill did establish a franchise benchmark in his final seven contests for most consecutive games with multiple touchdown passes and fewer than two interceptions. Over those seven games, he had two total interceptions—one each on Dec. 8 (at Oakland) and Dec. 15 (vs. Houston)—to go along with 19 touchdown passes and a 129.8 passer rating.

During Mariota's 2016 season, he registered the previous franchisebest streak of four straight games with at least two touchdown passes and fewer than two interceptions.

Most consecutive games in a season in franchise history with multiple touchdown passes and fewer than two interceptions:

Player		Season	Consec. Games	
1.	Ryan Tannehill	2019	7	
2.	Marcus Mariota	2016	4	
	Warren Moon	1990	4	
4.	Marcus Mariota	2016	3	
	Steve McNair	2001	3	
	Don Trull	1968	3	
	George Blanda	1963	3	

Tannehill's streak was the best in the NFL in 2019. **Drew Brees**, **Kirk Cousins** and **Jacoby Brissett** had runs of four consecutive games with multiple touchdown passes and fewer than two interceptions, tying for second.

# Most consecutive games in 2019 with multiple touchdown passes and fewer than two interceptions:

Pla	yer	Team	Consec. Games
1.	Ryan Tannehill	Tennessee Titans	7
2.	Drew Brees	New Orleans Saints	4
	Kirk Cousins	Minnesota Vikings	4
	Jacoby Brissett	Indianapolis Colts	4
5.	(several tied)		3

## TEAM SINGLE-GAME PASSER RATING

On Sept. 20, 2020, **Ryan Tannehill** recorded a 145.7 passer rating against the Jacksonville Jaguars. It qualified as the seventh best singlegame passer rating in franchise history (minimum 20 attempts). He completed 18 of 24 attempts for 239 yards with four touchdowns and no interceptions. It was Tannehill's second-highest career passer rating in a game with a minimum of 20 attempts, topped only by his 155.3 as a member of the Miami Dolphins against the Raiders on Sept. 23, 2018.

Highest single-game passer ratings in franchise history (min. 20 attempts):

Play	/er	Орр	Date	Att	Cmp	Yds	TD	Int	Rtg
1.	Chris Chandler	at Cin	9/24/95	26	23	352	4	0	158.3
2.	Marcus Mariota	GB	11/13/16	26	19	295	4	0	149.8
3.	Marcus Mariota	Jax	10/27/16	22	18	270	2	0	148.1
4.	Marcus Mariota	at Hou	11/26/18	23	22	303	2	0	147.7
5.	Steve McNair	Hou	10/12/03	27	18	421	3	0	146.8
6.	Warren Moon	at Cle	11/18/90	32	24	322	5	0	146.1
7.	Ryan Tannehill	Jax	9/20/20	24	18	239	4	0	145.7
8.	Warren Moon	Buf	11/26/90	22	16	300	2	0	145.1
9.	Chris Chandler	Den	11/26/95	26	18	280	3	0	143.1
10.	Warren Moon	Mia	10/1/89	23	19	254	2	0	141.7

During the 2019 playoffs, **Ryan Tannehill** completed at least one touchdown pass in all three of the team's games and totaled five touchdown passes. Tannehill tied **Warren Moon's** 1991 franchise record for the most touchdown passes in a single postseason.

MOST TO PASSES IN A POSTSEASON

#### Most touchdown passes in a single postseason, franchise history:

Pla	iyer	Season	TD Passes	
1.	Ryan Tannehill	2019	5	
	Warren Moon	1991	5	
3.	Marcus Mariota	2017	4	
	Warren Moon	1992	4	
	Dan Pastorini	1978	4	
6.	Steve McNair	2002	3	
	George Blanda	1960	3	

TennesseeTitans.com/Media



## LEADING VETERAN QBS ON NEW TEAMS

In 2019, Ryan Tannehill set a new standard for veteran quarterbacks in their first year with a new team. Tannehill, who was acquired in a trade after seven years with the Miami Dolphins, had a passer rating of 117.5. No guarterback has ever finished with a passer rating that high in his first season with a new team after playing at least one year with another team.

Brett Favre held the distinction until 2019. In 2009, Favre's 107.2 passer rating with the Minnesota Vikings became the best figure in league annals by a veteran in his first campaign with a new club.

#### Highest passer rating in a veteran's first season with a new team:

Play	ver	Season	New Team	Former Team	Rating
1.	Ryan Tannehill	2019	Tennessee	Miami	117.5
2.	Brett Favre	2009	Minnesota	N.Y. Jets	107.2
3.	Peyton Manning	2012	Denver	Indianapolis	105.8
4.	Vinny Testaverde	1998	N.Y. Jets	Baltimore	101.6
5.	Kirk Cousins	2018	Minnesota	Washington	99.7
6.	Tyrod Taylor	2015	Buffalo	Baltimore	99.4
7.	Sam Bradford	2016	Minnesota	Philadelphia	99.3
8.	Len Dawson	1962	Dallas Texans	Cleveland	98.3
	Case Keenum	2017	Minnesota	L.A. Rams	98.3
10.	Brian Griese	2004	Tampa Bay	Miami	97.5

## **RYAN TANNEHILL'S** STARTING RECORD WHEN ...

		Titans	Career	
		Totals	Regular	Career
Record When Tannehill	2020	2019-20	Season	Playoffs
Starts at quarterback	5-1	12-4	54-50	2-1
Starts vs. division opponents	2-0	5-1	18-20	0-0
Passes for 300 or more yards	2-0	4-1	10-11	0-0
Completes 1 or more TD passes	4-1	11-4	48-35	2-1
Completes 2 or more TD passes	4-1	11-3	38-15	1-1
Completes 3 or more TD passes	3-0	5-1	16-4	0-0
Starts and passes for no INTs	3-1	8-2	33-17	1-1
Completes 70.0% of his passes	3-0	7-0	26-5	0-0
Has a passer rating of 80.0+	4-1	11-4	48-24	1-1
Has a passer rating of 90.0+	4-1	11-3	43-11	1-1
Has a passer rating of 100.0+	3-1	10-2	28-6	1-1
Sacked 0 times	1-0	3-0	6-3	0-0
Rushes for 1 or more TDs	1-0	2-2	4-6	1-0
Rushes for 2 or more TDs	0-0	1-0	1-0	0-0
Rushes and Passes for 1 TD	1-0	2-2	3-3	1-0



## BAUGH, MONTANA & TANNEHILL

During the 2019 season, Titans guarterback Ryan Tannehill accomplished a statistical feat only reached previously by a pair of Pro Football Hall of Fame quarterbacks.

Tannehill's season statistics included a 70.3 completion percentage and an average of 9.6 yards per passing attempt.

In the history of the NFL, only two previous qualifying passers have enjoyed a season in which they completed at least 70.0 percent of their passes and averaged at least 9.0 yards per attempt: Sammy Baugh and Joe Montana

Montana led the San Francisco 49ers to a Super Bowl XXIV title and won the NFL MVP award following a 1989 season in which he completed 70.2 percent of his passes (271 of 386) and averaged 9.1 yards per attempt (3.521 vards).

Baugh directed the Washington Redskins to the NFL Championship game in 1945, while completing 70.3 percent of his passes (128 of 182) and averaging 9.2 yards per attempt (1,669 yards).

Players in NFL history with a completion rate of at least 70.0 percent and a passing average of at least 9.0 yards per attempt (qualifiers only):

Player	Team	Year	Comp %	Yards/Att
Ryan Tannehill	Tennessee	2019	70.3	9.6
Joe Montana	San Francisco	1989	70.2	9.1
Sammy Baugh	Washington	1945	70.3	9.2

## MORE TITANS QUARTERBACKS

#### 5 - QB LOGAN WOODSIDE 6-1, 213, 1st Year, Toledo

> Logan Woodside was re-signed by the Titans as a free agent on April 8, 2019 after spending three weeks on the Titans practice squad during the 2018 season.

> He spent the entire 2019 season on the Titans' practice squad/injured list.



> Prior to rejoining the Titans during the 2019

offseason, he had a stint with the Alliance of American Football League's San Antonio Commanders. In seven AAF games, he completed 116-of-201 passes for 1,385 yards and seven touchdowns.

> Woodside was originally selected by the Cincinnati Bengals in the seventh round (249th overall) of the 2018 NFL Draft.

> A native of Frankfort, Ky., he established program records at Toledo in passing yards (10,514), touchdowns (93), passing efficiency (162.87) and 300-yard games (17) during a four-year career. His 93 touchdown passes ranks fifth all-time in MAC history.

> As a senior for the Rockets in 2017, he led the MAC in completion percentage (64.2), passing efficiency (162.2), touchdowns (28), passing yards (3,882), yards per completion (14.7), and yards per attempt (9.45). He was named the MAC Offensive Player of the Year.

> Woodside attended Franklin County High School (Frankfort, Ky.) where he completed 138-of-212 passes for 2,951 yards and a school-record 41 touchdowns as a senior.

**STATISTICS** 

Blasingame, Khari

McNichols, Jeremy

Perry, Senorise (IR)

Henry, Derrick

Evans, Darrynton (IR)

No.

41

32

22

28

20

Name

GAME PREVIEW

**TEAM NOTES** 

PLAYER NOTES

MEDI

STATISTICS

ROSTERS

**Murray**. Henry led the team with 744 rushing yards on 176 carries, and he added 11 receptions for 136 yards and a touchdown. His five rushing touchdowns tied for second on the club.

As a rookie in 2016, Henry played in 15 games with one start, splitting reps in the backfield with Murray. He carried the ball 110 times for 490 yards and five touchdowns and added 137 yards on 13 receptions. Henry became the third rookie for the franchise in the "Titans era" to score at least five touchdowns in a season, joining **Vince Young** (seven rushing touchdowns in 2006) and Johnson (nine rushing and one receiving in 2008).

The Heisman Trophy winner played three seasons (2013–2015) at the University of Alabama, where he set numerous school and SEC records while helping his team win a National Championship in 2015. He played in 39 games and totaled 602 carries for 3,591 yards and 42 rushing touchdowns and added 285 yards on 17 career receptions with three receiving scores. During Alabama's victory over Clemson in the 2016 College Football Playoff National Championship, he broke **Shaun Alexander's** record for most career rushing yards in Alabama history.

In his final collegiate season, Henry rushed for an Alabama and Southeastern Conference record 2,219 yards, which led the nation and ranked fifth in FBS history. He recorded 100-yard rushing games 10 times and had four 200-yard games during the season. His 28 rushing touchdowns were a national best and an SEC record, snapping **Tim Tebow** and **Tre Mason's** old mark of 23. In addition to the Heisman, he also won the Doak Walker Award, Walter Camp Award and Maxwell Award, among a multitude of other honors.

Henry is a native of Yulee, Fla.

#### 2020 Notes:

> At Denver (9/14), rushed for 116 yards on 31 carries on Monday Night Football to notch his 14th career 100-yard rushing game (regular season and playoffs). He extended his streak to 10 consecutive regular season games with at least 80 scrimmage yards. His 31 rushing attempts made up the third-highest total of his career in the regular season.

> Against Jacksonville (9/20), rushed for 84 yards on 25 carries and became the fifth player in franchise history to reach the 4,000-yard career rushing mark (4,033). He registered his third consecutive regular season game with at least 25 carries, dating back Dec. 29, 2019.

> At Minnesota (9/27), rushed for 119 yards on 26 carries with two touchdowns, notching his 15th career 100-yard rushing game (regular season and playoffs). He became the fifth player in NFL history to have 25 or more rushing attempts in each of his team's first three games of a season, joining Buffalo's O.J. Simpson (1975), Dallas' Emmitt Smith (1994), Indianapolis' Edgerrin James (2002) and Houston's Arian Foster (2012). Henry passed Lorenzo White (4,079 career rushing yards) for fourth place on the franchise's all-time rushing list. He scored his first touchdown of the season on a one-yard plunge in the third quarter and added another one-yard touchdown run on the following series. He tallied his ninth career regular season game with at least two touchdown runs. It was his 11th career regular season game with at least two total touchdowns. He became the second player in franchise history to record 12 consecutive regular season games with at least 80 scrimmage yards, joining Chris Johnson (12 from 2009 to 2010) as the only Titans/Oilers to do so. Henry added 11 receiving yards on two catches to give him 130 total scrimmage yards, marking his 10th career regular season game with at least 130 scrimmage yards. He became the fourth player in franchise history to hit 40 career rushing touchdowns, joining Earl Campbell (73), Eddie George (64) and Chris Johnson (50).

➤ Against Buffalo (10/13), rushed for 57 yards and two touchdowns on 19 attempts. It was his 10th career game with at least two rushing touchdowns. He registered a one-yard touchdown run in the second quarter and added a nine-yard score in the fourth quarter. He rushed for two touchdowns in consecutive games for the third time in his career.

> Against Houston (10/18), totaled 22 carries for 212 yards and two touchdowns, recording his third career 200-yard rushing game. It was his second-highest rushing total for a single game (238). His 212 rushing yards were fifth in franchise history and put him in ownership of three of the top six single-game rushing performances in team annals. He scored the game-winning touchdown in overtime on a five-yard run out of the Wildcat formation, registering the second "walk-off" overtime touchdown run in franchise history and the first since Vince Young's 39-yard run to win in overtime at Houston on Dec. 10, 2006. Henry added 52 receiving yards, including a 53-yard reception—the third-longest catch of his career—in overtime, to give him 264 scrimmage yards. The scrimmage yardage total placed fourth in franchise history, and it was the most scrimmage yards by a Titans player in a game since Chris Johnson's 284 on Sept. 20, 2009. Henry's total of 264 scrimmage yards was the most by any NFL player

## #22 = RB DERRICK HENRY

Ht

6-0

6-3

5-9

6-0

5-10

TITANS

RUNNING BACKS

Wt

233

203 R

247 5

205

210 6

2

1

Exp College

Vanderbilt

Alabama

Louisville

**Boise State** 

**Appalachian State** 

#### 6-3, 247, 5th Year, Alabama <u>Click for complete bio</u>

Running back **Derrick Henry** is in his fifth NFL season in 2020. He was selected by the Titans with the 45th overall pick in the second round of the 2016 NFL Draft and received a multi-year contract extension in 2020.



In 2019, Henry was named to his first career Pro Bowl and added second-team Associated Press

All-Pro honors after leading the NFL in rushing in 2019. In 15 games, he totaled 1,540 yards on 303 carries (5.1 avg.), joining **Billy Cannon** (AFL, 1961), **Earl Campbell** (1978-80) and **Chris Johnson** (2009) as the only running backs in franchise history to lead their respective leagues in rushing. Henry's single-season total ranked fourth in franchise annals behind Johnson's 2009 total (2,006) and Campbell's 1979 (1,697) and 1980 (1,934) performances. He was named the FedEx Ground Player of the Year.

With 16 rushing touchdowns in 2019, Henry tied for the NFL lead (**Aaron Jones**) and finished second in team history (19 by Campbell in 1979). Adding his two receiving touchdowns, his 18 total touchdowns were third in the NFL and tied for second in franchise annals (19 by Campbell in 1979; 18 by **Bill Groman** in 1961).

Henry's performance late in the 2019 season was instrumental in the team's run to the AFC championship game. Over the final six games of the regular season plus three playoff appearances, Henry registered seven 100-yard games. During a three-game stretch (Dec. 29 at Houston, Jan. 4 at New England and Jan. 11 at Baltimore), he became the first player in NFL history to rush for at least 180 yards in three consecutive regular season and/or postseason games.

Henry authored his first career 1,000-yard season in 2018 and the 28th 1,000-yard rushing season in franchise history, totaling 1,059 yards and 12 touchdowns on 215 carries—all then-career highs.

His 2018 rushing yardage ranked second in the AFC to **Joe Mixon's** 1,168 yards, and he finished seventh in the NFL. Henry's 12 rushing touchdowns tied **James Connor** for third place in the NFL behind **Todd Gurley** (17) and **Alvin Kamara** (14).

Henry was named AFC Offensive Player of the Month for December 2018. His 625 rushing yards in the month were the most by any NFL player in any month during the season.

Against the Jacksonville Jaguars on Dec. 6, 2018, Henry recorded one of the greatest single games in franchise history in front of a national television audience. He broke Johnson's single-game franchise record (228) with 238 rushing yards, including a 99-yard touchdown run. He joined **Tony Dorsett** as the only two players in NFL history to rush for a 99-yard score.

In 2017, Henry shared time in the Titans backfield with DeMarco

#### TennesseeTitans.com/Media

since the New York Giants' Saguon Barkley had 279 at Washington on Dec.

22, 2019. Henry scored on a 94-yard touchdown run in the fourth quarter, tying Chris Johnson for the second-longest run in franchise history behind

Henry's own 99-yard touchdown run (Dec. 6, 2018 vs. Jacksonville). Henry

became the fifth NFL player to record two career rushing touchdowns of 90 or more vards, joinng Bo Jackson, Ahman Green, Chris Johnson and

Lamar Miller. Henry joined Miller (two 97-yard touchdown runs) as the only players to ever record multiple touchdown runs of at least 94 yards. With five 70-yard (or longer) career rushing touchdowns, Henry tied Barry Sanders (five) and O.J. Simpson (five) for the third-most in NFL history behind only Chris Johnson (seven) and Adrian Peterson (seven). Henry became the first player in NFL history to record a game with 200-plus rushing yards in three consecutive seasons. He previously accomplished the feat against Jacksonville on Dec. 6, 2018 (238) and at Houston on Dec. 29, 2019 (211). He became the NFL's 15th player since the 1970 AFL-NFL merger to record at least three career 200-yard rushing games and the first

to reach the mark since Jay Ajayi had his third 200-yard rushing game in 2016. Henry joined Chris Johnson (Sept. 20, 2009 vs. Houston) as the only NFL players since 1975 with a rushing attempt of at least 90 yards and a reception of at least 50 yards in a game. He notched his 16th career 100-yard rushing game, including regular season and playoffs, and his third of

2020. He recorded his third consecutive game with at least two rushing touchdowns, joining Earl Campbell (1980) and Chris Johnson (2009) as

the franchise's only players to do so. Henry joined Eddie George (1996-

2003) as the franchise's only players to begin their careers with at least five

rushing touchdowns in five consecutive seasons. He was named the AFC

Offensive Player of the Week and the FedEx Ground Player of the Week for

Against Pittsburgh (10/25), totaled 20 rushing attempts for 75 yards and one touchdown. He scored on a one-yard plunge in the fourth quarter,

reaching the end zone for the seventh time in 2020. It was his fourth consecutive game with at least one rushing touchdown. Reached 75 rushing

Lg TD

5

5

16

7

45

TD Rec

1

2

3 10

22

La

66

66

Rec

13

11

15

18

10

67

5

5

Yds Avg Lg TD

0

1

Lg TD

29 0

22 0

29 0

137 10.5 29

136 12.4 66t

9.8 75 3

4.2

7.7

99 6.6 21 0

206 11.4 75t 2

81 8.1 53 0

659

Yds Avg

21

77

56 11.2

yards for the fifth time in 2020 and for the 13th time in his last 15 games.

Yd<u>s Avg</u>

4.5

4.2 75t

4.9 99t 12

5.1 74t

4.6 94t

4.8 99t

5.3 35t

5.4

5.3

Yds Avg

490

744

1,059

1,540

947 4,496

663

184

446

630

Henry's Career Regular Season Statistics:

Att

110

176

215

303

143

Henry's Career Postseason Statistics:

GAME PREVIEW

TEAM NOTES

 Year
 GP
 GS
 Att

 2017
 2
 2
 35

 2019
 3
 3
 83

 Totals
 5
 5
 118

GP GS

2

37

15 2

16

16 12

15 15

6 6

Year

2016

2017

2018

2019

2020

Totals 68

his performance.

Henry's Regular Season Single-Game Highs: Rushing Attempts - 33 at N.Y. Giants (12/16/18) Rushing Yards - 238 vs. Jacksonville (12/6/18) Long Rush - 99t vs. Jacksonville (12/6/18) Rushing Touchdowns - 4 vs. Jacksonville (12/6/18) Receptions - 4 vs. Jacksonville (10/27/16) Receiving Yards - 75 at Cleveland (9/8/19) Long Reception - 75t at Cleveland (9/8/19) Receiving Touchdowns - 1 (Three times, last at Carolina, 11/3/19)

#### Henry's Playoff Single-Game Highs:

Rushing Attempts - 34 at New England (1/4/20) Rushing Yards - 195 at Baltimore (1/11/20) Long Rush - 66 at Baltimore (1/11/20) Rushing Touchdowns - 1 (Three times, last at Kansas City, 1/19/20) Receptions - 3 at New England (1/13/18) Receiving Yards - 35 at Kansas City (1/6/18) Long Reception - 29 at Kansas City (1/6/18) Receiving Touchdowns - (none)

## 2020 NFL RUSHING LEADERS

Titans running back **Derrick Henry** is currently in the lead for the NFL's 2020 rushing title.

#### NFL rushing leaders in 2020:

Play	ver	Team	Rushing Yards
1.	Derrick Henry	Tennessee Titans	663
2.	Clyde Edwards-Helaire	Kansas City Chiefs	551
3.	Kenyan Drake	Arizona Cardinals	512
4.	Ronald Jones	Tampa Bay Buccanee	ers 506
5.	Dalvin Cook	Minnesota Vikings	489
6.	Todd Gurley	Atlanta Falcons	485
7.	James Robinson	Jacksonville Jaguars	481
8.	Kareem Hunt	Cleveland Browns	463
9.	Ezekiel Elliott	Dallas Cowboys	458
10.	James Conner	Pittsburgh Steelers	451

## 2019 NFL RUSHING LEADERS

Titans running back **Derrick Henry** claimed the NFL's 2019 rushing title with 1,540 yards on 303 carries (5.1 avg.). The next-closest finisher was Cleveland's **Nick Chubb**, who had 1,494 rushing yards.

Henry joined **Billy Cannon** (AFL, 1961), **Earl Campbell** (1978-80) and **Chris Johnson** (2009) as the only running backs in franchise history to lead their respective leagues in rushing.

#### NFL rushing leaders in 2019:

Play	/er	Team	Rushing Yards
1.	Derrick Henry	Tennessee Titans	1,540
2.	Nick Chubb	Cleveland Browns	1,494
3.	Christian McCaffrey	Carolina Panthers	1,387
4.	Ezekiel Elliott	Dallas Cowboys	1,357
5.	Chris Carson	Seattle Seahawks	1,230
6.	Lamar Jackson	Baltimore Ravens	1,206
7.	Leonard Fournette	Jacksonville Jaguars	1,152
8.	Josh Jacobs	Oakland Raiders	1,150
9.	Joe Mixon	Cincinnati Bengals	1,137
10.	Dalvin Cook	Minnesota Vikings	1,135

## SINGLE-SEASON FRANCHISE RUSHING LEADERS

**Derrick Henry** led the NFL with 1,540 yards on 303 rushing attempts in 2019 (5.1 avg.). In franchise history, his rushing yardage total ranks fourth for a single season. Only **Chris Johnson** (2,006 rushing yards in 2009) and **Earl Campbell** (1,934 in 1980; 1,697 in 1979) have rushed for more yards than Henry for the organization in a season.

#### Most rushing yards in a season, franchise history:

Play	yer	Season	Att	Yds	Avg	Long	TD
1.	Chris Johnson	2009	358	2,006	5.6	91	14
2.	Earl Campbell	1980	373	1,934	5.2	55	13
3.	Earl Campbell	1979	368	1,697	4.6	61	19
4.	Derrick Henry	2019	303	1,540	5.1	74	16
5.	Eddie George	2000	403	1,509	3.7	35	14
6.	Earl Campbell	1978	302	1,450	4.8	81	13
7.	Eddie George	1997	357	1,399	3.9	30	6
8.	Earl Campbell	1981	361	1,376	3.8	43	10
9.	Eddie George	1996	335	1,368	4.1	76	8
10.	Chris Johnson	2010	316	1,364	4.3	76	11

# FRANCHISE ALL-TIME RUSHING LEADERS

On Sept. 27, 2020, Titans running back **Derrick Henry** passed **Lorenzo White** (4,079 career rushing yards) for fourth place on the franchise's all-time rushing list. Henry trails only **Eddie George** (10,009), **Earl Campbell** (8,574) and **Chris Johnson** (7,965) on the list.

#### Franchise all-time rushing leaders:

Play	/er	Seasons	Rushing Yards
1.	Eddie George	1996–2003	10,009
2.	Earl Campbell	1978–1984	8,574
3.	Chris Johnson	2008–2013	7,965
4.	Derrick Henry	2016-2020	4,496
5.	Lorenzo White	1988–1994	4,079
6.	Hoyle Granger	1966-1970,1972	3,514
7.	Steve McNair (QB)	1995–2005	3,439
8.	Mike Rozier	1985–1990	3,426
9.	Charles Tolar	1960–1966	3,277
10.	Ronnie Coleman	1974–1981	2,769

## 300 CARRIES/15 TOUCHDOWNS/5.0 AVG

**Derrick Henry** won the NFL's rushing title with 303 carries for 1,540 yards and 16 touchdowns in 2019.

He became the first player in franchise history and the ninth player in NFL history to produce a season with a minimum of 300 rushing attempts, a rushing average of at least 5.0 yards per carry and a minimum of 15 rushing touchdowns. The other players on the list are **O.J. Simpson** (1975), **Terrell Davis** (1998), **Priest Holmes** (2002), **Ahman Green** (2003), **Larry Johnson** (2005), **Shaun Alexander** (2005), **LaDainian Tomlinson** (2016) and **Ezekiel Elliott** (2016).

Players in NFL history with a minimum of 300 rushing attempts, 15 rushing touchdowns and a 5.0 rushing average in a single season:

Player	Team	Season	Att	Yards	Avg	TD
Derrick Henry	Tennessee	2019	303	1,540	5.1	16
Ezekiel Elliott	Dallas	2016	322	1,631	5.1	15
LaDainian Tomlinson	San Diego	2006	348	1,815	5.2	28
Shaun Alexander	Seattle	2005	370	1,880	5.1	27
Larry Johnson	Kansas City	2005	336	1,750	5.2	20
Ahman Green	Green Bay	2003	355	1,883	5.3	15
Priest Holmes	Kansas City	2002	313	1,615	5.2	21
Terrell Davis	Denver	1998	392	2,008	5.1	21
O.J. Simpson	Buffalo	1975	329	1,817	5.5	16

## SINGLE-SEASON RUSHING TDS, TEAM HISTORY

**Derrick Henry's** 16 rushing touchdowns in 2019 gave him the secondhighest single-season total in team history. Only **Earl Campbell**—with 19 rushing touchdowns in 1979—had more.

#### Most rushing touchdowns in a season, franchise history:

Pla	yer	Season	Rushing TDs
1.	Earl Campbell	1979	19
2.	Derrick Henry	2019	16
3.	LenDale White	2008	15
4.	Eddie George	2000	14
	Chris Johnson	2009	14
6.	Earl Campbell	1978	13
	Earl Campbell	1980	13
8.	Derrick Henry	2018	12
	Earl Campbell	1983	12
	Eddie George	2002	12

## 2019 TOUCHDOWN LEADERS

Titans running back **Derrick Henry** tied Green Bay's **Aaron Jones** for the NFL lead with 16 rushing touchdowns in 2019.

Additionally, Henry ranked third in the NFL with 18 total touchdowns behind Carolina's **Christian McCaffrey** and Jones, who each scored 19 total touchdowns

#### NFL leaders in rushing touchdowns in 2019:

Pla	yer	Team	Rushing TDs
1.	Derrick Henry	Tennessee Titans	16
	Aaron Jones	Green Bay Packers	16
3.	Christian McCaffrey	Carolina Panthers	15
4.	Dalvin Cook	Minnesota Vikings	13
5.	Todd Gurley	Los Angeles Rams	12
	Ezekiel Elliott	Dallas Cowboys	12
7.	Mark Ingram	Baltimore Ravens	10
8.	Josh Allen	Buffalo Bills	9
9.	(five tied)		8

#### NFL leaders in total touchdowns in 2019:

Pla	yer	Team	Total TDs	
1.	Christian McCaffrey	Carolina Panthers	19	
	Aaron Jones	Green Bay Packers	19	
3.	Derrick Henry	Tennessee Titans	18	
4.	Mark Ingram	Baltimore Ravens	15	
5.	Ezekiel Elliott	Dallas Cowboys	14	
	Todd Gurley	Los Angeles Rams	14	
7.	Dalvin Cook	Minnesota Vikings	13	
8.	Kenny Golladay	Detroit Lions	11	
	Austin Ekeler	Los Angeles Chargers	11	
10	(three tied)		10	

10. (three fied)

## ACTIVE RUSHING AVERAGE LEADERS BY RBS

In passing 750 career rushing attempts on Dec. 8, 2019, **Derrick Henry** reached the minimum number of carries to qualify for franchise and NFL career rushing average records.

Among all active NFL running backs, Henry is at the top in career rushing average.

Best career rushing average (yards per carry) among all active NFL running backs (minimum 750 career attempts):

Play	/er	Rushing Average
1.	Derrick Henry	4.75
2.	Adrian Peterson	4.66
3.	Mark Ingram	4.61
4.	Ezekiel Elliott	4.57
5.	LeSean McCoy	4.51
6.	Frank Gore	4.31
7.	Jordan Howard	4.27
8.	Todd Gurley	4.25
9.	Le'Veon Bell	4.16
10.	Latavius Murray	4.15

## RUSHING YARDS SINCE WEEK 14 OF 2018

Since Dec. 6, 2018, when **Derrick Henry** set the franchise record with 238 rushing yards in a game, he has been the NFL's rushing leader. He has more rushing yards than any other player since that time.

NFL rushing yards leaders since Week 14 of 2018:

Play	yer	Rushing Yards	
1.	Derrick Henry	2,788	
2.	Nick Chubb	2,131	
3.	Ezekiel Elliott	2,100	
4.	Chris Carson	2,000	
5.	Joe Mixon	1,978	
6.	Dalvin Cook	1,927	
7.	Lamar Jackson	1,843	
8.	Christian McCaffrey	1,778	
9.	Aaron Jones	1,559	
10.	Josh Jacobs	1,544	

# RUSHING TDS OF 50+ YARDS

Since he entered the NFL as a second-round draft pick in 2016, **Derrick Henry** has had a league-high eight touchdown runs of at least 50 yards, including three such runs in 2019 and one in 2020.

**Chris Johnson** (11) and **DeMarco Murray** (two) are the only other Tennessee players in the "Titans era" (1999–present) with more than one total rushing touchdown of at least 50 yards.

#### Most rushing touchdowns of 50 yards or more from 2016–2020:

Pla	yer	Rushing TDs
1.	Derrick Henry	8
2.	Saquon Barkley	6
3.	Kenyan Drake	4
4.	Nick Chubb	3
	Isaiah Crowell	3
	Christian McCaffrey	3
7.	(several tied)	2

## 65+ YARD SCRIMMAGE TOUCHDOWNS

Since the beginning of the 2017 campaign, **Derrick Henry** has scored eight total touchdowns—six rushing and two receiving—that have gone for 65 yards or more. He leads the NFL in that time period.

#### Most scrimmage touchdowns of 65-plus yards, 2017-20:

Pla	yer	65+ Yard Scrimmage Touchdowns	
1.	Derrick Henry	8	
2.	Tyreek Hill	5	
3.	Robby Anderson	4	
	Saquon Barkley	4	
	Kenyan Drake	4	
	JuJu Smith-Schuster	4	
7.	Amari Cooper	3	
	Kareem Hunt	3	
	Christian Kirk	3	
	Tyrell Williams	3	

#### Derrick Henry's career scrimmage touchdowns of 65-plus yards:

_	_			
Date	Opponent	Rush/Rec	Yards	
Dec. 6, 2018	Jacksonville	Rushing	99	
Oct. 18, 2020	Houston	Rushing	94	
Sept. 9, 2019	at Cleveland	Receiving	75	
Nov. 24, 2019	Jacksonville	Rushing	74	
Dec. 3, 2017	Houston	Rushing	75	
Oct. 16, 2017	Indianapolis	Rushing	72	
Nov. 10, 2019	Kansas City	Rushing	68	
Dec. 31, 2017	Jacksonville	Receiving	66	



Date	Орр	No.	Yds.	Avg.	Lg	TD
2/6/18	Jacksonville	17	238	14.0	99t	4
0/18/20	Houston	22	212	9.6	94t	2
2/29/19	at Houston	32	211	6.6	53t	3
/11/20	at Baltimore*	30	195	6.5	66	0
1/10/19	Kansas City	23	188	8.2	68t	2
/4/20	at New England*		182	5.4	29	1
2/16/18	at N.Y. Giants	33	170	5.2	22	2
1/24/19	Jacksonville	19	159	8.4	74t	2
/6/18	at Kansas City*	23	156	6.8	35t	1
2/1/19	at Indianapolis	26	149	5.7	34	1
0/16/17	Indianapolis	19	131	6.9	72t	1
/27/20	at Minnesota	26	119	4.6	16	2
9/14/20	at Denver	31	116	3.7	13	0
2/3/17	Houston	11	109	9.9	75t	1
12/8/19	at Oakland	18	103	5.7	24	2
9/29/19	at Atlanta	27	100	3.7	16	0

## RUSHING IN THE FOURTH QUARTER

Since 2017, running back  $\mbox{Derrick}$  Henry has accumulated more rushing yards in the fourth quarter than any other NFL running back.

In 2019, 328 of Henry's 1,540 rushing yards came in the fourth quarter, which ranked third in the NFL.

In 2017, Henry accumulated 390 of his 744 rushing yards in the fourth quarter. The only player with more rushing yards in the fourth quarter that season was Kansas City's league-leading rusher, **Kareem Hunt**.

#### Most fourth-quarter rushing yards from 2017-2020:

Play	ver	Att	Yds	Avg	Lg	TD
1.	Derrick Henry	239	1,252	5.2	94	11
2.	Todd Gurley	215	954	4.4	36	10
3.	Ezekiel Elliott	216	917	4.3	27	10
4.	Kareem Hunt	193	897	4.7	69	7
5.	Joe Mixon	185	746	4.0	51	7
6.	Alvin Kamara	157	733	4.7	49	8
7.	Nick Chubb	119	724	6.1	88	7
8.	Leonard Fournette	142	722	5.1	90	5
9.	Kenyan Drake	144	713	5.0	69	7
10.	Melvin Gordon	156	685	4.4	43	4

## FIVE CONSEC. TEAM GAMES WITH RUSHING TD

**Derrick Henry** scored at least one rushing touchdown in five consecutive team games from Nov. 3-Dec. 8, 2019. His feat is tied for the longest such streak in franchise history. **DeMarco Murray** (2016) and **Earl Campbell** (twice—1979 and 1983) are the only other franchise players with five consecutive team games with a rushing touchdown.

Henry recorded four consecutive games with a rushing touchdown in 2018.

# Most consecutive team games with a rushing touchdown, franchise history:

			Conses Team Comes
Pla	vor	Season	Consec. Team Games with a Rushing TD
1.	Derrick Henry	2019	5
	DeMarco Murray	2016	5
	Earl Campbell	1983	5
	Earl Campbell	1979	5
5.	Derrick Henry	2020	4
	Derrick Henry	2018	4
	LenDale White	2008	4
	Eddie George	2000	4
	Gary Brown	1993	4
	Alonzo Highsmith	1989	4
	Earl Campbell	1981	4
	Earl Campbell	1979	4

ROSTERS

MEDIA

From the final week of the 2019 regular season (Dec. 29 at Houston) through the Titans' first two playoff games (Jan. 4 at New England and Jan. 11 at Baltimore), **Derrick Henry** became the **first player in NFL history to rush for at least 180 yards in three consecutive regular season or postseason games**.

He also became only the third player since the 1970 NFL-AFL merger to have 200 scrimmage yards in three consecutive games. The other two players to accomplish the feat were Chicago Bears running back **Walter Payton** (1977) and Pittsburgh Steelers running back **Le'Veon Bell** (2014).

During the 2019 regular season and playoffs, Henry and Carolina Panthers running back **Christian McCaffrey** (two) were the only two players with multiple 200-yard scrimmage games. Together they accounted for five of the 14 such individual performances.

Most consecutive games with at least 200 scrimmage yards in the regular season and/or postseason, 1970–present:

Player		Team Dates		Games
1.	Derrick Henry	Tennessee	Dec. 29, 2019–Jan. 11, 2020	3
	Le'Veon Bell	Pittsburgh	Nov. 17–Dec. 7, 2014	3
	Walter Payton	Chicago	Nov. 13–Nov. 24, 1977	3
4.	(several tied)	-		2

## RUSHING YARDS IN A TITANS PLAYOFF GAME

On Jan. 4, 2020, **Derrick Henry** rushed for 182 yards and one touchdown on 34 attempts in a wild card playoff victory at New England. In doing so, he set a new franchise single-game postseason record for rushing yards in a game, surpassing **Eddie George's** 162 yards at Indianapolis on Jan. 16, 2000.

One week later, on Jan. 11, 2020, Henry broke his own record, going for 195 rushing yards on 30 carries at Baltimore.

Henry now owns two of the top three rushing games in franchise postseason history.

#### Most single-game rushing yards in franchise postseason history:

Pla	yer	Date	Орр	Att	Yds	Avg	TD
1.	Derrick Henry	1/11/20	at Bal	30	195	6.5	0
2.	Derrick Henry	1/4/20	at NE	34	182	5.4	1
3.	Eddie George	1/16/00	at Ind	26	162	6.2	1
4.	Derrick Henry	1/6/18	at KC	23	156	6.8	1
5.	Earl Campbell	12/31/78	at NE	27	118	4.4	1
6.	Eddie George	1/8/00	Buf	29	106	3.7	0
7.	Eddie George	1/30/00	StL (SB)	28	95	3.4	2

## SCRIMMAGE YARDS IN A TITANS PLAYOFF GAME

**Derrick Henry's** 182 rushing yards and 22 receiving yards in the team's wild card playoff victory at New England on Jan. 4, 2020 gave him a franchise-record 204 scrimmage yards.

Henry broke his own record of 191 scrimmage yards in a wild card playoff contest at Kansas City on Jan. 6, 2018 (156 rushing, 35 receiving).

On Jan. 11, 2020, one week after establishing the current record, Henry had 202 scrimmage yards (195 rushing, seven receiving) at Baltimore, giving him the three biggest scrimmage yards totals in franchise postseason history.

Prior to Henry, the organization record stood for 57 years. It was set on Jan. 1, 1961, when **Billy Cannon** had 178 scrimmage yards against the Los Angeles Chargers.

#### Most single-game scrimmage yards in franchise postseason history:

Play	yer	Date	Орр	Rush Yards	Rec Yards	Scrim Yards
1.	Derrick Henry	1/4/20	at NE	182	22	204
2.	Derrick Henry	1/11/20	at Bal	195	7	202
3.	Derrick Henry	1/6/18	at KC	156	35	191
4.	Billy Cannon	1/1/61	LAC	50	128	178
5.	Eddie George	1/16/00	at Ind	162	14	176
6.	Eddie George	1/7/01	Bal	91	52	143
7.	Ernest Givins	12/31/89	at Pit	0	136	136

## RUSHING YARDS IN A SINGLE POSTSEASON

**Derrick Henry** accumulated 446 rushing yards during the 2019 playoffs. He had 182 yards on 34 carries in the wild card round at New England, followed by 195 yards on 30 attempts in the divisional round at Baltimore. In the AFC championship game, he had 69 yards on 19 rushing attempts.

Henry's average of 148.7 rushing yards per game ranked fourth in NFL history for players with at least two games played. Only a trio of Pro Football Hall of Fame members—Denver Broncos running back **Terrell Davis** (156.0 in 1998), Los Angeles Raiders running back **Marcus Allen** (155.3 in 1983) and Washington Redskins running back **John Riggins** (152.5 in 1982) have averaged more rushing yards in a single postseason than Henry.

In Titans/Oilers history, **Eddie George** established the previous record for average rushing yards in a single postseason during the 1999 playoffs. In four games, George carried the ball 108 times for 449 yards, or an average of 112.3 yards per contest.

# Most rushing yards per game in a single NFL postseason (minimum two games):

					Rush	Per
Play	/er	Team	Season	Games	Yards	Game
1.	Terrell Davis	Denver	1998	3	468	156.0
2.	Marcus Allen	L.A. Raiders	1983	3	466	155.3
3.	John Riggins	Washington	1982	4	610	152.5
4.	Derrick Henry	Tennessee	2019	3	446	148.7
5.	Eric Dickerson	L.A. Rams	1985	2	294	147.0
6.	Terrell Davis	Denver	1997	4	581	145.3
7.	Arian Foster	Houston	2011	2	285	142.5
8.	Thurman Thomas	Buffalo	1990	3	390	130.0
9.	Brian Westbrook	Philadelphia	2006	2	257	128.5
10.	Fred Taylor	Jacksonville	1998	2	248	124.0

George's 449 yards during the team's run to Super Bowl XXXIV also established the franchise benchmark for most total rushing yards in a single postseason. Henry came within three yards of the mark in one fewer game.

#### Most rushing yards in a single postseason, franchise history:

Pla	yer	Season	Games	Rush Yards	
1.	Eddie George	1999	4	449	
2.	Derrick Henry	2019	3	446	
3.	Earl Campbell	1978	3	264	
4.	Steve McNair	1999	4	209	
5.	Derrick Henry	2017	2	184	

Henry's 2019 playoff rushing yardage total ranked sixth in NFL history. It was the most by any NFL player since George's 1999 postseason.

#### Most total rushing yards in a single NFL postseason:

					Rush	
Play	/er	Team	Season	Games	Yards	
1.	John Riggins	Washington	1982	4	610	
2.	Terrell Davis	Denver	1997	4	581	
3.	Terrell Davis	Denver	1998	3	468	
4.	Marcus Allen	L.A. Raiders	1983	3	466	
5.	Eddie George	Tennessee	1999	4	449	
6.	Derrick Henry	Tennessee	2019	3	446	
7.	Thurman Thomas	Buffalo	1990	3	390	
8.	Natrone Means	Jacksonville	1996	3	358	
9.	Le'Veon Bell	Pittsburgh	2016	3	357	
10.	Freeman McNeil	N.Y. Jets	1982	3	349	

TennesseeTitans.com/Media



## FRANCHISE PLAYOFF RUSHING LEADERS

By improving his career playoff totals to 630 rushing yards on 118 attempts, **Derrick Henry** vaulted up the franchise's all-time postseason rushing list in 2019.

On Jan. 11, 2020, he passed **Earl Campbell** (420 career postseason rushing yards) for second place on the list, and he now trails only **Eddie George** (776).

Franchise career postseason rushing leaders:

Play	yer	Games	Att	Yards	Avg	TD	
1.	Eddie George	9	206	776	3.8	5	
2.	Derrick Henry	5	118	630	5.3	3	
3.	Earl Campbell	6	135	420	3.1	4	
4.	Steve McNair	9	54	349	6.5	6	
5.	Lorenzo White	7	76	264	3.5	1	

## 2018-20 RUSHING TOUCHDOWN LEADERS

Since **Derrick Henry** became the team's primary ball carrier in 2018, his 35 rushing touchdowns are second only to **Todd Gurley's** total for the most in the NFL.

NFL leaders in rushing touchdowns from 2018 to 2020:

Pla	yer	Rushing Touchdowns	
1.	Todd Gurley	36	
2.	Derrick Henry	35	
3.	Aaron Jones	29	
4.	Christian McCaffrey	26	
5.	Ezekiel Elliott	23	
	Alvin Kamara	23	
7.	Melvin Gordon	22	
	Dalvin Cook	22	
9.	Nick Chubb	20	
	James Conner	20	
	Josh Allen	20	

## 2018 NFL RUSHING LEADERS

**Derrick Henry** recorded 215 carries in 2018 for 1,059 yards. He ranked second in the AFC in rushing yardage behind Cincinnati's **Joe Mixon** (1,168) and ranked seventh overall in the NFL.

#### NFL rushing leaders in 2018 (rushing yards):

Play	ver	Team	Rushing Yards
1.	Ezekiel Elliott	Dallas Cowboys	1,434
2.	Saquon Barkley	New York Giants	1,307
3.	Todd Gurley	Los Angeles Rams	1,251
4.	Joe Mixon	Cincinnati Bengals	1,168
5.	Chris Carson	Seattle Seahawks	1,151
6.	Christian McCaffrey	Carolina Panthers	1,098
7.	Derrick Henry	Tennessee Titans	1,059
8.	Adrian Peterson	Washington Redskins	1,042
9.	Phillip Lindsay	Denver Broncos	1,037
10.	Nick Chubb	Cleveland Browns	996

## 2018 RUSHING TOUCHDOWN LEADERS

**Derrick Henry's** scored a career-high 12 rushing touchdowns in 2018. He tied for the third-highest rushing touchdown total in the NFL.

Henry became the first Titans player with 12 rushing touchdowns in a season since **Chris Johnson** had 14 rushing touchdowns in 2009.

#### Most rushing touchdowns in 2018:

Play	yer	Team	Rushing TDs
1.	Todd Gurley	Los Angeles Rams	17
2.	Alvin Kamara	New Orleans Saints	14
3.	Derrick Henry	Tennessee Titans	12
4.	James Conner	Pittsburgh Steelers	12
5.	Saquon Barkley	New York Giants	11
6.	Melvin Gordon	Los Angeles Chargers	10
7.	Phillip Lindsay	Denver Broncos	9
8.	Chris Carson	Seattle Seahawks	9
9.	Marlon Mack	Indianapolis Colts	9
10.	Jordan Howard	Chicago Bears	9

## **DECEMBER TO REMEMBER**

In five games in the month of December 2018, **Derrick Henry's** rushing totals included 97 carries for 625 yards and eight touchdowns. His 625 yards were the most by any NFL player in any calendar month in 2018.

Additionally, Henry authored one of only four calendar months for the franchise since 1970 in which a player rushed for at least 600 yards. **Chris Johnson** (800 rushing yards in November 2009) and **Earl Campbell** (633 in October 1980; 662 in November 1980) were the organization's only other players to accomplish the feat in that timespan.

Henry's December rushing totals included 40 yards against the New York Jets (Dec. 2), a franchise-record 238 yards against the Jacksonville Jaguars (Dec. 6), 170 yards at the New York Giants (Dec. 16), 84 yards against the Washington Redskins (Dec. 22) and 93 yards against the Indianapolis Colts (Dec. 30).

For his efforts, Henry was named AFC Offensive Player of the Month.

Titans/Oilers with 500 rushing yards in any calendar month from 1970-2019 (includes playoffs):

Play	/er	Season	Month	Rushing Yards
1.	Chris Johnson	2009	November	800
2.	Earl Campbell	1980	November	662
3.	Earl Campbell	1980	October	633
4.	Derrick Henry	2018	December	625
5.	Earl Campbell	1979	September	569
6.	Derrick Henry	2019	December	549
7.	Eddie George	2000	October	548
8.	Earl Campbell	1979	November	534
9.	DeMarco Murray	2016	October	511
10.	Earl Campbell	1981	October	510

RUSHING YARDS IN A TWO-GAME SPAN

Following a franchise-record 238 rushing yards against the Jacksonville Jaguars on Dec. 6, 2018, **Derrick Henry** then totaled 170 rushing yards at the New York Giants on Dec. 16 to give him a franchise record of 408 rushing yards in a two-game span.

The previous record of 405 rushing yards in two games was set by **Earl Campbell** in 1980, when Campbell posted 203 yards against Tampa Bay (Oct. 19) and 202 yards against Cincinnati (Oct. 26).

#### Most total rushing yards in two consecutive games, franchise history:

Player	Game 1	Yds	Game 2	Yds	Total
Derrick Henry	12/6/18 vs. Jax	238	12/16/18 at NYG	170	408
Earl Campbell	10/19/80 vs. TB	203	10/26/80 vs. Cin	202	405

STATISTICS

# On Dec. 6, 2018, Derrick Henry had one of the most memorable rush-

ing performances in NFL history on Thursday Night Football. He rushed for a team-record 238 yards and four touchdowns (tied), including a 99-yard touchdown run.

#### WATCH: Highlights from Derrick Henry's performance on 12/6/18

Henry's 238 rushing yards set a new franchise record, breaking **Chris Johnson's** mark of 228 yards against the Jaguars on Nov. 1, 2009. It was the highest single-game rushing total in the NFL in 2018 and the league's highest total since **Doug Martin's** 251 rushing yards for the Tampa Bay Buccaneers against the Oakland Raiders on Nov. 4, 2012.

#### Most rushing yards in a game, franchise history:

		-	-	Rushing	
Play	/er	Date	Opponent	Yards	
1.	Derrick Henry	12/6/18	Jacksonville	238	
2.	Chris Johnson	11/1/09	Jacksonville	228	
3.	Eddie George	8/31/97	Oakland	216	
	Billy Cannon	12/10/61	at New York	216	
5.	Earl Campbell	11/16/80	at Chicago	203	
	Earl Campbell	10/19/80	Tampa Bay	203	
7.	Earl Campbell	10/26/80	Cincinnati	202	
8.	Eddie George	12/9/99	Oakland	199	
	Earl Campbell	11/20/78	Miami	199	
10.	Chris Johnson	9/20/09	Houston	197	

In the second quarter, Henry took a handoff from **Marcus Mariota** inside his own one-yard line and raced 99 yards for a touchdown. It was the second 99-yard run in NFL history, tying **Tony Dorsett's** record-setting touchdown run for the Dallas Cowboys against the Minnesota Vikings on Jan. 3, 1983. It was also the team record, topping Johnson's 94-yard touchdown run against the New York Jets on Dec. 17, 2012. The only other runs in franchise history of at least 90 yards were Johnson's 91-yard rush against the Houston Texans on Sept. 20, 2009 and a 91-yarder by Sid Blanks against the Jets on Dec. 13, 1964.

Henry's 99-yard touchdown run tied for the longest scrimmage play in NFL history. It was the 15th such play, including his and Dorsett's runs and 13 passing plays. The last 99-yard scrimmage play before Henry's was New York Giants wide receiver **Victor Cruz's** 99-yard reception from **Eli Manning** against the New York Jets on Dec. 24, 2011.

#### Longest runs from scrimmage in NFL history:

Pla	yer	Team	Date	Opponent	Rushing Yards
1.	Derrick Henry	Tennessee	12/6/18	Jacksonville	99t
	Tony Dorsett	Dallas	1/3/83	Minnesota	99t
3.	Ahman Green	Green Bay	12/28/03	Denver	98t
4.	Lamar Miller	Houston	11/26/18	Tennessee	97t
	Lamar Miller	Miami	12/28/14	N.Y. Jets	97t
	Andy Uram	Green Bay	10/8/39	Chi. Cardinals	97t
	Bob Gage	Pittsburgh	12/4/49	Chi. Bears	97t
	Llong coord o	n a thready and	run in the	first suprtor a	00 word run

Henry scored on a three-yard run in the first quarter, a 99-yard run in the second quarter, a 16-yard run in the third quarter, and finally a 54-yard run in the third quarter. He tied the franchise record and became the third player in franchise history to rush for four touchdowns in a game, joining Earl Campbell (against Miami on Nov. 20, 1978) and Lorenzo White (against Cleveland on Dec. 9, 1990).

The only franchise player with more overall touchdowns in a game than Henry was Oilers running back **Billy Cannon**, who had five total touchdowns (three rushing, two receiving) at the New York Titans on Dec. 10, 1961. Henry became the first NFL player with four rushing touchdowns in a game since New England Patriots running back **Jonas Gray** at Indianapolis on Nov. 16, 2014.

#### Most rushing touchdowns in a game, franchise history:

	0		Č		Rushing
Pla	yer	Date		Opponent	Touchdowns
1.	Derrick Henry	12/6/18		Jacksonville	4
	Lorenzo White	12/9/90		Cleveland	4
	Earl Campbell	11/20/78		Miami	4
4.	(several tied)				3

Additionally, Henry's rushing performance against the Jaguars accomplished the following:

- He became the ninth NFL player since 1975 with at least one 90-yard run and at least one 60-yard reception in his career. The others were Tony Dorsett, Garrison Hearst, Tiki Barber, Chris Johnson, Jamaal Charles, Herschel Walker, Warrick Dunn and Adrian Peterson.
- Henry became the seventh NFL player since the 1970 AFL-NFL merger with at least four rushing touchdowns and at least 200 rushing yards in a game, joining Clinton Portis, Barry Sanders, Doug Martin, Jonas Gray, Mike Anderson and Corey Dillon. Henry became the first to accomplish the feat in fewer than 20 carries (17).
- Henry recorded his NFL-high three rushing attempts of at least 70 yards since the beginning of the 2017. Leonard Fournette (two) was the only other player with more than one through 14 weeks of the 2018 campaign.
- He matched former Titans running back Chris Johnson as the only players in NFL history with a rushing touchdown of at least 90 yards and a rushing touchdown of at least 50 yards in the same game. Johnson accomplished the feat against the Houston Texans on Sept. 20, 2009.
- His 24 points tied for the fourth-highest single-game total in franchise history, trailing only **Billy Cannon** (30 on Dec. 10, 1961), **Rob Bironas** (26 on Oct. 21, 2007) and **George Blanda** (26 on Sept. 18, 1960). **Earl Campbell** (Nov. 20, 1978) and **Lorenzo White** (Dec. 9, 1990) also had 24 points on four touchdowns in a single game.
- His 238 rushing yards and four rushing touchdowns were each the most in any Thursday Night Football game in history.

## MORE TITANS RUNNING BACKS

#### 41 - RB/FB KHARI BLASINGAME 6-0, 233, 2nd Year, Vanderbilt

Blasingame was signed by the Titans to their active roster from the Minnesota Vikings' practice squad on Nov. 13, 2019.

> In his rookie season (2019), he saw action in six games with three starts at fullback, catching four passes for 54 yards and collecting two special teams tackles, tying for the team lead in special teams tackles twice in 2019 (at IND, at NE).



> The former Vanderbilt product played in all three postseason contests with a start at fullback and notched two special teams tackles and a forced fumble on coverage units.

> Made his first career start in his NFL debut against Jacksonville (11/24/19).

> Amassed 997 rushing yards and 15 rushing scores as well as 35 catches for 380 yards and two receiving touchdowns during his collegiate career at Vanderbilt.

The New Market, Ala., native was originally signed by the Minnesota Vikings as a rookie free agent on May 3, 2019.

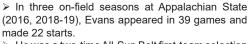
#### 2020 Notes:

 $\succ$  Placed on the reserve/COVID-19 list on Oct. 5 and removed from the list on Oct. 16.

#### 32 - RB DARRYNTON EVANS

#### 5-10, 203, Rookie, Appalachian State

> The Oak Hill, Fla., native was selected by the Titans in the third round (93rd overall) of the 2020 NFL Draft.



He was a two-time All-Sun Belt first-team selection and was the Sun Belt's Offensive Player of the Year

in 2019. Evans was a two-time Sun Belt Championship Game MVP and MVP of the 2019 New Orleans Bowl.

> He finished his career with 2,884 rushing yards (ninth all-time at Appalachian State) despite being the primary running back for just 23 career games. Set school records for most career rushes without a fumble (482) and single-season rushes without a fumble (255 in 2019). Had 4,642 all-purpose yards, including 1,439 yards on kickoff returns and 319 yards as a receiver, plus 14 passing yards on a forward-flipped jet sweep. Scored 34 total touchdowns with 25 rushing, six receiving and a program-record three as a kick returner. Totaled 11 runs of at least 50 yards in his final two seasons.

ROSTERS

STATISTICS

#### 2020 Notes:

At Minnesota (9/27), made his NFL debut and recorded three rushing attempts for nine yards.

Placed on injured reserve on Oct. 15.

## 28 - RB JEREMY McNICHOLS

#### 5-9, 205, 1st Year, Boise State

> The Long Beach, Calif. native was re-signed by the Titans on August 26, 2020. He previously spent time on the Titans practice squad in 2018 and played the 2019 preseason with Tennessee, rushing for 108 yards on 26 carries. He also scored a touchdown on a 15-yard completion.

> Originally a fifth-round pick by Tampa Bay in the 2017 NFL Draft out of Boise State, McNichols has

also spent time with the Jaguars, Bears, Broncos, Colts, and 49ers, playing in five games and registering four carries for eight yards.

▶ His junior year at Boise State (2016), he finished with 1,709 rushing yards (third in Boise State single-season history) and 23 rushing touchdowns (fourth) on 314 attempts (second). McNichols also caught 37 passes for 474 yards and four touchdowns. His 27 total touchdowns ranked second in the nation and third all-time in a single season at Boise State, while his 2,255 all-purpose yards were the second-most in a season in Boise State history.

> He set a Boise State record with 40 carries against Colorado State and posted just the fifth 100-100 game (100 rushing yards and 100 receiving yards) in Boise State history against BYU.

#### 2020 Notes:

> Spent the first two weeks of the 2020 season on the practice squad but played in each of the first two games after being elevated to the active roster (standard elevation).

> Signed to the 53-man roster from the practice squad on Sept. 23.

> Against Buffalo (10/13), set career highs with nine carries and 28 rushing yards.

> Against Houston (10/18), set a career high with 51 rushing yards on five attempts, including a career-long 20-yard run in the third quarter. He helped set up the game-winning touchdown in overtime with a 17-yard run.

## 20 - RB SENORISE PERRY

6-0, 210, 6th Year, Louisville

> Perry was signed by the Titans as a free agent on April 30, 2020 after originally signing as a rookie free agent with the Chicago Bears in 2014 and later spending time with the Dolphins and Bills.



Prior to joining the Titans, his totals included 11 rushing attempts for 33 yards and three receptions for three yards in 59 career games. He also returned 23 career kickoffs for 456 yards (19.8 avg.).

In 2019, he appeared in 11 games for the Bills, totaling three carriers for three yards. He added six special teams tackles, which ranked second on the team.

▶ In four seasons (2010-13) at Louisville, he played in 46 games with six starts and posted 289 carries for 1,409 yards and 18 touchdowns to go along with 36 receptions for 359 yards and a score. Tallied 22 kickoff returns for 513 yards. Collected 30 tackles and a forced fumble on special teams.

#### 2020 Notes:

Against Jacksonville (9/20), totaled two carries for nine yards, including a six-yard run for a first down during a third-quarter touchdown drive. They were his first two rushing attempts with the Titans.

Placed on injured reserve on Sept. 23.



# TITANS TIGHT ENDS

No.	Name	Ht	Wt	Exp	College
86	Firkser, Anthony	6-2	246	3	Harvard
85	Pruitt, MyCole	6-2	245	5	Southern Illinois
81	Smith, Jonnu	6-3	248	4	Florida International
87	Swaim, Geoff	6-4	260	6	Texas

## #81 • TE JONNU SMITH

#### 6-3, 248, 4th Year, Florida International Click for complete bio

Tight end Jonnu Smith is in his fourth NFL season in 2020. He was selected by the Titans in the third round (100th overall) of the 2017 NFL Draft.

In 2019, Smith returned from a serious knee injury in 2018 to play in all 16 games with a careerhigh 14 starts. He set career highs with 35 receptions and 439 receiving yards and tied his career high with



three touchdown catches. In the playoffs, he started all three games and contributed six receptions for 59 yards and one touchdown. He was named the team's 2019 Ed Block Courage Award recipient.

Smith's 2018 campaign came to a premature end when he suffered a knee injury against the Jacksonville Jaguars on Dec. 6 and was subsequently placed on injured reserve on Dec. 11. Prior to the injury, he played in 13 games with 12 starts and achieved then-career highs with 20 receptions, 258 receiving yards and three touchdowns. He led the club's tight ends in all three categories at the time of his injury.

During the 2017 regular season, Smith was one of three rookie tight ends to appear in all 16 games (Gerald Everett and David Njoku) and one of two rookie tight ends with at least 13 starts (O.J. Howard). He caught 18 passes for 157 yards and two touchdowns, ranking fifth among all rookie tight end in receptions. He also caught three passes for 19 yards in two postseason games.

Smith concluded his four-year career at Florida International University's all-time leader among tight ends in receptions and receiving yards, totaling 178 receptions for 2,001 yards and 18 touchdowns. On the school's all-time receiving list, regardless of position, Smith finished fourth in receptions, fifth in receiving yards and third in receiving touchdowns.

Smith finished his collegiate career registering at least one reception in every game he played. The 43-game streak was the second-longest streak of its kind in school annals.

During his senior campaign, he started 11 games and earned secondteam All-Conference USA honors. He registered 42 receptions for 506 yards and four touchdowns.

As a sophomore (2014), led all college tight ends with 61 receptions, 710 receiving yards and eight touchdown catches.



STATISTICS

Smith is a native of Philadelphia, Pa.

#### 2020 Notes:

> At Denver (9/14), totaled four receptions for 36 yards, including a oneyard touchdown reception on a pass from Ryan Tannehill in the fourth quarter. It was his ninth career touchdown reception. He also recorded a 22-yard reception on a screen play in the first quarter.

> Against Jacksonville (9/20), led the team with a career-high 84 receiving yards on four receptions, including a pair of touchdown catches. He set a career long with a 63-yard reception on the first play from scrimmage. His touchdowns included a 13-yard grab in the first quarter and a fouryard reception in the second quarter. It marked his first career game with multiple touchdowns. He improved his season total to three touchdown receptions after also posting a one-yard touchdown catch in the season opener at Denver, and it marked the third time in his career with at least one touchdown receptions. Additionally, he drew a 22-yard pass interference penalty in the second quarter on third down.

➤ At Minnesota (9/27), tied for the team lead with five receptions for a total of 61 yards. He went over the 1,000-yard career receiving mark with his 21-yard grab in the third quarter.

> Against Buffalo (10/13), registered five receptions for 40 yards and a team-high two touchdowns. His two touchdowns tied his career high, established two games earlier against Jacksonville (Sept. 20). His touchdown grabs against the Bills included a four-yard catch in the third quarter and a seven-yarder in the fourth quarter. He surpassed his previous career high for a season of three touchdown catches (2018 and 2019).

> Against Houston (10/18), logged his 50th career regular season game and recorded one reception for 13 yards before leaving the game with an injury.

Against Pittsburgh (10/25), caught one pass for nine yards.

#### Smith's Career Regular Season Statistics:

0	04.00	. <u></u>	<u>141 004</u>	<u>oon</u> olul			
Year	GP	GS	Rec	Yds	Avg	Lg	TD
2017	16	13	18	157	8.7	32t	2
2018	13	12	20	258	12.9	61t	3
2019	16	14	35	439	12.5	57	3
2020	6	6	20	243	12.2	63	5
Totals	51	45	93	1,097	11.8	63	13

#### Smith's Career Postseason Statistics:

0	04.00	· <u>· · · · · · · · · · · · · · · · · · </u>		otatiotio	0.		
Year	GP	GS	Rec	Yds	Avg	Lg	TD
2017	2	1	3	19	6.3	10	0
2019	3	3	6	59	9.8	22	1
Totals	5	4	9	78	8.7	22	1

## Smith's NFL Regular Season Single-Game Highs:

Receptions - 6 (Twice, last vs. Tampa Bay, 10/27/19) Receiving Yards - 84 vs. Jacksonville (9/20/20) Long Reception - 63 vs. Jacksonville (9/20/20) Touchdowns - 2 (Twice, last vs. Buffalo, 10/13/20)

#### Smith's NFL Playoff Single-Game Highs:

Receptions - 3 at Kansas City (1/19/20) Receiving Yards - 38 at Kansas City (1/19/20) Long Reception - 22 at Kansas City (1/19/20) Receiving Touchdowns - 1 at Baltimore (1/11/20)



# YARDS AFTER CATCH

Tight end **Jonnu Smith** emerged in 2019 as one of the team's top playmakers and one of the NFL's most capable tight ends in production after the catch. He had 35 receptions for 439 yards during the season, and according to Sportradar, 273 of his receiving yards came after the catch an average of 7.8 yards after each reception.

Among all qualifying NFL tight ends in 2019 (minimum 32 receptions), Smith's 7.8 average yards after catch ranked second. Only Denver Broncos first-round pick **Noah Fant** (8.3) averaged more YAC than Smith.

# Per Sportradar, tight ends with the highest average yards after catch per reception in 2019 (minimum 32 receptions):

				Rec		Avg
Play	yer	Team	Rec	Yds	YAC	YAC
1.	Noah Fant	Denver Broncos	40	562	330	8.3
2.	Jonnu Smith	Tennessee Titans	35	439	273	7.8
3.	George Kittle	San Francisco 49ers	85	1,053	599	7.0
4.	Jordan Akins	Houston Texans	36	418	246	6.8
5.	Darren Waller	Oakland Raiders	90	1,145	570	6.3
	T.J. Hockenson	Detroit Lions	32	367	200	6.3
7.	Jimmy Graham	Green Bay Packers	38	447	226	5.9
	Jared Cook	New Orleans Saints	43	705	254	5.9
9.	Tyler Higbee	Los Angeles Rams	69	734	396	5.7
	Evan Engram	New York Giants	44	467	252	5.7

## SMITH EXCEEDS 600 SNAPS

A year after leading all rookie tight ends with 13 starts in 2017, **Jonnu Smith** continued to see a high rate of offensive snaps in 2018, his second NFL season.

Despite spending the final three contests on injured reserve, he participated in 609 total offensive snaps in 2018 (including penalized plays), a total that ranked fourth among all tight ends in their rookie, first-year or second-year seasons. The only three such tight ends with more offensive snaps than Smith were San Francisco's **George Kittle** (925), Cleveland's **David Njoku** (863) and the New York Jets' **Christopher Herndon** (624).

Smith's offensive play total ranked third among all non-linemen on the Titans. Only wide receiver **Corey Davis** (870) and quarterback **Marcus Mariota** (773) had more.

Most offensive snaps in 2018 among rookie, first-year and second-year tight ends (includes offensive plays called back due to penalty):

Play	/er	Team	Offensive Snaps
1.	George Kittle	San Francisco 49ers	925
2.	David Njoku	Cleveland Browns	863
3.	Christopher Herndon	New York Jets	624
4.	Jonnu Smith	Tennessee Titans	609
5.	Ricky Seals-Jones	Arizona Cardinals	535
6.	Ian Thomas	Carolina Panthers	526
7.	Dallas Goedert	Philadelphia Eagles	520
8.	Evan Engram	New York Giants	471
9.	Jordan Thomas	Houston Texans	470
10.	O.J. Howard	Tampa Bay Buccaneers	433

## MORE TITANS TIGHT ENDS

#### 86 - TE ANTHONY FIRKSER 6-2, 246, 3rd Year, Harvard

Anthony Firkser was signed by the Titans during the 2018 offseason.

➢ In 2019, he set career highs with 15 games played and one start and contributed 14 receptions for 204 yards and one touchdown. He added three catches for 45 yards and a team-high two touchdowns in three playoff games.

In 2018, Firkser spent the first two weeks of the season on the Titans' 53-man roster and played one game before spending the next three weeks on the practice squad. He was added back to the 53man roster on Oct. 9 and went on to produce 19 receptions for 225 yards and one touchdown in 12 games.

> He was originally signed by the New York Jets as an undrafted free





agent on May 5, 2017. After his release from the Jets, he spent time as a rookie on the practice squad of the Kansas City Chiefs and stayed with the Chiefs for part of the 2018 offseason.

> Firkser appeared in 29 games with 24 starts over four seasons at Harvard (2013-16) and caught 99 passes for 1,559 yards and 14 touchdowns. He finished his career ranked 12th all-time in school history in receptions. ninth all-time in receiving yards and sixth all-time in touchdown receptions. He was named to the All-Ivy League second team as both a junior and sophomore.

#### He is a native of Manalapan, N.J. 2020 Notes:

> Against Jacksonville (9/20), contributed four receptions for 45 yards and forced a crucial pass interference penalty on third down during the game-winning drive in the fourth quarter.

Against Buffalo (10/13), recorded three catches for 19 yards.

> Against Houston (10/18), led the team and registered career highs with eight receptions and 113 receiving yards. He notched his first touchdown reception of the season and the third touchdown catch of his career on a seven-yard pass from Ryan Tannehill in the first quarter. He posted a career-long 45-yard catch in the third quarter, topping his previous long of 39 yards (Dec. 8, 2019 at Oakland). During the game-tying drive late in the fourth quarter, he totaled two catches for 30 yards. His 113 receiving yards ranked 13th in franchise history among tight ends and were the most by a Titans tight end since Delanie Walker's 124 yards against the Green Bay Packers on Nov. 13, 2016. Firkser reached 50 career receptions on his final catch of the game.

#### **85 - TE MyCOLE PRUITT** 6-2, 245, 5th Year, Southern Illinois

> MyCole Pruitt was signed by the Titans off the Houston Texans practice squad on Sept. 10, 2018, one day after the season opener. > In 2019, he played in all 16 games for the second

time in his career and set a career high with 10 starts. He posted six receptions for 90 yards and one touchdown, and he added four catches for 28 yards

in three playoff games (one start). > His 2018 totals included nine receptions for 102 yards and one touchdown in 15 games (one start).

> He arrived in Tennessee with 21 games of NFL experience with the Texans, Chicago Bears and Minnesota Vikings. His statistics prior to joining the Titans included 12 receptions for 102 yards.

> Pruitt was a fifth-round selection by the Vikings in the 2015 NFL Draft.

> A native of South Bend, Ind., he amassed multiple school records for tight ends during a four-year career at Southern Illinois, where he tallied 211 career receptions for 2,601 yards and 25 touchdowns. He earned All-America honors for both his junior and senior seasons. Pruitt also was named the best tight end in the 30-year history of Missouri Valley Conference.

#### 2020 Notes:

> At Denver (9/14), caught a one-yard touchdown pass from Ryan Tannehill in the second quarter on his only reception of the game. It was his third career touchdown reception.

> Placed on the reserve/COVID-19 list on Oct. 8 and removed from the list on Oct. 20.

## 87 - TE GEOFF SWAIM

6-4, 260, 6th Year, Texas

Swaim was signed by the Titans prior to the start of the 2020 season.

> Originally a seventh-round pick by the Cowboys in the 2015 NFL Draft, Swaim played in 43 total games over five seasons with the Cowboys (2015-18) and the Jaguars (2019). His career totals in that time included 48 catches for 401 yards and a touchdown in his career.

> In 2019, Swaim appeared in six games with two starts for the Jaguars, totaling 13 receptions for 65 yards.

As a senior at the University of Texas, he started all 13 games, spending most of his time helping block for a running game that rushed for 1,786 yards and seven touchdowns. He totaled 13 catches for 84 yards.

A native of Chico, Calif., Swaim played at Butte College in Oroville, Calif., for two years prior to transferring to Texas.

#### 2020 Notes:

Against Buffalo (10/13), saw his first action of the season and registered

his first start in a Titans uniform (21st career start).

> Against Houston (10/18), registered his first two catches in a Titans uniform for 10 total yards.



# TITANS WIDE RECEIVERS

No.	Name	Ht	Wt	Exp	College
11	Brown, A.J.	6-1	226	2	Mississippi
84	Davis, Corey	6-3	209	4	Western Michigan
10	Humphries, Adam	5-11	195	6	Clemson
14	Raymond, Kalif	5-8	182	3	Holy Cross
15	Westbrook-Ikhine, Nick	6-2	211	R	Indiana

## #11 = WR A.J. BROWN

6-1, 226, 2nd Year, Mississippi Click for complete bio

Wide receiver A.J. Brown is in his second NFL season in 2020. He was selected by the Titans in the second round (51st overall) of the 2019 NFL Draft.

As a rookie, Brown led the Titans in every major receiving category, totaling 52 catches for 1,051 yards and eight touchdowns. He added a 49-yard rushing touchdown. Among all rookies in franchise



history, Brown ranked third in receiving yards and fifth in receptions, and he tied for the third-highest receiving touchdown total.

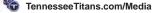
Brown led the 2019 NFL rookie class in receiving yards and total touchdowns, and he tied for the rookie lead in touchdown receptions. He also placed fifth among rookies in receptions. Among all NFL players in 2019—rookies and veterans—Brown finished second in receiving average (20.2), behind only the Los Angeles Chargers' Mike Williams (20.4).

During a three-year career at Mississippi (2016-18), Brown became the program's all-time leading receiver with 2,984 yards. He ranked third in school history with 189 receptions and fifth all-time with 19 touchdowns. Brown averaged 15.8 yards per catch and 82.9 yards per game, and he tallied the most 100-yard receiving games in Ole Miss history with 12. He became the only receiver in Ole Miss history to tally 60 or more receptions in back-to-back seasons.

In 2018, Brown started all 12 games and set Ole Miss' single-season receiving records in yards (1,320) and catches (85), leading the SEC in both categories. His 1,320 receiving yards ranked seventh in the nation. Brown caught six touchdowns, averaging 110.0 yards per game, and he topped the



**STATISTICS** 



100-yard receiving mark in six contests. He earned AP first-team All-SEC and third-team All-American honors for the second consecutive season.

Brown was selected in the 19th round of the 2016 Major League Baseball Draft by the San Diego Padres as a centerfielder and he participated in the team's extended spring training program each summer from 2016-18.

He is a native of Starkville, Miss.

#### 2020 Notes:

> At Denver (9/14), posted five receptions for 39 yards. It was his 17th consecutive regular season game with at least one reception to begin his career. On the game-winning drive late in the fourth quarter, he drew a key 16-yard pass interference penalty.

> Against Jacksonville (9/20) and at Minnesota (9/27), he was inactive with a knee injury.

> Against Buffalo (10/13), returned to the lineup and led the team with seven receptions and 82 receiving yards, including a touchdown reception. It was the second-highest reception total of his career (eight vs. Houston on Dec. 15, 2019) and his seventh-highest receiving yardage total. He recorded his first touchdown of the season and the ninth touchdown reception of his career on a 16-yard pass from Ryan Tannehill in the first quarter.

> Against Houston (10/18), totaled five receptions for 58 yards and two touchdowns. He scored on a six-yard grab in the first quarter and a sevenyard reception late in the fourth quarter. His two touchdown receptions tied his career high, matching a feat he most recently accomplished at Oakland on Dec. 8, 2019. He registered the 10th and 11th touchdown receptions of his 19-game career, and in doing so, he became the franchise's first player since the 1970 AFL-NFL merger to reach 10 career touchdown receptions in less than 20 career games. Former wide receiver Chris Sanders held the previous franchise mark since 1970 with nine touchdown receptions in seven-yard touchdown reception on a pass from Ryan Tannehill gave the Titans a chance to tie the score at 36-36 with the extra point and eventually win the game in overtime.

> Against Pittsburgh (10/25), led the team and tied his career high with 153 receiving yards on six receptions with one touchdown. He matched the 153 yards he posted at Oakland on Dec. 8, 2019. He recorded a 73yard touchdown reception in the third quarter to notch the second-longest reception of his career (91 yards at Oakland on Dec. 8, 2019). The play gave him four touchdown receptions in 2020 and 12 career touchdown catches. He joined Robby Anderson (two) as the only NFL players with multiple touchdown receptions of at least 73 yards since the start of the 2019 season, and he joined Kenny Britt (two) and Nate Washington (two) as the only players in the franchise's "Titans era" (since 1999) with multiple career touchdown receptions of at least 73 yards. Brown became the first Titans player with a streak of three consecutive games catching a touchdown pass since Rishard Matthews accomplished the feat in 2016. His 153 receiving yards tied for the 10th-highest total by a player in the franchise's "Titans era" (since 1999). He recorded his sixth career game with at least 100 receiving yards (first of 2020), going over the 100-yard mark on a 20-yard grab in the fourth quarter.

Brown's	Career	<u>Regular</u>	Season	Statistics:

Year	Team	GP	GS	Rec	Yds	Avg	Lg	TD
2019	Ten	16	11	52	1,051	20.2	91	8
2020	Ten	4	3	23	332	14.4	73	4
Totals		20	14	75	1,383	18.4	91	12

Brown	's 2019/C	areer	Postse	eason S	tatistics	5:		
Year	Team	GP	GS	Rec	Yds	Avg	Lg	TD
2019	Ten	3	3	5	64	12.8	37	0

Brown's Regular Season Single-Game Highs:

Receptions - 8 vs. Houston (12/15/19) Receiving Yards - 153 (twice, last vs. Pittsburgh, 10/25/20) Long Reception - 91t at Oakland (12/8/19) Touchdown Receptions - 2 (three times, last vs. Houston, 10/18/20)

#### Brown's Playoff Single-Game Highs:

Receptions - 3 at Kansas City (1/19/20) Receiving Yards - 51 at Kansas City (1/19/20) Long Reception - 37 at Kansas City (1/19/20) Touchdown Receptions - (none)

# TD RECEPTIONS, FIRST 20 GAMES

Titans wide receiver **A.J. Brown** accomplished something no other Titans/Oilers player has done since the 1970 AFL-NFL merger—reach 10 touchdown catches in less than 20 career games.

Former wide receiver **Chris Sanders**, a third-round pick by the Oilers in 1995, had his ninth touchdown catch in his 14th career game but did not get his 10th until his 22nd appearance.

In addition to his touchdown receptions, Brown also had a 49-yard rushing touchdown as a rookie.

# Most touchdown receptions for the Titans/Oilers during a player's first 20 career NFL games, 1970–present:

Pla	ver	Seasons	Rec	Yds	TDs	
1.	A.J. Brown	2019–2020	75	1,383	12	
2.	Chris Sanders	1995–1996	43	979	9	
3.	Ernest Givins	1986–1987	87	1,442	7	
	Tony Jones	1990–1991	36	491	7	
5.	Kendall Wright	2012–2013	90	892	5	
	Kenny Britt	2009–2010	52	791	5	
	Justin Hunter	2013–2014	33	668	5	
	Charlie Joiner *	1970–1971	37	646	5	
	Kevin Dyson	1998–1999	52	675	5	
	Curtis Duncan	1987–1988	26	429	5	

\* Joiner played seven games as a rookie in 1969 but did not record a touchdown reception.

## FRANCHISE ROOKIE RECEIVING

Wide receiver **A.J. Brown** was the team's leading receiver in every major category during the 2019 regular season, and he vaulted high up the franchise's all-time rookie receiving charts.

Brown had 52 receptions for 1,051 yards for an average of 20.2 yards per catch, and he scored on eight touchdown receptions. He added a 49-yard rushing touchdown.

Among rookies in the history of the organization, Brown ranked third in receiving yards and fifth in receptions, and he tied for the third-highest receiving touchdown total.

#### Most receiving yards by a rookie in franchise history:

Play	/er	Season	Rec Yds
1.	Bill Groman	1960	1,473
2.	Ernest Givins	1986	1,062
3.	A.J. Brown	2019	1,051
3.	Chris Sanders	1995	823
5.	Charlie Hennigan	1960	722
6.	Kenny Britt	2009	701
7.	Jerry LeVias	1969	696
8.	Kendall Wright	2012	626
9.	Mac Haik	1968	584
10.	Dorial Green-Beckham	2015	549

#### Most receptions by a rookie in franchise history:

Play	/er	Season	Receptions	
1.	Bill Groman	1960	72	
2.	Kendall Wright	2012	64	
3.	Ernest Givins	1986	61	
4.	Sid Blanks	1964	56	
5.	A.J. Brown	2019	52	
6.	Charlie Hennigan	1960	44	
7.	Chris Johnson	2008	43	
8.	Kenny Britt	2009	42	
	Jerry LeVias	1969	42	
10.	Tajaé Sharpe	2016	41	

#### Most touchdown receptions by a rookie in franchise history:

Pla	yer	Season	Rec TD	
1.	Bill Groman	1960	12	
2.	Chris Sanders	1995	9	
3.	A.J. Brown	2019	8	
	Mac Haik	1968	8	
5.	Charlie Hennigan	1960	6	
	Tony Jones	1990	6	
7.	Billy Cannon	1960	5	
	Curtis Duncan	1987	5	
	Jerry LeVias	1969	5	
10.	(several tied)		4	

## ROOKIE & IST-YEAR RECEIVING LEADERS

Titans wide receiver **A.J. Brown**, a second-round pick in the 2019 NFL Draft (51st overall), led the 2019 rookie class in receiving yards (1,051), and he tied for the rookie lead in touchdown receptions (eight). He also placed fifth in receptions.

Most receiving yardage in 2019 by NFL rookies and first-year players:

Play	/er	Team	Position	Rec Yds	
1.	A.J. Brown	Tennessee Titans	WR	1,051	
2.	Terry McLaurin	Washington Redskins	WR	919	
3.	DK Metcalf	Seattle Seahawks	WR	900	
4.	Deebo Samuel	San Francisco 49ers	WR	802	
5.	Darius Slayton	New York Giants	WR	740	
6.	Diontae Johnson	Pittsburgh Steelers	WR	680	
7.	Hunter Renfrow	Oakland Raiders	WR	605	
8.	Marquise Brown	Baltimore Ravens	WR	584	
9.	Noah Fant	Denver Broncos	TE	562	
10.	Mecole Hardman	Kansas City Chiefs	WR	538	

#### Most receptions in 2019 by NFL rookies and first-year players:

Play	/er	Team	Position	Rec	
1.	Diontae Johnson	Pittsburgh Steelers	WR	59	
2.	Terry McLaurin	Washington Redskins	WR	58	
	DK Metcalf	Seattle Seahawks	WR	58	
4.	Deebo Samuel	San Francisco 49ers	WR	57	
5.	A.J. Brown	Tennessee Titans	WR	52	
6.	Miles Sanders	Philadelphia Eagles	RB	50	
7.	Hunter Renfrow	Oakland Raiders	WR	49	
8.	Darius Slayton	New York Giants	WR	48	
9.	Marquise Brown	Baltimore Ravens	WR	46	
10.	Noah Fant	Denver Broncos	TE	40	

Most touchdown receptions in 2019 by NFL rookies and first-year players:

Play	yer	Team	Position	TD	
1.	A.J. Brown	Tennessee Titans	WR	8	
	Darius Slayton	New York Giants	WR	8	
3.	DK Metcalf	Seattle Seahawks	WR	7	
	Terry McLaurin	Washington Redskins	WR	7	
	Marquise Brown	Baltimore Ravens	WR	7	
6.	Mecole Hardman	Kansas City Chiefs	WR	6	
7.	Diontae Johnson	Pittsburgh Steelers	WR	5	
	Foster Moreau	Oakland Raiders	TE	5	
9.	Hunter Renfrow	Oakland Raiders	WR	4	
	Steven Sims	Washington Redskins	WR	4	

## BROWN'S CAREER 100-YARD RECEIVING GAMES

Date Opp	No.	Yds.	Avg.	Lg	TD
12/08/2019 at Oakland	5	153	30.6	91t	2
10/25/2020 Pittsburgh	6	153	25.5	73t	1
11/24/2019 Jacksonville	4	135	33.8	65t	1
12/29/2019 at Houston	4	124	31.0	51t	1
12/15/2019 Houston	8	114	14.3	60	1
09/08/2019 at Cleveland	3	100	33.3	51	0
* Playoffs					1

## 2019 RECEIVING LEADERS, FINAL 6 GAMES

Over the final six regular season games of 2019, Titans second-round pick **A.J. Brown** not only led all rookies but also led all NFL players with 605 receiving yards and a remarkable average of 24.2 yards per catch. His five touchdown receptions in the final six games tied for the second-most in the NFL.

Most receiving yards in the final six games (team games) of 2019:

Play	/er	Team	Rec	Yds	Avg	TD
1.	A.J. Brown	Tennessee	25	605	24.2	5
2.	DeVante Parker	Miami	32	598	18.7	5
3.	Michael Thomas	New Orleans	55	584	10.6	4
4.	Robert Woods	L.A. Rams	45	568	12.6	2
5.	Breshad Perriman	Tampa Bay	26	550	21.2	5
6.	Tyler Higbee	L.A. Rams	48	542	11.3	2
7.	Allen Robinson	Chicago	41	514	12.5	4
8.	George Kittle	San Francisco	39	512	13.1	3
	Julio Jones	Atlanta	40	512	12.8	2
10.	Travis Kelce	Kansas City	41	488	11.9	2
	Christian McCaffrey	Carolina	57	488	8.6	1

## **2019 RECEIVING AVERAGE LEADERS**

Titans rookie wide receiver **A.J. Brown** finished second among all qualifying NFL players in 2019 in receiving average. Only the Chargers' **Mike Williams** (20.4) averaged more yards per reception than Brown.

#### Highest receiving average in 2019 (all players; minimum 16 receptions):

Pla	yer	Rec	Rec Yds	Rec Avg
1.	Mike Williams	49	1,001	20.4
2.	A.J. Brown	52	1,051	20.2
3.	Kenny Golladay	65	1,190	18.3
4.	Stefon Diggs	63	1,130	17.9
	Breshad Perriman	36	645	17.9
6.	Mike Evans	67	1,157	17.3
7.	Michael Gallup	66	1,107	16.8
8.	James Washington	44	735	16.7
	DeVante Parker	72	1,202	16.7
10.	Chris Conley	47	775	16.5

STATISTICS

## 45+ YARD SCRIMMAGE PLAYS

**A.J. Brown** had a league-leading total among all players of nine scrimmage plays of at least 45 yards during the 2019 regular season. He had eight receptions that went for a minimum of 45 yards and added a 49-yard rushing attempt for a touchdown.

Wide receivers **Mike Williams** of the Los Angeles Chargers and **Stefon Diggs** of the Minnesota Vikings tied for second in the NFL with six scrimmage plays of at least 45 yards in 2019.

#### Most scrimmage plays of 45 yards or more in 2019:

Play	/er	Team	45+ Yard Scrimmage Plays
1.	A.J. Brown	<b>Tennessee Titans</b>	9
2.	Mike Williams	Los Angeles Charge	ers 6
	Stefon Diggs	Minnesota Vikings	6
4.	Amari Cooper	Dallas Cowboys	5
	Saquon Barkley	New York Giants	5
6.	Derrick Henry	<b>Tennessee Titans</b>	4
	D.J. Moore	Carolina Panthers	4
	DeVante Parker	Miami Dolphins	4
	Kenny Golladay	Detroit Lions	4
	Leonard Fournette	Jacksonville Jaguar	rs 4
	Marquez Valdes-Scantling	Green Bay Packers	4
	Mike Evans	Tampa Bay Buccan	eers 4

## 45+ YARD RUN & 90+ YARD CATCH

**A.J. Brown's** longest scrimmage play of his rookie season was a 91yard touchdown reception at Oakland on Dec. 8. That play in combination with his 49-yard touchdown run on Dec. 22 against New Orleans made him only the fifth NFL player since 1948 with at least one touchdown catch of 90-plus yards and at least one touchdown run of 45-plus yards in the same season.

Prior to Brown, the last time a player did so was 1985, when New England Patriots running back **Craig James** had a 90-yard touchdown reception to go with touchdown runs of 65 and 57 yards.

# NFL players since 1948 with a touchdown reception of at least 90 yards and a rushing touchdown of at least 45 yards in the same season:

Player (Pos)	Team	Year	Long TD Rec	Long TD Run
A.J. Brown (WR)	Tennessee	2019	91	49
Craig James (RB)	New England	1985	90	65
Ollie Matson (RB/FL)	L.A. Rams	1961	96	69
John David Crow (RB/TE)	Chicago Cardinals	1958	91	83
Billy Grimes (RB)	Green Bay	1950	96	73

## **50 RECEPTIONS, 1,000 YARDS**

**A.J. Brown** enjoyed one of the finest seasons in franchise history by a rookie wide receiver. His 2019 regular season totals included 52 receptions, 1,051 receiving yards and eight touchdown catches, and his 20.2-yard receiving average ranked second in the NFL.

Brown achieved a rare statistical combination matched by only three other NFL rookies since 1970. Since then, **John Jefferson** (1978), **Bill Brooks** (1986), **Randy Moss** (1998) and Brown are the league's only rookies to have a minimum of 50 receptions, 1,000 receiving yards and five receiving touchdowns while averaging at least 17.0 yards per catch.

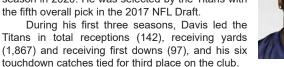
NFL rookies since 1970 with 50 receptions, 1,000 receiving yards, five touchdown receptions and a 17.0-yard receiving average:

Player	Year	Team	Rec	Yards	TD	Avg
A.J. Brown	2019	Tennessee	52	1,051	8	20.2
Randy Moss	1998	Minnesota	69	1,313	17	19.0
Bill Brooks	1986	Indianapolis	65	1,131	8	17.4
John Jefferson	1978	San Diego	56	1,001	13	17.9

## #84 = WR COREY DAVIS

#### 6-3, 209, 4th Year, Western Michigan <u>Click for complete bio</u>

Wide receiver **Corey Davis** is in his fourth NFL season in 2020. He was selected by the Titans with the fifth overall pick in the 2017 NFL Draft.



Davis' 2019 statistics included 43 receptions for 601 yards and a pair of touchdowns in 15 games (11 starts). He added 68 yards and a touchdown on six receptions during the playoffs.

Davis led the Titans offense in 2018 with 65 receptions, 891 receiving yards and four touchdowns. His yardage total ranked ninth among all AFC wide receivers.

As a rookie, Davis totaled 34 receptions for 375 yards in 11 games (nine starts). He started both postseason contests and contributed nine receptions for 98 yards and a team-high two touchdowns.

In four seasons at Western Michigan (2013–2016), Davis played and started 50 games. He registered 332 career receptions for 5,285 yards and 52 touchdowns, setting the Mid-American Conference record in each category and becoming the only player in FBS history with 300 catches, 5,000 yards and 50 touchdowns. His 5,285 career receiving yards were the most in FBS history, and he ended his career ranked second all-time in FBS history with 52 career receiving touchdowns (60 by Jarett Dillard). Davis' 332 career receptions ranked fourth all-time in FBS annals.

As a senior, he set career highs with 97 receptions, 1,500 receiving yards and 19 touchdowns, ranking eighth, seventh and first (tied) in the FBS, respectively. He helped the Broncos win the MAC and go undefeated until suffering their first loss in the Cotton Bowl. Davis' record-setting, All-American campaign included five games of 100-plus yards and six games of two or more receiving touchdowns.

Davis is a native of Wheaton, III.

#### 2020 Notes:

> At Denver (9/14), led the team on Monday Night Football with seven receptions and 101 receiving yards, including a long reception of 23 yards in the second quarter. His reception total tied for the second-highest number of his career, and his yardage total ranked third in his career. He contributed a nine-yard catch for a first down during the game-winning scoring drive late in the fourth quarter. It was the eighth 100-yard receiving game in franchise history by a player in a Week 1 road game, most recently by A.J. Brown at Cleveland in 2019.

➤ Against Jacksonville (9/20), totaled three receptions for 36 yards, including a touchdown on a nine-yard pass from Ryan Tannehill in the first quarter. It was his first touchdown of 2020 and the seventh touchdown of his four-year career. He reached 150 career receptions on his nine-yard touchdown catch and reached the 2,000-yard career receiving mark on his 17-yard catch in the third quarter.

> At Minnesota (9/27), tied for the team lead with five receptions for 69 receiving yards. On his first reception, he extended his streak to 25 consecutive receptions resulting in a first down. The streak ended on his next catch. It was the longest active streak in the NFL at the time. He turned a pass from Ryan Tannehill into a 38-yard gain in the third quarter, leading to a Titans touchdown three plays later.

Placed on reserve/COVID-19 on Oct. 7 and activated from the list on Oct. 19.

Against Pittsburgh (10/25), tied for the team lead with six receptions for





Page 55 of 111

35 yards and a touchdown. He registered a five-yard touchdown reception in the second quarter. It was his second touchdown reception of 2020 and his eighth career touchdown catch.

#### Davis' Career Regular Season Statistics:

Year	Team	GP	GS	Rec	Yds	Avg	Lg	TD
2017	Ten	11	9	34	375	11.0	37	0
2018	Ten	16	16	65	891	13.7	51	4
2019	Ten	15	11	43	601	14.0	38	2
2020	Ten	4	4	21	241	11.5	38	2
Totals		46	40	163	2 108	129	51	8

#### Davis' Career Postseason Statistics:

Year	Team	GP	GS	Rec	Yds	Avg	Lg	TD
2017	Ten	2	2	9	98	10.9	17	2
2019	Ten	3	3	6	68	11.3	22	1
Playof	f Totals	5	5	15	166	11.1	22	3

**Davis' Regular Season Single-Game Highs:** 

Receptions - 9 vs. Philadelphia (9/30/18)

Receiving Yards - 161 vs. Philadelphia (9/30/18)

Long Reception - 51 vs. Philadelphia (9/30/18)

Receiving Touchdowns - 1 (Eight times, last vs. Pittsburgh, 10/25/20)

#### Davis' Playoff Single-Game Highs:

Receptions - 5 (Twice, last at Kansas City, 1/19/20) Receiving Yards - 65 at Kansas City (1/19/20) Long Reception - 22 at Kansas City, 1/19/20) Receiving Touchdowns - 2 at New England (1/13/18)

## PCT. OF RECEPTIONS FOR FIRST DOWNS

Since the beginning of the 2019 season, **Corey Davis** has been one of the NFL's most efficient receivers when it comes to catching passes for first downs. Of all players with at least 50 receptions during that time, only three players have a higher percentage of receptions for first downs. Teammate **A.J. Brown** also ranks in the top 10.

Highest percentage of receptions for first downs from 2019–2020 (min. 50 receptions):

			Receiving	
Play	/er	Receptions	1st Downs	Percentage
1.	Kenny Golladay	85	68	80.0
2.	Mike Evans	92	73	79.3
3.	Michael Gallup	85	66	77.6
4.	Mike Williams	62	48	77.4
5.	A.J. Brown	75	58	77.3
6.	<b>DeVante Parker</b>	101	78	77.2
7.	Calvin Ridley	103	79	76.7
8.	Chris Conley	62	47	75.8
9.	Corey Davis	64	48	75.0
10.	D.J. Moore	118	88	74.6



## CONVERTING THIRD DOWNS

**Corey Davis** led the team in overall receiving in 2018, and he also became a favorite target on third down.

Twenty-three of his 65 catches came on third down, and of those plays, 20 resulted in first downs. His 20 receptions to convert third downs tied for the eighth-highest total in the NFL and were the most by a Titans player since tight end **Delanie Walker's** 21 such catches in 2015.

#### Most third-down conversions on receptions in 2018:

Play	/er	3rd Down Receptions	Converted for 1st Down
1.	Julio Jones	32	24
2.	Tyler Boyd	24	22
	Michael Thomas	30	22
	DeAndre Hopkins	30	22
5.	Adam Thielen	29	21
	Travis Kelce	24	21
	T.Y. Hilton	24	21
8.	Corey Davis	23	20
	Mike Evans	21	20
10.	Davante Adams	27	19
	Dede Westbrook	22	19

### 100 RECEPTIONS IN 29 GAMES

Against Indianapolis on Sept. 15, 2019, **Corey Davis** reached 100 career receptions. In doing so, he became one of the franchise's fastest players to 100 receptions.

Since the 1970 AFL-NFL merger, only wide receivers **Kendall Wright** (22 games) and **Ernest Givins** (24) hit 100 receptions with the Titans/Oilers within their first 30 games prior to Davis.

# Fewest career NFL games needed to reach 100 receptions with the franchise, 1970–2019:

		_	Games to Reach	
Pla	yer	Pos	100 Receptions	
1.	Kendall Wright	WR	22	
2.	Ernest Givins	WR	24	
3.	Corey Davis	WR	29	
4.	Kenny Britt	WR	31	
5.	Chris Johnson	RB	33	
6.	Haywood Jeffires	WR	37	
	Ben Troupe	TE	37	
8.	Kevin Dyson	WR	38	
9.	Billy Johnson	WR	39	
10.	Chris Sanders	WR	40	

## AMONG FASTEST TO 1,000 REC YARDS

On Nov. 26, 2018 at Houston, Titans wide receiver **Corey Davis** hit the 1,000-yard career receiving mark in his 22nd NFL game.

Davis reached the 1,000-yard mark in fewer career games than all but two players for the franchise since 1970. In that time period, only **Ernest Givins** and **Chris Sanders** hit the mark in fewer games. Givins reached 1,000 receiving yards in his 14th career game in 1985, and Sanders took 21 games from 1995–1996 to reach the plateau. Davis tied **Kendall Wright**, who also hit 1,000 receiving yards in his 22nd game (2012–2013).

# Titans/Oilers to reach 1,000 receiving yards in the fewest games at the beginning of a career, 1970–2018:

			Games to	
Pla	yer	Season(s)	1,000 Rec Yards	
1.	Ernest Givins	1985	14	
2.	Chris Sanders	1995–1996	21	
3.	Corey Davis	2017-2018	22	
	Kendall Wright	2012-2013	22	
5.	Kenny Britt	2009–2010	23	

EAM NOTES

## Page 57 of 111

## #10 = WR ADAM HUMPHRIES

5-11, 195, 6th Year, Clemson Click for complete bio

Wide receiver **Adam Humphries** is in his sixth NFL season and his second campaign with the Titans in 2020. He was signed as an unrestricted free agent on March 15, 2019 after spending the first four years of his career (2015-18) with the Tampa Bay Buccaneers.



Humphries appeared in the first 12 games of

the regular season before suffering an ankle injury, which caused him to be inactive for the final four games in December. His regular season totals included 37 receptions for 374 yards and a pair of touchdowns. He returned for the AFC Championship Game and registered four catches for 25 yards.

In 60 career games with the Buccaneers (17 starts), Humphries totaled 219 receptions for 2,329 yards and nine touchdowns, increasing his reception and yardage totals every season. He also returned 51 punts for 425 yards.

In 2018, Humphries set career highs with 76 receptions, 816 receiving yards and five touchdowns. Aligned in the slot (per Sportradar and Next Gen Stats), he ranked first in the NFL in receiving first downs (42), tied for second in receptions (59), and finished second in total yards after catch (319).

A native of Spartanburg, S.C., Humphries played four seasons at Clemson, where he accumulated 127 catches for 1,097 yards and three touchdowns in 53 career games.

He entered the NFL by signing with the Buccaneers as an undrafted free agent on May 11, 2015.

#### 2020 Notes:

> At Denver (9/14), finished second on the team with six receptions and 47 receiving yards. He had two receptions for 14 yards during the gamewinning drive in the fourth quarter. His six catches tied his high mark for number of receptions in a Titans uniform.

> Against Jacksonville (9/20), posted a team-high five receptions for 48 yards and one touchdown. He scored on an 18-yard pass from Ryan Tannehill in the third quarter to register his first touchdown of 2020 and the 12th touchdown catch of his career.

> At Minnesota (9/27), recorded four receptions for 41 yards, including a 23-yard catch.

> Placed on reserve/COVID-19 on Oct. 2 and removed from the list on Oct. 14, 2020

Against Houston (10/18), finished second on the club with six receptions and 64 receiving yards. It was his third game of the season with at least five receptions. His 22-yard touchdown reception in the second quarter was his second touchdown catch of 2020 and his 13th career touchdown reception. He had three receptions for 24 yards during the game-tying drive late in the fourth quarter.

> Against Pittsburgh (10/25), recorded a 19-yard reception during a second-quarter scoring drive.



Humphries' Career Regular Season Receiving Statistics:								
Year	Team	GP	GS	Rec	Yds	Avg	Lg	TD
2015	TB	13	0	27	260	9.6	27	1
2016	TB	15	4	55	622	11.3	42t	2
2017	TB	16	3	61	631	10.3	43	1
2018	TB	16	10	76	816	10.7	51	5
2019	Ten	12	3	37	374	10.1	30	2
2020	Ten	5	1	22	219	10.0	23	2
Totals		77	21	278	2,922	10.5	51	13

#### Humphries' Career Regular Season Punt/Kickoff Return Statistics:

Year	Team	PR	Yds	Avg	Lg	TD	KR	Yds	Avg	Lg	TD
2015	ΤB	0	0	-	-	0	0	0	-	-	0
2016	ΤB	24	237	9.9	25	0	4	47	11.8	17	0
2017	ΤB	6	49	8.2	19	0	0	0	-	0	0
2018	ΤB	21	139	6.6	16	0	2	17	8.5	13	0
2019	Ten	12	78	6.5	21	0	0	0	-	-	0
2020	Ten	0	0	-	-	0	0	0	-	-	0
Totals		63	503	8.0	25	0	6	64	10.7	17	0

Humphries' 2019/Career Postseason Receiving Statistics:								
	Team							
2019	Ten	1	0	4	25	6.3	9	0

#### Humphries' Regular Season Single-Game Highs: Receptions - 10 vs. Carolina (1/1/17) Receiving Yards - 102 vs. New Orleans (12/31/17) Long Reception - 51 at Atlanta (10/14/18) Receiving Touchdowns - 2 at Carolina (11/4/18) Punt Returns - 5 at Arizona (9/18/16) Punt Return Yards - 48 vs. Seattle (11/2716)

Punt Return Long - 25 at Arizona (9/18/16) Kickoff Retuns - 1 (Six times, last vs. Philadelphia 9/16/18) Kick Return Yards - 17 at San Francisco (10/23/16) Kickoff Return Long - 17 at San Francisco (10/23/16)

#### Humphries' Playoff Single-Game Highs:

Receptions - 4 at Kansas City (1/19/20) Receiving Yards - 25 at Kansas City (1/19/20) Long Reception - 9 at Kansas City (1/19/20) Receiving Touchdowns - (none)

## 2018 RECEIVING FROM THE SLOT

While playing for the Tampa Bay Buccaneers in 2018, Adam Humphries totaled 76 receptions for 816 yards and five touchdowns.

When he was aligned in the slot, Humphries was among the NFL's most productive players. Per Sportradar and Next Gen Stats, among all NFL wide receivers in the slot, Humphries ranked first in receiving first downs (42), tied for second in receptions (59), and finished second in total yards after catch (319).

# Most first-down receptions from the slot among wide receivers in 2018:

Wid	e Receiver	1st Downs	
1.	Adam Humphries	42	
2.	Adam Thielen	38	
3.	Cole Beasley	36	
4.	JuJu Smith-Schuster	35	
5.	Tyler Boyd	33	

Most receptions from the slot among wide receivers in 2018:

Wio	de Receiver	Receptions
1.	Adam Thielen	69
2.	Adam Humphries	59
	JuJu Smith-Schuster	59
4.	Dede Westbrook	55
5.	Cole Beasley	54



#### Most receiving yards from the slot among wide receivers in 2018:

Wio	le Receiver	Rec Yards
1.	Tyreek Hill	858
2.	JuJu Smith-Schuster	788
3.	Tyler Boyd	722
4.	Adam Thielen	718
5.	Adam Humphries	666

Most yards after catch from the slot among wide receivers in 2018:

#### Wide Receiver Yards After Catch

1.	JuJu Smith-Schuster	349
2.	Adam Humphries	319
3.	Dede Westbrook	313
4.	Tyreek Hill	301
5	Tyler Boyd	208

	,	
5.	Tyler Boyd	2

## MORE TITANS WIDE RECEIVERS

#### 14 - WR KALIF RAYMOND 5-8, 182, 3rd Year, Holy Cross

> Raymond joined the Titans as a member of the practice squad on Dec. 24, 2018. He was first promoted to the active roster from the practice squad on Oct. 26, 2019.



> In eight games in 2019, he produced nine receptions for 170 yards and one touchdown, four punt returns for 45 yards (11.3 avg.) and 18 kickoff returns for 403 yards (22.4 avg.). Additionally, he appeared in

two playoff games and totaled one reception for a 45-yard touchdown, one punt return for nine yards and four kickoff returns for 68 yards (17.0 avg.).

> In 2018, Raymond spent a total of three games on the Titans practice squad, as well as one game on the New York Giants practice squad.

> Raymond arrived in Tennessee with 12 games of NFL experience with the Denver Broncos, New York Jets and Giants. His statistics prior to joining the Titans included 29 punt returns for 210 yards and 20 kick returns for 408 vards

Raymond originally signed with the Broncos as a rookie free agent on May 6, 2016. He spent the majority of his rookie season on the Broncos practice squad before being elevated to the active roster and appearing in four contests. He tallied 11 punt returns for 111 yards and six kick returns for 137 yards.

In 2017, Raymond spent time on the practice squads and active rosters of both the New York Jets and New York Giants. He appeared in two games for the Jets (Weeks 1-2) and returned five punts for 38 yards and three kicks for 85 yards. He was re-signed to the Jets practice squad for Weeks 3-4 before being waived and signed to the Giants' practice squad on Oct. 11, 2017. He was elevated to the active roster and saw action in six total contests for the



Giants, returning 13 punts for six yards and 11 kicks for 186 yards.

Raymond played in 40 games with 23 starts over four seasons (2012-15) as a wide receiver and return specialist for Holy Cross. He totaled 155 receptions for 1,683 yards and 14 touchdowns, returned 62 punts for 464 yards and a score, as well as 80 kick returns for 1,809 yards and two touchdowns.

> He is a native of Lawrenceville, Ga.

#### 2020 Notes:

> At Minnesota (9/27), led the team with a career-high 118 receiving yards on three receptions, logging his first career 100-yard game. He recorded a 44-yard reception during the first series of the game and then posted a career-long 61-yard catch in the third quarter, leading to a Titans touchdown two plays later. His receiving yardage total was the most by a Titans player on three or fewer receptions since Dec. 5, 2004, when Drew Bennett had 124 yards on three catches at Indianapolis. Raymond added a 30-yard kickoff return and two punt returns for five yards.

> Against Buffalo (10/13), recorded his second start of the season to set a career high. He totaled two receptions for 26 yards, two punt returns for 40 yards and two kickoff returns for 35 yards. He produced a career-long 40-yard punt return in the first quarter, beating his previous long of 25 yards (twice, last at Buffalo on Sept. 10, 2017). It was the longest punt return for the Titans since Adoree' Jackson's 46-yarder at Jacksonville on Sept. 17, 2017. He also caught a 20-yard pass to convert a third-and-20 in the first quarter.

> Against Houston (10/18), caught three passes for 32 yards (long of 20). He added three punt returns for 20 yards (long of 16) and three kickoff returns for 63 yards (long of 23).

> Against Pittsburgh (10/25), returned one punt five yards and returned three kickoffs 43 yards (long of 23).

#### 15 - WR NICK WESTBROOK-IKHINE (pronounced uh-KEEN-uh)

#### 6-2, 211, Rookie, Indiana

> The Lake Mary, Fla., native was originally signed by the Titans as an undrafted free agent on May 7, 2020. He was promoted to the Titans active roster on Sept. 16, 2020.



> The former Indiana product appeared in 52 games with 36 starts and totaled 144 receptions for 2,226 yards with 16 touchdowns over four collegiate seasons.

> Westbrook-Ikhine ranked sixth in school history in catches, seventh in yardage and touchdowns, and tied for seventh in 100-yard receiving games (six). He became the seventh Hoosier to reach 125 receptions and 2,000 yards.

As a senior (2019), caught 42 passes for 572 yards and five touchdowns. His touchdowns total tied for the team lead.

> As a junior (2018), recorded 42 catches for a team-leading 590 yards and four touchdowns. He averaged 49.2 yards per game and 14.0 yards per catch, which both ranked first on the team

> As a sophomore (2016), totaled 995 receiving yards to lead the team and ranked seventh on Indiana's single-season list.

#### 2020 Notes:

> Against Jacksonville (9/20), made his NFL debut at wide receiver and on special teams.

> Against Buffalo (10/13), registered his first NFL reception in the second quarter, picking up seven yards and a first down.

> Against Houston (10/18), registered his first career start. He scored his first career points in the fourth quarter, catching a pass from Ryan Tannehill for a two-point conversion.



# TITANS OFFENSIVE LINEMEN

CEN	T	ERS
	-	

NO.	Name	Ht	Wt	Ехр	College
62	Brewer, Aaron	6-1	274	R	Texas State
60	Jones, Ben	6-3	308	9	Georgia
52	Munyer, Daniel	6-1	305	3	Colorado
GU	ARDS				
No.	Name	Ht	Wt	Exp	College
64	Davis, Nate	6-3	316	2	Charlotte
75	Douglas, Jamil	6-4	309	3	Arizona State
76	Saffold III, Rodger	6-5	325	11	Indiana
тас	CKLES				
		Ht	Wt	Eve	College
<u>No.</u>				Exp	
71	Kelly, Dennis	6-8	321	9	Purdue
77	Lewan, Taylor (IR)	6-7	309	7	Michigan
70	Sambrailo, Ty	6-5	311	6	Colorado State
79	Wilson, Isaiah	6-6	350	R	Georgia

## #64 • G NATE DAVIS

6-3, 316, 2nd Year, Charlotte Click for complete bio

**Nate Davis** is in his second NFL season in 2020. He was selected by the Titans in the third round (82nd overall) of the 2019 NFL Draft.

As a rookie in 2019, Davis played in 13 games with 12 starts at right guard. It was the highest number of starts at guard by a Titans rookie since Chance Warmack's 16 starts in 2013. He also started all three of the team's postseason games.

In four seasons at Charlotte (2015-18), Davis appeared in 41 career games with 37 starts. A four-year starter on the offensive line, Davis started at guard from 2015-17 before switching to right tackle for his senior season in 2018.

He is a native of Ashburn, Va.

#### Davis' Career Regular Season Games Played/Games Started:

Year	Team	GP	GS	Starts by Position
2019	Ten	13	12	RG-12
2020	Ten	6	6	RG-6
NFL Totals		19	18	RG-18

#### Davis' Career Postseason Games Played/Games Started:

Year	Team	GP	GS	Starts by Position	
2019	Ten	3	3	RG-3	
Playoff	Totals	3	3	RG-3	

## #60 • C BEN JONES

6-3, 303, 9th Year, Georgia <u>Click for complete bio</u>

Center **Ben Jones** is in his ninth NFL season and his fifth campaign with the Titans in 2020. He was signed as an unrestricted free agent on March 10, 2016.



Page 59 of 111

From 2012 through 2019, Jones appeared in 127 of 128 possible regular season games, including starts in all but one game during his first four seasons in Tennessee.

In 2019, Jones captained an offensive line that helped running back **Derrick Henry** win the NFL's rushing title (1,540 yards). He started all three playoff games en route to an AFC Championship Game appearance.

On Dec. 12, 2019, Jones was named the Titans nominee for the Walter Payton NFL Man of the Year Award. Considered one of the league's most prestigious honors, the award recognizes an NFL player for outstanding community service activities off the field, as well as excellence on the field.

On Nov. 3, 2019, Jones' streak of 120 consecutive games played and 88 consecutive starts came to an end when he was deactivated with a concussion. At the time, Jones' consecutive games streak tied Kansas City's **Mitchell Schwartz** for the longest active streak in the NFL among offensive linemen, and his starting streak ranked first in the NFL among all centers.

Jones started all 16 games at center in 2018, registering a start in every contest for the fifth consecutive season, dating back to his third year in Houston (2014).

In his first year in Tennessee, Jones played a key role in an offensive turnaround. The veteran was a key cog in a line that helped the Titans finish 11th overall in offense, third in rushing and tied for seventh in fewest sacks allowed.

Jones was originally selected by the Houston Texans in the fourth round (99th overall) of the 2012 NFL Draft. Over the following four seasons, he started contests at center and both guard spots. He was a starter on two playoff teams in Houston (2012 and 2015).

In 2015, Jones started every game at center, extending his streak of consecutive regular season games played to 64, which was the second-longest active streak among NFL centers at the conclusion of the season.

A native of Centreville, Ala., Jones attended the University of Georgia, where his 49 total starts ranked third in school annals. He was a two-time All-SEC selection by the league's coaches and was named to Georgia's Team of the Decade. As a senior (2011), the team captain earned All-SEC first-team honors.

#### Jones' Career Regular Season Games Played/Games Started:

Year	Team	ĞΡ	GS	Starts by Position
2012	Hou	16	10	RG-10
2013	Hou	16	1	RG-1
2014	Hou	16	16	LG-16
2015	Hou	16	16	C-16
2016	Ten	16	16	C-16
2017	Ten	16	16	C-16
2018	Ten	16	16	C-16
2019	Ten	15	15	C-15
2020	Ten	6	6	C-6
NFL Totals		133	112	C-85, LG-16, RG-11

#### Jones' Career Postseason Games Played/Games Started:

				,,,		
Year	Team	GP	GS	Starts by Position		
2012	Hou	2	2	RG-2		
2015	Hou	1	1	C-1		
2017	Ten	2	2	C-2		
2019	Ten	3	3	C-3		
Playoff Totals		8	8	C6, RG-2		

## **#71 = T DENNIS KELLY**

6-8, 321, 9th Year, Purdue Click for complete bio

**Dennis Kelly** is in his ninth NFL season and his fifth campaign with the Titans in 2020. He was acquired in a trade with the Philadelphia Eagles on Aug. 16, 2016. In exchange for Kelly, the Titans dealt wide receiver Dorial Green-Beckham to the Eagles.

Kelly appeared in 15 games during the 2019 regular season, including starts at left tackle in

each of the team's first four games. He caught a touchdown pass against Jacksonville on Nov. 24 and added another touchdown catch in the AFC Championship Game at Kansas City on Jan. 19.

Kelly played in 11 games in 2018 with five starts at right tackle. It was the third-highest start total of his career.

Kelly played in all 16 games in both 2016 and 2017. During that time he had a regular role in the team's "heavy" personnel package and earned six total starts—six in 2016 and one in 2017. He helped the Titans rush for an average of 136.7 yards per game in 2016, which ranked third in the NFL.

Kelly entered the NFL as a fifth-round selection by the Eagles in the 2012 NFL Draft. In four seasons with the Eagles, he recorded 15 starts and 30 games played. He recorded nine starts with the Eagles at right tackle, four starts at right guard and two starts at left guard.

A native of Chicago Heights, Ill., Kelly was a team captain and a twotime offensive MVP at Purdue. He started his final three seasons at left tackle for the Boilermakers.

#### Kelly's Career Regular Season Games Played/Games Started:

Year	Team	ĞΡ	GS	Starts by Position
2012	Phi	13	10	RG-3, RT-7
2013	Phi	0	0	
2014	Phi	3	3	LG-2, RG-1
2015	Phi	14	2	RT-2
2016	Ten	16	6	TE-6
2017	Ten	16	1	TE-1
2018	Ten	11	5	RT-5
2019	Ten	15	4	LT-4
2020	Ten	6	6	RT-6
NFL Totals		94	37	LT-4, LG-2, RG-4, RT-20, TE-7

#### Kelly's Career Postseason Games Played/Games Started:

Year	Team	GP	GS	Starts by Position
2017	Ten	2	0	
2019	Ten	3	0	
Playof	f Totals	5	0	

## **#77 = T TAYLOR LEWAN**

#### 6-7, 309, 7th Year, Michigan <u>Click for complete bio</u>

Tackle **Taylor Lewan** is in his seventh NFL season in 2020. He was selected by the Titans with the 11th overall pick of the 2014 NFL Draft and received a multi-year contract extension in 2018.

Lewan was placed on injured reserve on Oct. 19, 2020, one day after suffering a knee injury against the Houston Texans. He started each of the team's first five games of the season.

In 2019, Lewan registered 12 starts during the regular season, anchoring an offensive line that helped running back **Derrick Henry** win the NFL's rushing title (1,540 yards). He started all three playoff games, including the AFC Championship Game.

Lewan was named to the Pro Bowl for the third consecutive season in 2018. He played and started in 15 of the team's 16 games at left tackle, marking his fourth consecutive season with at least 15 starts.

In 2017, Lewan became the team's first offensive lineman to make multiple Pro Bowls since center **Kevin Mawae** from 2008–2009. Lewan started all 16 games for the second consecutive season in 2017 and added starts in both postseason contests.

In 2016, Lewan started all 16 games for the first time. The left tackle was the anchor a line that helped the Titans finish 11th overall in offense, third in rushing and tied for seventh in fewest sacks allowed.



In 2015, Lewan started the first 15 games of the season at left tackle before missing the finale with a concussion.

As a rookie in 2014, Lewan played in 11 games with six starts before suffering an ankle injury. He played as a reserve for the first five games and then started in six consecutive contests before the injury caused him to be inactive the final five weeks. For his efforts, Lewan was named to the Pro Football Writers of America All-Rookie Team.

In four seasons at Michigan, Lewan appeared in 50 games with 48 starts at left tackle. He started the final 41 games of his career and was named the Big Ten Conference Offensive Lineman of the Year in 2012 and 2013. As a senior in 2013, he started all 13 games at left tackle for the third consecutive season and was named second-team *Associated Press* All-American.

At the 2014 NFL Scouting Combine, he ran the 40-yard dash in 4.87 seconds, beating all other offensive linemen in his class and clocking the fourth-fastest time among offensive linemen in the last five years (2010-14). He also ranked among the top offensive linemen at the 2014 combine in the broad jump (first at nine feet, nine inches), vertical jump (tied for third at 30.5 inches) and three-cone drill (fourth at 7.39 seconds).

A native of Cave Creek, Ariz., Lewan became the first offensive tackle selected by the Titans/Oilers in the first round since tackle Brad Hopkins (13th overall) in 1993.

#### Lewan's Career Regular Season Games Played/Games Started:

Year	Team	GP	GS	Starts by Position	
2014	Ten	11	6	LT-6	
2015	Ten	15	15	LT-15	
2016	Ten	16	16	LT-16	
2017	Ten	16	16	LT-16	
2018	Ten	15	15	LT-15	
2019	Ten	12	12	LT-12	
2020	Ten	5	5	LT-5	
NFL Totals		90	85	LT-85	

#### Lewan's Career Postseason Games Played/Games Started:

Year	Team	GP	GS	Starts by Position
2017	Ten	2	2	LT-2
2019	Ten	3	3	LT-3
Playoff Totals		5	5	LT-5

# #76 • G RODGER SAFFOLD III

6-5, 325, 11th Year, Indiana Click for complete bio

Guard Rodger Saffold III is in his 11th NFL season and his second campaign with the Titans in 2020. He was signed by the Titans as an unrestricted free agent from the Los Angeles Rams on March 15, 2019.

In 2019, Saffold started all 16 games for the second consecutive season and for the fourth time

in his career. He was a key member of an offensive line that helped running back Derrick Henry win the NFL's rushing title (1,540 yards). He started all three playoff games, including the AFC Championship Game.

During the first nine seasons of his career (2010-18), Saffold appeared in 114 regular season games with 111 starts. He also gained experience in the postseason, starting four career playoff games, including all three postseason contests on the Rams' run to Super Bowl LIII at the conclusion of 2018.

From 2017-18, Saffold played an integral role in one of the NFL's topranked offenses. According to STATS Inc., he allowed only two sacks during that time

Saffold is extremely versatile, having started with the Rams at right tackle (three games), left tackle (36), right guard (13) and left guard (43).

A native of Bedford, Ohio, he spent four seasons at Indiana University (2006-09), where he started 41 career games and earned All-Big Ten honors as a senior.

Saffold was originally selected by the Rams in the second round (33rd overall) of the 2010 NFL Draft.

#### Saffold's Career Regular Season Games Played/Games Started:

Year Team		GP	GS	Starts by Position
2010	StL	16	16	LT-16
2011	StL	9	9	LT-9
2012	StL	10	10	LT-10
2013	StL	12	9	RG-5, RT-3, LT-1
2014	StL	16	16	LG-13, RG-3
2015	StL	5	5	RG-5
2016	LAR	15	15	LG-12, LT-2, RT-1
2017	LAR	15	15	LG-15
2018	LAR	16	16	LG-16
2019	Ten	16	16	LG-16
2020	Ten	6	6	LG-6
NFL Totals		136	133	LG-78, LT-38, RG-13, RT-4

#### Saffold's Career Postseason Games Played/Games Started:

				<u>.</u> •			
Year	Team	GP	GS	Starts by Position			
2017	LAR	1	1	LG-1			
2018	LAR	3	3	LG-3			
2019	Ten	3	3	LG-3			
Playoff	Totals	7	7	LG-7			
-							

## MORE TITANS OFFENSIVE LINEMEN

#### 62 - C AARON BREWER

#### 6-1, 274, Rookie, Texas State

> Brewer was signed by the Titans as an undrafted free agent on May 7, 2020.

The Dallas, Texas, native appeared in 48 games with 47 consecutive starts in four seasons at Texas State.

> He started at least five games at every position on the offensive line. He totaled eight starts at left tackle, seven starts at left guard, 15 starts at center, five starts at right guard and 12 starts at right tackle.

> As a senior, he started all 12 contests at right tackle and earned All-Sun Belt second-team recognition. He was the highest-graded offensive lineman in the Sun Belt Conference (82.8) by Pro Football Focus, surrendering just three combined sacks and hits in 496 snaps in pass protection.

# MORE TITANS OFFENSIVE LINEMEN

#### 75 - G/C JAMIL DOUGLAS 6-4, 309, 3rd Year, Arizona State

> Douglas was signed by the Titans to the practice squad on Oct. 3, 2018.

> The 6-foot-4-inch, 309-pounder was originally drafted by the Miami Dolphins in the fourth round (114th overall) of the 2015 NFL Draft and has also spent time with the New England Patriots, Atlanta Falcons and Indianapolis Colts.



> In 2019, Douglas appeared in 15 games for the

Titans and made four starts at right guard and one start at center. Made his postseason debut and saw action in all three playoff contests.

Douglas helped open holes for Derrick Henry to lead the NFL with 1,540 rushing yards in 2019.

> In 2015, rookie Douglas saw action in a career-high 16 games for the Dolphins and made a career-high six starts with four at right guard and two at center.

In four seasons at Arizona State (2011-14), Douglas appeared in 53 games and made 40 consecutive starts. A three-year starter, Douglas made 27 starts at guard and 13 at tackle.

#### 52 - C DANIEL MUNYER

#### 6-1, 305, 3rd Year, Colorado

> Munyer was signed by the Titans to the team's practice squad on Oct. 8, 2019 after previously spending time with the Kansas City Chiefs (2015-16), Arizona Cardinals (2016-2018) and Indianapolis Colts (2019).



> The 6-foot-1-inch, 305-pounder originally signed with Kansas City as a rookie free agent following the 2015 NFL Draft.

> The Harbor City, Calif., native appeared in 16 total games with one start at right guard prior to joining the Titans.

> In four seasons at Colorado (2011-14), Munyer played in 43 games with 39 starts, including 36 consecutive starts over his final three seasons. Thirty of his starts came at right guard, and he made six starts at center.

#### 70 - T TY SAMBRAILO 6-5, 311, 6th Year, Colorado State

> Sambrailo was signed by the Titans as a free agent on March 25, 2020.

> The 6-foot-5-inch, 311-pounder was originally drafted by the Denver Broncos in the second round (59th overall) of the 2015 NFL Draft. He appeared in 57 games with 13 starts during his first five NFL seasons with the Broncos (2015-16) and the Atlanta Falcons (2017-19).



> He started 42 of 48 games during his career at Colorado State, seeing time at all five positions along the offensive line in four seasons with the

> He helped lead the Rams to their best record (10-3) since 2000 and blocked for a 4,000-yard passer (Grayson - 4,006) and 1,200-yard rusher (Hart - 1,275).

He is a native of Watsonville, Calif.

#### 79 - T ISAIAH WILSON 6-6, 350, Rookie, Georgia

Rams.

> The Brooklyn, N.Y., native was selected by the Titans in the first round (29th overall) of the 2020 NFL Draft.

> After redshirting in 2017, Wilson played two seasons at Georgia (2018-19), appearing in 25 total games with 24 starts. All of his starts came at right tackle. The Bulldogs finished 11-3 in 2018 and 12-2

> As a senior, Wilson played in 11 games, starting in 10. He played every offensive snap vs. Kentucky, Florida, Auburn and Texas A&M and over 95 percent of offensive snaps in three others: Vanderbilt, Tennessee and Missouri.

**TEAM NOTES** 



in 2019 in his two playing seasons in Athens.



No.	Name	Ht	Wt	Exp	College
94	Crawford, Jack	6-5	274	9	Penn State
92	Dickerson, Matt	6-5	292	3	UCLA
90	Jones, DaQuan	6-4	322	7	Penn State
97	Mack, Isaiah	6-1	299	2	Chattanooga
91	Murchison, Larrell	6-2	297	R	North Carolina St.
98	Simmons, Jeffery	6-4	305	2	Mississippi State

## #90 • DL DAQUAN JONES

#### 6-4. 322. 7th Year. Penn State Click for complete bio

Defensive lineman DaQuan Jones is in his seventh NFL season in 2020. He was selected by the Titans in the fourth round (112th overall) of the 2014 NFL Draft.

In 2019, Jones started all 16 games for the fourth time in his career and for the second consecutive season. He achieved career highs with

21 quarterback pressures and three passes defensed, and his totals also included 50 tackles, one sack and one tackle for loss.

In 2018, Jones started all 16 games and tallied 39 tackles on the season. He added 14 quarterback pressures, a career-high four tackles for loss and one pass defensed.

Jones was placed on injured reserve on Dec. 4, 2017 due to a bicep injury he suffered the previous day against the Houston Texans. It concluded a season in which he totaled a career-high 3.5 sacks. The injury put an end to his streak of 45 consecutive starts.

Jones was one of two Titans who started every game from 2015-2016, holding down a spot at defensive end for consecutive seasons. Outside linebacker Brian Orakpo was the other member of the team to start every game in that time period.

As a rookie, Jones appeared in seven games with one start. He registered 13 tackles, a sack, three quarterback pressures, two tackles for loss and a forced fumble.

A leader at Penn State during a time of turmoil, Jones started 23 of 46 college games, with all of his starting assignments coming during the last two seasons. Jones finished his career with 92 tackles, adding 4.5 sacks for minus 28 yards, 15.5 stops for losses totaling 55 yards, two fumble recoveries and a pass deflection.

As a senior in 2013, he started all 12 games at defensive tackle, finishing fifth on the team with a career-high 56 tackles (33 solos). His tackle total was the most for any interior defensive lineman in the Big Ten during the 2013 campaign. Jones was named first-team All-Big Ten by the league's coaches and second-team All-Conference by the media. He was named Penn State's Outstanding Senior Player and the recipient of the team's Reid-Robinson Award.

Jones is a native of Johnson City, N.Y.

#### 2020 Notes:

> At Denver (9/14), registered two tackles on Monday Night Football.

> Against Jacksonville (9/20), tallied four tackles.

> At Minnesota (9/27), collected a pair of tackles and two quarterback pressures.

Placed on reserve/COVID-19 on Sept. 29 and removed from the list on Oct. 11.

> Against Buffalo (10/13), posted a pair of tackles.

Against Houston (10/18), recorded his first half sack of the season (7.5) career sacks) in the first quarter, teaming with Harold Landry III to drop Deshaun Watson for a three-yard loss. He totaled two tackles for loss in the contest.

Against Pittsburgh (10/25), posted three tackles.

Jones'	Jones' Career <u>Regular Season</u> Statistics:									
Year	GP	GS	Tackle	Sack	TFL	QBP	Int	PD	FF	FR
2014	7	1	13	1.0	2	3	0	0	1	0
2015	16	16	67	0.0	2	15	0	0	0	1
2016	16	16	29	1.5	1	8	0	0	0	1
2017	12	12	36	3.5	1	9	0	0	0	0
2018	16	16	39	0.0	4	14	0	1	0	0
2019	16	16	50	1.0	1	21	0	3	0	0
2020	6	6	17	0.5	2	3	0	0	0	0
Totals	89	83	249	7.5	13	73	0	4	1	2

#### Jones' Career Postseason Statistics:

Year	GP	GS	Tackle	Sack	TFL	QBP	Int	PD	FF	FR
2019	3	3	9	0.5	0	3	0	0	0	0

#### Jones' Regular Season Single-Game Highs:

Tackles - 7 (Three times, last at Buffalo, 10/7/18) Sacks - 2 at Indianapolis (11/26/17) Quarterback Pressures - 4 (Twice, last vs. L.A. Chargers, 10/20/19) Forced Fumble - 1 vs. Indianapolis (12/28/14)

Fumble Recovery - 1 (Twice, last vs. Houston, 1/1/17)

#### Jones' Playoff Single-Game Highs: Tackles - 4 at Kansas City (1/19/20)

Sacks - 0.5 at Kansas City (1/19/20)

## **#98 • DT JEFFERY SIMMONS**

6-4, 305, 2nd Year, Mississippi State Click for complete bio

Defensive lineman Jeffery Simmons is in his second NFL season. He was selected by the Titans in the first round (19th overall) of the 2019 NFL Draft.



Simmons began his rookie season on the nonfootball injury list due to a knee injury he suffered during training in February 2019. He missed the first six games of the season before joining the 53-man roster in Week 7.

His rookie totals included 40 tackles, two sacks, two tackles for loss, 14 guarterback pressures and one pass defensed in nine games (seven starts). He added four tackles, three quarterback pressures and a fumble recovery in three playoff contests.

During a three-year career as a defensive tackle at Mississippi State, Simmons appeared in 38 contests with 28 starts. He finished his career ranked sixth in school history with 32.5 in tackles for loss. He also tied for sixth in MSU annals with five forced fumbles and tied for fourth with three blocked kicks. His totals also included 163 tackles, seven sacks, seven passes defensed and two defensive touchdowns.

He was a first-team All-SEC selection as a sophomore and junior and was one of two players in the nation to be named a Bednarik Award Semifinalist in both 2017 and 2018.

As a junior in 2018, Simmons was named second-team All-American after totaling 63 tackles, 17 tackles for loss and two sacks. His 17 tackles for loss led the team, ranked fourth in the SEC and were the third-most in single-season school history.



**STATISTICS** 

GAME PREVIEW

MEDIA

During his sophomore season (2017), he set a career high with five sacks and added 12 tackles for loss. With three total blocked kicks and punts, he became the first SEC player since 2004 to lead the nation in the category.

Simmons is a native of Macon, Miss.

#### 2020 Notes:

> At Denver (9/14), tallied four tackles and a fumble recovery on Monday Night Football. He notched his first career fumble recovery in the second quarter on a reception by Melvin Gordon III (fumble forced by Kevin Byard). He recovered the ball at Denver's 23-yard line, and the offense scored a touchdown on the ensuing drive.

> Against Jacksonville (9/20), helped clinch the victory by batting a pass at the line of scrimmage that was then picked off by outside linebacker Harold Landry III on the Jaguars' final possession. It was the second consecutive game in which Simmons was involved in a takeaway after recovering a fumble in the season opener at Denver. He added three tackles against the Jaguars.

> At Minnesota (9/27), produced five total tackles, one sack, one tackle for loss and a career-high five quarterback pressures. He forced the Vikings to punt with a six-yard sack of Kirk Cousins on third down in the first quarter. It was his first sack of 2020 and the third sack of his career.

 $\succ$  Placed on reserve/COVID-19 on Oct. 3 and removed from the list on Oct. 15.

> Against Houston (10/18), registered his second sack of the season and the fourth sack of his career in the fourth quarter, taking down Deshaun Watson for a 12-yard loss on third down. He tied his career high with six tackles and also batted down a pass by Watson on a two-point conversion attempt with less than two minutes remaining in the fourth quarter. The play kept the Titans' deficit to seven points (36-29), and the Titans offense subsequently drove to tie the score and force overtime.

> Against Pittsburgh (10/25), registered three tackles and a pass defensed. He deflected a Ben Roethlisberger pass in the third quarter that was subsequently intercepted by linebacker Jayon Brown. It was the second time in 2020 that Simmons tipped a pass that was then intercepted (Sept. 20 vs. Jacksonville).

#### Simmons' Career Regular Season Statistics:

Year	GP	GS	Tackle	Sack	TFL	QBP	Int	PD	FF	FR
2019	9	7	40	2.0	2	14	0	1	0	0
2020	5	5	21	2.0	2	9	0	2	0	1
Totals	14	12	61	40	4	23	0	2	0	1

#### Simmons' 2019/Career Postseason Statistics:

Year	GP	GS	Tackle	Sack	TFL	QBP	Int	PD	FF	FR
2019	3	0	4	0.0	0	3	0	0	0	1

#### Simmons' Regular Season Single-Game Highs:

Tackles - 6 (Three times, last vs. Houston, 10/18/20) Sacks - 1 (Four times, last vs. Houston, 10/18/20) Quarterback Pressures - 5 at Minnesota (9/27/20) Tackles for Loss - 1 (Three times, last at Minnesota, 9/27/20) Fumble Recoveries - 1 at Denver (9/14/20)

#### Simmons' Playoff Single-Game Highs:

Tackles - 2 (Twice, last at Baltimore, 1/11/20) Fumble Recoveries - 1 at Baltimore (1/11/20)

## MORE TITANS DEFENSIVE LINEMEN

#### 94 - DL JACK CRAWFORD

6-5, 274, 9th Year, Penn State

> Crawford was signed by the Titans as an unrestricted free agent on April 8, 2020.

➢ The London, United Kingdom, native was originally selected by the Oakland Raiders in the fifth round (158th overall) of the 2012 NFL Draft and was spent his first two seasons with the Raiders. He then played three seasons with the Dallas Cowboys (2014-16) and three seasons with the Atlanta Falcons (2017-2019).

> In 2019, he played in all 16 games with four starts for the Falcons and totaled 27 tackles, one tackle for loss and a half sack.

> In 2018, Crawford played in all 16 games with a career-best 11 starts for the Falcons and recorded career-bests with 35 tackles and six sacks.

> In 2016, his final season in Dallas, Crawford saw action in all 16 games

and posted 27 tackles, 3.5 sacks, and 12 quarterback pressures.

➢ In 2015, Crawford played in all 16 games for the first time in his career and registered 18 tackles, four sacks which ranked fourth on the team, 10 quarterback pressures and three tackles for loss.

➢ In four seasons at Penn State, he saw action in 49 games with 33 starts and tallied 89 tackles, 14 sacks, 26.5 stops for loss, 11 passes defensed, three fumble recoveries and a forced fumble.

#### 2020 Notes:

At Denver (9/14), made his Titans debut on Monday Night Football.
 Against Jacksonville (9/20), recorded a 20-yard sack of quarterback Gardner Minshew in the second quarter. It was his first sack as a member of the Titans and the 17th sack of his career. It was the most sack yards recorded on a single play by the Titans since William Hayes registered a 21-yard sack at San Francisco on Nov. 8, 2009.

#### 92 - DE MATT DICKERSON 6-5, 292, 3rd Year, UCLA

➢ Matt Dickerson was signed by the Titans as an undrafted free agent on May 11, 2018.

His 2019 totals included two tackles, one quarterback pressure and one tackle for loss in five games. He added one tackle in three playoff contests.



 $\succ$  As a rookie in 2018, he totaled three tackles in three games.

Dickerson appeared in 44 games with 16 starts over four seasons at UCLA. He totaled 97 tackles, seven tackles for loss, four passes defensed and 1.5 sacks as a Bruin.

> As a senior in 2017, he started seven games before missing the remainder of the season due to injury. Prior to the injury he recorded 21 tackles and a tackle for loss.

Dickerson is a native of San Mateo, Calif.

#### <u>97 - DT ISAIAH MACK</u> 6-1, 299, 2nd Year, Chattanooga

➢ The Tunnel Hill, Ga., native was signed by the Titans as a rookie free agent on May 10, 2019.

 As a rookie in 2019, he appeared in 13 games (one start) and totaled 11 tackles, 1.5 sacks, eight quarterback pressures and one fumble recovery.
 Mack started 48 games and made 32 starts over four seasons at Chattanooga and posted 222

tackles, 41 tackles for loss, 21 sacks, two passes defensed, three forced fumbles and two fumble recoveries. He finished his career ranked third in team history in tackles for loss and fourth in sacks.

#### 91 - DL LARRELL MURCHISON 6-2, 297, Rookie, North Carolina State

> Murchison was selected by the Titans in the fifth round (174th overall) of the 2020 NFL Draft.

During a two-year stint as a defensive tackle at North Carolina State, Murchison started in all 25 contests. He finished his Wolfpack career with 85 tackles, 11 sacks, 20 tackles for loss, five quarterback hits, an interception, three passes defensed and three fumble recoveries.



> In 2019, Murchison was named second-team All-ACC after leading the Wolfpack with a 12 tackles for loss and seven sacks as a senior.


➢ In 2018, Murchison received N.C. State's Cary Brewbaker Award for Defensive Lineman of the Year, as well as the Alpha Wolf Rising Award, which is given to the Most Improved Player.

The Elizabethtown, N.C., native started his collegiate career at Louisburg (N.C.) College and was named a NJCAA junior-college honorable mention All-American.

#### 2020 Notes:

> Against Jacksonville (9/20), made his NFL debut and was credited with one tackle.







No.	Name	Ht	Wt	Exp	College
55	Brown, Jayon	6-0	226	4	UCLA
49	Dzubnar, Nick	6-1	240	6	Cal Poly-San Luis Obispo
54	Evans, Rashaan	6-2	232	3	Alabama
51	Long Jr., David	5-11	227	2	West Virginia

**TEAM NOTES** 

## #55 = ILB JAYON BROWN

#### 6-0, 226, 4th Year, UCLA <u>Click for complete bio</u>

Linebacker **Jayon Brown** is in his fourth NFL season in 2020. He was selected by the Titans in the fifth round (155th overall) of the 2017 NFL Draft.



Brown appeared in 14 contests in 2019 with a career-high 14 starts. He finished third on the team and set a career high with 117 tackles while adding one sack, four tackles for loss, seven quarterback

pressures, one interception, nine passes defensed and one fumble return for a touchdown. He added eight tackles and one pass defensed in two postseason contests.

Brown played in all 16 games with nine starts in 2018. He finished second on the defense with 107 tackles and six sacks, and his 18 quarterback pressures tied for the second-highest total on the team. He was one of only six NFL linebackers with at least six sacks, one interception, one forced fumble and one fumble recovery during the season.

As a rookie, Brown appeared in all 16 regular season games and both postseason games as the team's nickel linebacker. He registered 67 tackles, which tied for the 10th-highest total by a "Titans era" rookie (1999– present) and ranked fifth among the team's rookie linebackers in that span.

In four seasons at UCLA (2013-16), Brown appeared in 49 games with 21 starts and totaled 220 tackles, three sacks, nine tackles for loss, three interceptions, 15 passes defensed, one forced fumble and four fumble recoveries. He started 21 games over his final two seasons and totaled nine games with double-digit tackles.

As a senior in 2016, he earned first-team All-Pac-12 honors after leading the Bruins with 119 tackles, which tied for 16th on the all-time school single-season list. He added 2.5 sacks, seven tackles for loss, three interceptions, 23 passes defensed and two fumble recoveries.

Brown is a native of Long Beach, Calif.

#### 2020 Notes:

> At Denver (9/14), registered five tackles and a tackle for loss on Monday Night Football.

> Against Jacksonville (9/20), totaled seven tackles, one tackle for loss, one quarterback pressure and one pass defensed.

> At Minnesota (9/27), led the defense with eight tackles and added a pass defensed and two quarterback pressures.

> Against Buffalo (10/13), recorded five tackles and forced fumble (recovered by Buffalo) in his 50th career game.

> Against Houston (10/18), credited with a team-high 10 tackles, including a tackle for loss.

> Against Pittsburgh (10/25), credited with an interception, a team-high and career-high four passes defensed, and tied for the team lead with eight tackles. He intercepted a Ben Roethlisberger pass in the third quarter for his first interception of 2020 on a pass that was deflected by Jeffery Simmons. The play gave Brown three career interceptions. He also helped cause an interception in the fourth quarter when he defended a pass from Ben Roethlisberger to JuJu Smith-Schuster that was then picked off by Amani Hooker.

Brown's	Brown's Career Regular Season Statistics:									
Year	GP	GS	Tackle	Sack	TFL	QBP	Int	PD	FF	FR
2017	16	0	67	1.5	2	6	0	4	0	1
2018	16	9	107	6.0	6	18	1	7	2	1
2019	14	14	117	1.0	4	7	1	9	0	1
2020	6	6	43	0.0	3	3	1	6	1	0
Totals	52	29	334	8.5	15	33	3	26	3	3

#### Brown's Career Postseason Statistics:

Brown's Garcer resiscuson Glanshos.										
Year	GP	GS	Tackle	Sack	TFL	QBP	Int	PD	FF	FR
2017	2	0	5	0.0	0	0	0	1	0	0
2019	2	2	8	0.0	0	0	0	1	0	0
Totals	4	2	13	0.0	0	0	0	2	0	0

#### Brown's NFL Regular Season Single-Game Highs:

Tackles - 16 vs. Jacksonville (11/24/19)

Sacks - 1 (Seven times, last at Atlanta, 9/29/19)

Interceptions - 1 (Three times, last vs. Pittsburgh, 10/25/20)

Pass Defensed - 4 vs. Pittsburgh (10/25/20)

Forced Fumbles - 1 (Three times, last vs. Buffalo, 10/13/20)

Fumble Recoveries - 1 (Three times, last at Oakland, 12/8/19)

#### Brown's NFL Playoff Single-Game Highs:

Tackles - 5 at Kansas City (1/19/20)

## SACKS AMONG YOUNG NFL LINEBACKERS

Inside linebacker **Jayon Brown** was one of the Titans' top pass rushers in 2018, his second NFL season. He finished second on the team with six sacks and also tied for second place on the defense with 18 quarterback pressures.

Brown was one of the NFL's top pass rushers among young linebackers. Counting both inside and outside linebackers in their rookie, first or second seasons, only three players ranked ahead of Brown in sacks—Pittsburgh Steelers 3-4 outside linebacker **T.J. Watt** (13.0), Denver Broncos 3-4 outside linebacker **Bradley Chubb** (12.0) and Indianapolis Colts 4-3 outside linebacker **Darius Leonard** (7.0). Brown tied with Detroit Lions 4-3 middle linebacker **Jarrad Davis** (6.0).

#### Most sacks in 2018 among rookie, first- or second-year linebackers:

Play	/er	Team	Position	Year	Sacks
1.	T.J. Watt	Pittsburgh Steelers	OLB	2	13.0
2.	Bradley Chubb	Denver Broncos	OLB	R	12.0
3.	Darius Leonard	Indianapolis Colts	OLB	R	7.0
4.	Jayon Brown	Tennessee Titans	ILB	2	6.0
	Jarrad Davis	Detroit Lions	MLB	2	6.0
6.	Roquan Smith	Chicago Bears	ILB	R	5.0
7.	Harold Landry	Tennessee Titans	OLB	R	4.5
	Genard Avery	Cleveland Browns	OLB	R	4.5
9.	Lorenzo Carter	New York Giants	OLB	R	4.0
	Haason Reddick	Arizona Cardinals	OLB	2	4.0

## BROWN IN ELITE GROUP IN 2018

Jayon Brown emerged in 2018 as one of the top playmakers on the Titans defense. He was one of only six NFL linebackers during the season to accumulate at least six sacks, one interception, one forced fumble and one opponent fumble recovery, joining Denver's Von Miller, Chicago's Khalil Mack, Kansas City's Justin Houston, Indianapolis' Darius Leonard and Buffalo's Lorenzo Alexander.

NFL linebackers in 2018 with at least six sacks, one interception, one forced fumble and one opponent fumble recovery:

				Forced	Орр
Player	Team	Sacks	Int	Fum	Fum Rec
Von Miller	Denver Broncos	14.5	1	4	3
Khalil Mack	Chicago Bears	12.5	1	6	2
Justin Houston	Kansas City Chiefs	9.0	1	5	3
Darius Leonard	Indianapolis Colts	7.0	2	4	2
Lorenzo Alexander	Buffalo Bills	6.5	2	2	1
Jayon Brown	<b>Tennessee Titans</b>	6.0	1	2	1

Year

FR

**GAME PREVIEW** 

**TEAM NOTES** 

0 0

Int PD

> 0 0

2

## #54 • ILB RASHAAN EVANS

6-2, 232, 3rd Year, Alabama Click for complete bio

Linebacker Rashaan Evans is in his third NFL season in 2020. He was selected by the Titans with the 22nd pick in the first round of the 2018 NFL Draft. The Titans traded up from the 25th spot in order to take the former Alabama standout.

In 2019, Evans started all 16 games at inside linebacker and led the Titans with 139 tackles and

11 tackles for loss. He added 2.5 sacks, 11 quarterback pressures, one pass defensed and one fumble return for a touchdown. He started all three postseason games and finished second on the squad with 22 tackles, including a team-high three tackles for loss.

During his rookie season, Evans overcame an injury that kept him out of the preseason. He played in 15 games with seven starts at inside linebacker and totaled 63 tackles, six quarterback pressures, two tackles for loss and three passes defensed.

In four seasons with the Crimson Tide (2014-2017), Evans appeared in 53 games with 14 starts and totaled 152 tackles, 15.0 sacks, 23.5 tackles for loss, five passes defensed, 19 quarterback hurries, two forced fumbles and two fumble recoveries. During his four years there, he appeared in three CFP National Championship contests with two victories.

As a senior in 2017, Evans started 12 games and tied for the team lead with 74 tackles. He led the Crimson Tide with 13 tackles for loss despite missing a pair of games due to injury and also posted seven quarterback hurries, six sacks, three passes defensed, one forced fumble and one fumble recovery.

Following his senior campaign, he was named a first-team All-American by the AFCA, earned first-team All-SEC honors from Associated Press and second-team All-SEC honors from the conference coaches.

Evans is a native of Auburn, Ala.

#### 2020 Notes:

> Against Jacksonville (9/20), totaled seven tackles.

> At Minnesota (9/27), recovered a fumble by Dalvin Cook in the first quarter and returned the ball 25 yards to help set up a field goal on the ensuing drive. It was his second career fumble recovery (first of 2020). He also tied for the team lead with seven tackles.

> Against Buffalo (10/13), led the defense with nine tackles.

> Against Houston (10/18), posted seven tackles and a quarterback pressure.

Against Pittsburgh (10/25), totaled five tackles and one pass defensed.

#### Evans' Career Regular Season Statistics:

Year	GP	GS	Tackle	Sack	TFL	QBP	Int	PD	FF	FR
2018	15	7	63	0.0	2	6	0	3	0	0
2019	16	16	139	2.5	11	11	0	1	0	1
2020	6	6	35	0.0	0	1	0	1	0	1
Totals	37	29	237	2.5	13	18	0	5	0	2

2019 Evans' Regular Season Single-Game Highs: Tackles - 14 vs. Tampa Bay (10/27/19) Sacks - 1 (Twice, last vs. Jacksonville, 11/24/19) Fumble Recoveries - 1 (Twice, last at Minnesota, 9/27/20)

Evans' Playoff Single-Game Highs:

3

Tackles - 12 at New England (1/4/20) Tackles for Loss - 3 at New England (1/4/20)

Evans' 2019/Career Postseason Statistics:

GP GS Tackle Sack TFL QBP

0.0

22

## 2019 TITANS TACKLE LEADERS

Linebacker Rashaan Evans set a career high and led the Titans defense with 139 tackles during the 2019 regular season, according to the Titans coaches' film review. It was his first season to lead the team in tackles.

#### Titans tackle leaders in 2019 (by total tackles)\*:

Play	/er	Pos	Total	Solo	Assist
1.	Rashaan Evans	ILB	139	84	55
2.	Logan Ryan	CB	120	76	44
3.	Jayon Brown	ILB	117	89	28
4.	Kenny Vaccaro	S	104	62	42
5.	Kevin Byard	S	91	57	34
6.	Harold Landry III	OLB	81	56	25
7.	Jurrell Casey	DT	61	41	20
8.	DaQuan Jones	DL	50	34	16
9.	Wesley Woodyard	ILB	46	32	14
10.	Adoree' Jackson	CB	40	36	4

\* Titans tackle statistics from coaches' tally

MORE TITANS INSIDE LINEBACKERS

#### 53 - LB WILL COMPTON

6-1, 235, 7th Year, Nebraska

> Compton is in his seventh NFL season. He rejoined the Titans on August 27, 2020 after spending one season in Oakland.

> Through the first six seasons of his NFL career, Compton played in 78 games with 39 starts.

In 2019, he played in nine games with four starts for the Raiders and totaled 39 tackles and one special teams stop.

> In 2018, Compton played in 12 games for the Titans and led the team with 11 special teams tackles.

> He entered the NFL as an undrafted college free agent with Washington in 2013, where he played five seasons (2013-17).

> A native of Bonne Terre, Mo., Compton was a three-year starter at the University of Nebraska (2010-12) and finished his career with 247 tackles to rank 12th on the Nebraska all-time tackles chart, including 110 tackles in his senior season.

#### 2020 Notes:

> At Denver (9/14), registered three tackles on Monday Night Football.

#### 49 - LB NICK DZUBNAR

6-1, 240, 6th Year, Cal Poly-San Luis Obispo

> Dzubnar (pronounced duh-ZOOB-nar) was signed by the Titans as an unrestricted free agent on March 26, 2020.

> The Mission Viejo, Calif., native was originally signed by the San Diego Chargers as undrafted free agent on May 12, 2015.

> In five seasons with the Chargers, he produced 61 special teams tackles in 65 games.

> In 2019, Dzubnar appeared in all 16 games for the third time in his career, posting 12 special teams tackles.

> In 2018, Dzubnar collected 15 special teams tackles on coverage units and tied for the team lead with three special teams tackles in the 2018 postseason.

In 2017, Dzubnar led the Chargers with a career-best 21 special teams tackles.





#### TennesseeTitans.com/Media

#### Week 8: Titans vs. Bengals

Played four seasons (2011-14) at Cal Poly-San Luis Obispo, ending his Mustang career as the second-leading tackler in school history with 414 stops

#### 2020 Notes:

> At Denver (9/14), made his Titans debut on Monday Night Football and registered a tackle.

> Against Buffalo (10/13), led the team with three special teams tackles.

#### 51 - LB DAVID LONG JR.

#### 5-11, 227, 2nd Year, West Virginia

The Cincinnati, Ohio, native was selected by the Titans in the sixth round (188th overall) of the 2019 NFI Draft.

> As a rookie in 2019, Long appeared in 14 games during the regular season. He also played in all three playoff contests with one start.

> During a three-year career at West Virginia, he played in 34 games with 31 starts and totaled 252

tackles, 14 sacks and 40 career tackles for loss which tied for third place on West Virginia's all-time list. In his final campaign in 2018, tied for the singleseason program record with 19 tackles for loss.

> As a junior at West Virginia in 2018, he was selected Big 12 Defensive Player of the Year by the coaches and the Associated Press. He also received second-team All-America honors by the Associated Press and first-team All-Big 12 accolades by the Associated Press.

> Attended Winton Woods High School (Cincinnati, Ohio) where he finished with 283 career tackles, six sacks and six interceptions.

#### 2020 Notes:

> At Denver (9/14), posted three tackles and a tackle for loss on Monday Night Football.

> Against Buffalo (10/13), forced a fumble on Andre Roberts' kickoff return in the fourth quarter, leading to a recovery by Kareem Orr and a Titans touchdown on the ensuing possession. He added two tackles on defense.







# TITANS **OUTSIDE LINEBACKERS**

No.	Name	Ht	Wt	Exp	College
44	Beasley Jr., Vic	6-3	246	6	Clemson
99	Clowney, Jadeveon	6-5	255	7	South Carolina
58	Landry III, Harold	6-2	252	3	Boston College
50	Roberson, Derick	6-3	250	2	Sam Houston St.

#### #44 = OLB VIC BEASLEY JR.

#### 6-3, 246, 6th Year, Clemson Click for complete bio

Outside linebacker Vic Beasley Jr. is in his sixth NFL season and his first campaign with the Titans. He was signed as an unrestricted free agent from the Atlanta Falcons in March 2020.

During his first five NFL seasons (2015-19), all of which were spent with the Falcons, Beasley saw action in 78 games with 60 starts. His career totals

with the team included 156 tackles, 37.5 sacks, one interception, 36 tackles for loss, 11 forced fumbles, 12 passes defensed and 46 quarterback hits.

His 37.5 sacks over his first five seasons ranked 16th among all NFL edge rushers (outside linebackers and defensive ends).

In his final season with the Falcons, Beasley notched a career-best 42 tackles, including eight tackles for loss and a team-high eight sacks.

In 2016, Beasley Jr. led the NFL with 15.5 sacks and added 39 tackles, 10 tackles for loss, six forced fumbles and 28 guarterback hurries. He was named to his first Pro Bowl and earned Associated Press All-Pro honors for his breakout performance.

A native of Adairsville, Ga., Beasley played in 48 games with 25 starts in four seasons at Clemson University (2011-14). He finished his collegiate career ranked first in school history in sacks (33) and fourth in tackles for loss (52.5). He was honored twice as a first-team All-American.

Beasley selected by the Atlanta Falcons in the first round (eighth overall) of the 2015 NFL Draft.

#### 2020 Notes:

> At Denver (9/14) and against Jacksonville (9/20), he was inactive due to a knee injury.

> At Minnesota (9/27), made his debut in a Titans uniform.

> Against Buffalo (10/13), registered one tackle.

> Against Pittsburgh (10/25), registered two tackles, one tackle for loss and one forced fumble. In the first quarter, he was credited with a forced fumble (recovered by the Steelers) to give him his first forced fumble in 2020 and the 12th of his career.

#### Beasley's Career Regular Season Statistics:

Year	Team	GP	GS	Tackle	Sack	TFL	QBP	Int	PD	FF	FR
2015	Atl	16	16	26	4.0	2	NA	1	3	2	0
2016	Atl	16	12	39	15.5	11	NA	0	2	6	1
2017	Atl	14	8	29	5.0	8	NA	0	2	1	0
2018	Atl	16	9	20	5.0	7	NA	0	3	0	1
2019	Atl	16	15	42	8.0	8	NA	0	2	2	0
2020	Ten	4	0	3	0.0	1	0	0	0	1	0
Totals		82	60	159	37.5	37	NA	1	12	12	2

#### Beasley's Career Postseason Statistics:

	.,	· · · ·									
Year	Team	GP	GS	Tackle	Sack	TFL	QBP	Int	PD	FF	FR
2016	Atl	3	2	2	0.0	0	NA	0	2	0	0
2017	Atl	2	2	6	1.0	1	NA	0	1	0	0
Totals		5	4	8	1.0	1	NA	0	3	0	0

GAME PREVIEW

# <image>

Beasley's Regular Season Single-Game Highs: Tackles - 8 at Denver (10/9/16) Sacks - 3.5 at Denver (10/9/16) Tackles for Loss - 2 (Six times, last vs. Arizona 12/16/18) Forced Fumbles - 2 (Twice, last vs. Carolina 12/8/19) Fumble Recovery - 1 (Twice, last vs. Baltimore 12/2/18) Passes Defensed - 2 vs. Arizona (12/16/18)

#### Beasley's Playoff Single-Game Highs:

Tackles - 3 (Twice, last at Philadelphia 1/13/18) Sacks - 1 at L.A. Rams (1/6/18) Tackles for Loss - 1 at L.A. Rams (1/6/18) Passes Defensed - 1 (Three times, last at L.A. Rams 1/6/18)

## **#99 = OLB JADEVEON CLOWNEY**

#### 6-5, 255, 7th Year, South Carolina <u>Click for complete bio</u>

Jadeveon Clowney (first name pronounced juh-DEV-ee-on) is in his seventh NFL season and his first campaign with the Titans. He joined the Titans as an unrestricted free agent in September 2020.



Clowney played his first five NFL seasons with the Houston Texans after he was the first overall pick in the 2014 NFL Draft. He was traded to the Seattle Seahawks in 2019.

In his first six NFL seasons, Clowney played in 75 games and tallied 236 tackles, 32 sacks, 71 tackles for loss, 14 passes defensed, nine forced fumbles and seven fumble recoveries. He also scored four total touchdowns—three on fumble recoveries and one on an interception return. Clowney was named to the Pro Bowl each season from 2016 through 2018, and he added second-team Associated Press All-Pro honors in 2016.

Over a four-season span from 2016 through 2019, Clowney was one of only three NFL players with at least 60 tackles for loss, eight forced fumbles and 150 quarterback pressures, per Sportradar. The others on the list were **Aaron Donald** and **Chandler Jones**. Clowney ranked fourth in the NFL over those four seasons with 60 tackles for loss.

In 2019, Clowney played for the Seattle Seahawks and tallied 31 tackles, three sacks, seven tackles for loss, a career-best four forced fumbles and two fumble recoveries in 13 games.

Before being traded to the Seahawks just prior to the 2019 season kicking off, Clowney played five seasons (2014-18) for the Texans. His best statistical output came in 2017, when he started 16 games and recorded 9.5 sacks, 21 quarterback hits, 21 tackles for loss, two forced fumbles and two fumble recoveries. He joined Jones as the only NFL players to register 20 or more tackles for loss and 20 or more quarterback hits.

A native of Rock Hill, S.C., Clowney had a three-year (2011-13) career at the University of South Carolina and became the third Gamecock to earn All-American honors twice during their career. His college career stats included 130 tackles, 24 sacks, 47 tackles for loss, a school-record nine forced fumbles and one fumble recovery in 36 games played.

#### 2020 Notes:

> At Denver (9/14), started in his Titans debut on Monday Night Football. He totaled three tackles, including a tackle for loss, and one quarterback pressure.

> Against Jacksonville (9/20), tallied a pair of tackles and three quarterback pressures.

> At Minnesota (9/27), collected two tackles, one tackle for loss and one pass defensed.

Against Buffalo (10/13), posted a tackle and two passes defensed.
 Against Houston (10/18), credited with two tackles and a tackle for loss against his former team.

> Against Pittsburgh (10/25), totaled four tackles, one pass defensed and one forced fumble. In the second quarter, his forced fumble (recovered by the Steelers) gave him his first forced fumble of 2020 and the 10th forced fumble of his career.

#### Clowney's Career <u>Regular Season</u> Statistics:

0.0.011	olouney s ourcer <u>riegular ocason</u> olatistics.										
Year	Team	GP	GS	Tackle	Sack	TFL	QBP	Int	PD	FF	FR
2014	Hou	4	2	7	0.0	3	0	0	0	0	0
2015	Hou	13	9	40	4.5	8	8	0	6	1	0
2016	Hou	14	14	52	6.0	16	17	0	2	1	0
2017	Hou	16	16	59	9.5	21	21	0	2	2	2
2018	Hou	15	14	47	9.0	16	21	0	1	1	3
2019	Sea	13	11	31	3.0	7	13	1	3	4	2
2020	Ten	6	6	14	0.0	3	6	0	4	1	0
Totals		81	72	186	32.0	74	86	1	18	10	7

#### Clowney's Career Postseason Statistics:

	· · <b>,</b> · · · · ·										
Year	Team	GP	GS	Tackle	Sack	TFL	QBP	Int	PD	FF	FR
2016	Hou	2	2	3	0	1	3	1	2	0	0
2018	Hou	1	1	5	0	0	3	0	0	0	0
2019	Sea	2	2	12	1.5	3	6	0	0	0	0
NFL TO	otals	5	5	20	1.5	4	12	1	2	0	0

#### Clowney's Regular Season Single-Game Highs:

Tackles - 9 at Philadelphia (12/23/18) Sacks - 2.0 (five times, last at Jacksonville, 10/21/18) Tackles for Loss - 4 (three times, last at Indianapolis, 9/30/18) Forced Fumbles - 1 (10 times, last vs. Pittsburgh, 10/25/20) Fumble Recovery - 1 (7 times, last at San Francisco, 11/11/19) Interceptions - 1 at Arizona (9/29/19) Passes Defensed - 2 at Carolina (9/20/15) Touchdowns - 1 (four times, last at San Francisco, 11/11/19)

#### Clowney's Playoff Single-Game Highs:

Tackles - 7 at Green Bay (1/12/20) Sacks - 1 at Philadelphia (1/5/20) Tackles for Loss - 2 at Philadelphia (1/5/20) Interceptions - 1 vs. Oakland (1/7/17) Passes Defensed - 2 vs. Oakland (1/7/17)

## TACKLES FOR LOSS, 2016-19

During a four-season span from 2016 through 2019, Jadeveon Clowney totaled 60 tackles for loss during his time with the Houston Texans (2016-18) and Seattle Seahawks (2019). Only three NFL players had more tackles for loss than Clowney in that time period: **Aaron Donald** (77), **Chandler Jones** (67) and **Cameron Jordan** (67).

In 2017, the last time current Titans head coach **Mike Vrabel** was Clowney's defensive coordinator in Houston, Clowney posted a careerhigh 21 tackles for loss, which ranked second in the NFL behind Jones' 28 tackles for loss.

Most tackles for loss from 2016 to 2019:

Play	/er	Tackles For Loss
1.	Aaron Donald	77
2.	Chandler Jones	67
	Cameron Jordan	67
4.	Jadeveon Clowney	60
5.	Danielle Hunter	59
6.	Michael Bennett	57
7.	Calais Campbell	56
8.	Von Miller	54
9.	Brandon Graham	53
	Joey Bosa	53

## 60 TFLs, 8 FFs, 150 QBPs

From 2016 through 2019, **Jadeveon Clowney** was one of only three NFL players with at least 60 tackles for loss, eight forced fumbles and 150 quarterback pressures, per Sportradar. The others on the list are **Aaron Donald** and **Chandler Jones**.

Players with at least 60 tackles for loss, eight forced fumbles and 150 quarterback pressures from 2016-19 (per Sportradar):

Player	Tackles For Loss	Forced Fumbles	Quarterback Pressures
Aaron Donald	77	13	225.0
Chandler Jones	67	17	183.0
Jadeveon Clowney	60	8	159.0

## **QUARTERBACK PRESSURES, 2018-19**

From 2018 through 2019, **Jadeveon Clowney** totaled 78 quarterback pressures, per Sportradar—48 in 2018 and 30 in 2019. In that time period, he tied **Yannick Ngakoue** for the eighth-highest total in the NFL.

#### Most quarterback pressures from 2018-19 (per Sportradar):

Play	/er	Quarterback Pressures
1.	Aaron Donald	122
2.	T.J. Watt	97
3.	Khalil Mack	94
4.	Cameron Jordan	93
5.	J.J. Watt	86
6.	Za'Darius Smith	85
7.	Chandler Jones	80
8.	Jadeveon Clowne	y 78
	Yannick Ngakoue	78
10.	Chris Jones	76

## #58 • OLB HAROLD LANDRY III

#### 6-2, 252, 3rd Year, Boston College <u>Click for complete bio</u>

Outside linebacker **Harold Landry III** is in his third NFL season in 2020. He was selected by the Titans in the second round (41st overall) of the 2018 NFL Draft. The Titans traded up 16 spots in the second round (57 to 41) in order to take the former Boston College standout.



Landry started all 16 games in 2019 and led the

Titans with nine sacks. His 28 quarterback pressures ranked second, and he added 81 tackles, four tackles for loss, one pass defensed, one forced fumble and two fumble recoveries. He also started all three postseason games and registered a sack and a team-high eight quarterback pressures.

As a rookie in 2018, he played in 15 games with three starts. His 4.5 sacks tied for third place on the team, and he also tied for second on the defense with 18 quarterback pressures.

In 46 career games playing defensive end for Boston College, Landry totaled 160 tackles, 26 sacks, 47.5 tackles for loss, seven passes defensed, 10 forced fumbles, one fumble recovery and one interception. His 26 career sacks were exceeded in school history by only Mathias Kiwanuka (37.5 from 2002-05).

As a senior in 2017, Landry played and started eight games before a season-ending ankle injury ended his year. He finished second on the team with five sacks and totaled 38 tackles, 8.5 tackles for loss and two passes defensed.

In 2016, Landry set the school's single-season record with 16.5 sacks, which led the nation. He added seven forced fumbles, which also led the country, while his 22 tackles for loss ranked fifth nationally and ranked second all-time for the Eagles. His numerous honors included Walter Camp second-team All-America, AP second-team All-America and second-team All-ACC by the Atlantic Coast Sports Media Association and the league's head coaches.

He is a native of Spring Lake, N.C.

#### 2020 Notes:

> At Denver (9/14), registered four tackles, three quarterback pressures and a tackle for loss on Monday Night Football.

> Against Jacksonville (9/20), credited with five tackles, three quarterback pressures and his second career interception. With less than a minute remaining in the fourth quarter, he sealed the victory with an interception of a Gardner Minshew II pass that was deflected at the line of scrimmage.

> At Minnesota (9/27), collected five tackles, three quarterback pressures and one pass defensed.

> Against Buffalo (10/13), produced his first sack of the season in the second quarter, dropping Josh Allen for a 10-yard loss. He totaled three tackles.

> Against Houston (10/18), registered five tackles, one tackle for loss and a half sack. In the first quarter, he teamed with DaQuan Jones to drop Deshaun Watson for a three-yard loss.

> Against Pittsburgh (10/25), totaled three tackles, one quarterback pressure and one tackle for loss.

#### Landry's Career Regular Season Statistics:

Year	GP	GS	Tackle	Sack	TFL	QBP	Int	PD	FF	FR
2018	15	3	46	4.5	2	18	0	2	1	0
2019	16	16	81	9.0	4	28	1	1	1	2
2020	6	6	26	1.5	4	11	1	3	0	0
Totals	37	25	153	15.0	10	57	2	6	2	2


#### Landry's 2019/Career Postseason Statistics:

Year	GP	GS	Tackle	Sack	TFL	QBP	Int	PD	FF	FR
2019	3	3	8	1.0	1	8	0	1	0	0

Landry's Regular Season Single-Game Highs: Tackles - 8 vs. Jacksonville (11/24/19) Sacks - 2 at Atlanta (9/29/19) Quarterback Pressures - 9 at N.Y. Giants (12/16/18) Interceptions - 1 (Twice, last vs. Jacksonville, 9/20/20) Forced Fumbles - 1 (Twice, last vs. Tampa Bay, 10/27/19) Fumble Recovery - 1 (Twice, last vs. Tampa Bay, 10/27/19) Passes Defensed - 1 (Three times, last at Carolina, 11/3/19)

## Landry's Playoff Season Single-Game Highs:

Tackles - 5 at Baltimore (1/11/20) Sacks - 1 at Baltimore (1/11/20) Quarterback Pressures - 3 (Twice, last at Baltimore, 1/11/20)



**TEAM NOTES** 

**STATISTICS** 

## 2019 AFC SACK LEADERS

Titans second-year outside linebacker Harold Landry III tied for 10th place in the AFC with nine sacks during the 2019 regular season.

#### Most sacks in 2019 among AFC players:

Play	yer	Team	Pos	Sacks
1.	T.J. Watt	Pittsburgh Steelers	LB	14.5
2.	Bud Dupree	Pittsburgh Steelers	LB	11.5
	Joey Bosa	Los Angeles Chargers	DE	11.5
4.	Justin Houston	Indianapolis Colts	DE	11.0
5.	Josh Allen	Jacksonville Jaguars	DE	10.5
6.	Maxx Crosby	Oakland Raiders	DE	10.0
	Myles Garrett	Cleveland Browns	DE	10.0
8.	Jordan Phillips	Buffalo Bills	DT	9.5
	Matt Judon	Baltimore Ravens	LB	9.5
10.	Harold Landry	Tennessee Titans	LB	9.0
	Cameron Heyward	Pittsburgh Steelers	DT	9.0
	Chris Jones	Kansas City Chiefs	DT	9.0
	Carlos Dunlap	Cincinnati Bengals	DE	9.0

## SACKS IN FIRST 25 GAMES

Titans outside linebacker Harold Landry III produced 11.5 career sacks in his first 25 career games, placing him in select company for defensive performance in the early stages of a career.

Since individual sacks became an official statistic in 1982, his sack total ranks third for the club among players in their first 25 NFL games.

The only previous Titans/Oilers players to record more sacks than Landry in their initial 25 NFL outings were former defensive end Jevon Kearse (17.5) and defensive lineman Anthony Cook (12.0).

#### Most sacks for the Titans/Oilers in a player's first 25 NFL games (1982-present):

Play	/er	Seasons	Sacks	
1.	Jevon Kearse	1999–2000	17.5	
2.	Anthony Cook	1995–1997	12.0	
3.	Harold Landry III	2018–2019	11.5	
4.	Jason Jones	2008–2010	11.0	
5.	Jacob Ford	2008–2009	10.5	
6.	Carlos Hall	2002–2003	10.0	
7.	Zach Brown	2012-2013	8.5	
	Kenny Holmes	1997–1998	8.5	
	Travis LaBoy	2004–2005	8.5	
10.	Gary Walker	1995–1996	8.0	

## MORE TITANS OUTSIDE LINEBACKERS

#### **50 - DERICK ROBERSON**

for loss.

6-3, 250, 2nd Year, Sam Houston State

> Roberson signed with the Titans as a rookie free agent on May 10, 2019. > In 2019, Roberson played in three regular season

games and totaled four tackles and three sacks. He also played in all three playoff games, adding two tackles, three quarterback pressures and one tackle

> He spent the first six games of his rookie season

on the practice squad before being elevated to the 53-man roster on Oct. 19. He then spent the next four weeks on the practice squad before being re-signed to the 53-man roster on Nov. 26.

> Roberson appeared in 32 games with 20 starts over three seasons at Sam Houston State (2016-18) and totaled 123 tackles, 23 sacks, eight passes defensed, one interception and seven forced fumbles.

> Transferred to Sam Houston State from Texas where he played one season as a redshirt freshman. He saw action in 10 contests at Texas and registered six tackles, two sacks and one forced fumble.

He is a native of San Antonio, Texas.



# TITANS CORNERBACKS

No.	Name	Ht	Wt	Exp	College
21	Butler, Malcolm	5-11	190	7	West Alabama
26	Fulton, Kristian	5-11	197	R	Louisiana State
25	Jackson, Adoree' (IR)	5-11	185	4	Southern California
35	Jackson, Chris	5-10	193	R	Marshall
33	Joseph, Johnathan	5-11	186	15	South Carolina
30	Milton, Chris	5-11	190	5	Georgia Tech
23	Smith, Tye	6-0	195	5	Towson

GAME PREVIEW

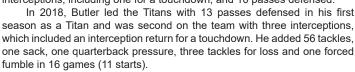
**TEAM NOTES** 

## #21 - CB MALCOLM BUTLER

#### 5-11, 190, 7th Year, West Alabama Click for complete bio

Cornerback Malcolm Butler is in his seventh NFL season and his third campaign with the Titans in 2020. He was signed by the Titans as an unrestricted free agent on March 16, 2018.

Butler's 2019 season was cut short due to a wrist injury he suffered in the ninth game (Nov. 3 at Carolina). Until that point, he had 30 tackles, two interceptions, including one for a touchdown, and 10 passes defensed.



Prior to his arrival in Tennessee, Butler spent the first four seasons of his career with the New England Patriots. During his time in New England, he appeared in 59 career regular season games with 48 starts and amassed 204 tackles, eight interceptions, 47 passes defensed, four forced fumbles and two fumble recoveries.

Butler appeared in 11 career playoff games with seven starts with the Patriots. He started all three postseason contests on the Patriots' run to the Super Bowl LI title in 2016 and made the crucial, game-winning interception at the goal line in New England's Super Bowl XLIX victory over the Seattle Seahawks to conclude the 2014 campaign.

In 2017, he played in all 16 games during the regular season with 15 starts and amassed 60 tackles, two interceptions, a sack, 12 passes defensed and three forced fumbles. He saw action in all three postseason games (two starts) and posted four tackles.

In 2016, Butler earned his second consecutive Pro Bowl invitation and was named Associated Press second-team All-Pro after starting all 16 regular season games and recording 63 tackles, one sack, a career-high four interceptions and 17 passes defensed.

As a rookie free agent in 2014, Butler was involved in one of the most memorable plays in Super Bowl history. With 26 seconds remaining against the Seattle Seahawks in Super Bowl XLIX, he intercepted a pass intended for Ricardo Lockette at the goal line, preventing a go-ahead touchdown by the Seahawks and sealing New England's championship victory.

The Vicksburg, Miss., native was originally signed by the New England Patriots on May 19, 2014, following two seasons at the University of West Alabama, where he was a two-time first team All-Gulf South Conference selection at cornerback. He transferred to West Alabama from Hinds (Miss.) Community College.

#### 2020 Notes:

> At Denver (9/14), notched three tackles on Monday Night Football in his first action since being injured in Week 9 of the 2019 season.

Against Jacksonville (9/20), tied for the team lead with a career-high 11 total tackles and added two passes defensed.

> At Minnesota (9/27), totaled four tackles and a team-best two passes defensed.



Page 70 of 111

➤ Against Buffalo (10/13), registered his second career game with two interceptions and his first since he played the New York Jets as a member of the New England Patriots on Dec. 24, 2016. Butler ended the Bills' first possession with an interception of a Josh Allen pass. He returned the ball 29 yards to help set up a Titans touchdown on the ensuing drive. It was Butler's first interception of the season. In the third quarter, he intercepted Allen and raced 68 yards on the return to set up a touchdown return against Washington on Dec. 22, 2018. It was the longest interception return by a Titans player since Zach Brown's 79-yarder against Jacksonville on Dec. 30, 2012. His 97 total interception return yards were the most by an NFL player in 2020 through five weeks and the most by a Titans player since Brown's 109 yards against Jacksonville (Dec. 30, 2012). Butler registered his sixth consecutive season with at least two interceptions. He added seven tackles against the Bills, including a tackle for loss.

> Against Houston (10/18), tallied eight tackles and a pass defensed.

> Against Pittsburgh (10/25), shared the team lead with eight total tackles in the game.

#### Butler's Career Regular Season Statistics:

Year	Team	GP	GS	Tackle	Sack	TFL	QBP	Int	PD	FF	FR
2014	NE	11	1	14	0.0	NA	NA	0	3	0	0
2015	NE	16	16	67	0.0	NA	NA	2	15	0	0
2016	NE	16	16	63	1.0	NA	NA	4	17	1	2
2017	NE	16	15	60	1.0	NA	NA	2	12	3	0
2018	Ten	16	11	56	1.0	3	1	3	13	1	0
2019	Ten	9	9	30	0.0	0	0	2	10	0	0
2020	Ten	6	6	41	0.0	1	0	2	7	0	0
Totals		90	74	331	3.0	NA	NA	15	77	5	2

#### Butler's Career Postseason Statistics:

Dutier	3 00100	1 103	1300	<u>5011</u> Otat	iouco.						
Year	Team	GP	GS	Tackle	Sack	TFL	QBP	Int	PD	FF	FR
2014	NE	3	0	4	0.0	NA	NA	1	3	0	0
2015	NE	2	2	12	0.0	NA	NA	0	3	0	0
2016	NE	3	3	11	0.0	NA	NA	0	1	0	0
2017	NE	3	2	10	0.0	NA	NA	0	1	0	0
2019	Ten	0	0		li	njured	Reserv	е			
Totals		11	7	37	0.0	NA	NA	1	8	0	0

#### Butler's Regular Season Single-Game Highs:

Tackles - 11 vs. Jacksonville (9/20/20) Interceptions - 2 (Twice, last vs. Buffalo, 10/13/20) Sacks - 1 (Twice, last vs. Buffalo 12/24/17) Passes Defensed - 4 vs. Cincinnati (10/16/16) Forced Fumble - 1 (Five times, last vs. Philadelphia, 9/30/18) Fumble Recoveries - 1 (Twice, last vs. N.Y. Jets 12/24/16)

#### **Butler's Playoff Single-Game Highs:**

Tackles - 7 at Denver (1/24/15) Interceptions - 1 vs. Seattle (2/1/15) Interception Long - 3 vs. Seattle (2/1/15) Passes Defensed - 3 vs. Seattle (2/1/15)



## #25 • CB ADOREE' JACKSON

5-11, 185, 4th Year, Southern California <u>Click for complete bio</u>

Cornerback **Adoree' Jackson** is in his fourth NFL season in 2020. He was selected by the Titans with the 18th overall pick in the first round of the 2017 NFL Draft.

Jackson played in 11 games with 10 starts in 2019 and totaled 40 tackles, two tackles for loss and seven passes defensed. He missed five total

contests due to injury, including the final four weeks of the regular season, and then returned to start all three postseason contests. His six passes defensed during the playoffs led the squad.

In 2018, Jackson appeared in all 16 games for the second consecutive season with 13 starts. He set single-season career highs with 69 tackles and two interceptions. His 11 passes defensed ranked second on the squad, and he added one quarterback pressure and three tackles for loss. He also handled the team's punt return duties, averaging 9.3 yards on 16 returns.

In 2017, Jackson was the first rookie cornerback for the team in the "Titans era" (1999–present) to record 16 starts. His 1,260 total plays (1,017 defensive snaps, 231 special teams snaps and 12 offensive snaps) ranked second in the NFL among all players behind only Arizona Cardinals safety **Tyrann Mathieu** (1,261).

Jackson's rookie defensive totals included a team-high 23 passes defensed, 67 tackles, four tackles for loss, one quarterback pressures and three forced fumbles (tied for team lead). He ranked fifth in the NFL with 290 punt return yards (34 returns), ranked sixth in the NFL with a 23.1-yard kickoff return average (25 returns), and finished sixth with 868 combined kickoff return and punt return yards. He added 55 yards on five rushing attempts.

In three seasons at Southern California, Jackson appeared in 39 games with 36 starts. Although he was a starter at cornerback, he was a three-way threat, contributing as a returner and on offense. He scored 15 total touchdowns during his career in four different ways: via reception (6), interception (1), punt return (4) and kickoff return (4).

Jackson's career defensive totals with the Trojans included 139 tackles, 29 passes defensed, six interceptions, six stops for loss, three fumble recoveries and two forced fumbles.

As a return specialist, Jackson notched 79 kickoff returns for 2,141 yards with four touchdowns and 46 punt returns for 578 yards with four touchdowns. He tied two NCAA records with his eight career touchdowns on kick/punt returns and nine touchdowns on all runbacks. He also set Southern California career records for kickoff returns and kickoff return yards.

As a junior in 2016, Jackson was awarded the Jim Thorpe Award as the nation's top defensive back. Additionally, he was a consensus All-American, the 2016 Pac-12 Defensive Player of the Year, a team captain and the team MVP (the first Trojan to repeat as team MVP since 2004-05), and he earned first-team All-Pac-12 honors at two different positions (defensive back and return specialist). He started all 13 games at cornerback and led the team with five interceptions, 11 passes defensed and two fumble recoveries. He scored twice on kickoff returns, twice on punt returns and once on offense.

A native of East St. Louis, Ill., Jackson also made his name as a worldclass track athlete. He was a long jumper and sprinter on USC's track team in 2015 and 2016, winning the Pac-12 outdoor long jump title both years (and placing second in the Pac-12 100 meters in 2016) and earning All-American status both years after twice placing fifth in the NCAA long jump. He also placed 10th in the long jump in the U.S. Olympic Trials.

#### 2020 Notes:

Placed on injured reserve on Sept. 14 due to a knee injury.

#### Jackson's Career <u>Regular Season</u> Defensive Statistics:

Year	Team	GP	GS	Tackle	Sack	TFL	QBP	Int	PD	FF	FR
2017	Ten	16	16	67	0.0	4	1	0	23	3	0
2018	Ten	16	13	69	0.0	3	1	2	11	0	0
2019	Ten	11	10	40	0.0	2	0	0	7	0	0
2020	Ten	0	0	0	0.0	0	0	0	0	0	0
Totals		43	39	176	0.0	9	2	2	41	3	0



**STATISTICS** 



#### Jackson's Career Regular Season Punt/Kickoff Return Statistics:

Year	Team	PR	Yds	Avg	Lg	TD	KR	Yds	Avg	Lg	TD
2017	Ten	34	290	8.5	46	0	25	578	23.1	57	0
2018	Ten	16	148	9.3	26	0	0	0	0.0	0	0
2019	Ten	3	26	8.7	17	0	2	23	11.5	23	0
2020	Ten	0	0	-	-	0	0	0	-	-	0
Totals		53	464	8.8	46	0	27	601	22.3	57	0

#### Jackson's Career Postseason Defensive Statistics:

Year	Team	GP	GS	Tackle	Sack	TFL	QBP	Int	PD	FF	FR
2017	Ten	2	2	7	0.0	0	0	0	3	0	0
2019	Ten	3	3	9	0.0	0	0	0	6	0	0
Playof	f Totals	5	5	16	0.0	0	0	0	9	0	0

#### Jackson's Career Postseason Punt/Kickoff Return Statistics:

Year	Team	PR	Yds	Avg	Lg	TD	KR	Yds	Avg	Lg	TD
2017	Ten	4	18	4.5	13	0	6	126	21.0	25	0
2019	Ten	0	0	-	-	0	0	0	-	-	0
Playof	f Totals	4	18	4.5	13	0	6	126	21.0	25	0

#### Jackson's NFL Regular Season Single-Game Highs:

Tackles - 10 vs. Jacksonville (11/24/19) Interceptions - 1 (Twice, last at Buffalo, 10/7/18) Pass Defensed - 4 vs. Baltimore (11/5/17) Punt returns - 5 vs. Seattle (9/24/17) Punt return yards - 55 at Jacksonville (9/17/17) Long punt return - 46 at Jacksonville (9/17/17) Kickoff returns - 5 at Pittsburgh (11/16/17) Kickoff return yards - 109 vs. L.A. Rams (12/24/17) Long kickoff return - 57 vs. L.A. Rams (12/24/17)

#### Jackson's NFL Playoff Single-Game Highs:

Tackles - 4 (Twice, last at Kansas City, 1/19/20) Pass Defensed - 4 at Baltimore (1/11/20) Punt returns - 3 at Kansas City (1/6/18) Punt return yards - 18 at Kansas City (1/6/18) Long punt return - 13 at Kansas City (1/6/18) Kickoff returns - 4 at New England (1/13/18) Kickoff return yards - 83 at New England (1/13/18) Long kickoff return - 25 at New England (1/13/18)

## #33 = CB JOHNATHAN JOSEPH

#### 5-11, 186, 15th Year, South Carolina Click for complete bio

Cornerback **Johnathan Joseph** is in his 15th NFL season and his first campaign with the Titans in 2020. He was signed by the Titans as a free agent on May 6, 2020.

A two-time Pro Bowl selection (2012-13), Joseph appeared in 200 total games for the Cincinnati Bengals (2006-10) and Houston Texans

(2011-19) in 14 seasons prior to his arrival in Tennessee. His career totals during that time included 750 tackles, 31 interceptions, eight touchdown returns, seven forced fumbles and five fumble recoveries.

At the end of the 2019 campaign, Joseph ranked fourth among active NFL players with 31 career interceptions and led all active NFL cornerbacks with 750 career tackles. He also led all NFL players over a 20-year span (2000–2019) in passes defensed (194).

In 2019, his final season with the Texans, he recorded 51 tackles and one interception in 14 games. It marked his 11th consecutive season with at least 11 starts.

The Rock Hill, S.C., native played two years (2004-05) at the University of South Carolina after starting his college career at Coffeyville (Kan.) Community College.

He was originally drafted by the Bengals in the first round (24th overall) of the 2006 NFL Draft.

#### 2020 Notes:

<u>2019</u>

Totals

Hou

1

10

9

> At Denver (9/14), started in his Titans debut on Monday Night Football and posted two tackles.

> Against Jacksonville (9/20), notched four tackles and one pass defensed.

> At Minnesota (9/27), tied for the team lead with seven tackles to go along with an interception, a forced fumble and a tackle for loss. It was the first time in his 15-year career that he produced an interception and a forced fumble in the same game. He was credited with his eighth career forced fumble (first of 2020) in the first quarter on a run by Dalvin Cook. The ball was recovered by linebacker Rashaan Evans to set up a Titans field goal on the ensuing drive. Then, he registered his first interception in a Titans uniform and the 32nd interception of his career in the third quarter, picking off a pass by Kirk Cousins.

> Against Buffalo (10/13), tallied a pair of tackles and a pass defensed.

> Against Houston (10/18), recorded one tackle.

> Against Pittsburgh (10/25), totaled three tackles, one tackle for loss and one pass defensed.

#### Joseph's Career Regular Season Statistics:

00000			gaia	00000	- otatic						
Year	Team	GP	GS	Tackle	Sack	TFL	QBP	Int	PD	FF	FR
2006	Cin	16	9	57	0.0	0	1	0	20	0	1
2007	Cin	15	14	58	0.0	0	0	4	15	0	0
2008	Cin	8	7	42	0.0	1	0	1	13	1	1
2009	Cin	16	16	69	0.0	2	0	6	20	1	0
2010	Cin	12	12	42	0.0	2	0	3	8	0	0
2011	Hou	15	15	44	0.0	2	0	4	15	1	0
2012	Hou	14	14	57	0.0	0	0	2	10	0	0
2013	Hou	15	15	47	0.0	1	1	3	16	0	0
2014	Hou	16	16	75	0.0	1	0	2	11	2	2
2015	Hou	16	16	58	0.0	1	0	1	22	1	1
2016	Hou	13	11	45	0.0	0	0	0	9	1	0
2017	Hou	16	16	47	0.0	2	0	2	9	0	0
2018	Hou	14	14	58	0.0	1	0	2	13	0	0
2019	Hou	14	11	51	0.0	0	0	1	13	0	0
2020	Ten	6	5	19	0.0	2	0	1	4	1	0
Totals		206	191	769	0.0	15	2	32	198	8	5

#### Joseph's Career Postseason Statistics: Team GP GS Tackle Sack QBP Year TFL Int PD FF FR 2009 Cin 1 1 5 0.0 0 0 0 0 0 0 2011 2 2 0 0 Hou 8 0.0 1 0 1 5 2012 2 Hou 2 10 0.0 0 0 2 0 0 1 2015 Hou 1 1 2 0.0 0 0 0 0 0 0 2016 2 2 0.0 0 0 0 3 0 0 Hou 14 2018 Hou 6 0.0 0 0 0 0 0 0 1 1

0.0

0.0

0

1

0

0

0 0 0

10 0

2

0

45





0



PLAYER NOTES

MEDIA

GAME PREVIEW

#### Joseph's Regular Season Single-Game Highs: Tackles - 15 vs. Jacksonville (11/2/08) Interceptions - 2 (Twice, last vs. Cleveland 10/15/17) Interception Return Yards - 85 vs. Cleveland (10/15/17) Passes Defensed - 5 (Twice, last vs. Tampa Bay 9/27/15) Forced Fumble - 2 at Oakland (9/14/14) Fumble Recovery - 1 (Five times, last at Miami 10/25/15) Special Teams Tackles - 3 vs. St. Louis (12/9/07)

#### Joseph's Playoff Single-Game Highs:

Tackles - 10 vs. Oakland (1/7/17) Interceptions - 1 (Twice, last vs. Cincinnati 1/5/13) Interception Return Yards - 14 vs. Cincinnati (1/5/13) Passes Defensed - 3 (Twice, last vs. Oakland 1/7/17) Tackles for Loss - 1 vs. Cincinnati (1/7/12)

## INTS BY ACTIVE PLAYERS

Among all active NFL players in 2020, **Johnathan Joseph** ranks second behind only **Richard Sherman** in career interceptions.

#### Most interceptions among active players:

Pla	yer	Career Interceptions
1.	Richard Sherman	35
2.	Johnathan Joseph	32
3.	Marcus Peters	29
4.	Devin McCourty	28
	Joe Haden	28
6.	Patrick Peterson	27
7.	Stephon Gilmore	25
	Tashaun Gipson	25
9.	Harrison Smith	24
	Janoris Jenkins	24

## JOSEPH'S CAREER TOUCHDOWNS

Date	Team	Орр	Return Category	Yards
10/21/07	Cincinnati	N.Y. Jets	Interception Return	42
9/7/08	Cincinnati	at Baltimore	Fumble Return	65
9/27/09	Cincinnati	Pittsburgh	Interception Return	30
11/21/10	Cincinnati	Buffalo	Interception Return	21
10/21/12	Houston	Baltimore	Interception Return	52
11/23/14	Houston	Cincinnati	Interception Return	60
10/15/17	Houston	Cleveland	Interception Return	82
10/14/18	Houston	Buffalo	Interception Return	28
				-

## PASSES DEFENSED, 2000-2019

Over a 20-year period from 2000 through 2019, no NFL player produced more passes defensed than **Johnathan Joseph**, who had a total of 194 in that time period. Joseph entered the NFL in 2006 with the Bengals, and after five seasons in Cincinnati, he played for the Houston Texans from 2011-19.

#### Most total passes defensed from 2000–2019:

Play	yer	Passes Defensed
1.	Johnathan Joseph	194
2.	Champ Bailey	187
3.	Terence Newman	183
4.	Ronde Barber	179
5.	Charles Woodson	168
6.	Asante Samuel	164
7.	Tramon Williams	152
8.	Sheldon Brown	146
	Dominique Rodgers-Cromarti	e 146
10.	Nate Clements	144

## MORE TITANS CORNERBACKS

#### 26 - CB KRISTIAN FULTON

5-11, 197, Rookie, Louisiana State

> The Titans selected Kristian Fulton with the 61st overall pick in the second round of the 2020 NFL Draft.

> The New Orleans, La., native was a two-year starter at Louisiana State. He appeared in 28 games with 25 starts and finished his career with 65 tackles, 25 passes defensed and two interceptions.



> As a senior in 2019, he started all 15 games

and posted 38 tackles, one tackle for loss, 15 passes defensed and one interception. He was recognized with second-team All-SEC honors from the Associated Press.

In his final collegiate game, Fulton helped LSU secure a National Championship victory over Clemson with a career-high six tackles and one pass defensed.

#### 2020 Notes:

> At Denver (9/14), totaled four tackles in his NFL debut on Monday Night Football.

> Against Jacksonville (9/20), recorded his first career interception in the first quarter on a pass by Gardner Minshew. The second-round pick returned the ball 44 yards to Jacksonville's 30-yard line to help set up a touchdown on the ensuing drive. He added three tackles in the contest.

> At Minnesota (9/27), registered two tackles, including his first career sack. In the fourth quarter, he blitzed and dropped quarterback Kirk Cousins for a seven-yard loss.

> Placed on reserve/COVID-19 on Oct. 1 and removed from the list on Oct. 13.

#### <u>35 - DB CHRIS JACKSON</u> 5-10, 193, Rookie, Marshall

> The Tallahassee, Fla., native was selected by the Titans in the seventh round (243rd overall) of the 2020 NFL Draft.

> During a four-year career at Marshall, he started 48 games and posted 189 tackles, 6.5 tackles for loss, two sacks, seven interceptions with one returned for a touchdown, 45 passes defensed and two fumble recoveries with one returned for a score for the Thundering Herd.



> Jackson's 45 passes defensed rank first in Marshall history and his 48 career starts rank 14th in program history. He earned all-conference recognition in all four of his collegiate seasons.

➢ Jackson earned all-Conference USA recognition each year of his collegiate career, including first-team all-conference as a senior in 2019 after recording a team-high 11 passes defensed.

#### 2020 Notes:

> At Denver (9/14), started and registered a tackle in his NFL debut on Monday Night Football. He became the franchise's first rookie drafted in the seventh round or later to start a Week 1 game since Sept. 10, 1989, when Oilers ninth-round rookie tight end Bob Mrosko started at Minnesota.



In the seventh-round draft era (since 1994), only four players who were chosen later in the draft than Jackson (243rd) started the season opener (Marques Colston, Bill Nagy, Chris Carson and Will Whitticker). Among all NFL defensive backs drafted in the seventh round since 1994, Jackson became the third player to start his season opener (Marlon McCree and Jimmv Moreland).

Against Jacksonville (9/20), registered six tackles.

Against Buffalo (10/13), started and totaled four tackles and one pass defensed

#### **30 - CB CHRIS MILTON**

5-11, 190, 5th Year, Georgia Tech

> Milton was claimed by the Titans off waivers from the Colts on Sept. 2, 2019.

> The Folkstown, Ga., native excelled on special teams during his first four NFL campaigns.

> He was limited to six games during his first season in Tennessee (2019) due to injuries. He totaled five special teams tackles before being placed on injured reserve.

> The Georgia Tech product appeared in 35 games for the Colts from 2016-18 and notched 15 special teams tackles and two forced fumbles on coverage units.

In 2018, Milton played in 15 games for the Colts and posted three tackles, seven special teams stops and one fumble recovery. He saw action in both postseason games and contributed on special teams with two tackles and one forced fumble.

> In 2017, Milton appeared in 14 games and recorded four tackles and one fumble recovery while adding five special teams tackles.

> Milton was originally signed by the Indianapolis Colts as a rookie free agent on May 3, 2016 and spent time on the practice squad and active roster.

> He played in 53 games with 33 starts at Georgia Tech and collected 96 tackles, three tackles for loss, a forced fumble, 14 passes defensed and five interceptions with two returned for touchdowns. He finished his career with seven blocked kicks. Also recorded four kickoff returns for 44 yards and two punt returns for 39 yards.

#### 2020 Notes:

> Against Buffalo (10/13), tackled punt returner Andre Roberts for a oneyard loss on Buffalo's nine-yard line in the first quarter. In the third quarter, he downed a punt on Buffalo's three-yard line.



# TITANS SAFETIES

No.	Name	Ht	Wt	Exp	College
31	Byard, Kevin	5-11	212	5	Middle Tennessee St.
29	Cruikshank, Dane	6-1	209	3	Arizona
37	Hooker, Amani	5-11	210	2	lowa
46	Kalu, Joshua	6-0	203	2	Nebraska
24	Vaccaro, Kenny	6-0	214	8	Texas

### #31 = S KEVIN BYARD

#### 5-11, 212, 5th Year, Middle Tennessee State Click for complete bio

Safety Kevin Byard is in his fifth NFL season in 2020. He was selected by the Titans in the third round (64th overall) of the 2016 NFL Draft.

From 2017 through 2019, no NFL player had more interceptions than Byard, who had 17. His 2019 totals included a team-leading five interceptions, 10 passes defensed, 91 tackles, one quarterback

pressure and two tackles for loss. He started all 16 regular season games for the third consecutive season. In three postseason games, he added 20 tackles and one interception.

In 2018, Byard finished with a team-leading four interceptions, 10 passes defensed, 96 tackles and two sacks in 16 games (all starts). He also completed a touchdown pass on a memorable fake punt to help defeat the Houston Texans (Sept. 16).

Byard experienced a breakthrough second-year season in 2017. He was named to the Pro Bowl and earned first-team Associated Press All-Pro honors after tying Detroit's Darius Slay for the NFL lead with eight interceptions. He added a pair of fumble recoveries to pace the league with 10 total takeaways.

As a rookie in 2016, Byard played in every game, starting the final seven contests at free safety. His 63 tackles were the most by a Titans rookie safety since Tank Williams' 69 tackles in 2002. He also ranked second on the squad with 10 special teams tackles.

During a four-year career at Middle Tennessee State University, he appeared in 49 games and notched 46 starts at safety while becoming one of the most prolific defenders in school history. He set school records with 19 career interceptions, 377 interception return yards and four interception returns for touchdowns, and he finished sixth in MTSU history with 312 career tackles. In total, he had a hand in 25 turnovers (19 interceptions, five forced fumbles and one fumble recovery) during his career and added 17 career passes defensed and five tackles for loss. He was twice named first-team All-Conference USA.

As a senior in 2015, Byard appeared in 12 games with nine starts as a permanent team captain and was named first-team All-Conference USA for the second consecutive year. He ranked fourth on the team with 66 tackles and led the squad with four interceptions and six additional pass breakups.

The Lithonia, Ga., native set a career high in college with six interceptions as a junior and forced to fumbles the same season.

#### 2020 Notes:

> At Denver (9/14), recorded his first career forced fumble in the second quarter on a reception by Melvin Gordon III. The ball was recovered at Denver's 23-yard line by defensive tackle Jeffery Simmons, and the offense scored a touchdown on the ensuing drive. Byard also led the defense with nine tackles and added a pass defensed.

- > Against Jacksonville (9/20), posted three tackles.
- > At Minnesota (9/27), totaled four tackles and one pass defensed.
- > Against Buffalo (10/13), posted two tackles and one pass defensed.
- Against Houston (10/18), credited with eight tackles.
- Against Pittsburgh (10/25), totaled six tackles.



ROSTERS

GAME PREVIEW

TEAM NOTES

Page 73 of 111





#### Byard's Career Regular Season Statistics:

byuru 5	Byara s career <u>regular ocason</u> clatistics.										
Year	GP	GS	Tackle	Sack	TFL	QBP	Int	PD	FF	FR	
2016	16	7	63	1.0	5	3	0	4	0	0	
2017	16	16	87	0.0	4	3	8	18	0	2	
2018	16	16	96	2.0	0	4	4	10	0	0	
2019	16	16	91	0.0	2	1	5	10	0	0	
2020	6	6	32	0.0	0	0	0	3	1	0	
Totals	70	61	369	3.0	11	11	17	45	1	2	

#### **Byard's Career Postseason Statistics:**

Year	GP		Tackle	_	TFL	QBP	Int	PD	FF	FR
2017	2	2	16	0.0	0	0	0	0	0	0
2019	3	3	20	0.0	0	0	1	1	0	0
Totals	5	5	36	0.0	0	0	1	1	0	0

#### Byard's Regular Season Single-Game Highs:

Tackles - 16 vs. Washington (12/22/18) Sacks - 1 (Three times, last at N.Y. Giants, 12/16/18) Tackles For Loss - 2 (Twice, last at Miami, 10/8/17) Interceptions - 3 at Cleveland (10/22/17) Passes Defensed - 3 (Twice, vs. Baltimore, 11/5/17) Forced Fumbles - 1 at Denver (9/14/20)

#### Byard's Playoff Single-Game Highs:

Tackles - 11 at Baltimore (1/11/20) Interceptions - 1 at Baltimore (1/11/20)

### MOST INTERCEPTIONS FROM 2017-2020

Since the beginning of the 2017 campaign, Titans safety **Kevin Byard** leads the NFL lead with 17 interceptions.

#### Most interceptions from 2017–2020:

Play	yer	Interceptions
1.	Kevin Byard	17
2.	Xavien Howard	16
3.	Marcus Peters	15
4.	Kyle Fuller	13
	Darius Slay	13
6.	Duron Harmon	12
	Tre'Davious White	12
	Harrison Smith	12
9.	(seven tied)	11

# 2019 NFL INTERCEPTION LEADERS

Titans safety **Kevin Byard** tied for fourth place in the NFL with five interceptions in 2019.

#### Most interceptions in 2019:

Play	/er	Interceptions
1.	Stephon Gilmore	6
	Anthony Harris	6
	Tre'Davious White	6
4.	Kevin Byard	5
	J.C. Jackson	5
	Devin McCourty	5
	Janoris Jenkins	5
	Marcus Peters	5
	Minkah Fitzpatrick	5
	Darius Leonard	5
	Kevin King	5
	Joe Haden	5

# INTERCEPTIONS IN FIRST FOUR SEASONS

Titans safety **Kevin Byard** totaled 17 interceptions from the time he entered the NFL in 2016 as a third-round draft pick through 2019. Since the 1970 NFL-AFL merger, his total ranked second among all franchise players in their first four seasons.

# Most interceptions in a Titans/Oilers player's first four seasons, 1970–2019:

		First Four	
Pla	yer (Position)	Seasons	Interceptions
1.	Mike Reinfeldt (S)	1976-1979	19
2.	Kevin Byard (S)	2016-2019	17
3.	Andre Dyson (CB)	2001-2004	16
4.	Michael Griffin (S)	2007-2010	15
5.	Cris Dishman (CB)	1988-1991	14
	Samari Rolle (CB)	1998-2001	14

Among all active NFL players in 2019, only two had more interceptions than Byard in their first four NFL seasons: **Richard Sherman** and **Marcus Peters**.

# Active NFL players with the most interceptions their first four NFL seasons (through 2019):

		First Four	
Player (Position)		Seasons	Interceptions
1.	Richard Sherman (CB)	2011-2014	24
2.	Marcus Peters (CB)	2015–2018	22
3.	Kevin Byard (S)	2016-2019	17
	Aqib Talib (CB)	2008–2011	17
5.	Devin McCourty (S)	2010–2013	15
	Earl Thomas (S)	2010-2013	15
	Patrick Peterson (CB)	2011-2014	15
	Trumaine Johnson (CB)	2012–2015	15

# SEASON INTERCEPTIONS, TEAM HISTORY

**Kevin Byard** recorded a team-high eight interceptions in 2017. His total tied for seventh in franchise history and was the highest by any franchise player since Oilers cornerback **Rishard Johnson** picked off eight passes in 1990.

#### Most interceptions in a season, franchise history:

Pla	yer	Season	Position	Interceptions
1.	Mike Reinfeldt	1979	S	12
	Fred Glick	1963	S	12
3.	Miller Farr	1967	CB	10
4.	Ken Houston	1971	S	9
	W.K. Hicks	1965	CB	9
	Jim Norton	1961	S	9
7.	Kevin Byard	2017	S	8
	Richard Johnson	1990	CB	8
	Pete Jaquess	1964	CB	8
	Jim Norton	1962	S	8
	Tony Banfield	1961	CB	8

**STATISTICS** 

# 2017 NFL INTERCEPTION LEADERS

Titans safety **Kevin Byard** tied for the NFL lead with eight interceptions in 2017, his second NFL season. He shared the top of the leaderboard with Detroit Lions cornerback **Darius Slay**.

#### Most interceptions in 2017:

Pla	yer	Team	Position	Interceptions
1.	Kevin Byard	Tennessee	S	8
	Darius Slay	Detroit	CB	8
3.	Eric Weddle	Baltimore	S	6
	A.J. Bouye	Jacksonville	CB	6
5.	Micah Hyde	Buffalo	S	5
	Jordan Poyer	Buffalo	S	5
	Antoine Bethea	Arizona	S	5
	Marcus Peters	Kansas City	CB	5
	Marshon Lattimore	New Orleans	CB	5
	Tre Boston	LA Chargers	S	5
	Harrison Smith	Minnesota	S	5

# 2017 TAKEAWAY LEADERS

Kevin Byard tied for the NFL interception lead in 2017. His eight interceptions matched Detroit cornerback **Darius Slay's** total for the most in the league.

Additionally, Byard recorded two fumble recoveries on defense. His 10 total defensive takeaways were the most in the NFL.

Slay ranked second with nine takeaways, while Kansas City cornerback **Marcus Peters** tied Baltimore safety **Eric Weddle** for third place with seven takeaways.

#### Most total defensive takeaways in 2017:

Play	/er	Team	Interceptions	Def. Fumble Recoveries	Total Takeaways
1.	Kevin Byard	Ten	8	2	10
2.	Darius Slay	DeT	8	1	9
3.	Marcus Peters	KC	5	2	7
	Eric Weddle	Bal	6	1	7
5.	A.J. Bouye	Jax	6	0	6
	Jordan Poyer	Buf	5	1	6
	Casey Hayward	LAC	4	2	6
	Tre'Davious White	Buf	4	2	6
9.	(14 tied)				5



# INTERCEPTIONS IN A GAME, TEAM HISTORY

With three interceptions at Cleveland on Oct. 22, 2017, safety **Kevin Byard** tied a franchise record and became the ninth player in franchise history to record three interceptions in a regular season game.

Byard became the first NFL player in 2017 to record three interceptions in a game and the first NFL player to do so since Philadelphia Eagles safety **Kurt Coleman** at Washington on Oct. 16, 2011. He was the first Titans player to record three interceptions in a game since linebacker **Keith Bulluck** accomplished the feat at New Orleans on Monday night, Sept. 24, 2007.

#### Most interceptions in a game, franchise history:

Play	ver (Pos)	Date	Орр	Int	Yds	Avg	TD
1.	Kevin Byard (S)	10/22/17	Cle	3	60	20.0	0
	Keith Bulluck (LB)	9/24/07	NO	3	51	17.0	0
	Samari Rolle (CB)	12/26/99	Jac	3	66	22.0	0
	Marcus Robertson (S)	11/21/93	Cle	3	69	23.0	0
	Willie Alexander (CB)	11/14/71	Oak	3	40	13.3	0
	Ken Houston (S)	10/24/71	Pit	3	28	9.3	0
	Miller Farr (CB)	10/15/67	NYJ	3	128	42.7	1
	W.K. Hicks (CB)	10/31/65	Buf	3	50	16.7	0
	Jim Norton (S)	12/2/62	Den	3	22	7.3	0

### PLAYERS WITH INTERCEPTION & TD PASS

In a victory over the Houston Texans on Sept. 16, 2018, **Kevin Byard** completed a 66-yard touchdown pass to defensive back **Dane Cruikshank**.

Byard became the first defensive player in franchise history to record a touchdown pass, while Cruikshank became the first defensive player in team annals to record a touchdown reception. Additionally, Byard's touchdown pass was the longest by a defensive player in the Super Bowl era. The previous long was held by Los Angeles Rams defensive back **Ed Meador**, who had an 18-yard touchdown pass at Atlanta on Nov. 19, 1967.

Byard, who tied for the NFL lead in 2017 with eight interceptions, also became only the fifth player in the Super Bowl era to throw at least one touchdown pass and record at least one career interception.

# NFL players in the Super Bowl era with at least one career interception and one career touchdown pass (1966 through 2018):

Player	NFL Seasons	Career Pass TDs	Career Interceptions
Kevin Byard	2016-2018	1	12
Randy Moss	1998–2012	2	1
Tom Myers	1972–1981	1	36
Eddie Meador	1966*–1970	1	26
Paul Krause	1966*–1979	1	63

\* Meador played from 1959–1970; Krause played from 1964–1979

# FIVE INTERCEPTIONS IN TWO GAMES

On Oct. 22, 2017 at Cleveland, Titans safety **Kevin Byard** registered three interceptions. The following game, on Nov. 5, 2017 against Baltimore, Byard tallied two interceptions to become the first player in franchise history to record five interceptions in a two-game span.

Prior to Byard, the last NFL player to accomplish the feat was Washington Redskins cornerback **DeAngelo Hall** in 2010. On Oct. 24, 2010, Hall intercepted four passes at Chicago, and seven days later at Detroit, Hall picked off another pass.

Byard became only the fifth player since the 1970 AFL-NFL merger with five interceptions over two games. In addition to Byard and Hall, the others were Patriots cornerback **Mike Haynes** in 1976, Packers cornerback **Willie Buchanon** in 1978 and Chiefs cornerback **Albert Lewis** in 1985.

#### Most interceptions in a two-game span, 1970-2017:

Pla	yer	Team	Season	Interceptions in Two Games
1.	Kevin Byard	Ten	2017	5
	DeAngelo Hall	Was	2010	5
	Albert Lewis	KC	1985	5
	Willie Buchanon	GB	1978	5
	Mike Haynes	NE	1976	5

ROSTERS

# #24 = S KENNY VACCARO

#### 6-0, 214, 8th Year, Texas <u>Click for complete bio</u>

Safety **Kenny Vaccaro** is in his eighth NFL season and his third campaign with the Titans in 2020. He was signed as a free agent on Aug. 4, 2018.

In 2019, Vaccaro started all 16 regular season games for the second time in his career and for the first time since 2015. He ranked fourth on the Titans

with 104 tackles and added one sack, one quarterback pressure, one tackle for loss, one interception, five passes defensed and seven special teams tackles. He also started all three postseason games and tallied 19 tackles and an interception.

Vaccaro recorded 13 starts in 13 games during his first year in Tennessee. He finished with 70 tackles, two sacks, three quarterback pressures, four tackles for loss, one interception and five passes defensed.

Vaccaro (6-0, 214) joined the Titans after five years as a starter with the New Orleans Saints. In 68 career games with 67 starts in New Orleans, he totaled 482 tackles, eight interceptions, 7.5 sacks, five forced fumbles and three fumble recoveries.

In 2017, Vaccaro started 12 games at strong safety and recorded three interceptions, seven passes defensed, 60 tackles, 1.5 sacks and one fumble recovery. He tallied three total interceptions in a three-game stretch from Weeks 3-6. He missed four total games due to injury, including spending the final two weeks of the campaign on injured reserve.

In 2016, Vaccaro started 11 games at strong safety and totaled 80 tackles (56 solo), one sack, six passes defensed, two forced fumbles, one fumble recovery, two interceptions and a special teams stop.

Vaccaro was named to the PFWA and Bleacher Report All-Rookie teams in 2013, and in 2014 he won the Jim Finks Good Guy Award for cooperation with the New Orleans media.

The Brownwood, Texas, native was selected by the Saints in the first round (15th overall) of the 2013 NFL Draft.

During his time at the University of Texas, Vaccaro appeared in 51 games with 32 starts and totaled 264 tackles and five interceptions. He earned first-team All-American honors as a senior and All-Big 12 first-team recognition from league coaches in each of his final two years. The versatile defender played four different positions including both safety spots for the Longhorns.

#### 2020 Notes:

> At Denver (9/14), finished second on the team with six tackles to go with one tackle for loss and one pass defensed.

> Against Jacksonville (9/20), notched his first sack of the season in the fourth quarter, dropping quarterback Gardner Minshew II for a four-yard loss. It gave Vaccaro 11.5 career sacks. He also tied for the team lead with 11 total tackles and added two tackles for loss, one quarterback pressure and two passes defensed.

At Minnesota (9/27), appeared in his 100th NFL regular season game and posted five tackles.



- Against Buffalo (10/13), recorded his 100th NFL regular season start and posted four tackles, including a tackle for loss.
- > Against Houston (10/18), posted eight tackles and one pass defensed.
- Against Pittsburgh (10/25), produced four tackles.

#### Vaccaro's Career Regular Season Statistics:

Year	Team	GP	GS	Tackle	Sack	TFL	QBP	Int	PD	FF	FR
2013	NO	14	14	93	1.0	NA	NA	1	6	1	0
2014	NO	15	14	113	1.0	NA	NA	2	5	0	0
2015	NO	16	16	136	3.0	NA	NA	0	5	2	1
2016	NO	11	11	80	1.0	NA	NA	2	6	2	1
2017	NO	12	12	60	1.5	NA	NA	3	7	0	1
2018	Ten	13	13	70	2.0	4	3	1	5	0	0
2019	Ten	16	16	104	1.0	1	1	1	5	0	0
2020	Ten	6	6	38	1.0	4	2	0	4	0	0
Totals		103	102	694	11.5	NA	NA	10	43	5	3

#### Vaccaro's Career Postseason Statistics:

Year	Team	GP	GS	Tackle	Sack	TFL	QBP	Int	PD	FF	FR
2013	NO	0	0		I	njured	l Reser	ve			
2019	Ten	3	3	19	0.0	1	0	1	2	0	0
Totals		3	3	19	0.0	1	0	1	2	0	0

#### Vaccaro's Regular Season Single-Game Highs:

Tackles - 16 (Twice, last at Houston, 11/29/15) Interceptions - 1 (10 times, last vs. Houston, 12/15/19) Sacks - 2 vs. Jacksonville (12/27/15) Forced Fumble - 1 (Five times, last at San Francisco, 11/6/16) Fumble Recovery - 1 (Three times, last vs. Detroit, 10/15/17)

Passes Defensed - 3 vs. Detroit (10/15/17)

#### Vaccaro's Playoff Single-Game Highs:

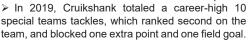
Tackles - 7 (Twice, last at Baltimore, 1/11/20) Interceptions - 1 at Baltimore (1/11/20)

# MORE TITANS SAFETIES

#### 29 - DB DANE CRUIKSHANK 6-1, 209, 3rd Year, Arizona

> The Chino Hills, Calif., native was selected by the Titans in the fifth round (152nd overall) of the 2018 NFL Draft.

From 2018-19, Cruikshank tallied 18 special teams tackles which ranked second on the squad.
 In 2019, Cruikshank totaled a career-high 10.





He saw action as a reserve in all 16 games and all three postseason contests. He tied for the team lead in special teams tackles four times in 2019. > In 2018, he scored his first career touchdown with a 66-yard reception on a fake punt against Houston (9/16) and was named AFC Special Teams Player of the Week.

During a two-year career at Arizona (2016-2017), he started all 25 games at 'spur' safety and cornerback. Cruikshank recorded 135 tackles, 1.5 sacks, seven tackles for loss, 17 passes defensed, one forced fumble and intercepted five passes for 68 yards

#### 2020 Notes:

- Placed on injured reserve on Sept. 6.
- > Activated off injured reserve to the 53-man roster on Oct. 24.

> Against Pittsburgh (10/25), returned from injured reserve to play in his first game of the season. He recorded his first career interception, picking off a Ben Roethlisberger pass in the end zone on the final play of the first half.

#### 37 - DB AMANI HOOKER

#### 5-11, 210, 2nd Year, Iowa

 The Minneapolis, Minn., native was selected by the Titans in the fourth round (116th overall) of the 2019 NFL Draft.
 In 2019, Hooker played as a reserve safety in all

16 games as a rookie and collected 13 tackles while ranking third on the team with eight special teams tackles.



During a three-year career at lowa, he played in 36 games with 19 starts and totaled 125 tackles, six interceptions, a sack,

**STATISTICS** 





3.5 tackles for loss and nine passes defensed. He declared for the NFL Draft following his junior campaign.

> As a junior in 2018, Hooker received the Tatum-Woodson award given to the best defensive back in the Big Ten.

#### 2020 Notes:

> At Minnesota (9/27), clinched the victory with his first career interception. With 1 minute and 9 seconds remaining in the fourth quarter, the Minneapolis native intercepted a pass from Kirk Cousins to Adam Thielen on fourth down.

> Against Pittsburgh (10/25), registered his second interception of 2020 and his second career interception, picking off a Ben Roethlisberger pass in the end zone in the fourth quarter. He totaled three tackles, two passes defensed and one special teams stop in the contest.

#### 46 - DB JOSHUA KALU

6-0, 203, 2nd Year, Nebraska

The Houston, Texas, native was signed by the Titans as an undrafted free agent on May 11, 2018 and has spent time on the practice squad and active roster.



➢ In Week 10 of 2019 against Kansas City, Kalu secured the victory by coming off the edge and blocking Harrison Butker's potential game-tying 52-yard field goal as time expired.

> In 2018, made his NFL debut and appeared in five games during his rookie season.

Played in 48 games with 37 starts at cornerback and safety over four seasons at Nebraska. Totaled 215 tackles, two sacks, 27 passes defensed, seven interceptions for 78 yards and a score, three forced fumbles and one fumble recovery. His 27 passes defensed rank tied for seventh in Cornhusker history and his 215 career tackles rank fifth all-time among Nebraska defensive backs and among the top 30 overall tacklers in Cornhusker history. 2020 Notes:

> At Denver (9/14), credited with a forced fumble on the final play of the first half. He also registered a tackle in the contest.

> Against Jacksonville (9/20), credited with a two-yard kickoff return on one of the key plays of the game. With the Jaguars kicking off with 12 seconds remaining in the second quarter, he got in front of Josh Lambo's attempted squib kick at Tennessee's 49-yard line and moved the ball to the opposite 49. Two plays later, the Titans made a 51-yard field goal as the clock expired



# TITANS SPECIALISTS

PUNTERS								
No.	Name	Ht	Wt	Exp	College			
6	Kern, Brett	6-2	214	13	Toledo			
KICKERS								
No.	Name	Ht	Wt	Exp	College			
3	Gostkowski, Stephen	6-1	215	15	Memphis			
LON	IG SNAPPERS							
No.	Name	Ht	Wt	Exp	College			
48	Brinkley, Beau	6-4	260	9	Missouri			



# #48 = LS BEAU BRINKLEY

#### 6-4, 260, 9th Year, Missouri <u>Click for complete bio</u>

Long snapper **Beau Brinkley** is in his ninth NFL season in 2020. He was signed by the Titans as an undrafted free agent on May 4, 2012.

In his first eight seasons, Brinkley never missed a game and handled all of the team's long snapping duties in that time period.



In 2019, he registered three special teams

tackles while helping punter **Brett Kern** earn his third consecutive Pro Bowl appearance. Kern also was named first-team Associated Press All-Pro.

In 2018, Brinkley posted five special teams tackles and helped Kern get to his second consecutive Pro Bowl. Kicker **Ryan Succop** convert 26 of his 30 field goal attempts.

In 2017, Brinkley's efforts helped punter Kern earn Pro Bowl and second-team Associated Press All-Pro honors while setting new franchise records for gross punting and net punting average.

In 2016, Brinkley helped Succop make 22 of his 24 field goal attempts, with the only misses coming from 51 and 58 yards. Succop's 91.7 percent rate ranked third in the NFL in 2016 behind only **Justin Tucker** (97.4) and **Matt Bryant** (91.9).

In 2014, he Brinkley tied for third on the team with a career-high 10 special teams tackles.

The Kearney, Mo., native spent four seasons as Missouri's long snapper after joining the team as a preferred walk-on. Appeared in 50 career games during his time at Missouri.

ROSTERS

TennesseeTitans.com/Media

### Brinkley's Career <u>Regular Season</u> Statistics:

				SpT	
Year	Team	GP	GS	Tackles	
2012	Ten	16	0	6	
2013	Ten	16	0	6	
2014	Ten	16	0	10	
2015	Ten	16	0	7	
2016	Ten	16	0	6	
2017	Ten	16	0	2	
2018	Ten	16	0	5	
2019	Ten	16	0	3	
2020	Ten	6	0	0	
NFL TO	otals	134	0	45	
	2012 2013 2014 2015 2016 2017 2018 2019 2020	2012         Ten           2013         Ten           2014         Ten           2015         Ten           2016         Ten           2017         Ten           2018         Ten           2019         Ten	2012         Ten         16           2013         Ten         16           2014         Ten         16           2015         Ten         16           2016         Ten         16           2017         Ten         16           2018         Ten         16           2019         Ten         16           2020         Ten         6	2012       Ten       16       0         2013       Ten       16       0         2014       Ten       16       0         2015       Ten       16       0         2016       Ten       16       0         2017       Ten       16       0         2018       Ten       16       0         2019       Ten       16       0         2020       Ten       6       0	YearTeamGPGSTackles2012Ten16062013Ten16062014Ten160102015Ten16072016Ten16062017Ten16022018Ten16052019Ten16032020Ten600

Brinkl	ley's Care	er <u>Post</u>	<u>season</u>	Statistics:
				SpT
Year	Team	GP	GS	Tackles

eam	GP	GS	Tackles
en	2	0	1
en	3	0	1
	5	0	2
	eam en en	en 2 en 3	en 2 0 en 3 0

### #3 • K STEPHEN GOSTKOWSKI

#### 6-1, 215, 15th Year, Memphis *Click for complete bio*

Kicker **Stephen Gostkowski** (pronounced gost-COW-ski) is in his 15th NFL season and his first campaign with the Titans in 2020. He was signed by the Titans as a free agent on Sept. 3, 2020.



After entering the NFL as a fourth-round pick by the New England Patriots in 2006, he spent the next 14 years with the club, earning four Pro Bowl

selections (2008, 2013-15) and three Super Bowl championships (2014, 2016, 2018). He became the franchise's leading scorer with 1,775 career points over 204 games.

In his first 14 seasons, he made 374 of his 428 field goal attempts. At the end of the 2019 season, his 87.4 percent success rate on field goals made him the fifth-most accurate kicker in NFL history.

Gostkowski also scored 205 points in the postseason for the Patriots to rank second in NFL history in playoff scoring.

One of his finest statistical seasons came in 2017, when he scored 156 points, made 37 of 40 field goal attempts and made a career-long 62-yard field goal.

In 2019, he was limited to four games before being placed on injured reserve. He made seven of his eight field goal attempts in his final season in New England.

Gostkowski finished his collegiate career at the University of Memphis ranked 13th in NCAA Division 1-A history with 369 points and ranked 14th with 70 career field goals. He also played baseball at Memphis.

#### 2020 Notes:

> At Denver (9/14), made his debut in a Titans uniform on Monday Night Football and connected on the game-winning 25-yard field goal with 17 seconds remaining in the fourth quarter. It was his 10th career gamewinning field goal (ninth in the regular season).

➤ Against Jacksonville (9/20), made a 51-yard field goal as time expired in the second quarter and the game-winning 49-yard field goal with 1 minute and 36 seconds remaining in the fourth quarter. He added three extra points on four attempts. He hit a game-winning field goal for the second consecutive week, marking the second time in his career he made a game-winner in back-to-back games (Nov. 24-Dec. 1, 2013). His kick to beat the Jaguars was his 11th career game-winning field goal (10th in the regular season). He became the first kicker since Adam Vinatieri with New England in 1999 to make a game-winning field goal in the final two minutes of regulation in each of his team's first two games of a season.

➤ At Minnesota (9/27), set a career high with six total field goals, including the game-winning field goal from 55 yards with 1 minute and 44 seconds remaining in the fourth quarter. In his 15-year career, he previously made five total field goals on two occasions, most recently against Kansas City on Oct. 14, 2018. In addition to his game-winner, he also connected on field goals of 39 and 31 yards in the first quarter, 30 yards in the second quarter, 51 yards in the third quarter and 54 yards in the fourth quarter. His 55-yard field goal tied for the fourth-longest field goal in franchise history and

the second-longest game-winning field goal in team annals behind Rob Bironas' 60-yarder to beat Indianapolis on Dec. 3, 2006. His 54-yarder at Minnesota ranked as the eighth-longest field goal in team annals. He became the second player in franchise history to make at least six field goals in a game. The other is Rob Bironas, who set the team and NFL record with eight field goals at Houston on Oct. 21, 2007. Gostkowski became the first player in franchise history to record game-winning field goals in three consecutive games, as well as the first NFL player since the 1970 merger to kick a game-winning field goal in the final two minutes of regulation in each of his team's first three games of the season. He hit three field goals of at least 50 yards in distance for the first time in his career and was the first NFL player since Baltimore's Justin Tucker on Nov. 27, 2016 (vs. Cincinnati) to accomplish the feat. He extended his streak to a career-best 28 consecutive games with at least one field goal, which tied for the fifth-longest streak in NFL history (Jim Turner, 1970-72; Chip Lohmiller, 1988-90). He tied his career high with 19 total points in the contest. He was named AFC Offensive Player of the Week.

> Named AFC Offensive Player of the Month for September. It was his fifth career AFC Special Teams Player of the Month award.

> Against Buffalo (10/13), made all six extra point attempts.

> Against Houston (10/18), made all four extra point attempts, had a 27yard field goal blocked, and missed from 37 yards.

> Against Pittsburgh (10/25), made one of two field goal attempts, including a successful field goal from 51 yards. He also made all three extra point attempts.

#### Gostkowski's Career Regular Season Statistics:

Year	Team		FGM	FGA	Pct	Lg	ХРМ	XPA	Pts
2006	NE	16	20	26	76.9	52	43	44	103
2007	NE	16	21	24	87.5	45	74	74	137
2008	NE	16	36	40	90.0	50	40	40	148
2009	NE	16	26	31	83.9	53	47	47	125
2010	NE	8	10	13	76.9	43	26	26	56
2011	NE	16	28	33	84.8	50	59	59	143
2012	NE	16	29	35	82.9	53	66	66	153
2013	NE	16	38	41	92.7	54	44	44	158
2014	NE	16	35	37	94.6	53	51	51	156
2015	NE	16	33	36	91.7	57	52	52	151
2016	NE	16	27	32	84.4	53	46	49	127
2017	NE	16	37	40	92.5	62	45	47	156
2018	NE	16	27	32	84.4	52	49	50	130
2019	NE	4	7	8	87.5	41	11	15	32
2020	Ten	6	10	16	62.5	55	18	20	48
NFL T	otals	210	384	444	86.5	62	671	684	1,823

#### Gostkowski's Career Postseason Statistics:

Year	Team	GP	FGM	FGA	Pct	Lg	XPM	XPA	Pts
2006	NE	3	8	8	100.0	50	9	9	33
2007	NE	3	1	2	50.0	35	9	9	12
2009	NE	1	0	1	0.0	0	2	2	2
2011	NE	3	5	5	100.0	35	10	10	25
2012	NE	2	4	4	100.0	38	6	6	18
2013	NE	2	1	1	100.0	47	6	6	9
2014	NE	3	1	1	100.0	21	15	15	18
2015	NE	2	4	4	100.0	46	3	4	15
2016	NE	3	7	7	100.0	47	7	9	28
2017	NE	3	3	5	60.0	45	11	12	20
2018	NE	3	5	6	83.3	47	10	10	25
2019	NE			Ir	njured R	eserve			
Playo	ff Totals	s 28	39	44	88.6	50	88	92	205



GAME PREVIEW



### Gostkowski's Regular Season Single-Game Highs:

Field Goals Made - 6 at Minnesota (9/27/20) Field Goal Attempts - 6 (Twice, last at Minnesota, 9/27/20) Longest Field Goal - 62 at Oakland (11/19/17) PATs Made - 8 (Three times, last vs. Indianapolis, 11/18/12) PATs Attempted - 8 (Three times, last vs. Indianapolis, 11/18/12) Points - 19 (Three times, last at Minnesota, 9/27/20)

#### Gostkowski's Playoff Single-Game Highs:

Field Goals Made - 3 (Four times, last vs. Pittsburgh, 1/22/17) Field Goals Attempts - 3 (Six times, last vs. L.A. Rams in Super Bowl, 2/3/19)

Longest Field Goal - 50 at San Diego (1/14/07) PATs Made - 6 (Twice, last vs. Indianapolis, 1/18/15) PATs Attempted - 6 (Twice, last vs. Indianapolis, 1/18/15) Points - 13 vs. N.Y. Jets (1/07/07)

# NFL ALL-TIME LEADERS

Stephen Gostkowski ranks 12th in NFL history in career scoring. He is the only active kicker in the NFL's top 15 all-time leading scorers.

#### Most points in NFL history:

Play	/er	Career Points
1.	Adam Vinatieri	2,673
2.	Morten Andersen	2,544
3.	Gary Anderson	2,434
4.	Jason Hanson	2,150
5.	John Carney	2,062
6.	Matt Stover	2,004
7.	George Blanda	2,000
8.	Jason Elam	1,983
9.	John Kasay	1,970
10.	Sebastian Janikowski	1,913
11.	Phil Dawson	1,847
12.	Stephen Gostkowski	1,823
13.	Matt Bryant	1,758
14.	Norm Johnson	1,736
15.	David Akers	1,721

Additionally, Gostkowski is tied for 14th place in NFL history in career field goals. He is second among active players behind Robbie Gould.

#### Most field goals in NFL history:

Play	/er	Career Field Goals
1.	Adam Vinatieri	599
2.	Morten Andersen	565
3.	Gary Anderson	538
4.	Jason Hanson	495
5.	John Carney	476
6.	Matt Stover	471
7.	John Kasay	461
8.	Phil Dawson	441
9.	Jason Elam	436
	Sebastian Janikowsk	i 436
11.	Matt Bryant	397
12.	Robbie Gould	391
13.	David Akers	386
14.	Stephen Gostkows	ci 384
15.	Nick Lowery	383



Week 8: Titans vs. Bengals



GAME PREVIEW

**TEAM NOTES** 

During his career, Gostkowski has made 86.5 percent of his field goal attempts, a rate that ranks ninth in NFL history.

#### Most accurate field goal kickers in NFL history (min. 50 attempts):

Play	/er	FG Made	FG Att	Pct
1.	Justin Tucker	278	306	90.8
2.	Harrison Butker	109	121	90.1
3.	Josh Lambo	126	142	88.7
4.	Wil Lutz	130	147	88.4
5.	Chris Boswell	136	155	87.7
6.	Dan Bailey	240	276	87.0
7.	Robbie Gould	391	450	86.9
8.	Kai Forbath	131	151	86.8
9.	Stephen Gostkowski	384	444	86.5
	Mike Vanderjagt	230	266	86.5

# **GOSTKOWSKI'S GAME-WINNING** FIELD GOALS

A game-winning field goal is defined as one that was the final score of the game and gave the kicker's team the lead at any time in the fourth quarter or overtime.

			FG	Time		Final
Date	Team	Орр	Distance	Left	Quarter	Score
9/27/20	Ten	@ Min	55	1:44	4th	31-30
9/20/20	Ten	Jax	49	1:36	4th	33-30
9/14/20	Ten	@ Den	25	0:17	4th	16-14
10/14/18	NE	КС	28	0:03	4th	43-40
9/11/16	NE	@ Ari	32	3:44	4th	23-21
11/15/15	NE	@ NYG	54	0:01	4th	27-26
12/1/13	NE	🥘 Hou	53	3:12	4th	34-31
11/24/13	NE	Den	31	1:56	ОТ	34-31
9/8/13	NE	@ Buf	35	0:05	4th	23-21
10/21/12	NE	NYJ	48	11:02	ОТ	29-26
10/17/10	NE	Bal	35	1:56	ОТ	23-20
1/14/07*	NE	@ SD	31	1:10	4th	24-21

\* Playoffs

# #6 • P BRETT KERN

6-2, 214, 13th Year, Toledo <u>Click for complete bio</u>

Punter **Brett Kern** is in his 13th NFL season and his 11th full campaign with the Titans in 2019. He was claimed off waivers by the Titans during the 2009 season.

During his time in Tennessee, Kern has placed his name at the top of most of the franchise's leaderboards at his position. At the end of the 2019

campaign, he ranked as the team's all-time career leader in gross punting average (45.9 yards), net punting average (40.8) and punts placed inside the 20 (333). He punted 839 times in a Titans uniform from 2009–2019, second all-time for the franchise behind **Craig Hentrich's** 861 punts. Kern owns the top eight net punting seasons in franchise history and six of the team's top eight gross punting seasons.

In 2019, Kern was named to the Pro Bowl for the third consecutive season, and he earned first-team Associated Press All-Pro honors for the first time in his career. His 37 punts inside the 20 led the NFL, and his 43.1-yard net average ranked second in team history.

At the end of the 2019 campaign, Kern's 170 consecutive games played (regular season) ranked second in team history behind only **Bruce Matthews** (232). Kern's 170 career games ranked sixth in franchise annals and were the most in the organization's "Titans era" (1999–2019).

In 2018, his 47.1-yard gross average ranked fifth in team history, and his 41.7-yard net average ranked second in team annals. He set a franchise record and recorded a career high with 39 of his 74 punts inside the 20-yard line. He finished the season with a career-long streak of 16 consecutive punts placed inside the 20, including every punt in the final three games of the season.

In 2017, Kern had arguably one of the best seasons by a punter in NFL history and was named to his first career Pro Bowl in addition to earning second-team Associated Press All-Pro honors. He punted 75 times for 3,728 yards with 28 punts placed inside the 20-yard line. His 44.6-yard net average broke his own team record and finished second in NFL history behind only **Johnny Hekker's** 46.0-yard net average in 2016. Kern's 49.7-yard gross average also broke his team mark and finished eighth in NFL history.

In 2015, Kern continued his annual assault on the team's all-time punting records and accomplished a first-of-its-kind NFL feat, becoming the first punter in league history to record 80 or more punts, a net average of 40 yards, and one or zero touchbacks in a single season. His season totals included 88 punts (tied for fifth place in franchise history), a 47.4-yard gross average (second in franchise history), a 40.3 net average (third in franchise history) and only one touchback (career low).

In 2014, Kern launched a career-high 88 total punts for a gross average of 46.8 yards and a net average of 40.8 yards, which broke his own single-season team record (40.4-yard net average in 2012).

Kern produced one of the best punting seasons in team history in 2012. He set then-franchise records with a gross punting average of 47.6 yards and a net punting average of 40.4 yards (he later broke both marks).

Kern was claimed by the Titans off waivers from the Denver Broncos on Oct. 27, 2009. He spent the entire 2008 season and the first six games of 2009 campaign in Denver, totaling 73 punts and a 46.5-yard average in 22 games with the Broncos.

In 2008, Kern ranked fifth in the league with a 46.7-yard punting average that marked the third-best season total by a Bronco in club history. At the time, his punting average was the best in NFL history by a rookie. He was named to the All-Rookie team by Pro Football Weekly/PFWA and The *Sporting News*.

The Grand Island, N.Y., native was originally signed by the Broncos as a rookie free agent on April 28, 2008, following four seasons at the University of Toledo.

#### 2020 Notes:

At Denver (9/14), punted four times for a 51.0-yard gross average and a 47.0-yard net average with two punts inside the 20, including a long punt of 66 yards to help pin the Broncos inside their 10-yard line in the second quarter. He became the seventh player in franchise history to play in 12 seasons with the organization, joining Bruce Matthews (1983–2001), Elvin Bethea (1968–1983), Brad Hopkins (1993–2005), Gregg Bingham (1973– 1983), Mike Munchak (1982–1993) and Craig Hentrich (1998–2009). Kern became the first to accomplish the feat exclusively in the "Titans era" (1999-present).

> Against Jacksonville (9/20), averaged 40.7 yards on three punts with all three punts placed inside the 20. He pinned the Jaguars on their own six-yard line with a 34-yard punt in the second quarter.

> At Minnesota (9/27), averaged 47.7 yards on three punts (41.0 net) with one punt inside the 20. He tied Gregg Bingham (1973-84) for fifth place on the franchise games played list with his 173rd game.

> Against Buffalo (10/13), passed Gregg Bingham (173 games) for fifth place on the franchise's career games played list by playing in his 174th game with the Titans. He averaged 42.7 yards (43.0 net) on three punts with all three punts placed inside the 20. He helped pin the Bills on their own nine-yard line with a 55-yard punt in the first quarter, and he pinned the Bills on their own three-yard line with a 41-yard punt in the third quarter.

> Against Houston (10/18), recorded only one punt (54 yards) in a game for only the sixth time in his career and for the first time since Nov. 5, 2018 at Dallas.

Against Pittsburgh (10/25), established a new franchise record and a career high with a gross punting average of 60.5 yards (minimum requirement of four punts). His four punts went, in order, for 63 yards, 59 yards, 61 yards and 59 yards. He eclipsed the old franchise record of 59.2 yards set by Greg Montgomery against Buffalo on Dec. 27, 1992. Kern's net average against Pittsburgh was 39.8 yards with one punt inside the 20. His 60.5-yard gross average ranked third in the NFL since 1970, trailing only Andy Lee's 63.0-yard average for Carolina at Denver on Sept. 8, 2016 and Kansas City's Tommy Townsend against New England on Oct. 5, 2020.

#### Kern's Career Regular Season Statistics:

Year	Team	ĞΡ	No	Blk	Yds	Avg	Lg	тв	In20	Net
2008	Den	16	46	0	2,150	46.7	64	4	13	37.8
2009	Den/Ten	16	64	0	2,910	45.5	67	10	27	38.5
2010	Ten	16	77	0	3,302	42.9	68	4	24	39.1
2011	Ten	16	86	0	3,747	43.6	64	7	31	39.4
2012	Ten	16	81	2	3,855	47.6	71	5	30	40.4
2013	Ten	16	78	1	3,386	43.4	63	2	32	39.7
2014	Ten	16	88	1	4,118	46.8	79	7	28	40.8
2015	Ten	16	88	0	4,175	47.4	61	1	34	40.3
2016	Ten	16	77	0	3,402	44.2	71	4	32	38.6
2017	Ten	16	75	0	3,728	49.7	74	5	28	44.6
2018	Ten	16	74	1	3,483	47.1	62	3	39	41.7
2019	Ten	16	78	0	3,672	47.1	70	2	37	43.1
2020	Ten	6	18	0	893	49.6	66	1	10	43.1
Totals		198	930	5	42,821	46.0	79	55	365	40.5

#### Kern's Career Postseason Statistics:

Year	Team	GP	No	Blk	Yds	Avg	Lg	ΤВ	In20	Net
2017	Ten	2	10	0	447	44.7	62	0	4	41.2
2019	Ten	3	15	0	729	48.6	63	4	6	41.3
Totals		5	25	0	1,176	47.0	63	4	10	41.2

#### Kern's Regular Season Single-Game Highs:

**Punts -** 10 (Twice, last at Miami, 10/8/17) **Gross Avg.** - 60.5 vs. Pittsburgh (10/25/20) **Net Avg.** - 50.2 at Miami (10/8/17) **Long Punt -** 79 vs. Indianapolis (12/28/14) **In20 -** 8 at Denver (10/14/19)







#### Kern's Playoff Single-Game Highs:

Punts - 6 (Twice, last at Baltimore, 1/11/20) Gross Avg. - 52.5 at Baltimore (1/11/20) Net Avg. - 44.0 (three punts) at Kansas City (1/19/20) Long Punt - 63 at Baltimore (1/11/20) In20 - 4 at New England (1/4/20)

# FRANCHISE CAREER PUNTING LEADERS

**Brett Kern** is the all-time career leader in Titans/Oilers history in both gross punting average and net punting average. He ranks second in team annals in career punts, behind only **Craig Hentrich** (861).

# Highest career gross punting average, franchise history (minimum 250 punts):

Pla	yer	Years	Gross Avg.
1.	Brett Kern	2009-2020	46.0
2.	Greg Montgomery	1988-1993	43.6
3.	Craig Hentrich	1998-2009	42.9
4.	Jim Norton	1960-1968	42.1
5.	Cliff Parsley	1977-1982	39.8
6.	Dan Pastorini	1971-1979	39.7

Highest career <u>net</u> punting average, franchise history (since 1976, minimum 250 punts):

Player		Years	Net Avg.
1.	Brett Kern	2009-2020	40.8
2.	Craig Hentrich	1998-2009	37.2
3.	Greg Montgomery	1988-1993	36.6
4.	Cliff Parsley	1977-1982	32.3

#### Most career punts, franchise history:

Pla	yer	Years	Punts
1.	Craig Hentrich	1998-2009	861
2.	Brett Kern	2009-2020	857
3.	Jim Norton	1960-1968	522

# 2019 NFL PUNTING LEADERS

Titans punter **Brett Kern** ranks near the top of the NFL in gross punting average and net punting average in 2019.

He also is at the top of the NFL in total punts placed inside the 20.

### Highest gross punting average in 2019:

Player		Team	Gross Average
1.	Tress Way	Washington Redskins	49.6
2.	Andy Lee	Arizona Cardinals	47.8
3.	Johnny Hekker	Los Angeles Rams	47.4
4.	Brett Kern	Tennessee Titans	47.1
5.	Ty Long	Los Angeles Chargers	47.0
6.	Logan Cooke	Jacksonville Jaguars	46.8
7.	Bryan Anger	Houston Texans	46.5
8.	Cameron Johnston	Philadelphia Eagles	46.4
9.	Jamie Gillan	Cleveland Browns	46.2
	Thomas Morstead	New Orleans Saints	46.2

#### Highest net punting average in 2019:

Play	/er	Team	Net Average
1.	Logan Cooke	Jacksonville Jaguars	44.5
	Bryan Anger	Houston Texans	44.5
3.	Tress Way	Washington Redskins	44.1
4.	Brett Kern	Tennessee Titans	43.1
	Thomas Morstead	New Orleans Saints	43.1
6.	Britton Colquitt	Minnesota Vikings	42.6
7.	Johnny Hekker	Los Angeles Rams	42.4
8.	Cameron Johnston	Philadelphia Eagles	42.3
	Riley Dixon	New York Giants	42.3
10.	Kevin Huber	Cincinnati Bengals	42.1

#### Most punts placed inside the 20 in 2019:

Play	yer	Team	Inside the 20
1.	Brett Kern	Tennessee Titans	37
2.	Jake Bailey	New England Patriots	36
3.	Michael Dickson	Seattle Seahawks	34
	Corey Bojorquez	Buffalo Bills	34
5.	A.J. Cole	Oakland Raiders	33
6.	Sam Martin	Detroit Lions	31
7.	Kevin Huber	Cincinnati Bengals	30
	Tress Way	Washington Redskins	30
9.	Colby Wadman	Denver Broncos	29
	Thomas Morstead	New Orleans Saints	29
	J.K. Scott	Green Bay Packers	29
	Riley Dixon	New York Giants	29

# PERCENT INSIDE THE 20

Titans punter **Brett Kern** set a franchise record with 39 punts placed inside the opponent's 20-yard line in 2018. He ranked second in the NFL in the category, but he led the NFL for the highest percentage of his punts placed inside the 20 at 52.7 percent (39 of 74).

Kern finished the season with a career-long streak of 16 consecutive punts placed inside the 20, including every punt in the final three games of the season.

His 52.7 percent of punts placed inside the 20 was the highest percentage for the franchise from 1991–2018.

### Highest percentage of punts placed inside the 20 in 2018:

Play	yer	Team	Punt	In20	Pct In20	
1.	Brett Kern	Tennessee	74	39	52.7	
2.	Tress Way	Washington	79	41	51.9	
3.	Corey Bojorquez	Buffalo	45	22	48.9	
4.	Johnny Hekker	L.A. Rams	43	21	48.8	
5.	Trevor Daniel	Houston	74	36	48.6	
6.	Dustin Colquitt	Kansas City	45	21	46.7	
7.	Pat O'Donnell	Chicago	62	28	45.2	
8.	Sam Koch	Baltimore	60	27	45.0	
9.	Jordan Berry	Pittsburgh	63	28	44.4	
10.	Sam Martin	Detroit	74	32	43.2	

# NET AVERAGE IN A SEASON, TEAM HISTORY

Titans punter **Brett Kern** owns the top eight net punting seasons in franchise history and nine of the team's top 11 net punting seasons.

In 2017, he shattered his own franchise record (40.76 net average in 2014) by averaging 44.56 net yards on 75 punts.

He initially set the club mark for the first time in 2011 with a 39.37-yard net average, eclipsing **Craig Hentrich's** 1998 net average of 39.22 yards.

#### Highest single-season net punting average, franchise history:

Play	/er	Year	Net Average
1.	Brett Kern	2017	44.56
2.	Brett Kern	2019	43.12
3.	Brett Kern	2018	41.69
4.	Brett Kern	2014	40.76
5.	Brett Kern	2012	40.36
6.	Brett Kern	2015	40.34
7.	Brett Kern	2013	39.70
8.	Brett Kern	2011	39.37
9.	Craig Hentrich	1998	39.22
10.	Greg Montgomery	1993	39.13
11.	Brett Kern	2010	39.06

# SINGLE-SEASON GROSS AVG, TEAM HISTORY

**Brett Kern's** 2017 gross punting average (49.71) broke his own franchise record. He initially set the franchise mark in 2012 by surpassing **Craig Hentrich's** 47.22-yard gross average from 1998.

#### Highest single-season gross punting average, franchise history:

Play	/er	Year	Gross Average
1.	Brett Kern	2017	49.71
2.	Brett Kern	2012	47.59
3.	Brett Kern	2015	47.44
4.	Craig Hentrich	1998	47.22
5.	Brett Kern	2019	47.08
6.	Brett Kern	2018	47.07
7.	Greg Montgomery	1992	46.92
8.	Brett Kern	2014	46.80
9.	Greg Montgomery	1993	45.59
10.	Reggie Roby	1996	44.37

# SINGLE-SEASON NET AVG, NFL HISTORY

**Brett Kern** led the NFL with a 44.6-yard net punting average in 2017. His average ranked second in NFL history. The only better single-season net punting average in NFL history was Rams punter **Johnny Hekker's** 46.0-yard net average in 2016.

Highest single-season net punting average, NFL history (through 2018):

Pla	yer	Year	Team	Net Average
1.	Johnny Hekker	2016	LAR	46.0
2.	Brett Kern	2017	Ten	44.6
3.	Johnny Hekker	2017	LAR	44.3
4.	Johnny Hekker	2013	StL	44.2
	Sam Martin	2016	Det	44.2
6.	Andy Lee	2011	SF	44.0
7.	Shane Lechler	2009	Oak	43.9
8.	Johnny Hekker	2015	StL	43.7
9.	Sam Koch	2014	Bal	43.3
10.	(two tied)			43.2

10.

# SINGLE-SEASON GROSS AVG, NFL HISTORY

Titans punter **Brett Kern** led the NFL with a 49.7-yard gross punting average in 2017. His average ranked eighth in NFL history and was the highest of any player since 2012.

Highest single-season gross punting average, NFL history (through 2018):

Play	/er	Year	Team	Gross Average
1.	Sammy Baugh	1940	Was	51.4
2.	Shane Lechler	2009	Oak	51.1
3.	Andy Lee	2011	SF	50.9
4.	Shane Lechler	2011	Oak	50.8
5.	Brandon Fields	2012	Mia	50.2
6.	Thomas Morstead	2012	NO	50.1
7.	Donnie Jones	2008	StL	50.0
8.	Brett Kern	2017	Ten	49.7
9.	Pat McAfee	2016	Ind	49.3
10.	Shane Lechler	2007	Oak	49.1

# SINGLE-GAME GROSS AVERAGE, TEAM HISTORY

On Oct. 25, 2020 against Pittsburgh, **Brett Kern** set a new franchise record and a career high with a gross punting average of 60.5 yards (minimum requirement of four punts).

Kern has recorded seven of the franchise's top 11 single-game gross punting averages (minimum four punts).

#### Highest single-game gross punting average, since 1976 (min. 4 punts):

Play	ver	Date	Орр	Punts	Gross Avg
1.	Brett Kern	10/25/20	Pittsburgh	4	60.5
2.	Greg Montgomery	12/27/92	Buffalo	5	59.2
3.	Greg Montgomery	09/19/93	San Diego	5	57.6
4.	Craig Hentrich	11/04/01	Jacksonville	4	57.5
5.	Brett Kern	09/24/17	Seattle	6	56.8
6.	Brett Kern	11/12/17	Cincinnati	6	56.5
7.	Craig Hentrich	11/15/98	Pittsburgh	4	55.3
8.	Brett Kern	10/08/17	Miami	10	54.9
9.	Brett Kern	12/28/14	Indianapolis	7	54.7
10.	Brett Kern	12/20/15	New England	5	54.4
11.	Brett Kern	01/03/10	Seattle	4	53.5

### SINGLE-GAME NET AVERAGE, TEAM HISTORY

On Oct. 8, 2017 at Miami, **Brett Kern** punted 10 times for 549 yards with no blocks and no touchbacks, averaging 54.9 yards per attempt. The Dolphins returned seven of the punts for 47 total yards. Kern's net punting average of 50.2 set a career high and set the franchise's single-game record, topping **Greg Montgomery's** previous mark of a 49.8-yard net average against the San Diego Chargers on Sept. 19, 1993 (statistic tracked since 1976).

In doing so, Kern became the first NFL player to punt at least 10 times and finish a game with a net punting average of at least 50 yards.

Kern has recorded nine of the franchise's top 12 net punting performances.

#### Highest single-game net punting average, since 1976 (min. 4 punts):

Play	/er	Date	Орр	Punt	Gross Avg	тв	In20	Net Avg
1.	Brett Kern	10/8/17	Mia	10	54.9	0	4	50.2
2.	Brett Kern	11/10/19	KC	4	51.0	0	2	49.8
3.	Greg Montgomery	9/19/93	SD	5	57.6	1	0	49.8
4.	Greg Montgomery	12/27/92	Buf	5	59.2	1	2	49.4
5.	Brett Kern	10/6/19	Buf	6	49.7	0	1	49.3
6.	Brett Kern	11/25/12	Jax	4	50.3	0	1	49.0
7.	Brett Kern	11/9/14	Bal	8	51.8	0	0	48.8
8.	Brett Kern	10/26/14	Hou	6	51.7	0	2	48.7
9.	Brett Kern	9/16/12	SD	7	51.6	1	3	48.6
10.	Craig Hentrich	11/4/01	Jac	4	57.5	0	2	48.5
11.	Brett Kern	10/1/17	Hou	5	49.2	0	1	48.4
12.	Brett Kern	9/24/17	Sea	6	56.8	1	2	48.2



TEAM NOTES

AYER NOTES

MEDIA

# 2017 NFL PUNTING LEADERS

Titans punter **Brett Kern** finished in first place on the 2017 NFL leaderboard in gross punting average and net punting average.

### Highest gross punting average in 2017:

Play	/er	Team	Gross Average
1.	Brett Kern	Tennessee	49.7
2.	Shane Lechler	Houston	49.0
3.	Drew Kaser	LA Chargers	48.1
4.	Johnny Hekker	LA Rams	47.9
5.	Britton Colquitt	Cleveland	47.6
6.	Marquette King	Oakland	47.4
7.	Andy Lee	Arizona	47.3
8.	Thomas Morstead	New Orleans	47.0
	Pat O'Donnell	Chicago	47.0
10.	Kevin Huber	Cincinnati	46.6

### Highest net punting average in 2017:

Play	/er	Team	Net Average
1.	Brett Kern	Tennessee	44.6
2.	Johnny Hekker	LA Rams	44.3
3.	Marquette King	Oakland	42.7
4.	Rigoberto Sanchez	Indianapolis	42.6
5.	Michael Palardy	Carolina	42.4
6.	Thomas Morstead	New Orleans	42.2
7.	Justin Vogel	Green Bay	41.6
8.	Chris Jones	Dallas	41.4
9.	Drew Kaser	LA Chargers	41.3
	Shane Lechler	Houston	41.3

# MOST CONSECUTIVE GAMES, TEAM HISTORY

Titans punter **Brett Kern** began the 2020 regular season with 170 consecutive games played in a Titans uniform. His streak currently ranks second in franchise history, behind only Hall of Fame offensive lineman **Bruce Matthews** (232).

Most consecutive games played in franchise history (regular season):

Play	/er	Position	Years	Consec. Games
1.	Bruce Matthews	OL	1987–2001	232
2.	Brett Kern	Р	2009–2020	176
3.	Robert Brazile	LB	1975–1984	147
4.	Craig Hentrich	Ρ	1998–2007	146
5.	Rob Bironas	K	2005–2013	144
6.	Keith Bulluck	LB	2000–2009	135
	Elvin Bethea	DE	1968–1977	135
8.	Beau Brinkley	LS	2012-2020	134
	Gregg Bingham	LB	1973–1981	134
10.	Eddie George	RB	1996–2003	128





# TITANS PRACTICE SQUAD

No.	Name	Pos	Ht	Wt	Ехр	College
56	Bates, Daren	LB	5-11	225	8	Auburn
13	Batson, Cameron	WR	5-8	175	3	Texas Tech
39	Borders, Breon	CB	6-0	189	2	Duke
45	Foreman, D'Onta	RB	6-1	236	3	Texas
83	Hesse, Parker	TE	6-3	261	1	lowa
16	Hollister, Cody	WR	6-4	216	3	Arkansas
89	Hudson, Tommy *	TE	6-3	255	R	Arizona State
66	Kemp, Brandon	Т	6-6	317	R	Valdosta State
7	McCann, Tucker	K	6-0	218	R	Missouri
36	Orr, Kareem	CB	5-11	195	1	Chattanooga
47	Overton, Matt	LS	6-1	243	8	Western Washington
72	Quessenberry, David	IOL	6-5	310	2	San Jose State
57	Ray, Wyatt	OLB	6-3	255	1	Boston College
80	Rogers, Chester	WR	6-0	184	5	Grambling State
4	Siemian, Trevor	QB	6-3	220	6	Northwestern
59	Skipper, Tuzar	OLB	6-3	246	2	Toledo
78	Tart, Teair	DT	6-2	304	R	Florida International

\* Practice Squad/Suspended

GAME PREVIEW

TEAM NOTES

# TITANS PRACTICE SQUAD CAPSULES

# 56 - LB DAREN BATES

5-11, 225, 8th Year, Auburn

Spent the 2017-19 seasons on the Titans active roster. Appeared in 45 games and totaled 37 special teams tackles for Tennessee.

> In 2018, Bates was a team captain (special teams) for the first time and tallied 10 special teams tackles.

> In 2017, Bates set a career high and ranked second on the team with 16 special teams tackles.

> For the My Cause, My Cleats campaign, Bates has worn specially designed cleats featuring the words "American Heart Association" to raise awareness for the organization's life-saving mission. His mother, Weslynn Bates, was a heart transplant recipient. She passed away in 2015 at the age of 56.

### 13 - WR CAMERON BATSON

5-8, 175, 3rd Year, Texas Tech

> Signed with the Titans as an undrafted free agent following the 2018 NFL Draft and made the 53-man roster out of training camp. Appeared in 11 games with two starts at wide receiver and posted eight catches for 82 yards as a rookie.

> Batson was roommates with Kansas City Chiefs quarterback Patrick Mahomes at Texas Tech.

He was the valedictorian of his class at Millwood (Okla.) High School. 2020 Notes:

> Against Jacksonville (9/20), returned to the lineup for the first time since 2018 and snared two passes for 26 yards. Rushed once for 11 yards on a jet sweep.

Placed on reserve/practice squad COVID-19 on Oct. 2 and removed from the list on Oct. 14, 2020.

#### 39 - CB BREON BORDERS

#### 6-0, 189, 2nd Year, Duke

Signed by the Titans to the team's practice squad during Week 3 of 2020.
 Originally signed with the Oakland Raiders as an undrafted free agent following the 2017 NFL Draft. Has also spent time with the Buffalo Bills, Houston Texans, Jacksonville Jaguars, Washington Football Team, Pittsburgh Steelers and Miami Dolphins.

In 2019, saw action in 12 games with one start, including 11 contests and one start for Jacksonville and one game for Washington. Recorded seven tackles and one fumble recovery.

> In 2018, played in one game for Jacksonville.

MEDIA

ROSTERS

# TITANS PRACTICE SQUAD CAPSULES

> A three-year starter for Duke, Borders played in 49 games with 35 starts over four seasons (2013-16). He finished his career ranked third in passes defensed (46) and tied for sixth in interceptions (12) in program history. 2020 Notes:

> Placed on reserve/practice squad COVID-19 on Oct. 8 and removed from the list on Oct. 20.

#### 45 - RB D'ONTA FOREMAN

6-1, 236, 3rd Year, Texas

Signed by the Titans as a free agent on Sept. 29, 2020.

> Originally entered the NFL as a third-round pick (89th overall) of the Houston Texans in the 2017 NFL Draft.

> Prior to his arrival in Tennessee, the University of Texas product appeared in 11 NFL contests with one start over two seasons (2017-18) with the Texans. He posted 326 rushing yards on 85 carries with two rushing touchdowns and added eight catches for 111 yards with a receiving score. ➢ Foreman was released by the Texans during the 2019 preseason and was claimed off waivers by the Indianapolis Colts. He did not see any game action in 2019 after being waived injured by the Colts prior to the regular season.

#### **49 - TE PARKER HESSE**

#### 6-3, 261, 1st Year, Iowa

> Originally signed by the Titans as a rookie free agent on May 13, 2019 following a rookie minicamp tryout and spent the entire 2019 season on the practice squad.

> Released by the Titans prior to the 2020 season and re-signed to the practice squad on Oct. 20.

> Switch to tight end at the professional level after competing as a defensive end at lowa.

> At Iowa, appeared in 52 games with 46 starts over four seasons and totaled 182 tackles, 31 tackles for loss, 14 sacks, two interceptions, 11 passes defensed, four forced fumbles and three fumble recoveries as a Hawkeve

He is a native of LaCrosse, Wis.

His last name is pronounced "HESS-ee."

#### **16 - WR CODY HOLLISTER**

#### 6-4, 216, 3rd Year, Arkansas

Signed by the Titans as a free agent following a tryout during 2019 rookie minicamp. Appeared in five games and posted two catches for 13 yards on the season.

> Originally signed by the New England Patriots as an undrafted free agent following the 2017 NFL Draft.

> Hollister's twin brother, Jacob, was also signed by the New England Patriots along with Cody as rookie free agents in 2017. The two brothers were teammates with the Patriots for the 2017 and 2018 campaigns. Jacob was traded to the Seattle Seahawks during the 2019 offseason.

> Hollister is a talented singer/songwriter. He has used social media to post several song performances.

#### 89 - TE TOMMY HUDSON

#### 6-3, 255, Rookie, Arizona State

Signed by the Titans as an undrafted free agent following the 2020 NFL Draft.

In four seasons at Arizona State (2016-19), Hudson totaled 25 receptions for 205 yards and played primarily as a blocking tight end.

> Hudson has always wanted to be in the military and has post-football plans of joining the Navy to become a Navy SEAL. 2020 Notes:

Placed on reserve/practice squad COVID-19 on Sept. 29.

Placed on reserve/practice squad suspended on Oct. 8.

### 66 - T BRANDON KEMP

#### 6-6, 317, Rookie, Valdosta State

Signed by the Titans as an undrafted free agent following the 2020 NFL Draft.

> Appeared in 41 games with 38 starts at tackle over four seasons at Valdosta State (2016-19).

> As a senior (2019), he started all 11 games at tackle and earned D2CCA second team All-America and first-team all-conference recognition.

> As a junior (2018), recorded 11 starts at tackle and helped lead the Blazers to the first undefeated season in school history and the fourth national title in program history.

#### 7 - K TUCKER MCCANN

#### 6-0, 218, Rookie, Missouri

Signed by the Titans as an undrafted free agent following the 2020 NFL Draft.

> Appeared in 49 games over four seasons at Missouri and finished his career with 358 points which ranked second in program history. Was successful on 61 of 84 career field goals for a 72.6-percent career success rate. His 61 field goals were good for the second-most in Missouri history.

#### 36 - CB KAREEM ORR

#### 5-11, 195, 1st Year, Chattanooga

> Signed by the Titans as an undrafted free agent following the 2019 NFL Draft.

Spent 2019 on the Titans' practice squad and active roster. Appeared in two games as a rookie and collected nine tackles and a special teams stop.

> Orr is a Tennessee native, originally hailing from Chattanooga, Tenn. 2020 Notes:

> Against Buffalo (10/13), recovered Andre Roberts' fumble on a kickoff return in the fourth quarter, leading to a Titans touchdown on the ensuing possession. He added four tackles on defense.

#### 47 - LS MATT OVERTON

6-1, 243, 8th Year, Western Washington

- > Added to the Titans practice squad on Oct. 12, 2020.
- > Joined the Titans with seven years and 100 games of NFL experience with the Indianapolis Colts (2012-16) and Jacksonville Jaguars (2017-18).

> Following the 2013 season, he was selected as the long snapper for the AFC's Pro Bowl team.

> A native of Tracy, Calif., he entered the NFL as an undrafted college free agent with the Seattle Seahawks in 2007 following his collegiate career at Western Washington.

### 72 - OL DAVID QUESSENBERRY

#### 6-5, 310, 2nd Year, San Jose State

> In 2019, Quessenberry appeared in a career-high four games for the Titans and caught his first career touchdown on a one-yard catch.

First joined the Titans as a member of the practice squad in 2018.

> Quessenberry was diagnosed with non-Hodgkin's lymphoma in June 2014. He returned to Houston's practice squad in 2017 and made his NFL

debut in Week 16 of the 2017 season. > Originally drafted by the Texans in the sixth round (176th overall) of the 2013 NFL Draft.

His brother, Scott, is an offensive lineman for the Los Angeles Chargers.

#### 57 - OLB WYATT RAY

6-3, 255, 1st Year, Boston College

> Signed by the Titans during 2020 training camp.

Originally signed with the Cleveland Browns as an undrafted free agent following the 2019 NFL Draft. He has also spent time with the Houston Texans, Buffalo Bills and New York Jets.

> Ray is the grandson of the late legendary singer Nat King Cole, and is the nephew of the late Natalie Cole.

#### **80 - WR CHESTER ROGERS**

#### 6-0, 184, 5th Year, Grambling State

> Signed by the Titans during Week 3 of the 2020 season.

> Before arriving in Tennessee, Rogers gained 53 games of NFL experience, including 22 starts with the Indianapolis Colts over a four-year career. During that time he had 111 receptions for 1,221 yards and five touchdowns as a receiver, as well as a 9.2-yard career punt return average. ▶ In 2018, registered 53 receptions for 485 yards in 16 games for the Colts.

### **4 - QB TREVOR SIEMIAN**

#### 6-3, 220, 6th Year, Northwestern

- > Signed by the Titans during 2020 training camp.
- > In 2016, Siemian started 14 games for Denver, completing 289 of 486 passes for 3,401 yards with 18 touchdowns and 10 interceptions.

Siemian became the first quarterback in NFL history to throw for 300 yards, four touchdowns and zero interceptions in his first career road start when he accomplished the feat at Cincinnati (9/26/16).

# **TEAM NOTES**

MEDIA

STATISTICS

ROSTERS

Byard says his football role models are Ed Reed, Brian Dawkins and Troy Polamalu.

### OLB JADEVEON CLOWNEY (first name pronounced juh-DEV-ee-on)

> Attended South Pointe High School in Rock Hill, S.C., where he was named South Carolina's 2010 Mr. Football and lettered for the school's basketball team.

> Majored in African-American studies at South Carolina.

### LB WILL COMPTON

> Prior to his first training camp as a rookie free agent, Compton typed out five personal goals in his iPad that he wanted to accomplish over the next five years. Although he truly never imagined being able to achieve each of the goals, he checked off all the boxes. They included playing a vital role for Washington, earning a starting spot, being named a captain, reaching a specific financial goal by age 27 and doing at least three speaking engagements a year despite no prior experience.

Compton is the co-founder of the popular podcast Bussin' With The Boys with teammate Taylor Lewan. The two friends host guests on an old Monte Carlo Budweiser bus and discuss any and everything.

#### **DL JACK CRAWFORD**

Crawford was born in London, England and moved to the United States in 2005. He initially moved to the United States to pursue a career playing basketball.

> It wasn't until 2006 that Crawford joined the football team at St. Augustine Prep (N.J.), where he found immediate success. During his senior season, he emerged as a standout, being rated the No. 15 defensive end in the nation by Scout.com.

# TITANS PRACTICE SQUAD CAPSULES

> Despite just 25 career NFL starts, Siemian has posted multiple wins on both Monday Night Football and Thursday Night Football.

> Siemian was originally drafted by the Denver Broncos in the seventh round (250th overall) of the 2015 NFL Draft. He also spent time with the Minnesota Vikings and New York Jets.

### 59 - OLB TUZAR SKIPPER

### 6-3, 246, 2nd Year, Toledo

> Signed by the Titans to the practice squad during Week 2 of the 2020 season.

> Originally signed as an undrafted free agent by the Pittsburgh Steelers following the 2019 NFL Draft. Skipper has also spent time with the New York Giants.

> In 2019, appeared in six games for the Giants and totaled two tackles, 0.5 sacks and a fumble recovery as a rookie.

> His first name is pronounced "TWO-zahr."

### 78 - DT TEAIR TART

# 6-2, 304, Rookie, Florida International

Signed by the Titans as an undrafted free agent following the 2020 NFL Draft.

> Tart appeared in 23 games with 10 starts over two seasons at Florida International (2018-19), and totaled 51 tackles, 19.0 tackles for loss, 6.0 sacks, one pass defensed, five quarterback pressures and two forced fumbles.

His first name is pronounced "tee-AIR."

# TITANS TIDBITS: OFF-THE-FIELD NOTES

#### **OLB VIC BEASLEY JR.**

Beasley Jr.'s late father, Victor, played football at Auburn from 1982-1984. > Played running back in high school. During his senior year, he had 120 rushes for 828 yards and seven touchdowns. Also had seven punt returns for

a 17.3-yard average and two touchdowns. In his only kickoff return, he took it 80 yards for a touchdown.

> Beasley was named all-county and all-area as a junior and senior while playing high school and AAU basketball. He averaged a double-double for the Georgia All-Stars.

> He graduated Aug. 8, 2014, before his final season at Clemson with a degree in sociology.

#### FB/RB KHARI BLASINGAME

Blasingame enjoys playing the saxophone.

> He originally started his Vanderbilt career at linebacker before transitioning to running back as a sophomore in 2016.

> After his football career, Blasingame's goal is to become the CEO of a hospital or health care system. Once there, he wants to focus on improving health care outcomes for disadvantaged populations.

> He earned his undergraduate degree in medicine, health and society from Vanderbilt in 2017 and is working towards a master's degree in education, after playing his final collegiate season in 2018 as a graduate student.

#### **C AARON BREWER**

> The Dallas, Texas, native competed in throws for the track and field team in high school.

#### LS BEAU BRINKLEY

> Brinkley's father, Mike, was an All-American defensive end and long snapper at Missouri Valley College. He taught Beau the skill of long snapping when he was just seven years old. Beau's football idol growing up was Kansas City Chiefs long snapper Kendall Gammon.

> Brinkley raced four-wheelers in the Extreme Dirt Track Racing Series while growing up in Missouri. He traveled the country competing in both motor cross and flat track competitions and won a flat track regional title in 2005.

> As a true freshman at Missouri, he joined the team as a walk-on and improbably won the long-snapping job for both placekicks and punts in fall camp, despite his collegiate inexperience.

#### WR A.J. BROWN

Brown was selected in the 19th round of the 2016 Major League Baseball Draft by the San Diego Padres as a centerfielder and he participated in the team's extended spring training program each summer from 2016-18.

He has a dog, Bentley Juan Brown, and runs an Instagram account for him @bentleyjuan1. > During a pre-draft visit to San Francisco, Brown was able to link up and

work out with Hall of Fame NFL receiver and fellow Mississippian Jerry Rice. Rice took Brown on the horse trail at Edgewood Park in Redwood City, known as one of Rice's training sites, where the pair ran hills as part of their work out. Brown's hometown Starkville, Miss., and Rice's hometown Crawford, Miss., are a 30-minute drive apart.

### **LB JAYON BROWN**

Former Long Beach Poly and New England Patriots star Willie McGinest is a close friend of the Brown family.

Brown's younger brother, Joshua, is a defensive end at the University of Arizona, and his two older brothers also played college football. Jason played linebacker at Idaho, while Juwuan was a defensive lineman at Southern Oregon.

> He likes spending as much time as possible with his dogs, "a mutt named Lou" and a Rottweiler named Kali. He also enjoys puzzles and watching movies

#### **CB MALCOLM BUTLER**

In February 2017, the production company Narrative Capital acquired the rights to the story of Butler for a film tentatively titled "The Secondary."

Following Butler's crucial goal line interception to seal Super Bowl XLIX, Patriots quarterback Tom Brady, who received a 2015 Chevrolet Colorado as part of his Super Bowl XLIX MVP Award, requested Chevrolet award the truck directly to Butler.

> Prior to securing a rookie free agent tryout with the Patriots in 2014, Butler was operating the fryolator at a Popeye's restaurant.

Every offseason since 2015, Butler has hosted free skills and multi-sport experience camps in his hometown of Vicksburg, Miss., for 500 boys and girls in first through 12th grades.

#### S KEVIN BYARD

In July 2020, Byard was named the official spokesperson for the United Way of Greater Nashville. His first order of business was to participate in the organization's virtual Stuff the Bus school supply drive.

> In May 2020, Byard was able to accomplish a goal of helping to purchase his mother, Artina Stanley, her "forever home."

> During the 2019 offseason, Byard hosted 200-plus youngsters at the inaugural Kevin Byard Football Camp at Ensworth School. He plans to hold the camp - which was free - every year.

> The Titans had an inside track in their scouting of Byard. Titans general manager Jon Robinson received glowing reports on Byard from his friend and MTSU recruiting coordinator Steve Ellis. When Robinson was a linebackers coach at Nicholls State, Ellis was one of his pupils, and the two remained close through the years. Additionally, Patrick Callaway, college scout for the Titans, was Byard's high school teammate.

#### DB DANE CRUIKSHANK (pronounced CROOK-shank)

Growing up a Southern California fan, his most memorable college football moment was playing the Trojans in the Coliseum. Cruikshank posted 10 tackles and one interception in the contest.

Cruikshank's nickname is 'Smoove.' He wore jersey No. 2 in high school, earning the nickname '2 Smoove,' which was then shortened to Smoove.

> He lists owning his own business as a goal on his bucket list. He would one day like to open his own training facility.

### WR COREY DAVIS

> Davis' brother, Titus, played football at Central Michigan and was signed by the Chargers as a rookie free agent in 2015. Titus also spent time with the Jets. Bills and Bears.

> One of Davis' favorite quotes is "Never die easy" by Walter Payton, who used the saying as the title to his autobiography.

Davis studied special education at Western Michigan.

### **OL NATE DAVIS**

> Growing up, Davis was 'always a pretty big kid.' He played on the offensive or defensive line during Pop Warner and estimates that in the fourth grade he weighed around 200 pounds.

> Davis was invited to the 2019 Senior Bowl, which he credits for helping him during the draft process. He went head-to-head with defensive linemen from larger conferences, and as an athlete from a smaller conference, he credits his performance at the Senior Bowl for helping put his name into the conversation ahead of the draft.

> Davis' father purchased him a fishing rod as a child and would take him to the pond near their home in Ashburn, Va., to fish and relax.

> Davis is a car enthusiast who has a knack for identifying the year, make and model of a car. He lists his dream car as a Rolls-Royce.

#### DE MATT DICKERSON

> Dickerson's father, Clarence, played college football at Henderson State (Ark.).

- Dickerson has a twin sister named Megan.
- Dickerson played football for the first time as a high school freshman.

Dickerson majored in political science at UCLA.

#### G JAMIL DOUGLAS (first name pronounced juh-MILL)

> Douglas was on the New England Patriots practice squad when the team won Super Bowl LI.

> He graduated with a degree in in Criminal Justice and Criminology from Arizona State in 2013.

Played tight end/H-back as a senior in high school after primarily being featured at left tackle during the early part of his high school career. He caught three passes for 79 yards and one touchdown and carried four times for 19 yards.

#### LB NICK DZUBNAR (pronounced duh-ZOOB-nar)

> Dzubnar feels he was better at hockey than football in high school. He participated as a Junior Anaheim Duck in his youth.

> His brother-in-law is former Chargers tackle Cory Lekkerkerker.

Earned a degree in construction management from Cal Poly - San Luis ≻ Obispo.

In high school, he was the senior class president and a four-year ASB member.

#### **RB DARRYNTON EVANS**

> At the NFL Scouting Combine in February, Evans raised money and brought awareness to ECANA (Endometrial Cancer Action Network for African-Americans) by getting pledges for every inch of his vertical leap. He raised more than \$3,200 with a vertical of 37 inches.

> Evans grew up with and went to high school with San Francisco 49ers running back Raheem Mostert, Tampa Bay Buccaneers safety D'Cota Dixon and Washington linebacker Cole Holcolmb. Mostert, who led the NFC champion 49ers in rushing in 2019 and was among the first to reach out to Evans on social media during the draft, tweeting three simple words: "We built different!"

> Evans got a head start on the Titans' playbook during his final season at Appalachian State. Every year, the Mountaineer coaches' study one NFL offense and incorporate some of its principles into their own playbook. It just so happened that App State chose the Titans prior to the 2019 season.

Evans earned a grade point average of 3.34 and was tabbed the Sun Belt's

Top Scholar by Street & Smith magazine.

Evans enjoys playing video games, particularly NBA2K, Call of Duty and Madden, solving Rubik's Cubes and producing music in his spare time.

#### LB RASHAAN EVANS

> Upon being drafted by Tennessee, Evans was reunited with former Crimson Tide teammate Derrick Henry. Henry phoned Evans immediately after he was selected with the 22nd pick to congratulate him.

> At Alabama, Evans shared the field with his brother, Alex, a member of the Crimson Tide spirit squad.

> Growing up in rural Alabama, Evans would chase wild horses to work on improving his speed and athleticism.

> Evans' father, Alan, was a star running back at Auburn. Evans' mother, Chenavis, received four degrees from Auburn, including her doctorate. Evans' older sister was a cheerleader at Auburn, and despite the family ties including his cousins attending Auburn, Evans stuck with his gut and instead chose Alabama.

> He has two pregame rituals. Evans prays before each game and pulls grass from the field early in pregame to get a feel for the turf.

His nickname is 'Razor, because I cut up.'

#### TE ANTHONY FIRSKER (pronounced FERK-sir)

> Firkser grew up playing basketball and both roller and ice hockey at elite levels and didn't begin playing football until his sophomore year of high school. > In the offseason, Firkser volunteers with his former high school football coach to help train and give advice to aspiring young football players in his hometown community of Manalapan, N.J.

> His brother, Josh, played football at Wagner College.

#### **CB KRISTIAN FULTON**

> Fulton's older brother, Keith Fulton, played wide receiver at LSU. Kristian and Keith were teammates in 2018.

➤ Fulton wears jersey No. 26 to fuel his competitive fire. "It just reminds me every day that I had eight corners selected before me," Fulton told the Official Titans Podcast. Two plus six equals eight, "So, if you add it up, it's a reminder for me every day."

Graduated in December of 2019 with a degree in sports administration from LSU.

#### K STEPHEN GOSTKOWSKI (pronounced gost-COW-ski)

> The Madison, Miss., native received an athletic scholarship to pitch for the University of Memphis baseball team coming out of high school. He also made the football team as a walk-on and finished his college career as the team's all-time leading scorer with 369 points.

#### **RB DERRICK HENRY**

In high school, Henry broke the 51-year-old national high school rushing record with 12,124 yards after compiling 4,261 rushing yards as a senior.

Henry sealed an Iron Bowl victory with an epic, career-best 271 rushing yards against the Tigers. He put the Crimson Tide on his back by carrying the ball a school-record 46 times. His 271 rushing yards were 11 more yards than Auburn had in total offense (260). He ended the game with 14 consecutive rushes to run out the clock.

> His late grandmother, Gladys Henry, helped raise him and played a key inspirational role in his development. In 2018, he fulfilled a promise to her and graduated from Alabama with his bachelor's degree. He has a portrait tattoo of her on his chest.

> Gladys Henry nicknamed him "Shocka" as a baby because he "shocked the whole family" when he was born.

> Henry has been growing out his hair since he was in elementary school.

#### **DB AMANI HOOKER**

> Hooker was named a finalist for Minnesota's Mr. Football in 2015, yet he had just two FBS scholarship offers. When the in-state university showed hesitancy after multiple workouts, Hooker knew he belonged at lowa saying, "love who loves me."

> Amani's brother, Quinton, played basketball for North Dakota and helped take the team to the NCAA tournament his senior year. Quinton was Minnesota's Mr. Basketball in high school and currently plays basketball professionally in France.

▶ In February 2019, Hooker helped crowdfund about \$1,200 for the Park Center high school football program through a Pledge-It campaign raising a dollar amount for every inch of his vertical jump at the NFL Scouting Combine.

EAM NOTES

STATISTICS

His 37-inch jump ranked fifth among safeties and equaled money for better equipment at his alma mater.

#### WR ADAM HUMPHRIES

➢ Humphries was originally a rookie tryout invitee with the Tampa Bay Buccaneers following the 2015 NFL Draft. Titans general manager Jon Robinson was a member of the Bucs player personnel department at the time and saw the 5-foot-11-inch wideout grind it out in practice and eventually earn a spot on the team's 53-man roster. "Humph came in as a tryout and won a spot on the 90-man roster," said Robinson. "He was a tough guy to cover all through training camp and he kept working and working and working. I've always had an affinity for him and liked his style. He's earned everything he's got."

Clemson head football coach Dabo Swinney took a visit to Humphries' high school, Dorman, before the 2011 season to scout eventual signee Charone Peake during a basketball game. But once the game began, Swinney couldn't help but notice Dorman's 5-foot-11 point guard running the show. "I go watch a basketball game at Dorman High School to see Charone Peake, and I'm going, 'Dang, who's this point guard?'" Swinney said. "And I've got Coach (Dave) Gutshall going, 'Well that's the best football player I've got on the team.' And I'm like, 'Really? We need to watch this guy a little bit.' He played corner, he played receiver, he played running back, he played quarterback. He was the best football player on the team. Adam Humphries was his name. I don't think he had any offers. So we offer the guy, 'Well, we're only offering the guy to get Charone Peake. No, no, no. We want Humphries."

> Humphries maintains a friendship with former Clemson teammate DeAndre Hopkins.

> After going down with an injury in the 2019 season, Humphries adopted a shiba inu puppy, Gigi, to keep him company.

> An avid golfer, Humphries is around a 7 handicap.

> During the unique 2020 offseason, Humphries helped pass the time by playing video games. His main purpose was to connect with old friends from high school and college, and former teammates from the Buccaneers. He enjoys Fortnite and Rory McIlroy PGA Tour.

#### **CB ADOREE' JACKSON**

➢ Jackson was a long jumper and sprinter on USC's track team in the springs of 2015 and 2016, winning the Pac-12 outdoor long jump title both years (and placing second in the Pac-12 100 meters in 2016) and earning All-American status both years after twice placing fifth in the NCAA long jump. He also placed 10th in the long jump during the U.S. Olympic Trials.

Vianca Jackson, a survivor of breast cancer, served as the team's Honorary 12th Titan prior to the team's 2017 Breast Cancer Awareness Game (Oct. 16).
 Jackson's father, Chris Jackson, is the ultimate grill master and can be found at Titans home games smoking turkey legs, Cornish hams, chicken, rabbits, alligator and frog legs for a pre-game tailgate among family and friends, as well as a post-game meal with players and coaches. He makes all of his own rubs and sauces and has been cooking since 1984.

 Jackson, business partner James Moore, and Jay Levine co-founded Kor Media Entertainment (KME), a Los Angeles-based entertainment agency under the Warner Brothers Digital umbrella. Their tagline is "Where Creatives Come to Play" and their goal is to create culture relevance for both creators and brands through interactive and labs which a focus on gaming and esports.
 Jackson is a Reese's Peanut Butter Cups enthusiast. He names creator Harry Burnett Reese as a historical person he would have loved to meet. "He's a genius. That's by far and away my favorite candy. I eat that like it ain't nothing."

 $\succ$  Jackson watched the movie "Space Jam" continuously as a child to the point he memorized most of the movie.

➢ In May 2018, Jackson and his business partner James Moore paid for the burial costs of Jaylon McKenzie, an eighth-grade football player who was killed by a stray bullet. McKenzie, a St. Louis, III., native, grew up idolizing Jackson.

#### **DB CHRIS JACKSON**

> A two-time state track champion in high school, Jackson runs a 4.47 second 40-yard dash. 'I still work out like a track athlete when I can,' Jackson said. 'I watch it a lot and keep up with it.'

➢ He has a love of cars that he attributes to his father and uncle, the latter of which does competitive drag racing. Jackson lists his top three cars as a 1969 Camaro, a 1984 Buick Grand National and a Ferrari F40.

> Jackson was a two-time Florida state high school track champion in the 110-meter hurdles, and a runner-up in the 300 hurdles.

#### <u>C BEN JONES</u>

> Jones switched from jersey #61 to #60 prior to his senior season at Georgia, to honor his father, Steve, a former collegiate star, who was killed in a helicopter crash when he was 10 years old.

> Jones' pregame ritual consists of walking barefoot on the field "to get a feel for the turf." The routine began before one game with his brother in high school and after enjoying success that night, it has continued ever since.

> When he was 10 years old, Jones suffered a blow to the head with a baseball bat. The impact caused a blood clot to develop on his brain and fractured his skull. The injury kept him out of all athletic activity for a year.

> In 2017, Jones established The Jones Mission Fund at The Community Foundation to provide at-risk youth with opportunities they might otherwise not have.

➢ For the past three offseasons, Jones and his wife has hosted the annual Ben Jones Celebrity Clay Shoot. The three events combined have raised more than \$400,000 benefitting The Jones Mission Fund.

> Jones hosts a free Friday Night Lights youth football camp in his native Alabama every June.

> Jones sponsors a trip to a Titans game each fall for the seniors of his high school's football team in Alabama. The experience includes round trip transportation from his hometown, tickets, a private tailgate, swag bags, and a meet-and-greet with a tour of the Titans practice facility after the game with Jones.

 $\succ$  Jones' brother, Clay, played baseball for the University of Alabama and then was drafted by the Detroit Tigers

#### DL DAQUAN JONES

> Jones has a reputation as an upbeat, positive influence. "I've always had that positive mindset, even when things weren't as good," he says. "The guys laugh at me sometimes because I'm always smiling ... It's not that I'm happy all the time, but I just feel like in today's world, if you let anything get you down, it will. The smallest thing will turn into the biggest problem if you let it, so I just try my best to keep a positive mindset."

> Jones majored in criminal justice at Penn State and spent a portion of his 2013 summer as an intern observing the Spring Township Police Department near State College.

> Jones entered the Penn State program after being rated the second-best offensive lineman in the nation during his playing days at Johnson City High School. He switched to the other side of the ball and made an immediate impact as a true freshman.

> Jones lists his father, Steve, as the most inspirational person in his life. Steve raised DaQuan as a single father and one of his father's greatest traits is that he works extremely hard in everything he does. Steve works as an executive chef at Cornell University.

➢ Jones is in the process of launching his own non-profit organization called "Create Your Legacy." In June 2019, he hosted the DaQuan Jones Create Your Legacy Football Camp for more than 100 kids ages 11-18 at Johnson City (N.Y.) High School.

Jones has four dogs, one of which he named Titan.

#### **CB JOHNATHAN JOSEPH**

Joseph established the Johnathan Joseph Foundation in December 2012

to create and support programs that emphasize character development, to promote academic excellence and to support and create initiatives for disadvantaged youth from single-parent homes.

> Joseph holds an annual football camp at Northwestern High School for youth in his hometown of Rock Hill, S.C.

> Joseph annually hosts "Operation Backpack" to offer students in Rock Hill, S.C. new backpacks for the upcoming school year.

> During the 2017 season, Joseph donated \$5,000 per interception, \$1,000 for every pass defensed and \$250 per tackle to Habitat for Humanity in Houston for Hurricane Harvey relief.

> Joseph's father, John, worked at a cotton mill for over 30 years taking just one sick day over that timespan. He credits his father for molding him into the man he is today and instilling core values.

#### DB JOSHUA KALU (pronounced kuh-LOO)

➢ In the 2020 offseason during the COVID-19 pandemic, Kalu spent time giving back to his hometown of Houston, Texas. He partnered with local restaurants and hand-delivered free meals to healthcare workers fighting the pandemic.

Kalu was heavily involved in the Lincoln community while at Nebraska. He was named to the Brook Berringer Citizenship Team and the Tom Osborne Citizenship Team as a sophomore, junior and senior for his work with Make-A-Wish, NFL Fuel Up to Play 60, the Souper Bowl of Caring, Husker Heroes

and Husker Hotline, as well as local hospital and school outreach events. ➤ He earned his degree in child, youth and family studies in December of 2017, finishing his undergraduate work in 3 1/2 years.

#### **T DENNIS KELLY**

Kelly went back to school during the 2014 offseason to earn his degree in organizational leadership from Purdue, and in May 2019, Kelly received his MBA from the Kelley School of Business at Indiana University.

➤ Kelly is an avid professional wrestling fan that does not let the opportunity pass him by whenever a live WWE show is in town. He lists the Undertaker as the one person in the world he would like to have dinner with.

> Kelly's brother, Tim, played football at Eastern Illinois and is currently the offensive coordinator for the Houston Texans.

➢ Kelly's favorite football player growing up was former Titans great Jevon Kearse.

> Kelly claims that the biggest influence on his life and career has been his entire family. "We're a Southside [Chicago] Irish family, so we share a really tight bond and they've inspired me to get to where I am today."

#### <u>P BRETT KERN</u>

> Kern's father, Cal, is a former professional soccer goalie.

> Kern is an avid golfer that sports a +1 handicap. He picked the game up late in his high school years and caddied for three summers at Inverness Golf Club while in college.

> Kern played basketball and was a long jumper and high hurdler in high school.

#### **OLB HAROLD LANDRY III**

> Landry could have entered the NFL Draft following his 16.5-sack junior season at Boston College. However, he chose to stay in school and received his degree in communications in December 2017.

> Landry enjoys traveling. One of his favorite getaways is Destin, Fla.

> He and his son, Greyson, share the same June 5 birthday.

> Landry's 26 career sacks at Boston College were exceeded in school history by only Mathias Kiwanuka (37.5 from 2002-05).

In 2016, he set a Boston College record and led the nation with 16.5 sacks. His seven forced fumbles also ranked first nationally.

#### T TAYLOR LEWAN (pronounced leh-WAHN)

> Lewan is the co-founder of the popular podcast Bussin' With The Boys with teammate Will Compton. The two friends host guests on an old Monte Carlo Budweiser bus and discuss any and everything.

> Lewan owns a taxidermied beaver named Steve. The fedora-donning stuffed rodent, who was a gift from Lewan's wife, Taylin, makes appearances around the Titans locker room, often appearing at the locker of an unsuspecting rookie.

> Lewan chose to wear jersey number 77 at Michigan and then at the pro level because of the legacy of Wolverine tackles who have donned the number, including Jake Long and Jon Jansen.

> Lewan has a mustache tattooed on his right index finger and a stick figure tattooed on the outside edge of his right hand that he calls his "right-hand man."

 $\succ$  One of Lewan's close friends is former Carolina Panthers defensive end Craig Roh. The two played together as high school seniors and then went to Michigan at the same time.

➤ At the 2014 NFL Scouting Combine, Lewan ran the 40-yard dash in 4.87 seconds, beating all other offensive linemen in his class and clocking the fourth-fastest time among offensive linemen from 2010-14. He also ranked among the top offensive linemen at the 2014 combine in the broad jump (first at nine feet, nine inches), vertical jump (tied for third at 30.5 inches) and three-cone drill (fourth at 7.39 seconds).

#### LB DAVID LONG JR.

> David's father, David Sr., is a former professional boxer who went 12-5-2 as a heavyweight. He once fought future world champ Deontay Wilder.

> During the offseason, Long still uses on-the-bell, three-minute-round boxing training to focus on his mental awareness. In 2018, Long Jr. went into the ring with headgear against his old man for the first time. They went for three 90-second rounds. "He busted up my lip, but it was fun," Long Jr. says. "He was really iffy that I knew how to throw my hands for real. It was just jabs, but it's grown-man strength."

Long was a high school teammate of safety Mike Edwards, who was drafted by the Tampa Bay Buccaneers in the third round of the 2019 NFL Draft.

#### DT ISAIAH MACK

For part of his time at Chattanooga, Mack's position coach was former Titans and Mocs defensive lineman Tony Brown.

> Mack is extremely close with his mother, Sequoyah, who calls him 'D' because his middle name is Dwight.

➢ Mack's mother is a nurse and he initially majored in nursing at Chattanooga. He switched to criminal justice after taking a course in violence against women as a freshman.

➢ He lists his favorite hobby as 'going mudding' in his pickup truck, and also enjoys hunting, fishing and cooking

#### **RB JEREMY MCNICHOLS**

McNichols was coached by hip-hop artist Snoop Dogg while playing youth football in the Snoop Youth Football League in Los Angeles, Calif. McNichols played both alongside and against numerous NFL players. The SYFL serves children between the ages of five and 13 years old, teaching them the values of teamwork, good sportsmanship, discipline, and self-respect, while also stressing the importance of academics.

#### **CB CHRIS MILTON**

Milton is related to former NFL running back Tashard Choice, who played six seasons (2008-2013) in the NFL with the Dallas Cowboys, Washington, Buffalo Bills and Indianapolis Colts.

➢ Milton had the opportunity to learn from Pro Football Hall of Famer Champ Bailey. Their families were close, and when Milton was getting ready for the NFL, he reached out to Bailey for tips. They trained together during the weeks leading up to the draft. Now if he ever has questions, he still reaches out to the legendary cornerback.

> Milton enjoys fishing in his free time and when he is not playing or training for football he feels like a full-time fisherman on the water.

#### C DANIEL MUNYER

> As a senior at Colorado, Munyer was awarded the department of communication's Academic Leadership Award for his dedication to learning and strong positive presence in the classroom.

➢ He earned his degree in communication, with a certificate in digital media from Colorado in December 2014. He was named to the honorable mention Pac-12 All-Academic Team as a redshirt freshman, sophomore and junior.

> He enjoys fishing, hiking, playing video games, handing out with friends and watching movies and lists the best movie he has seen recently as the *Book of Eli.* 

#### **DL LARRELL MURCHISON**

➢ Murchison grew up working with his mother at her restaurant in Elizabethtown called Glenda's Just Desserts and Lunch Counter, which she has owned for 10 years. He would work doing whatever needed to be done – mopping floors, sweeping, waiting tables and taking orders. "Everything is good, but if you go, I'd say start with the fried pork chops, mac and cheese and cabbage."

> Murchison loves everything music and enjoys playing the drums. His dad played drums in the church when he was younger, and he just followed in his footsteps.

#### RB SENORISE PERRY (first name pronounce suh-nah-RISS)

Perry wasn't among the rookie free agents signed in the days following the 2014 NFL Draft. He hit the tryout circuit and hoped to make an impression. Perry was one of two players signed by the Chicago Bears after a May tryout. He excelled on special teams in the preseason games and sealed his 53-man roster spot as an undrafted free agent.

> Perry excelled in track and field as a high school senior, winning the Georgia state titles in the 100 meters and long jump.

> Perry's hobbies include photography, and he has a desire to learn how to deep sea fish.

#### TE MYCOLE PRUITT

➢ The name MyCole has a unique origin. Pruitt's mother's name is Colette. Cole means "people's victory" in Greek baby names. She named him MyCole for My-Victory. MyCole is his mother's victory.

Named best tight end in Missouri Valley Football Conference history as part of the MVFC's 30-year anniversary celebration.

Pruitt graduated in December 2014 with a bachelor's degree in industrial technology from Southern Illinois.

> Pruitt attended the same high school as former NFL wide receiver Jeremy

ROSTERS

Maclin.

#### WR KALIF RAYMOND

➢ Raymond was a dual-sport collegiate athlete, competing in football as well as track and field during his senior season at Holy Cross. He placed second in the 100-meter dash at the 2015 New England Outdoor Championship with a time of 10.71 seconds.

> Raymond received little interest from college football programs when he was a student at Greater Atlanta Christian (Ga.) High School, partly due to a serious injury he suffered as a senior. Undeterred, he began sending emails to colleges with football programs with high academic standards. The only schools to respond were Lehigh, Georgetown and Holy Cross, and he chose the latter.

➢ In preparation for the 2016 NFL Draft, Raymond, who was not invited to the NFL Scouting Combine, was allowed to participate in Harvard's pro day since Holy Cross did not host a pro day.

#### OLB DERICK ROBERSON (pronounced ROW-ber-son)

Roberson enjoys painting on and designing sneakers and cleats.

Roberson is unsure how many tattoos he has at this point, but he has drawn and designed some of the ones he has inked on his body.

#### G RODGER SAFFOLD III

> Saffold is the owner of competitive "Call of Duty" and "Fortnite" teams called Rise Nation. He invested in the video game industry in April 2014.

> His father, Rodger II, played football at the University of Iowa in the mid-1970s.

➢ Rodger and his wife Asia grew up on the same street as eight-year olds in Ohio. The childhood friend's romance didn't begin until quite awhile later when the two re-connected on Facebook during Saffold's second-year with the Rams.

#### T TY SAMBRAILO

> Sambrailo is an avid skier who as a youth earned USSA titles in the slalom, giant slalom and super-G events for his age group.

> Sambrailo's dad, Mark, graduated from the University of Colorado, where he was a pole vaulter, his brother, Erik, also is a CU graduate and competed as a skier in the Junior Olympics, his sister, Kiersten, played volleyball at Oregon State, and his grandfather, Bill Sambrailo, played football at Santa Clara, helping the team to a berth in the Orange Bowl.

#### DT JEFFERY SIMMONS

> During college Simmons was a two-time member of the SEC Academic Honor Roll.

> Simmons' brother, Dylan Bradley, played football at Southern Miss and then spent time with the Minnesota Vikings. His uncle, Jason Hatcher, played 10 total seasons with the Dallas Cowboys and Washington.

> Away from football, Simmons enjoys fishing and spending time outdoors.

#### TE JONNU SMITH (first name pronounced JAH-new)

> Smith competed in weightlifting, finishing second in the county in the 219-pound weight class in high school at West Port.

> Smith credits his mother, Karen, for his successes. Jonnu's father passed away as a result of a tow truck accident when he was four years old and his mother raised all six children by herself. "My mother is my rock. It was tough, but we always got what we needed—not necessarily what we wanted all the time—but what we needed. She was so strong all the time."

> Smith endured a lot of challenges as a youngster in Philadelphia and after his brother was arrested and one of his friends was killed on the streets, a decision needed to be made. His family didn't have the financial means to just uproot, so for his own safety Jonnu moved in with his mother's sister and brother-in-law, Darla and Mike Kirkland, in Ocala, Fla. He started playing high school football and even though he was far from a touted recruit, he earned a scholarship to Florida International where his play took off.

Smith's best friend Willie "Quasim" Jefferson tragically died from a gun shot in October 2016. Jonnu gave his son the middle name Quasim in honor of him.

#### CB TYE SMITH

➢ In 2018, Smith began hosting the annual "Simple Greatness" youth football clinic at St. Augustine University in his hometown of Raleigh, N.C. Smith says Simple Greatness to him means, "It can't be measured. It means heart, dedication. It's all the intangibles that we as a society overlook because we look so much at things we can measure."

Smith enjoys volunteering his free time in the community and he helped

raise money for Habitat for Humanity in 2018 with a bowling event and kids field day activity in his hometown of Raleigh, N.C.

> He has his own website, www.simplegns.com.

#### TE GEOFF SWAIM

> Two-time member of the Big 12 Commissioner's Honor Roll.

Brother, Mycal, also attended Butte College and then played safety at Eastern Michigan (2012-13) before signing as a free agent with the Tampa Bay Buccaneers following the 2014 NFL Draft.

#### **QB RYAN TANNEHILL**

➢ Ryan founded the Tannehill's A.C.E.S. (Achieving Community Educations Success) program with wife, Lauren, which consisted of 17 sophomores from American Senior High School and is focused on awarding scholarships to the participating students who strive for good grades and took on an active role in their community by hosting monthly events to reward the students and help them give back to the community.

> Ryan's father, Tim, played wide receiver at Texas Tech from 1985-87.

#### S KENNY VACCARO

Vaccaro traveled to Kenya during the 2016 offseason with former Texas and Saints teammate Alex Okafor and is involved in community and fundraising efforts to construct a school in the region.

➤ Vaccaro's uncle, A.J. Johnson, played for Washington (1989-94), helping them to Super Bowl XXVI win before spending a season with the San Diego Chargers (1995).

> Vaccaro founded the Kenny Vaccaro Foundation to provide economically challenged students with literacy and education resources so that they can achieve academic excellence, develop confident personal skills, and make positive decisions to avoid high risk behavior.

#### WR NICK WESTBROOK-IKHINE (pronounced uh-KEEN-UH)

> Westbrook-Ikhine attended Lake Mary (Fla.) High School where he set the program's career, single-season and single-game receiving yardage and touchdowns records.

➢ He also lettered in lacrosse and track and field in high school, participating in the 300-meter hurdles, long jump and triple jump.

Graduated with a business marketing degree in December 2019 from Indiana's No. 10 ranked Kelley School of Business.

#### T ISAIAH WILSON

> Wilson enjoys watching cartoons, and he has a particular fondness for "SpongeBob SquarePants." "I can really dissect it deeply and learn a lot from it," he says.

> Wilson is comfortable working in the kitchen, dishing out everything from French toast to mac and cheese and collard greens to his family. He was employed at a summer camp for three summers in high school, spending much of that time in the camp kitchen.

 $\succ$  One of his rituals is eating an ice cream sundae the night before every game.

> Wilson welcomed the opportunity to begin his career in Music City. He listens to a diverse range of music, listing Travis Scott, Brantley Gilbert, Aretha Franklin and Mötley Crüe as a sampling of his many favorites.

➢ Prior to being drafted by the Titans, Wilson, a video game enthusiast, would choose the Titans when he played Madden NFL because of Derrick Henry. "You can't stop him," Wilson says.

#### QB LOGAN WOODSIDE

In his free time, Woodside enjoys playing golf and fishing in his home state of Kentucky.

- > His hometown of Frankfort, Ky., is a three-hour drive from Nashville.
- > During the 2019 offseason, Woodside played for the Alliance of American Football League's San Antonio Commanders. In seven AAF games, he completed 116 of 201 passes for 1,385 yards and seven touchdowns.

# THIS WEEK'S MEDIA CALENDAR

All media availabilities will take place via video conferencing unless otherwise noted.

<b>27</b> Tuesday	28 Wednesday	<b>29</b> hursday	<b>30</b> Friday	31 Saturday	1 Sunday	<b>2</b> Monday
<u>11:20 a.m.</u> Defensive assistant coaches available	TBA Conference call for Nashville media with Bengals coach Zac Taylor <u>11 a.m.</u> Mike Vrabel Press Conference <u>11:15 a.m12 p.m.</u> Ryan Tannehill, additional players available <u>12:20 p.m.</u> Practice (stretch, individual periods open to media)	8:40-9:10 a.m. Coordinators available <u>11 a.m.</u> Mike Vrabel Press Conference <u>11:15 a.m12 p.m.</u> Derrick Henry, additional players available <u>12:20 p.m.</u> Practice (stretch, individual periods open to media)	<b>11 a.m.</b> Practice (stretch, individual periods open to media) <b>12:20 p.m.</b> Mike Vrabel press conference, players available	<u>No Access</u>	<u>Titans at Bengals</u> Noon CST Paul Brown Stadium	TBA Mike Vrabel Press Conference

EDIA

STATISTICS

ROSTERS

GAME PREVIEW

**TEAM NOTES** 

# TITANS RADIO AFFILIATES

Titans Radio brings football to fans across the Mid-South in one of the NFL's largest radio networks, including Nashville flagship 104.5 The Zone.

Play-by-play announcer **Mike Keith** connection with pro football across the Mid-South dates back to 1996, a year before the Oilers arrived in Tennessee, and he became the "Voice of the Titans" in 1999. Former Titans assistant coach and NFL head coach **Dave McGinnis** began serving as Titans Radio's color analyst in 2017, while Titans Radio gameday host **Rhett Bryan's** involvement with the broadcast dates back to 1997. **Jonathan Hutton** has been a member of the Titans Radio gameday crew since 2014, while **Amie Wells** has been reporting on the sidelines since 2018.

#### TITANS RADIO AFFILIATES:

Nashville	WGFX	FM	104.5	Union City	WQAK	FM	105.7
Nasriville	WGFA	LIN	104.5	,			
Tannaaaaa				Waverly	WQMV	FM	93.5
Tennessee		FM	95.9		WODT	AM	1060
Camden	WRJB WFWL	AM	95.9 1220	Winchester	WCDT	AM	1340
Centerville	WNKX	FM	1220 96.7	Alabama			
		FM	96.7 102.3		WJOX	FM	94.5
Chattanooga	WGOW	AM	102.3	Birmingham Florence		FIVI	94.5 107.3
Clarksville	WKFN	AM	540	Huntsville	WQLT WUMP	AM	730
Clarksville		FM	540 104.1	Huntsville	VUVIP	FM	103.9
Cleveland	WCLE	FM	104.1	Huntsville	WVNN	AM	770
Columbia	WMCP	AM	1280	Tuntsville	VVVININ	FM	92.5
Cookeville	WKXD	FM	1260	Scottsboro	WWIC	AM	1050
Fayetteville	WYTM	FM	105.5	3001130010	WWIC	AIVI	1050
Jackson	WZDQ	FM	103.3	Kentucky			
Knoxville	WOKI	FM	98.7	Benton	WCBL	AM	1290
Lawrenceburg		FM	106.7	Bowling Green		FM	105.3
Lebanon	WANT	FM	98.9	Cadiz	WKDZ	FM	106.
Lebanon	WCOR	AM	1490	Elizabethtown	=	FM	106.
Lewisburg	WJJM	FM	94.3	Enzabethown		AM	1400
Manchester	WMSR	FM	107.9	Hardinsburg	WXBC	FM	104.3
Marionootor	more	AM	1230	Henderson	WSON	AM	860
Memphis	WMFS	FM	92.9	rionaciocin	moon	FM	96.5
momprilo	VIIII O	AM	680	Madisonville	WWKY	FM	97.7
Memphis	WMC	AM	790	Owensboro	WVJS	FM	92.9
Morristown	WCRK	FM	105.7			AM	1420
Nashville	WGFX	FM	104.5	Paducah	WPAD	FM	99.5
Pulaski	WKSR	FM	100.9			AM	1560
		AM	1420				



# **MEDIA CONTACT INFORMATION**

Titans Practice Facility/Training Camp Site: Saint Thomas Sports Park 460 Great Circle Road <u>Nashville</u>, TN 37228

Nissan Stadium: One Titans Way Nashville, TN 37213

Media-Only Website/Credential Application: www.TennesseeTitans.com/media/credentials (username and password available through Titans media relations)

#### Phone:

(615) 565-4000 (main) (615) 565-4100 (media relations) (615) 565-4200 (ticket office)

**Titans Media Relations:** 

Robbie Bohren   Senior Director of Communications
(615) 565-4101   rbohren@titans.nfl.com
Dwight Spradlin   Assistant Director of Media Relations
(615) 565-4102   dspradlin@titans.nfl.com
Jared Puffer   Media Relations Manager
(615) 565-4107   jpuffer@titans.nfl.com
Kate Guerra   Team Publicist
(615) 565-4139   kguerra@titans.nfl.com
Kim Smith   Media Relations Coordinator
(615) 565-4103   ksmith@titans.nfl.com
Arden Shirley   Media Relations Seasonal Assistant
(615) 565-4123   ashirley@titans.nfl.com

020 **TENNESSEE TITANS** 

Click to access the 2020 Titans Media Guide

# TITANS TV RATINGS

2020 Titans television ratings in the Nashville market:

Date/Opponent	Day/Time	Network	Rating/Share	Rank				
9/14 at Den	Mon. 9:20 p.m.	ESPN/WZT	V 18.4/43	1				
9/20 vs Jax	Sun. noon	CBS	23.5/48	1				
9/27 at Min	Sun. noon	CBS	23.7/47	1				
10/13 vs Buf	Tues. 6 p.m.	CBS	24.1/41	1				
10/18 vs Hou	Sun. noon	CBS	25.8/48	1				
10/25 vs. Pit	Sun. noon	CBS	TBA	TBA				
11/1 at Cin	Sun. noon	CBS	-	-				
11/8 vs Chi	Sun. noon	FOX	-	-				
11/12 vs Ind	Thu. 7:20 p.m.	FOX/NFLN	-	-				
11/22 at Bal	Sun. noon	CBS	-	-				
11/29 at Ind	Sun. noon	CBS	-	-				
12/6 vs Cle	Sun. noon	CBS	-	-				
12/13 at Jax	Sun. noon	CBS	-	-				
12/19-20 vs Det	TBD	TBD	-	-				
12/27 at GB	Sun. 7:20 p.m.	NBC	-	-				
1/3 at Hou	Sun. noon	CBS	-	-				
2020 Regular Season Average 23.1 / 45								

Note: One rating point is equal to 10,218 TV homes in the Nashville television market

Previous yearly Titans television ratings in the Nashville market (regular season only):

Season	Rtg/Shr	Season	Rtg/Shr	Season	Rtg/Shr
2019	24.1/44	2012	23.5/39	2005	21.8/42
2018	22.7/39	2011	27.7/46	2004	26.5/48
2017	19.9/35	2010	30.2/50	2003	33.4/57
2016	22.0/38	2009	30.9/50	2002	26.8/49
2015	21.3/37	2008	32.4/55	2001	24.5/42
2014	20.7/36	2007	28.6/49	2000	29.1/50
2013	25.0/41	2006	23.0/42	1999	19.8/35

# FREE LIVE ONLINE STREAMING

#### Local & Primetime Games Only

Week 8: Titans vs. Bengals

Watch Titans games live for free in the official Titans Mobile App (iOS & Android) and on TennesseeTitans.com mobile web.

Primetime and nationally televised games are free and available to anyone located in the United States. Local market games are restricted. Please check local TV listings for availability.

Be sure to "Allow Location Access" if and when prompted to access the live stream.

For more information, CLICK HERE.

#### DOWNLOAD THE TITANS MOBILE APP

Geographic and device restrictions apply. Local & primetime games only. Data charges may apply.

# TITANS ON

Programs listed for the Nashville market. Outside of Nashville, check local listings for Titans Radio and "Titans All Access" stations and times.

#### MONDAYS

Radio	
"The Mike Vrabel Show"   6-7 p.m.	Titans Radio/104.5 The Zone
TUES	DAYS

#### Radio

"Titans Tonight" with Keith Bulluck | 6-7 p.m. | Titans Radio/104.5 The Zone TV

WEDNESDAYS

**SUNDAYS** 

# "The Mike Vrabel Show" | 6:30-7 p.m. | WKRN News 2

#### Radio

"Mac Talk" with Dave McGinnis | 6-7 p.m. | 104.5 The Zone TV

"Titans Blitz" with Eddie George | 6:30-7 p.m. | MyTV 30 SATURDAYS

тν "Titans All Access" | 11:30 a.m.-noon | FOX 17

# тν

"Titans All Access" | 10:30-11 a.m. | FOX 17

#### Radio (Noon Kickoff)

"Countdown to Kickoff" | 10-11 a.m. | 104.5 The Zone

- "Titans Countdown" | 11 a.m.-12 p.m. | Titans Radio/104.5 The Zone
- "Titans Postgame Show" | 3-5 p.m. | 104.5 The Zone

# THE OTP: OFFICIAL TITANS PODCAST

Hosted by Mike Keith and Amie Wells, The OTP features contributions from TennesseeTitans.com senior writer/editor Jim Wyatt, Titans Radio analyst Dave McGinnis and various Titans players and guests each week throughout the season. The OTP is available at TennesseeTitans.com/ podcasts.

# TITANS ALL ACCESS

The Titans' 30-minute, official magazine-style TV show returns for its 18th season in 2020. Mike Keith and Amie Wells co-host the show, joined by Titans general manager Jon Robinson.

Titans All Access features a variety of longform stories every week. The show always reviews and previews Titans games, but also shares on-and-

off-field stories about the players, coaches and their families. Other Titans All Access staples include one-on-one chats with players and exclusive insight from Robinson, plus Titans news from TennesseeTitans.com senior writer/ editor Jim Wyatt.

Titans All Access is shown locally on Nashville's FOX 17 Saturdays at 11:30 a.m. and Sundays at 10:30 a.m. It also airs in Nashville on CW 58 and on MyTV 30.

Titans All Access also has affiliates in Memphis, Knoxville, Chattanooga, Jackson, Huntsville and Paducah.

Page 91 of 111



Week 8: Titans vs. Bengals

2020 NFL DIVISIONAL STANDINGS																	
AFC East	w	L	т	Pct	Home	Road	Div	Conf	NFC East	w	L	т	Pct	Home	Road	Div	Conf
Buffalo Bills	5	2	0	0.714	2-1	3-1	3-0	4-2	Philadelphia Eagles	2	4	1	0.357	1-2-1	1-2	1-1	2-2
Miami Dolphins	3	3	0	0.500	1-2	2-1	1-2	2-2	Washington Football Team	2	5	0	0.286	2-2	0-3	2-1	2-3
New England Patriots	2	4	0	0.333	2-2	0-2	1-0	2-2	Dallas Cowboys	2	5	0	0.286	2-2	0-3	1-1	2-4
New York Jets	0	7	0	0.000	0-4	0-3	0-3	0-5	New York Giants	1	6	0	0.143	1-2	0-4	1-2	1-5
AFC North	w	L	т	Pct	Home	Road	Div	Conf	NFC North	w	L	т	Pct	Home	Road	Div	Conf
Pittsburgh Steelers	6	0	0	1.000	4-0	2-0	1-0	4-0	Green Bay Packers	5	1	0	0.833	2-0	3-1	2-0	4-1
Baltimore Ravens	5	1	0	0.833	2-1	3-0	2-0	3-1	Chicago Bears	5	1	0	0.833	2-1	3-0	1-0	5-0
Cleveland Browns	5	2	0	0.714	3-0	2-2	2-2	3-2	Detroit Lions	3	3	0	0.500	0-2	3-1	0-2	2-3
Cincinnati Bengals	1	5	1	0.214	1-2	0-3-1	0-3	1-5	Minnesota Vikings	1	5	0	0.167	0-3	1-2	0-1	0-3
AFC South	w	L	т	Pct	Home	Road	Div	Conf	NFC South	w	L	т	Pct	Home	Road	Div	Conf
Tennessee Titans	5	1	0	0.833	3-1	2-0	2-0	4-1	Tampa Bay Buccaneers	5	2	0	0.714	3-0	2-2	1-1	2-2
Indianapolis Colts	4	2	0	0.667	3-0	1-2	0-1	2-2	New Orleans Saints	4	2	0	0.667	3-1	1-1	2-0	3-1
Houston Texans	1	6	0	0.143	1-3	0-3	1-1	1-4	Carolina Panthers	3	4	0	0.429	1-2	2-2	1-2	2-3
Jacksonville Jaguars	1	6	0	0.143	1-2	0-4	1-2	1-5	Atlanta Falcons	1	6	0	0.143	0-4	1-2	0-1	1-6
AFC West	w	L	т	Pct	Home	Road	Div	Conf	NFC West	w	L	т	Pct	Home	Road	Div	Conf
Kansas City Chiefs	6	1	0	0.857	2-1	4-0	2-1	6-1	Seattle Seahawks	5	1	0	0.833	3-0	2-1	0-1	3-1
Las Vegas Raiders	3	3	0	0.500	1-2	2-1	1-0	1-2	Arizona Cardinals	5	2	0	0.714	2-1	3-1	2-0	4-2
Los Angeles Chargers	2	4	0	0.333	1-2	1-2	0-1	2-1	Los Angeles Rams	4	2	0	0.667	2-0	2-2	0-1	4-1
Denver Broncos	2	4	0	0.333	0-3	2-1	0-1	2-3	San Francisco 49ers	4	3	0	0.571	1-3	3-0	1-1	2-2

# TITANS OFFENSIVE AND DEFENSIVE RANKINGS BY THE WEEK AND BY THE SEASON

2020 S	Season		L <u>OFFEN</u>			C OFFEN		2020 S			L <u>DEFEN</u>			C DEFEN	
Week		Tot	Rush	Pass	Tot	Rush	Pass	Week		Tot	Rush	Pass	Tot	Rush	Pass
1	at Den	12T	14	12	3T	7	4	1	at Den	11	13T	14	7	7T	9
2	Jax	18	14	18T	10	8	9T	2	Jax	26	23	23	14	11	11
3	at Min	11	13	10	5	7	4	3	at Min	29	29	23	16	14	12
4	Bye	10	10	11	5	6	5	4	Bye	28	29	22	16	15	10
5	Buf	16	9	17	8	5	8	5	Buf	29	27	23	15	13	10
6	Hou	2	4	11	1	4	7	6	Hou	27	26	28	14	12	15
7	Pit	5	5	16	2	4	8	7	Pit	25	23	26	13	11	13
8	at Cin							8	at Cin						
9	Chi							9	Chi						
10	Ind							10	Ind						
11	at Bal							11	at Bal						
12	at Ind							12	at Ind						
13	Cle							13	Cle						
14	at Jax							14	at Jax						
15	Det							15	Det						
16	at GB							16	at GB						
17	at Hou							17	at Hou						
	egular se										fensive te				
	in 2019	12	3	21	5	2	9	Titans i		21	12	24	11	7	13
	in 2018	25	7	29	11	3	14		n 2018	8	18	6	5	8	4
	in 2017	23	15	23	9	8	11	Titans i		13	4	25	5	1	12
	in 2016	11	3	25	5	2	11	Titans i		20	2	30	11	1	16
	in 2015	30	25	25T	16	10	14	Titans i		12	18	7	8	12	3
	in 2014	29	26	22	14	14	11	Titans i		27	31	15	16	15	9
	in 2013	22	14	21	11	7	11	Titans i		14	20	11	8	8	6
	in 2012	26	21	22	12	10	11	Titans i		27	24	26	15	11	14
	in 2011	17	31	12	8	16	5	Titans i		18T	24	14	11	11	10
	in 2010	27	17	25	15	10	13	Titans i		26	20	29	13	10	14
	in 2009	12	2	23	6	2	10	Titans i		28	11T	31	14	5T	16
	in 2008	21	7	27	10	3	12	Titans i		7	6	9	3	3	4
	in 2007	21	5	27	10	3	14	Titans i		5	5	10	4	3	9
	in 2006	27	5	30	12	3	15	Titans i		32	30	27	16	15	15
	in 2005	17	23	9	10	12	5	Titans i		19	22	17	10	11	7
	in 2004	11	14	10	6	10	5	Titans i		27	18	26	13	11	12
	in 2003	8	26	5	4	14	3	Titans i		12	1	30	9	1	15
	in 2002	17	11	20	9	7	11	Titans i		10	2	25	5	2	13
	in 2001	8	12	8T	5	8	4	Titans i		25	5	31	15	3	16
	in 2000	14	7	16	8	6	8	Titans i		1	3	1	1	2	1
Titans	in 1999	13	13	13T	6	9	5T	Titans i	n 1999	17	10	25	12	6	15
								1							

ROSTERS

Rushing

Passing

Returns

Page	93	of	111
ruge		~	

	E55	EE I	IIAN	15 U	FFEN	1510	E AN	ע עו	EFEN	1517	: 51/	AI5,	199	9-2	UIS	IKEU	JULA	K 5	EASC		
									-2019 TI	_		-									
OFFENSE	2019	2018	2017	2016	2015	2014	2013	2012	2011	2010	2009	2008	2007	2006	2005	2004	2003	2002	2001	2000	
GAMES (Won-Lost) FIRST DOWNS	9-7	9-7	9-7	9-7	3-13	2-14 258	7-9	6-10	9-7 281	6-10	8-8	13-3	10-6	8-8	4-12	5-11	12-4	11-5	7-9 288	13-3 299	
	317	289	290	322	298		311 102	260		252	288	268	306	261	279	308	310	312			
Rushing	104	106	97	115	66	75	103	70	71	73	115	108	118	105	72	85	84	112	87	107	
Passing	177	156	157	175	195	159	172	166	185	155	154	143	171	133	191	200	211	182	179	167	
Penalty	36	27	36	32	37	24	36	24	25	24	19	17	17	23	16	23	15	18	22	25	
YDS GAINED (tot)	5,805	4,998	5,024	5,728	4,988	4,859	5,390	5,010	5,361	4,834	5,623	5,018	4,987	4,810	5,122	5,487	5,501	5,272	5,352	5,350	
Avg per Game	362.8	312.4	314.0	358.0	311.8	303.7	336.9	313.1	335.1	302.1	351.4	313.6	311.7	300.6	320.1	342.9	343.8	329.5	334.5	334.4	
RUSHING (net)	2223	2,023	1,833	2,187	1,485	1,447	1,894	1,687	1,438	1,727	2,592	2,199	2,109	2,214	1,525	1,871	1,623	1,952	1,794	2,085	
Avg per Game	138.9	126.4	114.6	136.7	92.8	90.4	118.4	105.4	89.9	107.9	162.0	137.4	131.8	138.4	95.3	116.9	101.4	122.0	112.1	130.3	
Rushes	445	454	443	476	371	356	462	378	376	406	499	508	543	469	397	420	486	511	468	546	
Yards per Rush	5.0	4.5	4.1	4.6	4.0	4.1	4.1	4.5	3.8	4.3	5.2	4.3	3.9	4.7	3.8	4.5	3.3	3.8	3.8	3.8	
PASSING (net)	3,582	2,975	3,191	3,541	3,503	3,412	3,496	3,323	3,923	3,107	3,031	2,819	2,878	2,596	3,597	3,616	3,878	3,320	3,558	3,265	5 3
Avg per Game	223.9	185.9	199.4	221.3	218.9	213.3	218.5	207.7	245.2	194.2	189.4	176.2	179.9	162.3	224.8	226.0	242.4	207.5	222.4	204.1	.1 :
Passes Att.	448	437	496	504	551	513	533	540	584	474	476	453	464	447	594	589	502	500	515	462	2
Completed	297	293	306	307	342	299	328	318	353	273	271	265	288	226	358	356	315	306	307	286	3
Pct Completed	66.3	67.0	61.7	60.9	62.1	58.3	61.5	58.9	60.4	57.6	56.9	58.5	62.1	50.6	60.3	60.4	62.7	61.2	59.6	61.9	9
Yards Gained	3,956	3,255	3,394	3,720	3,893	3,738	3,710	3,577	4,113	3,278	3,104	2,902	3,077	2.748	3,797	3,933	4,031	3,441	3,867	3,430	30 3
Sacked	56	47	35	28	54	50	37	39	24	27	15	12	30	29	31	44	25	21	43	28	
Yards Lost	374	280	203	179	390	326	214	254	190	171	73	83	199	152	200	317	153	121	309	165	
Had intercepted	8	12	17	11	17	16	16	16	14	15	15	9	17	19	14	19	9	15	17	16	
Yards Opp Ret	204	219	262	203	263	214	132	260	167	120	121	88	116	250	293	306	264	179	163	236	
Opp TDs on Int	204	1	202	3	203	214	132	200	3	120	0	0	0	250	293 4	2	3	2	2	230	-
PUNTS	78	75	2 75	3 77	े 88	89	79	4 83	3 86	77	69	87	73	∠ 88	4 78	2 79	3 71	66	∠ 85		
Avg Yards	47.1	46.4	49.7	44.2	47.4	46.3	42.9	46.4	43.6	42.9	43.4	42.8	41.9	42.7	43.2	42.9	43.9	41.3	42.0	40.8	
PUNT RETURNS	22	27	36	30	38	30	31	<b>31</b>	47	27	33	34	42	37	45	40	37	28	36	53	
Avg Return	7.7	8.8	8.5	7.9	8.1	6.9	7.7	15.3	10.4	12.2	6.7	9.7	8.7	12.6	9.3	4.3	11.6	7.8	7.8	12.7	1
Returned for TD	0	0	0	0	0	0	0	3	1	1	0	0	0	3	1	0	1	0	0	1	
KICKOFF RETURNS	30	23	28	33	33	48	44	63	32	64	69	52	52	79	70	79	68	50	71	47	
Avg Return	21.3	32.0	22.1	19.1	20.6	23.4	24.9	23.6	26.0	24.3	20.5	25.4	21.1	23.2	24.2	19.7	19.1	19.6	19.9	26.1	
Returned for TD	0	1	0	0	0	0	0	1	1	1	0	0	0	0	0	0	0	0	1	0	
PENALTIES	99	82	85	110	93	111	101	106	104	128	98	108	101	94	125	110	110	112	119	107	
Yards Penalized	932	727	785	1,012	779	961	900	847	960	1,040	821	855	773	803	1,002	923	887	891	1,025	870	) ·
FUMBLES BY	21	18	10	17	25	23	27	21	17	22	27	18	32	29	27	33	24	20	18	24	
Fumbles Lost	9	6	8	7	16	10	9	12	8	14	16	8	17	7	12	12	12	10	11	14	
Opp Fumbles	16	14	23	12	16	7	24	15	20	25	20	28	26	19	20	22	21	22	21	39	
Opp Fum Lost	9	6	9	6	8	4	12	5	12	8	7	11	12	11	11	12	13	11	11	13	
POSS. TIME (avg)	28:31	29:28	29:51	30:32	29:25	27:31	30:00	27:18	27:52	25:54	28:27	29:09	31:38	27:17	31:13	31:40	32:52	32:47	31:29	33:48	8
TOUCHDOWNS	54	34	33	46	37	28	41	36	34	40	39	41	28	36	33	41	48	42	39	38	
Rushing	21	15	18	16	10	6	16	10	8	13	19	24	17	15	8	12	11	16	12	14	
Passing	29	16	14	29	25	20	22	17	22	24	16	13	9	13	20	27	30	22	23	18	
Returns	4	3	1	1	2	2	3	9	4	3	4	4	2	8	5	2	7	4	4	6	
EXTRA-PT KICKS	50/52	28/31	31/33	39/41	29/31	27/27	41/41	35/35	34/34	38/38	37/37	40/40	28/28	32/32	30/32	39/39	43/44	36/36	34/35	37/38	8
2-PT CONVERSIONS		0/1	0/0	0/5	3/5	0/1	0/0	1/1	0/0	1/2	1/2	1/1	0/0	3/3	0/1	1/2	3/4	2/6	3/4	0/0	
FIELD GOALS/FGA	8/18	26/30	35/42	22/24	14/16	19/22	25/29	25/31	29/32	24/26	27/32	29/33	35/39	22/28	23/29	19/27	32/37	25/31	20/28	27/33	
POINTS SCORED	402	310	334	381	299	254	362	330	325	356	354	375	301	324	299	344	435	367	336	346	-
TURNOVER DIFF.	-	-1	-4	0	-14	-10			325	300	354	3/5		-		-			330		2
IURNOVER DIFF.	+6	-1	-4	U	-14			4		4	4	. 4.4	•		0				4		6
						-10	0	-4	+1	-4	-4	+14	0	+2	-6	-1	+13	+4	-4	0	6
						-10	0				I		0	+2	-6	-1	+13	+4	-4		6
DEEENEE	2040	2040	2047	204.0	2015			1999-	-2019 TI	TANS - <u>[</u>	EFENSI	E					I			0	
DEFENSE	2019	2018	2017	2016	2015	2014	2013	1999- 2012	-2019 TI 2011	TANS - <u>[</u> 2010	2009	E 2008	2007	2006	2005	2004	2003	2002	2001	0 2000	0
POINTS ALLOWED	331	303	356	378	423	2014 438	2013 381	1999- 2012 471	-2019 TI 2011 317	TANS - <u>[</u> 2010 339	2009 402	2008 234	2007 297	2006 400	2005 421	2004 439	2003 324	2002 324	2001 388	0 2000 191	0
POINTS ALLOWED OPP FIRST DOWNS	331 335	303 298	356 323	378 324	423 317	2014 438 357	2013 381 329	1999- 2012 471 358	-2019 TI 2011 317 324	TANS - [ 2010 339 356	2009 402 323	2008 234 276	2007 297 268	2006 400 329	2005 421 294	2004 439 318	2003 324 275	2002 324 297	2001 388 300	0 2000 191 215	0 1 5
POINTS ALLOWED OPP FIRST DOWNS Rushing	<b>331</b> <b>335</b> 95	<b>303</b> <b>298</b> 98	<b>356</b> <b>323</b> 68	<b>378</b> <b>324</b> 70	<b>423</b> <b>317</b> 101	<b>2014</b> <b>438</b> <b>357</b> 119	<b>2013</b> <b>381</b> <b>329</b> 108	1999- 2012 471 358 122	-2019 Tľ 2011 317 324 111	TANS - <u>E</u> 2010 339 356 107	2009 2009 402 323 89	<b>2008</b> <b>234</b> <b>276</b> 81	<b>2007</b> <b>297</b> <b>268</b> 80	<b>2006</b> <b>400</b> <b>329</b> 121	<b>2005</b> <b>421</b> <b>294</b> 89	<b>2004</b> <b>439</b> <b>318</b> 99	<b>2003</b> <b>324</b> <b>275</b> 79	2002 324 297 75	2001 388 300 79	0 2000 191 215 62	0
POINTS ALLOWED OPP FIRST DOWNS	331 335	303 298	356 323	378 324	423 317	2014 438 357	2013 381 329	1999- 2012 471 358	-2019 TI 2011 317 324	TANS - [ 2010 339 356	2009 402 323	2008 234 276	2007 297 268	2006 400 329	2005 421 294	2004 439 318	2003 324 275	2002 324 297	2001 388 300	0 2000 191 215	0
POINTS ALLOWED OPP FIRST DOWNS Rushing	<b>331</b> <b>335</b> 95	<b>303</b> <b>298</b> 98	<b>356</b> <b>323</b> 68	<b>378</b> <b>324</b> 70	<b>423</b> <b>317</b> 101	<b>2014</b> <b>438</b> <b>357</b> 119	<b>2013</b> <b>381</b> <b>329</b> 108	1999- 2012 471 358 122	-2019 Tľ 2011 317 324 111	TANS - <u>E</u> 2010 339 356 107	2009 2009 402 323 89	<b>2008</b> <b>234</b> <b>276</b> 81	<b>2007</b> <b>297</b> <b>268</b> 80	<b>2006</b> <b>400</b> <b>329</b> 121	<b>2005</b> <b>421</b> <b>294</b> 89	<b>2004</b> <b>439</b> <b>318</b> 99	<b>2003</b> <b>324</b> <b>275</b> 79	2002 324 297 75	2001 388 300 79	0 2000 191 215 62	0 1 5
POINTS ALLOWED OPP FIRST DOWNS Rushing Passing	<b>331</b> <b>335</b> 95 213 27	<b>303</b> <b>298</b> 98 182	<b>356</b> <b>323</b> 68 231	<b>378</b> <b>324</b> 70 227	<b>423</b> <b>317</b> 101 192	<b>2014</b> <b>438</b> <b>357</b> 119 211	<b>2013</b> <b>381</b> <b>329</b> 108 191	<b>1999-</b> <b>2012</b> <b>471</b> <b>358</b> 122 210	-2019 TI 2011 317 324 111 187	<b>TANS - [</b> 2010 339 356 107 214	2009 2009 402 323 89 210	<b>2008</b> <b>234</b> <b>276</b> 81 166	<b>2007</b> <b>297</b> <b>268</b> 80 165	<b>2006</b> <b>400</b> <b>329</b> 121 181	<b>2005</b> <b>421</b> <b>294</b> 89 180	<b>2004</b> <b>439</b> <b>318</b> 99 189	<b>2003</b> <b>324</b> <b>275</b> 79 167	<b>2002</b> <b>324</b> <b>297</b> 75 197	<b>2001</b> <b>388</b> <b>300</b> 79 192	0 2000 191 215 62 134	0 1 5 4
POINTS ALLOWED OPP FIRST DOWNS Rushing Passing Penalty	<b>331</b> <b>335</b> 95 213 27	<b>303</b> <b>298</b> 98 182 18	<b>356</b> <b>323</b> 68 231 24	<b>378</b> <b>324</b> 70 227 27	<b>423</b> <b>317</b> 101 192 24	<b>2014</b> <b>438</b> <b>357</b> 119 211 27	<b>2013</b> <b>381</b> <b>329</b> 108 191 30	<b>1999-</b> 2012 471 358 122 210 26	-2019 TI 2011 317 324 111 187 26	<b>TANS - <u>E</u> 2010</b> <b>339</b> <b>356</b> 107 214 35	2009 402 323 89 210 24	<b>2008</b> <b>234</b> <b>276</b> 81 166 29	<b>2007</b> <b>297</b> <b>268</b> 80 165 23	<b>2006</b> <b>400</b> <b>329</b> 121 181 27	<b>2005</b> <b>421</b> <b>294</b> 89 180 25	<b>2004</b> <b>439</b> <b>318</b> 99 189 30	<b>2003</b> <b>324</b> <b>275</b> 79 167 29	<b>2002</b> <b>324</b> <b>297</b> 75 197 25	2001 388 300 79 192 29	0 2000 191 215 62 134 19	0 1 5 4
POINTS ALLOWED OPP FIRST DOWNS Rushing Passing Penalty OPP YARDS GAINED	331 335 95 213 27 5,752	<b>303</b> <b>298</b> 98 182 18 <b>5,334</b>	<b>356</b> <b>323</b> 68 231 24 <b>5,248</b>	<b>378</b> <b>324</b> 70 227 27 <b>5,720</b>	<b>423</b> <b>317</b> 101 192 24 <b>5,475</b>	<b>2014</b> <b>438</b> <b>357</b> 119 211 27 <b>5,968</b>	<b>2013</b> <b>381</b> <b>329</b> 108 191 30 <b>5,407</b>	<b>1999- 2012 471 358</b> 122 210 26 <b>5,999</b>	-2019 TI 2011 317 324 111 187 26 5,682	<b>TANS - <u>E</u> 2010</b> <b>339</b> <b>356</b> 107 214 35 <b>5,883</b>	2009 402 323 89 210 24 5,850	2008 234 276 81 166 29 4,698	2007 297 268 80 165 23 4,665	2006 400 329 121 181 27 5,915	2005 421 294 89 180 25 5,110	<b>2004</b> <b>439</b> <b>318</b> 99 189 30 <b>5,724</b>	<b>2003</b> <b>324</b> <b>275</b> 79 167 29 <b>4,901</b>	2002 324 297 75 197 25 4,964	2001 388 300 79 192 29 5,515	0 2000 191 215 62 134 19 3,814	0 1 5 4 14
POINTS ALLOWED OPP FIRST DOWNS Rushing Passing Penalty OPP YARDS GAINED Avg per Game OPP RUSHING(net)	331 335 95 213 27 27 5,752 359.5	303 298 98 182 18 5,334 333.4	356 323 68 231 24 5,248 328.0	<b>378</b> <b>324</b> 70 227 27 <b>5,720</b> 357.5	<b>423</b> <b>317</b> 101 192 24 <b>5,475</b> 342.2	2014 438 357 119 211 27 5,968 373.0	<b>2013</b> <b>381</b> <b>329</b> 108 191 30 <b>5,407</b> 337.9	<b>1999-</b> 2012 471 358 122 210 26 <b>5,999</b> 374.9	-2019 Tľ 2011 317 324 111 187 26 5,682 355.1	<b>TANS - [</b> 2010 339 356 107 214 35 <b>5,883</b> 367.7	2009 402 323 89 210 24 5,850 365.6	2008 234 276 81 166 29 4,698 293.6	2007 297 268 80 165 23 4,665 291.6	2006 400 329 121 181 27 5,915 369.7	2005 421 294 89 180 25 5,110 319.4	2004 439 318 99 189 30 5,724 357.8	2003 324 275 79 167 29 4,901 306.3	2002 324 297 75 197 25 4,964 310.3	2001 388 300 79 192 29 5,515 344.7	0 2000 191 215 62 134 19 3,814 238.4	0 1 5 4 .4 .4 .00
POINTS ALLOWED OPP FIRST DOWNS Rushing Penalty OPP YARDS GAINED Avg per Game OPP RUSHING(net) Avg per Game	331 335 95 213 27 5,752 359.5 1,672	303 298 98 182 18 5,334 333.4 1,863 116.4	356 323 68 231 24 5,248 328.0 1,420 88.8	378 324 70 227 27 5,720 357.5 1,413 88.3	<b>423</b> <b>317</b> 101 192 24 <b>5,475</b> 342.2 <b>1,797</b> 112.3	2014 438 357 119 211 27 5,968 373.0 2,195 137.2	2013 381 329 108 191 30 5,407 337.9 1,795 112.2	<b>1999-</b> 2012 471 358 122 210 26 <b>5,999</b> 374.9 <b>2,035</b> 127.2	-2019 Tľ 2011 317 324 111 187 26 5,682 355.1 2,053 128.3	TANS - [           2010           339           356           107           214           35           5,883           367.7           1,851	2009 402 323 89 210 24 5,850 365.6 1,711 106.9	2008 234 276 81 166 29 4,698 293.6 1,502	2007 297 268 80 165 23 4,665 291.6 1,478 92.4	2006 400 329 121 181 27 5,915 369.7 2,313 144.6	2005 421 294 89 180 25 5,110 319.4 1,894 118.4	2004 439 318 99 189 30 5,724 357.8 1,917 119.8	2003 324 275 79 167 29 4,901 306.3 1,295 80.9	2002 324 297 75 197 25 4,964 310.3 1,424 89.0	2001 388 300 79 192 29 5,515 344.7 1,431 89.4	0 2000 191 215 62 134 19 3,814 238.4 1,390 86.9	0 1 5 4 4 4 4 5 9
POINTS ALLOWED OPP FIRST DOWNS Rushing Passing Penalty OPP YARDS GAINED Avg per Game OPP RUSHING(net) Avg per Game Rushes	331 335 95 213 27 5,752 359.5 1,672 104.5	303 298 98 182 18 5,334 333.4 1,863 116.4 429	356 323 68 231 24 5,248 328.0 1,420	378 324 70 227 27 5,720 357.5 1,413 88.3 356	423           317           101           192           24           5,475           342.2           1,797           112.3           462	2014 438 357 119 211 27 5,968 373.0 2,195 137.2 515	2013 381 329 108 191 30 5,407 337.9 1,795 112.2 446	1999- 2012 471 358 122 210 26 5,999 374.9 2,035 127.2 483	-2019 TI 2011 317 324 111 187 26 5,682 355.1 2,053 128.3 461	TANS - [           2010           339           356           107           214           35           5,883           367.7           1,851           115.7           474	2009 402 323 89 210 24 5,850 365.6 1,711 106.9 402	2008 234 276 81 166 29 4,698 293.6 1,502 93.9 403	2007 297 268 80 165 23 4,665 291.6 1,478	2006 400 329 121 181 27 5,915 369.7 2,313 144.6 506	2005 421 294 89 180 25 5,110 319.4 1,894 118.4 449	2004 439 318 99 189 30 5,724 357.8 1,917 119.8 421	2003 324 275 79 167 29 4,901 306.3 1,295 80.9 342	2002 324 297 75 197 25 4,964 310.3 1,424 89.0 372	2001 388 300 79 192 29 5,515 344.7 1,431 89.4 405	0 2000 191 215 62 134 19 3,814 238.4 1,390 86.9 387	0 1 5 4 4 4 4 8 9 7
POINTS ALLOWED OPP FIRST DOWNS Rushing Passing Penalty OPP YARDS GAINED Avg per Game OPP RUSHING(net) Avg per Game Rushes Yards per Rush	331 335 95 213 27 <b>) 5,752</b> 359.5 <b>1,672</b> 104.5 415 4.0	303 298 98 182 18 5,334 333.4 1,863 116.4 429 4.3	356 323 68 231 24 5,248 328.0 1,420 88.8 398 3.6	378 324 70 227 27 5,720 357.5 1,413 88.3 356 4.0	<b>423</b> <b>317</b> 101 192 24 <b>5,475</b> 342.2 <b>1,797</b> 112.3 462 3.9	2014 438 357 119 211 27 5,968 373.0 2,195 137.2 515 4.3	2013 381 329 108 191 30 5,407 337.9 1,795 112.2 446 4.0	<b>1999</b> - 2012 <b>471</b> <b>358</b> 122 210 26 <b>5,999</b> 374.9 <b>2,035</b> 127.2 483 4.2	-2019 TI 2011 317 324 111 187 26 5,682 355.1 2,053 128.3 461 4.5	TANS - [           2010           339           356           107           214           35           5,883           367.7           1,851           115.7           474           3.9	2009 402 323 89 210 24 5,850 365.6 1,711 106.9 402 4.3	2008 234 276 81 166 29 4,698 293.6 1,502 93.9 403 3.7	2007 297 268 80 165 23 291.6 1,478 92.4 369 4.0	2006 400 329 121 181 27 5,915 369.7 2,313 144.6 506 4.6	2005 421 294 89 180 25 5,110 319.4 1,894 118.4 449 4.2	2004 439 318 99 30 5,724 357.8 1,917 119.8 421 4.6	2003 324 275 79 167 29 4,901 306.3 1,295 80.9 342 3.8	2002 324 297 75 197 25 4,964 310.3 1,424 89.0 372 3.8	2001 388 300 79 192 29 5,515 344.7 1,431 89.4 405 3.5	0 2000 191 215 62 134 19 3,814 238.4 1,390 86.9 387 3.6	0 1 5 4 4 4 4 4 5 00 7 5
POINTS ALLOWED OPP FIRST DOWNS Rushing Passing Penalty OPP YARDS GAINED Avg per Game OPP RUSHING(net) Avg per Game Rushes Yards per Rush OPP PASSING(net)	331 335 95 213 27 05,752 359.5 1,672 104.5 415 4.0 4,080	303 298 98 182 18 5,334 333.4 1,863 116.4 429 4.3 3,471	356 323 68 231 24 5,248 328.0 1,420 88.8 398 3.6 3,828	378 324 70 227 5,720 357.5 1,413 88.3 356 4.0 4,307	423 317 101 192 24 5,475 342.2 1,797 112.3 462 3.9 3,678	2014 438 357 119 211 27 5,968 373.0 2,195 137.2 515 4.3 3,773	2013 381 329 108 191 30 5,407 337.9 1,795 112.2 446 4.0 <b>3,612</b>	1999- 2012 471 358 122 210 26 5,999 374.9 2,035 127.2 483 4.2 3,964	-2019 TI 2011 317 324 111 187 26 5,682 355.1 2,053 128.3 461 4.5 3,629	TANS - E           2010           339           356           107           214           35           5,883           367.7           1,851           115.7           474           3.9           4,032	2009 402 323 89 210 24 5,850 365.6 1,711 106.9 402 4.3 4,139	2008 234 276 81 166 29 4,698 293.6 1,502 93.9 403 3.7 3,196	2007 297 268 80 165 23 4,665 291.6 1,478 92.4 369 4.0 3,187	2006 400 329 121 181 27 5,915 369.7 2,313 144.6 506 4.6 3,602	2005 421 294 89 180 25 5,110 319.4 1,894 118.4 449 4.2 3,216	2004 439 318 99 30 5,724 357.8 1,917 119.8 421 4.6 <b>3,807</b>	2003 324 275 79 167 29 4,901 306.3 1,295 80.9 342 3.8 3,606	2002 324 297 75 197 25 4,964 310.3 1,424 89.0 372 3.8 3,540	2001 388 300 79 192 29 5,515 344.7 1,431 89.4 405 3.5 4,084	0 2000 191 215 62 134 19 3,814 238.4 1,390 86.9 387 3.6 2,424	0 1 5 4 4 4 4 9 7 5 3
POINTS ALLOWED OPP FIRST DOWNS Rushing Passing Penalty OPP YARDS GAINED Avg per Game Rushes Yards per Rush OPP PASSING(net) Avg per Game	331 335 95 213 27 5,752 359.5 1,672 104.5 415 4.0 4,080 255.0	303 298 98 182 18 5,334 333.4 1,863 116.4 429 4.3 3,471 216.9	356 323 68 231 24 5,248 328.0 1,420 88.8 398 3.6 3,828 239.3	378 324 70 227 5,720 357.5 1,413 88.3 356 4.0 4,307 269.2	423         317           101         192           24         5,475           342.2         1,797           112.3         462           3.9         3,678           229.9	2014 438 357 119 211 27 5,968 373.0 2,195 137.2 515 4.3 3,773 235.8	2013 381 329 108 191 30 5,407 337.9 1,795 112.2 446 4.0 3,612 225.8	1999- 2012 471 358 122 210 26 5,999 374.9 2,035 127.2 483 4.2 3,964 247.8	-2019 TI 2011 317 324 111 187 26 5,682 355.1 2,053 128.3 461 4.5 3,629 226.8	TANS - E           2010           339           356           107           214           35           5,883           367.7           1,851           115.7           474           3.9           4,032           252.0	2009 402 323 89 210 24 5,850 365.6 1,711 106.9 402 4.3 4,139 258.7	2008 234 276 81 166 29 4,698 293.6 1,502 93.9 403 3.7 3,196 199.8	2007 297 268 80 165 23 4,665 291.6 1,478 92.4 369 4.0 3,187 199.2	2006 400 329 121 181 27 5,915 369.7 2,313 144.6 506 4.6 506 4.6 <b>3,602</b> 225.1	2005 421 294 89 180 25 5,110 319.4 1,894 118.4 449 4.2 3,216 201.0	2004 439 318 99 189 30 5,724 357.8 1,917 119.8 421 4.6 3,807 237.9	2003 324 275 79 167 29 4,901 306.3 1,295 80.9 342 3.8 3,606 225.4	2002 324 297 75 197 25 4,964 310.3 1,424 89.0 372 3.8 3,540 221.3	2001 388 300 79 192 29 5,515 344.7 1,431 89.4 405 3.5 4,084 255.3	0 2000 191 215 62 134 19 3,814 238.4 1,390 86.9 387 3.6 2,424 151.5	0 1 5 4 4 4 4 5 7 5 7 5 24 5 5
POINTS ALLOWED OPP FIRST DOWNS Rushing Passing Penalty OPP YARDS GAINED Avg per Game RUSHING(net) Avg per Game Rushes Yards per Rush OPP PASSING(net) Avg per Game Passes Att.	331 335 95 213 27 <b>) 5,752</b> 359.5 <b>1,672</b> 104.5 415 4.0 <b>4,080</b> 255.0 598	303 298 98 182 18 5,334 333.4 1,863 116.4 429 4.3 3,471 216.9 533	356 323 68 231 24 5,248 328.0 1,420 88.8 398 3.6 3,828 239.3 605	378 324 70 227 5,720 357.5 1,413 88.3 356 4.0 4,307 269.2 635	423           317           101           192           24           5,475           342.2           1,797           112.3           462           3.9           3,678           229.9           502	2014 438 357 119 211 27 5,968 373.0 2,195 137.2 515 4.3 3,773 235.8 545	2013 381 329 108 191 30 5,407 337.9 1,795 112.2 446 4.0 3,612 225.8 545	1999- 2012 471 358 122 210 26 5,999 374.9 2,035 127.2 483 4.2 3,964 247.8 564	-2019 TT 2011 317 324 111 187 26 5,682 355.1 2,053 128.3 461 4.5 3,629 226.8 591	TANS - [           2010           339           356           107           214           35           5,883           367.7           1,851           115.7           474           3.9           4,032           252.0           625	2009 402 323 89 210 24 5,850 365.6 1,711 106.9 402 4.3 4,139 258.7 604	2008 234 276 81 166 29 4,698 293.6 1,502 93.9 403 3.7 403 3.7 3,196 199.8 575	2007 297 268 80 165 23 2916 1,478 92.4 369 4.0 3,187 199.2 569	2006 400 329 121 181 27 5,915 369.7 2,313 144.6 506 4.6 506 4.6 3,602 225.1 530	2005 421 89 180 25 5,110 319.4 1,894 118.4 449 4.2 3,216 201.0 470	2004 439 318 99 189 30 5,724 357.8 1,917 119.8 421 4.6 3,807 237.9 524	2003 324 275 79 167 29 4,901 306.3 1,295 80.9 342 3.8 3,606 225.4 546	2002 324 297 75 197 25 4,964 310.3 1,424 89.0 372 3.8 3,540 221.3 562	2001 388 300 79 192 29 5,515 344.7 1,431 89.4 405 3.5 3.5 4,084 255.3 559	0 2000 191 215 62 134 19 3,814 238.4 1,390 86.9 387 3.6 2,424 151.5 466	0 1 5 4 4 4 4 5 5 5 6 7 5 6
POINTS ALLOWED OPP FIRST DOWNS Rushing Passing Penalty OPP YARDS GAINED Avg per Game OPP RUSHING(net) Avg per Game Rushes Yards per Rush OPP PASSING(net) Avg per Game Passes Att. Completed	331 335 95 213 27 5,752 359.5 1,672 104.5 415 4.0 4,080 255.0 598 386	303 298 98 182 18 5,334 333.4 1,863 116.4 429 4.3 3,471 216.9 533 337	356 323 68 231 24 5,248 328.0 1,420 88.8 398 3.6 3,828 239.3 605 369	378 324 70 227 5,720 357.5 1,413 88.3 356 4.0 4,307 269.2 635 388	423           317           101           192           24           5,475           342.2           1,797           112.3           462           3.9           3,678           229.9           502           319	2014 438 357 119 211 27 5,968 373.0 2,195 137.2 515 4.3 3,773 235.8 545 347	2013 381 329 108 191 30 5,407 337.9 1,795 112.2 446 4.0 3,612 225.8 545 344	1999- 2012 471 358 122 210 26 5,999 374.9 2,035 127.2 483 4.2 3,964 247.8 564 374	-2019 TT 2011 317 324 111 187 26 5,682 355.1 2,053 128.3 461 4.5 3,629 226.8 591 369	TANS - [           2010           339           356           107           214           35           5,883           367.7           1,851           115.7           4,032           252.0           625           410	2009 402 323 89 210 24 5,850 365.6 1,711 106.9 402 4.3 4,139 258.7 604 404	2008 234 276 81 166 29 4,698 293.6 1,502 93.9 403 3.7 3,196 199.8 575 342	2007 297 268 80 165 23 2916 1,478 92.4 369 4.0 3,187 199.2 569 349	2006 400 329 121 181 27 5,915 369.7 2,313 144.6 506 4.6 3,602 225.1 530 335	2005 421 89 180 25 5,110 319.4 1,894 118.4 449 4.2 3,216 201.0 470 296	2004 439 318 99 189 30 5,724 357.8 1,917 119.8 421 4.6 3,807 237.9 524 333	2003 324 275 79 167 29 4,901 306.3 1,295 80.9 342 3.8 3,606 225.4 546 332	2002 324 297 75 197 25 4,964 310.3 1,424 89.0 372 3.8 3,540 221.3 562 339	2001 388 300 79 192 29 5,515 344.7 1,431 89.4 405 3.5 3.5 4,084 255.3 559 328	0 2000 191 215 62 134 19 3,814 238.4 1,390 86.9 387 3.6 2,424 151.5 466 242	0 1 5 4 4 4 9 9 7 5 2 4 4 5 5 2
POINTS ALLOWED OPP FIRST DOWNS Rushing Penalty OPP YARDS GAINED Avg per Game OPP RUSHING(net) Avg per Game Rushes Yards per Rush OPP PASSING(net) Avg per Game Passes Att. Completed Pct Completed	331 335 95 213 27 5,752 359.5 1,672 104.5 415 4.0 4,080 255.0 598 386 64.5	303 298 98 182 18 5,334 333.4 1,863 116.4 429 4.3 3,471 216.9 533 337 63.2	356 323 68 231 24 5,248 328.0 1,420 88.8 398 3.6 3,828 239.3 605 369 61.0	378 324 70 227 5,720 357.5 1,413 88.3 356 4.0 4,307 269.2 635 388 61.1	423           317           101           192           24           5,475           342.2           1,797           112.3           462           3.9           3,678           229.9           502           319           63.5	2014 438 357 119 211 27 5,968 373.0 2,195 137.2 515 4.3 3,773 235.8 545 347 63.7	2013 381 329 108 191 30 5,407 337.9 1,795 112.2 446 4.0 3,612 225.8 545 344 63.1	1999- 2012 471 358 122 210 26 5,999 374.9 2,035 127.2 483 4.2 3,964 247.8 564 374 66.3	-2019 TT 2011 317 324 111 187 26 5,682 355.1 2,053 128.3 461 4.5 3,629 226.8 591 369 62.4	TANS - E           2010           339           356           107           214           35           5,883           367.7           1,851           115.7           4,74           3.9           4,032           252.0           625           410           65.6	2009 402 323 89 210 24 5,850 365.6 1,711 106.9 402 4.3 4,139 258.7 604 404 66.9	2008 234 276 81 166 29 4,698 293.6 1,502 93.9 403 3.7 3,196 199.8 575 342 59.5	2007 268 80 165 23 4,665 291.6 1,478 92.4 369 4.0 3,187 199.2 569 349 61.3	2006 400 329 121 181 27 5,915 369.7 2,313 144.6 506 4.6 506 4.6 3,602 225.1 530 335 63.2	2005 421 294 89 180 25 5,110 319.4 1,894 118.4 449 4.2 3,216 201.0 470 296 63.0	2004 439 318 99 30 5,724 357.8 1,917 119.8 421 4.6 3,807 237.9 524 333 63.5	2003 324 275 79 167 29 4,901 306.3 1,295 80.9 342 3.8 3,606 225.4 546 332 60.8	2002 324 297 75 197 25 4,964 310.3 1,424 89.0 372 3.8 3,540 221.3 562 339 60.3	2001 388 300 79 192 29 5,515 344.7 1,431 89.4 405 3.5 4,084 255.3 559 328 58.7	0 2000 191 215 62 134 19 3,814 238.4 1,390 86.9 387 3.6 2,424 151.5 466 242 51.9	0 1 5 4 4 4 4 5 7 5 5 5 2 9
POINTS ALLOWED OPP FIRST DOWNS Rushing Passing Penalty OPP YARDS GAINED Avg per Game Rushes Yards per Rush OPP RUSHING(net) Avg per Game PASSING(net) Avg per Game Passes Att. Completed Pct Completed Sacked	331 335 95 213 27 5,752 359.5 1,672 104.5 415 4.080 255.0 598 386 64.5 43	303 298 98 182 18 5,334 333.4 1,863 116.4 429 4.3 3,471 216.9 533 337 63.2 39	356 323 68 231 24 5,248 328.0 1,420 88.8 398 3.6 3,828 239.3 605 369 61.0 43	378 324 70 227 5,720 357.5 1,413 88.3 356 4.0 4,307 269.2 635 388 61.1 40	<b>423</b> <b>317</b> 101 192 24 <b>5,475</b> 342.2 <b>1,797</b> 112.3 462 3.9 <b>3,678</b> 229.9 502 319 63.5 39	2014 438 357 119 211 27 5,968 373.0 2,195 137.2 515 4.3 3,773 235.8 545 347 63.7 39	2013 381 329 108 191 30 5,407 337.9 1,795 112.2 446 4.0 3,612 225.8 545 344 63.1 36	<b>1999</b> - 2012 <b>471</b> <b>358</b> 122 210 26 <b>5,999</b> 374.9 <b>2,035</b> 127.2 483 4.2 <b>3,964</b> 247.8 564 374 66.3 39	-2019 TT 2011 317 324 111 187 26 5,682 355.1 2,053 128.3 461 4.5 3,629 226.8 591 369 62.4 28	TANS - E           2010           339           356           107           214           35           5,883           367.7           1,851           115.7           4,74           3.9           252.0           625           410           65.6           40	2009 402 323 89 210 24 5,850 365.6 1,711 106.9 402 4.3 4,139 258.7 604 404 66.9 32	2008 234 276 81 166 29 4,698 293.6 1,502 93.9 403 3.7 3,196 199.8 575 342 59.5 342	2007 268 80 165 23 4,665 291.6 1,478 92.4 369 4.0 3,187 199.2 569 349 61.3 40	2006 400 329 121 81 27 5,915 369.7 2,313 144.6 506 4.6 506 4.6 225.1 530 335 63.2 26	2005 421 294 89 180 25 5,110 319.4 1,894 118.4 449 4.2 3,216 201.0 470 296 63.0 41	2004 439 99 189 30 5,724 357.8 1,917 119.8 421 4.6 3,807 237.99 524 333 63.5 32	2003 324 275 79 167 29 4,901 306.3 1,295 80.9 342 3,80 3,606 225.4 546 332 60.8 38	2002 324 297 75 197 25 4,964 310.3 1,424 89.0 372 3.8 3,562 23.8 562 339 60.3 40	2001 388 300 79 192 29 5,515 344.7 1,431 89.4 405 3.5 4,084 255.3 559 328 58.7 32	0 2000 191 215 62 134 19 3,814 238.4 1,390 86.9 387 3.6 2,424 151.5 466 242 51.9 55	0 1 5 4 4 4 5 5 7 6 7 6 7 7 6 2 2 9
POINTS ALLOWED OPP FIRST DOWNS Rushing Passing Penalty OPP YARDS GAINED Avg per Game OPP RUSHING(net) Avg per Game Rushes Yards per Rush OPP PASSING(net) Avg per Game Passes Att. Completed Pct Completed Sacked Yards Lost	331 335 95 213 27 5,752 359.5 1,672 104.5 415 4.0 4,080 255.0 598 386 64.5	303 298 98 182 18 5,334 333.4 1,863 116.4 429 4.3 3,471 216.9 533 337 63.2	356 323 68 231 24 5,248 328.0 1,420 88.8 398 3.6 3,828 239.3 605 369 61.0	378 324 70 227 5,720 357.5 1,413 88.3 356 4.0 4,307 269.2 635 388 61.1 40 278	<b>423</b> <b>317</b> 101 192 24 <b>5,475</b> 342.2 <b>1,797</b> 112.3 462 3.9 <b>3,678</b> 229.9 502 319 63.5 39 271	2014 438 357 119 211 27 5,968 373.0 2,195 137.2 515 4.3 235.8 545 347 63.7 39 222	2013 381 329 108 191 30 5,407 337.9 1,795 112.2 446 4.0 3,612 225.8 545 344 63.1 36 227	1999- 2012 471 358 122 210 26 5,999 374.9 2,035 127.2 483 4.2 3,964 247.8 564 374 66.3	-2019 TT 2011 317 324 111 187 26 5,682 355.1 2,053 128.3 461 4.5 3,629 226.8 591 369 62.4 28 180	TANS - I           2010           339           356           107           214           35           5,883           367.7           1,851           115.7           474           3.9           4,032           252.0           625           410           65.6           40           272	2009 402 323 89 210 24 5,850 365.6 1,711 106.9 402 4.3 4,139 258.7 604 404 66.9	2008 234 276 81 166 29 4,698 293.6 1,502 93.9 403 3.7 3,196 199.8 575 342 59.5	2007 268 80 165 23 4,665 291.6 1,478 92.4 369 4.0 3,187 199.2 569 349 61.3	2006 400 329 121 181 27 5,915 369.7 2,313 144.6 506 4.6 2,313 144.6 506 4.6 2,313 3,602 2,510 3,35 63,2 2,6 148	2005 421 294 89 180 25 5,110 319.4 1,894 118.4 449 4.2 3,216 201.0 470 296 63.0	2004 439 318 99 189 30 5,724 357.8 1,917 119.8 421 4.6 3,807 237.9 524 333 63.5 32 220	2003 324 275 79 167 29 4,901 306.3 1,295 80.9 342 3.8 3,606 225.4 546 332 60.8 38 223	2002 324 297 75 197 25 4,964 310.3 1,424 89.0 372 3.8 3,540 221.3 562 339 60.3	2001 388 300 79 192 29 5,515 344.7 1,431 89.4 405 3.5 4,084 255.3 559 328 58.7	0 2000 191 215 62 134 19 3,814 238.4 1,390 86.9 387 3.6 2,424 151.5 466 2422 51.9 55 337	0 1 5 4 4 4 5 5 7 6 2 9 9 7 7 7 7 7 7 7 7 7 7 7 7 7 7 7 7 7
POINTS ALLOWED OPP FIRST DOWNS Rushing Passing Penalty OPP YARDS GAINED Avg per Game Rushes Yards per Rush OPP RUSHING(net) Avg per Game PASSING(net) Avg per Game Passes Att. Completed Pct Completed Sacked	331 335 95 213 27 5,752 359.5 1,672 104.5 415 4.080 255.0 598 386 64.5 43	303 298 98 182 18 5,334 333.4 1,863 116.4 429 4.3 3,471 216.9 533 337 63.2 39	356 323 68 231 24 5,248 328.0 1,420 88.8 398 3.6 3,828 239.3 605 369 61.0 43	378 324 70 227 5,720 357.5 1,413 88.3 356 4.0 4,307 269.2 635 388 61.1 40	<b>423</b> <b>317</b> 101 192 24 <b>5,475</b> 342.2 <b>1,797</b> 112.3 462 3.9 <b>3,678</b> 229.9 502 319 63.5 39	2014 438 357 119 211 27 5,968 373.0 2,195 137.2 515 4.3 3,773 235.8 545 347 63.7 39	2013 381 329 108 191 30 5,407 337.9 1,795 112.2 446 4.0 3,612 225.8 545 344 63.1 36	<b>1999</b> - 2012 <b>471</b> <b>358</b> 122 210 26 <b>5,999</b> 374.9 <b>2,035</b> 127.2 483 4.2 <b>3,964</b> 247.8 564 374 66.3 39	-2019 TT 2011 317 324 111 187 26 5,682 355.1 2,053 128.3 461 4.5 3,629 226.8 591 369 62.4 28	TANS - [           2010           339           356           107           214           35           5,883           367.7           1,851           115.7           4,74           3.9           252.0           625           410           65.6           40	2009 402 323 89 210 24 5,850 365.6 1,711 106.9 402 4.3 4,139 258.7 604 404 66.9 32	2008 234 276 81 166 29 4,698 293.6 1,502 93.9 403 3.7 3,196 199.8 575 342 59.5 342	2007 268 80 165 23 4,665 291.6 1,478 92.4 369 4.0 3,187 199.2 569 349 61.3 40	2006 400 329 121 181 27 5,915 369.7 2,313 144.6 506 4.6 506 4.6 225.1 530 335 63.2 26	2005 421 294 89 180 25 5,110 319.4 1,894 118.4 449 4.2 3,216 201.0 470 296 63.0 41	2004 439 99 189 30 5,724 357.8 1,917 119.8 421 4.6 3,807 237.99 524 333 63.5 32	2003 324 275 79 167 29 4,901 306.3 1,295 80.9 342 3,80 3,606 225.4 546 332 60.8 38	2002 324 297 75 197 25 4,964 310.3 1,424 89.0 372 3.8 3,562 23.8 562 339 60.3 40	2001 388 300 79 192 29 5,515 344.7 1,431 89.4 405 3.5 4,084 255.3 559 328 58.7 32	0 2000 191 215 62 134 19 3,814 238.4 1,390 86.9 387 3.6 2,424 151.5 466 242 51.9 55	0 1 5 4 4 4 5 5 7 6 2 9 9 7 7 7 7 7 7 7 7 7 7 7 7 7 7 7 7 7
POINTS ALLOWED OPP FIRST DOWNS Rushing Passing Penalty OPP YARDS GAINED Avg per Game OPP RUSHING(net) Avg per Game Rushes Yards per Rush OPP PASSING(net) Avg per Game Passes Att. Completed Pct Completed Sacked Yards Lost	331 335 95 213 27 5,752 359.5 1,672 104.5 415 4.080 255.0 598 386 64.5 43 276	303 298 98 182 18 5,334 333.4 1,863 116.4 429 4.3 3,471 216.9 533 337 63.2 39 248	356 323 68 231 24 5,248 328.0 1,420 88.8 398 3.6 3,828 239.3 605 369 61.0 43 272	378 324 70 227 5,720 357.5 1,413 88.3 356 4.0 4,307 269.2 635 388 61.1 40 278	<b>423</b> <b>317</b> 101 192 24 <b>5,475</b> 342.2 <b>1,797</b> 112.3 462 3.9 <b>3,678</b> 229.9 502 319 63.5 39 271	2014 438 357 119 211 27 5,968 373.0 2,195 137.2 515 4.3 235.8 545 347 63.7 39 222	2013 381 329 108 191 30 5,407 337.9 1,795 112.2 446 4.0 3,612 225.8 545 344 63.1 36 227	1999- 2012 471 358 122 210 26 5,999 374.9 2,035 127.2 483 4.2 3,964 247.8 564 374 66.3 39 241	-2019 TT 2011 317 324 111 187 26 5,682 355.1 2,053 128.3 461 4.5 3,629 226.8 591 369 62.4 28 180	TANS - I           2010           339           356           107           214           35           5,883           367.7           1,851           115.7           474           3.9           4,032           252.0           625           410           65.6           40           272	2009 402 323 89 210 24 5,850 365.6 1,711 106.9 402 4.3 4,139 258.7 604 404 66.9 32 2224	E 2008 234 276 81 166 29 293.6 1,502 93.9 403 3.7 3,196 199.8 575 342 59.5 342 59.5 44 262	2007 268 80 165 23 4,665 291.6 1,478 92.4 369 4.0 3,187 199.2 569 349 61.3 40 241	2006 400 329 121 181 27 5,915 369.7 2,313 144.6 506 4.6 2,313 144.6 506 4.6 2,313 3,602 2,510 3,35 63,2 2,6 148	2005 421 294 89 180 25 5,110 319.4 118.4 449 4.2 3,216 201.0 470 296 63.0 410 246	2004 439 318 99 189 30 5,724 357.8 1,917 119.8 421 4.6 3,807 237.9 524 333 63.5 32 220	2003 324 275 79 167 29 4,901 306.3 1,295 80.9 342 3.8 3,606 225.4 546 332 60.8 38 223	2002 324 297 75 197 25 4,964 310.3 1,424 89.0 372 3.8 3,540 221.3 562 339 60.3 40 213	2001 388 300 79 192 29 5,515 344.7 1,431 89.4 405 3.5 3.5 5 4,084 255.3 559 328 559 328 58.7 32 175	0 2000 191 215 62 134 19 3,814 238.4 1,390 86.9 387 3.6 2,424 151.5 466 2422 51.9 55 337	0 1 5 4 4 4 4 5 7 5 6 2 2 9 9 7 7 7 7 7 7
POINTS ALLOWED OPP FIRST DOWNS Rushing Passing Penalty OPP YARDS GAINED Avg per Game OPP RUSHING(net) Avg per Game Rushes Yards per Rush OPP PASSING(net) Avg per Game Passes Att. Completed Pct Completed Sacked Yards Lost INTERCEPTED BY	331 335 95 213 27 5,752 359.5 1,672 104.5 415 4.0 4,080 255.0 598 386 64.5 43 276 14	303 298 98 182 183 5,334 333.4 1,863 116.4 429 4.3 3,471 216.9 533 337 63.2 39 248 11	356 323 68 231 24 5,248 328.0 1,420 88.8 398 3.6 3,828 239.3 605 369 61.0 43 272 12	378 324 70 227 27 5,720 357.5 1,413 88.3 356 4.0 4,307 269.2 635 388 61.1 40 278 12	423           317           101           192           24           5,475           342.2           1,797           112.3           462           3.9           3,678           229.9           502           319           63.5           39           271           11	2014 438 357 119 211 27 5,968 373.0 2,195 137.2 515 4.3 3,773 235.8 545 347 63.7 39 222 12	2013 381 329 108 191 30 5,407 337.9 1,795 112.2 446 4.0 3,612 225.8 545 344 63.1 36 227 13	1999- 2012 471 358 122 210 26 5,999 374.9 2,035 127.2 483 4.2 3,964 247.8 564 374 663 374 664 374 664 374 374 9 241 19	-2019 TT 2011 317 324 111 187 26 5,682 355.1 2,053 128.3 461 4.5 3,629 226.8 591 369 62.4 28 180 11	TANS - [           2010           339           356           107           214           35           5,883           367.7           1,851           115.7           474           3.9           4,032           252.0           625           410           65.6           40           272           17	2009 402 323 89 210 24 5,850 365.6 1,711 106.9 402 4.3 4,139 258.7 604 404 66.9 32 224 20	E 2008 234 276 81 166 29 4,698 293.6 1,502 93.9 403 3.7 403 3.7 3,196 199.8 575 342 59.5 342 59.5 44 262 20	2007 297 268 80 165 23 4,665 291.6 1,478 92.4 369 4.0 3,187 199.2 569 349 61.3 40 241 22	2006 400 329 121 181 27 5,915 369.7 2,313 144.6 506 4.6 3,602 225.1 530 335 63.2 26 148 17	2005 421 294 89 180 25 5,110 319.4 1,894 118.4 449 4.2 3,216 201.0 470 296 63.0 41 246 9	2004 439 99 189 30 5,724 357.8 1,917 119.8 421 4.6 3,807 237.9 524 333 63.5 32 220 18	2003 324 275 79 167 29 4,901 306.3 1,295 80.9 342 3.8 3,606 225.4 546 332 60.8 38 225.4 546 332 60.8 38 223	2002 324 297 75 197 25 4,964 310.3 1,424 89.0 372 3.8 3,540 221.3 562 339 60.3 562 339 60.3 40 213 40	2001 388 300 79 192 29 5,515 344.7 1,431 89.4 405 3.5 4,084 255.3 559 328 58.7 328 58.7 32 175 13	0 2000 191 215 62 134 19 3,814 238.4 1,390 86.9 387 3.6 2,424 151.5 466 242 51.5 466 242 51.5 337 17	0 1 5 4 4 4 4 5 7 5 7 7 5 7 7 5
POINTS ALLOWED OPP FIRST DOWNS Rushing Passing Penalty OPP YARDS GAINED Avg per Game OPP RUSHING(net) Avg per Game Rushes Yards per Rush OPP PASSING(net) Avg per Game Passes Att. Completed Pct Completed Sacked Yards Lost INTERCEPTED BY Yards Returned	331 335 95 213 27 5,752 359.5 1,672 104.5 4.0 4,080 255.0 598 386 64.5 386 64.5 43 276 14 158 1	303 298 98 182 18 5,334 3334 116.4 429 4.3 3,471 216.9 533 337 63.2 39 248 11 120	356 323 68 231 24 5,248 328.0 1,420 88.8 398 3.6 3,828 239.3 605 369 61.0 43 272 154	378 324 70 227 27 5,720 357.5 1,413 88.3 356 4.0 4,307 269.2 635 388 61.1 40 278 40 278 40 268	423           317           101           192           24           5,475           342.2           1,797           112.3           462           3.9           3,678           229.9           502           319           63.5           39           271           1164	2014 438 357 119 211 27 5,968 373.0 2,195 137.2 515 4.3 3,773 235.8 545 347 63.7 63.7 39 2222 122	2013 381 329 108 191 30 5,407 337.9 1,795 112.2 446 4.0 3,612 225.8 545 344 63.1 36 227 13 113	1999- 2012 471 358 122 210 26 5,999 374.9 2,035 127.2 483 4.2 3,964 247.8 564 374 66.3 374 66.3 39 241 19 358	-2019 TT 2011 317 324 111 187 26 5,682 355.1 2,053 128.3 461 4.5 3,629 226.8 591 369 62.4 28 180 11 179	TANS - [           2010           339           356           107           214           35           5,883           367.7           1,851           115.7           474           3.9           4,032           252.0           625           410           655           400           272           17           198	2009 402 323 89 210 24 5,850 365.6 1,711 106.9 402 4.3 4,139 258.7 604 404 66.9 32 2224 20 433	E 2008 234 276 81 166 29 4,698 293.6 1,502 93.9 403 3.7 3,196 199.8 575 342 59.5 342 59.5 342 59.5 342 59.4 262 20 351	2007 297 268 80 165 23 4,665 291.6 1,478 92.4 369 4.0 3,187 199.2 569 349 61.3 40 241 22 358	2006 400 329 121 181 27 5,915 369.7 2,313 144.6 506 4.6 3,602 225.1 530 335 63.2 26 148 148 17 282	2005 421 294 89 180 25 5,110 319.4 1,894 118.4 449 4.2 3,216 201.0 470 296 63.0 470 296 63.0 41 246 <b>9</b> 129	2004 439 99 189 30 5,724 357.8 1,917 119.8 421 4.6 3,807 237.9 524 333 63.5 32 220 18 285	2003 324 275 79 167 29 4,901 306.3 1,295 80.9 342 3.8 3,606 225.4 546 332 60.8 332 60.8 38 223 21 312	2002 324 297 197 25 4,964 310.3 1,424 89.0 372 3.8 3,540 221.3 562 339 60.3 40 0.213 40 213	2001 388 300 79 192 29 5,515 344.7 1,431 89.4 405 3.5 4,084 255.3 559 328 559 328 559 328 559 328 557 328 587 587 587 587 587 587 587 58	0 2000 191 215 62 134 19 3,814 238.4 1,390 86.9 387 3.6 2,424 151.5 466 242 51.9 55 337 17 285	0 1 5 4 4 4 9 9 7 3 3 2 4 4 5 2 9 9 7 5
POINTS ALLOWED OPP FIRST DOWNS Rushing Passing Penalty OPP YARDS GAINED Avg per Game OPP RUSHING(net) Avg per Game Rushes Yards per Rush OPP PASSING(net) Avg per Game Passes Att. Completed Pct Completed Sacked Yards Lost INTERCEPTED BY Yards Returned Returned for TD	331 335 95 213 27 5,752 359.5 1,672 104.5 4.0 4,080 255.0 598 386 64.5 386 64.5 43 276 14 158 1	303 298 98 182 18 5,334 333.4 116.4 429 4.3 3,471 216.9 533 337 63.2 39 248 11 120 2	356 323 68 231 24 5,248 328.0 1,420 88.8 398 3.6 3,828 239.3 605 369 61.0 43 272 154 0	378 324 70 227 27 5,720 357.5 1,413 88.3 356 4.0 4,307 269.2 635 388 61.1 40 278 278 12 68 0	423           317           101           192           24           5,475           342.2           1,797           112.3           462           3.9           3,678           229.9           502           319           63.5           39           271           164           1	2014 438 357 119 211 27 5,968 373.0 2,195 137.2 515 4.3 3,773 235.8 545 347 63.7 39 222 122 122 1	2013 381 329 108 191 30 5,407 337.9 1,795 112.2 446 4.0 3,612 225.8 545 344 63.1 36 227 13 113 1	1999- 2012 471 358 122 210 26 5,999 374.9 2,035 127.2 483 4.2 3,964 247.8 564 374 66.3 39 241 19 358 4	-2019 TT 2011 317 324 111 187 26 5,682 355.1 2,053 128.3 461 4.5 3,629 226.8 591 369 62.4 28 180 62.4 28 180 17 179 1	TANS - [           2010           339           356           107           214           35           5,883           367.7           1,851           115.7           4,932           252.0           625           410           65.6           40           272           17           198           1	2009 402 323 89 210 24 5,850 365.6 1,711 106.9 402 4.3 4,139 258.7 604 404 66.9 32 224 20 433 4	2008 234 276 81 166 29 4,698 293.6 1,502 93.9 403 3.7 3,196 199.8 575 342 59.5 44 262 20 351 3	2007 268 80 165 23 4,665 291.6 1,478 92.4 369 4.0 3,187 199.2 569 349 61.3 40 241 22 358 2	2006 400 329 121 81 27 5,915 369.7 2,313 144.6 506 4.6 3,602 225.1 530 335 63.2 26 148 248 17 282 28	2005 421 294 89 180 25 5,110 319.4 118.4 4.2 3,216 201.0 4.70 296 63.0 470 296 63.0 41 246 <b>9</b> 129 2	2004 439 99 189 30 5,724 357.8 1,917 119.8 421 4.6 3,807 237.9 524 333 63.5 32 220 18 285 1	2003 324 275 79 167 29 4,901 306.3 1,295 80.9 342 3.8 3,606 225.4 546 332 60.8 38 225.4 546 332 60.8 38 225.4 546 332 60.8 38 223 312 312 3	2002 324 297 75 197 25 4,964 310.3 1,424 89.0 372 3.8 3,540 221.3 562 339 60.3 40 213 562 339 60.3 40 213 562 339 60.3 40 213 562 339 60.3 40 213 28	2001 388 300 79 192 29 5,515 344.7 1,431 89.4 405 3.5 3.5 4,084 255.3 559 328 58.7 32 175 13 78 0 36 13 78 0 36 13 13 18 18 18 18 18 18 18 18 18 18	0 2000 191 215 62 134 19 3,814 238.4 1,390 86.9 387 3.6 2,424 151.5 466 242 51.9 55 337 17 285 4 28	0 1 5 4 4 4 9 9 7 5 5 2 9 9 7 5
POINTS ALLOWED OPP FIRST DOWNS Rushing Passing Penalty OPP YARDS GAINED Avg per Game OPP RUSHING(net) Avg per Game Rushes Yards per Rush OPP PASSING(net) Avg per Game Passes Att. Completed Pact Completed Sacked Yards Lost INTERCEPTED BY Yards Returned for TD OPP PUNT RETURNS Avg return	331 335 95 213 359.5 5,752 359.5 1,672 104.5 415 4.0 255.0 598 386 64.5 43 276 14 158 386 64.5 43 276 14 158 30 9.0	303 298 98 182 18 5,334 333.4 116.4 429 4.3 3,471 216.9 533 337 63.2 39 248 11 120 2 2 33 9.0	356 323 68 231 24 5,248 328.0 1,420 88.8 398 3.6 3,98 3.6 3,98 3,60 5,369 61.0 43 272 154 43 272 12 154 0 0 41 7.0	378 324 70 227 27 5,720 357.5 1,413 88.3 356 4.0 4,307 269.2 635 388 61.1 40 278 278 12 635 388 61.1 40 278 0 36 9.6	423           317           101           192           24           5,475           342.2           1,797           112.3           462           3.9           3,678           229.9           502           319           63.5           39           2711           164           1           47           12.9	2014 438 357 119 211 27 5,968 373.0 2,195 137.2 515 4.3 3,773 235.8 545 347 63.7 39 222 12 12 12 12 12 12 12 13 235.8 235.8 24 24 25 25 25 25 25 25 25 25 25 25	2013 381 329 108 191 30 5,407 337.9 1,795 112.2 446 4.0 3,612 225.8 545 344 63.1 36 227 13 113 1 35 6.0	1999- 2012 471 358 122 210 26 5,999 374.9 2,035 127.2 483 4.2 3,964 247.8 564 374 66.3 39 241 19 358 4 241 19 358 4 39 10.4	-2019 TT 2011 317 324 111 187 26 5,682 355.1 2,053 128.3 461 4.5 3,629 226.8 591 369 62.4 28 180 11 179 1 36 6.1	TANS - [           2010           339           356           107           214           35           5,883           367.7           1,851           115.7           4,032           252.0           625           410           65.6           40           272           17           198           1           35           6.1	2009 402 323 89 210 24 5,850 365.6 1,711 106.9 402 4.3 4,139 258.7 604 404 66.9 32 224 200 403 4,139 258.7 604 404 66.9 32 224 200 403 4,139 224 200 4,139 258.7 604 404 605 224 200 402 224 200 402 225 224 200 402 258.7 604 404 605 224 224 224 225 225 224 225 225	2008 234 276 81 166 29 4,698 293.6 1,502 93.9 403 3.7 3,196 199.8 575 342 59.5 44 262 20 351 3 3 3 20 9.1	2007 268 80 165 23 4,665 291.6 1,478 92.4 369 4.0 3,187 199.2 569 349 61.3 40 241 258 349 61.3 40 241 251 258 349 61.3 40 241 258 358 2 31 8.8	2006 400 329 121 27 5,915 369.7 2,313 144.6 506 4.6 506 4.6 3,602 225.1 530 335 63.2 26 148 17 282 26 148 17 282 2 2 33 8.4	2005 421 294 89 180 25 5,110 319.4 118.4 449 4.2 3,216 201.0 296 63.0 41 296 63.0 41 246 9 129 2 2 2 2 32 4.5	2004 439 99 189 30 5,724 357.8 1,917 119.8 421 4.6 3,807 237.9 524 333 63.5 32 220 18 285 1 1 8 285 1 1 8 285 1 1 8 285 32 220	2003 324 275 79 167 29 4,901 306.3 1,295 80.9 342 3.8 3,606 225.4 546 332 60.8 38 223 21 312 3 30 9.2	2002 324 297 75 197 25 4,964 310.3 1,424 89.0 372 3.8 3,540 221.3 562 339 60.3 40 213 60.3 40 213 8 8 3 9 8 3 8 18 198 13.9	2001 388 300 79 192 29 5,515 344.7 1,431 89.4 405 3.5 4,084 255.3 559 328 559 328 58.7 32 175 13 78 0 0 36 7.3	0 2000 191 215 62 134 199 3,814 238.4 1,390 86.9 387 3.60 2,424 151.5 466 242 51.9 55 337 17 285 4 28 55 337	0 1 5 4 4 4 9 9 7 5 2 9 9 7 5 7 5 7 5 7 5 7 5 7 5 7 5 7 5 7 7 5 7 7 7 7 7 7 7 7 7 7 7 7 7
POINTS ALLOWED OPP FIRST DOWNS Rushing Passing Penalty OPP YARDS GAINED Avg per Game OPP RUSHING(net) Avg per Game Rushes Yards per Rush OPP PASSING(net) Avg per Game Passes Att. Completed Pact Completed Sacked Yards Lost INTERCEPTED BY Yards Returned for TD OPP PUNT RETURNS Avg return OPP KICKOFF RET	331 335 95 213 359.5 1,672 104.5 415 4.0 4,080 2550 598 386 64.5 43 276 14 158 386 64.5 43 276 14 158 386 64.5 43 276 385 386 64.5 43 276 385 386 64.5 43 276 386 64.5 43 276 386 64.5 43 276 386 64.5 43 276 386 64.5 43 276 386 64.5 43 276 386 64.5 43 276 386 64.5 43 276 386 64.5 43 276 386 64.5 43 276 386 64.5 43 276 386 64.5 43 276 387 386 64.5 43 276 386 386 64.5 43 276 387 386 64.5 43 276 387 386 64.5 43 276 14 386 598 386 64.5 43 276 30 376 376 386 64.5 43 276 376 376 376 376 376 376 376 3	303 298 98 182 18 5,334 333.4 1,863 116.4 429 4.3 3,471 216.9 533 337 63.2 39 248 11 120 2 33 9.0 25	356 323 68 231 24 5,248 328.0 1,420 88.8 398 3.6 3,828 239.3 605 369 61.0 43 272 154 0 41 7.0 32	378 324 70 227 5,720 357.5 1,413 88.3 356 4.0 4,307 269.2 635 388 61.1 40 278 12 635 388 61.1 40 278 12 635 388 61.1 40 278 12 635 388 61.1 40 278 27 26 36 21 27 27 27 27 27 27 27 27 27 27 27 27 27	423           317           101           192           24           5,475           342.2           1,797           112.3           462           3.9           3,678           229.9           502           319           63.5           39           2711           164           1           164           12.9           22	2014 438 357 119 211 27 5,968 373.0 2,195 137.2 515 4.3 3,773 235.8 545 347 63.7 39 222 12 12 12 12 12 13 3,773 3,773 235.8 545 347 63.7 39 222 12 12 13 13 13 13 13 13 13 13 13 13	2013 381 329 108 191 30 5,407 337.9 1,795 112.2 446 4.0 3,612 225.8 545 344 63.1 36 227 13 113 1 35 6.0 45	1999- 2012 471 358 122 210 26 5,999 374.9 2,035 127.2 483 4.2 3,964 247.8 564 374 66.3 39 241 19 358 4 39 241 19 358 4 39 10.4 33	-2019 TT 2011 317 324 111 187 26 5,682 355.1 2,053 128.3 461 4.5 3,629 226.8 591 369 62.4 28 180 11 179 12 36 6.1 30 30 30 30 30 30 30 30 30 30	TANS - E           2010           339           356           107           214           35           5,883           367.7           1,851           115.7           4,032           252.0           625           410           65.6           40           272           17           198           1           35           6.1           56	2009 402 323 89 210 24 5,850 365.6 1,711 106.9 402 4.3 4,139 258.7 604 404 66.9 32 224 200 403 4,139 258.7 604 404 66.9 32 224 200 403 4,139 7.2 7,2 71	2008 234 276 81 166 29 4,698 293.6 1,502 93.9 403 3.7 6 3,196 199.8 575 342 59.5 44 262 20 351 3 20 351 3 4 262 20 351 3 3 20 9.1 3 3 2 9.1 3 6	2007 268 80 165 23 4,665 291.6 1,478 92.4 369 4.0 3,187 199.2 569 349 61.3 40 241 22 358 2 349 61.3 40 241 22 358 2 31 8.8	2006 400 329 121 181 27 5,915 369.7 2,313 144.6 506 4.6 506 4.6 225.1 530 335 63.2 26 148 17 282 26 148 17 282 26 148 53 33 58 4.4	2005 421 294 89 180 25 5,110 319.4 118.4 449 4.2 3,216 201.0 296 63.0 41 296 63.0 41 246 9 129 2 2 2 32 4.5 57	2004 439 318 99 30 5,724 357.8 1,917 119.8 421 4.6 3,807 237.9 524 333 63.5 32 220 18 285 1 285 1 31 6.3	2003 324 275 79 167 29 4,901 306.3 1,295 80.9 342 3.8 3,606 225.4 546 332 60.8 38 223 21 312 30 9.2 81	2002 324 297 75 197 25 4,964 310.3 1,424 89.0 372 3.8 3,540 221.3 562 339 60.3 40 213 60.3 40 213 18 198 3 3 40 213 78 13.9	2001 388 300 79 192 29 5,515 344.7 1,431 89.4 405 3.55 4,084 255.3 559 328 58.7 32 175 13 78 0 36 7.3 78 36 7.3 57	0 2000 191 215 62 134 199 3,814 238.4 1,390 86.9 387 3.66 2,424 151.5 466 242 51.9 55 337 17 285 337 17 285 4 55 337 17 285 337 17 285 4 55 337 17 285 4 55 337 17 285 4 55 337 17 285 4 55 337 17 285 4 55 337 17 285 4 55 337 17 285 4 55 337 17 285 4 55 337 17 285 4 55 337 17 285 4 55 337 17 285 4 55 337 17 285 4 55 337 17 285 4 55 337 17 285 4 55 337 17 285 4 387 337 17 285 337 17 285 4 55 337 17 285 4 55 337 17 285 4 55 337 17 285 4 55 337 17 285 4 55 337 17 285 4 17 285 4 17 285 4 19 55 337 17 285 4 55 7 7 7 7 7 7 7 7 7 7 7 7 7	0 1 5 4 4 4 9 9 7 5 5 5 7 5 7 5 7 7 7 7 7 7 7 7 7 7 7 7 7
POINTS ALLOWED OPP FIRST DOWNS Rushing Passing Penalty OPP YARDS GAINED Avg per Game OPP RUSHING(net) Avg per Game Rushes Yards per Rush OPP PASSING(net) Avg per Game Passes Att. Completed Passes Att. Completed Sacked Yards Lost INTERCEPTED BY Yards Returned Returned for TD OPP PUNT RETURNS Avg return OPP KICKOFF RET Avg return	331 335 95 213 359.5 359.5 104.5 415 4.0 4,080 255.0 598 386 64.5 43 276 14 158 1 5 8 30 9.0 37 23.7	303 298 98 182 18 5,334 333.4 1,863 116.4 429 4.3 3,471 216.9 533 337 63.2 39 248 11 120 2 33 9.0 25 27.8	356 323 68 231 24 5,248 328,0 1,420 88,8 398 3.6 3,828 239,3 605 369 61.0 43 272 12 154 0 41 7.0 32 23.4	378 324 70 227 5,720 357.5 88.3 356 4.0 4,307 269.2 635 388 61.1 40 278 12 68 0 36 9.6 9.6 21 22.0	423           317           101           192           24           5,475           342.2           1,797           112.3           462           3.9           3,678           229.9           502           319           63.5           39           2711           164           1           12.9           22           27.2	2014 438 357 119 211 27 5,968 373.0 2,195 137.2 515 4.3 3,773 235.8 545 347 63.7 39 222 122 122 122 122 132 122 133 8.1 31 27.6	2013 381 329 108 191 30 5,407 337.9 1,795 112.2 446 4.0 3,612 225.8 545 344 63.1 36 227 13 113 1 35 6.0 45 24.4	1999- 2012 471 358 122 210 26 5,999 374.9 2,035 127.2 483 4.2 3,964 247.8 564 374 66.3 39 241 19 358 4 39 241 19 358 4 39 10.4 33 26.1	-2019 TT 2011 317 324 111 187 26 5,682 355.1 2,053 128.3 461 4.5 3,629 226.8 591 369 62.4 180 11 179 1 36 6.1 30 22.7	TANS - I           2010           339           356           107           214           35           5,883           367.7           1,851           115.7           4,74           3.9           4,032           252.0           625           410           65.6           40           272           17           198           1           35           6.1           56           24.8	2009 402 323 89 210 24 5,850 365.6 1,711 106.9 402 4.3 4,139 258.7 604 404 66.9 32 224 20 433 4 20 7.2 71 24.1	2008 234 276 81 166 29 4,698 293.6 1,502 93.9 403 3.7 3,196 199.8 575 342 59.5 342 59.5 342 20 351 3 2 0 351 3 2 9.1 6 1 25.0	2007 268 80 165 23 4,665 291.6 1,478 92.4 369 4.0 3,187 199.2 569 349 61.3 40 241 29 241 22 358 231 8.8 58 24.2	2006 400 329 121 83 5,915 369.7 2,313 144.6 506 4.6 225.1 530 335 63.2 225.1 530 335 63.2 26 148 17 282 26 148 17 282 28 33 8.4 58 21.8	2005 421 294 89 180 25 5,110 319.4 1,894 118.4 449 4.2 3,216 201.0 470 296 63.00 41 246 9 129 2 32 4.5 57 22.6	2004 439 99 30 5,724 357.8 1,917 119.8 421 4.6 3,807 237.9 524 333 63.5 32 220 18 285 1 31 6.3 69 20.1	2003 324 275 79 167 29 4,901 306.3 1,295 80.9 342 3.8 3,606 225.4 546 332 60.8 38 225.4 546 332 60.8 38 225.4 546 332 60.8 38 223 21 312 30 21 312 312 312 312 312 312 312 312 312	2002 324 297 75 197 25 4,964 310.3 1,424 89.0 372 3.8 3,540 221.3 562 339 60.3 221.3 562 339 60.3 40 213 188 198 3 8 198 3 8 198 3 8 199 74 200 74 200 74 200 75 75 75 75 75 75 75 75 75 75	2001 388 300 79 192 29 5,515 344.7 1,431 89.4 405 3.5 4,084 255.3 559 328 559 328 559 328 58.7 175 13 78 0 6 78 0 36 79 192 1,93 1,93 1,93 1,93 1,93 1,93 1,93 1,93 1,93 1,93 1,93 1,93 1,93 1,93 1,75 1,73 1,75 1,75 1,75 1,75 1,75 1,75 1,75 1,75 1	0 2000 191 215 62 134 19 3,814 238.4 1,390 86.9 387 3.6 2,424 151.5 466 2422 51.5 337 17 285 4 285 4 5.5 337 76 20.9	0 1 5 4 4 4 4 4 4 4 4 5 7 5 5 5 5 9 9 9 7 5 7 5 7 5 7 5 5 7 5 5 7 5 5 5 5 5 5 5 5 5 5 5 5 5
POINTS ALLOWED OPP FIRST DOWNS Rushing Passing Penalty OPP YARDS GAINED Avg per Game OPP RUSHING(net) Avg per Game Rushes Yards per Rush OPP PASSING(net) Avg per Game Passes Att. Completed Passes Att. Completed Part Completed Sacked Yards Lost INTERCEPTED BY Yards Returned Returned for TD OPP PUNT RETURNS Avg return	331 335 95 213 359.5 359.5 104.5 415 4.0 4,080 255.0 598 386 64.5 43 276 14 158 1 5 8 30 9.0 37 23.7	303 298 98 182 18 5,334 333.4 1,863 116.4 429 4.3 3,471 216.9 533 337 63.2 39 248 11 120 2 33 9.0 25	356 323 68 231 24 5,248 328.0 1,420 88.8 398 3.6 3,828 239.3 605 369 61.0 43 272 154 0 41 7.0 32	378 324 70 227 5,720 357.5 1,413 88.3 356 4.0 4,307 269.2 635 388 61.1 40 278 12 635 388 61.1 40 278 12 635 388 61.1 40 278 12 635 388 61.1 40 278 27 26 36 21 27 27 27 27 27 27 27 27 27 27 27 27 27	423           317           101           192           24           5,475           342.2           1,797           112.3           462           3.9           3,678           229.9           502           319           63.5           39           2711           164           1           164           12.9           22	2014 438 357 119 211 27 5,968 373.0 2,195 137.2 515 4.3 3,773 235.8 545 347 63.7 39 222 12 12 12 12 12 13 3,773 3,773 235.8 545 347 63.7 39 222 12 12 13 13 13 13 13 13 13 13 13 13	2013 381 329 108 191 30 5,407 337.9 1,795 112.2 446 4.0 3,612 225.8 545 344 63.1 36 227 13 113 1 35 6.0 45	1999- 2012 471 358 122 210 26 5,999 374.9 2,035 127.2 483 4.2 3,964 247.8 564 374 66.3 39 241 19 358 4 39 241 19 358 4 39 10.4 33	-2019 TT 2011 317 324 111 187 26 5,682 355.1 2,053 128.3 461 4.5 3,629 226.8 591 369 62.4 28 180 11 179 12 36 6.1 30 30 30 30 30 30 30 30 30 30	TANS - E           2010           339           356           107           214           35           5,883           367.7           1,851           115.7           4,032           252.0           625           410           65.6           40           272           17           198           1           35           6.1           56	2009 402 323 89 210 24 5,850 365.6 1,711 106.9 402 4.3 4,139 258.7 604 404 66.9 32 224 200 403 4,139 258.7 604 404 66.9 32 224 200 403 4,139 7.2 7,2 71	2008 234 276 81 166 29 4,698 293.6 1,502 93.9 403 3.7 6 3,196 199.8 575 342 59.5 44 262 20 351 3 20 351 3 4 262 20 351 3 3 20 9.1 3 3 2 9.1 3 6	2007 268 80 165 23 4,665 291.6 1,478 92.4 369 4.0 3,187 199.2 569 349 61.3 40 241 22 358 2 349 61.3 40 241 22 358 2 31 8.8	2006 400 329 121 181 27 5,915 369.7 2,313 144.6 506 4.6 506 4.6 225.1 530 335 63.2 26 148 17 282 26 148 17 282 26 148 53 33 58 4.4	2005 421 294 89 180 25 5,110 319.4 118.4 449 4.2 3,216 201.0 296 63.0 41 296 63.0 41 246 9 129 2 2 2 32 4.5 57	2004 439 99 189 30 5,724 357.8 1,917 119.8 421 4.6 3,807 237.9 524 333 63.5 32 220 18 285 1 285 1 1 31 6.3	2003 324 275 79 167 29 4,901 306.3 1,295 80.9 342 3.8 3,606 225.4 546 332 60.8 38 223 21 312 30 9.2 81	2002 324 297 75 197 25 4,964 310.3 1,424 89.0 372 3.8 3,540 221.3 562 339 60.3 40 213 60.3 40 213 18 198 3 3 40 213 78 13.9	2001 388 300 79 192 29 5,515 344.7 1,431 89.4 405 3.55 4,084 255.3 559 328 58.7 32 175 13 78 0 36 7.3 78 36 7.3 57	0 2000 191 215 62 134 199 3,814 238.4 1,390 86.9 387 3.66 2,424 151.5 466 242 51.9 55 337 17 285 337 17 285 4 55 337 17 285 337 17 285 4 55 337 17 285 4 55 337 17 285 4 55 337 17 285 4 55 337 17 285 4 55 337 17 285 4 55 337 17 285 4 55 337 17 285 4 55 337 17 285 4 55 337 17 285 4 55 337 17 285 4 55 337 17 285 4 55 337 17 285 4 55 337 17 285 4 55 337 17 285 4 387 337 17 285 337 17 285 4 55 337 17 285 4 55 337 17 285 4 55 337 17 285 4 55 337 17 285 4 55 337 17 285 4 55 337 17 285 4 55 337 7 7 7 7 7 7 7 7 7 7 7 7 7	0 1 5 4 4 4 9 9 7 5 5 7 7 5 9 9

ROSTERS

TEAM NOTES

GAME PREVIEW

STATISTICS

				21		ENNE			REGULAR SEA	SUN	JTAI	1911	63
GAME PREVIEW	Won 5, Los	st 1							Rushing	No.	Yds	Avg	Long
Ψ.	Date	W-L	Score	ОТ	Oppon			Attendance	Henry	143	663	4.6	94t
ш	09/14	W	16-14		at Denv			0	McNichols	17	88	5.2	20
Ř	09/20	W	33-30		Jackso			0	Tannehill	17	82	4.8	23
	09/27	W	31-30		at Minn	lesota		0	D. Evans	5	21	4.2	9
₩	10/13	W	42-16		Buffalo			8,403	Batson	1	11	11.0	11
	10/18	W	42-36	OT	Housto	n		10,166	Perry	2	9	4.5	6
5	10/25	L	24-27		Pittsbu	rgh		10,355	Humphries	0	0		
	11/01				at Cinc	innati			Raymond	1	-3	-3.0	-3
	11/08				Chicag	0			Team	186	871	4.7	94t
	11/12				Indiana	polis			Opponents	160	779	4.9	39t
	11/22				at Balti	•							
	11/29				at India	napolis			Receiving	No.	Yds	Avg	Long
	12/06				Clevela	•			A. Brown	23	332	14.4	73t
	12/13				at Jack	sonville			Humphries	22	219	10.0	23
1	12/20				Detroit				C. Davis	21	241	11.5	38
	12/27				at Gree	n Bav			J. Smith	20	243	12.2	63
	01/03				at Hous				Firkser	19	189	9.9	45
-	01/05				atrious	stori				10	81	9.9 8.1	53
1	Statistic			Те	nn.	0	<u>pp.</u>		Henry		176		53 61
)	Total First	Downs		14	3	14	12		Raymond	8		22.0	
•	Rushing			46		44	1		McNichols	4	19	4.8	9
	Passing			84		91	1		Batson	3	39	13.0	18
	Penalty			13		7			Pruitt	3	17	5.7	10
	3rd Dow	n. Made	⊳/∆tt		/73		)/82		Swaim	2	10	5.0	8
	3rd Dow		<i>5/17</i> (cc	46			1.0		Hollister	1	12	12.0	12
	4th Dow		Δtt	3/4		4/			Westbrook	1	7	7.0	7
	4th Dow			75			6.7		Blasingame	1	5	5.0	5
	Possessio				: <b>40</b>		1:20		Tannehill	1	0	0.0	0
	Total Net Y				08		1.20 111		Team	139	1590	11.4	73t
					1.3		•11 01.8		Opponents	157	1694	10.8	71t
)	Avg. Per												
/	Total Pla			39		40			Interceptions	No.	Yds	Avg	Long
j –	Avg. Per			6.1		6.			Butler	2	97	48.5	68
	Net Yards		g	87		77			Hooker	2	3	1.5	3
1	Avg. Per				5.2		29.8		Fulton	1	44	44.0	44
	Total Ru			18			60		Cruikshank	1	13	13.0	13
	Net Yards		3		37		532		J. Joseph	1	5	5.0	5
	Avg. Per				6.2		72.0		J. Brown	1	0	0.0	0
	Sacked/	Yards L	ost	8/	53	7/	62		Landry	1	0	0.0	0
	Gross Ya	ards		15	90	16	694		T. Smith	0	5		5
	Att./Com	npletions	5	20	4/139	23	38/157		Team	9	167	18.6	68
	Complet	tion Pct.		68	.1	66	5.0			2			
	Had Inte	ercepted		2		9			Opponents	2	16	8.0	16
	Punts/Ave	rage		18	/49.6	18	3/49.6		Dura tina n	N.	V-I-		NI-4
	Net Pun	ting Avg		18	/43.1	18	3/43.6		Punting	<u>No.</u>	Yds	Avg	Net
	Penalties/	Yards		33	/304	38	3/307		Kern	18	893	49.6	43.1
	Fumbles/B		t	4/			2/3		Team	18	893	49.6	43.1
	Touchdow			23		20			Opponents	18	893	49.6	43.6
	Rushing			8		5				_			
	Passing			15		15			Punt Returns	Ret	FC	Yds	Avg
	Returns			0		0	,		Raymond	12	3	89	7.4
	Returns			0		0			Team	12	3	89	7.4
	Score By F	Periods	Q1	Q2	Q3	Q4	OT	PTS	Opponents	8	6	98	12.3
_	Team		41	48	39	54	6	188					
	Opponents	5	35	43	30	45	0	153	Kickoff Returns	No.	Yds	Avg	Long
	••								Raymond	13	242	18.6	30
	Scoring	TD	Rust		Ret	K-PAT		S PTS	Kalu	1	2	2.0	2
	Gostkowski		0	0	0	18/20	10/16	0 48	Team	14	244	17.4	30
	Henry	7	7	0	0			0 42	Opponents	12	241	20.1	30
	J. Smith	5	0	5	0			0 30		-			
2	A. Brown	4	0	4	0			0 24	Field Goals	1-19	20-29	30-39	40-4
	C. Davis	2	0	2	0			0 12	Gostkowski	0/0	1/2	3/4	1/5
	Humphries	2	0	2	0			0 12	Team	0/0	1/2	3/4	1/5
7	Firkser	1	0	1	0			0 6	Opponents	0/0	0/0	3/4 4/4	2/3
	Pruitt	1	0	1	0			0 6	opponenta	0/0	0/0	-,-	213
	Tannehill	1	1	0	0			0 6	Gostkowski: (47N,	11B 12N	256) /5	10 400	(20)
	Westbrook	0	0	0	0			0 2			200) (0	10,490	0 (390
	Team	23	8	15	0	18/20	10/16	0 188	(27B,37N) (51G,45				2003
	Onnonente		5	15	ñ	15/17	6/7	0 153	OPP: () (35G) (410	5,49N) (43	3G) (380	э) (38G,	30G)

2-Pt Conv: Westbrook, TM 1-2, OPP 0/3 Sacks: Simmons 2, Landry 1.5, Crawford 1, Fulton 1, Vaccaro 1, D. Jones 0.5, TM 7, OPP 8 FUM/Lost: Tannehill 3/1, Brinkley 1/0

15/17

1694

6/7

66.0

0

157

GULAR SEAS		JIAI	1911	63				
Rushing	No.	Yds	Avg	Long	TD			
Henry	143	663	4.6	94t	7			
McNichols	17	88	5.2	20	0			
Tannehill	17	82	4.8	23	1			
D. Evans	5	21	4.2	9	0			
Batson	1	11	11.0	11	0			
Perry	2	9	4.5	6	0			
Humphries	0	0	4.5		0			
Raymond	1	-3	-3.0	-3	0			
Team	186	-3 871	-3.0 <b>4.7</b>	-3 94t	8			
Opponents	160	779	4.9	39t	5			
opponents	100	115	4.5	391	5			
Receiving	No.	Yds	Avg	Long	TD			
A. Brown	23	332	14.4	73t	4			
Humphries	22	219	10.0	23	2			
C. Davis	21	241	11.5	38	2			
J. Smith	20	243	12.2	63	5			
Firkser	19	189	9.9	45	1			
Henry	10	81	9.9 8.1	53	0			
Raymond	8	176	22.0	61	0			
	4				0			
McNichols	4 3	19	4.8	9				
Batson		39	13.0	18	0			
Pruitt	3	17	5.7	10	1			
Swaim	2	10	5.0	8	0			
Hollister	1	12	12.0	12	0			
Westbrook	1	7	7.0	7	0			
Blasingame	1	5	5.0	5	0			
Tannehill	1	0	0.0	0	0			
Team	139	1590	11.4	73t	15			
Opponents	157	1694	10.8	71t	15			
Interceptions	No.	Yds	Avg	Long				
Butler	2	97	48.5	68	0			
Hooker	2	3	1.5	3	0			
Fulton	1	44	44.0	44	0			
Cruikshank	1	13	13.0	13	0			
J. Joseph	1	5	5.0	5	0			
J. Brown	1	0	0.0	0	0			
Landry	1	0	0.0	0	0			
T. Smith	0	5		5	0			
Team	9	167	18.6	68	0			
Opponents	2	16	8.0	16	0			
Punting	No.	Yds	Avg	Net	TB	In	Lg	В
Kern	18	893	49.6	43.1	1	10	66	0
Team	18	893	49.6	43.1	1	10	66	0
Opponents	18	893	49.6	43.6	1	9	71	0
Punt Returns	Ret	FC	Yds	Avg	Long	TD		
Raymond	12	3	89	7.4	40	0		
Team	12	3	89	7.4	40	0		
Opponents	8	6	98	12.3	57	0		
Kickoff Returns	No.	Yds	Avg	Long	TD			
Raymond	13	242	18.6	30	0			
Kalu	1	2	2.0	2	0			
Team	14	244	17.4	30	0			
Opponents	12	241	20.1	30	0			
Field Goals	1-19	20-29	30-39	40-49	<u>50+</u>			
Gostkowski	0/0	1/2	3/4	1/5	5/5			
Team	0/0	1/2	3/4	1/5	5/5			
Opponents	0/0	0/0	4/4	2/3	0/0			

Gostkowski: (47N,44B,42N,25G) (51G,49G) (39G,31G,30G,51G,54G,55G) () (27B,37N) (51G,45N)

7/62

Rating

112.3 39.6 ----111.8

92.0

Passing	Att	Cmp	Yds	Cmp%	Yds/Att	TD	TD%	Int	Int%	Long	Sack/Lost
Tannehill	203	139	1590	68.5	7.83	15	7.4	2	1.0	73t	7/53
Kern	1	0	0	0.0	0.00	0	0.0	0	0.0		0/0
Humphries	0	0	0			0		0			1/0
Team	204	139	1590	68.1	7.79	15	7.4	2	1.0	73t	8/53

7.12

153

15

6.3

9

3.8

71t

0

Opponents

Opponents

20

5

238

15

// a	020	TENN	ESSE	E TI	TANS	REGL	ILAR	SEAS	SON D	EFEN	ISIVE	STA	ſISTI	CS	
		TACKLE			скѕ				RCEPTIC					BLES	
PLAYER	Tot	Solo	Asst	Sk	Yds	QBP	TFL	No	Yds	Lg	TD	PD	FF	FR	Yds
Brown, Jayon	43	25	18	0.0	0.0	3	3	1	0	0	0	6	1	0	0
Butler, Malcolm	41	37	4	0.0	0.0	0	1	2	97	68	0	7	0	0	0
Vaccaro, Kenny	38	31	7	1.0	4.0	2	4	0	0	0	0	4	0	0	0
Evans, Rashaan	35	23	12	0.0	0.0	1	0	0	0	0	0	1	0	1	25
Byard, Kevin	32	25	7	0.0	0.0	0	0	0	0	0	0	3	1	0	0
Landry III, Harold	26	20	6	1.5	11.5	11	4	1	0	0	0	3	0	0	0
Simmons, Jeffery	21	11	10	2.0	18.0	9	2	0	0	0	0	2	0	1	0
Joseph, Johnathan	19	17	2	0.0	0.0	0	2	1	5	5	0	4	1	0	0
Jones, DaQuan	17	10	7	0.5	1.5	3	2	0	0	0	0	0	0	0	0
Fulton, Kristian	15	13	2	1.0	7.0	1	1	1	44	44	0	1	0	0	0
Clowney, Jadeveon	14	10	4	0.0	0.0	6	3	0	0	0	0	4	1	0	0
Jackson, Chris	14	8	6	0.0	0.0	0	0	0	0	0	0	1	0	0	0
Hooker, Amani	9	8	1	0.0	0.0	0	0	2	3	3	0	4	0	0	0
Smith, Tye	9	7	2	0.0	0.0	0	0	0	0	0	0	0	0	0	0
Crawford, Jack	6	5	1	1.0	20.0	3	1	0	0	0	0	0	0	0	0
Long Jr., David	5	3	2	0.0	0.0	0	1	0	0	0	0	0	0	0	0
Orr, Kareem	4	4	0	0.0	0.0	0	0	0	0	0	0	0	0	0	0
Compton, Will	4	2	2	0.0	0.0	0	0	0	0	0	0	0	0	0	0
Beasley Jr., Vic	3	2	1	0.0	0.0	0	1	0	0	0	0	0	1	0	0
Murchison, Larrell	3	1	2	0.0	0.0	0	1	0	0	0	0	0	0	0	0
Correa, Kamalei	2	1	1	0.0	0.0	2	0	0	0	0	0	0	0	0	0
Mack, Isaiah	2	1	1	0.0	0.0	1	0	0	0	0	0	0	0	0	0
Dickerson, Matt	2	0	2	0.0	0.0	0	0	0	0	0	0	0	0	0	0
Dzubnar, Nick	1	1	0	0.0	0.0	0	0	0	0	0	0	0	0	0	0
Kalu, Joshua	1	1	0	0.0	0.0	0	0	0	0	0	0	0	1	0	0
Bates, Daren	0	0	0	0.0	0.0	0	0	0	0	0	0	0	0	0	0
Cruikshank, Dane	0	0	0	0.0	0.0	0	0	1	13	13	0	1	0	0	0
Jackson, Adoree'	0	0	0	0.0	0.0	0	0	0	0	0	0	0	0	0	0
Milton, Chris	0	0	0	0.0	0.0	0	0	0	0	0	0	0	0	0	0
Roberson, Derick	0	0	0	0.0	0.0	0	0	0	0	0	0	0	0	0	0
Total	366	266	100	7.0	62.0	42	26	9	162	68	0	41	6	2	25

# TITANS SPECIAL TEAMS STATISTICS

		TACKLE	s	FUM	BLES	В	LOCKS	
PLAYER	Tot	Solo	Asst	FF	FR	PAT	FG	PUNT
Dzubnar, Nick	5	3	2	0	0	0	0	0
Hooker, Amani	3	3	0	0	0	0	0	0
Bates, Daren	2	2	0	0	0	0	0	0
Kalu, Joshua	2	2	0	0	0	0	0	0
Milton, Chris	2	2	0	0	0	0	0	0
Compton, Will	2	1	1	0	0	0	0	0
Long Jr., David	2	1	1	1	0	0	0	0
Douglas, Jamil	1	1	0	0	0	0	0	0
Perry, Senorise	1	1	0	0	0	0	0	0
Swaim, Geoff	1	0	1	0	0	0	0	0
Orr, Kareem	0	0	0	0	1	0	0	0
TEAM TOTALS:	21	16	5	1	1	0	0	0

# MISCELLANEOUS STATISTICS

		TACKLI	ES	FUM	BLES
PLAYER	Tot	Solo	Asst	FF	FR
Raymond, Kalif	1	1	0	0	0
Sambrailo, Ty	1	0	1	0	0
Westbrook-Ikhine, Nick	:1	0	1	0	1
Kern, Brett	0	0	0	0	1
Tannehill, Ryan	0	0	0	0	1
TEAM TOTALS:	3	1	2	0	3

Legend:         Tot       Total Tackles         Solo       Unassisted Tackles         Asst       Assisted Tackles         Sk       Quarterback Sacks         Yds       Yards Lost on Sack         QBP       Quarterback Pressure         TFL       Tackle for Loss         Int       Interceptions         Yds       Interceptions Return Yards         TD       Interceptions Return Touchdowns         PD       Passes Defensed         FF       Forced Fumble         FR       Fumble Recoveries         Yds       Yards on Fumble Returns	
Solo       Unassisted Tackles         Asst       Assisted Tackles         Sk       Quarterback Sacks         Yds       Yards Lost on Sack         QBP       Quarterback Pressure         TFL       Tackle for Loss         Int       Interceptions         Yds       Interceptions Return Yards         TD       Passes Defensed         FF       Forced Fumble         FR       Fumble Recoveries	Legend:
Asst.       Assisted Tackles         Sk       Quarterback Sacks         Yds       Yards Lost on Sack         QBP       Quarterback Pressure         TFL       Tackle for Loss         Int       Interceptions         Yds       Interceptions Return Yards         TD       Interceptions Return Touchdowns         PD       Passes Defensed         FF       Forced Fumble         FR       Fumble Recoveries	Tot Total Tackles
Sk       Quarterback Sacks         Yds       Yards Lost on Sack         QBP       Quarterback Pressure         TFL       Tackle for Loss         Int       Interceptions         Yds       Interceptions Return Yards         TD       Interceptions Return Touchdowns         PD       Passes Defensed         FF       Forced Fumble         FR       Fumble Recoveries	Solo Unassisted Tackles
Yds       Yards Lost on Sack         QBP       Quarterback Pressure         TFL       Tackle for Loss         Int       Interceptions         Yds       Interceptions Return Yards         TD       Interceptions Return Touchdowns         PD       Passes Defensed         FF       Forced Fumble         FR       Fumble Recoveries	Asst Assisted Tackles
QBP       Quarterback Pressure         TFL       Tackle for Loss         Int       Interceptions         Yds       Interception Return Yards         TD       Interceptions Return Touchdowns         PD       Passes Defensed         FF       Forced Fumble         FR       Fumble Recoveries	Sk Quarterback Sacks
TFL       Tackle for Loss         Int       Interceptions         Yds       Interception Return Yards         TD       Interceptions Return Touchdowns         PD       Passes Defensed         FF       Forced Fumble         FR       Fumble Recoveries	Yds Yards Lost on Sack
Int Interceptions Yds Interception Return Yards TD Interceptions Return Touchdowns PD Passes Defensed FF Forced Fumble FR Fumble Recoveries	QBP Quarterback Pressure
Yds       Interception Return Yards         TD       Interceptions Return Touchdowns         PD       Passes Defensed         FF       Forced Fumble         FR       Fumble Recoveries	TFL Tackle for Loss
TD       Interceptions Return Touchdowns         PD       Passes Defensed         FF       Forced Fumble         FR       Fumble Recoveries	Int Interceptions
PD Passes Defensed FF Forced Fumble FR Fumble Recoveries	Yds Interception Return Yards
FF Forced Fumble FR Fumble Recoveries	TD Interceptions Return Touchdowns
FR Fumble Recoveries	PD Passes Defensed
	FF Forced Fumble
Yds Yards on Fumble Returns	FR Fumble Recoveries
	Yds Yards on Fumble Returns

Page 95 of 111

GAME PREVIEW

F

# **2020 CINCINNATI BENGALS REGULAR SEASON STATISTICS**

**GAME PREVIEW** 

ROSTERS

WON 1, LOST 5, TI	ED 1		* RUSHING	No. Yds Avg Long TD
09/13 L 13-16	L.A. Chargers		Mixon	119 428 3.6 34t 3
09/17 L 30-35	at Cleveland	6,000	Burrow	32 121 3.8 23t 3
09/27 T 23-23 OT	at Philadelphia		Bernard	25 81 3.2 11 1
10/04 W 33-25	Jacksonville	6,243	Boyd	2 29 14.5 25 0
10/11 L 3-27	at Baltimore		Higgins	3 22 7.3 13 0
10/18 L 27-31	at Indianapolis	12,453	Erickson	1 7 7.0 7 0
10/25 L 34-37	Cleveland	9,732	Perine	2 3 1.5 3 0
11/01	Tennessee		Thomas	1 1 1.0 1 0
11/15	at Pittsburgh		TEAM	185 692 3.7 34t 7
	at Washington		OPPONENTS	191 936 4.9 42 6
,	N.Y. Giants		* RECEIVING	No. Yds Avg Long TD
	at Miami		Boyd	48 517 10.8 25 2
	Dallas		Green	29 297 10.2 22 0
	Pittsburgh		Higgins	27 410 15.2 67 3
	at Houston		Bernard	21 174 8.3 42 1
	Baltimore		Mixon	21 138 6.6 19 1
01/05	Cin.	Opp.	Sample	19 174 9.2 23 0
TOTAL FIRST DOWNS		157	Thomas	13 132 10.2 29 1
Rushing	40	53	Uzomah	8 87 10.2 23t 1
-	115	90	Tate	4 56 14.0 19 0
Passing	115	90 14	Carter	$\begin{array}{cccccccccccccccccccccccccccccccccccc$
Penalty				
3rd Down: Made/		42/88	Ross	2 17 8.5 15 0
3rd Down Pct.	38.8	47.7	Erickson	1 9 9.0 9 0
4th Down: Made/		2/6	Perine	1 3 3.0 3 0
4th Down Pct.	91.7	33.3	TEAM	196 2039 10.4 67 9
POSSESSION AVG.	32:14	27:46	OPPONENTS	159 1870 11.8 55 15
TOTAL NET YARDS	2528	2766	* INTERCEPTIONS	No. Yds Avg Long TD
Avg. Per Game	361.1	395.1	L. Wilson	2 0 0.0 0 0
Total Plays	507	451	Jackson	1 30 30.0 30 0
Avg. Per Play	5.0	6.1	Phillips	1 21 21.0 21 0
NET YARDS RUSHING	692	936	Bates	1 0 0.0 0 0
Avg. Per Game	98.9	133.7	Evans	1 0 0.0 0 0
Total Rushes	185	191	Sims	1 0 0.0 0 0
NET YARDS PASSING	G 1836	1830	TEAM	7 51 7.3 30 0
Avg. Per Game	262.3	261.4	OPPONENTS	5 23 4.6 12 0
Sacked/Yards Lo	ost 28/203	10/40	* PUNTING	No. Yds Avg Net TB In Lg B
Gross Yards	2039	1870	Huber	26 1248 48.0 41.5 6 7 70 0
	15 294/196	250/159	TEAM	26 1248 48 0 41 5 6 7 70 0
Att./Completion		250/159 63.6	TEAM OPPONENTS	26       1248       48.0       41.5       6       7       70       0         22       1023       46.5       41.4       1       5       63       0
Att./Completion Completion Pct.	66.7	63.6	OPPONENTS	22 1023 46.5 41.4 1 5 63 0
Att./Completion Completion Pct. Had Intercepted	66.7 a 5	63.6 7	OPPONENTS * PUNT RETURNS	22 1023 46.5 41.4 1 5 63 0 Ret FC Yds Avg Long TD
Att./Completion Completion Pct. Had Intercepted PUNTS/AVERAGE	66.7 5 26/48.0	63.6 7 22/46.5	OPPONENTS * PUNT RETURNS Erickson	22         1023         46.5         41.4         1         5         63         0           Ret         FC         Yds         Avg         Long         TD           10         6         93         9.3         22         0
Att./Completion Completion Pct. Had Intercepted PUNTS/AVERAGE NET PUNTING AVG.	66.7 5 26/48.0 26/41.5	63.6 7 22/46.5 22/41.4	OPPONENTS	22         1023         46.5         41.4         1         5         63         0           Ret         FC         Yds         Avg         Long         TD           10         6         93         9.3         22         0           10         6         93         9.3         22         0
Att./Completion Completion Pct. Had Intercepted PUNTS/AVERAGE NET PUNTING AVG. PENALTIES/YARDS	66.7 5 26/48.0 26/41.5 45/340	63.6 7 22/46.5 22/41.4 46/373	OPPONENTS * PUNT RETURNS Erickson TEAM OPPONENTS	22         1023         46.5         41.4         1         5         63         0           Ret         FC         Yds         Avg         Long         TD           10         6         93         9.3         22         0           10         6         93         9.3         22         0           10         7         49         4.9         13         0
Att./Completion Completion Pct. Had Intercepted PUNTS/AVERAGE NET PUNTING AVG. PENALTIES/YARDS FUMBLES/BALL LOST	66.7 5 26/48.0 26/41.5 45/340 5 11/5	63.6 7 22/46.5 22/41.4 46/373 3/1	OPPONENTS * PUNT RETURNS Erickson TEAM OPPONENTS * KICKOFF RETURNS	22       1023       46.5       41.4       1       5       63       0         Ret FC       Yds       Avg Long       TD         10       6       93       9.3       22       0         10       6       93       9.3       22       0         10       7       49       4.9       13       0         No. Yds       Avg Long       TD
Att./Completion Completion Pct. Had Intercepted PUNTS/AVERAGE NET PUNTING AVG. PENALTIES/YARDS FUMBLES/BALL LOST TOUCHDOWNS	66.7 5 26/48.0 26/41.5 45/340 5 11/5 16	63.6 7 22/46.5 22/41.4 46/373 3/1 22	OPPONENTS * PUNT RETURNS Erickson TEAM OPPONENTS * KICKOFF RETURNS B. Wilson	22       1023       46.5       41.4       1       5       63       0         Ret FC       Yds       Avg Long       TD         10       6       93       9.3       22       0         10       6       93       9.3       22       0         10       7       49       4.9       13       0         No. Yds       Avg Long       TD         11       273       24.8       45       0
Att./Completion Completion Pct. Had Intercepted PUNTS/AVERAGE NET PUNTING AVG. PENALTIES/YARDS FUMBLES/BALL LOST TOUCHDOWNS Rushing	66.7 5 26/48.0 26/41.5 45/340 11/5 16 7	63.6 7 22/46.5 22/41.4 46/373 3/1 22 6	OPPONENTS * PUNT RETURNS Erickson TEAM OPPONENTS * KICKOFF RETURNS B. Wilson Bernard	22       1023       46.5       41.4       1       5       63       0         Ret FC       Yds       Avg Long       TD         10       6       93       9.3       22       0         10       6       93       9.3       22       0         10       7       49       4.9       13       0         No. Yds       Avg Long       TD         11       273       24.8       45       0         2       38       19.0       24       0
Att./Completion Completion Pct. Had Intercepted PUNTS/AVERAGE NET PUNTING AVG. PENALTIES/YARDS FUMBLES/BALL LOST TOUCHDOWNS Rushing Passing	66.7 5 26/48.0 26/41.5 45/340 11/5 16 7 9	63.6 7 22/46.5 22/41.4 46/373 3/1 22 6 15	OPPONENTS * PUNT RETURNS Erickson TEAM OPPONENTS * KICKOFF RETURNS B. Wilson Bernard TEAM	22       1023       46.5       41.4       1       5       63       0         Ret FC       Yds       Avg Long       TD         10       6       93       9.3       22       0         10       6       93       9.3       22       0         10       7       49       4.9       13       0         No. Yds       Avg Long       TD         11       273       24.8       45       0         2       38       19.0       24       0         13       311       23.9       45       0
Att./Completion Completion Pct. Had Intercepted PUNTS/AVERAGE NET PUNTING AVG. PENALTIES/YARDS FUMBLES/BALL LOST TOUCHDOWNS Rushing Passing Returns	66.7 5 26/48.0 26/41.5 45/340 11/5 16 7 9 0	63.6 7 22/46.5 22/41.4 46/373 3/1 22 6 15 1	OPPONENTS <b>* PUNT RETURNS</b> Erickson TEAM OPPONENTS <b>* KICKOFF RETURNS</b> B. Wilson Bernard TEAM OPPONENTS	22       1023       46.5       41.4       1       5       63       0         Ret FC       Yds       Avg Long       TD         10       6       93       9.3       22       0         10       6       93       9.3       22       0         10       7       49       4.9       13       0         No. Yds       Avg Long       TD         11       273       24.8       45       0         2       38       19.0       24       0         13       311       23.9       45       0
Att./Completion Completion Pct. Had Intercepted PUNTS/AVERAGE NET PUNTING AVG. PENALTIES/YARDS FUMBLES/BALL LOST TOUCHDOWNS Rushing Passing Returns * SCORE BY PERIOD	66.7 5 26/48.0 26/41.5 45/340 11/5 16 7 9 0 0 0 0 0 0 0 0 0 0 0 0 0 0 0 0 0 0	63.6 7 22/46.5 22/41.4 46/373 3/1 22 6 15 1 24 OT PTS	OPPONENTS * PUNT RETURNS Erickson TEAM OPPONENTS * KICKOFF RETURNS B. Wilson Bernard TEAM OPPONENTS * FIELD GOALS	22       1023       46.5       41.4       1       5       63       0         Ret FC       Yds       Avg Long       TD         10       6       93       9.3       22       0         10       6       93       9.3       22       0         10       7       49       4.9       13       0         No. Yds       Avg Long       TD         11       273       24.8       45       0         2       38       19.0       24       0         13       311       23.9       45       0         5       144       28.8       46       0         1-19       20-29       30-39       40-49       50+
Att./Completion Completion Pct. Had Intercepted PUNTS/AVERAGE NET PUNTING AVG. PENALTIES/YARDS FUMBLES/BALL LOST TOUCHDOWNS Rushing Passing Returns * SCORE BY PERIOD TEAM	$\begin{array}{cccccccccccccccccccccccccccccccccccc$	63.6 7 22/46.5 22/41.4 46/373 3/1 22 6 15 1 24 0T PTS 43 0 163	OPPONENTS * PUNT RETURNS Erickson TEAM OPPONENTS * KICKOFF RETURNS B. Wilson Bernard TEAM OPPONENTS * FIELD GOALS Bullock	22       1023       46.5       41.4       1       5       63       0         Ret       FC       Yds       Avg       Long       TD         10       6       93       9.3       22       0         10       6       93       9.3       22       0         10       7       49       4.9       13       0         No. Yds       Avg Long       TD         11       273       24.8       45       0         2       38       19.0       24       0         13       311       23.9       45       0         5       144       28.8       46       0         1-19       20-29       30-39       40-49       50+
Att./Completion Completion Pct. Had Intercepted PUNTS/AVERAGE NET PUNTING AVG. PENALTIES/YARDS FUMBLES/BALL LOST TOUCHDOWNS Rushing Passing Returns <b>* SCORE BY PERIOD</b> TEAM OPPONENTS	$\begin{array}{cccccccccccccccccccccccccccccccccccc$	63.6 7 22/46.5 22/41.4 46/373 3/1 22 6 15 1 <b>Q4 OT PTS</b> 43 0 163 73 0 194	OPPONENTS <b>* PUNT RETURNS</b> Erickson TEAM OPPONENTS <b>* KICKOFF RETURNS</b> B. Wilson Bernard TEAM OPPONENTS <b>* FIELD GOALS</b> Bullock Seibert LG	$\begin{array}{c c c c c c c c c c c c c c c c c c c $
Att./Completion Completion Pct. Had Intercepted PUNTS/AVERAGE NET PUNTING AVG. PENALTIES/YARDS FUMBLES/BALL LOST TOUCHDOWNS Rushing Passing Returns <b>* SCORE BY PERIOD</b> TEAM OPPONENTS	$\begin{array}{cccccccccccccccccccccccccccccccccccc$	63.6 7 22/46.5 22/41.4 46/373 3/1 22 6 15 1 <b>Q4 OT PTS</b> 43 0 163 73 0 194	OPPONENTS <b>* PUNT RETURNS</b> Erickson TEAM OPPONENTS <b>* KICKOFF RETURNS</b> B. Wilson Bernard TEAM OPPONENTS <b>* FIELD GOALS</b> Bullock Seibert LG	$\begin{array}{c c c c c c c c c c c c c c c c c c c $
Att./Completion Completion Pct. Had Intercepted PUNTS/AVERAGE NET PUNTING AVG. PENALTIES/YARDS FUMBLES/BALL LOST TOUCHDOWNS Rushing Passing Returns <b>* SCORE BY PERIOD</b> TEAM OPPONENTS	66.7 26/48.0 26/41.5 45/340 11/5 16 7 9 0 0 0 0 0 0 0 0 0 0 0 0 0	63.6 7 22/46.5 22/41.4 46/373 3/1 22 6 15 1 <b>Q4 OT PTS</b> 43 0 163 73 0 194 <b>FG S PTS</b>	OPPONENTS <b>* PUNT RETURNS</b> Erickson TEAM OPPONENTS <b>* KICKOFF RETURNS</b> B. Wilson Bernard TEAM OPPONENTS <b>* FIELD GOALS</b> Bullock Seibert LG	$\begin{array}{c c c c c c c c c c c c c c c c c c c $
Att./Completion Completion Pct. Had Intercepted PUNTS/AVERAGE NET PUNTING AVG. PENALTIES/YARDS FUMBLES/BALL LOST TOUCHDOWNS Rushing Passing Returns <b>* SCORE BY PERIOD</b> TEAM OPPONENTS <b>* SCORING TE</b>	$\begin{array}{cccccccccccccccccccccccccccccccccccc$	63.6 7 22/46.5 22/41.4 46/373 3/1 22 6 15 15 15 15 15 17/19 0 67 0 24	OPPONENTS	22       1023       46.5       41.4       1       5       63       0         Ret FC       Yds       Avg Long TD         10       6       93       9.3       22       0         10       6       93       9.3       22       0         10       7       49       4.9       13       0         No. Yds       Avg Long TD         11       273       24.8       45       0         2       38       19.0       24       0         13       311       23.9       45       0         5       144       28.8       46       0         1-19       20-29       30-39       40-49       50+         0/ 0       3/ 3       6/ 7       6/ 7       2/ 2         0/ 0       3/ 3       6/ 7       6/ 7       2/ 2         0/ 0       3/ 3       6/ 7       6/ 7       2/ 2         0/ 0       3/ 3       6/ 7       6/ 7       2/ 2         0/ 0       3/ 3       6/ 7       6/ 7       2/ 2         0/ 0       4/ 4       3/ 3       5/ 6       2/ 4         31N) (38G, 43G,
Att./Completion Completion Pct. Had Intercepted PUNTS/AVERAGE NET PUNTING AVG. PENALTIES/YARDS FUMBLES/BALL LOST TOUCHDOWNS Rushing Passing Returns * SCORE BY PERIOD TEAM OPPONENTS * SCORING TD Bullock 0	$\begin{array}{cccccccccccccccccccccccccccccccccccc$	$\begin{array}{c} 63.6\\ 7\\ 22/46.5\\ 22/41.4\\ 46/373\\ 3/1\\ 22\\ 6\\ 15\\ 1\\ \hline \\ 24\\ 07  \mathbf{PTS}\\ 43 0 163\\ 73  0 163\\ 73  0 194\\ \mathbf{FG}  \mathbf{S}  \mathbf{PTS}\\ 17/19  0 67\\ 0 24\\ 0 18\\ \end{array}$	OPPONENTS	22       1023       46.5       41.4       1       5       63       0         Ret FC       Yds       Avg Long TD         10       6       93       9.3       22       0         10       7       49       4.9       13       0         No. Yds       Avg Long TD         11       273       24.8       45       0         2       38       19.0       24       0         13       311       23.9       45       0         5       144       28.8       46       0         1-19       20-29       30-39       40-49       50+         0/ 0       3/3       6/7       6/7       2/2       2         0/ 0       3/3       6/7       6/7       2/2       2         0/ 0       3/3       6/7       6/7       2/2       2         0/ 0       3/3       6/7       6/7       2/2       2         0/ 0       3/3       6/7       6/7       2/2       2         0/ 0       3/3       5/6       2/4       4         31N)       (38G, 43G, 27G)       (48G, 31G, 25G)
Att./Completion Completion Pct. Had Intercepted PUNTS/AVERAGE NET PUNTING AVG. PENALTIES/YARDS FUMBLES/BALL LOST TOUCHDOWNS Rushing Passing Returns <b>* SCORE BY PERIOD</b> TEAM OPPONENTS <b>* SCORING TD</b> Bullock 00 Mixon 4	$\begin{array}{cccccccccccccccccccccccccccccccccccc$	$\begin{array}{c} 63.6\\ 7\\ 22/46.5\\ 22/41.4\\ 46/373\\ 3/1\\ 22\\ 6\\ 15\\ 1\\ \hline \\ 24\\ 07  \mathbf{PTS}\\ 43 0 163\\ 73  0 163\\ 73  0 194\\ \mathbf{FG}  \mathbf{S}  \mathbf{PTS}\\ 17/19  0 67\\ 0 24\\ 0 18\\ \end{array}$	OPPONENTS	22       1023       46.5       41.4       1       5       63       0         Ret FC       Yds       Avg Long TD         10       6       93       9.3       22       0         10       7       49       4.9       13       0         No. Yds       Avg Long TD         11       273       24.8       45       0         2       38       19.0       24       0         13       311       23.9       45       0         5       144       28.8       46       0         1-19       20-29       30-39       40-49       50+         0/ 0       3/3       6/7       6/7       2/2       2         0/ 0       3/3       6/7       6/7       2/2       2         0/ 0       3/3       6/7       6/7       2/2       2         0/ 0       3/3       6/7       6/7       2/2       2         0/ 0       3/3       6/7       6/7       2/2       2         0/ 0       3/3       5/6       2/4       4         31N)       (38G, 43G, 27G)       (48G, 31G, 25G)
Att./Completion Completion Pct. Had Intercepted PUNTS/AVERAGE NET PUNTING AVG. PENALTIES/YARDS FUMBLES/BALL LOST TOUCHDOWNS Rushing Passing Returns * SCORE BY PERIOD TEAM OPPONENTS * SCORING TD Bullock 00 Mixon 4 Burrow 33	$\begin{array}{cccccccccccccccccccccccccccccccccccc$	$\begin{array}{c} 63.6\\ 7\\ 22/46.5\\ 22/41.4\\ 46/373\\ 3/1\\ 22\\ 6\\ 15\\ 1\\ \hline \\ 9\\ \hline 9\\ \hline \\ 9\\ \hline 9\\ \hline \\ 9\\ \hline \\ 9\\ \hline 9\\ \hline 9\\ \hline \\ 9\\ \hline 9$	OPPONENTS	22       1023       46.5       41.4       1       5       63       0         Ret FC       Yds       Avg Long TD         10       6       93       9.3       22       0         10       6       93       9.3       22       0         10       7       49       4.9       13       0         No. Yds       Avg Long TD         11       273       24.8       45       0         2       38       19.0       24       0         13       311       23.9       45       0         5       144       28.8       46       0         1-19       20-29       30-39       40-49       50+         0/ 0       3/3       6/7       6/7       2/2       2         0/ 0       3/3       6/7       6/7       2/2       2         0/ 0       3/3       6/7       6/7       2/2       2         0/ 0       3/3       6/7       6/7       2/2       2         0/ 0       3/3       5/6       2/4       4       3       3       5/6       2/4         31N) (38G, 43G,
Att./Completion Completion Pct. Had Intercepted PUNTS/AVERAGE NET PUNTING AVG. PENALTIES/YARDS FUMBLES/BALL LOST TOUCHDOWNS Rushing Passing Returns <b>* SCORE BY PERIOD</b> TEAM OPPONENTS <b>* SCORING TE</b> Bullock 00 Mixon 44 Burrow 33 Higgins 33	$\begin{array}{cccccccccccccccccccccccccccccccccccc$	$\begin{array}{c} 63.6\\ \\7\\ 22/46.5\\ 22/41.4\\ 46/373\\ 3/1\\ 22\\ 6\\ 15\\ 15\\ 15\\ 10\\ 7\\ \mathbf$	OPPONENTS	22       1023       46.5       41.4       1       5       63       0         Ret FC       Yds       Avg Long TD         10       6       93       9.3       22       0         10       6       93       9.3       22       0         10       7       49       4.9       13       0         No. Yds       Avg Long TD         11       273       24.8       45       0         2       38       19.0       24       0         13       311       23.9       45       0         5       144       28.8       46       0         1-19       20-29       30-39       40-49       50+         0/ 0       3/ 3       6/ 7       6/ 7       2/ 2         0/ 0       3/ 3       6/ 7       6/ 7       2/ 2         0/ 0       3/ 3       6/ 7       6/ 7       2/ 2         0/ 0       3/ 3       5/ 6       2/ 4         31N)       (38G, 43G, 27G)       (48G, 31G, 25G)         (38G)       (47G, 55G, 48N)       (37G, 23G)         ::       ()(41N)       ()(()()()()()
Att./Completion Completion Pct. Had Intercepted PUNTS/AVERAGE NET PUNTING AVG. PENALTIES/YARDS FUMBLES/BALL LOST TOUCHDOWNS Rushing Passing Returns * SCORE BY PERIOD TEAM OPPONENTS * SCORING TE Bullock 00 Mixon 44 Burrow 33 Higgins 33 Bernard 22	$\begin{array}{cccccccccccccccccccccccccccccccccccc$	$\begin{array}{c} 63.6\\ \\ 7\\ 22/46.5\\ 22/41.4\\ 46/373\\ 3/1\\ 22\\ 6\\ 15\\ 1\\ \hline \\ 22\\ 6\\ 15\\ 1\\ \hline \\ 15\\ 10\\ 15\\ 10\\ 10\\ 15\\ 10\\ 10\\ 10\\ 10\\ 12\\ 0\\ 0\\ 12\\ 0\\ 0\\ 12\\ 0\\ 0\\ 12\\ 0\\ 0\\ 12\\ 0\\ 0\\ 12\\ 0\\ 0\\ 12\\ 0\\ 0\\ 12\\ 0\\ 0\\ 12\\ 0\\ 0\\ 12\\ 0\\ 0\\ 12\\ 0\\ 0\\ 0\\ 12\\ 0\\ 0\\ 0\\ 0\\ 0\\ 0\\ 0\\ 0\\ 0\\ 0\\ 0\\ 0\\ 0\\$	OPPONENTS	22       1023       46.5       41.4       1       5       63       0         Ret FC       Yds       Avg Long TD         10       6       93       9.3       22       0         10       6       93       9.3       22       0         10       7       49       4.9       13       0         No. Yds       Avg Long TD         11       273       24.8       45       0         2       38       19.0       24       0         13       311       23.9       45       0         5       144       28.8       46       0         1-19       20-29       30-39       40-49       50+         0/ 0       3/3       6/7       6/7       2/2       2         0/ 0       3/3       6/7       6/7       2/2       2         0/ 0       3/3       6/7       6/7       2/2       2         0/ 0       3/3       6/7       6/7       2/2       2         0/ 0       3/3       5/6       2/4       4       3       3       5/6       2/4         31N) (38G, 43G,
Att./Completion Completion Pct. Had Intercepted PUNTS/AVERAGE NET PUNTING AVG. PENALTIES/YARDS FUMBLES/BALL LOST TOUCHDOWNS Rushing Passing Returns * SCORE BY PERIOD TEAM OPPONENTS * SCORING TE Bullock 00 Mixon 4 Burrow 33 Higgins 33 Bernard 22 Boyd 22	$\begin{array}{cccccccccccccccccccccccccccccccccccc$	$\begin{array}{c} 63.6\\ & \\ 7\\ 22/46.5\\ 22/41.4\\ 46/373\\ & \\ 3/1\\ & \\ 22\\ & \\ 6\\ & \\ 15\\ $	OPPONENTS	$\begin{array}{c c c c c c c c c c c c c c c c c c c $
Att./Completion Completion Pct. Had Intercepted PUNTS/AVERAGE NET PUNTING AVG. PENALTIES/YARDS FUMBLES/BALL LOST TOUCHDOWNS Rushing Passing Returns * SCORE BY PERIOD TEAM OPPONENTS * SCORING TE Bullock 00 Mixon 4 Burrow 33 Higgins 33 Bernard 22 Boyd 22 Thomas 1 Uzomah 1	$\begin{array}{cccccccccccccccccccccccccccccccccccc$	$\begin{array}{c} 63.6\\ \\ 7\\ 22/46.5\\ 22/41.4\\ 46/373\\ 3/1\\ 22\\ 6\\ 15\\ 15\\ 1\\ \hline \\ 9\\ 15\\ 15\\ 15\\ 15\\ 15\\ 15\\ 15\\ 15\\ 15\\ 15$	OPPONENTS	$\begin{array}{c c c c c c c c c c c c c c c c c c c $
Att./Completion Completion Pct. Had Intercepted PUNTS/AVERAGE NET PUNTING AVG. PENALTIES/YARDS FUMBLES/BALL LOST TOUCHDOWNS Rushing Passing Returns * SCORE BY PERIOD TEAM OPPONENTS * SCORING TD Bullock 00 Mixon 44 Burrow 33 Higgins 33 Bernard 22 Boyd 22 Thomas 11 Uzomah 11 Seibert LG 00	$\begin{array}{cccccccccccccccccccccccccccccccccccc$	$\begin{array}{c c c c c c c c c c c c c c c c c c c $	OPPONENTS	$\begin{array}{c c c c c c c c c c c c c c c c c c c $
Att./Completion Completion Pct. Had Intercepted PUNTS/AVERAGE NET PUNTING AVG. PENALTIES/YARDS FUMBLES/BALL LOST TOUCHDOWNS Rushing Passing Returns * SCORE BY PERIOD TEAM OPPONENTS * SCORING TD Bullock 00 Mixon 44 Burrow 33 Higgins 33 Bernard 22 Boyd 22 Thomas 11 Uzomah 11 Seibert LG 00 TEAM 16	$\begin{array}{cccccccccccccccccccccccccccccccccccc$	$\begin{array}{c c c c c c c c c c c c c c c c c c c $	OPPONENTS	$\begin{array}{c c c c c c c c c c c c c c c c c c c $
Att./Completion Completion Pct. Had Intercepted PUNTS/AVERAGE NET PUNTING AVG. PENALTIES/YARDS FUMBLES/BALL LOST TOUCHDOWNS Rushing Passing Returns * SCORE BY PERIOD TEAM OPPONENTS * SCORING TD Bullock 00 Mixon 4 Burrow 3 Higgins 3 Bernard 22 Boyd 22 Thomas 1 Uzomah 1 Seibert LG 00 TEAM 16 OPPONENTS 22	$\begin{array}{cccccccccccccccccccccccccccccccccccc$	$\begin{array}{c c c c c c c c c c c c c c c c c c c $	OPPONENTS	$\begin{array}{c c c c c c c c c c c c c c c c c c c $
Att./Completion Completion Pct. Had Intercepted PUNTS/AVERAGE NET PUNTING AVG. PENALTIES/YARDS FUMBLES/BALL LOST TOUCHDOWNS Rushing Passing Returns * SCORE BY PERIOD TEAM OPPONENTS * SCORING TD Bullock 00 Mixon 44 Burrow 33 Higgins 33 Bernard 22 Boyd 22 Thomas 11 Uzomah 11 Seibert LG 00 TEAM 16 OPPONENTS 22 2-Pt Conv: TM 0-0	$\begin{array}{cccccccccccccccccccccccccccccccccccc$	$\begin{array}{c c c c c c c c c c c c c c c c c c c $	OPPONENTS * PUNT RETURNS Erickson TEAM OPPONENTS * KICKOFF RETURNS B. Wilson Bernard TEAM OPPONENTS * FIELD GOALS Bullock Seibert LG TEAM OPPONENTS Bullock: (50G,43G,0)( Seibert, CleCin. Seibert, CleCin. Seibert, Cin.: ()() TM: (50G,43G,31N)( 40G,46G,30G)(38G)(0 OPP: (24G,43G,50N, 20G,50G,30G)(46G,6)	$\begin{array}{c c c c c c c c c c c c c c c c c c c $
Att./Completion Completion Pct. Had Intercepted PUNTS/AVERAGE NET PUNTING AVG. PENALTIES/YARDS FUMBLES/BALL LOST TOUCHDOWNS Rushing Passing Returns * SCORE BY PERIOD TEAM OPPONENTS * SCORING TD Bullock 00 Mixon 44 Burrow 33 Higgins 33 Bernard 22 Boyd 22 Thomas 11 Uzomah 11 Seibert LG 00 TEAM 16 OPPONENTS 22 2-Pt Conv: TM 0-0 SACKS: Lawson 3.5	$\begin{array}{cccccccccccccccccccccccccccccccccccc$	63.6 7 22/46.5 22/41.4 46/373 3/1 22 6 15 1 <b>Q4 OT PTS</b> 43 0 163 73 0 194 <b>FG S PTS</b> 17/19 0 67 0 24 0 18 0 12 0 12 0 6 0 12 0 6 0 12 0 6 0 12 0 6 0 12 0 6 0 12 0 12 0 6 0 12 0 12 0 12 0 6 0 12 0 12 0 12 0 12 0 12 0 12 0 12 0 12	OPPONENTS * PUNT RETURNS Erickson TEAM OPPONENTS * KICKOFF RETURNS B. Wilson Bernard TEAM OPPONENTS * FIELD GOALS Bullock Seibert LG TEAM OPPONENTS Bullock: (50G,43G, (35G,40G,46G,30G)( Seibert, CleCin. Seibert, Cin.: ()( TM: (50G,43G,30G)(38G)( OPP: (24G,43G,50N, 20G,50G,30G)(46G,6) Apple 1, Evans 1, Hubb	22 1023 46.5 41.4 1 5 63 0 Ret FC Yds Avg Long TD 10 6 93 9.3 22 0 10 7 49 4.9 13 0 No. Yds Avg Long TD 11 273 24.8 45 0 2 38 19.0 24 0 13 311 23.9 45 0 5 144 28.8 46 0 1-19 20-29 30-39 40-49 50+ 0/ 0 3/ 3 6/ 7 6/ 7 2/ 2 0/ 0 0/ 0 0/ 0 0/ 1 0/ 0 0/ 0 3/ 3 6/ 7 6/ 7 2/ 2 0/ 0 4/ 4 3/ 3 5/ 6 2/ 4 31N) (38G, 43G, 27G) (48G, 31G, 25G) (38G) (47G, 55G, 48N) (37G, 23G) : ()(41N) ()()()()()() (38G, 43G, 27G) (48G, 31G, 25G) (35G, (47G, 55G, 48N) (37G, 23G) : ()(27G, 42G, 54G) (48N, 32G, 51N, 39G) (40G) (43G)
Att./Completion Completion Pct. Had Intercepted PUNTS/AVERAGE NET PUNTING AVG. PENALTIES/YARDS FUMBLES/BALL LOST TOUCHDOWNS Rushing Passing Returns * SCORE BY PERIOD TEAM OPPONENTS * SCORING TD Bullock 00 Mixon 44 Burrow 33 Higgins 33 Bernard 22 Boyd 22 Thomas 11 Uzomah 11 Seibert LG 00 TEAM 16 OPPONENTS 22 2-Pt Conv: TM 0-0 SACKS: Lawson 3.5 X. Williams LG 1,	$\begin{array}{cccccccccccccccccccccccccccccccccccc$	63.6 7 22/46.5 22/41.4 46/373 3/1 22 6 15 1 <b>Q4 OT PTS</b> 43 0 163 73 0 194 <b>FG S PTS</b> 17/19 0 67 0 24 0 18 0 12 0 12 0 6 0 12 0 6 0 6 0 / 1 0 0 17/19 0 163 14/17 0 194 ynes 1, Dunla	OPPONENTS * PUNT RETURNS Erickson TEAM OPPONENTS * KICKOFF RETURNS B. Wilson Bernard TEAM OPPONENTS * FIELD GOALS Bullock Seibert LG TEAM OPPONENTS Bullock: (50G,43G, (35G,40G,46G,30G)( Seibert, CleCin. Seibert, Cin.: ()( TM: (50G,43G,31N)( 40G,46G,30G)(38G)( OPP: (24G,43G,50N, 20G,50G,30G)(46G,6) ap 1, Evans 1, Hubbither 0.5, TM 10, C	22 1023 46.5 41.4 1 5 63 0 Ret FC Yds Avg Long TD 10 6 93 9.3 22 0 10 7 49 4.9 13 0 No. Yds Avg Long TD 11 273 24.8 45 0 2 38 19.0 24 0 13 311 23.9 45 0 5 144 28.8 46 0 1-19 20-29 30-39 40-49 50+ 0/ 0 3/ 3 6/ 7 6/ 7 2/ 2 0/ 0 0/ 0 0/ 0 0/ 1 0/ 0 0/ 0 3/ 3 6/ 7 6/ 7 2/ 2 0/ 0 4/ 4 3/ 3 5/ 6 2/ 4 31N) (38G, 43G, 27G) (48G, 31G, 25G) (38G) (47G, 55G, 48N) (37G, 23G) : ()(41N) ()()()()()() (38G, 43G, 27G) (48G, 31G, 25G) (35G, (47G, 55G, 48N) (37G, 23G) : ()(27G, 42G, 54G) (48N, 32G, 51N, 39G) (40G) (43G)
Att./Completion Completion Pct. Had Intercepted PUNTS/AVERAGE NET PUNTING AVG. PENALTIES/YARDS FUMBLES/BALL LOST TOUCHDOWNS Rushing Passing Returns * SCORE BY PERIOD TEAM OPPONENTS * SCORING TD Bullock 00 Mixon 44 Burrow 33 Higgins 33 Bernard 22 Boyd 22 Thomas 11 Uzomah 11 Seibert LG 00 TEAM 16 OPPONENTS 22 2-Pt Conv: TM 0-0 SACKS: Lawson 3.5 X. Williams LG 1, FUM/LOST: Burrow	66.7 6 26/48.0 26/41.5 45/340 11/5 16 7 9 0 0 0 0 0 0 0 0 0 0 0 0 0	63.6 7 22/46.5 22/41.4 46/373 3/1 22 6 15 1 <b>Q4 OT PTS</b> 43 0 163 73 0 194 <b>FG S PTS</b> 17/19 0 67 0 24 0 18 0 12 0 12 0 6 0 12 0 6 0 6 0 / 1 0 0 17/19 0 163 14/17 0 194 ynes 1, Dunla 1, Davis-Ga. Mixon 1/1, T	OPPONENTS * PUNT RETURNS Erickson TEAM OPPONENTS * KICKOFF RETURNS B. Wilson Bernard TEAM OPPONENTS * FIELD GOALS Bullock Seibert LG TEAM OPPONENTS Bullock: (50G,43G, (35G,40G,46G,30G)( Seibert, CleCin. Seibert, Cin.: ()( TM: (50G,43G,31N)( 40G,46G,30G)(38G)( OPP: (24G,43G,50N, 20G,50G,30G)(46G,6) ap 1, Evans 1, Hubbither 0.5, TM 10, Chomas 1/1	22 1023 46.5 41.4 1 5 63 0 Ret FC Yds Avg Long TD 10 6 93 9.3 22 0 10 7 49 4.9 13 0 No. Yds Avg Long TD 11 273 24.8 45 0 2 38 19.0 24 0 13 311 23.9 45 0 5 144 28.8 46 0 1-19 20-29 30-39 40-49 50+ 0/ 0 3/ 3 6/ 7 6/ 7 2/ 2 0/ 0 0/ 0 0/ 0 0/ 1 0/ 0 0/ 0 3/ 3 6/ 7 6/ 7 2/ 2 0/ 0 4/ 4 3/ 3 5/ 6 2/ 4 31N) (38G,43G,27G) (48G,31G,25G) (38G) (47G,55G,48N) (37G,23G) : ()(41N) ()()()()()() (38G,43G,27G) (48G,31G,25G) (35G, (47G,55G,48N) (37G,23G) : ()(27G,42G,54G) (48N,32G, 51N,39G) (40G) (43G) Dard 1, DPP 28
Att./Completion Completion Pct. Had Intercepted PUNTS/AVERAGE NET PUNTING AVG. PENALTIES/YARDS FUMBLES/BALL LOST TOUCHDOWNS Rushing Passing Returns * SCORE BY PERIOD TEAM OPPONENTS * SCORING TD Bullock 00 Mixon 44 Burrow 33 Higgins 33 Bernard 22 Boyd 22 Thomas 11 Uzomah 11 Seibert LG 00 TEAM 16 OPPONENTS 22 2-Pt Conv: TM 0-0 SACKS: Lawson 3.5 X. Williams LG 1, FUM/LOST: Burrow * PASSING	66.7 6 5 26/48.0 26/41.5 45/340 11/5 16 7 9 0 25 Q1 Q2 Q3 34 47 39 27 74 20 0 7.4 20 0 0 0 0 16/16 3 1 0 3 3 0 0 3 0 3 0 2 1 1 0 2 0 2 0 0 1 0 0 0 0 0 16/16 3 1 0 3 0 0 0 0 0 0 16/16 1 1 0 0 0 0 0 0 16/16 1 20/21 0 0 0 0 0 16/16 1 20/21 0 0 0 0 0 0/1 5 7 9 0 16/16 2 6 15 1 20/21 0, OPP 0-1 5, A. Brown 1, By X. Williams TM 8/3, Boyd 1/0, 1 Att Cmy	63.6 7 22/46.5 22/41.4 46/373 3/1 22 6 15 1 <u>Q4 OT PTS</u> 43 0 163 73 0 194 <u>FG S PTS</u> 17/19 0 67 0 24 0 18 0 12 0 12 0 6 0 6 0 12 0 12 0 6 0 12 0 12 0 6 0 12 0 12 0 6 0 12 0 12 0 12 0 12 0 163 14/17 0 194 ynes 1, Dunla 1, Davis-Ga. Mixon 1/1, TB <b>Yds Cmp%</b>	OPPONENTS * PUNT RETURNS Erickson TEAM OPPONENTS * KICKOFF RETURNS B. Wilson Bernard TEAM OPPONENTS * FIELD GOALS Bullock Seibert LG TEAM OPPONENTS Bullock: (50G,43G, (35G,40G,46G,30G)( Seibert, CleCin. Seibert, Cin.: ()( TM: (50G,43G,31N)( 40G,46G,30G)(38G)( OPP: (24G,43G,50N, 20G,50G,30G)(46G,6) ap 1, Evans 1, Hubk ither 0.5, TM 10, Chomas 1/1 Yds/Att TD TD% D	22 1023 46.5 41.4 1 5 63 0 Ret FC Yds Avg Long TD 10 6 93 9.3 22 0 10 7 49 4.9 13 0 No. Yds Avg Long TD 11 273 24.8 45 0 2 38 19.0 24 0 13 311 23.9 45 0 5 144 28.8 46 0 1-19 20-29 30-39 40-49 50+ 0/ 0 3/ 3 6/ 7 6/ 7 2/ 2 0/ 0 0/ 0 0/ 0 0/ 1 0/ 0 0/ 0 3/ 3 6/ 7 6/ 7 2/ 2 0/ 0 4/ 4 3/ 3 5/ 6 2/ 4 31N) (38G,43G,27G) (48G,31G,25G) (38G) (47G,55G,48N) (37G,23G) : () (41N) ()()()()()() 38G,43G,27G) (48G,31G,25G) (35G, (47G,55G,48N) (37G,23G) : () (41N) ()()()()()() 38G,43G,27G) (48G,31G,25G) (35G, (47G,55G,48N) (37G,23G) .22G) () (27G,42G,54G) (48N,32G, 51N,39G) (40G) (43G) Dard 1, DPP 28 Tht Int% Long Sack/Lost Rating
Att./Completion Completion Pct. Had Intercepted PUNTS/AVERAGE NET PUNTING AVG. PENALTIES/YARDS FUMBLES/BALL LOST TOUCHDOWNS Rushing Passing Returns * SCORE BY PERIOD TEAM OPPONENTS * SCORING TD Bullock 00 Mixon 44 Burrow 33 Higgins 33 Bernard 22 Boyd 22 Thomas 11 Uzomah 11 Seibert LG 00 TEAM 16 OPPONENTS 22 2-Pt Conv: TM 0-0 SACKS: Lawson 3.5 X. Williams LG 1, FUM/LOST: Burrow * PASSING Burrow	$\begin{array}{cccccccccccccccccccccccccccccccccccc$	63.6 7 22/46.5 22/41.4 46/373 3/1 22 6 15 1 <u>Q4 OT PTS</u> 43 0 163 73 0 194 <u>FG S PTS</u> 17/19 0 67 0 24 0 18 0 12 0 6 0 12 0 6 0 12 0 6 0 12 0 6 0 12 0 12 0 12 0 6 0 12 0	OPPONENTS	22       1023       46.5       41.4       1       5       63       0         Ret FC Yds Avg Long TD         10       6       93       9.3       22       0         10       6       93       9.3       22       0         10       7       49       4.9       13       0         No. Yds Avg Long TD         11       273       24.8       45       0         2       38       19.0       24       0         13       311       23.9       45       0         5       144       28.8       46       0         1-19       20-29       30-39       40-49       50+         0/       0       3       6/       7       6/       2/       2         0/       0       0       0       0       1       0/       0         0/       0       3       6/       7       6/       7       2/       2         0/       0       4/       3/       3       5/       6       2/       4         31N) (38G, 43G, 27G) (48G, 31G, 25G) (35G, 48N) (37G, 23G)        (1/40G, 143G
Att./Completion Completion Pct. Had Intercepted PUNTS/AVERAGE NET PUNTING AVG. PENALTIES/YARDS FUMBLES/BALL LOST TOUCHDOWNS Rushing Passing Returns * SCORE BY PERIOD TEAM OPPONENTS * SCORING TD Bullock 00 Mixon 44 Burrow 33 Higgins 33 Bernard 22 Boyd 22 Thomas 11 Uzomah 11 Seibert LG 00 TEAM 16 OPPONENTS 22 2-Pt Conv: TM 0-0 SACKS: Lawson 3.5 X. Williams LG 1, FUM/LOST: Burrow * PASSING Burrow Boyd	$\begin{array}{cccccccccccccccccccccccccccccccccccc$	63.6 7 22/46.5 22/41.4 46/373 3/1 22 6 15 1 Q4 OT PTS 43 0 163 73 0 194 FG S PTS 17/19 0 67 0 24 0 18 0 12 0 4 0 18 0 12 0 6 0 7 0 24 0 18 0 12 0 6 0 12 0 6 0 12 0 6 0 12 0 6 0 12 0 6 0 12 0 12 0 6 0 12 0 12 0 6 0 12 0 12 0 6 1/1 0 0 17/19 0 163 14/17 0 194 Vnes 1, Dunla 1, Davis-Ga Mixon 1/1, T P Yds Cmp% 95 2023 66.1 1 6 100.1	OPPONENTS           * PUNT RETURNS           Erickson           TEAM           OPPONENTS           * KICKOFF RETURNS           B. Wilson           Bernard           TEAM           OPPONENTS           * FIELD GOALS           Bullock           Seibert LG           TEAM           OPPONENTS           Bullock           Seibert LG           TEAM           OPPONENTS           Bullock: (50G,43G,30G) (Seibert, CleCin.           Seibert, Cin.: ()(           TM: (50G,43G,31N) (           40G,46G,30G) (38G) (           OPP: (24G,43G,50N,           20G,50G,30G) (46G,6           ap 1, Evans 1, Hubk           ther 0.5, TM 10, C           nomas 1/1           Yds/Att TD TD% 1           5 6.90 9 3.1           0 16.00 0 0.0	22       1023       46.5       41.4       1       5       63       0         Ret FC Yds Avg Long TD         10       6       93       9.3       22       0         10       6       93       9.3       22       0         10       7       49       4.9       13       0         No. Yds Avg Long TD         11       273       24.8       45       0         2       38       19.0       24       0         13       311       23.9       45       0         5       144       28.8       46       0         1-19       20-29       30-39       40-49       50+         0/       0       3/3       6/7       6/7       2/2         0/       0       0       0       0       1       0/0         0/       0       3/3       6/7       6/7       2/2       2         0/       0       3/3       6/7       6/7       2/2       2         0/       0       3/3       6/7       6/7       2/2       2         0/0       0       76/8       8/3
Att./Completion Completion Pct. Had Intercepted PUNTS/AVERAGE NET PUNTING AVG. PENALTIES/YARDS FUMBLES/BALL LOST TOUCHDOWNS Rushing Passing Returns * SCORE BY PERIOD TEAM OPPONENTS * SCORING TD Bullock 00 Mixon 44 Burrow 33 Higgins 33 Bernard 22 Boyd 22 Thomas 11 Uzomah 11 Seibert LG 00 TEAM 16 OPPONENTS 22 2-Pt Conv: TM 0-0 SACKS: Lawson 3.5 X. Williams LG 1, FUM/LOST: Burrow * PASSING Burrow	$\begin{array}{cccccccccccccccccccccccccccccccccccc$	63.6 7 22/46.5 22/41.4 46/373 3/1 22 6 15 1 <u>Q4 OT PTS</u> 43 0 163 73 0 194 <u>FG S PTS</u> 17/19 0 67 0 24 0 18 0 12 0 6 0 12 0 6 0 12 0 6 0 12 0 6 0 12 0 12 0 12 0 6 0 12 0	OPPONENTS           * PUNT RETURNS           Erickson           TEAM           OPPONENTS           * KICKOFF RETURNS           B. Wilson           Bernard           TEAM           OPPONENTS           * FIELD GOALS           Bullock           Seibert LG           TEAM           OPPONENTS           Bullock           Seibert LG           TEAM           OPPONENTS           Bullock: (50G,43G,30G) (Seibert, CleCin.           Seibert, Cin.: ()(           TM: (50G,43G,31N) (           40G,46G,30G) (38G) (           OPP: (24G,43G,50N,           20G,50G,30G) (46G,6           ap 1, Evans 1, Hubk           ther 0.5, TM 10, C           nomas 1/1           Yds/Att TD TD% 1           5 6.90 9 3.1           0 16.00 0 0.0	22       1023       46.5       41.4       1       5       63       0         Ret FC       Yds       Avg Long TD         10       6       93       9.3       22       0         10       6       93       9.3       22       0         10       7       49       4.9       13       0         No. Yds       Avg Long TD         11       273       24.8       45       0         2       38       19.0       24       0         13       311       23.9       45       0         5       144       28.8       46       0         1-19       20-29       30-39       40-49       50+         0/       0       3       6/7       6/7       2/2         0/       0       0       0       10/0       0         0/       0       3/3       6/7       6/7       2/2         0/       0       4/3       3       5/6       2/4         31N)       (38G, 43G, 27G)       (48G, 31G, 25G)       (35G, 43G, 27G)         (38G)       (47G, 55G, 48N)       (37G, 23G)       (37G, 23
Att./Completion Completion Pct. Had Intercepted PUNTS/AVERAGE NET PUNTING AVG. PENALTIES/YARDS FUMBLES/BALL LOST TOUCHDOWNS Rushing Passing Returns * SCORE BY PERIOD TEAM OPPONENTS * SCORING TD Bullock 00 Mixon 44 Burrow 33 Higgins 33 Bernard 22 Boyd 22 Thomas 11 Uzomah 11 Seibert LG 00 TEAM 16 OPPONENTS 22 2-Pt Conv: TM 0-0 SACKS: Lawson 3.5 X. Williams LG 1, FUM/LOST: Burrow * PASSING Burrow Boyd	$\begin{array}{cccccccccccccccccccccccccccccccccccc$	63.6 7 22/46.5 22/41.4 46/373 3/1 22 6 15 1 Q4 OT PTS 43 0 163 73 0 194 FG S PTS 17/19 0 67 0 24 0 18 0 12 0 4 0 18 0 12 0 6 0 7 0 24 0 18 0 12 0 6 0 12 0 6 0 12 0 6 0 12 0 6 0 12 0 6 0 12 0 12 0 6 0 12 0 12 0 6 0 12 0 12 0 6 1/1 0 0 17/19 0 163 14/17 0 194 Vnes 1, Dunla 1, Davis-Ga Mixon 1/1, T P Yds Cmp% 95 2023 66.1 1 6 100.1	OPPONENTS           * PUNT RETURNS           Erickson           TEAM           OPPONENTS           * KICKOFF RETURNS           B. Wilson           Bernard           TEAM           OPPONENTS           * FIELD GOALS           Bullock           Seibert LG           TEAM           OPPONENTS           Bullock           Seibert LG           TEAM           OPPONENTS           Bullock: (50G,43G,30G)(           Seibert, CleCin.           Seibert, CleCin.           Seibert, Cin.: ()(           TM: (50G,43G,31N)(           40G,46G,30G)(38G)(           OPP: (24G,43G,50N,           20G,50G,30G)(46G,6)           ap 1, Evans 1, Hubk           ither 0.5, TM 10, C           nomas 1/1           Yds/Att TD TD% 1           5 6.90 9 3.1           0 16.00 0 0.0           7 6.94 9 3.1	22       1023       46.5       41.4       1       5       63       0         Ret FC Yds Avg Long TD         10       6       93       9.3       22       0         10       6       93       9.3       22       0         10       7       49       4.9       13       0         No. Yds Avg Long TD         11       273       24.8       45       0         2       38       19.0       24       0         13       311       23.9       45       0         5       144       28.8       46       0         1-19       20-29       30-39       40-49       50+         0/       0       3/3       6/7       6/7       2/2         0/       0       0       0       0       1       0/0         0/       0       3/3       6/7       6/7       2/2       2         0/       0       3/3       6/7       6/7       2/2       2         0/       0       3/3       6/7       6/7       2/2       2         0/0       0       76/8       8/3

# REGULAR SEASON: THE LAST TIME THE TENNESSEE TITANS ...

### **GAMES WON**

#### WON BY SCORING IN THE LAST TWO MINUTES OF REGULATION

By Titans-Stephen Gostkowski 55-yard FG

(1:44 remaining) at Minnesota, 9/27/20 (W) By Opponents—Stephen Hauschka 46-yard

field goal (0:00 remaining), at Buffalo, 10/7/18 (L)

#### WON OVERTIME GAME

By Titans—Houston 36, at Tennessee 42, 10/18/20 (W)

By Opponents—vs. Arizona 37, Tennessee 34, 12/15/13 (L)

#### WON BY 20 OR MORE POINTS

**By Titans**—Tennessee 42, vs. Buffalo 16, 10/13/20 (W)

By Opponents—at Indianapolis 38, Tennessee 10, 11/18/18 (L)

#### WON BY SHUTOUT

**By Titans**—Tennessee 17, at New York Giants 0, 12/16/18 (W)

By Opponents—at Denver 16, Tennessee 0, 10/13/19 (L)

### TEAM SCORING

#### SCORED 50 POINTS

By Titans—Never in Titans era (since 1999) By Oilers—Houston 58, vs. Cleveland 14, 12/9/90 (W)

By Opponents—at Houston 57, Tennessee 14, 10/1/17 (L)

#### SCORED 40 POINTS

**By Titans**—Tennessee 42, vs. Houston 36, 10/18/20 (W)

By Opponents—at Pittsburgh 40, Tennessee 17, 11/16/17 (L)

#### **SCORED 20 POINTS IN A QUARTER**

By Titans—28 points in third quarter, vs. Jacksonville, 11/24/19 (W) By Opponents—21 points in third quarter, vs. New Orleans, 12/22/19 (L)

#### SCORED 30 POINTS IN A HALF

By Titans—35 points in second half, vs. Jacksonville, 11/24/19 (W) By Opponents—30 points in first half, at Houston, 10/1/17 (L)

#### SCORED TOUCHDOWNS ON OFFENSE, DEFENSE AND SPECIAL TEAMS

**By Titans**—One rushing, two interception returns, two punt returns, vs. Jacksonville, 12/30/12 (W)

By Opponents—Four passing, one interception return, two punt returns, at Oakland, 9/29/02 (L)

#### SCORED A TOUCHDOWN ON FIRST OFFENSIVE POSSESSION

By Titans—A.J. Brown 16-yard reception, vs. Buffalo, 10/13/20 (W)

By Opponents—Diontae Johnson 11-yard reception, vs. Pittsburgh,10/25/20 (L)

# **TEAM YARDAGE TOTALS**

#### 500 TOTAL NET YARDS

- **By Titans**—vs. Houston (607 yards), 10/18/20 (W)
- By Opponents—vs. Kansas City (530 yards), 11/10/19 (W)

#### 400 TOTAL NET YARDS

**By Titans**—vs. Houston (607 yards), 10/18/20 (W)

By Opponents—vs. Houston (412 yards), 10/18/20 (W)

### TEAM DEFENSE

#### HELD OPPONENT WITHOUT A TOUCHDOWN

By Titans—Tennessee 17, at New York Giants 0, 12/16/18 (W)

By Opponents—at Denver 16, Tennessee 0, 10/13/19 (L)

#### HELD OPPONENT TO 200 OR FEWER NET YARDS OF OFFENSE

By Titans—at Miami (178 net yards), 10/8/17 (L) By Opponents—vs. Baltimore (106 net yards), 10/14/18 (L)

#### HELD OPPONENT TO 50 OR FEWER YARDS RUSHING

**By Titans**—vs. L.A. Chargers (39 yards), 10/20/19 (W)

By Opponents—at Denver (39 yards), 10/13/19 (L)

#### HELD OPPONENT TO 100 OR FEWER NET YARDS PASSING

By Titans—at Miami (78 net yards), 10/8/17 (L) By Opponents—vs. Baltimore (51 net yards), 10/14/18 (L)

#### SEVEN OR MORE SACKS BY TEAM

By Titans—at Arizona (8 sacks), 12/10/17 (L) By Opponents—at Denver (7 sacks), 10/13/19 (L)

#### SIX OR MORE SACKS BY TEAM

By Titans—at Arizona (8 sacks), 12/10/17 (L) By Opponents—at Indianapolis (6 sacks), 12/1/19 (W)

#### FIVE OR MORE SACKS BY TEAM

By Titans—at Atlanta (5 sacks), 9/29/19 (W) By Opponents—vs. New Orleans (5 sacks), 12/22/19 (L)

#### FORCED FIVE OR MORE OPPONENT TURNOVERS

By Titans—vs. N.Y. Jets (4 interceptions, 1 fumble), 12/17/12 (W)

By Opponents—at Houston (4 interceptions, 1 fumble), 10/1/17 (L)

#### FORCED FOUR OR MORE OPPONENT TURNOVERS

**By Titans**—vs. Tampa Bay (2 interceptions, 2 fumbles), 10/27/19 (W)

By Opponents—at Pittsburgh (4 interceptions), 11/16/17 (L)

### SPECIAL TEAMS

#### KICKOFF RETURNED FOR TOUCHDOWN

By Titans—Darius Jennings (94 yards) at Miami, 9/9/18 (L)

By Opponents—Jakeem Grant (102 yards) at Miami, 9/9/18 (L)

#### OPENING KICKOFF RETURNED FOR TOUCHDOWN

**By Titans**—Derrick Mason (101 yards) at Cincinnati, 11/18/01 (W)

**By Opponents**—Josh Huff (107 yards) at Philadelphia, 11/23/14 (L)

#### PUNT RETURNED FOR TOUCHDOWN

By Titans—Darius Reynaud (twice—69 yards and 81 yards) vs. Jacksonville, 12/30/12 (W) By Opponents—Jakeem Grant (74 yards) at

Miami, 10/9/16 (W)

#### FIELD GOAL BLOCKED

By Titans—(two) Austin Johnson and Dane Cruikshank at Indianapolis (Adam Vinatieri), 12/1/19 (W)

By Opponents—Justin Reid, vs. Houston (Stephen Gostkowski), 10/18/20 (W)

#### FIELD GOAL BLOCKED, RETURNED FOR TD

**By Titans**—Tye Smith (63 yards) at Indianapolis (Adam Vinatieri's FG blocked by Dane Cruikshank), 12/1/19 (W)

**By Opponents**—Rob Morris (68 yards) at Indianapolis (Gary Anderson's FG blocked by Montae Reagor), 12/5/04 (L)

#### PUNT BLOCKED

By Titans—Tim Shaw vs. Pittsburgh (Drew Butler), 10/11/12 (W)

By Opponents—Kevin Pierre-Louis vs. New York Jets (Brett Kern), 12/2/18 (W)

#### PUNT BLOCKED AND RETURNED FOR TD

**By Titans**—Jason McCourty vs. Indianapolis (Pat McAfee's punt blocked by Patrick Bailey and recovered in end zone by McCourty), 10/30/11 (W)

**By Opponents**—Mike Harris (19 yards) vs. Jacksonville (Brett Kern's punt blocked by Mike Harris), 12/30/12 (W)

#### FIVE FIELD GOALS

By Titans—Stephen Gostkowski (6) at Minnesota, 9/27/20 (W) By Opponents—Jason Myers (5), vs. New York Jets, 12/2/18 (W)

#### FOUR FIELD GOALS

By Titans—Stephen Gostkowski (6) at Minnesota, 9/27/20 (W) By Opponents—Harrison Butker, vs. Kansas

City, 11/10/19 (W)

#### THREE FIELD GOALS

Ву	Titans-Stephen (	Gostkowski	(6)	at
Minr	nesota, 9/27/20 (W)			
Ву	<b>Opponents</b> —Harriso	n Butker	(4),	VS.
Kan	sas City, 11/10/19 (W)			

GAME PREVIEW

**TEAM NOTES** 

MEDI

# **REGULAR SEASON: THE LAST TIME THE TENNESSEE TITANS ...**

#### SUCCESSFUL ONSIDE KICK

**By Titans**—Rob Bironas kicks and Daimion Stafford recovers, vs. Arizona, 12/15/13 (L) **By Opponents**—Connar Barth kicks and Adrian Amos recovers, at Chicago, 11/27/16 (W)

#### MISSED PAT

By Titans—Stephen Gostkowski Jacksonville, 9/20/20 (W)

By Opponents—Ka'imi Fairbairn, vs. Houston, 10/18/20 (W)

### TWO-POINT CONVERSIONS

#### TWO-POINT CONVERSION MADE

By Titans—Nick Westbrook-Ikhine (pass from Ryan Tannehill) vs. Houston, 10/18/20 (W) By Opponents—DJ Chark (pass from Nick Foles), vs. Jacksonville, 11/24/19 (W)

#### TWO-POINT CONVERSION FAILED

By Titans—at Minnesota (pass failed), 9/27/20 (W) By Opponents—vs. Houston (pass failed), 10/18/20 (W)

### INDIVIDUAL OFFENSIVE PERFORMANCES

#### INDIVIDUAL WITH 200 SCRIMMAGE YARDS

By Titans—Derrick Henry (264 yards) vs. Houston, 10/18/20 (W)

**By Opponents**—Todd Gurley (276 yards), vs. Los Angeles Rams, 12/24/17 (L)

#### RUSHING TOUCHDOWN AND RECEIVING TOUCHDOWN

**By Titans**—Derrick Henry (1 rushing, 1 receiving) at Carolina, 11/3/19 (L)

**By Opponents**—Christian McCaffrey (2 rushing, 1 receiving), at Carolina, 11/3/19 (L)

#### RUSHING TOUCHDOWN AND PASSING TOUCHDOWN

**By Titans**—Ryan Tannehill (3 passing, 1 rushing) vs. Buffalo, 10/13/20 (W)

**By Opponents**—Deshaun Watson (2 passing, 1 rushing), at Houston, 11/26/18 (L)

### INDIVIDUAL RUSHING

#### 200 YARDS RUSHING

By Titans—Derrick Henry (212 yards) vs. Houston, 10/18/20 (W) By Opponents—Le'Veon Bell (204 yards) vs. Pittsburgh, 11/17/14 (L)

#### 150 YARDS RUSHING

By Titans—Derrick Henry (212 yards) vs. Houston, 10/18/20 (W) By Opponents—Dalvin Cook (181 yards), at

Minnesota, 9/27/20 (W)

#### 100 YARDS RUSHING

By Titans—Derrick Henry (212 yards) vs. Houston, 10/18/20 (W) **By Opponents**—Dalvin Cook (181 yards), at Minnesota, 9/27/20 (W)

#### CONSECUTIVE 100-YARD RUSHING GAMES

**By Titans**— Derrick Henry (2) at Houston (211 yards), 12/29/19 (W); at Denver (116), 9/14/20 (W)

#### 30 OR MORE CARRIES

VS.

**By Titans**—Derrick Henry (31 att) at Denver, 9/14/20 (W)

**By Opponents**—Melvin Gordon (32 carries) at San Diego, 11/6/16 (L)

#### RUSHING PLAY OF 80 OR MORE YARDS

By Titans—Derrick Henry (94 yards) vs. Houston, 10/18/20 (W)

**By Opponents**—Lamar Miller (97 yards), at Houston, 11/26/18 (L)

#### **RUSHING PLAY OF 50 OR MORE YARDS**

 By Titans
 Derrick Henry (94 yards) vs.

 Houston, 10/18/20 (W)
 By Opponents
 Christian McCaffrey (58 yards), at Carolina, 11/3/19 (L)

#### THREE TOUCHDOWNS RUSHING

By Titans—Derrick Henry (3) at Houston, 12/29/19 (W)

By Opponents—Corey Dillon (4) at Cincinnati, 12/4/97 (L)

#### **TWO TOUCHDOWNS RUSHING**

By Titans—Derrick Henry (2) vs. Houston, 10/18/20 (W)

**By Opponents**—Alvin Kamara (2), vs. New Orleans, 12/22/19 (L)

#### **INDIVIDUAL PASSING**

#### 400 YARDS PASSING

By Titans—Ryan Fitzpatrick (402 yards) vs. Arizona, 12/15/13 (L)

**By Opponents**—Patrick Mahomes (446 yards), vs. Kansas City, 11/10/19 (W)

#### 300 YARDS PASSING

**By Titans**—Ryan Tannehill (366 yards) vs. Houston, 10/18/20 (W)

By Opponents—Deshaun Watson (335 yards), vs. Houston, 10/18/20 (W)

#### CONSECUTIVE 300-YARD PASSING GAMES

By Titans—Matt Hasselbeck vs. Baltimore (358 yards), 9/18/11 (W), vs. Denver (311 yards), 9/25/11 (W)

#### **FIVE TOUCHDOWN PASSES**

By Titans—Steve McNair vs. Jacksonville, 12/26/99 (W)

By Opponents—Blake Bortles vs. Jacksonville, 12/6/15 (W)

#### FOUR TOUCHDOWN PASSES

**By Titans**—Ryan Tannehill vs. Houston, 10/18/20 (W)

By Opponents—Deshaun Watson, vs. Houston, 10/18/20 (W)

#### 50 OR MORE PASS ATTEMPTS

By Titans—Zach Mettenberger (51 att) vs. Houston, 12/27/15 (L) By Opponents—Patrick Mahomes (50 att), vs.

Kansas City, 11/10/19 (W)

#### 40 OR MORE PASS ATTEMPTS

**By Titans**—Ryan Tannehill (41 att) vs. Houston, 10/18/20 (W)

By Opponents—Ben Roethlisberger (49 att), vs. Pittsburgh, 10/25/20 (L)

#### 30 OR MORE COMPLETIONS

- By Titans—Ryan Tannehill (30 comp) vs. Houston, 10/18/20 (W) By Opponents—Ben Roethlisberger (32 comp),
- vs. Pittsburgh, 10/25/20 (L)

#### NO SACKS ALLOWED

- By Titans—vs. Buffalo, 10/13/20 (W)
- By Opponents—vs. Pittsburgh, 10/25/20 (L)

#### COMPLETION OF 80 OR MORE YARDS

**By Titans**—Ryan Tannehill (91 yards) at Oakland, 12/8/19 (W)

By Opponents—Jared Goff (80 yards), vs. Los Angeles Rams, 12/24/17 (L)

#### COMPLETION OF 50 OR MORE YARDS

By Titans—Ryan Tannehill (73 yards) vs. Pittsburgh, 10/25/20 (L) By Opponents—Deshaun Watson (53 yards), vs. Houston, 10/18/20 (W)

### INDIVIDUAL RECEIVING

#### 200 YARDS RECEIVING

**By Titans**—Kenny Britt (225 yards) vs. Philadelphia, 10/24/10 (W)

By Opponents—DeAndre Hopkins (238 yards) at Houston, 11/30/14 (L)

#### 150 YARDS RECEIVING

By Titans—A.J. Brown (153 yards) vs. Pittsburgh, 10/25/20 (L) By Opponents—Justin Jefferson (175 yards), at Minnesota, 9/27/20 (W)

#### **100 YARDS RECEIVING**

By Titans—A.J. Brown (153	yards)	VS.
Pittsburgh, 10/25/20 (L)		
By Opponents—Will Fuller (123	yards),	VS.
Houston, 10/18/20 (W)		

#### CONSECUTIVE 100-YARD RECEIVING GAMES

**By Titans**—A.J. Brown at Oakland (153 yards), 12/8/19 (W), vs. Houston (114 yards), 12/15/19 (L)

#### **10 OR MORE RECEPTIONS**

- **By Titans**—Delanie Walker (10 rec.) vs. Dallas, 9/14/14 (L)
- By Opponents—Stefon Diggs (10 rec.), vs. Buffalo, 10/13/20 (W)

#### **RECEPTION OF 80 OR MORE YARDS**

By Titans—A.J. Brown (91 yards) at Oakland, 12/8/19 (W) By Opponents—Todd Gurley (80 yards), vs.

Los Angeles Rams, 12/24/17 (L)



GAME PREVIEW

PLAYER NOTES

MEDIA

**STATISTICS** 

**GAME PREVIEW** 

**TEAM NOTES** 

PLAYER NOTES

# **REGULAR SEASON: THE LAST TIME THE TENNESSEE TITANS ...**

#### **RECEPTION OF 50 OR MORE YARDS**

By Titans—A.J. Brown (73 yards) vs. Pittsburgh, 10/25/20 (L)

By Opponents-Will Fuller (53 yards), vs. Houston, 10/18/20 (W)

#### THREE TOUCHDOWN RECEPTIONS

By Titans-Kenny Britt vs. Philadelphia, 10/24/10 (W) By Opponents-Antonio Brown at Pittsburgh,

11/16/17 (L)

#### **TWO TOUCHDOWN RECEPTIONS**

By Titans-A.J. Brown vs. Houston, 10/18/20 (W) Bv

**Opponents**—Diontae Johnson. VS. Pittsburgh, 10/25/20 (L)

### **COMBINED OFFENSIVE** PERFORMANCES BY TEAMMATES

#### 100-YARD RUSHER AND 100-YARD RECEIVER IN A GAME

By Titans-Derrick Henry (212 rush.) and Anthony Firkser (113 rec.) vs. Houston, 10/18/20 (W)

By Opponents-Dalvin Cook (181 rush.) and Justin Jefferson (175 rec.) at Minnesota, 9/27/20 (W)

By One Player (Opponent)—Todd Gurley (118 rush. and 158 receiving), vs. Los Angeles Rams, 12/24/17 (L)

GAMES WON (PLAYOFFS)

WON BY SCORING IN THE LAST TWO MINUTES

By Titans-Gary Anderson 46-yard field goal

By Opponents-Matt Stover 43-yard field goal

By Titans-Tennessee 34, vs. Pittsburgh 31,

By Opponents-at Buffalo 41, Houston 38,

By Opponents—at New England 35, Tennessee

with 0:53 remaining, vs. Baltimore, 1/10/09 (L)

with 0:29 remaining, at Baltimore, 1/3/04 (W)

OF REGULATION

WON OVERTIME GAME

WON BY 20 OR MORE POINTS

By Titans/Oilers-Never Happened

By Titans/Oilers-Never Happened

By Opponents-Never Happened

1/11/03 (W)

1/3/93 (L)

14, 1/13/18 (L)

WON BY SHUTOUT

#### 100-YARD RUSHER, 100-YARD RECEIVER AND 300-YARD PASSER IN A GAME

By Titans-Derrick Henry (212 rush.), Anthony Firkser (113 rec.) and Rvan Tannehill (366 pass.) vs. Houston, 10/18/20 (W)

By Opponents-Todd Gurley (118 rush. and 158 rec.) and Jared Goff (301 pass.), vs. Los Angeles Rams, 12/24/17 (L)

#### 300-YARD PASSER AND 100-YARD RECEIVER IN A GAME

By Titans- Ryan Tannehill (366 pass.) and Anthony Firkser (113 rec.) vs. Houston, 10/18/20 (W)

By Opponents-Deshaun Watson (335 pass.), Will Fuller (123 rec.), vs. Houston, 10/18/20 (W)

#### 100-YARD RUSHER AND 300-YARD PASSER IN A GAME

By Titans-Derrick Henry (212 rush.) and Ryan Tannehill (366 pass.) vs. Houston, 10/18/20 (W) By Opponents— Gardner Minshew II (339 pass.) and James Robinson (102 rush.), vs. Jacksonville, 9/20/20 (W)

#### **TWO 100-YARD RUSHERS IN A GAME**

By Titans-Chris Johnson (125 yards) and LenDale White (106 yards) at Detroit, 11/27/08 (W)

By Opponents—Arian Foster (115 vards) and Ben Tate (104 yards) vs. Houston, 10/23/11 (L)

#### TWO 100-YARD RECEIVERS IN A GAME

By Titans-Justin Hunter (109 yards) and Kendall Wright (103 yards) at Oakland, 11/24/13 (W)

By Opponents-Zach Ertz (112 rec.) and Alshon Jeffery (105 rec.), vs. Philadelphia, 9/30/18 (W)

POSTSEASON: THE LAST TIME THE TENNESSEE TITANS ...

**TEAM SCORING (PLAYOFFS)** 

By Opponents-at Oakland 56. Houston 7.

By Opponents-at Oakland 41, Tennessee 24,

By Titans—Never in Titans era (since 1999)

By Oilers-21 points in second quarter, at

By Opponents-21 points in second quarter, at

By Opponents-35 points in second half, at

Bv Titans/Oilers-Never Happened

By Titans/Oilers-Never Happened

SCORED 20 POINTS IN A QUARTER

SCORED 50 POINTS

12/21/69 (L)

SCORED 40 POINTS

1/19/03 (L)

Buffalo, 1/3/93 (L)

Buffalo, 1/3/93 (L)

New England, 1/13/18 (L)

SCORED 30 POINTS IN A HALF

By Titans/Oilers-Never Happened

# INDIVIDUAL DEFENSE

#### INTERCEPTION RETURNED FOR TOUCHDOWN

- By Titans-Malcolm Butler (38 yards) at Cleveland, 9/8/19 (W)
- By Opponents—Trumaine Johnson (31 yards), vs. New York Jets, 12/2/18 (W)

#### FUMBLE RETURNED FOR TOUCHDOWN

By Titans—Jayon Brown (46 yards) at Oakland, 12/8/19 (W)

By Opponents—Yannick Ngakoue (67 yards) vs. Jacksonville, 12/31/17 (W)

#### SAFETY SCORED

By Titans-Browns guarterback Baker Mayfield sacked in end zone by Cameron Wake, at Cleveland, 9/8/19 (W) By Opponents-Cameron Batson tackled in

end zone vs. Jacksonville, 12/6/18 (W)

#### THREE INTERCEPTIONS

- By Titans-Kevin Byard (3) at Cleveland, 10/22/17 (W)
- By Opponents-Glover Quin (3) at Houston, 11/28/10 (L)

#### **TWO INTERCEPTIONS**

By Titans-Malcolm Butler (2) vs. Buffalo, 10/13/20 (W)

By Opponents-Reshad Jones at Miami, 9/9/18 (L)

#### THREE SACKS

POSSESSION

By Titans-Jason Jones (3.5) vs. Pittsburgh, 12/21/08 (W)

By Opponents-Jordan Phillips, vs. Buffalo, 10/6/19 (L)

ON

OFFENSE,

ROSTERS

# **TEAM YARDAGE TOTALS** (PLAYOFFS)

#### **500 TOTAL NET YARDS**

SCORED TOUCHDOWNS

DEFENSE AND SPECIAL TEAMS By Titans/Oilers—Never Happened

By Opponents-Never Happened

SCORED A TOUCHDOWN ON FIRST OFFENSIVE

Ryan Tannehill, at New England, 1/4/20 (W)

from Tom Brady, at New England, 1/10/04 (L)

By Titans—Anthony Firkser 12-yard pass from

By Opponents—Bethel Johnson 41-yard pass

By Titans/Oilers-Never Happened By Opponents-at Baltimore (530 yards), 1/11/20 (W)

#### **400 TOTAL NET YARDS**

By Titans-vs. Pittsburgh (430 yards), 1/11/03 (W)

By Opponents-at Kansas City (404 yards),

1/19/20 (L)

# POSTSEASON: THE LAST TIME THE TENNESSEE TITANS ...

### **TEAM DEFENSE (PLAYOFFS)**

### HELD OPPONENT WITHOUT A TOUCHDOWN

By Titans—Never in Titans era (since 1999) By Oilers—Houston 10, at San Diego 3, 12/24/61 (W) By Opponents—at San Diego 17, Tennessee 6, 1/6/08 (L)

#### HELD OPPONENT TO 200 OR FEWER NET YARDS OF OFFENSE

**By Titans**—vs. Baltimore (134 net yards), 1/7/01 (L)

By Opponents—vs. Buffalo (194 net yards), 1/8/00 (W)

#### HELD OPPONENT TO 50 OR FEWER YARDS RUSHING

By Titans—vs. Baltimore (50 yards), 1/10/09 (L) By Opponents—vs. Kansas City (39 yards), 1/16/94 (L)

#### HELD OPPONENT TO 100 OR FEWER NET YARDS PASSING

By Titans—vs. Buffalo (97 net yards), 1/8/00 (W)

By Opponents—at Baltimore (83 net yards), 1/11/20 (W)

#### SEVEN OR MORE SACKS BY TEAM

By Titans/Oilers—Never Happened By Opponents—at New England (8 sacks), 1/13/18 (L)

### SPECIAL TEAMS (PLAYOFFS)

#### KICKOFF RETURNED FOR TOUCHDOWN

By Titans—Derrick Mason (80 yards) at Jacksonville, 1/23/00 (W) By Opponents—Never Happened

#### RETURNED OPENING KICKOFF FOR TOUCHDOWN

By Titans/Oilers—Never Happened By Opponents—Never Happened

#### PUNT RETURNED FOR TOUCHDOWN

By Titans/Oilers—Never Happened By Opponents—Never Happened

#### FIELD GOAL BLOCKED

By Titans/Oilers—Never Happened By Opponents—Richard Seymour at New England (Gary Anderson), 1/10/04 (L)

#### FIELD GOAL BLOCKED, RETURNED FOR TD

By Titans/Oilers—Never Happened By Opponents—Anthony Mitchell (90 yards) vs. Baltimore (Al Del Greco's FG blocked by Keith Washington), 1/7/01 (L)

#### PUNT BLOCKED

**By Titans**—Chris Coleman vs. Baltimore (Kyle Richardson, twice), 1/7/01 (L)

By Opponents—Jerry Olsavsky vs. Pittsburgh (Greg Montgomery), 12/31/89 (L)

#### PUNT BLOCKED AND RETURNED FOR TD By Titans/Oilers—Never Happened

By Opponents—Never Happened

#### FIVE FIELD GOALS

By Titans/Oilers—Never Happened By Opponents—Never Happened

#### FOUR FIELD GOALS

By Titans—Al Del Greco at Indianapolis, 1/16/00 (W) By Opponents—Gary Anderson (OT) vs. Pittsburgh, 12/31/89 (L)

#### THREE FIELD GOALS

By Titans—Al Del Greco (4) at Indianapolis, 1/16/00 (W)

By Opponents—Jeff Reed vs. Pittsburgh, 1/11/03 (W)

#### MISSED PAT (KICK)

By Titans/Oilers—Never Happened By Opponents—David Treadwell (Wide Left) at Denver, 1/4/92 (L)

### TWO-POINT CONVERSIONS (PLAYOFFS)

#### TWO-POINT CONVERSION MADE

By Titans/Oilers—Never Happened By Opponents—Plaxico Burress (pass from Hines Ward) vs. Pittsburgh, 1/11/03 (W)

#### **TWO-POINT CONVERSION FAILED**

By Titans—at New England (run failed), 1/4/20 (W)

By Opponents—at Baltimore (pass failed), 1/11/20 (W)

### INDIVIDUAL OFFENSIVE PERFORMANCES (PLAYOFFS)

#### INDIVIDUAL WITH 200 SCRIMMAGE YARDS

**By Titans**—Derrick Henry (202 yards) at Baltimore, 1/11/20 (W)

By Opponents-Never Happened

#### RUSHING TOUCHDOWN AND RECEIVING TOUCHDOWN

By Titans—Never in Titans era (since 1999) By Oilers—Allen Pinkett at Cleveland, 12/24/88 (W)

**By Opponents**—James White at New England, 1/13/18 (L)

#### RUSHING TOUCHDOWN AND PASSING TOUCHDOWN

**By Titans**—Ryan Tannehill at Baltimore, 1/11/20 (W)

By Opponents—Patrick Mahomes at Kansas City, 1/19/20 (L)

# INDIVIDUAL RUSHING (PLAYOFFS)

#### 200 YARDS RUSHING

By Titans/Oilers—Never Happened By Opponents—Never Happened

#### 150 YARDS RUSHING

**By Titans**—Derrick Henry (195 yards) at Baltimore, 1/11/20 (W)

**By Opponents**—Paul Lowe (165 yards) vs. Los Angeles Chargers, 1/1/61 (W)

#### 100 YARDS RUSHING

**By Titans**—Derrick Henry (195 yards) at Baltimore, 1/11/20 (W)

**By Opponents**—Fred Taylor (110 yards) at Jacksonville, 1/23/00 (W)

#### CONSECUTIVE 100-YARD RUSHING GAMES

**By Titans**—Derrick Henry at New England (182 yards), 1/4/20 (W), at Baltimore (195 yards), 1/11/20 (W)

#### 30 OR MORE CARRIES

By Titans—Derrick Henry (30) at Baltimore, 1/11/20 (W) By Opponents—Never Happened

#### RUSHING PLAY OF 80 OR MORE YARDS

By Titans/Oilers—Never Happened By Opponents—Never Happened

#### RUSHING PLAY OF 50 OR MORE YARDS

**By Titans**—Derrick Henry (66 yards) at Baltimore, 1/11/20 (W)

By Opponents—Never Happened

#### THREE TOUCHDOWNS RUSHING

By Titans/Oilers—Never Happened By Opponents—Never Happened

#### **TWO TOUCHDOWNS RUSHING**

By Titans—Steve McNair at Oakland, 1/19/03 (L)

**By Opponents**—Antowain Smith vs. Buffalo, 1/8/00 (W)

### INDIVIDUAL PASSING (PLAYOFFS)

#### 400 YARDS PASSING

By Titans/Oilers—Never Happened

**By Opponents**—Kurt Warner (414 yards) vs. St. Louis, 1/30/00 (L)

#### 300 YARDS PASSING

**By Titans**—Steve McNair (338 yards) vs. Pittsburgh, 1/11/03 (W)

**By Opponents**—Lamar Jackson (365 yards), at Baltimore, 1/11/20 (W)

#### CONSECUTIVE 300-YARD PASSING GAMES Playoffs:

By Titans/Oilers-Never Happened

PLAYER NOTES

ROSTERS

# POSTSEASON: THE LAST TIME THE TENNESSEE TITANS ...

#### FIVE TOUCHDOWN PASSES

By Titans/Oilers-Never Happened By Opponents-Daryle Lamonica (6) at Oakland, 12/21/69 (L)

#### FOUR TOUCHDOWN PASSES

- By Titans—Never in Titans era (since 1999)
- By Oilers—Warren Moon at Buffalo, 1/3/93 (L) By Opponents—Frank Reich at Buffalo, 1/3/93 (L)

#### 50 OR MORE PASS ATTEMPTS

By Titans—Never in Titans era (since 1999) By Oilers-Warren Moon (50 att) at Buffalo, 1/3/93 (L)

By Opponents-Lamar Jackson (59 att), at Baltimore, 1/11/20 (W)

#### 40 OR MORE PASS ATTEMPTS

By Titans-Kerry Collins (42 att) vs. Baltimore, 1/10/09 (L) By Opponents-Lamar Jackson (59 att), at Baltimore, 1/11/20 (W)

#### **30 OR MORE COMPLETIONS**

**By Titans**—Never in Titans era (since 1999) By Oilers- Warren Moon (32 comp) vs. Kansas City, 1/16/94 (L)

By Opponents-Lamar Jackson (31 comp), at Baltimore, 1/11/20 (W)

#### NO SACKS ALLOWED

By Titans-at Baltimore, 1/3/04 (W)

By Opponents—at New England, 1/4/20 (W)

#### COMPLETION OF 80 OR MORE YARDS

By Titans/Oilers-Never Happened

By Opponents-Never Happened

#### COMPLETION OF 50 OR MORE YARDS

By Titans—Never in Titans era (since 1999) By Oilers- Dan Pastorini (71 yards) at New England, 12/31/78 (L)

By Opponents-Patrick Mahomes (60 yards), at Kansas City, 1/19/20 (L)

### INDIVIDUAL RECEIVING (PLAYOFFS)

#### 200 YARDS RECEIVING

By Titans/Oilers-Never Happened By Opponents-Never Happened

#### **150 YARDS RECEIVING**

By Titans/Oilers-Never Happened By Opponents—Isaac Bruce (162 yards) vs. St. Louis, 1/30/00 (L)

#### **100 YARDS RECEIVING**

By Titans-Justin Gage (135 yards) vs. Baltimore, 1/10/09 (L) By Opponents-Sammy Watkins (114 yards), at Kansas City, 1/19/20 (L)

#### CONSECUTIVE 100-YARD RECEIVING GAMES

By Titans—Never in Titans era (since 1999) By Oilers-Ernest Givins at Denver (111 yards), 1/4/92 (L), at Buffalo (117 yards), 1/3/93 (L)

#### **10 OR MORE RECEPTIONS**

New England, 1/13/18 (L)

By Titans-Justin Gage (11 rec.) vs. Baltimore, 1/10/09 (L) By Opponents-Danny Amendola (11 rec.) at

### **RECEPTION OF 80 OR MORE YARDS**

By Titans/Oilers-Never Happened

By Opponents-Never Happened

#### **RECEPTION OF 50 OR MORE YARDS**

By Titans—Never in Titans era (since 1999) By Oilers- Ken Burrough (71 yards) at New England, 12/31/78 (L)

By Opponents-Sammy Watkins (60 yards), at Kansas City, 1/19/20 (L)

#### THREE TOUCHDOWN RECEPTIONS

By Titans/Oilers-Never Happened By Opponents-Andre Reed at Buffalo, 1/3/93 (L)

#### **TWO TOUCHDOWN RECEPTIONS**

By Titans/Oilers—Corey Davis at New England, 1/13/18 (L)

By Opponents-Tyreek Hill, at Kansas City, 1/19/20 (L)

### COMBINED OFFENSIVE PERFORMANCES BY **TEAMMATES (PLAYOFFS)**

#### 100-YARD RUSHER AND 100-YARD RECEIVER IN A GAME

By Titans/Oilers-Never Happened By Opponents-Lamar Jackson (143 rush.) and Marquis Brown (126 rec.), at Baltimore, 1/11/20 (W)

#### 100-YARD RUSHER, 100-YARD RECEIVER AND **300-YARD PASSER IN A GAME**

By Titans/Oilers—Never Happened By Opponents-Lamar Jackson (143 rush.), Lamar Jackson (365 pass.) and Marquis Brown (126 rec.), at Baltimore, 1/11/20 (W)

#### 300-YARD PASSER AND 100-YARD RECEIVER IN A GAME

By Titans-Steve McNair (338 pass.) and Frank Wycheck (123 rec.) vs. Pittsburgh, 1/11/03 (W) By Opponents-Lamar Jackson (365 pass.)

and Marquis Brown (126 rec.), at Baltimore, 1/11/20 (W)

100-YARD RUSHER AND 300-YARD PASSER IN A GAME

By Titans/Oilers-Never Happened

By Opponents-Lamar Jackson (143 rush. and 365 pass.), at Baltimore, 1/11/20 (W)

#### **TWO 100-YARD RUSHERS IN A GAME**

By Titans/Oilers-Never Happened By Opponents—Hewritt Dixon (144 vards) and Pete Banaszak (116 yards) at Oakland, 12/31/67 (L)

#### TWO 100-YARD RECEIVERS IN A GAME

By Titans—Never in Titans era (since 1999) By Oilers-Mike Barber (112 yards) and Ken Burrough (103 yards) at Miami, 12/24/78 (W) By Opponents—Chris Chambers (121 yards) and Vincent Jackson (114 yards) at San Diego, 1/6/08 (L)

### INDIVIDUAL DEFENSE (PLAYOFFS)

#### INTERCEPTION RETURNED FOR TOUCHDOWN

By Titans-Logan Ryan (9 yards) at New England, 1/4/20 (W) By Opponents-Will Demps (56 yards), at

#### FUMBLE RETURNED FOR TOUCHDOWN

By Titans/Oilers-Never Happened By Opponents-Never Happened

#### SAFETY SCORED

By Titans—Josh Evans and Jason Fisk (sacked Mark Brunell), at Jacksonville, 1/23/00 (W) By Opponents- Dan Pastorini ran out of the End Zone, at Miami, 12/24/78 (W)

#### **THREE INTERCEPTIONS**

By Titans—Never in Titans era (since 1999) By Oilers-Vernon Perry (4\*) at San Diego, 12/29/79 (W)

By Opponents—Never Happened

#### **TWO INTERCEPTIONS**

By Titans—Never in Titans era (since 1999) By Oilers-Bubba McDowell vs. N.Y. Jets, 12/29/91 (W)

By Opponents-Johnny Robinson vs. Dallas Texans, 12/23/62 (L)

#### THREE SACKS

By Titans—Never in Titans era (since 1999) By Oilers-Andy Dorris vs. Denver, 12/23/79 (W)

By Opponents-Willie McGinest at New England, 1/10/04 (L)

**TEAM NOTES** 

PLAYER NOTES

MEDIA

Baltimore, 1/3/04 (W)

# LAST TIME IN A SEASON THE TITANS ...

#### TEAM OFFENSE

Ranked 1st in Overall Offense — 1990 Ranked 1st in Rushing Offense — 1967 (AFL) Ranked 1st in Passing Offense — 1992

#### TEAM DEFENSE

Ranked 1st in Overall Defense — 2000 Ranked 1st in Rushing Defense — 2003 Ranked 1st in Passing Defense — 2000

#### GAMES WON (REGULAR SEASON)

**10 Wins** — 2008 (13-3) **11 Wins** — 2008 (13-3) **12 Wins** — 2008 (13-3) **13 Wins** — 2008 (13-3)

#### ADVANCED IN PLAYOFFS

Wild Card Round — 2019 Divisional Round — 2019 Conference Championship — 2019 Super Bowl — 1999

#### RUSHING

1,000 Yards — Derrick Henry (1,540), 2019
1,500 Yards — Derrick Henry (1,540), 2019
2,000 Yards — Chris Johnson (2,006), 2009
300 Attempts — Derrick Henry (303), 2019
400 Attempts — Eddie George (403), 2000
10 Touchdowns — Derrick Henry (16), 2019
15 Touchdowns — Derrick Henry (16), 2019

#### PASSING

3,000 Yards — Marcus Mariota (3,232), 2017
3,500 Yards — Matt Hasselbeck (3,571), 2011
4,000 Yards — Warren Moon (4,690), 1991
400 Attempts — Marcus Mariota (453), 2017
500 Attempts — Matt Hasselbeck (518), 2011
600 Attempts — Warren Moon (655), 1991
20 Touchdowns — Ryan Tannehill (22), 2019
30 Touchdowns — Warren Moon (33), 1990
90.0 Passer Rating — Ryan Tannehill (117.5), 2019
100.0 Passer Rating — Ryan Tannehill (117.5), 2019

#### RECEIVING

80 Receptions — Delanie Walker (94), 2015 90 Receptions — Delanie Walker (94), 2015 100 Receptions — Haywood Jeffires (100), 1991 1,000 Yards — A.J. Brown (1,051), 2019 1,500 Yards — Charlie Hennigan (1,546), 1964 10 Touchdowns — Drew Bennett (11), 2004 15 Touchdowns — Bill Groman (17), 1961

### SCORING

100 Points — Derrick Henry (108), 2019
110 Points — Ryan Succop (136), 2017
120 Points — Ryan Succop (136), 2017
130 Points — Ryan Succop (136), 2017
30 Field Goals — Ryan Succop (35), 2017
35 Field Goals — Ryan Succop (35), 2017
10 Touchdowns — Derrick Henry (18), 2019
15 Touchdowns — Derrick Henry (18), 2019

#### DEFENSE

7 Interceptions — Kevin Byard (8), 2017 8 Interceptions — Kevin Byard (8), 2017 9 Interceptions — Mike Reinfeldt (12), 1979 10 Interceptions — Mike Reinfeldt (12), 1979 10 Sacks — Brian Orakpo (10.5), 2016 12 Sacks — Jason Babin (12.5), 2010 14 Sacks — Jevon Kearse (14.5), 1999 150 Tackles — Wesley Woodyard (172), 2017 175 Tackles — Keith Bulluck (180), 2002 200 Tackles — Gregg Bingham (212), 1980

# TITANS RECORDS AT A GLANCE

Team record holders in major statistical categories

#### SCORING

Points (Game) — 30 by Billy Cannon (5 TDs) at N.Y. Titans, 12/10/61 Points (Season) — 136 by Al Del Greco, 1998; by Ryan Succop, 2017 Points (Career) — 1,060 by Al Del Greco, 1991-00 Touchdowns (Game) — 5 by Billy Cannon at N.Y. Titans, 12/10/61 Touchdowns (Season) — 19 by Earl Campbell, 1979 Touchdowns (Career) — 74 by Eddie George, 1996-03 Field Goals (Game) — 8 by Rob Bironas at Hou., 10/21/07 Field Goals (Season) — 36 by Al Del Greco, 1998 Field Goals (Career) — 246 by Al Del Greco, 1991-00

#### RUSHING

Rushing Yards (Game) — 238 by Derrick Henry vs. Jax, 12/6/18 Rushing Yards (Season) — 2,006 by Chris Johnson, 2009 Rushing Yards (Career) — 10,009 by Eddie George, 1996-03 Rushing Touchdowns (Game) — 4 by Earl Campbell vs. Mia., 11/20/78; Lorenzo White vs. Cle., 12/9/90; Derrick Henry vs. Jax, 12/6/18 Rushing Touchdowns (Season) — 19 by Earl Campbell, 1979 Rushing Touchdowns (Career) — 73 by Earl Campbell, 1978-84

#### PASSING

Passing Yards (Game) — 527 by Warren Moon at K.C., 12/16/90
Passing Yards (Season) — 4,690 by Warren Moon, 1991
Passing Yards (Career) — 33,685 by Warren Moon, 1984-93
Passing Touchdowns (Game) — 7 by George Blanda vs. N.Y. Titans, 11/19/61
Passing Touchdowns (Season) — 36 by George Blanda, 1961
Passing Touchdowns (Career) — 196 by Warren Moon, 1984-93
Passer Rating (Game) — 158.3 by Chris Chandler at Cin., 9/24/95

Passer Rating (Season) — 117.5 by Ryan Tannehill, 2019 Passer Rating (Career) — 90.5 by Marcus Mariota, 2015-19

#### RECEIVING

**Receptions (Game)** — 13 (three times, last by Drew Bennett at Oak., (12/19/04)

Receptions (Season) — 101 by Charlie Hennigan, 1964 Receptions (Career) — 542 by Ernest Givins, 1986-94 Receiving Yards (Game) — 272 by Charlie Hennigan at Bos., 10/13/61 Receiving Yards (Season) — 1,746 by Charlie Hennigan, 1961 Receiving Yards (Career) — 7,935 by Ernest Givins, 1986-94 Receiving Touchdowns (Game) — 3 (17 times, last by Kenny Britt vs. Phi., 10/24/10) Receiving Touchdowns (Season) — 17 by Bill Groman, 1961

Receiving Touchdowns (Career) — 51 by Charlie Hennigan, 1960-66

#### PUNTING

Punts (Game) — 11 (twice by Rich Camarillo, last at Pit., 12/3/95) Punts (Season) — 96 by Rich Camarillo, 1994 Punts (Career) — 861 by Craig Hentrich, 1998-09

#### PUNT RETURNS

Punt Return Yards (Game) — 160 by Darius Reynaud vs. Jax., 12/30/12 Punt Return Average (Season) — 15.4 by Billy Johnson, 1977 Punt Return Average (Career) — 13.2 by Billy Johnson, 1974-80

#### **KICKOFF RETURNS**

**Kickoff Return Yards (Game)** — 240 by Bobby Jancik at Oak., 12/22/63

Kickoff Return Average (Season) — 31.7 by Darius Jennings, 2018 Kickoff Return Average (Career) — 26.5 by Bobby Jancik, 1962-67

#### INTERCEPTIONS

Interceptions (Game) — 3 (nine times, last by Kevin Byard at Cle., 10/22/17) Interceptions (Season) — 12 by Freddy Glick, 1963; by Mike Reinfeldt, 1979 Interceptions (Career) — 45 by Jim Norton, 1960-68

#### SACKS

Sacks (Game) — 4 (five times, last by William Fuller vs. Pit., 11/28/93) Sacks (Season) — 17 by Elvin Bethea, 1973 Sacks (Career) — 105 by Elvin Bethea, 1968-83

GAME PREVIEW

Page 103 of 111

		T	ENN	ESSE	ET	ITAN	S 2	020	PAR	TICI	PAT	ION CHA	RT					
9/14 Player @Den	9/20 Jax	9/27 @Min	10/13 Buf	10/18 Hou	10/25 Pit	11/1 @Cin	11/8 Chi	11/12 Ind	11/22 @Bal	11/29 @Ind	12/6 Cle	12/13 12/19-20 @Jax Det	12/27 @GB	1/3	GP	Season GS	Totals DNP	IA
ates, Daren PS	PS	PS	P	P	P	wonn	UIII	ma	@Dai	Wind	OIC	WOAX Det	(LOD	enou	3	0	0	0
Batson, Cameron PS	Р	WR	R/PSC	Р	PS										3	1	0	0
Beasley Jr., Vic IA	IA	Р	Р	Р	Р										4	0	0	2
Blasingame, Khari P	FB	Р	R/C	FB	Р										5	2	0	0
orders, Breon X	<u>X</u>	PS		R/PSC	PS										0	0	0	0
rewer, Aaron P	DNP	IA	Р	DNP	Р										3	0	2	1
Brinkley, Beau P	P	P	P P	P WR	P										6 4	0	0 0	0
rown, A.J WR rown, Jayon ILB	IA ILB	IA ILB	ILB	ILB	WR ILB										4 6	3 6	0	2 0
Butler, MalcolmCB	CB	CB	CB	CB	CB										6	6	0	0
Byard, Kevin	FS	FS	FS	FS	FS										6	6	0	0
Clowney, Jadeveon . OLB	OLB	OLB	OLB	OLB	OLB										6	6	0	0
Compton, Will P	P	P	P	IA	P										5	0	0	1
orrea, Kamalei P	P	P	IA.	X	x										3	Ő	0 0	1
rawford, Jack P	DE	DE	DE	Р	Р										6	3	0	0
ruikshank, DaneIR	IR	IR	IR	IR	Р										1	0	0	0
avis II, Jamal PS	Х	Х	Х	Х	Х										0	0	0	0
avis, Corey WR	WR	WR	R/C	R/C	WR										4	4	0	0
avis, NateRG	RG	RG	RG	RG	RG										6	6	0	0
ickerson, Matt P	P	IA	P	IA	IA										3	0	0	3
ouglas, Jamil IA	IA	Р	Р	P	Р										4	0	0	2
zubnar, Nick P	P	P	Р	P	P										6	0	0	0
vans, Darrynton IA	IA	Р	Р	IR	IR										2	0	0	2
ivans, Rashaan ILB	ILB P	ILB P		ILB P	ILB P										6 6	6	0 0	0
irkser, Anthony P oreman, D'Onta X	<u>Р</u> Х	<u>Р</u> Х	TE PS	PS	P PS										6 0	<u>1</u> 0	0	0
ulton. Kristian P	P	P	IA	CB	CB										5	2	0	1
ostkowski, Stephen . P	P	P	P	P	P										6	2	0	0
lenry, DerrickRB	RB	RB	RB	RB	RB										6	6	0	0
lesse, Parker X	Х	Х	Х	X	PS										0	0	0	0
ollister, Cody P	PS	PS	Р	PS	PS										2	0	0	0
looker, Amani P	Р	Р	Р	Р	Р										6	0	0	0
ludson, Tommy PS	PS	PS	P/SUS	P/SUS	P/SUS										0	0	0	0
umphries, Adam P	Р	WR	R/C	Р	Р										5	1	0	0
ackson, Adoree' IR	IR	IR	IR	IR	IR										0	0	0	0
ackson, Chris DB	Р	IA	CB	IA	Р										4	2	0	2
ones, Ben C	С	С	С	С	С										6	6	0	0
ones, DaQuan NT	NT	NT	NT	NT	NT										6	6	0	0
oseph, Johnathan CB	CB P	CB P	CB P	CB P	P										6	5	0	0
alu, Joshua P	RT	RT	RT	RT	IA RT										5 6	0	0	10
emp, Brandon PS	PS	PS	PS	PS	PS										0	0	0	0
ern, Brett P	P	P	P	P	P										6	0	0	0
andry III, Harold OLB	OLB	OLB	OLB	OLB	OLB										6	6	0	0
ewan, Taylor LT	LT	LT	LT	LT	IR										5	5	0	0
ong Jr., David P	Р	Р	Р	Р	IA										5	0	0	1
labin, Greg X	Х	PS	PS	PS	Х										0	0	0	0
lack, Isaiah P	IA	Р	Р	Р	Р										5	0	0	1
lcCann, Tucker PS	PS	PS	PS	PS	PS										0	0	0	0
IcKinney, Anthony R/O	R/O	R/O	R/O	R/O	R/O										0	0	0	0
IcNichols, Jeremy P	Р	Р	P	P	Р										6	0	0	0
filton, Chris P	P	P	P	P	P										6	0	0	0
lunyer, Daniel P	P	P	IA	IA	IA										3	0	0	3
lurchison, Larrell IA elson, Picasso X	P PS	P X	P X	P X	P X										5 0	0 0	0 0	1 0
eison, Picasso X	PS PS	 PS	 P	P	PS										2	0	0	0
verton, Matt X	X	X	PS	PS	PS										2	0	0	0
erry, Senorise P	P	IR	IR	IR	IR										2	0	0	0
ruitt, MyColeTE	P	P	R/C	R/C	TE										4	2	Ő	0
uessenberry, David . PS	PS	PS	P	PS	P										2	0	0	0 0
ay, Wyatt PS	PS	PS	PS	PS	PS										0	0	0	0
aymond, Kalif P	WR	Р	WR	Р	Р										6	2	0	0
oberson, Derick IA	IA	IA	IA	Р	IA										1	0	0	5
ogers, Chester X	Х	PS	PS	PS	PS										0	0	0	0
affold III, Rodger LG	LG	LG	LG	LG	LG										6	6	0	0
ambrailo, Ty P	Р	Р	Р	P	LT										6	1	0	0
emian, Trevor PS	PS	PS	PS	PS	PS										0	0	0	0
immons, Jeffery DT	DT	DT	R/C	DT	DT										5	5	0	0
kipper, Tuzar X	PS TE	PS TE	PS	PS	PS TE										0	0	0	0
mith, Jonnu TE mith, Kobe PS	TE PS	TE X	TE X	TE X	TE X										6 0	<u>6</u> 0	0	0
			PS	PS	X										0	0	0	0
mith, Maurice X mith, Tye P	PS P	X P	PS P	PS P	CB										6	1	0	0
waim, Geoff IA	IA	IA	TE	P	P										о З	1	0	3
annehill, RyanQB	QB	QB	QB	QB	QB										6	6	0	0
art, Teair	PS	PS	PS	PS	PS										0	0	0	0
accaro, KennySS	SS	SS	SS	SS	SS										6	6	0	0
/estbrook-Ikhine, NickIA	P	P	P	WR	P										5	1	0	1
/ilson, Isaiah R/C	R/C	R/C	R/C	IA	IA										0	0	0	2
,	DNP	DNP	DNP		DNP			1				1			Ő	0	6	0

Starters indicated by position (QB, RB, MLB, etc.); P = played but did not start; DNP = active but did not play; IA = inactive for game; PS = practice squad; PS-I = practice squad injured; P/SUS = practice squad/suspended; reserve; X = not on roster; IR = injured reserve; SUS = reserve/suspended; NFI = non-football injury; PUP = physically unable to perform; R/O = reserve/opt-out; R/C = reserve/COVID-19; R/PSC=reserve/practice squad COVID-19

# **TENNESSEE TITANS 2020 TRANSACTIONS**

		EU
January 20	Signed DE AMANI BLEDSOE, RB DALYN DAWKINS, LB NIGEL	
January 20	HARRIS, TE PARKER HESSE, C DANIEL MUNYER, CB KAREEM ORR,	
	OL DAVID QUESSENBERRY, WR TREVION THOMPSON, RB SHAUN	
	WILSON and QB LOGAN WOODSIDE to future contracts	
January 21	Signed OLB JOSH SMITH to a future contract	
January 23	Signed <b>CB KENNETH DURDEN</b> to a future contract	
	Hired ANTHONY MIDGET as secondary coach	S
January 30	Signed TE COLE HERDMAN to a future contract	3
February 3	Hired JIM HASLETT as inside linebackers coach; elevated RYAN CROW	
February 6	to assistant special teams coach, MATT EDWARDS to defensive assistant	
Echruczy 24	and SCOTT BOOKER to safeties coach	
February 24 March 11	Hired ZAK KUHR as defensive quality control	
	Terminated vested veteran CB CHRIS MILTON Signed free agent CB CHRIS MILTON; terminated vested veterans RB	
March 12	5 5	
Marah 42	DION LEWIS and OLB CAMERON WAKE	S
March 13	Terminated vested veteran <b>K RYAN SUCCOP</b> ; terminated vested veteran	S
Manah 40	TE DELANIE WALKER with failed physical	
March 16	Designated <b>RB DERRICK HENRY</b> as the Franchise Player	
March 19	Traded <b>DT JURRELL CASEY</b> to the Denver Broncos for their 2020	S
	seventh-round selection (237th overall)	
March 21	Signed unrestricted free agent T DENNIS KELLY	S
March 24	Signed unrestricted free agent TE MYCOLE PRUITT	
March 25	Signed free agent T TY SAMBRAILO	S
March 26	Signed unrestricted free agent LB NICK DZUBNAR	
March 31	Signed unrestricted free agent OLB VIC BEASLEY JR.	
April 2	Signed <b>RB DERRICK HENRY</b> as the Franchise Player	
April 8	Signed unrestricted free agent DL JACK CRAWFORD	S
April 10	Signed unrestricted free agent OLB KAMALEI CORREA	
April 17	Signed free agent OL AVERY GENNESY	S
April 21	Signed unrestricted free agent CB TYE SMITH	
April 23	Drafted <b>T ISAIAH WILSON</b> (first round, 29th overall)	S
April 24	Drafted CB KRISTIAN FULTON (second round, 61st overall) and RB	
	DARRYNTON EVANS (third round, 93rd overall)	S
April 25	Drafted DL LARRELL MURCHISON (fifth round, 174th overall) and QB	
	COLE McDONALD (seventh round, 224th overall); traded a 2020 seventh-	S
	round pick (237th overall) to the Kansas City Chiefs for their 2021 sixth-	
	round pick; drafted DB CHRIS JACKSON (seventh round, 243rd overall)	
April 29	Signed free agent G ZAC KERIN	S
April 30	Signed free agent RB SENORISE PERRY	
May 1	Signed free agent DB IBRAHEIM CAMPBELL	S
May 6	Signed free agent CB JOHNATHAN JOSEPH	S
May 7	Signed the following undrafted free agents: C AARON BREWER, LB	
	CALE GARRETT, TE TOMMY HUDSON, LB KHAYLAN KEARSE-	S
	THOMAS, T BRANDON KEMP, WR MASON KINSEY, K TUCKER	
	McCANN, T ANTHONY McKINNEY, RB CAMERON SCARLETT, NT	
	KOBE SMITH, DT TEAIR TART, WR NICK WESTBROOK-IKHINE, WR	
	KRISTIAN WILKERSON and WR KYLE WILLIAMS	S
May 27	Signed fifth-round choice DL LARRELL MURCHISON and seventh-round	0
	choice DB CHRIS JACKSON	0
June 22	Signed seventh-round choice QB COLE McDONALD	
July 22	Signed third-round choice RB DARRYNTON EVANS	0
July 26	Terminated vested veteran G ZAC KERIN; waived DE AMANI BLEDSOE,	0
•	LB NIGEL HARRIS, TE COLE HERDMAN and WR TREVION	0
	THOMPSON; waived RB SHAUN WILSON non-football injury	0
July 28	Signed second-round choice CB KRISTIAN FULTON; terminated vested	
	veteran OLB JORDAN WILLIAMS; placed LB JAYON BROWN and	
	WR COREY DAVIS on physically unable to perform; placed OLB VIC	0
	BEASLEY JR. on reserve/did not report; placed T ANTHONY MCKINNEY	
	on reserve/voluntary opt-out; placed T ISAIAH WILSON on reserve/	
	COVID-19	0
August 3	Signed first-round choice T ISAIAH WILSON; activated T ISAIAH WILSON	Ŭ
August	off reserve/COVID-19; signed free agent <b>G ZAC KERIN</b>	0
August 5	Moved LB JAYON BROWN from physically unable to perform to active	ŏ
August	roster	Ŭ
August 7	Activated <b>OLB VIC BEASLEY JR.</b> from reserve/did not report; placed <b>DL</b>	
August	JACK CRAWFORD on reserve/COVID-19	
August 10	Placed OLB JOSH SMITH on reserve/COVID-19	0
		0
August 11	Placed OLB VIC BEASLEY JR. on non-football injury; waived injured OLB	
A		
August 13	Signed free agent OLB WYATT RAY	0
August 16	Signed free agent OLB JAMAL DAVIS II	
August 17	Moved WR COREY DAVIS from physically unable to perform to active	
	roster	
August 19	Waived RB DALYN DAWKINS, TE PARKER HESSE, QB COLE	
	McDONALD and WR KYLE WILLIAMS; signed free agents WR	0
	KRISHAWN HOGAN, RB MARCUS MARSHALL, QB TREVOR SIEMIAN	0
	and TE GEOFF SWAIM	
August 20	Activated DL JACK CRAWFORD off reserve/COVID-19	
August 22	Activated OLB JOSH SMITH off reserve/COVID-19; waived OLB JOSH	1
	SMITH	0
August 26	Waived LB KHAYLAN KEARSE-THOMAS and RB CAMERON	1
-	SCARLETT; signed free agent RB JEREMY McNICHOLS	0
August 27	Signed free agent LB WILL COMPTON	1
September 2	Waived OL AVERY GENNESY; signed free agent DB DOUG MIDDLETON	1
September 3	Waived K GREG JOSEPH; signed free agent K STEPHEN GOSTKOWSKI	1
September 5	Activated <b>OLB VIC BEASLEY JR.</b> from non-football injury; terminated	0
3	vested veterans DB IBRAHEIM CAMPBELL, G ZAC KERIN, DB	ŏ
	DOUG MIDDLETON, CB CHRIS MILTON, RB SENORISE PERRY, QB	
	TREVOR SIEMIAN and CB TYE SMITH; waived OLB JAMAL DAVIS II,	1
	WR RASHARD DAVIS, CB KENNETH DURDEN, LB CALE GARRETT,	1
	Contraction of the second point of the second	1.00

)20 TR/	ANSACTIONS
	WR KRISHAWN HOGAN, TE TOMMY HUDSON, DT JOEY IVIE, T BRANDON KEMP, WR MASON KINSEY, RB MARCUS MARSHALL, K TUCKER McCANN, RB JEREMY MCNICHOLS, CB KAREEM ORR, T DAVID QUESSENBERRY, OLB WYATT RAY, NT KOBE SMITH, DT TEAR TABT, OLB D'ANDEE WALKER, WR NICK WESTPROOK
September 6	TEAIR TART, OLB D'ANDRE WALKER, WR NICK WESTBROOK- IKHINE and WR KRISTIAN WILKERSON Signed OLB JAMAL DAVIS II, TE TOMMY HUDSON, T BRANDON KEMP, K TUCKER McCANN, RB JEREMY MCNICHOLS, CB KAREEM
	ORR, T DAVID QUESSENBERRY, OLB WYATT RAY, QB TREVOR SIEMIAN, NT KOBE SMITH, CB TYE SMITH, DT TEAIR TART and WR NICK WESTBROOK-IKHINE to the practice squad; placed DB DANE CRUIKSHANK on injured reserve; placed T ISAIAH WILSON on reserve/ COVID-19; signed free agents CB CHRIS MILTON and RB SENORISE
September 7 September 8	PERRY Waived WR CAMERON BATSON Signed free agent OLB JADEVEON CLOWNEY; signed DB CHRIS MILLER to the practice squad; waived OLB REGGIE GILBERT from reserve/injured with an injury settlement
September 9	Signed WR CAMERON BATSON and LB MALIK JEFFERSON to the
September 13	practice squad Released LB MALIK JEFFERSON and DB CHRIS MILLER from the
September 14	practice squad; signed LB DAREN BATES to the practice squad Placed CB ADOREE' JACKSON on injured reserve; signed CB TYE SMITH from the practice squad to the active roster; activated RB JEREMY
	MCNICHOLS and WR NICK WESTBROOK-IKHINE from the practice squad to the active roster standard elevation
September 15	Waived WR CODY HOLLISTER; released OLB JAMAL DAVIS II from the practice squad; signed OLB TUZAR SKIPPER to the practice squad
	Signed WR NICK WESTBROOK-IKHINE from the practice squad to the active roster
	Signed WR CODY HOLLISTER, DB PICASSO NELSON and DB MAURICE SMITH to the practice squad
	Activated WR CAMERON BATSON and RB JEREMY MCNICHOLS from the practice squad to the active roster standard elevation
September 21	Released DB PICASSO NELSON, DB MAURICE SMITH and NT KOBE SMITH from the practice squad; signed CB BREON BORDERS, CB GREG MABIN and WR CHESTER ROGERS to the practice squad
September 23	Placed RB SENORISE PERRY on injured reserve; signed RB JEREMY MCNICHOLS from the practice squad to the active roster
•	Placed <b>CB GREG MABIN</b> on practice squad reserve/COVID-19 Activated <b>WR CAMERON BATSON</b> from the practice squad to the active
September 29	roster standard elevation Placed LS BEAU BRINKLEY and DL DaQUAN JONES on reserve/ COVID-19; placed TE TOMMY HUDSON on practice squad reserve/ COVID-19; signed RB D'ONTA FOREMAN and DB MAURICE SMITH to
September 30	the practice squad Placed <b>OLB KAMALEI CORREA</b> on reserve/COVID-19
October 1 October 2	Placed CB KRISTIAN FULTON on reserve/COVID-19 Placed WR ADAM HUMPHRIES on reserve/COVID-19; placed WR
October 3	CAMERON BATSON on practice squad reserve/COVID-19 Placed DT JEFFERY SIMMONS on reserve/COVID-19
October 5	Placed FB/RB KHARI BLASINGAME on reserve/COVID-19
October 7 October 8	Placed WR COREY DAVIS on reserve/COVID-19 Placed TE MYCOLE PRUITT on reserve/COVID-19; placed CB BREON
	BORDERS on practice squad reserve/COVID-19; placed TE TOMMY HUDSON on practice squad/suspended
October 10	Activated <b>T ISAIAH WILSON</b> from reserve/COVID-19 with an exemption; restored <b>CB GREG MABIN</b> to the practice squad from practice squad reserve/COVID-19
October 11	Activated LS BEAU BRINKLEY and DL DaQUAN JONES from reserve/ COVID-19
October 12 October 13	Signed LS MATT OVERTON to the practice squad Activated OLB KAMALEI CORREA and CB KRISTIAN FULTON from reserve/COVID-19; activated LB DAREN BATES, WR CODY
	HOLLISTER, CB KAREEM ORR and T DAVID QUESSENBERRY from the practice squad to the active roster COVID-19 replacement
October 14	Activated WR ADAM HUMPHRIES from reserve/COVID-19; restored WR CAMERON BATSON to the practice squad from practice squad reserve/ COVID-19
October 15	Activated DT JEFFERY SIMMONS from reserve/COVID-19; placed RB DARRYNTON EVANS on injured reserve; designated DB DANE CRUIKSHANK to return to practice; traded OLB KAMALEI CORREA and a 2021 seventh-round draft choice to the Jacksonville Jaguars for their
October 16	2021 sixth-round draft choice Activated <b>FB/RB KHARI BLASINGAME</b> from reserve/COVID-19
October 16 October 17	Activated LB DAREN BATES and WR CAMERON BATSON from the practice squad to the active roster COVID-19 replacement; activated CB KAREEM ORR from the practice squad to the active roster standard
October 19	elevation Placed T TAYLOR LEWAN on injured reserve; activated WR COREY
October 20	DAVIS from reserve/COVID-19 Activated TE MYCOLE PRUITT from reserve/COVID-19; restored CB
	BREON BORDERS to the practice squad from practice squad reserve/ COVID-19; released CB GREG MABIN and DB MAURICE SMITH from the practice squad; signed TE PARKER HESSE to the practice squad
October 21 October 24	Activated DB DANE CRUIKSHANK from reserve/injured, designated for
	return; activated LB DAREN BATES and T DAVID QUESSENBERRY from the practice squad to the active roster standard elevation

-

# **TENNESSEE TITANS UNOFFICIAL DEPTH CHART**

### **OFFENSE**

WR	84	Corey Davis	<u>15</u>	Nick Westbrook-Ikhine		
TE	81	Jonnu Smith	85	MyCole Pruitt	86	Anthony Firkser
					87	Geoff Swaim
LT	70	Ty Sambrailo				
LG	76	Rodger Saffold III	52	Daniel Munyer		
С	60	Ben Jones	<u>62</u>	Aaron Brewer		
RG	64	Nate Davis	75	Jamil Douglas		
RT	71	Dennis Kelly	79	Isaiah Wilson		
WR	10	Adam Humphries	14	Kalif Raymond		
WR	11	A.J. Brown				
QB	17	Ryan Tannehill	5	Logan Woodside		
RB	22	Derrick Henry	28	Jeremy McNichols	41	Khari Blasingame (FB)

### **DEFENSE**

DE	94	Jack Crawford	<u>91</u>	Larrell Murchison		
NT	90	DaQuan Jones	92	Matt Dickerson		
DT	98	Jeffery Simmons	97	Isaiah Mack		
OLB	99	Jadeveon Clowney	44	Vic Beasley Jr.		
ILB	54	Rashaan Evans	53	Will Compton	49	Nick Dzubnar
ILB	55	Jayon Brown	51	David Long Jr.		
OLB	58	Harold Landry III	50	Derick Roberson		
СВ	33	Johnathan Joseph	<u>35</u>	Chris Jackson	23	Tye Smith
SS	24	Kenny Vaccaro	29	Dane Cruikshank	46	Joshua Kalu
FS	31	Kevin Byard	37	Amani Hooker		
СВ	21	Malcolm Butler	<u>26</u>	Kristian Fulton	30	Chris Milton

### **SPECIAL TEAMS**

κ	3	Stephen Gostkowski
ко	3	Stephen Gostkowski
Р	6	Brett Kern
н	6	Brett Kern
PR	14	Kalif Raymond
KOR	14	Kalif Raymond
LS	48	Beau Brinkley

As of Oct. 25, 2020

Rookies are underlined

6	Brett Kern
6	Brett Kern
3	Stephen Gostkowski

Ryan Tannehill 17

- Adam Humphries 10
- 28 Jeremy McNichols
- Ben Jones 60

Anthony Firkser 86



# TITANS PRONUNCIATION GUIDE

Kevin BYARD (BY-urd); Dane CRUIKSHANK (CROOK-shank); JAMIL Douglas (juh-MILL); Nick DZUBNAR (duh-ZOOB-nar); Anthony FIRKSER (FERK-sir); Stephen GOSTKOWSKI (gost-COW-ski); DAQUAN Jones (day-QUAN); Joshua KALU (kuh-LOO); TY SAMBRAILO (sam-BRY-low); JONNU Smith (JAH-new); Ryan TANNEHILL (TAN-uh-hill) ; Nick Westbrook-IKHINE (uh-KEEN-uh)

Week 8: Titans vs. Bengals

>	15TH YEAR		6TH YEAR		OSTER BY EXPER		ROOKIE DRAFT PI	CKS
GAME PREVIEW	Stephen Gostkowski	К	Vic Beaslev Jr.	OL B	Dane Cruikshank	DB	Darrynton Evans (IR)	CB
$\geq$	Johnathan Joseph	CB	Nick Dzubnar	LB	Matt Dickerson	DE	Kristian Fulton	RB
2	oomaanan oosoph	00	Adam Humphries	WR	Jamil Douglas	G	Chris Jackson	DB
۵.	13TH YEAR		Senorise Perry (IR)	RB	Rashaan Evans	LB	Larrell Murchison	DL
¥.	Brett Kern	Р	Ty Sambrailo	Т	Anthony Firkser	TE	Isaiah Wilson	T
AN	2.01110111	·	Geoff Swaim	TE	Harold Landry III	OLB		
G	11TH YEAR			. –	Daniel Munyer	C	<b>ROOKIE FREE AGE</b>	ENTS
	Rodger Saffold III	G	5TH YEAR		Kalif Raymond	WR	Aaron Brewer	C
	0		Kevin Byard	S	,		Anthony McKinney (R/Opt-C	Dut) T
	<u>9TH YEAR</u>		Derrick Henry	RB	2ND YEAR		Nick Westbrook-Ikhine	ŴR
	Beau Brinkley	LS	Chris Milton	CB	Khari Blasingame	FB/RB		
	Jack Crawford	DL	MyCole Pruitt	TE	A.J. Brown	WR	As of Oct. 25, 2020	
<i>(</i> <b>)</b>	Ben Jones	С	Tye Smith	CB	Nate Davis	OL		
щ	Dennis Kelly	Т			Amani Hooker	DB		
5	Ryan Tannehill	QB	<u>4TH YEAR</u>		Joshua Kalu	DB		
TEAM NOTES			Jayon Brown	LB	David Long Jr.	LB		
N	<u>8TH YEAR</u>		Corey Davis	WR	Isaiah Mack	DT		
<b></b> ∎	Kenny Vaccaro	S	Adoree' Jackson (IR)	CB	Derick Roberson	OLB		
F			Jonnu Smith	TE	Jeffery Simmons	DT		
	<u>7TH YEAR</u>							
	Malcolm Butler	CB			<u>1ST YEAR</u>			
	Jadeveon Clowney	OLB			Jeremy McNichols	RB		
	Will Compton	LB			Logan Woodside	QB		
	DaQuan Jones	DL						
	Taylor Lewan (IR)	Т						
с) Ш								
NOTES	and the second s		TENNECCEE TIT		STER BY DRAFT			
ž			IENNEJJEE III <i>P</i>	AND KL	JJIER DI UKAFI	KUUNU		

**ROUND 4** 

ROUND 1		
Player	Pos.	Year
Isaiah Wilson	Т	2020
Jeffery Simmons	DT	2019
Rashaan Evans	LB	2018
Corey Davis	WR	2017
Adoree' Jackson (IR)	CB	2017
Vic Beasley Jr.	OLB	2015 (Atl)
Jadeveon Clowney	OLB	2014 (Hou)
Taylor Lewan (IR)	Т	2014
Kenny Vaccaro	S	2013 (NO)
Ryan Tannehill	QB	2012 (Mia)
Johnathan Joseph	CB	2006 (Cin)
ROUND 2		
Player	Pos.	Year
Kristian Fulton	CB	2020
A.J. Brown	WR	2019
Harold Landry III	OLB	2018
Derrick Henry	RB	2016
Ty Sambrailo	Т	2015 (Den)
Rodger Saffold III	G	2010 (StL)
ROUND 3		
Player	Pos.	Year
Darrynton Evans (IR)	RB	2020

OL

ΤE

S

2019

2017

2016

Player	Pos.	Year
Amani Hooker	DB	2019
Jamil Douglas	G	2015 (Mia)
DaQuan Jones	DL	2014
Ben Jones	С	2012 (Hou)
Stephen Gostkowski	K	2006 (NE)
ROUND 5		
Player	Pos.	Year
Larrell Murchison	DL	2020
Dane Cruikshank	DB	2018
Jayon Brown	LB	2017
Jeremy McNichols	RB	2017 (TB)
MyCole Pruitt	TE	2015 (Min)
Tye Smith	CB	2015 (Sea)
Jack Crawford	DL	2012 (Oak)
Dennis Kelly	G/T	2012 (Phi)
ROUND 6		
Player	Pos.	Year
David Long Jr.	LB	2019
ROUND 7		
Player	Pos.	Year
Chris Jackson	DB	2020
Logan Woodside	QB	2018 (Cin)
Geoff Swaim	TE	2015 (Dal)

UNDRAFTED		
Player	Pos.	Year
Aaron Brewer	С	2020
Anthony McKinney (R/Opt-Out)	Т	2020
Nick Westbrook-Ikhine	WR	2020
Khari Blasingame	FB/RB	2019 (Min)
Isaiah Mack	DT	2019
Derick Roberson	OLB	2019
Matt Dickerson	DE	2018
Joshua Kalu	DB	2018
Anthony Firkser	TE	2017 (NYJ)
Chris Milton	CB	2016 (Ind)
Kalif Raymond	WR	2016 (Den)
Nick Dzubnar	LB	2015 (SD)
Adam Humphries	WR	2015 (TB)
Daniel Munyer	С	2015 (KC)
Malcolm Butler	CB	2014 (NE)
Senorise Perry (IR)	RB	2014 (Chi)
Will Compton	LB	2013 (Was)
Beau Brinkley	LS	2012
Brett Kern	Ρ	2008 (Den)

As of Oct. 25, 2020

Nate Davis

Jonnu Smith

Kevin Byard

TennesseeTitans.com/Media

Week 8: Titans vs. Bengals

YEAR	DR	AFTEES (18)	FRF	EE AGENTS (31)		ADES/WAIVERS (3)
2020	T CB DL DB	Isaiah Wilson (1) Kristian Fulton (2) Larrell Murchison (5) Chris Jackson (7b)	T LB	Ty Sambrailo (FA) Nick Dzubnar (UFA-LAC) Vic Beasley Jr. (UFA-ATL) Jack Crawford (UFA-ATL) Johnathan Joseph (FA) Aaron Brewer (FA) Nick Westbrook-Ikhine (FA) Geoff Swaim (FA) Jeremy McNichols (FA) Will Compton (FA) Stephen Gostkowski (FA) Chris Milton (FA)		
2019	DT WR OL DB LB	Jeffery Simmons (1) A.J. Brown (2) Nate Davis (3) Amani Hooker (4) David Long Jr. (6)		Adam Humphries (UFA-TB) Rodger Saffold III (UFA-LAR) Logan Woodside (FA) Isaiah Mack (FA) Derick Roberson (FA) B Khari Blasingame (FA) Daniel Munyer (FA)	QB	Ryan Tannehill (T-MIA)
2018	LB OLB DB	Rashaan Evans (1) Harold Landry III (2) Dane Cruikshank (5)	CB DE S TE DB TE G/C WR	Malcolm Butler (UFA-NE) Matt Dickerson (FA) Kenny Vaccaro (FA) Anthony Firkser (FA) Joshua Kalu (FA) MyCole Pruitt (FA) Jamil Douglas (FA) Kalif Raymond (FA)		
2017	WR TE LB	Corey Davis (1a) Jonnu Smith (3b) Jayon Brown (5)	СВ	Tye Smith (FA)		
2016	RB S	Derrick Henry (2c) Kevin Byard (3)	С	Ben Jones (UFA-HOU)	Т	Dennis Kelly (T-PHI)
2014	DL	DaQuan Jones (4a)				
2012			LS	Beau Brinkley (FA)		

Reserve/Injured: RB Darrynton Evans (D3–2020); CB Adoree' Jackson (D1-2017), T Taylor Lewan (D1-2014), RB Senorise Perry (FA-2020)

Reserve/Voluntary Opt-Out: T Anthony McKinney (FA-2020)

As of Oct. 25, 2020

GAME PREVIEW

**TEAM NOTES** 

PLAYER NOTES

MEDIA

TennesseeTitans.com/Media

Week 8: Titans vs. Bengals

/	<u> </u>	TEN	NES <u>s</u>	EE TI	TANS <u>P</u> (	JSIT	IONAL ROSTER	- OFFENSE	
QUA	RTERBACKS (2)								
17	Tannehill, Ryan	QB	6-4	217	7/27/88	9	Texas A&M	Big Spring, Texas	T (MIA)-'19
5	Woodside, Logan	QB	6-1	213	1/27/95	1	Toledo	Frankfort, Ky.	FA-'19
<u>RUN</u> 41	INING BACKS (3) Blasingame, Khari	FB/RB	6-0	233	7/1/96	2	Vanderbilt	New Market. Ala.	FA-'19
22	Henry, Derrick	RB	6-3	233 247	1/4/94	2 5	Alabama	Yulee, Fla.	D2c-'16
28	McNichols, Jeremy	RB	0-3 5-9	205	12/26/95	1	Boise State	Santa Margarita, Calif.	FA-'20
20	Wervieneis, serenny	ND	0-0	200	12/20/00		Doise Olale	Ganta Marganta, Gam.	17-20
WID	E RECEIVERS (5)								
11	Brown, A.J.	WR	6-1	226	6/30/97	2	Mississippi	Starkville, Miss.	D2-'19
84	Davis, Corey	WR	6-3	209	1/11/95	4	Western Michigan	Wheaton, III.	D1a-'17
10	Humphries, Adam	WR	5-11	195	6/24/93	6	Clemson	Spartanburg, S.C.	UFA (TB)-'19
14	Raymond, Kalif	WR	5-8	182	8/8/94	3	Holy Cross	Lawrenceville, Ga.	FA-'18
15	Westbrook-Ikhine, Nick	WR	6-2	211	3/21/97	R	Indiana	Lake Mary, Fla.	FA-'20
TIGH	HT ENDS (4)								
86	Firkser, Anthony	TE	6-2	246	2/19/95	3	Harvard	Manalapan, N.J.	FA-'18
85	Pruitt, MyCole	TE	6-2	245	3/24/92	5	Southern Illinois	South Bend, Ind.	FA-'18
81	Smith, Jonnu	TE	6-3	248	8/22/95	4	Florida International	Ocala, Fla.	D3b-'17
87	Swaim, Geoff	TE	6-4	260	9/16/93	6	Texas	Chico, Calif.	FA-'20
CEN	TERS (3)								
62	Brewer, Aaron	С	6-1	274	10/28/97	R	Texas State	Dallas, Texas	FA-'20
60	Jones, Ben	c	6-3	308	7/2/89	9	Georgia	Brent, Ala.	UFA (HOU)-'16
52	Munyer, Daniel	c	6-1	305	3/4/92	3	Colorado	Harbor City, Calif.	FA-'19
52	Mariyer, Damer	0	0-1	000	0/4/02	0	Colorado	Harbor Oity, Gain.	17-10
<u>GUA</u>	<u>ARDS (3)</u>								
64	Davis, Nate	OL	6-3	316	9/23/96	2	Charlotte	Ashburn, Va.	D3-'19
75	Douglas, Jamil	G/C	6-4	309	2/28/92	3	Arizona State	Cypress, Calif.	FA-'18
76	Saffold III, Rodger	G	6-5	325	6/6/88	11	Indiana	Bedford, Ohio	UFA (LAR)-'19
TAC	<u>KLES (3)</u>								
71	Kelly, Dennis	Т	6-8	321	1/16/90	9	Purdue	Chicago Heights, III.	T (PHI)-'16
70	Sambrailo, Ty	Т	6-5	311	3/10/92	6	Colorado State	Watsonville, Calif.	FA-'20
79	Wilson, Isaiah	Т	6-6	350	2/12/99	R	Georgia	Brooklyn, N.Y.	D1-'20
	G SNAPPER (1)								
48	Brinkley, Beau	LS	6-4	260	1/25/90	9	Missouri	Kearney, Mo.	FA-'12
-10	Ennitoy, Boud	20	νŦ	200	1/20/00	0	imeoodii	rtearney, we.	17. 12
PLA	<u>CEKICKERS (1)</u>								
3	Gostkowski, Stephen	K	6-1	215	1/28/84	15	Memphis	Madison, Miss.	FA-'20

As of Oct. 25, 2020

PLAYER NOTES

MEDIA

مر

# **TENNESSEE TITANS POSITIONAL ROSTER - DEFENSE**

DEFE	ENSIVE LINEMEN (6)								
94	Crawford, Jack	DL	6-5	274	9/7/88	9	Penn State	London, United Kingdom	UFA (ATL)-'20
92	Dickerson, Matt	DE	6-5	292	11/9/95	3	UCLA	San Mateo, Calif.	FA-'18
90	Jones, DaQuan	DL	6-4	322	12/27/91	7	Penn State	Johnson City, N.Y.	D4a-'14
97	Mack, Isaiah	DT	6-1	299	3/19/96	2	Chattanooga	Tunnel Hill, Ga.	FA-'19
91	Murchison, Larrell	DL	6-2	297	4/24/97	R	North Carolina State	Elizabethtown, N.C.	D5-'20
98	Simmons, Jeffery	DL	6-4	305	7/28/97	2	Mississippi State	Macon, Miss.	D1-'19
LINE	BACKERS (9)								
44	Beasley Jr., Vic	OLB	6-3	246	7/8/92	6	Clemson	Adairsville, Ga.	UFA (ATL)-'20
55	Brown, Jayon	LB	6-0	226	2/26/95	4	UCLA	Long Beach, Calif.	D5-'17
99	Clowney, Jadeveon	OLB	6-5	255	2/14/93	7	South Carolina	Rock Hill, S.C.	FA-'20
53	Compton, Will	LB	6-1	235	9/19/89	7	Nebraska	Bonne Terre, Mo.	FA-'20
49	Dzubnar, Nick	LB	6-1	240	8/15/91	6	Cal Poly-San Luis Obispo	Mission Viejo, Calif.	UFA (LAC)-'20
54	Evans, Rashaan	LB	6-2	232	11/8/95	3	Alabama	Auburn, Ala.	D1-'18
58	Landry III, Harold	OLB	6-2	252	6/5/96	3	Boston College	Spring Lake, N.C.	D2-'18
51	Long Jr., David	LB	5-11	227	10/12/96	2	West Virginia	Cincinnati, Ohio	D6-'19
50	Roberson, Derick	OLB	6-3	250	11/15/95	2	Sam Houston State	San Antonio, Texas	FA-'19
COR	NERBACKS (6)								
21	Butler, Malcolm	CB	5-11	190	3/2/90	7	West Alabama	Vicksburg, Miss.	UFA (NE)-'18
26	Fulton, Kristian	CB	5-11	197	9/3/98	R	Louisiana State	New Orleans, La.	D2-'20
35	Jackson, Chris	DB	5-10	193	4/13/98	R	Marshall	Tallahassee, Fla.	D7b-'20
33	Joseph, Johnathan	CB	5-11	186	4/16/84	15	South Carolina	Rock Hill, S.C.	FA-'20
30	Milton, Chris	CB	5-11	190	9/15/92	5	Georgia Tech	Folkston, Ga.	W (IND)-'19
23	Smith, Tye	СВ	6-0	195	5/3/93	5	Towson	Raleigh, N.C.	FA-'17
SAFE	<u>ETIES (5)</u>								
31	Byard, Kevin	S	5-11	212	8/17/93	5	Middle Tennessee State	Lithonia, Ga.	D3-'16
29	Cruikshank, Dane	DB	6-1	209	4/27/95	3	Arizona	Chino Hills, Calif.	D5-'18
37	Hooker, Amani	DB	5-11	210	6/14/98	2	lowa	Minneapolis, Minn.	D4-'19
46	Kalu, Joshua	DB	6-0	203	8/28/95	2	Nebraska	Houston, Texas	FA-'18
24	Vaccaro, Kenny	S	6-0	214	2/15/91	8	Texas	Brownwood, Texas	FA-'18
<u>PUN</u>	<u>TERS (1)</u>								
6	Kern, Brett	Р	6-2	214	2/17/86	13	Toledo	Grand Island, N.Y.	W (DEN)-'09

As of Oct. 25, 2020

Week 8: Titans vs. Bengals

TENNESSEE TITANS ALPHABETICAL ROSTER

GAME PREVIEW

**TEAM NOTES** 

NO.	NAME	POS.	HT.	WT.	BIRTHDATE	EXP.	COLLEGE	HOMETOWN	ACQUIRED
44	Beasley Jr., Vic	OLB	6-3	246	7/8/92	6	Clemson	Adairsville, Ga.	UFA (ATL)-'20
41	Blasingame, Khari	FB/RB	6-0	233	7/1/96	2	Vanderbilt	New Market, Ala.	FA-'19
62 48	Brewer, Aaron	C LS	6-1 6-4	274					
40 11	Brinkley, Beau Brown, A.J.	WR	6-1	260 226					
55	Brown, Jayon	LB	6-0	226					
21	Butler, Malcolm	CB	5-11	190	3/2/90	7	West Alabama		
31	Byard, Kevin	S	5-11	212	8/17/93	5	Middle Tennessee State	Lithonia, Ga.	D3-'16
99	Clowney, Jadeveon	OLB	6-5	255	2/14/93	7	South Carolina	Rock Hill, S.C.	FA-'20
53	Compton, Will	LB	6-1	235	9/19/89		Nebraska	Bonne Terre, Mo.	FA-'20
94	Crawford, Jack	DL	6-5	274	9/7/88				
29	Cruikshank, Dane	DB	6-1	209					
84 64	Davis, Corey Davis, Nate	WR OL	6-3 6-3	209 316					
92	Dickerson, Matt	DE	6-5	292					
75	Douglas, Jamil	G/C	6-4	309	2/28/92				
49	Dzubnar, Nick	LB	6-1	240	8/15/91				
54	Evans, Rashaan	LB	6-2	232	11/8/95	3	Alabama	Auburn, Ala.	D1-'18
86	Firkser, Anthony	TE	6-2	246	2/19/95	3	Harvard	Manalapan, N.J.	FA-'18
26	Fulton, Kristian	CB	5-11	197	9/3/98		Louisiana State	New Orleans, La.	
3	Gostkowski, Stephen	K	6-1	215					
22	Henry, Derrick	RB	6-3	247					
37	Hooker, Amani	DB WR	5-11 5-11	210					
10 35	Humphries, Adam Jackson, Chris	DB	5-10	195 193					
60	Jones, Ben	C	6-3	308					
90	Jones, DaQuan	DL	6-4	322	12/27/91				
33	Joseph, Johnathan	CB	5-11	186	4/16/84	15	South Carolina	Rock Hill, S.C.	FA-'20
46	Kalu, Joshua	DB	6-0	203	8/28/95	2	Nebraska	Houston, Texas	FA-'18
71	Kelly, Dennis	Т	6-8	321	1/16/90	9	Purdue	Chicago Heights, III.	T (PHI)-'16
6	Kern, Brett	Р	6-2	214	2/17/86		Toledo	Grand Island, N.Y.	W (DEN)-'09
58	Landry III, Harold	OLB	6-2	252	6/5/96				
51	Long Jr., David	LB	5-11	227					
97 28	Mack, Isaiah	DT RB	6-1 5-9	299 205			- J	·	
30	McNichols, Jeremy Milton, Chris	CB	5-11	190					
52	Munyer, Daniel	C	6-1	305	3/4/92				
91	Murchison, Larrell	DL	6-2	297	4/24/97				
85	Pruitt, MyCole	TE	6-2	245	3/24/92	5	Southern Illinois	South Bend, Ind.	FA-'18
14	Raymond, Kalif	WR	5-8	182	8/8/94	3	Holy Cross	Lawrenceville, Ga.	FA-'18
50	Roberson, Derick	OLB	6-3	250	11/15/95		Sam Houston State	San Antonio, Texas	FA-'19
76	Saffold III, Rodger	G	6-5	325	6/6/88		Indiana		
70	Sambrailo, Ty	T	6-5	311					
98	Simmons, Jeffery	DT	6-4	305					
81 23	Smith, Jonnu Smith, Tye	TE CB	6-3 6-0	248 195					
23 87	Smith, Tye Swaim, Geoff	TE	6-4	260					
17	Tannehill, Ryan	QB	6-4	217					
24	Vaccaro, Kenny	S	6-0	214	2/15/91				
15	Westbrook-Ikhine, Nick	WR	6-2	211	3/21/97	R	Indiana	Lake Mary, Fla.	FA-'20
79	Wilson, Isaiah	Т	6-6	350	2/12/99	R	Georgia	Brooklyn, N.Y.	D1-'20
5	Woodside, Logan	QB	6-1	213	1/27/95	1	Toledo	Frankfort, Ky.	FA-'19
	CTICE SQUAD (16):								
56	Bates, Daren	LB	5-11	225					
13 39	Batson, Cameron Borders, Breon	WR CB	5-8 6-0	175 189					
45	Foreman, D'Onta	RB	6-1	236					
83	Hesse, Parker	TE	6-3	261	5/26/95	1			
16	Hollister, Cody	WR	6-4	216	11/18/93	3	Arkansas	Bend, Ore.	FA-'19
66	Kemp, Brandon	Т	6-6	317	1/18/97	R	Valdosta State	Atlanta, Ga.	FA-'20
7	McCann, Tucker	К	6-0	218	11/10/97	R	Missouri	O'Fallon, III.	FA-'20
36	Orr, Kareem	CB	5-11	195	1/2/97	1	Chattanooga	Chattanooga, Tenn.	
47	Overton, Matt	LS	6-1	243	7/6/85				
72	Quessenberry, David	OL	6-5	310					
57 80	Ray, Wyatt Rogers, Chester	OLB WR	6-3 6-0	255 184					
4	Siemian, Trevor	QB	6-3	220			0		
4 59	Skipper, Tuzar	OLB	6-3	246	6/5/95				
78	Tart, Teair	DT	6-2	304	2/28/97	R	Florida International	Philadelphia, Pa.	FA-'20
	ERVE/INJURED (4):								
32	Evans, Darrynton	RB	5-10	203	7/9/98	R	Appalachian State	Oak Hill, Fla.	D3-'20
25	Jackson, Adoree'	CB	5-11	185	9/18/95	4	Southern California	East St. Louis, III.	D1b-'17
77	Lewan, Taylor	Т	6-7	309	7/22/91	7	Michigan	Cave Creek, Ariz.	D1-'14
20	Perry, Senorise	RB	6-0	210	9/19/91	D28/97         R         Texas State         Dallas, Texas         FA-'20           //30/97         2         Mississippi         Startville, Miss.         D2-'19           //2016         UCLA         Long Beach, Calif.         D2-'19           //2017         West Alabama         Vicksburg, Miss.         UFA (NE)-'18           //11/30         5         Middle Tennessee State         Lithonia, Ga.         D3-'16           //11/30         7         South Carolina         Rok Hill, S.C.         FA-'20           //11/38         7         Nebtraska         Borne Terre, Mo.         FA-'20           //11/38         7         Nebtraska         Charolina, Calif.         D5-'18           //11/38         7         Nebtarka         Arzona         State           //11/38         4         Western Michigan         Wheaton, II.         D1a-'17           //21/396         2         Charolina         Rokur, V.Ga.         D3-'18           //21/396         3         UCLA         Sam Mateo, Calif.         FA-'18           //21/396         Charona State         Now Oriens, La.         D2-'16           //11/398         R         Louisiana State         Now Oriense, La.         D2-'16			
	CTICE SQUAD/SUSPEND		6.3	255	2/22/07	D	Arizona Stata	San Josa Calif	EV ,50
89 RESI	Hudson, Tommy ERVE/VOLUNTARY OPT-0		6-3	255	2122191	к	Anzona State	San Jose, Callf.	FA- 20
61	McKinney, Anthony	T	6-7	316	10/25/97	R	Texas Christian	Rockford, III.	FA-'20
<b>.</b>			5.	2.0			e erniedell		

HEAD COACH: MIKE VRABEL

As of Oct. 25, 2020

Active Roster Count: 52

ASSISTANT COACHES: ARTHUR SMITH (offensive coordinator), CRAIG AUKERMAN (special teams), BRIAN BELL (strength and conditioning assistant), SCOTT BOOKER (safeties), SHANE BOWEN (outside linebackers), KEITH CARTER (offensive line), RYAN CROW (assistant special teams), TONY DEWS (running backs), TODD DOWNING (tight ends), MATT EDWARDS (defensive assistant), MONDRAY GEE (strength and conditioning assistant), JIM HASLETT (inside linebackers), CHANDLER HENLEY (quality control), ZAK KUHR (defensive quality control), ANTHONY MIDGET (secondary), ROB MOORE (wide receivers), PAT O'HARA (quarterbacks), FRANK PIRAINO (strength and conditioning), LUKE STECKEL (offensive assistant), MIKE SULLIVAN (assistant offensive line), TERRELL WILLIAMS (defensive line)

Week 8: Titans vs. Bengals

GAME PREVIEW

**TEAM NOTES** 

PLAYER NOTES

MEDIA

STATISTICS

							ANS NUMERICAL		
10.	NAME	POS.	HT.	WT.	AGE	EXP.		HOMETOWN	ACQUIRED
3	Stephen Gostkowski	K	6-1	215	36	15	Memphis	Madison, Miss.	FA-'20
5	Logan Woodside	QB	6-1	213	25	1	Toledo	Frankfort, Ky.	FA-'19
5	Brett Kern	Р	6-2	214	34	13	Toledo	Grand Island, N.Y.	W (DEN)-'09
10	Adam Humphries	WR	5-11	195	27	6	Clemson	Spartanburg, S.C.	UFA (TB)-'19
11	A.J. Brown	WR	6-1	226	23	2	Mississippi	Starkville, Miss.	D2-'19
14	Kalif Raymond	WR	5-8	182	26	3	Holy Cross	Lawrenceville, Ga.	FA-'18
15	Nick Westbrook-Ikhine	WR	6-2	211	23	R	Indiana	Lake Mary, Fla.	FA-'20
17	Ryan Tannehill	QB	6-4	217	32	9	Texas A&M	Big Spring, Texas	T (MIA)-'19
21	Malcolm Butler	CB	5-11	190	30	7	West Alabama	Vicksburg, Miss.	UFA (NE)-'18
22	Derrick Henry	RB	6-3	247	26	5	Alabama	Yulee, Fla.	D2c-'16
23	Tve Smith	CB	6-0	195	27	5	Towson	Raleigh, N.C.	FA-'17
	,								
24	Kenny Vaccaro	S	6-0	214	29	8	Texas	Brownwood, Texas	FA-'18
26	Kristian Fulton	CB	5-11	197	22	R	Louisiana State	New Orleans, La.	D2-'20
28	Jeremy McNichols	RB	5-9	205	24	1	Boise State	Santa Margarita, Calif.	FA-'20
29	Dane Cruikshank	DB	6-1	209	25	3	Arizona	Chino Hills, Calif.	D5-'18
30	Chris Milton	CB	5-11	190	28	5	Georgia Tech	Folkston, Ga.	W (IND)-'19
31	Kevin Byard	S	5-11	212	27	5	Middle Tennessee State	Lithonia, Ga.	D3-'16
33	Johnathan Joseph	CB	5-11	186	36	15	South Carolina	Rock Hill, S.C.	FA-'20
35	Chris Jackson	DB	5-10	193	22	R	Marshall	Tallahassee, Fla.	D7b-'20
37 37	Amani Hooker	DB	5-10	210	22	2	lowa	Minneapolis, Minn.	D4-'19
1	Khari Blasingame	FB/RB	6-0	233	22	2	Vanderbilt	New Market, Ala.	
4	Vic Beasley Jr.	OLB	6-3	246	28	6	Clemson	Adairsville, Ga.	UFA (ATL)-'20
16	Joshua Kalu	DB	6-0	203	25	2	Nebraska	Houston, Texas	FA-'18
18	Beau Brinkley	LS	6-4	260	30	9	Missouri	Kearney, Mo.	FA-'12
19	Nick Dzubnar	LB	6-1	240	29	6	Cal Poly - San Luis Obispo	Mission Viejo, Calif.	UFA (LAC)-'20
50	Derick Roberson	OLB	6-3	250	24	2	Sam Houston State	San Antonio, Texas	FA-'19
51	David Long Jr.	LB	5-11	227	24	2	West Virginia	Cincinnati, Ohio	D6-'19
52	David Long Jr. Daniel Munyer	С	6-1	305	24 28	2	Colorado	Harbor City, Calif.	FA-'19
52 53		LB	6-1 6-1	305 235	28 31	3 7	Nebraska		FA-19 FA-'20
	Will Compton							Bonne Terre, Mo.	
54	Rashaan Evans	LB	6-2	232	24	3	Alabama	Auburn, Ala.	D1-'18
55	Jayon Brown	LB	6-0	226	25	4	UCLA	Long Beach, Calif.	D5-'17
58	Harold Landry III	OLB	6-2	252	24	3	Boston College	Spring Lake, N.C.	D2-'18
50	Ben Jones	С	6-3	308	31	9	Georgia	Brent, Ala.	UFA (HOU)-'16
52	Aaron Brewer	C	6-1	274	22	R	Texas State	Dallas, Texas	FA-'20
64	Nate Davis	ÖL	6-3	316	24	2	Charlotte	Ashburn, Va.	D3-'19
70	Ty Sambrailo	T	6-5	311	28	6	Colorado State	Watsonville, Calif.	FA-'20
71	Dennis Kelly	Т	6-8	321	30	9	Purdue	Chicago Heights, III.	T (PHI)-'16
75	Jamil Douglas	G/C	6-4	309	28	3	Arizona State	Cypress, Calif.	FA-'18
76	Rodger Saffold III	G	6-5	325	32	11	Indiana	Bedford, Ohio	UFA (LAR)-'19
79	Isaiah Wilson	Т	6-6	350	21	R	Georgia	Brooklyn, N.Y.	D1-'20
31	Jonnu Smith	TE	6-3	248	25	4	Florida International	Ocala, Fla.	D3b-'17
34	Corey Davis	WR	6-3	209	25	4	Western Michigan	Wheaton, III.	D1a-'17
35	MyCole Pruitt	TE	6-2	245	28	5	Southern Illinois	South Bend, Ind.	FA-'18
36	Anthony Firkser	TE	6-2	246	25	3	Harvard	Manalapan, N.J.	FA-'18
37	Geoff Swaim	TE	6-4	260	27	6	Texas	Chico, Calif.	FA-'20
90	DaQuan Jones	DL	6-4	322	28	7	Penn State	Johnson City, N.Y.	D4a-'14
91	Larrell Murchison	DL	6-2	297	23	R	North Carolina State	Elizabethtown, N.C.	D5-'20
92	Matt Dickerson	DE	6-5	292	24	3	UCLA	San Mateo, Calif.	FA-'18
94	Jack Crawford	DL	6-5	274	32	9	Penn State	London, United Kingdom	UFA (ATL)-'20
97	Isaiah Mack	DT	6-1	299	24	2	Chattanooga	Tunnel Hill, Ga.	FA-'19
98	Jeffery Simmons	DT	6-4	305	23	2	Mississippi State	Macon, Miss.	D1-'19
90 99			6-5		23 27	2			
	Jadeveon Clowney	OLB	0-0	255	21	1	South Carolina	Rock Hill, S.C.	FA-'20
	CTICE SQUAD (16):			_					
4	Trevor Siemian	QB	6-3	220	28	6	Northwestern	Windermere, Fla.	FA-'20
7	Tucker McCann	K	6-0	218	22	R	Missouri	O'Fallon, III.	FA-'20
13	Cameron Batson	WR	5-8	175	24	3	Texas Tech	Oklahoma City, Okla.	FA-'18
16	Cody Hollister	WR	6-4	216	26	3	Arkansas	Bend, Ore.	FA-'19
36	Kareem Orr	CB	5-11	195	23	1	Chattanooga	Chattanooga, Tenn.	FA-'19
39	Breon Borders	CB	6-0	189	25	2	Duke	Statesville, N.C.	FA-'20
45	D'Onta Foreman	RB	6-1	236	23	2	Texas	Texas City, Texas	FA-'20 FA-'20
47	Matt Overton	LS	6-1	243	35	8	Western Washington	Tracy, Calif.	FA-'20
56	Daren Bates	LB	5-11	225	29	8	Auburn	Olive Branch, Miss.	FA-'20
57	Wyatt Ray	OLB	6-3	255	24	1	Boston College	Boca Raton, Fla.	FA-'20
59	Tuzar Skipper	OLB	6-3	246	25	2	Toledo	Norwich, Conn.	FA-'20
66	Brandon Kemp	Т	6-6	317	23	R	Valdosta State	Atlanta, Ga.	FA-'20
72	David Quessenberry	OL	6-5	305	30	2	San Jose State	La Jolla, Calif.	FA-'18
78	Teair Tart	DT	6-2	303	23	R	Florida International	Philadelphia, Pa.	FA-'20
30	Chester Rogers	WR	6-0	184	26	5	Grambling State	Huntsville, Ala.	FA-'20
33	Parker Hesse	TE	6-3	261	25	1	lowa	Waukon, Iowa	FA-'20
RES	ERVE/INJURED (4):								
20	Senorise Perry	RB	6-0	210	29	6	Louisville	Summerville, Ga.	FA-'20
25	Adoree' Jackson	CB	5-10	186	25	4	Southern California	East St. Louis, III.	D1b-'17
32	Darrynton Evans	RB	5-10	203	22	R	Appalachian State	Oak Hill, Fla.	D3-'20
77	Taylor Lewan	T	6-7	309	29	7	Michigan	Cave Creek, Ariz.	D1-'14
	CTICE SQUAD/SUSPEN								
39	Tommy Hudson	TE	6-3	255	23	R	Arizona State	San Jose, Calif.	FA-'20
2ES	ERVE/VOLUNTARY OPT	-OUT (1):							
100		Т	6-7	316	23	R	Texas Christian	Rockford, III.	FA-'20
1	Anthony McKinney								

#### HEAD COACH: MIKE VRABEL

ASSISTANT COACHES: ARTHUR SMITH (offensive coordinator), CRAIG AUKERMAN (special teams), BRIAN BELL (strength and conditioning assistant), SCOTT BOOKER (safeties), SHANE BOWEN (outside linebackers), KEITH CARTER (offensive line), RYAN CROW (assistant special teams), TONY DEWS (running backs), TODD DOWNING (tight ends), MATT EDWARDS (defensive assistant), MONDRAY GEE (strength and conditioning assistant), JIM HASLETT (inside linebackers), CHANDLER HENLEY (quality control), ZAK KUHR (defensive quality control), ANTHONY MIDGET (secondary), ROB MOORE (wide receivers), PAT O'HARA (quarterbacks), FRANK PIRAINO (strength and conditioning), LUKE STECKEL (offensive assistant), MIKE SULLIVAN (assistant offensive line), TERRELL WILLIAMS (defensive line)