TENNESSEE TITANS ABBIDGED HST

UPDATED THROUGH LAST WEEK'S GAME THE NON-ABRIDGED HISTORY IS AVAILABLE IN THE 2024 TITANS MEDIA GUIDE

2024 SEASON (3-14 REGULAR SEASON) • 4TH PLACE AFC SOUTH

DATE	OPPONENT	SCORE	W/L	ATT
Sept. 8	at Chicago	17-24	L	59,403
Sept. 15	N.Y. JETS	17-24	L	65,509
Sept. 22	GREEN BAY	14-30	L	67,322
Sept. 30	at Miami	31-12	W	65,291
Oct. 13	INDIANAPOLIS	17-20	L	64,302
Oct. 20	at Buffalo	10-34	L	70,842
Oct. 27	at Detroit	14-52	L	64,316
Nov. 3	NEW ENGLAND	20-17*	W	66,533
Nov. 10	at L.A. Chargers	17-27	L	68,796
Nov. 17	MINNESOTA	13-23	L	67,686
Nov. 24	at Houston	32-27	W	71,055
Dec. 1	at Washington	19-42	L	63,411
Dec. 8	JACKSONVILLE	6-10	L	61,644
Dec. 15	CINCINNATI	27-37	L	63,745
Dec. 22	at Indianapolis	30-38	L	65,322
Dec. 29	at Jacksonville	13-20	L	61,995
Jan. 5	HOUSTON	14-23	L	61,815

*	Overtime

	TITANS	OPP
Total First Downs	309	314
Rushing	112	118
Passing	164	157
Penalty	33	39
3rd Down: Made/Att	81-215	88-213
3rd Down Pct.	37.7	41.3
4th Down: Made/Att	9-23	10-13
4th Down. Pct.	39.1	76.9
Possession Avg.	30:44	29:16
Total Net Yards	5,172	5,291
Avg. Per Game	304.2	311.2
Total Plays	1,032	1,008
Avg. Per Play	5.0	5.2
Net Yards Rushing	1,855	2,277
Avg. Per Game	109.1	133.9
Total Rushes	450	503
Net Yards Passing	3,317	3,014
Avg. Per Game	195.1	177.3
Sacked/Yards Lost	52/304	32/202
Gross Yards	3,621	3,216
Att-Comp	336-530	314-473
Completion Pct.	63.4	66.4
Had Intercepted	21	11
Punts/Average	75/49.2	71/47.5
Net Punting Average	75/38.6	71/41.9
Penalties/Yards	132/1,030	120/988
Fumbles/Ball Lost	28/13	16/7
Touchdowns	33	55
Rushing	11	21
Passing	22	27
Returns	0	7

BY PERIODS		1	2	3	4	ОТ		PTS
Team		89	62	74	83	3	;	311
Opponents		93	146	103	118	0)	460
SCORING	TD	RU	PA	RT	PAT	FG	s	TP

SCORING	TD	RU	PA	RT	PAT	FG	s	TP
Folk	0	0	0	0	25/25	21/22	0	88
Narveson	0	0	0	0	2/2	0/1	0	2
Westbrook-Ikh	ine 9	0	9	0	0/0	0/0	0	54
Wright	0	0	0	0	1/1	4/4	0	13
Pollard	5	5	0	0	0/0	0/0	0	32
Ridley	5	1	4	0	0/0	0/0	1	32
Spears	5	4	1	0	0/0	0/0	0	30
Vannett	3	0	3	0	0/0	0/0	0	18
Okonkwo	2	0	2	0	0/0	0/0	0	14
Whyle	1	0	1	0	0/0	0/0	0	8
Hopkins	1	0	1	0	0/0	0/0	0	6
Martin	1	0	1	0	0/0	0/0	0	6
Rudolph	1	1	0	0	0/0	0/0	0	6
Landry	0	0	0	0	0/0	0/0	1	2
Team	33	11	22	0	28/28	25/27	2	311
Opponents	55	21	27	7	50/53	26/31	0	460

2-Pt Conv: Okonkwo, Pollard, Whyle, TM 3-4, OPP 1-2 FUM/Lost: Levis 10/6, Jackson 5/2, Rudolph 5/1, Pollard 2/2, Okonkwo 2/1, Ridley 1/1, Brunskill1/0, Hopkins 1/0, Spears 1/0, TM 28/13, OPP 16/7

RUSHING	No	Yds	Avg	Lg	TD
Pollard	260	1,079	4.2	41	5
Spears	84	312	3.7	23	4
Levis	45	183	4.1	21	0
Rudolph	25	106	4.2	14	1
Chestnut	22	102	4.6	12	0
Ridley	8	55	6.9	19	1
Okonkwo	1	17	17.0	17	0
Boyd	1	3	3.0	3	0
Kelley	1	2	2.0	2	0
Burks	2	1	0.5	6	0
Jackson	1	-5	-5.0	-5	0
Team	450	1,855	4.1	41	11
Opponents	503	2,277	4.5	92t	21

RECEIVING	No	Yds	Avg	Lg	TD
Ridley	64	1,017	15.9	63	4
Westbrook-Ikhine	32	497	15.5	98t	9
Okonkwo	52	479	9.2	70t	2
Boyd	39	390	10.0	40	0
Whyle	28	248	8.9	33	1
Pollard	41	238	5.8	30	0
Spears	30	224	7.5	43	1
Hopkins	15	173	11.5	23	1
Vannett	17	135	7.9	24	3
Oliver	6	95	15.8	33	0
Martin	1	49	49.0	49t	1
Burks	4	34	8.5	13	0
Kinsey	2	17	8.5	11	0
Chestnut	2	11	5.5	9	0
Jackson	1	8	8.0	8	0
Martin-Robinson	1	6	6.0	6	0
Latham	1	0	0.0	0	0
Team	336	3,621	10.8	98t	22
Opponents	314	3,216	10.2	57	27
INTERCEPTIONS	No	Yds	Avg	Lg	TD

INTERCEPTIONS	No	Yds	Avg	Lg	TD
Hooker	5	68	13.6	30	0
Awuzie	1	8	8.0	8	0
Murray	1	6	6.0	6	0
Brownlee	1	2	2.0	2	0
Reese	1	2	2.0	2	0
Gifford	1	0	0.0	0	0
Worley	1	0	0.0	0	0
Team	11	86	7.8	30	0
Opponents	21	295	14.0	65t	4

PUNTING	No	Yds	Avg	Net	TB	In	Lg	В
Stonehouse	73	3,691	50.6	38.6	7	22	75	2
Team	75	3,691	49.2	38.6	7	22	75	2
Opponents	71	3,370	47.5	41.9	7	27	67	0

FC Yds

Avg

32.1

Lg

80

0

No

Jackson	28	7	215	7.7	20	0
Kinsey	6	5	38	6.3	9	0
Team	34	12	253	7.4	20	0
Opponents	47	9	655	13.9	90t	1
KICKOFF RETU	RNS	No	Yds	Avg	Lg	TD
Jackson		16	412	25.8	34	0
Chestnut		13	337	25.9	39	0
Spears		7	198	28.3	42	0
Oliver		3	113	37.7	54	0
Burks		1	21	21.0	21	0
Team		40	1.081	27.0	54	

FIELD GOALS	1-19	20-29	30-39	40-49	50+
Folk	0/0	5/5	2/2	8/9	6/6
Wright	0/0	1/1	3/3	0/0	0/0
Narveson	0/0	0/0	0/0	0/0	0/1
Team	0/0	6/6	5/5	8/9	6/7
Opponents	0/0	11/12	4/4	6/7	5/8

28 899

Folk: (40G)(41G)(53G.52G.47G.51G.29G)(44G)(25G)(21G.25G) (49N,27G)(30G,43G)(51G,56G,51G)(41G,44G)(46G,39G) Wright: (39G,28G)(35G,38G)

Narveson: (53N)

PUNT RETURNS

Opponents

TEAM: (40G)(41G)(53G,52G,47G,51G,29G)(44G)(25G)(21G,25G) (49N,27G)(30G,43G)(51G,56G,51G)(41G,44G)(46G,39G)(53N) (39G,28G)(35G,38G)

OPP: (24G,50G,48G)(33G)(21G,26G,47G)(44G,56G)(26G,22G) (28G,30G)(51G)(56N,52G)(21G,37G)(40G)(28G,54G,28N)(46N,52N) (23G)(21G)(31G,55N)(48G,44G)(27G)

Landry 9.0, Key 6.5, Simmons 5.0, Murray 3.5, Joseph-Day 2.5, Sweat 1.0, Baker, J. 1.0, Gaye 1.0, Lynch 1.0, McCreary 1.0, Gaye

TACKLES (Total-Assists-Solo)

Murray (95-57-38), Simmons (76-41-35), Brownlee (74-45-29), Landry (71-42-29), Hooker (70-46-24), Worley (52-28-24), Sweat (51-22-29), McCreary (50-43-7), Jones (44-28-16), Joseph-Day (44-18-26), Diggs (42-35-7), Key (42-24-18), Gibbens (41-20-21), Brown (38-20-18), Baker (36-28-8), Gifford (35-21-14), Awuzie (26-17-9), Baker (24-13-11), Sneed (23-19-4), Lynch (20-6-14), Williams (19-13-6), Coburn (14-7-7), Gray (14-6-8), Reese (10-5-5), Harrell (9-5-4), Gaye (8-7-1), Adams (4-2-2), Duke (1-1-0), Murphy (1-1-0), Wood (1-0-1)

Team Totals: 1.034-620-414

USUAL STARTING LINEUP

NR	Nick Westbrook-Ikhine (15)
ГΕ	Nick Vannett (84)
Т	JC Latham (55)

Peter Skoronski (77) LG Lloyd Cushenberry (79)/Daniel Brunskill (60) Dillon Radunz (75)

RT Nicholas Petit-Frere (78) Chig Okonkwo (85) WR Calvin Ridley (0) QB Will Levis (8) Tony Pollard (20)

DEFENSE

RB

DE Sebastian Joseph-Day (69) T'Vondre Sweat (93) NT DT Jeffery Simmons (98) OLB Harold Landry III (58) ILB ILB Kenneth Murray Jr. (56) Jack Gibbens (50) OLB NCB Arden Key (49) Roger McCreary (21) СВ Jarvis Brownlee Jr. (29) Quandre Diggs (28) Amani Hooker (37)

SPECIALISTS

Nick Folk (6) Ryan Stonehouse (4) PR Jha'Quan Jackson (12) Julius Chestnut (36)

Chidobe Awuzie (13)

Pro Bowl

СВ

GM: Ran Carthon Head Coach: Brian Callahan

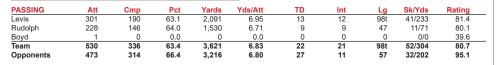
Asst. Coaches: COLT ANDERSON (special teams coordinator), NICK HOLZ (offensive coordinator), DENNARD WILSON (defensive coordinator). BRIAN BELL (assistant director of sports performance), BEN BLOOM (outside linebackers), TREVOR BROWDER (offensive assistant) FRANK BUSH (linebackers), KYLAN BUTLER (offensive assistant), BILL CALLAHAN (offensive line), PERRY CARTER (coaching assistant), STEVE DONATELL (defensive assistant), SCOTT FUCHS (assistant offensive line), BO HARDEGREE (quarterbacks), CHRIS HARRIS (defensive passing game coordinator/cornerbacks), STEVE JACKSON (secondary/ safeties), MATT JONES (offensive assistant), TOM JONES (assistant to the head coach), RANDY JORDAN (running backs), ANTHONY LEVINE SR. (assistant special teams), LORI LOCUST (defensive quality control), MARK LOVAT (assistant strength and conditioning), PAYTON McCOLLUM (assistant wide receivers), CLINTON McMILLAN (assistant defensive line/ pass rush specialist), JUSTIN OUTTEN (tight ends), HALEY ROBERTS (sports performance assistant), TRACY ROCKER (defensive Line), JOHN SHAW (assistant sports performance - speed training), LUKE STOCKER (assistant tight ends), GRANT THORNE (assistant strength and conditioning), TYKE TOLBERT (wide receivers), ZAC WOODFIN (director of sports performance).

AMERICAN FOOTBALL CONFERENCE STANDINGS

AFC EAST	W	L	T	Pct
Buffalo	13	4	0	.765
Miami	8	9	0	.471
New York Jets	5	12	0	.294
New England	4	13	0	.235
AFC NORTH	W	L	T	Pct
Baltimore	12	5	0	.706
* Pittsburgh	10	7	0	.588
Cincinnati	9	8	0	.529
Cleveland	3	14	0	.176
AFC SOUTH	W	L	T	Pct
Houston	10	7	0	.588
Indianapolis	8	9	0	.471
Jacksonville	4	13	0	.235
Tennessee	3	14	0	.176
AFC WEST	W	L	T	Pct
Kansas City	15	2	0	.882
 Los Angeles Chargers 	11	6	0	.647
* Denver	10	7	0	.588
Las Vegas	4	13	0	.235

NATIONAL FOOTBALL CONFERENCE STANDINGS

NEO EAGT	141		-	D.1
NFC EAST	W	L	Ţ	Pct
Philadelphia	14	3	0	.824
* Washington	12	5	0	.706
Dallas	7	10	0	.412
New York Giants	3	14	0	.176
NFC NORTH	w	L	T	Pct
Detroit	15	2	0	.882
* Minnesota	14	3	0	.824
* Green Bay	11	6	0	.647
Chicago	5	12	0	.294
NFC SOUTH	W	L	Т	Pct
Tampa Bay	10	7	0	.588
Atlanta	8	9	0	.471
Carolina	5	12	0	.294
New Orleans	5	12	0	.294
NFC WEST	W	L	Т	Pct
Los Angeles Rams	10	7	0	.588
Seattle	10	7	0	.588
Arizona	8	9	0	.471
San Francisco	6	11	0	.353







2023 SEASON (6-11 REGULAR SEASON) · 4TH PLACE AFC SOUTH

DATE	OPPONENT	SCORE	W/L	ATT
Sept. 10	at New Orleans	15-16	L	70.024
Sept. 17	LA. CHARGERS	27-24*	W	67,438
Sept. 24	at Cleveland	3-27	L	67,919
Oct. 1	CINCINNATI	27-3	W	68,951
Oct. 8	at Indianapolis	16-23	L	65,287
Oct. 15	BALTIMORE	16-24	L	61,011
Oct. 29	ATLANTA	28-23	W	68,008
Nov. 2	at Pittsburgh	16-20	L	65,969
Nov. 12	at Tampa Bay	6-20	L	62,725
Nov. 19	at Jacksonville	14-34	L	67,175
Nov. 26	CAROLINA	17-10	W	62,493
Dec. 3	INDIANAPOLIS	28-31*	L	65,262
Dec. 11	at Miami	28-27*	W	66,068
Dec. 17	HOUSTON	16-19	L	66,219
Dec. 24	SEATTLE	17-20	L	60,181
Dec. 31	at Houston	3-26	L	71,517
Jan. 7	JACKSONVILLE	28-20	W	63,744
* Overtime				
		TITAN	S	OPP
Total First Downs 298		8	334	

		TITA	NS		OPP
Total First Downs		:	298		334
Rushing			103		103
Passing			158		189
Penalty			37		42
3rd Down: Made/Att		71/2	212		89/231
3rd Down Pct.		3	3.5		38.5
4th Down: Made/Att		11	/20		12/21
4th Down Pct.		5	5.0		57. 1
Possession Avg.		29	:14		30:46
Total Net Yards		49	913		5697
Avg. Per Game		28	9.0		335.1
Total Plays		10	002		1096
Avg. Per Play			4.9		5.2
Net Yards Rushing		18	846		1831
Avg. Per Game		10	8.6		107.7
Total Rushes		4	144		480
Net Yards Passing		30	067		3866
Avg. Per Game		18	0.4		227.4
Sacked/Yards Lost		64/4	445		45/315
Gross Yards		3	512		4181
Att./Completions		494/	304	5	71/387
Completion Pct.		6	1.5		67.8
Had Intercepted			11		6
Punts/Average		80/5	0.1	(69/46.8
Net Punting Avg.		80/4	3.0	(69/41.5
Penalties/Yards		110/	882		98/776
Fumbles/Ball Lost		1	9/9		19/8
Touchdowns			31		33
Rushing			16		10
Passing			14		20
Returns			1		3
BY PERIODS 1	2	3	4	ОТ	PTS

DIT ENGODO					•			
Team		58	118	5	9 6	4	6	305
Opponents		62	97	8	8 11	1	9	367
SCORING	TD	RU	PA	RT	PAT	FG	S	TP
Folk	0	0	0	0	28/30	29/30	0	115
Henry	12	12	0	0			0	72
Hopkins	7	0	7	0			0	42
Westbrook-lkh	ine 3	0	3	0			0	20
Spears	3	2	1	0			0	18
Levis	1	1	0	0			0	6
Molden	1	0	0	1			0	6
Okonkwo	1	0	1	0			0	6
J. Simmons	1	0	1	0			0	6
Tannehill	1	1	0	0			0	6
Whyle	1	0	1	0			0	6
Hooker	0	0	0	0			0	2
Team	31	16	14	1	28/30	29/30	0	305
Opponents	33	10	20	3	29/30	46/47	0	367

2-Pt Conv: Westbrook-lkhine,TM 1-1, OPP 1-2

FUM/Lost: Levis 7/4, Tannehill 4/0, Garror 2/2, Moore 1/0, Philips 1/1, Spears 1/0, Stonehouse 1/1, Willis 1/1, Zentner(TM) 1/0

RUSHING	No	Yds	Avg	Lg	TD
Henry	280	1167	4.2	69	12
Spears	100	453	4.5	23	2
Tannehill	17	74	4.4	23	1
Levis	25	57	2.3	11	1
Moore	2	39	19.5	38	0
Willis	5	21	4.2	11	0
Burks	5	18	3.6	9	0
Ward	3	11	3.7	8	0
Hopkins	2	9	4.5	5	0
Okonkwo	2	6	3.0	4	0
Hooker	1	2	2.0	2	0
Zentner	1	0	0.0	0	0
Stonehouse	1	-11	-11.0	-11	0
Team	444	1846	4.2	69	16
Opponents	480	1831	3.8	56t	10

RECEIVING	No	Yds	Avg	Lg	TD
Hopkins	75	1057	14.1	61t	7
Okonkwo	54	528	9.8	39	1
Spears	52	385	7.4	48	1
Westbrook-Ikhine	28	370	13.2	33t	3
Henry	28	214	7.6	46	0
Moore	22	424	19.3	49	0
Burks	16	221	13.8	70	0
Philips	15	181	12.1	29	0
Whyle	9	94	10.4	24	1
Wesco	1	21	21.0	21	0
Kinsey	1	6	6.0	6	0
Rader	1	6	6.0	6	0
Dowell	1	3	3.0	3	0
J. Simmons	1	2	2.0	2t	1
Team	304	3512	11.6	70	14
Opponents	387	4181	10.8	59t	20
INTERCEPTIONS	No	Yds	Avg	Lg	TD
Murphy-Bunting	2	12	6.0	10	0

Opponents		387	4181	10.8	591	20
INTERCEPTIONS		No	Yds	Avg	Lg	TD
Murphy-Bunting		2	12	6.0	10	0
Molden		1	44	44.0	44t	1
McCreary		1	18	18.0	18	0
Hooker		1	10	10.0	10	0
Edmunds		1	2	2.0	2	0
Team		6	86	14.3	44t	1
Opponents		11	101	9.2	29	1
DUNTING No.	Vdo	Aven	Not	TD	In I a	В

PUNTING	No	Yds	Avg	Net	тв	In	Lg	В
Stonehouse	53	2812	53.1	43.9	10	28	74	1
Zentner	24	1,115	46.5	41.4	2	8	64	0
Folk	2	81	40.5	39.0	12	36	74	1
Team	80	4008	50.1	43.0	12	36	74	1
Opponents	69	3231	46.8	41.5	2	26	63	0

PUNT RETURNS	No	FC	Yds	Avg	Lg	TD
Garror	21	5	159	7.6	15	0
Kinsey	11	6	100	9.1	21	0
K. Jackson	6	3	48	8.0	14	0
Philips	4	0	23	5.8	12	0
Team	42	14	330	7.9	21	0
Opponents	29	19	328	11.3	70	0
KICKOFF RETUR	NS	No	Yds	Avg	Lg	TD
Spears		13	270	20.8	33	0
Moore		4	89	22.3	26	0
Philips		1	13	13.0	13	0
Team		37	792	21.4	37	0
Opponents		32	648	20.3	54	0

FIELD GOALS	1-19	20-29	30-39	40-49	50+
Folk	0/0	9/9	9/9	6/6	5/6
Team	0/0	6/6	7/8	6/8	1/2
Opponents	0/0	7/7	10/10	6/7	2/3

Bullock: (50G,27G,31G,45G,29G)(33G,41G)(44G)(53G, 35G) (27G,53G,34G)(26G,27G,38G)()(36G,36G,48G) (38G,51N,27G)() (53G)(24G,46G)(28G,23G)(45G)(33G) (53G)() OPP: (26G,33G,52G)(27G,30G,33G)(48G,52G)(21G) (43G 35G 28G)(41G 28G 23G 29G 20G 36G)(29G 49G 39G) (29G,30G)(25G,35G)(30G,25G)(50G)(23G,46G, 23G,28G) (44B,20G,31G)(23G,27G,53G,54G)(28G **OPP:** (26G,33G,52G)(27G,30G,33G)(48G,52G)(21G)

(43G,35G,28G)(41G,28G,23G,29G,20G,36G)(29G,49G, 39G) (29G,30G)(25G,35G)(30G,25G)(50G)(23G,46G, 23G,28G) (44B,20G,31G)(23G,27G,53G,54G)(28G,27G) (28G,38G,27G,51G) (44G,30G)

Autry 11.5, Landry 10.5, Key 6, J. Simmons 5.5, Edmunds LG 2.5, Edmunds TM 2.5, Al-Shaair 2, McCreary 2, Davidson 1, Gibbens 1, Gipson 1, Johnson 1, Tart 1

TM 45, OPP 64

TACKLES (Total-Assists-Solo)

Al-Shaair (163-84-79), Gibbens (92-55-37), McCreary (86-62-24), Hooker (80-65-15), Molden (72-47-25), Landry III (69-45-24), Murphy-Bunting (57-42-15), Autry (50-30-20), Byard (47-30-17), Fulton (46-37-9), Simmons (44-30-14), Wallace (42-33-9), Avery (31-27-4), Key (30-17-13), Johnson (24-11-13), Garror (22-19-3), Peko (22-12-10), Tart (21-15-6), Rice (17-8-9), Weaver (16-8-8), Edmunds (15-12-3), Reese IV (15-8-7), Davidson (10-6-4), Jones (8-0-8), McLendon (8-3-5), Brown (7-5-2), Co-วยาที่ (พ.พ.ศ.), พิศเซล (พ.พ.ศ.), เพณะยเสดา (ช-3-5), Brown (7-5-2), Cobum (7-2-5), Gipson (6-1-5), Wallow (6-5-1), Bohanna (4-2-2), Blacklock (2-1-1), Campbell (2-1-1), Carter (2-1-1), Jackson (1-0-1), Vildor (1-1-0)

Team Totals: 1,127-723-404

USUAL STARTING LINEUP

OFFENSE

Nick Westbrook-Ikhine (15) WR Trevon Wesco (88) Andre Dillard (71) LT Peter Skoronski (77) Aaron Brewer (55) RG

Daniel Brunskill (60)
Dillon Radunz (75)/Chris Hubbard (66) RT TF

Chig Okonkwo (85) DeAndre Hopkins (10) WR

ΩR Will Levis (8)/Ryan Tannehill (17) Derrick Henry (22)

Denico Autry (96) DE Teair Tart (93) Jeffery Simmons (98) Harold Landry III (58) Azeez Al-Shaair (2) DT OLB ILB Jack Gibbens (50) Arden Key (49) ILB OLB CB Roger McCreary (21) Sean Murphy-Bunting (0) СВ Elijah Molden (24) Amani Hooker (37) CB Kristian Fulton (26)

SPECIALISTS

Nick Folk (6) Rvan Stonehouse (4) PR Mason Kinsey (12) KR Tyjae Spears (32)

Pro Bowl

GM: Ran Carthon Head Coach: Mike Vrabel

Asst. Coaches: CRAIG AUKERMAN (special teams coord. 12 games) SHANE BOWEN (def. coord.), TIM KELLY (off. coord.), BRIAN BELL (asst. dir. of sports performance), SCOTT BOOKER (safeties), KYLAN BUTLER (off. asst.), RYAN CROW (outside linebackers), TONY DEWS (tight ends), JUSTIN HAMILTON (def. quality control), CHRIS HARRIS (def. pass game coord./cornerbacks), JASON HOUGHTALING (off. line), MATT JONES (off. line asst.), BOBBY KING (inside linebackers), ZAK KUHR (inside linebackers asst.), ANTHONY LEVINE (special teams asst.), LORI LOCUST (def. quality control), CHARLES LONDON (pass game coord./ quarterbacks), CLINTON McMILLAN (def. line asst.), ROB MOORE (wide receivers), PAT O'HARA (passing game analyst), JUSTIN OUTTEN (run game coord./running backs), FRANK PIRAINO (dir. of sports performance), TOM QUINN (special teams asst.), HALEY ROBERTS (sports performance asst.), TYLER ROUSE (sports performance asst.), LUKE STOCKER (off. asst.), JOHN STREICHER (dir. of football admin.), MIKE SULLIVAN (asst. off. line), TERRELL WILLIAMS (asst. head coach - def./def. line).

AMERICAN FOOTBALL CONFERENCE STANDINGS

AFC EAST	W	L	T	Pct
Buffalo	11	6	0	.647
* Miami	11	6	0	.647
New York Jets	7	10	0	.412
New England	4	13	0	.235
AFC NORTH	W	L	T	Pct
Baltimore	13	4	0	.765
* Cleveland	11	6	0	.647
* Pittsburgh	10	7	0	.588
Cincinnati	9	8	0	.529
AFC SOUTH	W	L	T	Pct
Houston	10	7	0	.588
Jacksonville	9	8	0	.529
Indianapolis	9	8	0	.529
Tennessee	6	11	0	.353
AFC WEST	W	L	T	Pct
Kansas City	11	6	0	.647
Las Vegas	8	9	0	.471
Denver	8	9	0	.471
Los Angeles Chargers	5	12	0	.294

NFC EAST	w	L	т	Pct
Dallas	12	5	0	.706
* Philadelphia	11	6	0	.647
New York Giants	6	11	0	.353
Washington	4	13	0	.235
NFC NORTH	W	L	Т	Pct
Detroit	12	5	0	.706
* Green Bay	9	8	0	.529
Minnesota	7	10	0	.412
Chicago	7	10	0	.412
NFC SOUTH	W	L	T	Pct
Tampa Bay	9	8	0	.529
New Orleans	9	8	0	.529
Atlanta	7	10	0	.412
Carolina	2	15	0	.118
NFC WEST	W	L	Т	Pct
San Francisco	12	5	0	.706
 Los Angeles Rams 	10	7	0	.588
Seattle	9	8	0	.529
Arizona	4	13	0	.235
 Wild Card for Playoffs 				







2022 SEASON (7-10 REGULAR SEASON) · 2ND PLACE AFC SOUTH

DATE OF	PUNENT		SCURE	- 44	/L		ALL
Sept. 11 N.	Y. GIANTS	3	20-2	l	L	67	7,805
Sept. 19 at	Buffalo		7-4	l	L	70	,683
Sept. 25 LA	S VEGAS		24-22	2	W	68	3,649
Oct. 2 at	Indianapo	lis	24-17	7	W	65	5,781
Oct. 9 at	Washingto	on	21-17	7	W	51	,836
Oct. 23 IN	DIANAPO	LIS	19-10)	W		
Oct. 30 at	Houston		17-10)	W	68	3,467
Nov. 6 at	Kansas C	ity	17-20* L		L	73	3,475
Nov. 13 DE	NVER		17-10)	W	69	,240
Nov. 17 at	Green Ba	V	27-17	7	W	77	,506
Nov. 27 CI	NCINNAT		16-20)	L	69	,441
Dec. 4 at	Philadelph	nia	10-3	5	L	69	,879
Dec. 11 JA	CKSONV	ILLE	22-36	3	L	68	3,409
Dec. 18 at	L.A. Charg	gers	14-17	7	L	70	,240
Dec. 24 HC	DUSTON	-	14-19	9	L	66	6,634
Dec. 29 DA	LLAS		13-27	7	L	69	,292
	Jacksonvi	lle	16-20)	L		0,050
* Overtime							
0.1010			TIT	ANS			OPP
Total First Dowr	ıs			277			339
Rushing				104			93
Passing				153			215
Penalty				20			31
3rd Down: N	lade/Att		80	/219		77	7/225
3rd Down Po	ct.			36.5			34.2
4th Down: N	lade/Att		9/17			1	9/26
4th Down Po	ct.					73.1	
Possession Avg			2	9:16		3	0:44
Total Net Yards				5045			5978
Avg. Per Ga	me		2	96.8		3	351.6
Total Plays				992			1100
Avg. Per Pla	y			5.1			5.4
Net Yards Rushi	ng		:	2131			1307
Avg. Per Ga	me		1	25.4			76.9
Total Rushe	3			487			390
Net Yards Passi	ng		:	2914			4671
Avg. Per Ga	me		1	71.4		2	274.8
Sacked/Yard	ls Lost		49	/313		39	9/264
Gross Yards			:	3227			4935
Att./Complet	ions		456	/285		671	/439
Completion				62.5			65.4
Had Interce				11			14
Punts/Average			90	53.1		84	/45.1
Net Punting	Ava.			44.0			/40.5
Penalties/Yards	9 .			/956		115	/836
Fumbles/Ball Lo	st		2	3/12			19/6
Touchdowns				34			41
Rushina				16			9
Passing				16			29
Returns				2			3
BY PERIODS	1	2	3	4	ОТ		PTS
Team	83	121	57	37	0		298
Opponents	57	103	105	91	3		359
ecopino :	. D.				_		TD

OPPONENT

SCORE

DATE

Opponents		57	103	10	5 9	1	3	359
						-	-	
SCORING	TD	RU	PA	RT	PAT	FG	S	TP
Bullock	0	0	0	0	28/28	17/20	0	79
Henry	13	13	0	0			0	78
Hilliard	4	0	4	0			0	24
Okonkwo	3	0	3	0			0	20
Westbrook-Ikhine	3	0	3	0			0	18
Burks	2	0	1	1			0	12
Hooper	2	0	2	0			0	12
Tannehill	2	2	0	0			0	12
Woods	2	0	2	0			0	12
Shudak	0	0	0	0	1/1	3/4	0	10
Adams	1	0	0	1			0	6
Swaim	1	0	1	0			0	6
Willis	1	1	0	0			0	6
Lambo	0	0	0	0	3/4	0/0	0	3
Team	34	16	16	2	32/33	20/24	0	298
Opponents	41	9	29	3	32/34	25/27	0	359

2-Pt Conversions: Okonkwo, TM 1-1, OPP 3-7

FUM/Lost: Henry 6/3, Dobbs 4/2, Tannehill 3/2, Willis 3/2, Philips 2/2, Board 1/0, Hooker 1/0, Kinsey 1/0, Thompson 1/0, Woods 1/1

RUSHING	No	Yds	Avg	Lg	TD
Henry	349	1538	4.4	56	13
Hilliard	22	145	6.6	30	0
Willis	27	123	4.6	17	1
Tannehill	34	98	2.9	17	2
Haskins	25	93	3.7	12	0
Burks	4	47	11.8	20	0
Dobbs	8	44	5.5	11	0
Ward	5	25	5.0	12	0
Chestnut	9	12	1.3	5	0
McMath	1	4	4.0	4	0
Okonkwo	3	2	0.7	6	0
Team	487	2131	4.4	56	16
Opponents	390	1307	3.4	68	9

RECEIVING	No	Yds	Avg	Lg	TD
Woods	53	527	9.9	41	2
Hooper	41	444	10.8	24	2
Burks	33	444	13.5	51	1
Henry	33	398	12.1	69	0
Okonkwo	32	450	14.1	48	3
Westbrook-Ikhine	25	397	15.9	63t	3
Hilliard	21	177	8.4	31	4
Swaim	12	58	4.8	13	1
Haskins	11	57	5.2	10	0
Philips	8	78	9.8	21	0
Conley	4	46	11.5	27	0
Hollister	3	54	18.0	27	0
Chestnut	3	41	13.7	33	0
McMath	2	40	20.0	39	0
Ward	2	7	3.5	4	0
Board	1	6	6.0	6	0
Kinsey	1	3	3.0	3	0
Team	285	3227	11.3	69	16
Opponents	439	4935	11.2	75t	29
INTERCEPTIONS	No	Yds	Avg	Lg	TD
Byard	4	57	14.3	28	0
Long	2	4	2.0	4	0
Adams	- 1	76	76.0	76+	- 1

INTERCEPTIONS	No	Yds	Avg	Lg	TD
Byard	4	57	14.3	28	0
Long	2	4	2.0	4	0
Adams	1	76	76.0	76t	1
Gibbens	1	7	7.0	7	0
McCreary	1	4	4.0	4	0
Mitchell	1	1	1.0	1	0
Fulton	1	0	0.0	0	0
Hooker	1	0	0.0	0	0
Kalu	1	0	0.0	0	0
Tart	1	0	0.0	0	0
Team	14	149	10.6	76t	1
Opponents	11	179	16.3	43t	1

PUNTING	No	Yds	Avg	Net	тв	In	Lg	В
Stonehouse	90	4779	53.1	44.0	9	30	74	0
Team	90	4779	53.1	44.0	9	30	74	0
Opponents	84	3789	45.1	40.5	4	32	69	0

PUNT RETURNS	No	FC	Yds	Avg	Lg	TD
Board	14	5	147	10.5	19	0
Woods	11	14	90	8.2	21	0
Philips	5	2	62	12.4	46	0
Hilliard	2	0	4	2.0	4	0
Kinsey	2	3	0	0.0	0	0
Hooker	1	0	0	0.0	0	0
Thompson	1	0	0	0.0	0	0
Team	36	24	303	8.4	46	0
Opponents	59	11	636	10.8	27	0

KICKOFF RETURNS	No	Yds	Avg	Lg	TD
Haskins	19	414	21.8	37	0
Chestnut	10	215	21.5	33	0
Board	4	82	20.5	22	0
Cannon	2	33	16.5	19	0
Hilliard	1	23	23.0	23	0
Ward	1	25	25.0	25	0
Team	37	792	21.4	37	0
Opponents	32	648	20.3	54	0

Opponents	02	040	20.0	04	٠
FIELD GOALS	1-19	20-29	30-39	40-49	50+
Bullock	0/0	5/5	5/5	6/8	1/2
Shudak	0/0	1/1	2/3	0/0	0/0
Team	0/0	6/6	7/8	6/8	1/2
Opponents	0/0	7/7	10/10	6/7	2/3

Bullock: (46G,23G,47N) () (48G) (44G) () (27G,28G,38G,48G) (48N,29G) (44G) (35G) () () (36G) () (51N) () (37G,29G) (51G,39G,41G)

Shudak: () () () () () () () () () () () (33G,35N,24G,38G) () () () () () () OPP: () (49G,37G) (21G,32G,35G) (27G,51N) (50G) (50G) (43G) (23G,47N,28G) (39G) (39G) (47G,38G) () (37G,43G,33G) (43G) (25G,22G) (36G,45G) (26G,36G)

Autry 8, Simmons 7.5, Walker 7, Weaver 5.5, Dupree 4, Edwards 3, Tart 1.5, Cole 1, N. Jones 1, Okuayinonu 0.5

TM 39, OPP 49

TACKLES (Total-Assists-Solo)

Byard (106-69-37), Long Jr. (86-52-34), McCreary (85-70-15), Rice (63-36-27), Adams (60-42-18), Simmons (53-25-28), Cole (51-34-17), Fulton (48-35-13), Hooker (46-39-7), Mitchell (39-31-8), Kalu (38-20-18), Tart (34-20-14), Walker (32-23-9), Weaver (27-18-9), Autry (27-17-10), Gibbens (27-16-11), Avery (23-20-3), Cunningham (23-14-9), Strong (23-14-9), Dupree (18-14-4), Edwards Jr. (17-11-6), Schobert (16-12-4), Jones, N. (16-6-10), Mabin (13-10-3), Okuayinonu (11-3-8), Farley (10-9-1), Johnson Jr. (9-7-2), Reid (5-5-0), Amadi (5-4-1), Molden (5-4-1), Basham (5-1-4), Adeniyi (3-2-1), Jones, J. (2-2-0), Murchison (2-1-1), Tuszka (2-1-1), Jackson (1-1-0), Ray (1-1-0) Team Totals: 1,031-688-343

PASSING	Att	Cmp	Pct	Yards	Yds/Att	TD	Int	Lg	Sk/Yds	Rating
Tannehill	325	212	65.2	2536	7.80	13	6	69	33/238	94.6
Dobbs	68	40	58.8	411	6.04	2	2	39	6/26	73.8
Willis	61	31	50.8	276	4.52	0	3	48	10/49	42.8
Henry	2	2	100.0	4	2.00	1	0	3t	0/0	118.8
Team	456	285	62.5	3227	7.08	16	11	69	49/313	85.3
Opponents	671	439	65.4	4935	7.35	29	14	75t	39/264	93.0

USUAL STARTING LINEUP

OFFENSE WR

Treylon Burks (16) TE Austin Hooper (81) Dennis Daley (71) Aaron Brewer (55) ĹĠ Ben Jones (60) Nate Davis (64) Nicholas Petit-Frere (78) RT Chig Okonkwo (85) WR Robert Woods (2) Ryan Tannehill (17)

Derrick Henry (22)

DEFENSE

RB

DeMarcus Walker (95) Teair Tart (93) NT DT Jeffery Simmons (98) OLB Bud Dupree (48) ILB ILB David Long Jr. (51) Zach Cunningham (41) OLB Denico Autry (96) Roger McCreary (21) CB Kevin Byard (31) Amani Hooker (37) Kristian Fulton (26) CB

SPECIALISTS

Randy Bullock (14) Ryan Stonehouse (4) Robert Woods (2) Julius Chestnut (36)

Pro Bowl All-Pro

GM: Jon Robinson (first 12 games); Interim GM: Ryan Cowden (last 5

games); Head Coach: Mike Vrabel Asst. Coaches: SHANE BOWEN (def. coordinator), TODD DOWNING (off. coordinator), CRAIG AUKERMAN (ST), BRIAN BELL (sports performance coordinator), CHASE BLACKBURN (assist. ST), SCOTT BOOKER (safeties), KYLAN BUTLER (off. assistant); KEITH CARTER (OL), RYAN (Satistary), N. Law Buller, (ii). Assissatin), Relit H. CANTER (UC), N. NAN CROW (OLB), TONY DEWS (RB), ERIK FRAZIER (off. skill assist.), JASON HOUGHTALING (OL assist.), TIM KELLY (passing game coord.), BOBBY KING (ILB), ZAK KUHR (ILB assist.), CLINTON McMILLAN (DL assist.); ANTHONY MIDGET (secondary), ROB MOORE (WR), PAT O'HARA (QB), FRANK PIRAINO (director of sports performance), TYLER ROUSE (sports performance assist.), JIM SCHWARTZ (senior def. assist.), LUKE STECKEL (TE), JOHN STREICHER (coord. of football development), MIKE SULLIVAN (assist. OL), TERRELL WILLIAMS (DL)

AMERICAN FOOTBALL CONFERENCE STANDINGS

AFC EAST	W	L	T	Pct
Buffalo	13	3	0	.813
* Miami	9	8	0	.529
New England	8	9	0	.471
New York Jets	7	10	0	.412
AFC NORTH	W	L	T	Pct
Cincinnati	12	4	0	.750
* Baltimore	10	7	0	.588
Pittsburgh	9	8	0	.529
Cleveland	7	10	0	.412
AFC SOUTH	W	L	T	Pct
Jacksonville	9	8	0	.529
Tennessee	7	10	0	.412
Indianapolis	4	12	1	.265
Houston	3	13	1	.206
AFC WEST	W	L	T	Pct
Kansas City	14	3	0	.824
 Los Angeles Chargers 	10	7	0	.588
Las Vegas	6	11	0	.353
Denver	_	12	0	204

NATIONAL FOOTBALL CONFERENCE STANDINGS





2021 SEASON (12-5 REGULAR SEASON, O-1 PLAYOFFS) • IST PLACE AFC SOUTH

DATE	OPPONENT	SCORE	W/L	ATT
Sept. 12	ARIZONA	13-38	L	67,216
Sept. 19	at Seattle	33-30*	W	68,585
Sept. 26	INDIANAPOLIS	25-16	W	67,914
Oct. 3	at N.Y. Jets	24-27*	L	70,232
Oct. 10	at Jacksonville	37-19	W	58,282
Oct. 18	BUFFALO	34-31	W	69,419
Oct. 24	KANSAS CITY	27-3	W	69,484
Oct. 31	at Indianapolis	34-31*	W	59,175
Nov. 7	at L.A. Rams	28-16	W	71,785
Nov. 14	NEW ORLEANS	23-21	W	69,414
Nov. 21	HOUSTON	13-22	L	67,395
Nov. 28	at New England	13-36	L	65,878
Dec. 12	JACKSONVILLE	20-0	W	67,808
Dec. 19	at Pittsburgh	13-19	L	59,521
Dec. 23	SAN FRANCISCO	20-17	W	69,361
Jan. 2	MIAMI	34-3	W	69,091
Jan. 9	at Houston	28-25	W	66,722
Jan. 22	Cincinnati	16-19	L	69,242
* Overtime				
		TITAN	S	OPP
Total First D	owns	36	2	331

Overtime		
	TITANS	OPP
Total First Downs	362	331
Rushing	134	90
Passing	194	204
Penalty	34	37
3rd Down: Made/Att	103/236	77/210
3rd Down Pct.	43.6	36.7
4th Down: Made/Att	15/24	14/24
4th Down Pct.	62.5	58.3
Possession Avg.	32:40	27:20
Total Net Yards	5,822	5,607
Avg. Per Game	342.5	329.8
Total Plays	1133	1039
Avg. Per Play	5.1	5.4
Net Yards Rushing	2,404	1,438
Avg. Per Game	141.4	84.6
Total Rushes	551	368
Net Yards Passing	3,418	4,169
Avg. Per Game	201.1	245.2
Sacked/Yards Lost	47/327	43/316
Gross Yards	3745	4485
Att./Completions	535/359	628/395
Completion Pct.	67.1	62.9
Had Intercepted	14	16
Punts/Average	58/44.3	67/44.6
Net Punting Avg.	58/39.8	67/38.7
Penalties/Yards	103/973	118/1,070
Fumbles/Ball Lost	25/11	21/6
Touchdowns	49	38
Rushing	23	14
Passing	22	24
Returns	4	0

BY PERIODS		1	2		3	4 (T	PTS
Team		61	167	6	5 12	0	6	419
Opponents		56	112	8	4 9	9	3	354
SCORING	TD	RU	PA	RT	PAT	FG	S	TP
Bullock	0	0	0	0	42/45	26/31	0	120
Henry	10	10	0	0			0	62
Tannehill	7	7	0	0			0	42
A.J. Brown	5	0	5	0			0	30
Westbrook-Ikhine	4	0	4	0			0	24
Pruitt	3	0	3	0			0	20
Firkser	3	0	2	1			0	18
Foreman	3	3	0	0			0	18
Swaim	3	0	3	0			0	18
Byard	2	0	0	2			0	12
Hilliard	2	2	0	0			0	12
Batson	1	0	1	0			0	6
Fitzpatrick	1	0	1	0			0	6
Ju. Jones	1	0	1	0			0	6
McNichols	1	0	1	0			0	6
Molden	1	0	0	1			0	6
Peterson	1	1	0	0			0	6
Rogers	1	0	1	0			0	6
Badgley	0	0	0	0	1/2	0/1	0	1
Team	49	23	22	4	43/47	26/32	0	419
Opponents	38	14	24	0	29/34	31/38	0	354

2-Pt Conversions: Henry, Pruitt, TM 2-2; OP 2-4 FUM/Lost: Tannehill 10/4, Rogers 4/1, Firkser 2/1, Foreman 2/1, Hilliard 2/1, Blasingame 1/1, Brewer 1/0, Henry 1/0, McMath 1/1, Westbrook-Ikhine 1/1

RUSHING	No	Yds	Avg	Lg	TD
Henry	219	937	4.3	76t	10
Foreman	133	566	4.3	35	3
Hilliard	56	350	6.3	68t	2
Tannehill	55	270	4.9	28	7
McNichols	41	156	3.8	14	0
Peterson	27	82	3.0	16	1
Batson	2	15	7.5	11	0

A.J. Brown			2	10	5.0	7
Rogers			1	9	9.0	9
D. Evans			2	7	3.5	5
Blasingame			3	6	2.0	3
Sargent			2	4	2.0	2
M. Johnson			2	-2	-1.0	5
Woodside			6	-6	-1.0	-1
Team Opponents			551 368	2,404 1,438	4.4 3.9	76t 58
RECEIVING			No	Yds	Avg	Lg
A.J. Brown			63	869	13.8	57t
Westbrook-Ik	hine		38	476	12.5	46
Firkser			34	291	8.6	24
Ju. Jones			31	434	14.0	51
Swaim			31	210	6.8	26
Rogers			30	301	10.0	39
McNichols			28	240	8.6	27
Hilliard			19	87	4.6	28
Henry			18 14	154 145	8.6	16 22
Pruitt Reynolds			10	90	10.4 9.0	12
M. Johnson			9	160	17.8	50
Foreman			9	123	13.7	39
Fitzpatrick			5	49	9.8	18t
Hollister			4	33	8.3	14
Peterson			4	8	2.0	5
Hudson			3	31	10.3	14
Batson			2	15	7.5	13
D. Evans			2	11	5.5	6
McMath			2	8	4.0	9
Blasingame			2	4	2.0	5
Hooker			1	6	6.0	6
Team			359	3,745	10.4	57t
Opponents			395	4,485	11.4	68t
INTERCEPTI	ONS		No	Yds	Avg	Lg
Byard			5	66	13.2	24t
Fulton			2	13	6.5	13
Long			2	6 1	3.0	6 1
R. Evans Hooker			1	21	0.5 21.0	21
Skrine			1	17	17.0	17
J. Brown			1	2	2.0	2
Molden			1	2	2.0	2t
Jenkins			i	0	0.0	0
Team			16	128	8.0	24t
Opponents			14	252	18.0	82
PUNTING	No	Yds	A۱		ТВ	In
Kern	47	2,105	44		1	18
Townsend	11	465	42		1_	2
Team	58	2,570	44		2	20
Opponents	67	2,986	44	.6 38.7	5	27
PUNT RETUR	RNS	No	FC	Yds	Avg	Lg
Rogers		30	20	293	9.8	55
Kinsey		0	1	0		
Team		30	21	292	9.8	55

Opponents	67	2,986	44.6	38.7	5	27	66 0
PUNT RETURN	IS	No	FC	Yds	Avg	Lg	TD
Rogers		30	20	293	9.8	55	0
Kinsey		0	1	0			0
Team		30	21	292	9.8	55	0
Opponents		22	16	223	10.1	18	0
KICKOFF RET	URN	S	No	Yds	Avg	Lg	TD
Rogers			14	282	20.1	37	0
M. Johnson			9	179	19.9	31	0
Hilliard			8	177	22.1	26	0
Batson			5	80	16.0	20	0
McNichols			2	31	15.5	16	0
Blasingame			1	12	12.0	12	0
D. Evans			1	17	17.0	17	0
Team			40	778	19.5	37	0
Opponents			40	812	20.3	37	0
FIELD GOALS			1-19	20-29	30-39	40-49	50+
Bullock			0/0	5/5	12/12	8/13	1/1
Badgley			0/0	0/0	0/0	0/1	0/0
Team			0/0	5/5	12/12	8/14	1/1
Opponents			0/0	12/12	9/9	7/8	3/9

Bullock: () (33G.30G.24G.44N.36G) (32G) (44G.46G.36G.49N) (34G) (43G,38G) (34G,51G) (46G,44G) () (28G,36G,36G) () (44N) (47N,44G,29G) (26G,32G) (38G,44G) (23G,44G) (42N) TM: (46N) (33G,30G,24G,44N,36G) (32G) (44G,46G,36G,49N) (34G) (43G,38G) (34G,51G) (46G,44G) () (28G,36G, 36G) () (44N) (47N,44G,29G) (26G,32G) (38G,44G) (23G, 44G) (42N) **OPP:** (34G,43N) (31G) (43G,28G,24G,51N) (27G,22G) (53N) (24G,28G,52G) (42G,57N) (34G) (34G,22G,54G) (20G) (43G,24G,37G) (22G,37G,44G,53N,28G,52G) () (36G,56N,28G,46G,48G) (48G)(39G,53N) (31G)

SACKS
Landry 12, Autry 9, Simmons 8.5, Dupree 3, Adeniyi 2.5, N. Jones 2.5, Peko 2, Roberson 1.5, Byard 1, (group) 1

TM	43,	OPP	47

PASSING	Att	Cmp	Pct	Yards	Yds/Att	TD	Int	Lg	Sk/Yds	Rating
Tannehill	531	357	67.2	3,734	7.03	21	14	57t	47/327	89.6
A.J. Brown	2	0	0.0	0	0.00	0	0		0/0	39.6
M. Farley	1	1	100.0	6	6.00	0	0	6	0/0	91.7
Henry	1	1	100.0	5	5.00	1	0	5t	0/0	127.1
Team	535	359	67.1	3,745	7.00	22	14	57t	47/327	90.0
Opponents	628	395	62.9	4,485	7.14	24	16	68t	43/316	86.4

0

0

14

TD

2

0

0 3 0

0

Ω

0

0

22

TD

0

Ω

Ω 0

0

TACKLES (Total-Assists-Solo)

Byard (88-57-31), Landry (75-52-23), Long (75-46-29), Hooker (62-38-24), Molden (60-42-18), R. Evans (57-35-22), Jenkins (55-39-16), J. Brown (55-36-19), Simmons (54-42-12), Fulton (40-30-10), Cruikshank (38-27-11), Jackson (33-28-5), Autry (32-25-7), Rice (30-15-15), N. Jones (29-18-11), Cunningham (25-18-7), Dupree (17-13-4), Skrine (17-11-6), Tart (16-10-6), Adeniyi (11-8-3), Mabin (10-9-1), Peko (10-7-3), Roberson (10-6-4), Murchison (8-4-4), C. Jones (6-5-1), Simon (6-4-2), Cole (6-2-4), M. Farley (5-4-1), C. Farley (4-4-0), Borders (4-3-1), Dzubnar (4-1-3), McDougald (3-3-0), Strong (3-1-2), Ankou (3-3-0), Weaver (2-0-2), Bledsoe (1-1-0), A.J. Brown (1-1-0), Jo. Jones (1-0-1)

Team Totals: 954-642-312

USUAL STARTING LINEUP

OFFE	NOE
WR	A.J. Brown (11)
TE	Geoff Swaim (87)
LT	Taylor Lewan (77)
LG	Rodger Saffold III (76)
С	Ben Jones (60)
RG	Nate Davis (64)
RT	David Quessenberry (72)
WR	Nick Westbrook-Ikhine (15)
WR	Julio Jones (2)
QB	Ryan Tannehill (17)
RB	Derrick Henry (22)

DEFENSE

DE	Denico Autry (96)
NT	Teair Tart (93)
DT	Jeffery Simmons (98)
OLB	Bud Dupree (48)
ILB	David Long Jr. (51)
ILB	Rashaan Evans (54)
OLB	Harold Landry III (58)
CB	Jackrabbit Jenkins (20)
SS	Amani Hooker (36)
FS	Kevin Byard (31)
СВ	Kristian Fulton (26)

0	MALIOTO
K	Randy Bullock (14)
Р	Brett Kern (6)
PR	Chester Rogers (80)
KR	Chester Rogers (80)

Pro Bowl All-Pro

GM: Jon Robinson; Head Coach: Mike Vrabel

Asst. Coaches: Shane Bowen (def. coordinator), Todd Downing (off. coordinator), Craig Aukerman (ST), Brian Bell (strength and conditioning assist.), Scott Booker (safeties), Keith Carter (OL), Ryan Crow (OLB), Tony Dews (RB), Matt Edwards (assist. ST), Erik Frazier (off. skill assist.), Mondray Gee (strength and conditioning assist.), Jim Haslett (ILB), Jason Houghtaling (assist. OL), Zak Kuhr (assist. ILB), Anthony Midget (secondary), Rob Moore (WR), Pat O'Hara (QB), Frank Piraino (strength and conditioning), Jim Schwartz (senior def. assist), Luke Steckel (TE), John Streicher (coordinator of football development), Mike Sullivan (assist, OL), Kenechi Udeze (assist. DL), Terrell Williams (DL)

AMERICAN FOOTBALL CONFERENCE STANDINGS

AFC EAST	w	L	Т	Pct
Buffalo	11	6	0	.647
* New England	10	7	0	.588
Miami	9	8	0	.529
New York Jets	4	13	0	.235
AFC NORTH	W	L	Т	Pct
Cincinnati	10	7	0	.588
* Pittsburgh	9	7	1	.559
Cleveland	8	9	0	.471
Baltimore	8	9	0	.471
AFC SOUTH	W	L	Т	Pct
Tennessee	12	5	0	.706
Indianapolis	9	8	0	.529
Houston	4	13	0	.235
Jacksonville	3	14	0	.176
AFC WEST	W	L	Т	Pct
Kansas City	12	5	0	.706
* Las Vegas	10	7	0	.588
Los Angeles Chargers	9	8	0	.529
Denver	7	10	0	112

NATIONAL FOOTBALL CONFERENCE STANDINGS

NFC EAST	W	L	Т	Pct
Dallas	12	5	0	.706
* Philadelphia	9	8	0	.529
Washington	7	10	0	.412
New York Giants	4	13	0	.235
NFC NORTH	w	L	Т	Pct
Green Bay	13	4	0	.765
Minnesota	8	9	0	.471
Chicago	6	11	0	.353
Detroit	3	13	1	.206
NFC SOUTH	w	L	Т	Pct
Tampa Bay	13	4	0	.765
New Orleans	9	8	0	.529
Atlanta	7	10	0	.412
Carolina	5	12	0	.294
NFC WEST	w	L	Т	Pct
Los Angeles Rams	12	5	0	.706
* Arizona	11	6	0	.647
 * San Francisco 	10	7	0	.588
Seattle	7	10	0	.412





2020 SEASON (II-5 REGULAR SEASON, O-1 PLAYOFFS) · IST PLACE AFC SOUTH

DATE	OPPONENT	SCORE	W/L	ATT
Sept. 14	at Denver	16-14	W	
Sept. 20	Jacksonville	33-30	W	
Sept. 27	at Minnesota	31-30	W	
Oct. 13	Buffalo	42-16	W	8,403
Oct. 18	Houston	42-36*	W	10,166
Oct. 25	Pittsburgh	24-27	L	10,355
Nov. 1	at Cincinnati	20-31	L	9,712
Nov. 8	Chicago	24-17	W	13,871
Nov. 12	Indianapolis	17-34	L	13,949
Nov. 22	at Baltimore	30-24*	W	
Nov. 29	at Indianapolis	45-26	W	12,464
Dec. 6	Cleveland	35-41	L	13,986
Dec. 13	at Jacksonville	31-10	W	15,896
Dec. 20	Detroit	46-25	W	13,797
Dec. 27	at Green Bay	14-40	L	
Jan. 3	at Houston	41-38	W	12,504
Jan. 10	Baltimore	13-20	L	14,029
* Overtime				
		TITANS	OPP	
Total First D	owns	ns 381		391

0.01	TITANS	OPP
Total First Downs	381	391
Rushing	142	113
Passing	203	247
Penalty	36	31
3rd Down: Made/Att	84/182	111/214
3rd Down Pct.	46.2	51.9
4th Down: Made/Att	10/16	15/26
4th Down Pct.	62.5	57.7
Possession Avg.	28:28	31:32
Total Net Yards	6343	6372
Avg. Per Game	396.4	398.3
Total Plays	1031	1076
Avg. Per Play	6.2	5.9
Net Yards Rushing	2690	1933
Avg. Per Game	168.1	120.8
Total Rushes	521	427
Net Yards Passing	3653	4439
Avg. Per Game	228.3	277.4
Sacked/Yards Lost	25/173	19/154
Gross Yards	3826	4593
Att./Completions	485/316	630/423
Completion Pct.	65.2	67.1
Had Intercepted	7	15
Punts/Average	50/45.1	45/47.7
Net Punting Avg.	50/40.1	45/41.8
Penalties/Yards	86/783	103/840
Fumbles/Ball Lost	15/5	21/8
Touchdowns	62	55
Rushing	26	18
Passing	33	36
Returns	3	1

BY PERIODS Team Opponents		96 77	144 143	10			2	PTS 491 439
SCORING	TD	RU	PA	RT	PAT	FG	S	TP
Henry	17	17	0	0			0	104
Gostkowski	0	0	0	0	46/48	18/26	0	100
A. Brown	12	0	11	1			0	72
J. Smith	9	1	8	0			0	54
Sloman	0	0	0	0	5/5	2/2	0	11
Tannehill	7	7	0	0			0	46
C. Davis	5	0	5	0			0	30
Pruitt	3	0	2	1			0	18
Humphries	2	0	2	0			0	12
Batson	1	0	1	0			0	6
D. Evans	1	0	1	0			0	6
Firkser	1	0	1	0			0	6
Foreman	1	0	1	0			0	6
King	1	0	0	1			0	6
McNichols	1	1	0	0			0	6
Swaim	1	0	1	0			0	6
Westbrook-lkh	ine 0	0	0	0			0	2
Team Opponents	62 55	26 18	33 36	3 1	51/53 42/47	20/28 21/23	0 1	491 439

2-Pt Conversions: Tannehill 2, Henry, Westbrook-Ikhine, TM 4-7,

FUM/Lost: Tannehill 6/1, Henry 3/2, A. Brown 2/1, Batson 1/0, Brinkley 1/0, C. Davis 1/1, Douglas 1/0

RUSHING	No	Yds	Avg	Lg	TD
Henry	378	2027	5.4	94t	17
Tannehill	43	266	6.2	45t	7
McNichols	47	204	4.3	20	1
Foreman	22	95	4.3	15	0
D. Evans	14	54	3.9	9	0
Batson	4	20	5.0	11	0
Woodside	7	10	1.4	18	0
Perry	2	9	4.5	6	0
Hooker	1	4	4.0	4	0
J. Smith	2	4	2.0	3	1
Humphries	0	0			0

Raymond			1	-3	-3.0	-3	3	0
Team				2690	5.2	94		26
Opponents			427	1933	4.5	59	9	18
RECEIVING			No	Yds	Avg	Lç		TD
A. Brown			70	1075	15.4	73		11
C. Davis			65	984	15.1	75		5
J. Smith			41	448	10.9	63		8
Firkser			39	387	9.9	45		1
Humphries			23	228	9.9	23		2
Henry			19	114	6.0	53		0
Batson			12	100	8.3	18		1
McNichols			12	55	4.6	9		0
Raymond			9	187	20.8	61		0
Swaim			9	83	9.2	16		1
Pruitt			5	49	9.8	22	-	2
Blasingame			4	39	9.8	16		0
Westbrook-Ikhi	ne		3	33	11.0	19		0
D. Evans			2	27	13.5	24		1
Hollister			1	12	12.0	12		0
Foreman			1	5	5.0	5		1
Tannehill			1	0	0.0	(0
Team				3826	12.1	75		33
Opponents			423	4593	10.9	75	t	36
INTERCEPTIO	NS		No	Yds	Avg	Lg	1	TD
Butler			4	111	27.8	68		0
Hooker			4	11	2.8	6		0
Fulton			1	44	44.0	44		0
Cruikshank			1	13	13.0	13		0
Joseph			1	5	5.0			0
Borders			1	0	0.0	Č		0
J. Brown			1	0	0.0	Ò		0
Byard			1	0	0.0	Ò		0
Landry			1	0	0.0	(0
T. Smith			0	5		į		0
Team			15	189	12.6	68		0
Opponents			7	81	11.6	25		ō
- - - - - - - - - - - - - -								
PUNTING	No	Yds	Avg	Net	TB	ln	Lg	В
Kern	37	1695	45.8	41.5	3	22	66	0
Allen	8	404	50.5	40.0	1	0	65	0
Daniel	4	157	39.3	30.0	0	0	52	1
Team	50	2256	45.1	40.1	4	22	66	1
Opponents	45	2147	47.7	41.8	3	19	71	0
DUNE DET.::-				V.1.		Lg		
		No	FC	Yds	Avg			TD
PUNT RETURN Raymond	10	23	11	208	9.0	40	`	0

Opponents		0/0	7/7	6/6	5/6	3/4
Team		0/0	2/3	5/6	6/11	7/8
Sloman		0/0	0/0	1/1	1/1	0/0
Gostkowski		0/0	2/3	4/5	5/10	7/8
FIELD GOALS		1-19	20-29	30-39	40-49	50+
Opponents		37	823	22.2	49	0
Team		38	767	20.2	42t	1
Kalu		1	2	2.0	2	0_
A. Brown		1	42	42.0	42t	1
Blasingame		1	11	11.0	11	0
D. Evans		9	206	22.9	31	0
Batson		11	231	21.0	35	0
Raymond		15	275	18.3	30	0
KICKOFF RETURN	NS	No	Yds	Avg	Lg	TD
Opponents	20	13	171	8.6	57	0
Team	23	12	208	9.0	40	0
Batson	0	1	0			0
Raymond	23	11	208	9.0	40	0
TOWN REPORTS	140		Tua	Avg	<u>-y</u>	

Gostkowski: (47N,44B,42N,25G)(51G,49G)(39G,31G, 30G,51G,54G,55G)()(27B,37N)(51G,45N)(53N)(40G) (50G,44N) (40G,40G,22G)(49G)()(53G)(38G)()()

Sloman, Ten.: ()()()()()()()()()()()()()()()(47G,37G)

TM: (47N,44B,42N,25G)(51G,49G)(39G,31G,30G,51G, 54G,55G)() (27B,37N)(51G,45N)(53N)(40G)(50G,44N) (40G,40G,22G)(49G)() (53G)(38G)()(47G,37G)

OPP: ()(35G)(41G,49N)(43G)(38G)(38G,30G)(33G) (22G)(24G,43G) (30G,27G,29G)()(27G,43G)(53B,53G) (53G)()(24G,43G,28G,51G)

Landry 5.5, Simmons 3, Crawford 2, D. Jones 2, King 1, J. Brown 1, Fulton 1, Ray 1, Reed 1, Vaccaro 1, R. Evans 0.5

TM 19, OPP 25

TACKLES (Solo-Assists-Total)
Byard (111-79-32), Butler (100-86-14), R. Evans (96-59-37), Vaccaro (83-62-21), Brown (76-45-31), Landry III (69-46-23), Long Jr. (50-28-22), Jones (49-29-20), Simmons (49-24-25), Hooker (44-30-14), King II (31-21-10), Joseph (29-25-4), Crawford (28-20-8), Borders (27-22-5), II (31-21-10), Joseph (29-25-4), Crawford (28-20-8), Border's (27-22-5), C. Jackson (21-12-9), Clowney (19-14-5), Fulton (16-14-2), T. Smith (14-10-4), Compton (14-8-6), A. Jackson (12-9-3), Dickerson (10-4-6), Kalu (8-7-1), Roberson (6-4-2), Orr (5-5-0), Skipper (5-4-1), Tart (5-2-3), Murchison (5-1-4), Beasley Jr. (3-2-1), Reed (3-2-1), Correa (2-1-1), Mack (2-1-1), Dzubnar (1-1-0), Ray (1-1-0), Raymond (1-1-0)

Team Totals: 680-316-996

			Int	Lg	Sk/Yds	Rating
3,819	7.94	33	7	75t	24/173	106.5
7	2.33	0	0	7	0/0	42.4
0	0.0	0	0	0	0/0	39.6
0		0	0		1/0	
3,826	7.89	33	7	75t	25/173	105.9
4,593	7.29	36	15	75t	19/154	97.5
	7 0 0 3,826	7 2.33 0 0.0 0 3,826 7.89	7 2.33 0 0 0.0 0 0 0 3,826 7.89 33	7 2.33 0 0 0 0.0 0 0 0 0 0 3,826 7.89 33 7	7 2.33 0 0 7 0 0.0 0 0 0 0 0 0 0 3,826 7.89 33 7 75t	7 2.33 0 0 7 0/0 0 0.0 0 0 0 0 0/0 0 0 0 0 1/0 3,826 7.89 33 7 75t 25/173

USUAL STARTING LINEUP

OFFENSE WR Corey Davis (84)

TF Jonnu Smith (81)

Taylor Lewan (77)/Ty Sambrailo (70)/David Quessenberry (72)

Rodger Saffold III (76) Ben Jones (60)

C RG Nate Davis (64) Dennis Kelly (70) RT

TF Geoff Swaim (87) WR A.J. Brown (11)

Ryan Tannehill (17) RB Derrick Henry (22)

DE Jack Crawford (94) NT DaQuan Jones (90)

Jeffery Simmons (98) DT

OLB Jadeveon Clowney (99) ILB Rashaan Evans (54)

Jayon Brown (55) ILB Harold Landry III (58)

OLB CB Malcolm Butler (21) Kenny Vaccaro (24) SS

Kevin Byard (31)

Desmond King II (33)/Adoree' Jackson (25)

SPECIALISTS

AFC FACT

Stephen Gostkowski (3) Brett Kern (6)

Kalif Raymond (14) Kalif Raymond (14)

Pro Bowl All-Pro

GM: Jon Robinson; Head Coach: Mike Vrabel

Asst. Coaches: Arthur Smith (off. coordinator), Craig Aukerman (ST), Brian Bell (strength and conditioning assist.), Scott Booker (safeties), Shane Bowen (OLB), Keith Carter (OL), Ryan Crow (assist. ST), Tony Dews (RB), Todd Downing (TE), Matt Edwards (def. assist.), Mondray Gee (strength and conditioning assist.), Jim Haslett (ILB), Chandler Henley (quality control), Zak Kuhr (def. quality control), Anthony Midget (secondary), Rob Moore (WR), Pat O'Hara (QB), Frank Piraino (strength and conditioning), Luke Steckel (off. assist.), John Streicher (coordinator of football development), Mike Sullivan (assist. OL), Terrell Williams (DL)

AMERICAN FOOTBALL CONFERENCE STANDINGS

14/

VV	L	- 1	PCt
13	3	0	.813
10	6	0	.625
7	9	0	.438
2	14	0	.125
W	L	Т	Pct
12	4	0	.750
11	5	0	.688
11	5	0	.688
4	11	1	.281
W	L	Т	Pct
11	5	0	.688
11	5	0	.688
4	12	0	.250
1	15	0	.063
W	L	Т	Pct
14	2	0	.875
8	8	0	.500
jers 7	9	0	.438
5	11	0	.313
	10 7 2 W 12 11 11 4 W 11 11 4 1 W 14 8 yers 7	13 3 10 6 7 9 2 14 W L 12 4 111 5 11 5 4 11 W L 11 5 11 5 4 12 1 15 W L 14 2 8 8 8 8 8 8 8 8 8 8 8 9 1 8 9 1 8 1 8 8 8 8	13 3 0 10 6 0 7 9 0 2 14 0 W L T 12 4 0 11 5 0 11 5 0 4 11 1 W L T 11 5 0 11 5 0 11 5 0 4 12 0 1 15 0 W L T 14 2 0 8 8 8 0 gers 7 9 0

NATIONAL FOOTBALL CONFERENCE STANDINGS

NFC EAST	w		т	Pct
		_	-	
Washington	7	9	0	.438
New York Giants	6	10	0	.375
Dallas	6	10	0	.375
Philadelphia	4	11	1	.281
NFC NORTH	W	L	Т	Pct
Green Bay	13	3	0	.813
* Chicago	8	8	0	.500
Minnesota	7	9	0	.438
Detroit	5	11	0	.313
NFC SOUTH	W	L	Т	Pct
New Orleans	12	4	0	.750
* Tampa Bay	11	5	0	.688
Carolina	5	11	0	.313
Atlanta	4	12	0	.250
NFC WEST	W	L	Т	Pct
Seattle	12	4	0	.750
 Los Angeles Rams 	10	6	0	.625
Arizona	8	8	0	.500
San Francisco	6	10	0	.375





SEASON (9-7 REGULAR SEASON, 2-1 PLAYOFFS) · 2ND PLACE AFC SOUTH

Sep. 8	at Cieveland	43-13	VV	67,431		
Sep. 15	INDIANAPOLIS	17-19	L	62,849		
Sep. 19	at Jacksonville	7-20	L	58,613		
Sep. 29	at Atlanta	24-10	W	72,108		
Oct. 6	BUFFALO	7-14	L	66,910		
Oct. 13	at Denver	0-16	L	75,815		
Oct. 20	L.A. CHARGERS	23-20	W	62,431		
Oct. 27	TAMPA BAY	27-23	W	62,073		
Nov. 3	at Carolina	20-30	L	72,540		
Nov. 10	KANSAS CITY	35-32	W	68,864		
Nov. 24	JACKSONVILLE	42-20	W	60,926		
Dec. 1	at Indianapolis	31-17	W	60,361		
Dec. 8	at Oakland	42-21	W	52,760		
Dec. 15	HOUSTON	21-24	L	65,265		
Dec. 22	NEW ORLEANS	28-38	L	66,756		
Dec. 29	at Houston	35-14	W	71,794		
Jan. 4	at New England	20-13	W	65,878		
Jan. 11	at Baltimore	28-12	W	71,254		
Jan. 19	at Kansas City	24-35	L	73,656		
		TITANS		OPP		
Total First	Downs	317	335			
Rushi	ng	104	95			
Passir		177	213			
Penal		36	27			
	own: Made/Att	70/185	74/204			
	own Pct.	37.8	36.3			
	own: Made/Att	4/14	10/25			
	own Pct.	28.6	40.0			
Possessio		28:31	31:29			
Total Net		5,805		5,752		
	Per Game	362.8	359.5			
Total I		949	1056			
	Per Play	6.1		5.4		
Net Yards		2,223	1,672			
	Per Game	138.9	104.5			
	Rushes	445	415			
Net Yards	•	3,582	4,080			
	Per Game	223.9	255.0			
	d/Yards Lost	56/374	43/276			
	Yards	3956	4356			
	ompletions	448/297		598/386		
	letion Pct.	66.3		64.5		
	ntercepted	8	1.			
Punts/Ave		78/47.1		71/46.5		
	unting Avg.	78/43.1		71/42.7		
Penalties/	tarus	99/932		125/1025		

67,431

16/9 **39** 14

0

54 21

OPPONENT

at Cleveland

Sep. 8

Fumbles/Ball Lost

Rushing Passing Returns

Touchdowns

BY PERIODS		_1_	2				T	PTS
Team		69	77	11	0 14	6	0	402
Opponents		74	99	8	7 7	1	0	331
SCORING	TD	RU	PA	RT	PAT	FG	s	TP
Henry	18	16	2	0	FAI	FG	0	108
A. Brown	9	1	8	0			0	54
				-	04/05	410		
Succop	0	0	0	0	24/25	1/6	0	27
Tannehill	4	4	0	0			0	26
Santos	0	0	0	0	12/12	4/9	0	24
Sharpe	4	0	4	0			0	24
Jon. Smith	3	0	3	0			0	18
Parkey	0	0	0	0	5/6	3/3	0	14
C. Davis	2	0	2	0			0	12
Humphries	2	0	2	0			0	12
De. Walker	2	0	2	0			0	12
Joseph	0	0	0	0	9/9	0/0	0	9
J. Brown	1	0	0	1			0	6
Butler	1	0	0	1			0	6
Evans	1	0	0	1			0	6
Firkser	1	0	1	0			0	6
Kelly	1	0	1	0			0	6
D. Lewis	1	0	1	0			0	6
Pruitt	1	0	1	0			0	6
Quessenberry	1	0	1	0			0	6
Raymond	1	0	1	0			0	6
T. Śmith	1	0	0	1			0	6
Wake	0	0	0	0			1	2
Team	54	21	29	4	50/52	8/18	1	402
Opponents	39	14	25	0	30/35	21/27	0	331

2-Pt Conversions: Tannehill, TM 1-2, OPP 2-4

FUM/Lost: Tannehill 6/3, Henry 5/3, Mariota 3/0, A. Brown 1/0, C. Davis 1/0, Humphries 1/0, Jackson 1/1, D. Lewis 1/1, Raymond 1/1, De. Walker 1/0

RUSHING	NO	Yas	Avg	Lg	טו
Henry	303	1,540	5.1	74t	16
D. Lewis	54	209	3.9	17	0
Tannehill	43	185	4.3	25	4
Mariota	24	129	5.4	15	0

PASSING	Att	Cmp	Pct	Yards	Yds/Att	TD	Int	Lg	Sk/Yds	Rating
Tannehill	286	201	2,742	70.3	9.59	22	6	91t	31/212	117.5
Mariota	160	95	1,203	59.4	7.52	7	2	75t	25/162	92.3
Kern	2	1	11	50.0	5.50	0	0	11	0/0	66.7
Team	448	297	3,956	66.3	8.83	29	8	91t	56/374	108.3
Onnonents	598	386	4 356	64.5	7 28	25	14	63t	43/276	90.4

Jon. Smith	4	78	19.5	57	0
A. Brown	3	60	20.0	49t	1
Dawkins	11	26	2.4	14	0
Humphries	1	1	1.0	1	0
Kern	1	0	0.0	0	0
Raymond	1	-5	-5.0	-5	0
Team	445	2,223	5.0	74t	21
Opponents	415	1,672	4.0	69	14
RECEIVING	No	Yds	Avg	Lg	TD
A. Brown	52	1,051	20.2	91t	8
C. Davis	43	601	14.0	38	2
Humphries	37	374	10.1	30	2
Jon. Smith	35	439	12.5	57	3
Sharpe	25	329	13.2	47	4
D. Lewis	25	164	6.6	24	1
De. Walker	21	215	10.2	29	2
Henry	18	206	11.4	75t	2
Firkser	14	204	14.6	39	1
Raymond	9	170	18.9	52	1
Pruitt	6	90	15.0	42	1
Blasingame	4	54	13.5	24	0
Jennings	2	17	8.5	11	0
Hollister	2	13	6.5	11	0
R. Davis	1	16	16.0	16	0
Byard	1	11	11.0	11	0
Kelly	1	1	1.0	1t	1
Quessenberry	1	1	1.0	1t	1_
Team	297	3,956	13.3	91t	29
Opponents	386	4,356	11.3	63t	25
INTERCEPTIONS	No	Yds 79	Avg 15.8	Lg 28	TD
Byard	5 4	79 16	4.0	28 16	0
Ryan					
Butler	2	61	30.5	38t	1
Vaccaro	1	2	2.0	2	0
J. Brown	1	0	0.0	0	0

Landry			1	0	0.0		0	0
Team			14	158	11.3	38	3t	1
Opponents			8	204	25.5	8	6	0
PUNTING	No	Yds	Avg	Net	ТВ	In	Lg	В
Kern	78	3,672	47.1	43.1	2	37	70	0
Team	78	3,672	47.1	43.1	2	37	70	0
Opponents	71	3,300	46.5	42.7	5	32	64	0

PUNT RETURNS	No	FC	Yds	Avg	Lg	TD
Humphries	12	19	78	6.5	21	0
Raymond	4	7	45	11.3	14	0
Jackson	3	1	26	8.7	17	0
R. Davis	2	3	9	4.5	10	0
Sims	1	0	11	11.0	11	0
Team	22	30	169	7.7	21	0
Opponents	30	19	269	9.0	42	0

KICKOFF KETUKNO	INO	Tus	Avg	Lg	עו
Raymond	18	403	22.4	45	0
Jennings	9	196	21.8	26	0
Jackson	2	23	11.5	23	0
Jon. Smith	1	16	16.0	16	0
Team	30	638	21.3	45	0
Opponents	37	877	23.7	47	0
FIELD GOALS	1-19	20-29	30-39	40-49	50+
Santos	0/0	0/0	1/3	2/3	1/3
Succop	0/0	0/0	1/1	0/4	0/1
Dorkov	0/0	0/0	0/0	2/2	4/4

TEAM/Santos: (37G,53G) (49G,45N) () (45G) (50N,36N, 33B, 53N)

4/5

9/11

0/0

OPP: () () (40G,48G) (32N,42G) () (31G,53G,48G) (29G, 50G) (22G,48G,24G) (35G,49N) (30G,41G,43G,39G,52B) (49G,50G) (55N,53B,28G,46B) () (29G) (47G) ()

Opponents

Landry 9, Casey 5, Correa 5, Ryan 4.5, Roberson 3, Evans 2.5, Wake 2.5, Finch 2, Simmons 2, Mack 1.5, J. Brown 1, Gilbert 1, D. Jones 1, Vaccaro 1, Woodyard 1, (group) 1, Titans 43, Opponents 56

TACKLES (Solo-Assists-Total)

Evans (139-84-55), Ryan (120-76-44), Brown (117-89-28), Vaccaro (104-62-42), Byard (91-57-34), Landry III (81-56-25), Casey (61-41-20), Jones (50-34-16), Woodyard (46-32-14), Jackson (40-36-4), Simmons (40-25-15), Correa (37-23-14), Sims (31-23-8), Butler (30-23-7), Johnson (29-16-13), Smith (24-19-5), Gilbert (24-15-9), Long Jr. (15-8-7), Brock Sr. (13-10-3), Finch (13-10-3), Hooker (13-8-5), Mack (11-6-5), Orr (9-7-2), Wake (5-3-2), Roberson (4-4-0), Urban (4-2-2), Dickerson (2-2-0), Kalu (2-2-0), Bates (1-1-0), Ivie (1-0-1) Team Totals: 654-345-999

		INEUF

WR	Corey Davis (84)
TE	Jonnu Smith (81)
LT	Taylor Lewan (77)
LG	Rodger Saffold III (76)
С	Ben Jones (60)
RG	Nate Davis (64)
RT	Jack Conklin (78)
TE	MyCole Pruitt (85)
WR	A.J. Brown (11)
QB	Ryan Tannehill (17)
RB	Derrick Henry (22)

DE

OFFENSE

DEFENS	SE .
DE	Jeffery Simmons (98)
NT	DaQuan Jones (90)
DT	Jurrell Casey (99)
OLB	Kamalei Correa (44)/Reggie Gilbert (93)
ILB	Rashaan Evans (54)
ILB	Jayon Brown (55)
OLB	Harold Landry III (58)
CB	Malcolm Butler (21)/Adoree' Jackson (25)
SS	Kenny Vaccaro (24)
FS	Kevin Byard (31)
CB	Logan Ryan (26)

SPECIALISTS

Cairo Santos (7)/Cody Parkey (3)/Ryan Succop (4)/ Κ Greg Joseph (7)

Brett Kern (6)
Adam Humphries (10) KR Kalif Raymond (14)

Pro Bowl All-Pro

GM: Jon Robinson; **Head Coach:** Mike Vrabel **Asst. Coaches:** Dean Pees (def. coordinator), Arthur Smith (off. coordinator), Craig Aukerman (ST), Brian Bell (strength and conditioning assist.), Scott Booker (def. assist.), Shane Bowen (OLB), Keith Carter (OL), Kerry Coombs (secondary), Ryan Crow (def. assist.), Tony Dews (RB), Todd Downing (TE), Matt Edwards (assist. ST), Mondray Gee (strength and conditioning assist.), Chandler Henley (quality control), Tyrone McKenzie (ILB), Rob Moore (WR), Pat O'Hara (QB), Matt Pees (quality control), Frank Piraino (strength and conditioning), Luke Steckel (off. assist.), John Streicher (Assistant to Head Coach), Mike Sullivan (off. assist.), Terrell Williams (DL)

AMERICAN FOOTBALL CONFERENCE STANDINGS

AFC EAST	W	L	Т	Pct
New England	12	4	0	.750
* Buffalo	10	6	0	.625
New York Jets	7	9	0	.438
Miami	5	11	0	.313
AFC NORTH	W	L	Т	Pct
Baltimore	14	2	0	.875
Pittsburgh	8	8	0	.500
Cleveland	6	10	0	.375
Cincinnati	2	14	0	.125
AFC SOUTH	W	L	Т	Pct
Houston	10	6	0	.625
* Tennessee	9	7	0	.563
Indianapolis	7	9	0	.438
Jacksonville	6	10	0	.375
AFC WEST	W	L	Т	Pct
Kansas City	12	4	0	.750
Denver	7	9	0	.438
Oakland	7	9	0	.438
Los Angeles Charg	iers 5	11	0	.313

NFC EAST	w		т	Pct
Philadelphia	9	7	0	.563
Dallas	8	8	0	.500
New York Giants	4	12	0	.250
			-	
Washington	3	13	0	.188
NFC NORTH	W	L	Т	Pct
Green Bay	13	3	0	.813
* Minnesota	10	6	0	.625
Chicago	8	8	0	.500
Detroit	3	12	1	.219
NFC SOUTH	W	L	Т	Pct
New Orleans	13	3	0	.813
Atlanta	7	9	0	.438
Tampa Bay	7	9	0	.438
Carolina	5	11	0	.313
NFC WEST	W	L	Т	Pct
San Francisco	13	3	0	.813
* Seattle	11	5	0	.688
Los Angeles Rams	9	7	0	.563
Arizona	5	10	1	.344
* Wild Card for Plavof	fs			





2018 SEASON (9-7 REGULAR SEASON, O-O PLAYOFFS) · 3RD PLACE AFC SOUTH

DATE	OPPONENT	SCORE	W/L	ATT
Sep. 9	at Miami	20-27	L	65,184
Sep. 16	HOUSTON	20-17	W	62,372
Sep. 23	at Jacksonville	9-6	W	64,015
Sep. 30	PHILADELPHIA	26-23*	W	69,013
Oct. 7	at Buffalo	12-13	L	68,202
Oct. 14	BALTIMORE	0-21	L	64,441
Oct. 21	at L.A. Chargers	19-20	L	84,301
Nov. 5	at Dallas	28-14	W	90,466
Nov. 11	NEW ENGLAND	34-10	W	69,363
Nov. 18	at Indianapolis	10-38	L	57,401
Nov. 26	at Houston	17-34	L	71,826
Dec. 2	N.Y. JETS	26-22	W	60,904
Dec. 6	JACKSONVILLE	30-9	W	60,344
Dec. 16	at N.Y. Giants	17-0	W	74,538
Dec. 22	WASHINGTON	25-16	W	60,746
Dec. 30	INDIANAPOLIS	17-33	L	68,978
* Overtime				

	TITANS	OPP
Total First Downs	289	298
Rushing	106	98
Passing	156	182
Penalty	27	18
3rd Down: Made/Att	82/205	75/205
3rd Down Pct.	40.0	36.6
4th Down: Made/Att	7/12	11/20
4th Down Pct.	58.3	55.0
Possession Avg.	29:28	30:02
Total Net Yards	4,998	5,334
Avg. Per Game	312.4	333.4
Total Plays	938	1001
Avg. Per Play	5.3	5.3
Net Yards Rushing	2,023	1,863
Avg. Per Game	126.4	116.4
Total Rushes	454	429
Net Yards Passing	2,975	3,471
Avg. Per Game	185.9	216.9
Sacked/Yards Lost	47/280	39/248
Gross Yards	3255	3719
Att./Completions	437/293	533/337
Completion Pct.	67.0	63.2
Had Intercepted	12	11
Punts/Average	75/46.4	71/46.1
Net Punting Avg.	75/41.7	71/39.4
Penalties/Yards	82/727	120/984
Fumbles/Ball Lost	18/6	14/6
Touchdowns	34	32
Rushing	15	9
Passing	16	21
Returns	3	2

Opponents		70	105	•	3 6	-	,	303
SCORING	TD	RU	PA	RT	PAT	FG	s	TP
Succop	0	0	0	0	28/31	26/30	0	106
Henry	12	12	0	0			0	72
C. Davis	4	0	4	0			0	24
J. Smith	3	0	3	0			0	18
D. Lewis	2	1	1	0			0	12
Mariota	2	2	0	0			0	12
Sharpe	2	0	2	0			0	12
Stocker	2	0	2	0			0	12
Brown	1	0	0	1			0	6
Butler	1	0	0	1			0	6
Cruikshank	1	0	1	0			0	6
Firkser	1	0	1	0			0	6
Jennings	1	0	0	1			0	6
Pruitt LG	1	0	1	0			0	6
Pruitt TM	1	0	1	0			0	6
Taylor	1	0	1	0			0	6
Team	34	15	16	3	28/31	26/30	0	310
Opponents	32	9	21	2	31/32	26/29	1	303

101

2-Pt Conversions: TM 0-1, OPP 0-0

BY PERIODS

Team

FUM/Lost: Mariota 9/2, Jackson 3/1, Batson 1/0, C. Davis 1/0, Henry 1/1, D. Lewis 1/1, J. Smith 1/0, Taylor 1/1

RUSHING	No	Yds	Avg	Lg	TD
Henry	215	1,059	4.9	99t	12
D. Lewis	155	517	3.3	36	1
Mariota	64	357	5.6	27	2
Davis	6	55	9.2	39	0

<u> </u>	-1.1		-011	<u> </u>			
Fluellen			4	16	4.0	13	0
Sharpe			1	16	16.0	16	0
Jennings			1	2	2.0	2	0
Batson			1	1	1.0	1	0
Gabbert			6	0	0.0	1	0
Stocker			1	0	0.0	0	0
Team				2,023	4.5	99t	15
Opponents				1,863	4.3	97t	9
RECEIVING			No	Yds	Avg	Lg	TD
C. Davis			65	891	13.7	51	4
D. Lewis			59	400	6.8	37	1
Taylor			37	466	12.6	55	1
Sharpe			26	316	12.2	28	2
J. Smith			20	258	12.9	61t	3
Firkser			19	225	11.8	28	1
Stocker			15	165	11.0	31	2
Henry			15	99	6.6	21	0
Jennings			11	101	9.2	36	0
Pruitt			9	102	11.3	27	1
Batson			8	82	10.3	26	0
Walker			4	52	13.0	16	0
Matthews			3	11	3.7	4	0
Cruikshank			1	66	66.0	66t	1
Mariota			1	21	21.0	21	0
Team				3,255 3,719	11.1 11.0	66t 75t	16 21
Opponents			331	3,719	11.0	751	21
INTERCEPTION	ONS		No	Yds	Avg	Lg	TD
Byard			4	1	0.3	1	0
Butler			3	90	30.0	56t	1
Jackson			2 1	7 22	3.5	7 22t	1
Brown Vaccaro			1	0	22.0	221	0
Team			11	120	10.9	56t	2
Opponents			12	219	18.3	54	1
Opponents			12	219	10.5	34	'
PUNTING	No	Yds	Avg		TB		Lg B
Kern	74	3483	47.1		3 3		62 1 62 1
Team	75	3483	46.4				
Opponents	71	3275	46.1	39.4	12	27	68 0
PUNT RETUR	RNS	No	FC	Yds	Avg	Lg	TD
Jackson		16	9	148	9.3	26	0
Matthews		4	0	38	9.5	18	0
Williams		4	1	47	11.8	38	0

Ieaiii	21	- 11	231	0.0	30	U
Opponents	33	16	296	9.0	51	0
KICKOFF RETU	JRNS	No	Yds	Avg	Lg	TD
Jennings		22	698	31.7	94t	1
Cruikshank		1	39	39.0	39	0
Team		23	737	32.0	94t	1
Opponents		25	696	27.8	102t	1
FIELD GOALS		1-19	20-29	30-39	40-49	50+
Succop		0/0	5/6	13/13	5/7	3/4
Team		0/0	5/6	13/13	5/7	3/4
0		0/0	CIC	0.0	0/0	410

TEAM/Succop: (47G,53G)(42G,31G)(39G,48N,36G,28G)(42G, 33G)(25G,54G,39G,50G)()(28G,33G,51N)(28N)(33G, 31G) (42G)(31G)(24G,33G)(33G)(48N,22G)(42G,33G) (38G) **OPP:** (27G,30G)(54N,34G)(46G,38G)(27G,30G,37G) (40G,46G)()(29G,28G)(38N)(52G,52N)(22G)(43G,47G) (54G,34G,43G,39G,39G)()()(50G,40G,46G)(53G,25G)

Batson

310

Casey 7, Brown 6, Landry 4.5, Woodyard 4.5, Ryan 4, Correa 3.5, Byard 2, Vaccaro 2, Finch 1.5, Orakpo 1.5, Butler 1, Johnson 1, D. Morgan 0.5 Titans 39, Opponents 47

TACKLES (Solo-Assists-Total)
Woodyard (124-85-39), Brown (107-76-31), Byard (96-64-32),
Ryan (85-54-31), Casey (72-46-26), Vaccaro (70-45-25), Jackson (69-62-7), Evans (63-42-21), Butler (56-49-7), Landry (46-26-20), Orakpo (40-24-16), Jones (39-19-20), Morgan (37-25-12), Lewis (28-19-9), Correa (27-17-10), Johnson (25-16-9), Finch (22-16-6), Sims (21-15-6), Logan (16-8-8), Compton (11-7-4), Bates (6-3-3), Kilgo (5-3-2), Dickerson (3-2-1), Cruikshank (2-2-0), Wallace

(1-0-1) Team Totals: 655-300-955

PASSING	Att	Cmp	Pct	Yards	Yds/Att	TD	Int	Lg	Sk/Yds	Rating
Mariota	331	228	68.9	2,528	7.64	11	8	61t	42/243	92.3
Gabbert	101	61	60.4	626	6.20	4	4	35	5/37	74.9
Henry	3	2	66.7	14	4.67	0	0	8	0/0	77.1
Byard	1	1	100.0	66	66.00	1	0	66t	0/0	158.3
Jennings	1	1	100.0	21	21.00	0	0	21	0/0	118.8
Team	437	293	67.0	3,255	7.45	16	12	66t	47/280	89.8
Opponents	533	337	63.2	3,719	6.98	21	11	75t	39/248	88.4

USUAL STARTING LINEUP

OFFENSE					
Corey Davis (84)					
Jonnu Smith (81)					
Taylor Lewan (77)					
Quinton Spain (67)					
Ben Jones (60)					
Josh Kline (64)					
Jack Conklin (78)					
Luke Stocker (88)					
Tajaé Sharpe (19)					
Marcus Mariota (8)					

Derrick Henry (22)

DE	DaQuan Jones (90)
NT	Austin Johnson (94)
DT	Jurrell Casey (99)
OLB	Derrick Morgan (91)
ILB	Wesley Woodyard (59)
ILB	Jayon Brown (55)/Rashaan Evans (54)
OLB	Brian Orakpo (98)
CB	Logan Ryan (26)/Adoree' Jackson (25)
SS	Kenny Vaccaro (24)
FS	Kevin Byard (31)
CB	Malcolm Butler (21)

SPECIALISTS

K	Ryan Succop (4)
P	Brett Kern (6)
PR	Adoree' Jackson (25
KR	Darius Jennings (15)

Pro Bowl All-Pro

GM: Jon Robinson; Head Coach: Mike Vrabel Asst. Coaches: Matt LaFleur (off. coordinator), Dean Pees (def. coordinator), Craig Aukerman (ST), Brian Bell (strength det. cooldinator, Clarg Auternant (27), Brian bein (sterigui and conditioning assist.), Scott Booker (def. assist.), Shane Bowen (OLB), Keith Carter (OL), Kerry Coombs (secondary), Ryan Crow (def. assist.), Tony Dews (RB), Matt Edwards (assist. ST), Chandler Henley (quality control), Tom Kanavy (strength and conditioning), Tyrone McKenzie (ILB), Rob Moore (WR), Pat O'Hara (QB), Matt Pees (quality control). trol), Taylor Porter (strength and conditioning assist.), Arthur Smith (TE), Luke Steckel (off. assist.), Mike Sullivan (off. assist.), Terrell Williams (DL)

AMERICAN FOOTBALL CONFERENCE STANDINGS

AFC EAST	VV	L		PCt
New England	11	5	0	.688
Miami	7	9	0	.438
Buffalo	6	10	0	.375
New York Jets	4	12	0	.250
AFC NORTH	W	L	Т	Pct
Baltimore	10	6	0	.625
Pittsburgh	9	6	1	.594
Cleveland	7	8	1	.469
Cincinnati	6	10	0	.375
AFC SOUTH	W	L	Т	Pct
Houston	11	5	0	.688
* Indianapolis	10	6	0	.625
Tennessee	9	7	0	.563
Jacksonville	5	11	0	.313
AFC WEST	W	L	Т	Pct
I/ O:h -				
Kansas City	12	4	0	.750
* Los Angeles Charg		4 4	0 0	.750 .750
			-	

NFC EAST Dallas	W 10	L 6	T 0	Pct .625
* Philadelphia	9	7	0	.563
Washington	7	9	0	.438
New York Giants	5	11	0	.313
NFC NORTH	W	L	Т	Pct
Chicago	12	4	0	.750
Minnesota	8	7	1	.531
Green Bay	6	9	1	.406
Detroit	6	10	0	.375
NFC SOUTH	W	L	Т	Pct
New Orleans	13	3	0	.813
Atlanta	7	9	0	.438
Carolina	7	9	0	.438
Tampa Bay	5	11	0	.313
NFC WEST	W	L	Т	Pct
Los Angeles Rams	13	3	0	.813
* Seattle	10	6	0	.625
San Francisco	4	12	0	.250
Arizona	3	13	0	.188
* Wild Card for Playof	fs			





2017 SEASON (9-7 REGULAR SEASON, 1-1 PLAYOFFS) · 2ND PLACE AFC SOUTH

DATE	OPPONENT	SCORE	W/L	ATT
Sep. 10	OAKLAND	16-26	L	69,089
Sep. 17	at Jacksonville	37-16	W	61,709
Sep. 24	SEATTLE	33-27	W	69,127
Oct. 1	at Houston	14-57	L	71,804
Oct. 8	at Miami	10-16	L	65,135
Oct. 16	INDIANAPOLIS	36-22	W	63,888
Oct. 22	at Cleveland	12-9*	W	59,061
Nov. 5	BALTIMORE	23-20	W	67,322
Nov. 12	CINCINNATI	24-20	W	67,432
Nov. 16	at Pittsburgh	17-40	L	60,703
Nov. 26	at Indianapolis	20-16	W	62,207
Dec. 3	HOUSTON	24-13	W	62,758
Dec. 10	at Arizona	7-12	L	64,153
Dec. 17	at San Francisco	23-25	L	70,133
Dec. 24	L.A. RAMS	23-27	L	60,097
Dec. 31	JACKSONVILLE	15-10	W	65,501
Jan. 6	at Kansas City	22-21	W	73,319
Jan. 13	at New England	14-35	L	65,878
* Overtime	-			

	TITANS	OPP
Total First Downs	290	323
Rushing	97	68
Passing	157	231
Penalty	36	24
3rd Down: Made/Att	71/202	78/214
3rd Down Pct.	35.1	36.4
4th Down: Made/Att	5/10	10/16
4th Down Pct.	50.0	62.5
Possession Avg.	29:51	30:09
Total Net Yards	5024	5248
Avg. Per Game	314.0	328.0
Total Plays	974	1046
Avg. Per Play	5.2	5.0
Net Yards Rushing	1833	1420
Avg. Per Game	114.6	88.8
Total Rushes	443	398
Net Yards Passing	3191	3828
Avg. Per Game	199.4	239.3
Sacked/Yards Lost	35/203	43/272
Gross Yards	3394	4100
Att./Completions	496/306	605/369
Completion Pct.	61.7	61.0
Had Intercepted	17	12
Punts/Average	75/49.7	75/48.2
Net Punting Avg.	75/44.6	75/42.8
Penalties/Yards	85/785	119/942
Fumbles/Ball Lost	10/8	23/9
Touchdowns	33	36
Rushing	18	5
Passing	14	27
Returns	1	4

BY PERIODS		1	2		3	4 O	Γ	PTS
Team		52	103	9	1 8	5 ;	3	334
Opponents		71	98	4	9 13	8 ()	356
SCORING	TD	RU	PA	RT	PAT	FG	S	TP
Succop	0	0	0	0	31/33	35/42	0	136
Murray	7	6	1	0			0	42
Henry	6	5	1	0			0	36
Mariota	5	5	0	0			0	30
Matthews	4	0	4	0			0	24
Walker	4	1	3	0			0	24
J. Smith	2	0	2	0			0	12
Decker	1	0	1	0			0	6
Fowler	1	1	0	0			0	6
Supernaw	1	0	1	0			0	6
Taylor	1	0	1	0			0	6
Woodyard	1	0	0	1			0	6
Team	33	18	14	1	31/33	35/42	0	334
Opponents	36	5	27	4	29/34	37/41	0	356

2-Pt Conversions: TM 0-0, OPP 0-2

FUM/Lost: Cassel 2/2, Walker 2/2, Mariota 2/1, Davis 1/1, Jackson 1/1, Murray 1/1, Henry 1/0

RUSHING	No	Yds	Avg	Lg	TD
Henry	176	744	4.2	75t	5
Murray	184	659	3.6	75t	6
Mariota	60	312	5.2	34t	5
Jackson	5	55	11.0	20	0
Taylor	8	43	5.4	17	0
Fluellen	4	21	5.3	10	0

Fowler	2	4	2.0	3t	1
Weems	1	0	0.0	0	0
Walker	2	-2	-1.0	1t	1
Matthews	1	-3	-3.0	-3	0
Team	443	1833	4.1	75t	18
Opponents	398	1420	3.6	34	5
RECEIVING	No	Yds	Avg	Lg	TD
Walker	74	807	10.9	42	3
Decker	54	563	10.4	29	1
Matthews	53	795	15.0	75t	4
Murray	39	266	6.8	18	1
Davis	34	375	11.0	37	0
J. Smith	18	157	8.7	32t	2
Taylor	16	231	14.4	53t	1
Henry	11	136	12.4	66t	1
Supernaw	4	39	9.8	20	1
Stocker	1	12	12.0	12	0
Douglas	1	8	8.0	8	0
Weems	1	5	5.0	5	0
Team	306	3394	11.1	75t	14
Opponents	369	4100	11.1	80t	27
INTERCEPTIONS	No	Yds	Avg	Lg	TD
Byard	8	130	16.3	33	0
T. Smith	1	14	14.0	14	0
Searcy	1	8	8.0	8	0
Riley	1	2	2.0	2	0
Sims	1	0	0.0	0	0
SIIIS		U	0.0	U	U

Team Opponents			12 17	154 262	12.8 15.4	3 4	-	0
PUNTING	No	Yds	Avg	Net	тв	In	Lg	В
Kern	75	3728	49.7	44.6	5	28	74	0
Team Opponents	75 75	3728 3617	49.7 48.2	44.6 42.8	5 5	28 21	74 64	0

PUNT RETURNS	S No	FC	Yds	Avg	Lg	TD
Jackson	34	9	290	8.5	46	0
Weems	2	0	15	7.5	13	0
Team	36	9	305	8.5	46	0
Opponents	41	9	286	7.0	23	0
KICKOFF RETU	RNS	No	Yds	Avg	Lg	TD
Jackson		25	578	23.1	57	0
Weems		2	18	9.0	18	0
Decker		1	22	22.0	22	0
Team		28	618	22.1	57	0
Opponents		32	750	23.4	60	0
		32	750	23.4	00	U

FIELD GOALS	1-19	20-29	30-39	40-49	50+
Succop	0/0	10/10	7/7	16/20	2/5
Team	0/0	10/10	7/7	16/20	2/5
Opponents	0/0	9/10	7/8	14/16	7/7

TEAM/Succop: (23G,26G,52G,52N) (40G,41G,26G) (24G,37G,47G,35G) () (45G)(48G,32G,40G,48G,23G) (43G,23G,46G,53N,47G) (48G) (48N,44G) (48B,44G)(29G,45G) (40N,43G) (58N) (40G,31G,50G) (25G,37G,45N,27G) (25G,39G,38G)

OPP: (20G,52G,52G,43G) (43G) () (50G,40G,33G) (41G) (36G,25G,52G)(31G,47G,54G) (30G,49G) () (41G,28G,50G,26G) (26G,28G,42G)(23G,48N,27N,42G) (47G,23G,40N,32G,35G) (38G,48G,28G,50G,48G,45G) (36N) (41G)

Morgan 7.5, Orakpo 7, Casey 6, Woodyard 5, Walden 4, D. Jones 3.5, Williamson 3, Brown 1.5, Klug 1.5, Cyprien 1, A. Johnson 1, King 1, (group) 1, Titans 43, Opponents 35

TACKLES (Solo-Assists-Total)

Woodyard (104-68-172), Williamson (70-55-125), Byard (64-23-87), Ryan (54-19-73), Casey (60-12-72), Jackson (58-9-67), Brown (42-25-67), Cyprien (46-19-65), Orakpo (39-21-60), Walden (29-15-44), Morgan (23-17-40), Jones (24-12-36), Sims (28-5-33), Johnson (20-12-32), Searcy (22-5-27), Williams (16-10-26), Klug (15-11-26), Riley (8-5-13), Smith (10-1-11), Dodd (7-4-11), McCain (7-4-11), King (3-1-4), Palmer (1-2-3) Team Totals: 750-355-1,105

PASSING	Att	Cmp	Pct	Yards	Yds/Att	TD	Int	Lg	Sk/Yds	Rating
Mariota	453	281	62.0	3232	7.13	13	15	75t	27/173	79.3
Cassel	42	25	59.5	162	3.86	1	2	17	8/30	55.9
Decker	1	0	0.0	0	0.00	0	0		0/0	39.6
Team	496	306	61.7	3394	6.84	14	17	75t	35/203	77.1
Opponents	605	369	61.0	4100	6.78	27	12	80t	43/272	87.8

USUAL STARTING LINEUP

OFFENS	SE
WR	Rishard Matthews (18)
TE	Delanie Walker (82)
LT	Taylor Lewan (77)
LG	Quinton Spain (67)
С	Ben Jones (60)

Josh Kline (64) Jack Conklin (78) RG RT TE Jonnu Smith (81) Corey Davis (84)/Eric Decker (87) Marcus Mariota (8) WR QB

DeMarco Murray (29)

DEFENSE

DE DaQuan Jones (90) Sylvester Williams (96)

Jurrell Casey (99)

Derrick Morgan (91) NT DT OLB ILB Wesley Woodyard (59) II B Avery Williamson (54) OLB Brian Orakpo (98) Logan Ryan (26) SS Johnathan Cyprien (37)/Da'Norris Searcy (21) FS CB Kevin Byard (31) Adoree' Jackson (25)

SPECIALISTS

Ryan Succop (4) Brett Kern (6) KR/PR Adoree' Jackson (25) Brynden Trawick (41)

Pro Bowl All-Pro

GM: Jon Robinson; Head Coach: Mike Mularkey

Asst. Coaches: Dick LeBeau (asst. HC/def. coord.), Terry Robiskie (off. coord.), Craig Aukerman (asst. ST), Brandon Blaney (def. asst.), Sylvester Croom (RB), Nick Eason (DL), Russ Grimm (OL), Steve Hoffman (ST), Frisman Jackson (WR), Steve Jackson (asst. secondary), Tom Kanavy (asst. strength and cond.), Jason Michael (QB), Taylor Porter (strength and cond.), Sason Michael (QB), Taylor Potter (strength and cond. asst.), Arthur Smith (TE), Lou Spanos (LB), Luke Steckel (asst. WR), Mike Sullivan (asst. OL), Deshea Townsend (secondary), Steve Watterson (asst. HC/ strength and cond.), Keith Willis (asst. DL)

AMERICAN FOOTBALL CONFERENCE STANDINGS

AFC EAST	w	L	Т	Pct
New England	13	3	0	.813
* Buffalo	9	7	0	.563
Miami	6	10	0	.375
New York Jets	5	11	0	.313
AFC NORTH	W	L	Т	Pct
Pittsburgh	13	3	0	.813
Baltimore	9	7	0	.563
Cincinnati	7	9	0	.438
Cleveland	0	16	0	.000
AFC SOUTH	W	L	Т	Pct
Jacksonville	10	6	0	.625
* Tananaaaa		7		
* Tennessee	9	1	0	.563
Indianapolis	9 4	12	0	.250
		-	-	
Indianapolis	4	12	0	.250
Indianapolis Houston	4	12 12	0	.250 .250
Indianapolis Houston AFC WEST	4 4 W 10	12 12 L	0 0 T	.250 .250 Pct
Indianapolis Houston AFC WEST Kansas City	4 4 W 10	12 12 L 6	0 0 T 0	.250 .250 Pct .625

NFC EAST	W	L	т	Pct
Philadelphia	13	3	0	.813
Dallas	9	7	0	.563
Washington	7	9	0	.438
New York Giants	3	13	0	.188
NFC NORTH	W	L	Т	Pct
Minnesota	13	3	0	.813
Detroit	9	7	0	.563
Green Bay	7	9	0	.438
Chicago	5	11	0	.313
NFC SOUTH	W	L	Т	Pct
New Orleans	11	5	0	.688
* Carolina	11	5	0	.688
* Atlanta	10	6	0	.625
Tampa Bay	5	11	0	.313
NFC WEST	W	L	Т	Pct
Los Angeles Rams	11	5	0	.688
Seattle	9	7	0	.563
Arizona	8	8	0	.500
San Francisco	6	10	0	.375
* Wild Card for Playor	ffs			





2016 SEASON (9-7 REGULAR SEASON, O-O PLAYOFFS) · 2ND PLACE AFC SOUTH

DATE	OPPONENT	SCORE	W/L	ATT
Sep. 11	MINNESOTA	16-25	L	63,816
Sep. 18	at Detroit	16-15	W	58,466
Sep. 25	OAKLAND	10-17	L	62,370
Oct. 2	at Houston	20-27	L	71,815
Oct. 9	at Miami	30-17	W	64,425
Oct. 16	CLEVELAND	28-26	W	60,897
Oct. 23	INDIANAPOLIS	26-34	L	65,470
Oct. 27	JACKSONVILLE	36-22	W	61,619
Nov. 6	at San Diego	35-43	L	52,281
Nov. 13	GREEN BAY	47-25	W	69,116
Nov. 20	at Indianapolis	17-24	L	65,048
Nov. 27	at Chicago	27-21	W	59,494
Dec. 11	DENVER	13-10	W	68,780
Dec. 18	at Kansas City	19-17	W	68,084
Dec. 24	at Jacksonville	17-38	L	59,621
Jan. 1	HOUSTON	24-17	W	65,205

	TITANS	OPP
Total First Downs	322	324
Rushing	115	70
Passing	175	227
Penalty	32	27
3rd Down: Made/Att	100/217	77/210
3rd Down Pct.	46.1	36.7
4th Down: Made/Att	4/11	12/22
4th Down Pct.	36.4	54.5
Possession Avg.	30:32	29:28
Total Net Yards	5728	5720
Avg. Per Game	358.0	357.5
Total Plays	1008	1031
Avg. Per Play	5.7	5.5
Net Yards Rushing	2187	1413
Avg. Per Game	136.7	88.3
Total Rushes	476	356
Net Yards Passing	3541	4307
Avg. Per Game	221.3	269.2
Sacked/Yards Lost	28/179	40/278
Gross Yards	3720	4585
Att./Completions	504/307	635/388
Completion Pct.	60.9	61.1
Had Intercepted	11	12
Punts/Average	77/44.2	72/46.7
Net Punting Avg.	77/38.6	72/40.9
Penalties/Yards	110/1012	137/1191
Fumbles/Ball Lost	17/7	12/6
Touchdowns	46	43
Rushing	16	10
Passing	29	25
Returns	1	8

BY PERIODS		1	2		_	4 01		PTS
Team		77	149		9 9		•	381
Opponents		97	95	/	5 11	1 ()	378
SCORING	TD	RU	PA	RT	PAT	FG	s	TP
Succop	0	0	0	0	39/41	22/24	0	105
Murray	12	9	3	0			0	72
Matthews	9	0	9	0			0	54
Walker	7	0	7	0			0	42
Henry	5	5	0	0			0	30
Wright	3	0	3	0			0	18
Fasano	2	0	2	0			0	12
An. Johnson	2	0	2	0			0	12
Mariota	2	2	0	0			0	12
Sharpe	2	0	2	0			0	12
D. Jones	1	0	0	1			0	6
Lewan	1	0	1	0			0	6
Team	46	16	29	1	39/41	22/24	0	381
Opponents	43	10	25	8	35/40	27/32	1	378

2-Pt Conversions: TM 0-5, OPP 1-3

FUM/Lost: Mariota 9/5, Murray 3/1, Mariani 2/0, Cassel 1/0, Matthews 1/1, Walker 1/0

RUSHING	No	Yds	Avg	Lg	TD
Murray	293	1287	4.4	75t	9
Henry	110	490	4.5	22	5
Mariota	60	349	5.8	41	2
Andrews	2	15	7.5	9	0
Mariani	1	15	15.0	15	0
Wright	1	15	15.0	15	0
Walker	2	11	5.5	8	0
Cassel	4	3	8.0	3	0
Fowler	1	3	3.0	3	0
Sharpe	1	1	1.0	1	0
Blake	1	-2	-2.0	-2	0
Team	476	2187	4.6	75t	16
Opponents	356	1413	4.0	68t	10

30

307

51

504

635

Yards

58.8

50.0

60.9

61.1

3426

284

3720

10

Yds/Att

5.57

5.00

7.38

7.22

RECEIVING	No	Yds	Avg	Lg	TD
Matthews	65	945	14.5	60	9
Walker	65	800	12.3	47	7
Murray	53	377	7.1	35	3
Sharpe	41	522	12.7	34t	2
Wright	29	416	14.3	48t	3
Douglas	15	210	14.0	35	0
Henry	13	137	10.5	29	0
An. Johnson	9	85	9.4	20	2
Fasano	8	83	10.4	17	2
Supernaw	4	62	15.5	30	0
Amaro	3	59	19.7	26	0
Fowler	1	14	14.0	14	0
Lewan	1	10	10.0	10t	1
Team	307	3720	12.1	60	29
Opponents	388	4585	11.8	58	25

INTERCEPTIONS	No	Yds	Avg	Lg	TD
Cox	3	3	1.0	3	0
McCain	2	33	16.5	33	0
McCourty	2	7	3.5	6	0
Woodyard	1	21	21.0	21	0
Stafford	1	4	4.0	4	0
Searcy	1	0	0.0	0	0
Sims	1	0	0.0	0	0
Williamson	1	0	0.0	0	0
Team	12	68	5.7	33	0
Opponents	11	203	18.5	77t	3

PUNTING	No	Yds	Avg	Net	TB	In	Lg	В
Kern	77	3402	44.2	38.6	4	32	71	0
Team	77	3402	44.2	38.6	4	32	71	0
Opponents	72	3360	46.7	40.9	9	22	72	0

PUNI RETURN	S NO	FC	Yas	Avg	Lg	עו
Mariani	29	22	235	8.1	18	0
Blake	1	0	1	1.0	1	0
Team	30	22	236	7.9	18	0
Opponents	36	27	347	9.6	74t	2
KICKOFF RETU	IRNS	No	Yds	Avg	Lg	TD
Mariani		26	560	21.5	37	0
Andrews		4	37	9.3	17	0
\ \ / mi au lo t		2	22	10.7	4.5	0

vviigiit	J	32	10.7	10	U
Team	33	629	19.1	37	0
Opponents	21	462	22.0	61	0
FIELD GOALS	1-19	20-29	30-39	40-49	50+
Succop	1/1	4/4	6/6	8/8	3/5
Team	1/1	4/4	6/6	8/8	3/5

0/0

TEAM/Succop: (28G) (51N,46G) (34G) (48G,26G) (40G) (58N) (48G,44G) (32G,22G,33G) () (51G,23G) (47G) (19G,31G) (53G,41G) (39G,53G) (42G) (35G)

7/7 9/10 6/9

5/6

OPP: (37N,56N,50G,33G,45G,30G) (42G,27G) (52G) (53G,48N,45G) (24G) (45G,37G) (28G,33G) () (32G,23G, 36G) (29G,38G) (42N,49G) () (34G) (34G) (29G,48G,56G,50G) (45N,26G)

SACKS

Opponents

Orakpo 10.5, Morgan 9, Casey 5, Spence 3, Williamson 2, Woodyard 2, D. Jones 1.5, Klug 1.5, Byard 1, Dodd 1, Stafford 1, Wallace 1, (team) 1, Au. Johnson 0.5

Titans 40, Opponents 28

TACKLES (Solo-Assists-Total)Williamson (76-73-149), Woodyard (52-36-88), Spence (41-36-77), McCourty (56-8-64), Byard (42-21-63), Stafford (42-16-58), 77), MicCounty (32-60-9), Byant (422-1935), Staintof, 12-10-1935, Orakpo (40-15-55), Searcy (39-12-51), Casey (38-13-51), Morgan (29-21-50), R. Johnson (33-15-48), McCain (37-7-44), Blake (32-5-37), Cox (33-3-36), Jones (18-11-29), Klug (14-11-25), Sims (17-1-18), Woods (11-6-17), Bass (8-8-16), Au. Johnson (13-2-15), Wallace (9-6-15), Blackson (7-7-14), Dodd (6-3-9), Palmer (2-0-2), An. Woods (2-0-2), Abdesmad (1-0-1), Reed (1-0-1) 0-1), Team (1-0-1) Team Totals: 700-336-1.036

USUAL STARTING LINEUP

OFFEN	DE .
WR	Rishard Matthews (18)
TE	Delanie Walker (82)
LT	Taylor Lewan (77)
LG	Quinton Spain (67)
С	Ben Jones (60)
RG	Josh Kline (64)
RT	Jack Conklin (78)
TE	Anthony Fasano (80)
WR	Tajaé Sharpe (19)

Marcus Mariota (8)

DeMarco Murray (29)

RB

DaQuan Jones (90) DE NT Al Woods (96) Jurrell Casey (99)

Derrick Morgan (91)/David Bass (51) Wesley Woodyard (59)/Sean Spence (55) OLB ILB

Avery Williamson (54) Brian Orakpo (98) OLB Jason McCourty (30) СВ SS Da'Norris Searcy (21)

Rashad Johnson (25)/Kevin Byard (31)/Daimion FS Stafford (24)

СВ Brice McCain (23)/Perrish Cox (20) **SPECIALISTS**

Ryan Succop (4) Brett Kern (6) KR/PR Marc Mariani (87)

Pro Bowl All-Pro

GM: Jon Robinson; Head Coach: Mike Mularkey Asst. Coaches: Dick LeBeau (asst. HC/def. coord.), Terry Robiskie (off. coord.), Bobby April (ST coord.*), Brandon Blaney (def. asst.), Bob Bratkowski (WR), Sylvester Croom (RB), Nick Eason (DL), Russ Grimm (OL), Steve Hoffman (ST asst.*), Steve Jackson (asst. secondary), Jason Michael (QB), Arthur Smith (TE), Lou Spanos (LB), Luke Steckel (off. asst.), Mike Sullivan (asst. OL), Deshea Townsend (secondary), Jason Tucker (asst. WR), Steve Watterson (asst. HC/

strength and cond.), Keith Willis (asst. DL)
* April - special teams coordinator first four games; Hoffman special teams assistant first four games, special teams coordinator final 12 games

AMERICAN FOOTBALL CONFERENCE STANDINGS

AFC EAST	W	L	Т	Pct
New England	14	2	0	.875
* Miami	10	6	0	.625
Buffalo	7	9	0	.438
New York Jets	5	11	0	.313
AFC NORTH	W	L	Т	Pct
Pittsburgh	11	5	0	.688
Baltimore	8	8	0	.500
Cincinnati	6	9	1	.406
Cleveland	1	15	0	.063
AFC SOUTH	W	L	Т	Pct
Houston	9	7	0	.563
Tennessee	9	7	0	.563
Indianapolis	8	8	0	.500
Jacksonville	3	13	0	.188
AFC WEST	W	L	Т	Pct
Kansas City	12	4	0	.750
* Oakland	12	4	0	.750
Denver	9	7	0	.563
San Diego	5	11	0	313

NATIONAL FOOTBALL CONFERENCE STANDINGS

NFC EAST	W	L	Т	Pct
Dallas	13	3	0	.813
* New York Giants	11	5	0	.688
Washington	8	7	1	.531
Philadelphia	7	9	0	.438
NFC NORTH	W	L	Т	Pct
Green Bay	10	6	0	.625
* Detroit	9	7	0	.563
Minnesota	8	8	0	.500
Chicago	3	13	0	.188
NFC SOUTH	W	L	Т	Pct
Atlanta	11	5	0	.688
Tampa Bay	9	7	0	.563
New Orleans	7	9	0	.438
Carolina	6	10	0	.375
NFC WEST	W	L	Т	Pct
Seattle	10	5	1	.656
Arizona	7	8	1	.469
Los Angeles	4	12	0	.250
San Francisco	2	14	0	.125

* Wild Card for Playoffs



PASSING

Cassel

Murray

Team

2

29

25

50

10t

60

58

2

11

5/23

28/179

40/278

0/0

Rating

71.0

104.2 93.7

2015 SEASON (3-13 REGULAR SEASON, O-O PLAYOFFS) · 4TH PLACE AFC SOUTH

DATE	OPPONENT	SCORE	W/L	ATT
Sep. 13	at Tampa Bay	W	42-14	63,945
Sep. 20	at Cleveland	L	14-28	67,431
Sep. 27	INDIANAPOLIS	L	33-35	65,920
Oct. 11	BUFFALO	L	13-14	65,670
Oct. 18	MIAMI	L	10-38	62,342
Oct. 25	ATLANTA	L	7-10	63,329
Nov. 1	at Houston	L	6-20	71,630
Nov. 8	at New Orleans	W	34-28*	73,075
Nov. 15	CAROLINA	L	10-27	63,591
Nov. 19	at Jacksonville	L	13-19	60,121
Nov. 29	OAKLAND	L	21-24	58,075
Dec. 6	JACKSONVILLE	W	42-39	57,355
Dec. 13	at New York Jets	L	8-30	78,160
Dec. 20	at New England	L	16-33	66,829
Dec. 27	HOUSTON	L	6-34	62,153
Jan. 3	at Indianapolis	L	24-30	65,733
* Overtime				
		TITA	NS	OPP

		TITAN	IS		OPP
Total First Downs		29	98		317
Rushing		6	66		101
Passing		19	95		192
Penalty		3	37		24
3rd Down: Made/Att		64/20)1		92/216
3rd Down Pct.		31	.8		42.6
4th Down: Made/Att		7/1	15		4/12
4th Down Pct.		46	.7		33.3
Possession Avg.		29:2	25		30:35
Total Net Yards		498	38		5475
Avg. Per Game		311	.8		342.2
Total Plays		97	76		1003
Avg. Per Play		5	.1		5.5
Net Yards Rushing		148	35		1797
Avg. Per Game		92	.8		112.3
Total Rushes		37	71		462
Net Yards Passing		350	03		3678
Avg. Per Game		218	.9		229.9
Sacked/Yards Lost		54/39	90		39/271
Gross Yards		389	93		3949
Att./Completions		551/34	12		502/319
Completion Pct.		62	.1		63.5
Had Intercepted		1	17		11
Punts/Average		88/47	.4		74/48.2
Net Punting Avg.		88/40	.3		74/43.0
Penalties/Yards		93/77	79		112/982
Fumbles/Ball Lost		25/1	16		16/8
Touchdowns		3	37		51
Rushing		1	10		11
Passing		2	25		34
Returns			2		6
BY PERIODS 1	2	3	4	ОТ	PTS

Opponents		96	127	7	5 12	5	0	423
SCORING	TD	RU	PA	RT	PAT	FG	s	TP
Succop	0	0	0	0	29/31	14/16	0	71
Walker	6	0	6	0			0	38
Green-Beckha	m 4	0	4	0			0	26
Andrews	3	3	0	0			0	18
Mariota	3	2	1	0			0	18
Wright	3	0	3	0			0	18
McCluster	2	1	1	0			0	14
Douglas	2	0	2	0			0	12
Fasano	2	0	2	0			0	12
Fowler	2	1	1	0			0	12
Sankey	2	1	1	0			0	12
Stevens	2	0	2	0			0	12
Cobb	1	1	0	0			0	6
Hunter	1	0	1	0			0	6
McBride	1	0	1	0			0	6
Mettenberger	1	1	0	0			0	6
Sensabaugh	1	0	0	1a			0	6
Woodyard	1	0	0	1b			0	6
Team Opponents	37 51	10 11	25 34	2 6	29/31 48/50	14/16 23/27	0	299 423

2-Pt Conversions: Green-Beckham, McCluster, Walker, TM

FUM/Lost: Mariota 10/6. Mettenberger 4/2. Douglas 2/1. McCluster 2/2, Sankey 2/1, West(TM) 2/2, Andrews 1/1, Gallik 1/0, Supernaw 1/1

RUSHING	No	Yds	Avg	Lg	TD
Andrews	143	520	3.6	38	3
Mariota	34	252	7.4	87t	2
McCluster	55	247	4.5	44	1
Sankey	47	193	4.1	16	1
Cobb	52	146	2.8	12	1
West	16	51	3.2	12	0
	 _				

vvest		16	51	3.2	12	U					
PASSING	Att	Cn	np	Pct	Yards	Yds/Att	TD	Int	Lg	Sk/Yds	Rating
Mariota	370	2	30	62.2	2818	7.62	19	10	61t	38/258	91.5
Mettenberger	166	1	01	60.8	935	5.63	4	7	57t	13/98	66.7
Tanney	14		10	71.4	99	7.07	1	0	29	3/34	114.9
Andrews	1		1	100.0	41	41.00	1	0	41t	0/0	158.3
Team	551	3	42	62.1	3893	7.07	25	17	61t	54/390	85.5
Opponents	502	3	19	63.5	3949	7.87	34	11	69t	39/271	101.3

5-13 KEUULAK S	PASUN	ט־ט	PLAY	ntr21	• 41
Walker	1	36	36.0	36	0
Wright	5	36 17	36.0	13	0
Fowler	7	13	1.9	3	1
McBride	1	8	8.0	8	0
Mettenberger	9	8	0.9	5t	1
Douglas	1	-6	-6.0	-6	Ó
Team	371	1485	4.0	87t	10
Opponents	462	1797	3.9	32	11
.,,,					
RECEIVING	No	Yds	Avg	Lg	TD
Walker	94	1088	11.6	61t	6
Douglas	36	411	11.4	51	2
Wright	36	408	11.3	52t	3
Green-Beckham	32	549	17.2	47t	4
McCluster	31	260	8.4	35	1
Fasano	26	289	11.1	33	2
Hunter	22	264	12.0	29	1
Andrews	21	174	8.3	23	0
Sankey	14	139	9.9	30	1
Stevens	12	121	10.1	27	2
Fowler	5	44	8.8	19	1
Coffman	4	42	10.5	16	0
Supernaw	3	32	10.7	16	0
Turzilli	2	25	12.5	18	0
McBride	2	8	4.0	7	1
Mariota	1	41	41.0	41t	1
Cobb	1	-2	-2.0	-2	0
Team	342	3893	11.4	61t	25
Opponents	319	3949	12.4	69t	34
INTERCEPTIONS	No	Yds	Avg	Lg	TD
Brown	2	45	22.5	45	0
Sensabaugh	2	42	21.0	26t	1
Griffin	1	29	29.0	29	0
Cox	i	27	27.0	27	Ö
Bass	1	8	8.0	8	Ö
Mount	1	8	8.0	8	Ō
Searcy	1	5	5.0	5	Ö
Webb	1	0	0.0	0	Ō
Williamson	1	0	0.0	0	0
Team	11	164	14.9	45	1

Cox			1	27	27.0	2	7	0
Bass			1	8	8.0		8	0
Mount			1	8	8.0		8	0
Searcy			1	5	5.0		5	0
Webb			1	0	0.0		0	0
Williamson			1	0	0.0		0	0
Team			11	164	14.9	4	5	1
Opponents			17	263	15.5	69	t	3
PUNTING	No	Yds	Avg	Net	TB	In	Lg	В
Kern	88	4175	47.4	40.3	1	34	61	0
Team	88	4175	47.4	40.3	1	34	61	0
Opponents	74	3568	48.2	43.0	4	24	65	0
Opponents	74	3568	48.2	43.0	4	24	65	0
Opponents PUNT RETUR		3568 No	48.2 FC	43.0 Yds	4 Avg	24 L		TD

Micolusici	27	10	211	0.0	01	0
Douglas	11	2	73	6.6	18	0
Cox	3	0	17	5.7	9	0
Team	38	17	307	8.1	37	0
Opponents	47	23	605	12.9	78t	1
KICKOFF RET	JRNS	No	Yds	Avg	Lg	TD
McCluster		13	285	21.9	32	0
McBride		10	190	19.0	31	0
Sankey		9	192	21.3	34	0
Andrews		1	13	13.0	13	0
Team		33	680	20.6	34	0
Opponents		22	599	27.2	75	0

					-
FIELD GOALS	1-19	20-29	30-39	40-49	50+
Succop	0/0	3/3	3/3	7/7	1/3
Team	0/0	3/3	3/3	7/7	1/3
Opponents	1/1	6/6	9/9	6/9	1/2

TEAM/Succop: () () (38G,21G) (21G,41G) (37G) () (35G,44G) (51G,29G,55N) (45G) (47G,49G,53N) () () () (49G) () (49G) **OPP**: () () () () (30G) (27G,47N) (38G,24G) (46B) (48G, 19G) (31G,32G,20G,36G) (24G) ()(53N,47G,27G,42G) (43G,48N,38G,42G,32G) (22G,36G) (49G,52G,35G)

299

Casey 7, Orakpo 7, Woodyard 5, Morgan 4.5, Klug 4, Williamson 3.5, Blackson 2.5, Bass 1.5, Griffin 1, Stafford 1, Tavai 1, Brown 0.5, Searcy 0.5 Titans 39, Opponents 54

TACKLES (Solo-Assists-Total)Williamson (79-58-137), Woodyard (70-40-110), Griffin (67-34-101), Brown (65-33-98), Casey (48-38-86), Jones (45-22-67), 101), Brown (65-33-98), Casey (48-38-86), Jones (45-22-67), Orakpo (44-20-64), Sensabaugh (42-16-58), Searcy (41-13-54), Bass (23-19-42), Morgan (20-14-34), Cox (26-5-31), Woods (14-17-31), Klug (13-13-26), Webb (20-2-22), Stafford (16-4-20), Blackson (10-9-19), Hill (7-12-19), Wreh-Wilson (16-1-17), McCourty (10-6-16), Riggs (6-0-6), Huff (5-1-6), Pitoitua (2-2-4), Tavai (2-1-3), Martin (1-2-3), Johnson (1-1-2), Mount (0-1-1) Team Totals: 692-382-1.074

Delanie Walker (82)

USUAL STARTING LINEUP

WR Harry Douglas (83) ΤE

Taylor Lewan (77) Byron Bell (76)/Quinton Spain (60) LG Brian Schwenke (62)/Andy Gallik (69) RG

Chance Warmack (70) Jeremiah Poutasi (73)/Byron Bell (76)

RT Craig Stevens (88)/Anthony Fasano (80) Kendall Wright (13) ΤE WR

QB Marcus Mariota (8) RB Antonio Andrews (26)

OFFENSE

DaQuan Jones (90) Al Woods (96)/Sammie Hill (94) DE NT

Jurrell Casey (99)

Derrick Morgan (91)/David Bass (51) Wesley Woodyard (59) OLB ILB

Avery Williamson (54) Brian Orakpo (98) OLB Perrish Cox (29) СВ SS Da'Norris Searcy (21) Michael Griffin (33) FS

Coty Sensabaugh (24)

SPECIAL ISTS

Ryan Succop (8) P Brett Kern (6)
KR/PR Dexter McCluster (22)

Pro Bowl All-Pro

GM: Ruston Webster; Head Coach: Ken Whisenhunt (first

GM: Rustoil vester, Read Coach: And Winselmill (list seven games), Mike Mularkey (final nine games)

Asst. Coaches: Dick LeBeau (asst. HC/def.), Ray Horton (def. coord.), Jason Michael (off. coord.), Steve Watterson (strength and cond.), Bob Bostad (OL.), Steve Brown (asst. secondary), Louie Cioffi (secondary), Sylvester Croom (RB), Nick Eason (asst. DL.), Steve Hoffman (ST asst.), Shawn Lefferson (MS), Nick Regray (ST.), Conpon Matthewic (auch) Jefferson (WR), Nate Kaczor (ST), Cannon Matthews (qual. ctl. coord. - def.), John McNulty (QB), Mike Mularkey (TE*), Arthur Smith (asst. TE*), Giff Smith (DL), Lou Spanos (LB), Luke Steckel (off. asst.), Mike Sullivan (asst. OL), Jason Tucker (asst. WR)

Mularkey - tight ends coach first seven games, head coach final nine games; Smith - assistant tight ends coach first sev-en games, tight ends coach final nine games

AMERICAN FOOTBALL CONFERENCE STANDINGS

AFC EAST	W	L	Т	Pct
New England	12	4	0	.750
New York Jets	10	6	0	.625
Buffalo	8	8	0	.500
Miami	6	10	0	.375
AFC NORTH	W	L	Т	Pct
Cincinnati	12	4	0	.750
* Pittsburgh	10	6	0	.625
Baltimore	5	11	0	.313
Cleveland	3	13	0	.188
AFC SOUTH	W	L	Т	Pct
Houston	9	7	0	.563
Indianapolis	8	8	0	.500
Jacksonville	5	11	0	.313
Tennessee	3	13	0	.188
AFC WEST	W	L	Т	Pct
Denver	12	4	0	.750
* Kansas City	11	5	0	.688
Oakland	7	9	0	.438
San Diego	4	12	0	2508

NATIONAL FOOTBALL CONFERENCE STANDINGS

NFC EAST	W	L	Т	Pct
Washington	9	7	0	.563
Philadelphia	7	9	0	.438
New York Giants	6	10	0	.375
Dallas	4	12	0	.250
NFC NORTH	W	L	Т	Pct
Minnesota	11	5	0	.688
* Green Bay	10	6	0	.625
Detroit	7	9	0	.438
Chicago	6	10	0	.375
NFC SOUTH	W	L	Т	Pct
Carolina	15	1	0	.938
Atlanta	8	8	0	.500
New Orleans	7	9	0	.438
Tampa Bay	6	10	0	.375
NFC WEST	W	L	Т	Pct
Arizona	13	3	0	.813
* Seattle	10	6	0	.625
St. Louis	7	9	0	.438
San Francisco	5	11	0	.3135

* Wild Card for Playoffs



Team



2014 SEASON (2-14 REGULAR SEASON, O-O PLAYOFFS) • 4TH PLACE AFC SOUTH

DATE	OPPONENT	SCORE	W/L	ATT
Sep. 7	at Kansas City	26-10	W	73,569
Sep. 14	DALLAS	10-26	L	69,143
Sep. 21	at Cincinnati	7-33	L	56,743
Sep. 28	at Indianapolis	17-41	L	64,757
Oct. 5	CLEVELAND	28-29	L	69,143
Oct. 12	JACKSONVILLE	16-14	W	69,143
Oct. 19	at Washington	17-19	L	75,227
Oct. 26	HOUSTON	16-30	L	69,143
Nov. 9	at Baltimore	7-21	L	70,914
Nov. 17	PITTSBURGH	24-27	L	69,143
Nov. 23	at Philadelphia	24-43	L	69,596
Nov. 30	at Houston	21-45	L	71,714
Dec. 7	NEW YORK GIANTS	7-36	L	69,143
Dec. 14	NEW YORK JETS	11-16	L	69,143
Dec. 18	at Jacksonville	13-21	L	61,202
Dec. 28	INDIANAPOLIS	10-27	L	69,143
		TITAN	S	OPP

	TITANS	OPP
Total First Downs	258	357
Rushing	75	119
Passing	159	211
Penalty	24	27
3rd Down: Made/Att	59/196	94/227
3rd Down Pct.	30.1	41.4
4th Down: Made/Att	6/17	5/11
4th Down Pct.	35.3	45.5
Possession Avg.	27:31	32:29
Total Net Yards	4859	5968
Avg. Per Game	303.7	373.0
Total Plays	919	1099
Avg. Per Play	5.3	5.4
Net Yards Rushing	1447	2195
Avg. Per Game	90.4	137.2
Total Rushes	356	515
Net Yards Passing	3412	3773
Avg. Per Game	213.3	235.8
Sacked/Yards Lost	50/326	39/222
Gross Yards	3738	3995
Att./Completions	513/299	545/347
Completion Pct.	58.3	63.7
Had Intercepted	16	12
Punts/Average	89/46.3	73/46.0
Net Punting Avg.	89/40.8	73/41.2
Penalties/Yards	111/961	93/731
Fumbles/Ball Lost	23/10	7/4
Touchdowns	28	48
Rushing	6	17
Passing	20	28
Returns	2	3

BY PERIODS Team Opponents		40 105	94 110		3 73 4 07 12)	PTS 254 438
SCORING	TD	RU	PA	RT	PAT	FG	S	TP
Succop	0	0	0	0	27/27	19/22	0	84
Wright	6	0	6	0			0	36
Walker	4	0	4	0			0	24
Hunter	3	0	3	0			0	18
Greene	2	2	0	0			0	12
Sankey	2	2	0	0			0	12
L. Washington	2	0	2	0			0	12
N. Washington	2	0	2	0			0	12
Battle	1	1	0	0			0	6
Coffman	1	0	1	0			0	6
Hagan	1	0	1	0			0	6
Huff	1	0	0	1b			0	6
Locker	1	1	0	0			0	6
McCluster	1	0	1	0			0	6
McCourty	1	0	0	1a			0	6
Team	28	6	20	2	27/27	19/22	1	254
Opponents	48	17	28	3	47/47	33/39	2	438

2-Pt Conversions: TM 0-1, OPP 0-1

FUM/Lost: Mettenberger 4/2, Locker 3/1, L. Washington 3/1, Whitehurst 3/0, Sankey 2/2, Spencer 2/0, Walker 2/0, Greene 1/1, McCluster 1/1, Schwenke 1/1, Wright 1/1

RUSHING	No	Yds	Avg	Lg	TD
Sankey	152	569	3.7	22	2
Greene	94	392	4.2	52	2
Locker	22	142	6.5	29	1
McCluster	40	131	3.3	16	0
Whitehurst	20	90	4.5	23	0
L. Washington	13	57	4.4	16	0
Wright	4	54	13.5	38	0
Battle	5	9	1.8	5	1
Mettenberger	5	4	8.0	8	0

PASSING	Att	Cmp	Pct	Yards	Yds/Att	TD	Int	Lg	Sk/Yds	Rating
Whitehurst	185	105	56.8	1,236	7.17	7	2	75t	18/103	87.4
Mettenberger	179	107	59.8	1,412	7.89	8	7	80t	18/138	83.4
Locker	146	86	58.9	993	6.80	5	7	61t	14/85	70.9
Palmer	3	1	33.3	7	2.33	0	0	7	0/0	42.4
Team	513	299	58.3	3,738	7.29	20	16	80t	50/326	81.0
Opponents	545	347	63.7	3,995	7.33	28	12	80	39/222	93.6

Palmer		1	-1	-1.0	-1	0
Team		356	1447	4.1	52	6
						-
Opponents		515	2195	4.3	62t	17
DECENTING.		NI-	V-I-		1.0	TD
RECEIVING		No	Yds	Avg	Lg	TD
Walker		63	890	14.1	68	4
Wright		57	715	12.5	48	6
N. Washington		40	647	16.2	80t	2
Hunter		28	498	17.8	75t	3
McCluster		26	197	7.6	25	1
L. Washington		22	159	7.2	25	2
Hagan		19	254	13.4	38t	1
Sankey		18	133	7.4	18	0
Coffman		6	64	10.7	18	1
Durham		6	54	9.0	14	0
Battle		5	28	5.6	12	0
Stevens		2	26	13.0	20	0
Thompson		2	24	12.0	13	0
Andrews		2	11	5.5	6	0
Greene		1	13	13.0	13	0
Klug		1	9	9.0	9	0
						-
Schwenke		1	6	6.0	6	0
Whitehurst		0	10		10	0
Team			3738	12.5	80t	20
Opponents		347	3995	11.5	80	28
INTERCEPTIONS		No	Yds	Avg	Lg	TD
McCourty		3	0	0.0	0	0
Woodyard		2	20	10.0	13	0
Griffin		2	12	6.0	12	0
Wreh-Wilson		1	34	34.0	34	0
Stafford		1	33	33.0	33	0
Huff		1	23	23.0	23t	1
Ghee		1	0	0.0	0	0
Wilson		i	Ö	0.0	Ö	Ö
Team		12	122	10.2	34	1
Opponents		16	214	13.4	67	1
Opponents		10	214	13.4	01	
PUNTING No	Yds	Avg	Net	тв	In Lg	В
	4118			7	28 79	1
	4118	46.8 46.3		7	28 79 28 79	1
				-		-
Opponents 73	3356	46.0	41.2	7	26 69	0
PUNT RETURNS	No	FC	Yds	Avg	Lg	TD
McCluster	22	14	155	7.0	48	0
L. Washington	7	4	47	6.7	10	0

Griffin	1	0	5	5.0	5	0
Team	30	18	207	6.9	48	0
Opponents	43	25	350	8.1	30	0
KICKOFF RETU	IRNS	No	Yds	Avg	Lg	TD
L. Washington		31	738	23.8	52	0
Sankey		7	198	28.3	42	0
Andrews		5	110	22.0	27	0
Battle		2	43	21.5	22	0
Klug		2	32	16.0	20	0
Martin		1	0	0.0	0	0
Team		48	1121	23.4	52	0
Opponents		31	855	27.6	107t	1
FIELD GOALS		1-19	20-29	30-39	40-49	50+
Succop		0/0	5/5	7/7	5/8	2/2
Team		0/0	5/5	7/7	5/8	2/2

Titans/Succop: (36G,31G,46G,47G) (47G) (40N,44N) (36G) () (25G,21G,42G) (36G) (35G) () (20G) (20G) () (42N) (40G, 33G,51G) (50G,23G) (31G)

1/1

9/9 12/12

7/11

OPP: (35G,48N) (48G,44G,51G,48G) (29G) (31G,30G) (38G,42G) (55B)(31G,31G,27G,22G) (30G,29G,49G) () (49G,23G) (36G,26G,49N,35G,30G,50G) (37G,43B) (20G,19G,36G,52G,42G) (53N,51G) () (23G,46N,26G)

SACKS

Opponents

Morgan 6.5, Casey 5, Griffin 3, Hill 3, Williamson 3, Woodyard 2.5, Klug 2, Phillips TM 2, Pitoitua 2, Wimbley 2, Groves 1, Huff 1, D. Jones 1, Pollard 1, Sensabaugh 1, Stafford 1, Wilson 1,

Titans 39, Opponents 50

TACKLES (Solo-Assists-Total)
Woodyard (66-68-134), Griffin (83-32-115), Williamson (55-52-107), Casey (58-28-86), McCourty (77-8-85), Morgan (52-30-82), Wilson (49-16-65), Wreh-Wilson (47-10-57), Hill (30-17-47), Pitoitua (21-24-45), Sensabaugh (37-7-44), Wimbley (18-23-41), Stafford (24-9-33), Klug (21-10-31), Woods (14-17-31), Phillips (414-14-28), Martin (418-28), Pollard (224-42), Gooden (45-8) (14-14-28), Martin (10-18-28), Pollard (22-4-26), Gooden (15-9-24), Groves (12-7-19), Huff (8-6-14), Jones (7-6-13), Harris (8-1-9), Moch (3-1-4), Ghee (3-0-3), Brown (1-0-1) Team Totals: 755-417-1,172

USUAL STARTING LINEUP

ıΕ	F	F	N	s	F
•	•	_	٠.	_	_

WR Nate Washington (85) Delanie Walker (82) ΤE Taylor Lewan (77) Andy Levitre (67) Brian Schwenke (62) LG C RG Chance Warmack (70) RT Michael Oher (72)

Craig Stevens (88)/Brett Brackett (87) Kendall Wright (13) TE

WR Zach Mettenberger (7) RB Bishop Sankey (20)

DEFENSE

Ropati Pitoitua (92) Sammie Hill (94) Jurrell Casey (99) NT DT OLB Derrick Morgan (91) ILB Wesley Woodyard (59) ILB Avery Williamson (54) Kamerion Wimbley (95) OLB Blidi Wreh-Wilson (25) SS George Wilson (21) Michael Griffin (33) FS Jason McCourty (30) СВ

SPECIALISTS

Ryan Succop (8) Brett Kern (6) KR/PR Leon Washington (26)

Pro Bowl All-Pro

GM: Ruston Webster; Head Coach: Ken Whisenhunt Asst. Coaches: Ray Horton (def. coord.), Jason Michael (off. coord.), Bob Bostad (off. line), Steve Brown (asst. secondary), Louie Cioffi (secondary), Sylvester Croom (RB), Nick Eason (asst. DL), Steve Hoffman (ST asst.), Shawn Jefferson (WR), Nate Kaczor (ST), Cannon Matthews (qual. ctl. coord. - def.), John McNulty (QB), Mike Mularkey (TE), Kevin Patullo (asst. WR), Arthur Smith (asst. TE), Giff Smith (DL), Lou Spanos (LB), Luke Steckel (off. asst.), Mike Sullivan (asst. OL), Steve Watterson (strength and cond.)

AMERICAN FOOTBALL CONFERENCE STANDINGS

AFC EAST	VV			PUL
New England	12	4	0	.750
Buffalo	9	7	0	.563
Miami	8	8	0	.500
New York Jets	4	12	0	.250
AFC NORTH	W	L	Т	Pct
Pittsburgh	11	5	0	.688
 * Cincinnati 	10	5	1	.656
* Baltimore	10	6	0	.625
Cleveland	7	9	0	.438
AFC SOUTH	W	L	Т	Pct
Indianapolis	11	5	0	.688
Houston	9	7	0	.563
Jacksonville	3	13	0	.188
Tennessee	2	14	0	.125
AFC WEST	W	L	Т	Pct
Denver	12	4	0	.750
Kansas City	9	7	0	.563
San Diego	9	7	0	.563
Oakland	3	13	0	.188

NATIONAL FOOTBALL CONFERENCE STANDINGS

NFC EAST	w	L	Т	Pct
Dallas	12	4	0	.750
Philadelphia	10	6	0	.625
New York Giants	6	10	0	.375
Washington	4	12	0	.250
NFC NORTH	W	L	Т	Pct
Green Bay	12	4	0	.750
* Detroit	11	5	0	.688
Minnesota	7	9	0	.438
Chicago	5	11	0	.313
NFC SOUTH	W	L	Т	Pct
Carolina	7	8	1	.469
New Orleans	7	9	0	.438
Atlanta	6	10	0	.375
Tampa Bay	2	14	0	.125
NFC WEST	W	L	Т	Pct
Seattle	12	4	0	.750
* Arizona	11	5	0	.688
San Francisco	8	8	0	.500
St. Louis	6	10	0	.375





2013 SEASON (7-9 REGULAR SEASON, O-O PLAYOFFS) · 2ND PLACE AFC SOUTH

DATE	OPPONENT	SCORE	W/L	ATT
Sep. 8	at Pittsburgh	16-9	W	61,585
Sep. 15	at Houston	24-30*	L	71,718
Sep. 22	SAN DIEGO	20-17	W	69,143
Sep. 29	NEW YORK JETS	38-13	W	69,143
Oct. 6	KANSAS CITY	17-26	L	69,143
Oct. 13	at Seattle	13-20	L	68,127
Oct. 20	SAN FRANCISCO	17-31	L	69,143
Nov. 3	at St. Louis	28-21	W	54,617
Nov. 10	JACKSONVILLE	27-29	L	69,143
Nov. 14	INDIANAPOLIS	27-30	L	69,143
Nov. 24	at Oakland	23-19	W	46,001
Dec. 1	at Indianapolis	14-22	L	65,502
Dec. 8	at Denver	28-51	L	76,554
Dec. 15	ARIZONA	34-37*	L	69,143
Dec. 22	at Jacksonville	20-16	W	60,559
Dec. 29	HOUSTON	16-10	W	69,143
* Overtime				

	TITANS	OPP
Total First Downs	311	329
Rushing	103	108
Passing	172	191
Penalty	36	30
3rd Down: Made/Att	94/227	69/201
3rd Down Pct.	41.4	34.3
4th Down: Made/Att	11/17	7/11
4th Down Pct.	64.7	63.6
Possession Avg.	30:00	30:00
Total Net Yards	5390	5407
Avg. Per Game	336.9	337.9
Total Plays	1032	1027
Avg. Per Play	5.2	5.3
Net Yards Rushing	1894	1795
Avg. Per Game	118.4	112.2
Total Rushes	462	446
Net Yards Passing	3496	3612
Avg. Per Game	218.5	225.8
Sacked/Yards Lost	37/214	36/227
Gross Yards	3710	3839
Att./Completions	533/328	545/344
Completion Pct.	61.5	63.1
Had Intercepted	16	13
Punts/Average	79/42.9	76/45.0
Net Punting Avg.	79/39.7	76/40.0
Penalties/Yards	101/900	95/779
Fumbles/Ball Lost	27/9	24/12
Touchdowns	41	40
Rushing	16	21
Passing	22	15
Returns	3	4

BY PERIODS Team Opponents		71 76	77 83		3 5 14 8 12)	362 381
SCORING	TD	RU	PA	RT	PAT	FG	S	TP
Bironas	0	0	0	0	41/41	25/29	0	116
C. Johnson	10	6	4	0			0	60
Walker	6	0	6	0			0	36
Greene	4	4	0	0			0	24
Hunter	4	0	4	0			0	24
Fitzpatrick	3	3	0	0			0	18
N. Washington	3	0	3	0			0	18
Locker	2	2	0	0			0	12
Preston	2	0	2	0			0	12
Wright	2	0	2	0			0	12
Battle	1	1	0	0			0	6
Klug	1	0	0	1b			0	6
McCourty	1	0	0	1c			0	6
Thompson	1	0	1	0			0	6
Verner	1	0	0	1a			0	6
Team	41	16	22	3	41/41	25/29	0	362
Opponents	40	21	15	4	37/38	32/39	3	381

2-Pt Conversions: TM 0-0, OPP 1-1

FUM/Lost: Fitzpatrick 9/2, C. Johnson 3/2, Locker 3/1, Kern 2/0, Williams 2/1, Wright 2/0, Wylie(TM) 2/1, Bailey 1/1, Reynaud(TM) 1/1, Walker 1/0, L. Washington(LG) 1/0, L. Washington(TM) 1/0

RUSHING	No	Yds	Avg	Lg	TD
C. Johnson	279	1077	3.9	30t	6
Greene	77	295	3.8	29	4
Fitzpatrick	43	225	5.2	26	3
Locker	24	155	6.5	39	2
Battle	36	142	3.9	37	1
Kern	2	0	0.0	0	0

PASSING	Att	Cmp	Pct	Yards	Yds/Att	TD	Int	Lg	Sk/Yds	Rating
Fitzpatrick	350	217	62.0	2454	7.01	14	12	77t	21/109	82.0
Locker	183	111	60.7	1256	6.86	8	4	66t	16/105	86.7
Team	533	328	61.5	3710	6.96	22	16	77t	37/214	83.6
Opponents	545	344	63.1	3839	7.04	15	13	55	36/227	83.3

Reynaud			1	0	0.0	()	0
Team			462	1894	4.1	39	9	16
Opponents			446	1795	4.0	60	0	21
• • •								
RECEIVING			No	Yds	Avg	Lg	3	TD
Wright			94	1079	11.5	45	5	2
Walker			60	571	9.5	33	3	6
N. Washingto	n		58	919	15.8	77	t	3
C. Johnson			42	345	8.2	66	t	4
Hunter			18	354	19.7	57	7	4
Williams			15	178	11.9	32	2	0
Britt			11	96	8.7	15	5	0
Greene			6	39	6.5	28	3	0
Mooney			6	32	5.3	22	2	0
Preston			5	37	7.4	10	ıt	2
Battle			4	36	9.0	24	4	0
Thompson			3	13	4.3	9	t	1
Stevens			2	5	2.5	6	3	0
Shiancoe			2	2	1.0	3	3	0
Reynaud			1	4	4.0	4	4	0
Fitzpatrick			1	0	0.0	()	0
Team			328	3710	11.3	77	t	22
Opponents			344	3839	11.2	5	5	15
INTERCEPTI	ONS		No	Yds	Avg	Lg	9	TD
Verner			5	68	13.6	34	4	1
Pollard			3	36	12.0	32	2	0
Ayers			1	5	5.0		5	0
Brown			1	3	3.0	3	3	0
McCarthy			1	1	1.0		1	0
Griffin			1	0	0.0	()	0
G. Wilson			1	0	0.0	()	0
Team			13	113	8.7	34	4	1
Opponents			16	132	8.3	3	5	1
PUNTING	No	Yds	Avg	Net	тв	In	Lg	В
Kern	78	3386	43.4		2	32	63	1
Team	79	3386	42.9		2	32	63	1
Opponents	76	3422	45.0	40.0	7	28	61	0
••								

rtcyriadd	10	0	100	1.5	00	0
L. Washington	6	9	78	13.0	33	0
Williams	4	3	12	3.0	8	0
Wylie	2	0	4	2.0	4	0
Verner	1	0	11	11.0	11	0
Team	31	20	240	7.7	35	0
Opponents	35	25	210	6.0	24	0
KICKOFF RETU	RNS	No	Yds	Avg	Lg	TD
L. Washington LO	3	17	500	29.4	95	0
L. Washington TN	Л	16	481	30.1	95	0
Reynaud		15	355	23.7	40	0
Williams		5	123	24.6	37	0
Wylie		5	94	18.8	23	0
Bailey		1	0	0.0	0	0
Battle		1	26	26.0	26	0
Verner		1	17	17.0	17	0
Team		44	1096	24.9	95	0
Opponents		45	1099	24.4	46	0

135

Оррононко	-10	.000		40	٠
FIELD GOALS	1-19	20-29	30-39	40-49	50+
Bironas	0/0	10/10	8/9	5/7	2/3
Team	0/0	10/10	8/9	5/7	2/3
Opponents	2/2	6/6	6/8	15/18	3/5

Bironas/Titans: (26G,44G,27G) (48N,47G) (20G,43N,37G) (26G) (22G,32N) (38G,25G) (31G) () (39G,37G) (25G,38G) (33G,22G,23G) () () (45G,50N,24G) (45G,52G) (42G,55G,37G) **OPP:** () (50N,50N,46N) (44G,38B) (45G,47G) (29G,24G, 33G,48G) (31G,29G) (44G) (44N) (32G,44G) (48G,30G, 50G) (52G,48G,24G,32N,48N,42G) (47G,48G,45G,37G, 49G) (25G,64G,19G) (25G,47G,41G) (36G) (19G)

SACKS

Casey 10.5, Morgan 6, Brown 4, Pitoitua 4, A. Johnson 3, Wimbley 3, Klug 2, Ayers 1, Fokou 1, Mi. Martin 1, Pollard 0.5

Titans 36, Opponents 37

TACKLES (Solo-Assists-Total)

PUNT RETURNS No

Revnaud

Pollard (93-49-142), Brown (80-37-117), Griffin (71-35-106), Fokou (67-31-98), Pitoitua (42-49-91), Casey (49-41-90), McCourty (68-9-77), Verner (61-12-73), Ayers (44-12-56), Morgan (31-23-54), McCarthy (35-16-51), Hill (26-14-40), Sensabaugh (29-8-37), A Johnson (19-16-35), Wilson (25-8-33), Klug (14-12-26), Wimbley (12-12-24), Martin (9-13-22), Edwards (6-4-10), Wreh-Wilson (6-3-9), Gooden (4-3-7), Campbell (3-1-4), Stafford (1-0-1)

Team Totals: 795-408-1,203

USUAL STARTING LINEUP

ノトトヒ	NSE	
٧R	Nate Washington (85)	
Έ	Craig Stevens (88)	
.T	Michael Roos (71)	
G	Andy Levitre (67)	

LG C Brian Schwenke (62) RG Chance Warmack (70) RT David Stewart (76) TE Delanie Walker (82) Kendall Wright (13) WR

Jake Locker (10)/Ryan Fitzpatrick (4) RB Chris Johnson (28)

DEFENSE

DEFER	3E
LE	Derrick Morgan (91)
DT	Sammie Hill (94)
DT	Jurrell Casey (99)
RE	Ropati Pitoitua (92)
SLB	Akeem Ayers (56)
MLB	Moise Fokou (53)
WLB	Zach Brown (55)
LCB	Jason McCourty (30)
RCB	Alterraun Verner (20)
SS	Bernard Pollard (31)
FS	Michael Griffin (33)

SPECIALISTS

Rob Bironas (2) Brett Kern (6) KR/PR Leon Washington (26)

Pro Bowl All-Pro

GM: Ruston Webster; Head Coach: Mike Munchak Asst. Coaches: Jerry Gray (def. coord.), Dowell Loggains (off. coord.), Steve Watterson (asst. head coach/strength & cond.), Gregg Williams (senior asst./defense), Steve Brown (asst. secondary), Sylvester Croom (RB), Jonathan Gannon (def. asst./qual. ctl.), George Henshaw (TE), Steve Hoffman (ST asst.), Shawn Jefferson (WR), Nate Kaczor (ST), Bruce Matthews (OL), Brett Maxie (secondary), Keith Millard (def. asst./pass rush specialist), Chet Parlavecchio (LB), Dave Ragone (QB), Tracy Rocker (DL), Arthur Smith (OL/TE asst.)

AMERICAN FOOTBALL CONFERENCE STANDINGS

AFC EAST	W	L	Т	Pct
New England	12	4	0	.750
New York Jets	8	8	0	.500
Miami	8	8	0	.500
Buffalo	6	10	0	.375
AFC NORTH	W	L	Т	Pct
Cincinnati	11	5	0	.688
Pittsburgh	8	8	0	.500
Baltimore	8	8	0	.500
Cleveland	4	12	0	.250
AFC SOUTH	W	L	Т	Pct
Indianapolis	11	5	0	.688
Tennessee	7	9	0	.438
Jacksonville	4	12	0	.250
Houston	2	14	0	.125
AFC WEST	W	L	Т	Pct
Denver	13	3	0	.813
* Kansas City	11	5	0	.688
* San Diego	9	7	0	.563
Oakland	4	12	0	.250

NATIONAL FOOTBALL CONFERENCE STANDINGS

NFC EAST	W	L	Т	Pct
Philadelphia	10	6	0	.625
Dallas	8	8	0	.500
New York Giants	7	9	0	.438
Washington	3	13	0	.188
NFC NORTH	W	L	Т	Pct
Green Bay	8	7	1	.531
Chicago	8	8	0	.500
Detroit	7	9	0	.438
Minnesota	5	10	1	.344
NFC SOUTH	W	L	Т	Pct
Carolina	12	4	0	.750
* New Orleans	11	5	0	.688
Atlanta	4	12	0	.250
Tampa Bay	4	12	0	.250
NFC WEST	W	L	Т	Pct
Seattle	13	3	0	.813
* San Francisco	12	4	0	.750
Arizona	10	6	0	.625
St. Louis Rams	7	9	0	.438





2012 SEASON (6-10 REGULAR SEASON, 0-0 PLAYOFFS) · 3RD PLACE AFC SOUTH

DATE	OPPONENT	SCORE	W/L	ATT
Sep. 9	NEW ENGLAND	13-34	L	69,143
Sep. 16	at San Diego	10-38	L	60,804
Sep. 23	DETROIT	44-41*	W	69,143
Sep. 30	at Houston	14-38	L	71,581
Oct. 7	at Minnesota	7-30	L	57,652
Oct. 11	PITTSBURGH	26-23	W	69,143
Oct. 21	at Buffalo	35-34	W	68,836
Oct. 28	INDIANAPOLIS	13-19*	L	69,143
Nov. 4	CHICAGO	20-51	L	69,143
Nov. 11	at Miami	37-3	W	60,165
Nov. 18	BYE			
Nov. 25	at Jacksonville	19-24	L	63,323
Dec. 2	HOUSTON	10-24	L	69,143
Dec. 9	at Indianapolis	23-27	L	64,688
Dec. 17	NEW YORK JETS	14-10	W	69,143
Dec. 23	at Green Bay	7-55	L	70,508
Dec. 30 * Overtime	JACKSONVILLE	38-20	W	69,143

	TITANS	OPP
Total First Downs	260	358
Rushing	70	122
Passing	166	210
Penalty	24	26
3rd Down: Made/Att	83/217	85/214
3rd Down Pct.	38.2	39.7
4th Down: Made/Att	5/15	6/14
4th Down Pct.	33.3	42.9
Possession Avg.	27:18	32:42
Total Net Yards	5,010	5,999
Avg. Per Game	313.1	374.9
Total Plays	957	1,086
Avg. Per Play	5.2	5.5
Net Yards Rushing	1,687	2,035
Avg. Per Game	105.4	127.2
Total Rushes	378	483
Net Yards Passing	3,323	3,964
Avg. Per Game	207.7	247.8
Sacked/Yards Lost	39/254	39/241
Gross Yards	3,577	4,205
Att./Completions	540/318	564/374
Completion Pct.	58.9	66.3
Had Intercepted	16	19
Punts/Average	83/46.4	70/44.1
Net Punting Avg.	83/40.4	70/36.1
Penalties/Yards	106/847	86/717
Fumbles/Ball Lost	21/12	15/5
Touchdowns	36	55
Rushing	10	16
Passing	17	31
Returns	9	8

Team		72	94	6	6 9	5	3	330
Opponents		155	58	11	6 13	6	6	471
SCORING	TD	RU	PA	RT	PAT	FG	S	TP
Bironas	0	0	0	0	35/35	25/31	0	110
C. Johnson	6	6	0	0			0	36
Britt	4	0	4	0			0	26
Cook	4	0	4	0			0	24
Washington	4	0	4	0			0	24
Wright	4	0	4	0			0	24
Harper	3	3	0	0			0	18
Reynaud	3	0	0	3b			0	18
Brown	2	0	0	2f			0	12
Campbell	1	0	0	1a			0	6
Locker	1	1	0	0			0	6
McCarthy	1	0	0	1d			0	6
Stevens	1	0	1	0			0	6
Verner	1	0	0	1c			0	6
Witherspoon	1	0	0	1e			0	6
Team Defense	0	0	0	0			1	2
Team	36	10	17	9	35/35	25/31	1	330
Opponents	55	16	31	8	52/52	29/31	0	471

2-Pt Conversions: Britt. TM 1-1. OPP 1-2

BY PERIODS

FUM/Lost: C. Johnson 5/4, Locker 4/4, Hasselbeck 3/1, Britt 2/1, Stevens 2/0, Brown 1/0, Cook 1/1, Reynaud 1/0, Washington 1/0, Wright 1/1

RUSHING	No	Yds	Avg	Lg	TD
C. Johnson	276	1,243	4.5	94t	6
Locker	41	291	7.1	32	1
Hasselbeck	13	38	2.9	16	0
Reynaud	16	33	2.1	11	0
Harper	19	30	1.6	13	3
Mooney	5	19	3.8	8	0

		0 .0	0.0	Ü	0 100		.,			
PASSING	Att	Cmp	Pct	Yards	Yds/Att	TD	Int	Lg	Sk/Yds	Rating
Locker	314	177	2,176	56.4	6.93	10	11	71t	25/151	74.0
Hasselbeck	221	138	1,367	62.4	6.19	7	5	37	14/103	81.0
Smith	5	3	34	60.0	6.80	0	0	17	0/0	80.4
Team	540	318	3,577	58.9	6.62	17	16	71t	39/254	76.9
Opponents	564	374	4,205	66.3	7.46	31	19	82t	39/241	92.7

Ringer	2	14	7.0	9	0
Babineaux	1	10	10.0	10	0
Q. Johnson	4	5	1.3	3	0
Wright	1	4	4.0	4	0
Team	378	1,687	4.5	94t	10
Opponents	483	2,035	4.2	46	16
RECEIVING	No	Yds	Avg	Lg	TD 4
Wright	64	626	9.8	38	
Washington	46	746	16.2	71t	4
Britt	45	589	13.1	46	4
Cook	44	523	11.9	61t	4
C. Johnson	36	232	6.4	22	0
Williams	30	324	10.8	27	0
Stevens	23	275	12.0	46	1
Thompson	6	46	7.7	12	0
Hawkins	5	62	12.4	42	0
Preston	5	59	11.8	21	0
Q. Johnson	5	40	8.0	17	0
Reynaud	5	35	7.0	9	0
Ringer	3	12	4.0	6	0
Harper	1	8	8.0	8	0
Team	318	3,577	11.2	71t	17
Opponents	374	4,205	11.2	82t	31
INTERCEPTIONS	No	Yds	Avg	Lg	TD
Griffin	4	59	14.8	33	0
McCourty	4	29	7.3	28	0
Brown	3	156	52.0	79t	2
Verner	2	11	5.5	11	0
Man O a settland		40	40.0	404	

INTERCEPTIONS		No	Yds	Avg	Lg	TD
Griffin		4	59	14.8	33	0
McCourty		4	29	7.3	28	0
Brown		3	156	52.0	79t	2
Verner		2	11	5.5	11	0
McCarthy		1	49	49.0	49t	1
Witherspoon		1	40	40.0	40t	1
Babineaux		1	10	10.0	10	0
Ayers		1	2	2.0	2	0
R. Johnson		1	2	2.0	2	0
Afalava		1	0	0.0	0	0
Team		19	358	18.8	79t	4
Opponents		16	260	16.3	63t	4
PUNTING No	Yds	Avg	Net	тв	In Lg	В

Kern	81	3,855	47.6	40.4	5	30	71	2
Team	83	3,855	46.4	40.4	5	30	71	2
Opponents	70	3,084	44.1	36.1	4	29	67	1
PUNT RETUI	RNS	No	FC	Yds	Avg	L	g	TD
Reynaud		31	17	410	13.2	8′	1t	2

Campbell	0	0	65		65t	1_
Team	31	17	475	15.3	81t	3
Opponents	39	15	405	10.4	58	0
KICKOFF RETU	RNS	No	Yds	Avg	Lg	TD
Reynaud		53	1,240	23.4	105t	1
Hawkins		7	205	29.3	71	0
McCourty		1	14	14.0	14	0
Stevens		1	18	18.0	18	0
Witherspoon		1	6	6.0	6	0
Williams		0	6		6	0
Team		63	1,489	23.6	105t	1

Opponents	33	860	26.1	89t	1
FIELD GOALS	1-19	20-29	30-39	40-49	50+
Bironas	0/0	6/6	13/13	5/10	1/2
Team	0/0	6/6	13/13	5/10	1/2
Opponents	0/0	11/11	5/6	9/9	4/5

Bironas/Titans: (28G,24G) (23G) (31G,38G,41N,48N,26G) () () (22G,38G,47G,40G) ()(39G,45N,30G) (39G) (37G,38G, 53G) (38G,42N,40G,39G,33G) (37G) (57N,40G,31G,25G) (46B) () (48G)

OPP: (25G,31G) (26G) (47G,53G,33G,26G) (33G) (42G, 36G,26G) (29G,28G,52G,54N) (31G,42G) (20G,37B,44G) (40G,25G,22G) (40G) (41G) (50G) (53G,40G) (22G) (26G,48G)

SACKS

Morgan 6.5, Ayers 6, Wimbley 6, Brown 5.5, Klug 3.5, Casey 3, Mi. Martin 3, Wynn 2, Marks 1.5, Griffin 1, Witherspoon 1

Titans 39, Opponents 39

TACKLES (Solo-Assists-Total)

Ayers (79-31-110), Griffin (72-31-103), McCourty (79-14-93), Brown (70-23-93), Babineaux (66-26-92), Casey (38-42-80), Verner (66-12-78), Morgan (35-31-66), Marks (31-32-63), Witherspoon (32-16-48), McCarthy (32-13-45), Mouton (33-9-42), Mike Martin (23-17-40), Shaw (30-8-38), Wimbley (18-20-38), Sensa-baugh (23-4-27), Afalava (13-10-23), Robert Johnson (10-3-13), Diles (8-5-13), Klug (8-4-12), Wynn (6-6-12), Solomon (3-6-9), Campbell (6-0-6), Dawson (3-2-5), DaJohn Harris (1-4-5), Egboh (2-0-2) Team Totals: 787-369-1.156

USUAL STARTING LINEUP

)	FF	Εľ	٧S	Ε	

Nate Washington (85) WR Jared Cook (89) ΤE ΙT Michael Roos (71) Steve Hutchinson (73) LG Fernando Velasco (61) Leroy Harris (64)/Deuce Lutui (72) David Stewart (76) RG RT ΤE Craig Stevens (88) Kenny Britt (18) Jake Locker (10) WR QB RB Chris Johnson (28)

DEFENSE

LE Derrick Morgan (91) DT Sen'Derrick Marks (94) DT Jurrell Casey (99) RE Kamerion Wimbley (95) HB Akeem Ayers (56) Colin McCarthy (52)/Will Witherspoon (92) RLB Zach Brown (55) Jason McCourty (30) LCB RCB Alterraun Verner (20) Jordan Babineaux (26) Michael Griffin (33) SS FS

SPECIALISTS

Rob Bironas (2) Brett Kern (6) KR/PR Darius Reynaud (25)

Pro Bowl All-Pro

GM: Ruston Webster; Head Coach: Mike Munchak Asst. Coaches: Jerry Gray (def. coord.), Chris Palmer/ Dowell Loggains* (off. coord.), Steve Watterson (asst. head coach/strength & cond.), Steve Brown (asst. secondary), Frank Bush (LB), Jonathan Gannon (def. asst./qual. ctl.), Nate Kaczor (asst. off. line), Alan Lowry (ST), Bruce Mat-thews (OL), Brett Maxie (secondary), Keith Millard (def. asst./pass rush specialist), Chet Parlavecchio (ST asst.), Dave Ragone (WR), Tracy Rocker (DL), Jim Skipper (RB), Arthur Smith (off. asst./qual. ctl.), John Zernhelt (TE)

* Palmer was offensive coordinator for first 11 games; Loggains was quarterbacks coach/passing game for first 11 games and offensive coordinator for final five games.

AMERICAN FOOTBALL CONFERENCE STANDINGS

AFC EAST	w	L	т	Pct
New England	12	4	0	.750
Miami	7	9	0	.438
New York Jets	6	10	0	.375
Buffalo	6	10	0	.375
AFC NORTH	W	L	Т	Pct
Baltimore	10	6	0	.625
 * Cincinnati 	10	6	0	.625
Pittsburgh	8	8	0	.500
Cleveland	5	11	0	.313
AFC SOUTH	W	L	Т	Pct
Houston	12	4	0	.750
* Indianapolis	11	5	0	.688
Tennessee	6	10	0	.375
Jacksonville	2	14	0	.125
AFC WEST	W	L	Т	Pct
Denver	13	3	0	.813
San Diego	7	9	0	.438
Oakland	4	12	0	.250
Kansas City	2	14	0	.125

NATIONAL FOOTBALL CONFERENCE STANDINGS

NFC EAST	W	L	Т	Pct
Washington	10	6	0	.625
New York Giants	9	7	0	.563
Dallas	8	8	0	.500
Philadelphia	4	12	0	.250
NFC NORTH	W	L	Т	Pct
Green Bay	11	5	0	.688
* Minnesota	10	6	0	.625
Chicago	10	6	0	.625
Detroit	4	12	0	.250
NFC SOUTH	W	L	Т	Pct
Atlanta	13	3	0	.813
Carolina	7	9	0	.438
New Orleans	7	9	0	.438
Tampa Bay	7	9	0	.438
NFC WEST	W	L	Т	Pct
San Francisco	11	4	1	.719
* Seattle	11	5	0	.688
St. Louis	7	8	1	.469
Arizona	5	11	0	313



2011 SEASON (9-7 REGULAR SEASON, O-O PLAYOFFS) · 2ND PLACE AFC SOUTH

DATE	OPPONENT	SCORE	W/L	ATT
Sep. 11	at Jacksonville	14-16	L	61,619
Sep. 18	BALTIMORE	26-13	W	69,143
Sep. 25	DENVER	17-14	W	69,143
Oct. 2	at Cleveland	31-13	W	66,240
Oct. 9	at Pittsburgh	17-38	L	63,875
Oct. 16	BYE			
Oct. 23	HOUSTON	7-41	L	69,143
Oct. 30	INDIANAPOLIS	27-10	W	69,143
Nov. 6	CINCINNATI	17-24	L	69,143
Nov. 13	at Carolina	30-3	W	72,409
Nov. 20	at Atlanta	17-23	L	68,164
Nov. 27	TAMPA BAY	23-17	W	69,143
Dec. 4	at Buffalo	23-17	W	56,463
Dec. 11	NEW ORLEANS	17-22	L	69,143
Dec. 18	at Indianapolis	13-27	L	64,271
Dec. 24	JACKSONVILLE	23-17	W	69,143
Jan. 1	at Houston	23-22	W	71,512
* Overtime				
		TITAN	S	OPP

	TITANS	OPP
Total First Downs	281	324
Rushing	71	111
Passing	185	187
Penalty	25	26
3rd Down: Made/Att	80/218	96/236
3rd Down Pct.	36.7	40.7
4th Down: Made/Att	10/14	8/20
4th Down Pct.	71.4	40.0
Possession Avg.	27:52	32:08
Total Net Yards	5361	5682
Avg. Per Game	335.1	355.1
Total Plays	984	1080
Avg. Per Play	5.4	5.3
Net Yards Rushing	1438	2053
Avg. Per Game	89.9	128.3
Total Rushes	376	461
Net Yards Passing	3923	3629
Avg. Per Game	245.2	226.8
Sacked/Yards Lost	24/190	28/180
Gross Yards	4113	3809
Att./Completions	584/353	591/369
Completion Pct.	60.4	62.4
Had Intercepted	14	11
Punts/Average	86/43.6	83/43.7
Net Punting Avg.	86/39.4	83/36.4
Penalties/Yards	104/960	99/812
Fumbles/Ball Lost	17/8	20/12
Touchdowns	34	34
Rushing	8	10
Passing	22	21
Returns	4	3

BY PERIODS		1	2		3	<u> 4 0</u>	<u> </u>	PTS
Team		57	110	6	7 9	1	0	325
Opponents		64	79	7	4 10	0	0	317
SCORING	TD	RU	PA	RT	PAT	FG	S	TP
Bironas	0	0	0	0	34/34	29/32	0	121
Washington	8	1	7	0			0	48
Williams	5	0	5	0			0	30
C. Johnson	4	4	0	0			0	24
Britt	3	0	3	0			0	18
Cook	3	0	3	0			0	18
Avery	1	0	1	0			0	6
Babineaux	1	0	0	1a			0	6
Campbell	1	0	0	1d			0	6
D. Graham	1	0	1	0			0	6
Harper	1	1	0	0			0	6
L. Hawkins	1	0	1	0			0	6
Locker	1	1	0	0			0	6
Mariani	1	0	0	1c			0	6
McCourty	1	0	0	1b			0	6
Ringer	1	1	0	0			0	6
Stevens	1	0	1	0			0	6
Team	34	8	22	4	34/34	29/32	0	325
Opponents	34	10	21	3	32/32	27/28	0	317

2-Pt Conversions: Titans 0-0, Opponents 0-2

66

584

591

FUM/Lost: Hasselbeck 4/1, C. Johnson 3/1, Cook 2/2, Amato 1/0, Britt 1/1, Campbell 1/0, Hall 1/1, Harper 1/1, L. Hawkins 1/0, Mariani 1/0, Ringer 1/1

RUSHING	No	Yds	Avg	Lg	TD
C. Johnson	262	1047	4.0	48t	4
Ringer	59	185	3.1	25	1
Locker	8	56	7.0	17	1
Hasselbeck	20	52	2.6	21	0
Harper	17	44	2.6	12	1

319

353

369

61.6

51.5

60.4

62.4

4113

3809

Hall	6	24	4.0	12	0
Kern	1	21	21.0	21	0
Washington	2	5	2.5	3t	1
Mariani	1	4	4.0	4	0
Team	376	1438	3.8	48t	8
Opponents	461	2053	4.5	80t	10
RECEIVING	No	Yds	Avg	Lg	TD
Washington	74	1023	13.8	57	7
C. Johnson	57	418	7.3	34	0
Cook	49	759	15.5	80t	3
L. Hawkins	47	470	10.0	32	1
Williams	45	592	13.2	54	5
Ringer	28	187	6.7	18	0
Britt	17	289	17.0	80t	3
Stevens	9	166	18.4	58	1
Hall	9	46	5.1	10	0
Mariani	5	24	4.8	6	0
Harper	4	32	8.0	21	0
Avery	3	45	15.0	23	1
Q. Johnson	3	30	10.0	13	0
D. Graham	2	25	12.5	21	1
Amano	1	7	7.0	7	0
Team	353	4113	11.7	80t	22
Opponents	369	3809	10.3	78t	21
INTERCEPTIONS	No	Yds	Avg	Lg	TD
McCourty	2	52	26.0	30	0
Griffin	2	0	0.0	0	0
Babineaux	1	97	97.0	97t	1
Finnegan	1	8	8.0	8	0
Llana	4	7	7.0	7	0

		2	0	0.0		0	0
		1	97	97.0	97	7t	1
		1	8	8.0		8	0
		1	7	7.0		7	0
		1	7	7.0		7	0
		1	4	4.0		4	0
		1	4	4.0		4	0
		1	0	0.0		0	0
		11	179	16.3	97	7t	1
		14	167	11.9	38	3t	3
No	Yds	Avg	Net	ТВ	In	Lg	В
86	3747	43.6	39.4	7	31	64	0
86	3747	43.6	39.4	7	31	64	0
83	3628	43.7	36.4	6	22	65	2
	86 86	86 3747 86 3747	1 1 1 1 1 1 1 1 1 1 1 1 1 1 1 1 1 1 1	1 97 1 8 1 7 1 7 1 4 1 4 1 0 1 179 14 167 No Yds Avg Net 86 3747 43.6 39.4 86 3747 43.6 39.4	1 97 97.0 1 8 8.0 1 7 7.0 1 4 4.0 1 4 4.0 1 0 0.0 1 179 16.3 14 167 11.9 No Yds Avg Net TB 86 3747 43.6 39.4 7 86 3747 43.6 39.4 7	1 97 97.0 97.0 1 8 8.0 1 7 7.0 1 97.0	1 97 97.0 97t 1 8 8.0 8 1 7 7.0 7 1 7 7.0 7 1 4 4.0 4 1 0 0.0 0 11 179 16.3 97t 14 167 11.9 38t No

PUNT RETURNS	No No	FC	Yds	Avg	Lg	TD
Mariani	46	18	490	10.7	79t	1
Campbell	1	0	0	0.0	0	0
Team	47	18	490	10.4	79t	1
Opponents	36	23	221	6.1	30	0
KICKOFF RETU	RNS	No	Yds	Avg	Lg	TD
Mariani		32	748	23.4	49	0
Campbell		0	84		84t	1
Team		32	832	26.0	100t	1

Орронента	30	000	22.1	" "	U
FIELD GOALS	1-19	20-29	30-39	40-49	50+
Bironas	0/0	5/5	9/10	9/10	6/7
Team	0/0	5/5	9/10	9/10	6/7
Opponents	2/2	11/11	5/5	7/7	2/3

Bironas/Titans: (66N) (34N,25G,43G,39G,33G) (46G) (39G) (29G) () (51G,50G) (43G) (38G,36G,49G) (46G) (42N,31G, 52G, 38G) (48G,27G,44G) (43G) (53G,21G) (51G,51G,35G)

OPP: (48G,21G,45G) (41G,29G) () (48G,51G) (19G) (32G, 29G) (22G) (36G) (50N,29G) (19G,33G,24G) (43G) (27G) (25G,29G,22G) (47G,40G) (39G) (52G,37G,22G)

Yds/Att

6.89

7.04

6.45

Klug 7, Ball 4, Jones 3, Casey 2.5, Morgan 2.5, Ayers 2, Witherspoon 2, Hayes 1.5, Finnegan 1, McCourty 1, S. Smith

Titans 28, Opponents 24

TACKLES (Solo-Assists-Total)

Babineaux (81-36-117), McCourty (85-22-107), Griffin (70-26-96), Finnegan (71-24-95), Ayers (66-22-88), McCarthy (61-15-76), Casey (41-33-74), Ruud (51-17-68), Witherspoon (51-11-62), Ball (29-26-55), Verner (29-21-50), Jones (24-24-48), Morgan (23-24-47), S. Smith (20-24-44), Marks (18-26-44), Hope (25-8-33), Klug (18-14-32), Hayes (14-15-29), Sheppard (7-9-16), McRath (11-3-14), Hawkins (9-2-11), A. Smith (4-0-4), Clayton (1-2-3), Shaw (2-0-2), Amato (0-0-0), Bailey (0-0-0), Campbell (0-0-0) Team Totals: 404-811-1,215

USUAL STARTING LINEUP

OFFENSE

Nate Washington (85) WR Michael Roos (71) LT Leroy Harris (64) C RG Eugene Amano (54) Jake Scott (73) RT David Stewart (76) ΤE Craig Stevens (88) WR Damian Williams (17) Ahmard Hall (45) FB QB Matt Hasselbeck (8) RB Chris Johnson (28)

DEFENSE

Derrick Morgan (90)/Dave Ball (98) Jurrell Casey (99) Sen'Derrick Marks (94) IT RT RE Jason Jones (91) LLB Akeem Ayers (56) MLB Colin McCarthy (52)/Barrett Ruud (55) Will Witherspoon (92) RLB Jason McCourty (30) RCB Cortland Finnegan (31)

Jordan Babineaux (26) Michael Griffin (33)

SPECIALISTS

SS

FS

Rob Bironas (2) Brett Kern (6) KR/PR Marc Mariani (83)

Pro Bowl

All-Pro

GM: Mike Reinfeldt; Head Coach: Mike Munchak Asst. Coaches: Jerry Gray (def. coord.), Chris Palmer (off. coord.), Steve Watterson (asst. head coach/strength Cond.), Frank Bush (LB), Curtis Fuller (asst. secondary)
Dowell Loggains (QB/passing game), Charles London (off.
asst./qual. ctl.), Alan Lowry (ST), Bruce Matthews (OL),
Dave McGinnis (senior asst.), Chet Parlavecchio (ST asst.), Dave Ragone (WR), Marcus Robertson (secondary), Tracy Rocker (DL), Jim Skipper (RB), Arthur Smith (def. asst./qual. ctl.), Art Valero (asst. OL), John Zernhelt (TE)

AMERICAN FOOTBALL CONFERENCE STANDINGS

AFCEASI	VV	L	- 1	PCt
New England	13	3	0	.813
New York Jets	8	8	0	.500
Miami	6	10	0	.375
Buffalo	6	10	0	.375
AFC NORTH	W	L	Т	Pct
Baltimore	12	4	0	.750
* Pittsburgh	12	4	0	.750
* Cincinnati	9	7	0	.563
Cleveland	4	12	0	.250
AFC SOUTH	W	L	Т	Pct
Houston	10	6	0	.625
Tennessee	9	7	0	.563
Jacksonville	5	11	0	.313
Indianapolis	2	14	0	.125
AFC WEST	W	L	Т	Pct
Denver	8	8	0	.500
San Diego	8	8	0	.500
Oakland	8	8	0	.500
Kansas City	7	q	Ω	438

NATIONAL FOOTBALL CONFERENCE STANDINGS

NFC EAST	W	L	Т	Pct
New York Giants	9	7	0	.563
Philadelphia	8	8	0	.500
Dallas	8	8	0	.500
Washington	5	11	0	.313
NFC NORTH	W	L	Т	Pct
Green Bay	15	1	0	.938
* Detroit	10	6	0	.625
Chicago	8	8	0	.500
Minnesota	3	13	0	.188
NFC SOUTH	w	L	Т	Pct
New Orleans	13	3	0	.813
* Atlanta	10	6	0	.625
Carolina	6	10	0	.375
Tampa Bay	4	12	0	.250
NFC WEST	W	L	Т	Pct
San Francisco	13	3	0	.813
Arizona	8	8	0	.500
Seattle	7	9	0	.438
St. Louis	2	14	0	.125

* Wild Card for Playoffs



PASSING

Locker

Hasselbeck

Opponents



18

22

21

80t

80t

78t

19/153

24/190

28/180

14

14

11

Rating 82.4

84 4

85.1

2010 SEASON (6-10 REGULAR SEASON, 0-0 PLAYOFFS) · 4TH PLACE AFC SOUTH

DATE	OPPONENT	SCORE	W/L	ATT
Sep. 12	OAKLAND	38-13	W	69,143
Sep. 19	PITTSBURGH	11-19	L	69,143
Sep. 26	at New York Giants	29-10	W	79,386
Oct. 3	DENVER	20-26	L	69,143
Oct. 10	at Dallas	34-27	W	90,616
Oct. 18	at Jacksonville	30-3	W	63,625
Oct. 24	PHILADELPHIA	37-19	W	69,143
Oct. 31	at San Diego	25-33	L	59,260
Nov. 7	BYE			
Nov. 14	at Miami	17-29	L	65,585
Nov. 21	WASHINGTON	16-19*	L	69,143
Nov. 28	at Houston	0-20	L	70,855
Dec. 5	JACKSONVILLE	6-17	L	69,143
Dec. 9	INDIANAPOLIS	28-30	L	69,143
Dec. 19	HOUSTON	31-17	W	69,143
Dec. 26	at Kansas City	14-34	L	65,606
Jan. 2	at Indianapolis	20-23	L	67,188
* Overtime	•			

Total First Downs 252 356 Rushing 73 100 Passing 155 214 Penalty 24 33
Passing 155 214
g
Penalty 24 25
renaity 24 30
3rd Down: Made/Att 71/204 104/242
3rd Down Pct. 34.8 43.0
4th Down: Made/Att 8/14 9/22
4th Down Pct. 57.1 40.9
Possession Avg. 25:54 34:06
Total Net Yards 4834 5883
Avg. Per Game 302.1 367.7
Total Plays 907 1139
Avg. Per Play 5.3 5.2
Net Yards Rushing 1727 1851
Avg. Per Game 107.9 115.7
Total Rushes 406 474
Net Yards Passing 3107 4032
Avg. Per Game 194.2 252.0
Sacked/Yards Lost 27/171 40/272
Gross Yards 3278 4304
Att./Completions 474/273 625/410
Completion Pct. 57.6 65.6
Had Intercepted 15 17
Punts/Average 77/42.9 61/42.9
Net Punting Avg. 77/39.1 61/34.6
Penalties/Yards 128/1040 114/1039
Fumbles/Ball Lost 22/14 25/8
Touchdowns 40 32
Rushing 13
Passing 24 23
Returns 3

Opponents		65	130	6	5 7	6	3	339
SCORING	TD	RU	PA	RT	PAT	FG	s	TP
Bironas	0	0	0	0	38/38	24/26	0	110
C. Johnson	12	11	1	0			0	72
Britt	9	0	9	0			0	56
Washington	6	0	6	0			0	36
Moss LG	5	0	5	0			0	30
Scaife	4	0	4	0			0	24
Mariani	2	0	0	2			0	12
Ringer	2	2	0	0			0	12
Stevens	2	0	2	0			0	12
Cook	1	0	1	0			0	6
Finnegan	1	0	0	1			0	6
Gage	1	0	1	0			0	6
Schommer	0	0	0	0			1	2
Team	40	13	24	3	38/38	24/26	2	356
Opponents	32	7	23	2	30/30	39/48	0	339

2-Pt Conversions: Britt, Titans 1-2, Opponents 0-2

FUM/Lost: Young 6/4, K. Collins 5/3, C. Johnson 3/2, Mariani 3/2, Scaife 2/1, Amano 1/0, Amato 1/1, Britt 1/1

RUSHING	No	Yds	Avg	Lg	TD
C. Johnson	316	1364	4.3	76t	11
Ringer	51	239	4.7	54	2
Young	25	125	5.0	20	0
Williams	1	5	5.0	5	0
K. Collins	10	1	0.1	4	0
Hall	1	1	1.0	1	0
Kern	1	0	0.0	0	0
Washington	1	-8	-8.0	-8	0
Team	406	1727	4.3	76t	13
Opponents	474	1851	3.9	37	7

160

273

93

156

474

57.6

59.6

50.0

57.6

65.6

RECEIVING	No	Yds	Avg	Lg	TD
C. Johnson	44	245	5.6	25	1
Britt	42	775	18.5	80t	9
Washington	42	687	16.4	71t	6
Scaife	36	318	8.8	30	4
Cook	29	361	12.4	36	1
Moss LG	28	393	14.0	37t	5
Moss TM	6	80	13.3	26	0
Gage	20	266	13.3	30	1
Williams	16	219	13.7	39	0
Hall	15	100	6.7	19	0
Stevens	11	122	11.1	28	2
Ringer	7	44	6.3	9	0
L. Hawkins	5	61	12.2	24	0
Team	273	3278	12.0	80t	24
Opponents	410	4304	10.5	75t	23
INTERCEPTIONS	No	Yds	Avg	Lg	TD
Griffin	4	50	12.5	28	0

Opponents	410	4304	10.5	/5t	23
INTERCEPTIONS	No	Yds	Avg	Lg	TD
Griffin	4	50	12.5	28	0
Verner	3	41	13.7	19	0
Finnegan	2	41	20.5	41t	1
McCourty	2	11	5.5	11	0
Witherspoon	2	11	5.5	9	0
Hope	1	32	32.0	32	0
Tulloch	1	18	18.0	18	0
Fuller	1	0	0.0	0	0
Marks	1	-6	-6.0	-6	0
Team	17	198	11.6	41t	1
Opponents	15	120	8.0	54t	1

PUNTING	No	Yds	Avg	Net	ТВ	In	Lg	В
Kern	77	3302	42.9	39.1	4	24	68	0
Team	77	3302	42.9	39.1	4	24	68	0
Opponents	61	2618	42.9	34.6	9	15	68	1

PUNT RETURNS No FC Yds Avg

Mariani	27	17	329	12.2	87t	1
Team	27	17	329	12.2	87t	1
Opponents	35	16	214	6.1	29	0
KICKOFF RETI	URNS	No	Yds	Avg	Lg	TD
Mariani		60	1530	25.5	98t	1
Hall		2	21	10.5	15	0
Cook		1	3	3.0	3	0
Gage		1	2	2.0	2	0
Team		64	1556	24.3	98t	1
Opponents		56	1389	24.8	97t	1

FIELD GOALS	1-19	20-29	30-39	40-49	50+
Bironas	0/0	6/6	8/9	8/8	2/3
Team	0/0	6/6	8/9	8/8	2/3
Opponents	1/1	10/10	15/15	11/17	2/5

Bironas/Titans: (43G) (21G) (48G,22G) (35N,55G,46G) (52G, 40G) (26G,33G,36G)(41G,38G,33G) (21G) (40G) (25G, 32G,40G) () (37G,30G) () (30G) () (26G,42G,61N) **OPP:** (34G,30G,53N) (36G,34G,25G,27G) (53N,50G,44N) (36G,36G,35G,36G)(51G,44N,26G) (33G) (25G,46G,46G,28G) (34G,36G) (23G,26G,42G)(19G,51N,40G,42G,47N,48G) (35G,33G) (26G,49B,48N) (21G,28G,47G) (37G) (35G,47N,42G) (48G,44G,43G)

Babin 12.5, Ball 7, T. Brown 3.5, Jones 3.5, Ford 3, Witherspoon 3, Hayes 1.5, McRath 1.5, Morgan 1.5, Finnegan 1, Hope 1,

Titans 40, Opponents 27

TACKLES (Solo-Assists-Total)
Tulloch (121-48-169), Griffin (99-54-153), Hope (85-48-133), Verner (76-27-103), Finnegan (76-24-100), Witherspoon (65-34-99), Babin (56-37-93), Ford (38-29-67), Jones (36-25-61), McRath (45-15-60), Ball (32-27-59), Haye (30-22-52), Marks (27-23-50), Hayes (27-22-49), McCourty (36-9-45), Brown (18-17-35), Fuller (22-10-32), Douglas (14-16-30), Shaw (7-4-11), Morgan (6-4-10), Sheppard (4-5-9), Winborn (4-4-8), Gordon (2-2-4), Mouton (3-0-3), Allred (2-1-3) Team Totals: 931-507-1,438

USUAL STARTING LINEUP

OFFENSE WR

Nate Washington (85) Michael Roos (71) LT Leroy Harris (64) C RG Eugene Amano (54) Jake Scott (73) RT David Stewart (76)

ΤE Craig Stevens (88)/Bo Scaife (80) WR Justin Gage (12)/Kenny Britt (18) Ahmard Hall (45) FΒ QB Vince Young (10)/Kerry Collins (5)

RB Chris Johnson (28)

DEFENSE

LE	Jason Babin (93)
LT	Jason Jones (91)
RT	Tony Brown (97)
RE	Dave Ball (98)
LLB	Gerald McRath (51)
MLB	Stephen Tulloch (55)
RLB	Will Witherspoon (92)
LCB	Alterraun Verner (20)
RCB	Cortland Finnegan (31)
SS	Chris Hope (24)
FS	Michael Griffin (33)

SPECIALISTS

Rob Bironas (2) Brett Kern (6) KR/PR Marc Mariani (83)

Pro Bowl All-Pro

Lg

TD

GM: Mike Reinfeldt; Head Coach: Jeff Fisher

Asst. Coaches: Mike Heimerdinger (off. coord.), Chuck Cecil (def. coord.), Craig Johnson (asst. head coach/RB), Dave McGinnis (asst. head coach/LB), Steve Watterson (asst. head coach/strength & conditioning), Marty Galbraith (ST asst.), Fred Graves (WR), Tim Hauck (asst. secondary), Dowell Loggains (QB/passing game), Alan Lowry (ST), Mike Munchak (OL), Marcus Robertson (secondary), Rayna Stewart (def. asst./qual ctl.), Jim Washburn (DL), Richie Wessman (qual. control/off.), John Zernhelt (TE)

AMERICAN FOOTBALL CONFERENCE STANDINGS

AFC EAST	W	L	Т	Pct
New England	14	2	0	.875
 New York Jets 	11	5	0	.688
Miami	7	9	0	.438
Buffalo	4	12	0	.250
AFC NORTH	W	L	Т	Pct
Pittsburgh	12	4	0	.750
* Baltimore	12	4	0	.750
Cleveland	5	11	0	.313
Cincinnati	4	12	0	.250
AFC SOUTH	W	L	Т	Pct
Indianapolis	10	6	0	.625
Jacksonville	8	8	0	.500
Jacksonville Houston	8 6	8 10	0	.500 .375
	-		-	
Houston	6	10	0	.375
Houston Tennessee AFC WEST Kansas City	6 6	10 10 L 6	0 0	.375 . 375
Houston Tennessee AFC WEST	6 6 W	10 10 L	0 0 T	.375 .375 Pct .625 .563
Houston Tennessee AFC WEST Kansas City	6 6 W 10	10 10 L 6	0 0 T 0	.375 .375 Pct .625

NATIONAL FOOTBALL CONFERENCE STANDINGS

NFC EAST	w	- 1	т	Pct
Philadelphia	10	6	0	.625
New York Giants	10	6	0	.625
Dallas	6	10	0	.375
Washington	6	10	0	.375
NFC NORTH	W	L	Т	Pct
Chicago	11	5	0	.688
* Green Bay	10	6	0	.625
Detroit	6	10	0	.375
Minnesota	6	10	0	.375
NFC SOUTH	W	L	Т	Pct
Atlanta	13	3	0	.813
 New Orleans 	11	5	0	.688
Tampa Bay	10	6	0	.625
Carolina	2	14	0	.125
NFC WEST	W	L	Т	Pct
Seattle	7	9	0	.438
St. Louis	7	9	0	.438
San Francisco	6	10	0	.375
Arizona	5	11	0	.313

* Wild Card for Playoffs



PASSING K. Collins

Young

Smith

Team

BY PERIODS

79

92

83

102

0 356



10

24

Yds/Att

6.56

8.04

5.00

6.92

6.89

1823

1255

200

3278

4304

3

15

80t

71t

80t

75t

13/91

13/80

27/171

40/272

Rating 82.2

98.6

82.6

86.4

2009 SEASON (8-8 REGULAR SEASON, 0-0 PLAYOFFS) · 3RD PLACE AFC SOUTH

DATE	OPPONENT	SCORE	W/L	ATT
Sep. 10	at Pittsburgh	10-13*	L	65,110
Sep. 20	HOUSTON	31-34	L	69,143
Sep. 27	at NY Jets	17-24	L	75,863
Oct. 4	at Jacksonville	17-37	L	49,014
Oct. 11	INDIANAPOLIS	9-31	L	69,143
Oct. 18	at New England	0-59	L	68,756
Oct. 25	BYE			
Nov. 1	JACKSONVILLE	30-13	W	69,143
Nov. 8	at San Francisco	34-27	W	69,732
Nov. 15	BUFFALO	41-17	W	69,143
Nov. 23	at Houston	20-17	W	71,153
Nov. 29	ARIZONA	20-17	W	69,143
Dec. 6	at Indianapolis	17-27	L	66,321
Dec. 13	ST. LOUIS	47-7	W	69,143
Dec. 20	MIAMI	27-24*	W	69,143
Dec. 25	SAN DIEGO	17-42	L	69,143
Jan. 3	at Seattle	17-13	W	67,002
* Overtime				
		TITANI	_	000

	TITANS	OPP
Total First Downs	288	323
Rushing	115	89
Passing	154	210
Penalty	19	24
3rd Down: Made/Att	89/214	89/218
3rd Down Pct.	41.6	40.8
4th Down: Made/Att	12/22	12/17
4th Down Pct.	54.5	70.6
Possession Avg.	28:27	31:33
Total Net Yards	5623	5850
Avg. Per Game	351.4	365.6
Total Plays	990	1038
Avg. Per Play	5.7	5.6
Net Yards Rushing	2592	1711
Avg. Per Game	162.0	106.9
Total Rushes	499	402
Net Yards Passing	3031	4139
Avg. Per Game	189.4	258.7
Sacked/Yards Lost	15/73	32/224
Gross Yards	3104	4363
Att./Completions	476/271	604/404
Completion Pct.	56.9	66.9
Had Intercepted	15	20
Punts/Average	69/43.4	76/44.3
Net Punting Avg.	69/38.7	76/39.5
Penalties/Yards	98/821	94/724
Fumbles/Ball Lost	27/16	20/7
Touchdowns	39	48
Rushing	19	16
Passing	16	31
Returns	4	1

BY PERIODS Titans Opponents		77 82	103 169	6	3 7 10 7 7		3	9TS 354 402
SCORING	TD	RU	PA	RT	PAT	FG	S	TP
Bironas	0	0	0	0	37/37	27/32	0	118
Johnson	16	14	2	0			0	98
Washington	6	0	6	0			0	36
Britt	3	0	3	0			0	18
Gage	3	0	3	0			0	18
Fuller	2	0	0	2			0	12
White	2	2	0	0			0	12
Young	2	2	0	0			0	12
Collins	1	1	0	0			0	6
Crumpler	1	0	1	0			0	6
Finnegan	1	0	0	1			0	6
Hood	1	0	0	1			0	6
Scaife	1	0	1	0			0	6
Titans	39	19	16	4	37/37	27/32	0	354
Орр.	48	16	31	1	46/47	22/27	0	402

2-Pt Conversions: Johnson, Titans 1-2, Opponents 1-1

FUM/Lost: Young 8/2, Mouton 4/2, Collins 3/2, Johnson 3/3, Hall 2/2, Britt 1/1, Crumpler 1/1, Finnegan 1/0, Pearman 1/1, Scaife 1/1, Washington 1/0, White 1/1

RUSHING	No	Yds	Avg	Lg	TD
Johnson	358	2006	5.6	91t	14
Young	55	281	5.1	44	2
White	64	222	3.5	11	2
Ringer	8	48	6.0	32	0
Collins	11	15	1.4	10t	1
Washington	2	15	7.5	14	0
Hall	1	5	5.0	5	0
Team	499	2592	5.2	91t	19
Opponents	402	1711	4.3	80t	16

RECEIVING			No	Yds	Avg	Lg		TD
Johnson			50	503	10.1	69	t	2
Washington			47	569	12.1	35	5	6
Scaife			45	440	9.8	27	7	1
Britt			42	701	16.7	57	7	3
Gage			28	383	13.7	49	9	3
Crumpler			27	222	8.2	27	7	1
Hall			12	79	6.6	15	5	0
Cook			9	74	8.2	17	7	0
Hawkins			7	110	15.7	32	2	0
White			3	14	4.7	7	7	0
M. Jones			1	9	9.0	9	9	0
Team		:	271	3104	11.5	69	t	16
Opponents			404	4363	10.8	72	t	31
INTERCEPTI	ONS		No	Yds	Avg	Lg	1	TD
Finnegan			5	194	38.8	80)	1
Hood			3	91	30.3	43	3	1
Fuller			3	71	23.7	45	t	2
Bulluck			3	45	15.0	23	3	0
Hope			3	24	8.0	24	1	0
Harper			1	4	4.0	2	1	0
Griffin			1	3	3.0	3	3	0
McRath			1	1	1.0	1	1	0
Team			20	433	21.7	80)	4
0				404				•
Opponents			15	121	8.1	26	Ó	0
Opponents			15	121	8.1	26	Ó	U
PUNTING	No	Yds	15 Avg	121 Net	8.1 TB	In	Lg	В

PUNTING	No	Yds	Avg	Net	TB	In	Lg	В
Kern LG	64	2910	45.5	38.5	10	27	67	0
Kern TM	37	1665	45.0	41.4	4	18	67	0
Hodges TM	22	868	39.5	31.8	2	1	50	0
Hentrich	9	422	46.9	44.1	0	3	60	0
Bironas	1	40	40.0	40.0	0	0	40	0
Team	69	2995	43.4	38.7	6	22	67	0
Opponents	76	3364	44.3	39.5	7	32	64	0

No	FC	Yds	Avg	Lg	TD
11	8	112	10.2	18	0
9	8	34	3.8	10	0
6	3	37	6.2	15	0
4	1	14	3.5	11	0
3	2	23	7.7	15	0
33	22	220	6.7	18	0
29	17	208	7.2	37	0
	11 9 6 4 3	11 8 9 8 6 3 4 1 3 2 33 22	11 8 112 9 8 34 6 3 37 4 1 14 3 2 23 33 22 220	11 8 112 10.2 9 8 34 3.8 6 3 37 6.2 4 1 14 3.5 3 2 23 7.7 33 22 220 6.7	11 8 112 10.2 18 9 8 34 3.8 10 6 3 37 6.2 15 4 1 14 3.5 11 3 2 23 7.7 15 33 22 220 6.7 18

KICKOFF RETURNS	No	Yds	Avg	Lg	TD
Britt	24	523	21.8	56	0
M. Jones	13	264	20.3	27	0
Ringer	9	181	20.1	25	0
Pearman	8	174	21.8	27	0
Griffin	6	143	23.8	31	0
Crumpler	3	20	6.7	15	0
McCourty	3	72	24.0	27	0
Hall	1	12	12.0	12	0
Mouton	1	14	14.0	14	0
Stevens	1	14	14.0	14	0
Team	69	1417	20.5	56	0
Opponents	71	1714	24.1	99t	1

- -					-
FIELD GOALS	1-19	20-29	30-39	40-49	50+
Bironas	0/0	8/8	4/6	10/12	5/6
Team	0/0	8/8	4/6	10/12	5/6
Opponents	0/0	9/9	8/9	4/6	1/3

Bironas/Titans: (37N,31B,45G) (40G) (38G) (29G) (49G,43G, 46G) () (48G,25G,45G) (21G,28G) (38G,60N,51G) (50G, 49N,53G) (52G,24G) (20G) (27G,34G,36G,50G) (24G,46G) (46G) (47N,47G)

(23G) (39N,33G) () (40G,25G) (25G) (49N,26G,49N) (41G) (43G,52N,36G) () (23G,28G,45G) () (35G,20G)

Ford 5.5, T. Brown 5, Hayes 4, J. Jones 4, Vanden Bosch 3, Hope 2, Tulloch 2, Fuller 1, Griffin 1, Kearse 1, Marks 1, Thornton 1, (group) 1, Haye 0.5

Titans 32, Opponents 15

TACKLES (Solo-Assists-Total)

Tulloch (95-37-132), Bulluck (83-35-118), Griffin (62-46-108), Hope (70-25-95), Vanden Bosch (41-45-86), W. Hayes (51-31-82), Harper (69-8-77), Finnegan (57-19-76), Brown (36-25-61), Thornton (46-14-60), J. Haye (29-26-55), Vickerson (24-25-49), Ball (19-19-38), Ford (22-16-38), McRath (25-13-38), Fuller (25-8-33), McCourty (20-10-30), Marks (9-14-23), J. Jones (15-6-21), Hood (14-4-18), Mouton (9-8-17), Allred (6-9-15), Kaesviharn (10-3-13), Kearse (5-6-11), C. Williams (5-2-7), Amato (0-0-0), Keglar (0-0-0), Nickey (0-0-0)

Team Totals: 847-454-1,301

PASSING	Att	Cmp	Pct	Yards	Yds/Att	TD	Int	Lg	Sk/Yds	Rating
Young	259	152	58.7	1879	7.25	10	7	66t	9/36	82.8
Collins	216	119	55.1	1225	5.67	6	8	69t	6/37	65.5
Johnson	1	0	0.0	0	0.00	0	0		0/0	39.6
Team	476	271	56.9	3104	6.52	16	15	69t	15/73	74.8
Opponents	604	404	66.9	4363	7.22	31	20	72t	32/224	91.2

USUAL STARTING LINEUP

OFFENSE Nate Washington (85) WR Michael Roos (71) LT Eugene Amano (54)

C RG Kevin Mawae (68) Jake Scott (73) RT David Stewart (76) ΤE Bo Scaife (80)/Alge Crumpler (83)

Justin Gage (12) Ahmard Hall (45) FΒ Vince Young (10) RB Chris Johnson (28)

DEFENSE

WR

William Hayes (95) IT Jovan Haye (75) Tony Brown (97) RT RE Kyle Vanden Bosch (93) LLB David Thornton (50) MLB Stephen Tulloch (55) Keith Bulluck (53) RLB Nick Harper (20) LCB Cortland Finnegan (31) RCB Chris Hope (24) Michael Griffin (33) SS FS

SPECIALISTS

Rob Bironas (2) Brett Kern (6)

Pro Bowl All-Pro

AFC FACT

GM: Mike Reinfeldt; Head Coach: Jeff Fisher

Asst. Coaches: Mike Heimerdinger (off. coord.), Chuck Cecil (def. coord.), Dave McGinnis (asst. head coach/LB), Steve Watterson (asst. head coach/strength & conditioning), Earnest Byner (RB), Marty Galbraith (ST asst.), Fred Graves (WR), Tim Hauck (asst. secondary), Craig Johnson (QB), Dowell Loggains (off. qual. ctl.), Alan Lowry (ST), Mike Munchak (OL), Marcus Robertson (secondary), Rayna Stewart (def. asst./qual ctl.), Jim Washburn (DL), Richie Wessman (off. asst.), John Zernhelt (TE)

AMERICAN FOOTBALL CONFERENCE STANDINGS

AFCEASI	VV	L	- 1	PCt
New England	10	6	0	.625
* N.Y. Jets	9	7	0	.563
Miami	7	9	0	.438
Buffalo	6	10	0	.375
AFC NORTH	W	L	Т	Pct
Cincinnati	10	6	0	.625
* Baltimore	9	7	0	.563
Pittsburgh	9	7	0	.563
Cleveland	5	11	0	.313
AFC SOUTH	W	L	Т	Pct
Indianapolis	14	2	0	.875
Houston	9	7	0	.563
Tennessee	8	8	0	.500
Jacksonville	7	9	0	.438
AFC WEST	W	L	Т	Pct
San Diego	13	3	0	.813
Denver	8	8	0	.500
Oakland	5	11	0	.313
Kansas City	4	12	0	250

NFC EAST	W	L	Т	Pct
Dallas	11	5	0	.688
 * Philadelphia 	11	5	0	.688
N.Y. Giants	8	8	0	.500
Washington	4	12	0	.250
NFC NORTH	W	L	Т	Pct
Minnesota	12	4	0	.813
 * Green Bay 	11	5	0	.688
Chicago	7	9	0	.438
Detroit	2	14	0	.125
NFC SOUTH	W	L	Т	Pct
New Orleans	13	3	0	.813
Atlanta	9	7	0	.563
Carolina	8	8	0	.500
Tampa Bay	3	13	0	.188
NFC WEST	W	L	Т	Pct
Arizona	10	6	0	.625
San Francisco	8	8	0	.500
Seattle	5	11	0	.313
St. Louis	1	15	0	.063

^{*} Wild Card for Playoffs





2008 SEASON (13-3 REGULAR SEASON, 0-1 PLAYOFFS) · IST PLACE AFC SOUTH

DATE	OPPONENT	SCORE	W/L	ATT
Sep. 7	JACKSONVILLE	17-10	W	69,143
Sep. 14	at Cincinnati	24-7	W	65,540
Sep. 21	HOUSTON	31-12	W	69,143
Sep. 28	MINNESOTA	30-17	W	69,143
Oct. 5	at Baltimore	13-10	W	71,131
Oct 12	BYE			
Oct. 19	at Kansas City	34-10	W	74,200
Oct. 27	INDIANAPOLIS	31-21	W	69,143
Nov. 2	GREEN BAY	19-16*	W	69,143
Nov. 9	at Chicago	21-14	W	62,124
Nov. 16	at Jacksonville	24-14	W	65,258
Nov. 23	NY JETS	13-34	L	69,143
Nov. 27	at Detroit	47-10	W	60,112
Dec. 7	CLEVELAND	28-9	W	69,143
Dec. 14	at Houston	12-13	L	70,831
Dec. 21	PITTSBURGH	31-14	W	69,143
Dec. 28	at Indianapolis	0-23	L	66,721
Jan. 10	BALTIMORE	10-13	L	69,143

* Overtime

	TITANS	OPP
Total First Downs	268	276
Rushing	108	81
Passing	143	166
Penalty	17	29
3rd Down: Made/Att	78/216	79/226
3rd Down Pct.	36.1	35.0
4th Down: Made/Att	5/11	8/18
4th Down Pct.	45.5	44.4
Possession Avg.	29:09	30:51
Total Net Yards	5018	4698
Avg. Per Game	313.6	293.6
Total Plays	973	1022
Avg. Per Play	5.2	4.6
Net Yards Rushing	2199	1502
Avg. Per Game	137.4	93.9
Total Rushes	508	403
Avg. Per Play	4.3	3.7
Net Yards Passing	2819	3196
Avg. Per Game	176.2	199.8
Sacked/Yards Lost	12/83	44/262
Gross Yards	2902	3458
Att./Comp.	453/265	575/342
Completion Pct.	58.5	59.5
Had Intercepted	9	20
Punts/Average	87/42.8	87/42.3
Net Punting Avg.	36.5	36.2
Penalties/Yards	108/855	93/750
Fumbles/Ball Lost	18/8	28/11
Touchdowns	41	25
Rushing	24	12
Passing	13	12
Returns	4	1

BY PERIODS		1	2		3 4	1 01	Γ	PTS
Titans		63	119	6	7 123	3 ;	3	375
Opponents		49	87	3	4 64	1 ()	234
							_	
SCORING	TD	RU	PA	RT	PAT	FG	S	TP
Bironas	0	0	0	0	40/40	29/33	0	127
White	15	15	0	0	0/0	0/0	0	90
Johnson	10	9	1	0	0/0	0/0	0	60
Gage	6	0	6	0	0/0	0/0	0	36
Hall	2	0	2	0	0/0	0/0	0	14
Scaife	2	0	2	0	0/0	0/0	0	12
Griffin	1	0	2	1	0/0	0/0	0	6
Ball	1	0	0	1	0/0	0/0	0	6
Jones	1	0	1	0	0/0	0/0	0	6
Finnegan	1	0	0	1	0/0	0/0	0	6
Bulluck	1	0	0	1	0/0	0/0	0	6
Crumpler	1	0	1	0	0/0	0/0	0	6
Titans	41	24	13	4	40/40	29/33	0	375
Opponents	25	12	12	1	24/24	20/30	0	234

2-point conversions: Hall, Titans 1-1, Opponents 0-1

FUM/Lost: Collins 5/1, Carr 2/0, McCareins 2/2, Young 2/0, Crumpler 1/0, Hall 1/1, Hentrich 1/1, C. Johnson 1/1, Mawae 1/1, Scaife 1/0, White 1/1

RUSHING	No	Yds	Avg	Lg	TD
Johnson	251	1228	4.9	66t	9
White	200	773	3.9	80t	15
Ganther	9	61	6.8	22	0
Collins	25	49	2.0	17	0
Jones	2	35	17.5	28	0
Young	8	27	3.4	8	0
Hall	8	21	2.6	6	0
McCareins	2	8	4.0	4	0

22

265

36

453

58.3

61.1

58.5

59.5

2676

2902

3458

219

6.4

6.4

6.0

Henry	1	3	3.0	3	0
Hentrich	2	-6	-3.0	0	0
Titans	508	2199	4.3	80t	24
Opponents	403	1502	3.7	61t	12
RECEIVING	No	Yds	Avg	Lg	TD
Scaife	58	561	9.7	44	2
Johnson	43	260	6.0	25	1
Jones	41	449	11.0	40	1
Gage	34	651	19.1	56t	6
McCareins	30	412	13.7	37	0
Crumpler	24	257	10.7	28	1
Hall	13	138	10.6	54	2
Hawkins	7	68	9.7	19	0
Ganther	6	43	7.2	15	0
White	5	16	3.2	7	0
Davis	2	31	15.5	21	0
Stevens	1	9	9.0	9	0
Williams	1	7	7.0	7	0
Titans	265	2902	11.0	56t	13
Opponents	342	3458	10.1	65	12
INTERCEPTIONS	No	Yds	Avg	Lg	TD
Griffin	7	172	24.6	83t	1
Finnegan	5	100	20.0	99t	1

Opponents			342	3458	10.1	6	5	12	
INTERCEPTION	ONS		No	Yds	Avg	L	g	TD	
Griffin			7	172	24.6	83	t	1	
Finnegan			5	100	20.0	99)t	1	
Норе			4	53	13.3	3	9	0	
Harper			2	11	5.5	15.	0	0	
Ball			1	15	15.0	15	it	1	
Carr			1	0	0.0		0	0	
Titans			20	351	17.6	99	t	3	
Opponents			9	88	9.8	3	3	0	
PUNTING	No	Yds	Avg	Net	ТВ	In	Lg	В	
Llantrials	07	2725	12.0	26.5	12	27	75	_	

42.8 36.5 13

36.2 10

27

28

0

PUNI KETUKNS	NO	FU	rus	Avg	Lg	עו
Carr	32	20	323	10.1	44	0
Davis	2	1	6	3.0	9	0
Titans	34	21	329	9.7	44	0
Opponents	32	20	290	9.1	34	0
KICKOFF RETUR	RNS	No	Yds	Avg	Lg	TD
Carr		35	984	28.1	52	0
Hawkins		7	130	18.6	23	0
Davis		4	119	29.8	33	0
Griffin		2	32	16.0	28	0
Hall		2	21	10.5	13	0
Johnson		1	17	17.0	17	0
Stevens		1	16	16.0	16	0
Titans		52	1319	25.4	52	0

FIELD GOALS	1-19	20-29	30-39	40-49	50+
Bironas	0-0	6-6	7-7	15-19	1-1
Titans	0-0	6-6	7-7	15-19	1-1
Opponents	0-0	9-10	6-10	4-8	1-2

61 1524

25.0

59

0

Bironas/Titans: (47G) (34G) (44G) (20G, 32G, 49G) (35G, 26G) (49G, 46G) (34G, 44G, 43N, 48G) (31G, 25G, 22G, 47N, 41G) (49N) (32G) (43G, 49G) (49G, 41G, 45G, 43G) () (26G,

23G, 51G, 34G,) (42G) (48N) **Opponents:** (37N,27G) (37N) (44G, 24G) (42G, 48N) (38G, 45N) (39N, 50N, 26G) () (23G, 25G, 38G) (48B) () (20G, 30G) (53G) (47G, 41G, 44N, 39G) (32G, 26N, 24G) (33N) (28G, 21G, 38G)

SACKS

Titans

Opponents

Opponents

87 3725

87 3676 42.3

Haynesworth 8.5, Ford 7, J. Jones 5, Ball 4.5, Vanden Bosch 4.5, Brown 4, Kearse 3.5, Vickerson 1.5, Finnegan 1, Griffin 1, Hayes 1, Hope 1, Tulloch 1, Bulluck 0.5

Titans 44, Opponents 12

Finnegan (61-18-79), Haynesworth (45-30-75), Brown (41-32-73), Ball (22-29-51), Jones (28-21-49), Kearse (35-13-48), Vanden Bosch (16-30-46), Ford (27-18-45), Fuller (35-8-43), Carr (24-9-33), Fowler (14-13-27), Vickerson (10-13-23), Hayes (13-8-21), King (9-1-10), Allred (7-1-8), Nickey (3-3-6), Keglar (3-2-5), Stamer (1-1-2), Amato (0-0-0), Gordon (0-0-0), Hill (0-0-0), Williams (0-0-0)
Team Totals: 792-417-1209

USUAL STARTING LINEUP

OFFENS	iE .
WR	Justin McCareins (19)
LT	Michael Roos (71)
LG	Eugene Amano (54)
С	Kevin Mawae (68)
RG	Jake Scott (73)
RT	David Stewart (76)
TE	Alge Crumpler (83)
WR	Justin Gage (12)
FB	Ahmard Hall (45)
QB	Kerry Collins (5)

RB

DE: E:	O <u>L</u>
LE	Jevon Kearse (90)
LT	Tony Brown (97)
RT	Albert Haynesworth (92)
RE	Kyle Vanden Bosch (93)
LLB	David Thornton (50)
MLB	Stephen Tulloch (55)
RLB	Keith Bulluck (53)
LCB	Nick Harper (20)
RCB	Cortland Finnegan (31)
SS	Chris Hope (24)
FS	Michael Griffin (33)

Chris Johnson (28)

SPECIALISTS

Rob Bironas (2) Craig Hentrich (15)

Pro Bowl All-Pro

GM: Mike Reinfeldt; Head Coach: Jeff Fisher Asst. Coaches: Mike Heimerdinger (off. coord.), Jim Schwartz (def. coord.), Dave McGinnis (asst. head coach/ LB), Bart Andrus (off. asst.), Matt Burke (def. asst./qual. ctl.), Earnest Byner (RB), Chuck Cecil (DB), Marty Galbraith (ST asst.), Fred Graves (WR), Craig Johnson (QB), Dowell Loggains (off. qual. ctl.), Alan Lowry (ST), Mike Munchak (OL), Marcus Robertson (asst. secondary), Jim Washburn (DL), Steve Watterson (asst. head coach/strength & conditioning), John Zernhelt (TE)

AMERICAN FOOTBALL CONFERENCE STANDINGS

AFC EAST	w	L	Т	Pct
Miami	11	5	0	.688
New England	11	5	0	.688
N.Y. Jets	9	7	0	.563
Buffalo	7	9	0	.438
AFC NORTH	W	L	Т	Pct
Pittsburgh	12	4	0	.750
* Baltimore	11	5	0	.688
Cincinnati	4	11	0	.281
Cleveland	4	12	0	.250
AFC SOUTH	W	L	Т	Pct
Tennessee	13	3	0	.813
* Indianapolis	12	4	0	.750
Houston	8	8	0	.500
Jacksonville	5	11	0	.313
AFC WEST	W	L	Т	Pct
San Diego	8	8	0	.500
Denver	8	8	0	.500
Denver Oakland	8 5 2	8 11	0	.500 .313

NATIONAL FOOTBALL CONFERENCE STANDINGS

NFC EAST	w	L	Т	Pct
N.Y. Giants	12	4	0	.750
* Philadelphia	9	6	1	.594
Dallas	9	7	0	.563
Washington	8	8	0	.500
NFC NORTH	W	L	Т	Pct
Minnesota	10	6	0	.625
Chicago	9	7	0	.563
Green Bay	6	10	0	.375
Detroit	0	16	0	.000
NFC SOUTH	W	L	Т	Pct
Carolina	12	4	0	.750
* Atlanta	11	5	0	.688
Tampa Bay	9	7	0	.563
New Orleans	8	8	0	.500
NFC WEST	W	L	Т	Pct
Arizona	9	7	0	.563
San Francisco	7	9	0	.438
Seattle	4	12	0	.250
St. Louis	2	14	0	.125

* Wild Card for Playoffs



PASSING

K.Collins

V.Young

C.Simms Titans

Opponents

13

2

Lg 56t

54

56t

65

8/60

3/13

1/10

12/83

44/262

Rating 80.2

64.5

78.8

78.8

69.2

2007 SEASON (10-6 REGULAR SEASON, 0-1 PLAYOFFS) · 3RD PLACE AFC SOUTH

DATE	OPPONENT	SCORE	W/L	ATT
Sep. 9	at Jacksonville	13-10	W	65,437
Sep. 16	INDIANAPOLIS	20-22	L	69,143
Sep. 24	at New Orleans	31-14	W	70,002
Sep. 30	BYE			
Oct. 7	ATLANTA	20-13	W	69,143
Oct. 14	at Tampa Bay	10-13	L	65,347
Oct. 21	at Houston	38-36	W	70,734
Oct. 28	OAKLAND	13-9	W	69,143
Nov. 4	CAROLINA	20-7	W	69,143
Nov. 11	JACKSONVILLE	13-28	L	69,143
Nov. 19	at Denver	20-34	L	76,590
Nov. 25	at Cincinnati	6-35	L	65,489
Dec. 2	HOUSTON	28-20	W	69,143
Dec. 9	SAN DIEGO	17-23*	L	69,143
Dec. 16	at Kansas City	26-17	W	74,976
Dec. 23	N.Y. JETS	10-6	W	69,143
Dec. 30	at Indianapolis	16-10	W	57,202
Jan. 6	at San Diego	6-17	L	65,640

* Overtime

	TITANS	OPP
Total First Downs	306	268
Rushing	118	80
Passing	171	165
Penalty	17	23
3rd Down: Made/Att	89/217	97/230
3rd Down Pct.	41.0	42.2
4th Down: Made/Att	2/11	8/16
4th Down Pct.	18.2	50.0
Possession Avg.	31:38	28:22
Total Net Yards	4987	4665
Avg. Per Game	311.7	291.6
Total Plays	1037	978
Avg. Per Play	4.8	4.8
Net Yards Rushing	2109	1478
Avg. Per Game	131.8	92.4
Total Rushes	543	369
Avg. Per Play	3.9	4.0
Net Yards Passing	2878	3187
Avg. Per Game	179.9	199.2
Sacked/Yards Lost	30/199	40/241
Gross Yards	3077	3428
Att./Comp.	464/288	569/349
Completion Pct.	62.1	61.3
Had Intercepted	17	22
Punts/Average	73/41.9	81/44.6
Net Punting Avg.	36.5	37.6
Penalties/Yards	101/773	90/745
Fumbles/Ball Lost	32/17	26/12
Touchdowns	28	35
Rushing	17	11
Passing	9	21
Returns	2	3

BY PERIODS Titans Opponents		59 65	64 78	9	8 80		0 6	9TS 301 297
SCORING	TD	RU	PA	RT	PAT	FG	s	TP
Bironas	0	0	0	0	28/28	35/39	0	133
White	7	7	0	0	0/0	0/0	0	42
C.Brown	5	5	0	0	0/0	0/0	0	30
R.Williams	4	0	4	0	0/0	0/0	0	24
Young	3	3	0	0	0/0	0/0	0	18
Henry	2	2	0	0	0/0	0/0	0	12
Jones	2	0	2	0	0/0	0/0	0	12
Fuller	2	0	0	2	0/0	0/0	0	12
Gage	2	0	2	0	0/0	0/0	0	12
Scaife	1	0	1	0	0/0	0/0	0	6
Titans	28	17	9	2	28/28	35/39	0	301
Opponents	35	11	21	3	31/33	18/25	0	297

2-Pt Conversions: Titans 0-0, Opponents 1-1

FUM/Lost: Young 10/3, Davis 6/3, White 5/5, Mawae 2/1, Scaife 2/2, Bell 1/1, C. Brown 1/1, Bulluck 1/0, Collins 1/1, Gage 1/0, Griffin 1/0, B. Jones 1/0, M. Williams (LG) 1/1

RUSHING	No	Yds	Avg	Lg	TD
White	303	1110	3.7	28	7
C.Brown	102	462	4.5	42	5
Young	93	395	4.2	21	3
Henry	31	119	3.8	24t	2
Jones	2	37	18.5	19	0
Davis	2	19	9.5	14	0
Hall	1	8	8.0	8	0
Barclay	1	3	3.0	3	0
Troupe	1	-1	-1.0	-1	0
Collins	3	-3	-1.0	-1	0

					,,	,				
PASSING	Att	Cmp	Pct	Yards	Yds/Att	TD	Int	Lg	Sk/Yds	Rating
Young	382	238	62.3	2546	6.7	9	17	73	25/157	71.1
Collins	82	50	61.0	531	6.5	0	0	46	5/42	79.9
Titans	464	268	62.1	3077	6.6	9	17	73	30/199	72.6
Opponents	569	349	61.3	3428	6.0	21	22	69t	40/241	74.5

O O KLOULAK	JLMJU	n, o	IFLA	101131	, 9W
Hentrich	1	-8	-8.0	-8	0
Bell	1	-o -15	-6.0 -15.0	-o -15	0
R.Williams	2				
Titans	543	-17 2109	-8.5 3.9	-6 42	<u>0</u>
	369	1478	4.0	62t	11
Opponents	369	14/0	4.0	621	11
RECEIVING	No	Yds	Avg	Lg	TD
Gage	55	750	13.6	73	2
R.Williams	55	719	13.1	48	4
Scaife	46	421	9.2	26	1
Moulds	32	342	10.7	46	0
Jones	21	248	11.8	35t	2
White	20	114	5.7	15	0
C.Brown	19	128	6.7	16	0
Hartstock	12	138	11.5	27	0
Hall	9	60	6.7	11	0
Henry	6	53	8.8	18	0
Troupe	5	47	9.4	13	0
Davis	5	38	7.6	13	0
Barclay	2	13	6.5	7	0
Ealy	1	6	6.0	6	0_
Titans	288	3077	10.7	73	9
Opponents	349	3428	9.8	69t	21
INTERCEPTIONS	No	Yds	Avg	Lg	TD
Bulluck	5	63	12.6	35	0
Harper	3	62	20.7	32	0
Griffin	3	3	1.0	3	0
Fuller	2	137	68.5	76t	2
Hope	2	45	22.5	45	0
Lowry	2	18	9.0	17	0
Thornton	2	16	8.0	11	0
Finnegan	1	14	14.0	14	0

Fuller			2	137	6.80	/ (JC	
Hope			2	45	22.5	4	5	0
Lowry			2	18	9.0	1	7	0
Thornton			2	16	8.0	1	1	0
Finnegan			1	14	14.0	1	4	0
Hill			1	0	0.0		0	0
LaBoy			1	0	0.0		0	0
Titans			22	358	16.3	76	it .	2
Opponents			17	116	6.8	2	3	0
PUNTING	No	Yds	Avg	Net	TB	ln	Lg	В
Hentrich	70	2939	42.0	36.5	6	24	66	0

40.3

Titans 73 Opponents 81		41.9 44.6	36.5 37.6	6 10	25 66 23 70	-
PUNT RETURNS	No	FC	Yds	Avg	Lg	TD
Davis	31	12	293	9.5	39	0
Jones	6	0	29	4.8	13	0
Barclay	3	1	34	11.3	19	0
Finnegan	2	3	11	5.5	9	0
Titans	42	16	367	8.7	39	0
Opponents	31	16	274	8.8	80t	1

KICKOFF RETURNS	No	Yds	Avg	Lg	TD
Griffin	18	422	23.4	48	0
Barclay	14	304	21.7	37	0
Henry	13	272	20.9	46	0
Davis	2	37	18.5	19	0
Troupe	2	21	10.5	12	0
Lowry	1	15	15.0	15	0
Hartsock	1	14	14.0	14	0
Cramer	1	13	13.0	13	0
Titans	52	1098	21.1	48	0
Opponents	58	1404	24.2	76	0

Opponents	30	1707	27.2	70	·
FIELD GOALS	1-19	20-29	30-39	40-49	50+
Bironas	0-0	10-12	12-12	9-10	4-5
Titans	0-0	10-12	12-12	9-10	4-5
Opponents	0-0	7-8	5-6	3-5	3-6

Bironas/Titans: (20G, 31G), (30G, 36G), (33G, 27N), (30G, 40G, 47N), (48G), (52G, 25G, 21G, 30G, 28G, 43G, 29G, 29G), (35G, 23G), (47G, 53G), (36G, 49G), (56G, 37G), (28G, 23G), (53N), (44G, 29N), (37G, 37G, 40G, 25G), (46G) (40G, 54G, 33G) Opponents: (226), (226, 396, 206, 36N), (), (326, 33N, 28G, 48N, 50N), (23G, 43G), (), (50G, 43G, 54G), (40N), (), (21G, 39G), (26N), (45G, 50G), (20G), (36G), (51N), (37G)

Vanden Bosch 12.0, Odom 8.0, Haynesworth 6.0, LaBoy 6.0, T.Brown 4.0, Finnegan 1.0, Fuller 1.0, Nickey 1.0, Thornton 1.0 Titans 40.0, Opponents 30.0

TACKLES (Solo-Assists-Total)

Thornton (97-43-140), Vanden Bosch (65-50-115), Bulluck (75-34-109), Finnegan (84-25-109), T.Brown (46-37-83), Harper (75-5-80), Fowler (42-31-73), Haynesworth (41-28-69), Hope (39-21-60), Lowry (41-20-61), Griffin (34-15-49), Odom (24-20-44), Starks (21-18-39), Tulloch (28-8-36), Fuller (27-8-35), LaBoy (15-5-20), Hill (13-1-14), Fisher (5-4-9), Veal (4-4-8), King (5-2-7), Conover (2-2-4), Herndon (3-0-3), Vickerson (2-1-3),

Gardner (1-0-1), Nickey (1-	·0-1), Simon (0-1-1), Amato (0-0-0),
Mahelona (0-0-0), Woods (0-0-0)

Team Totals: 790-383-1173

USUAL STARTING LINEUP

OFFENS	SE .
WR	Roydell Williams (86)
LT	Michael Roos (71)
LG	Jacob Bell (60)
С	Kevin Mawae (68)
RG	Benji Olson (75)
RT	David Stewart (76)
TE	Bo Scaife (80)
WR	Justin Gage (12)
TE	Ben Hartsock (88)
QB	Vince Young (10)
RB	LenDale White (25)

ח	F	F	F	N	9	F

LE	Antwan Odom (98)
LT	Tony Brown (97)
RT	Albert Haynesworth (92)
RE	Kyle Vanden Bosch (93)
LLB	David Thornton (50)
MLB	Ryan Fowler (52)
RLB	Keith Bulluck (53)
LCB	Nick Harper (20)
RCB	Cortland Finnegan (31)
SS	Chris Hope (24)
FS	Michael Griffin (33)

SPECIALISTS

K	Rob Bironas (2)
P	Craig Hentrich (15)

Pro Bowl All-Pro

GM: Mike Reinfeldt; Head Coach: Jeff Fisher Asst. Coaches: Norm Chow (off. coord.), Jim Schwartz (def. coord.), Dave McGinnis (Asst. head coach/LB), Sherman Smith (Asst. head coach/RB), Matt Burke (def. asst.), Chuck Cecil (DB), Marty Galbraith (ST asst.), Fred Graves (WR), Craig Johnson (QB), Alan Lowry (ST), Mike Munchak (OL), Marcus Robertson (Asst. Secondary), Jim Washburn (DL), Steve Watterson (strength & rehab.), John Zernhelt (TE)

AMERICAN FOOTBALL CONFERENCE STANDINGS

AFC EAST	W	L	Т	Pct
New England	16	0	0	1.000
Buffalo	7	9	0	.438
N.Y. Jets	4	12	0	.259
Miami	1	15	0	.063
AFC NORTH	W	L	Т	Pct
Pittsburgh	10	6	0	.625
Cleveland	10	6	0	.625
Cincinnati	7	9	0	.438
Baltimore	5	11	0	.313
AFC SOUTH	W	L	Т	Pct
Indianapolis	13	3	0	.813
* Jacksonville	11	5	0	.688
* Tennessee	10	6	0	.625
Houston	8	8	0	.500
AFC WEST	W	L	Т	Pct
San Diego	11	5	0	.688
Denver	7	9	0	.438
Kansas City	4	12	0	.250
Oakland	4	12	0	.250

NFC EAST	w	L	Т	Pct
Dallas	13	3	0	.667
* N.Y. Giants	10	6	0	.625
 * Washington 	9	7	0	.563
Philadelphia	8	8	0	.500
NFC NORTH	W	L	Т	Pct
Green Bay	13	3	0	.813
Minnesota	8	8	0	.500
Detroit	7	9	0	.438
Chicago	7	9	0	.438
NFC SOUTH	W	L	Т	Pct
Tampa Bay	9	7	0	.563
Carolina	7	9	0	.438
New Orleans	7	9	0	.438
Atlanta	4	12	0	.250
NFC WEST	W	L	Т	Pct
Seattle	10	6	0	.625
Arizona	8	8	0	.500
San Francisco	5	11	0	.313
St. Louis	3	13	0	.188

^{*} Wild Card for Playoffs



2006 SEASON (8-8 REGULAR SEASON, O-O PLAYOFFS) · 2ND PLACE AFC SOUTH

DATE	OPPONENT	SCORE	W/L	ATT
Sep. 10	N.Y. JETS	16-23	L	69,143
Sep. 17	at San Diego	7-40	L	64,344
Sep. 24	at Miami	10-13	L	72,733
Oct. 1	DALLAS	14-45	L	69,143
Oct. 8	at Indianapolis	13-14	L	57,021
Oct. 15	at Washington	25-22	W	88,550
Oct. 22	BYE			
Oct. 29	HOUSTON	28-22	W	69,143
Nov. 5	at Jacksonville	7-37	L	66,524
Nov. 12	BALTIMORE	26-27	L	69,143
Nov. 19	at Philadelphia	31-13	W	69,232
Nov. 26	N.Y. GIANTS	24-21	W	69,143
Dec. 3	INDIANAPOLIS	20-17	W	69,143
Dec. 10	at Houston	26-20*	W	70,760
Dec. 17	JACKSONVILLE	24-17	W	69,143
Dec. 24	at Buffalo	30-29	W	54,765
Dec. 31	NEW ENGLAND	23-40	L	69,143
* Overtime				
		TITAN	S	OPP

	TITANS	OPP
Total First Downs	261	329
Rushing	105	121
Passing	133	181
Penalty	23	27
3rd Down: Made/Att	67/205	90/221
3rd Down Pct.	32.7	40.7
4th Down: Made/Att	7/17	10/17
4th Down Pct.	41.2	58.8
Possession Avg.	27:17	32:43
Total Net Yards	4810	5915
Avg. Per Game	300.6	369.7
Total Plays	945	1062
Avg. Per Play	5.1	5.6
Net Yards Rushing	2214	2313
Avg. Per Game	138.4	144.6
Total Rushes	469	506
Avg. Per Play	4.7	4.6
Net Yards Passing	2596	3602
Avg. Per Game	162.3	225.1
Sacked/Yards Lost	29/152	26/148
Gross Yards	2748	3750
Att./Comp.	447/226	530/335
Completion Pct.	50.6	63.2
Had Intercepted	19	17
Punts/Average	88/42.7	68/42.5
Net Punting Avg.	37.3	34.4
Penalties/Yards	94/803	102/906
Fumbles/Ball Lost	29/7	19/11
Touchdowns	36	46
Rushing	15	20
Passing	13	24
Returns	8	2

litans		52	87	8			6	324
Opponents		84	116	8	5 115	5	0	400
SCORING	TD	RU	PA	RT	PAT	FG	S	TP
Bironas	0	0	0	0	32/32	22/28	0	98
Henry	7	7	0	0	0/0	0/0	0	44
Young	7	7	0	0	0/0	0/0	0	44
A.Jones	4	0	0	4	0/0	0/0	0	24
B.Jones	4	0	4	0	0/0	0/0	0	24
Bennett	3	0	3	0	0/0	0/0	0	20
Scaife	3	1	2	0	0/0	0/0	0	18
Troupe	2	0	2	0	0/0	0/0	0	12
Wade	2	0	2	0	0/0	0/0	0	12
T.Brown	1	0	0	1	0/0	0/0	0	6
Bulluck	1	0	0	1	0/0	0/0	0	6
Hope	1	0	0	1	0/0	0/0	0	6
Finnegan	1	0	0	1	0/0	0/0	0	6
Titans	36	15	13	8	32/32	22/28	2	324
Opponents	46	20	24	2	41/44	27/33	0	400

2-Pt Conversions: Bennett, Henry, Young, Titans 3-3, Opponents 1-2

RUSHING	No	Yds	Avg	Lg	TD
Henry	270	1211	4.5	70t	7
Young	83	552	6.7	39t	7
White	61	244	4.0	26	0
C.Brown	41	156	3.8	21	0
Hall	7	21	3.0	11	0
Scaife	1	13	13.0	13t	1
A.Jones	2	8	4.0	7	0
Roby	1	3	3.0	3	0
B.Jones	1	3	3.0	3	0

O-O REUULAR S		1, 0-0	PLA	COLLO	4
Givens	1	3	3.0	3	0
Nickey	1	0	0.0	0	0
Titans	469	2214	4.7	70t	15
Opponents	506	2313	4.6	73	20
- -					
RECEIVING	No	Yds	Avg	Lg	TD
Bennett	46	737	16.0	39	3
Wade	33	461	14.0	25	2
Scaife	29	370	12.8	34	2
B.Jones	27	384	14.2	53	4
Henry	18	78	4.3	12	0
Hall	15	138	9.2	28	0
White	14	60	4.3	13	0
Troupe	13	150	11.5	32	2
R.Williams	8	121	15.1	20	0
Givens	8	104	13.0	27	0
Hartsock	6	68	11.3	23	0
A.Jones	2	31	15.5	17	0
Roby	2	28	14.0	21	0
Cramer	2	8	4.0	6	0
C.Brown	2	4	2.0	4	0
Wallace	1	6	6.0	6	0
Titans	226	2748	12.2	53	13
Opponents	335	3750	11.2	68t	24
INTERCEPTIONS	No	Yds	Avg	Lg	TD
Hope	5	105	21.0	61t	1
A.Jones	4	130	32.5	83t	1
Thompson	3	14	4.7	11	0
Hill	2	20	10.0	11	0
Sirmon	1	13	13.0	13	0
Bulluck	1	0	0.0	0	0
Tulloch	1_	0	0.0	0	0
Titans	17	282	16.6	83t	2

Dulluck				U	0.0		U	U
Tulloch			1	0	0.0		0	0
Titans			17	282	16.6	83	3t	2
Opponents			19	250	13.2	55	5t	2
PUNTING	No	Yds	Avg	Net	тв	In	Lg	В
Hentrich	88	3760	42.7	37.3	10	32	73	0
Titans	88	3760	42.7	37.3	10	32	73	0
Opponents	68	2888	42.5	34.4	4	18	61	1

FC Yds

Avg

A.Jones	34	3	440	12.9	90t	3
Wade	3	3	27	9.0	18	0
Titans	37	6	467	12.6	90t	3
Opponents	33	24	278	8.4	39	0
KICKOFF RETU	JRNS	No	Yds	Avg	Lg	TD
Wade		50	1194	23.9	48	0
A.Jones		20	521	26.1	70	0
Scaife		4	64	16.0	18	0
Cramer		3	37	12.3	21	0
White		1	14	14.0	14	0
Hartsock		1	5	5.0	5	0
Titans		79	1835	23.2	70	0
Opponents		58	1263	21.8	52	0
FIELD GOALS		1-19	20-29	30-39	40-49	50+

FIELD GOALS	1-19	20-29	30-39	40-49	50+
Bironas	0-0	10-11	7-7	4-8	1-2
Titans	0-0	10-11	7-7	4-8	1-2
Opponents	1-1	10-11	6-10	10-10	0-1

Bironas/Titans: () () (51N, 22G) (33G, 39G) (22G, 47G) (32G, 26G, 30G) () () (21G, 41N, 43B) (36G) (48N, 49G) (25G, 60G) (41G, 33G) (44N, 27G) (42G, 20G, 30G) (25G, 23N, 27G, 27G) Opponents: (18G, 34N, 30N) (28G, 31G, 35G, 44G) (40G, 30N, 39G) (26N, 43G) () () (27G) (47G, 21G, 39G) (27G, 40G) (42G, 38G) () (53N,20G) (49G, 46G) (43G) (21G, 36G, 45G, 21G, 24G) (28G, 26G, 33N)

SACKS
Vanden Bosch 6.5, LaBoy 3.5, Starks 3.0, Bulluck 2.5, Haynesworth 2.0, Finnegan 2.0, T.Brown 1.5, Mahelona 1.0, A.Jones 1.0, Bockwoldt 1.0, Odom 0.5, Smith 0.5, Sirmon 0.5, Tulloch 0.5

Titans 26.0, Opponents 29.0

PUNT RETURNS No

TACKLES (Solo-Assists-Total)
Bulluck (107-54-161), Hope (99-29-128), Thornton (93-29-122),
Vanden Bosch (67-51-118), Sirmon (67-38-105), Thompson (58-19-77), Smith (43-33-76), P.Jones (54-13-67), Hill (41-18-59), Haynesworth (34-25-59), Finnegan (47-10-57), LaBoy (31-26-57), Starks (36-20-56), T. Brown (33-18-51), Tulloch (23-14-37), Conover (12-9-21), Mahelona (12-9-21), Fuller (11-4-15), Odom (9-6-15), Bockwoldt (4-3-7), Scott (2-3-5), Woolfolk (4-0-4), Savage (2-2-4), Amato (2-1-3), Reynolds (2-0-2), Lowry (0-1-1)
Team Totals: 893-435-1328

PASSING	Att	Cmp	Pct	Yards	Yds/Att	TD	Int	Lg	Sk/Yds	Rating
Young	357	184	51.5	2199	6.2	12	13	53	25/129	66.7
Collins	90	42	46.7	549	6.1	1	6	36	4/23	42.3
Titans	447	226	50.6	2748	6.1	13	19	53	29/152	61.8
Onnonents	530	335	63.2	3750	7 1	24	17	68t	26/148	86.0

USUAL STARTING LINEUP

OFFENSE

WR

Michael Roos (71) LT Jacob Bell (60) C RG Kevin Mawae (68) Benji Olson (75) RT David Stewart (76) ΤE Bo Scaife (80) Drew Bennett (83) Ahmard Hall (45) WR FΒ QB Vince Young (10) RB Travis Henry (20)

Brandon Jones (81)

DEFENSE

Kyle Vanden Bosch (93) IT Robaire Smith (98) Albert Haynesworth (92) RT RE Travis LaBoy (91) LLB David Thornton (50) MLB Peter Sirmon (59) Keith Bulluck (53) RLB Reynaldo Hill (21) Pacman Jones (32) RCB Chris Hope (24) Lamont Thompson (28) SS FS

SPECIALISTS

Rob Bironas (2) Craig Hentrich (15)

Pro Bowl

All-Pro

TD

GM: Floyd Reese; Head Coach: Jeff Fisher Asst. Coaches: Norm Chow (off. coord.), Jim Schwartz (def. coord.), Dave McGinnis (Asst. head coach/LB), Sherman Smith (Asst. head coach/RB), Matt Burke (def. asst.), Chuck Cecil (S/nickel), Marty Galbraith (ST asst.), Craig Johnson (QB), Alan Lowry (ST), Mike Munchak (OL), Ray Sherman (WR), Jim Washburn (DL), Steve Watterson (strength & rehab.), Everett Withers (DB), John Zernhelt

AMERICAN FOOTBALL CONFERENCE STANDINGS

AFC EAST	VV	L		PCt
New England	12	4	0	.750
* N.Y. Jets	10	6	0	.625
Buffalo	7	9	0	.438
Miami	6	10	0	.375
AFC NORTH	W	L	Т	Pct
Baltimore	13	3	0	.812
Cincinnati	8	8	0	.500
Pittsburgh	8	8	0	.500
Cleveland	4	12	0	.250
AFC SOUTH	W	L	Т	Pct
AFC SOUTH Indianapolis	W 12	L 4	T 0	Pct .750
		L 4 8	-	
Indianapolis	12		0	.750
Indianapolis Tennessee	12 8	8	0 0	.750 .500
Indianapolis Tennessee Jacksonville	12 8 8	8 8	0 0 0	.750 .500 .500
Indianapolis Tennessee Jacksonville Houston	12 8 8 6	8 8 10 L 2	0 0 0 0	.750 . 500 .500 .375
Indianapolis Tennessee Jacksonville Houston AFC WEST	12 8 8 6 W	8 8 10 L	0 0 0 0 T	.750 .500 .500 .375 Pct
Indianapolis Tennessee Jacksonville Houston AFC WEST San Diego	12 8 8 6 W 14	8 8 10 L 2	0 0 0 0 T	.750 .500 .500 .375 Pct .875

NATIONAL FOOTBALL CONFERENCE STANDINGS

NFC EAST	w	L	Т	Pct
Philadelphia	10	6	0	.625
* Dallas	9	7	0	.562
* N.Y. Giants	8	8	0	.500
Washington	5	11	0	.312
NFC NORTH	W	L	Т	Pct
Chicago	13	3	0	.812
Green Bay	8	8	0	.500
Minnesota	6	10	0	.375
Detroit	3	13	0	.188
NFC SOUTH	W	L	Т	Pct
New Orleans	10	6	0	.625
Carolina	8	8	0	.500
Atlanta	7	9	0	.438
Tampa Bay	4	12	0	.250
NFC WEST	W	L	Т	Pct
Seattle	9	7	0	.562
St. Louis	8	8	0	.500
San Francisco	7	9	0	.438
Arizona	5	11	0	.312





2005 SEASON (4-12 REGULAR SEASON, 0-0 PLAYOFFS) · 3RD PLACE AFC SOUTH

DATE	OPPONENT	SCORE	W/L	ATT
Sep. 11	at Pittsburgh	7-34	L	62,931
Sep. 18	BALTIMORE	25-10	W	69,149
Sep. 25	at St. Louis	27-31	L	65,835
Oct. 2	INDIANAPOLIS	10-31	L	69,149
Oct. 9	at Houston	34-20	W	70,430
Oct. 16	CINCINNATI	23-31	L	69,149
Oct. 23	at Arizona	10-20	L	39,482
Oct. 30	OAKLAND	25-34	L	69,149
Nov. 6	at Cleveland	14-20	L	72,594
Nov. 13	BYE			
Nov. 20	JACKSONVILLE	28-31	L	69,149
Nov. 27	SAN FRANCISCO	33-22	W	69,149
Dec. 4	at Indianapolis	3-35	L	57,228
Dec. 11	HOUSTON	13-10	W	69,149
Dec. 18	SEATTLE	24-28	L	69,149
Dec. 24	at Miami	10-24	L	72,001
Jan. 1	at Jacksonville	13-40	L	65,485
* Overtime				
		TITAN	S	OPP

	TITANS	OPP
Total First Downs	279	294
Rushing	72	89
Passing	191	180
Penalty	16	25
3rd Down: Made/Att	75/218	71/200
3rd Down Pct.	34.4	35.5
4th Down: Made/Att	9/31	7/11
4th Down Pct.	29.0	63.6
Possession Avg.	31:13	28:47
Total Net Yards	5122	5110
Avg. Per Game	320.1	319.4
Total Plays	1022	960
Avg. Per Play	5.0	5.3
Net Yards Rushing	1525	1894
Avg. Per Game	95.3	118.4
Total Rushes	397	449
Avg. Per Play	3.8	4.2
Net Yards Passing	3597	3216
Avg. Per Game	224.8	201.0
Sacked/Yards Lost	31/200	41/246
Gross Yards	3797	3462
Att./Comp.	594/358	470/296
Completion Pct.	60.3	63.0
Had Intercepted	14	9
Punts/Average	78/43.2	85/44.1
Net Punting Avg.	78/37.8	85/37.5
Penalties/Yards	125/1002	95/718
Fumbles/Ball Lost	27/12	20/11
Touchdowns	33	51
Rushing	8	12
Passing	20	33
Returns	5	6

BY PERIODS		1	2			4 O		PTS
Titans		50	88		3 7		0	299
Opponents		79	132	10	8 10	2	0	421
SCORING	TD	RU	PA	RT	PAT	FG	s	TP
Bironas	0	0	0	0	30/32	23/29	0	99
Brown	7	5	2	Ō			0	42
Bennett	4	0	4	0			0	24
Troupe	4	0	4	0			0	24
B. Jones	2	0	2	0			0	12
Kinney	2	0	2	0			0	12
Odom	2	0	0	2			0	12
Payton	2	2	0	0			0	12
Scaife	2	0	2	0			0	12
R. Williams	2	0	2	0			0	12
Fleming	1	0	1	0			0	6
Hill	1	0	0	1			0	6
P. Jones	1	0	0	1			0	6
Kassell	1	0	0	1			0	6
McNair	1	1	0	0			0	6
Roby	1	0	1	0			0	6
Wade LG	1	0	0	1			0	6
Reynolds	0	0	0	0			1	2
Titans	33	8	20	5	30/32	23/29	1	299
Opponents	51	12	33	6	48/49	21/27	0	421

2-Pt Conversions: Titans 0-1, Opponents 2-2

RUSHING	No	Yds	Avg	Lg	TD
Brown	224	851	3.8	38t	5
Henry	88	335	3.8	29	0
McNair	32	139	4.3	19	1
Payton	33	105	3.2	15	2
Mauck	7	39	5.6	12	0
Nash	6	32	5.3	8	0

PASSING	Att	Cmp	Pct	Yards	Yds/Att	TD	Int	Lg	Sk/Yds	Rating
McNair	476	292	61.3	3161	6.64	16	11	57	20/134	82.4
Volek	88	50	56.8	474	5.39	4	2	55t	9/45	77.6
Mauck	27	15	55.6	136	5.04	0	1	17	1/8	53.9
Hentrich	2	1	50.0	26	13.0	0	0	26	0/0	95.8
Bennett	1	0	0.0	0	0.0	0	0	0	0/0	39.6
P. Jones	0	0		0		0	0		1/13	
Titans	594	358	60.3	3797	6.39	20	14	57	31/200	80.3
Opponents	470	296	63.0	3462	7.37	33	9	63t	41/246	100.7

Roby	2	16	8.0	11	0
Bennett	1	3	3.0	3	0
Volek	1	3	3.0	3	0
B. Jones	1	1	1.0	1	0
Wade LG	1	1	1.0	1	0
Wade TM	1	1	1.0	1	0
Hentrich	1	0	0.0	0	0
Titans	397	1525	3.8	38t	8
Opponents	449	1894	4.2	52	12
RECEIVING	No	Yds	Avg	Lg	TD
Bennett	58	738	12.7	55t	4
Kinnov	EE	E 40	0.0	27	2

Titans Opponents	358 296	3797 3462	10.6 11.7	57 63t	20 33
Roos	1_	-7	-7.0	-7	0
Small	1	6	6.0	6	0
Nickey	1	26	26.0	26	0
Guenther	2	13	6.5	8	0
Nash	3	14	4.7	7	0
Payton	6	30	5.0	9	0
Fleming	10	69	6.9	18	1
Henry	13	117	9.0	42	0
Wade TM	4	40	10.0	15	0
Wade LG	14	120	8.6	17	0
Roby	21	289	13.8	32	1
R. Williams	21	299	14.2	50t	2
Calico	22	191	8.7	18	0
B. Jones	23	299	13.0	38t	2
Brown	25	327	13.1	57	2
Scaife	37	273	7.4	19	2
Troupe	55	530	9.6	35	4
Kinney	55	543	9.9	27	2

INTERCEPTIONS	No	Yds	Avg	Lg	TD
Hill	3	88	29.3	52t	1
Bulluck	2	16	8.0	16	0
Kassell	1	21	21.0	21t	1
Woolfolk	1	3	3.0	3	0
T. Williams	1	1	1.0	1	0
Thompson	1	0	0.0	0	0
Titans	9	129	14.3	52t	2
Onnonents	14	293	20.9	85t	4

PUNTING	No	Yds	Avg	Net	ТВ	In	Lg	В
Hentrich	78	3371	43.2	37.8	14	21	59	0
Titans	78	3371	43.2	37.8	14	21	59	0
Opponents	85	3746	44.1	37.5	7	16	74	1

PUNT RETURNS	No	FC	Yds	Avg	Lg	TD
Wade LG	33	9	317	9.6	73t	1
P. Jones	29	8	272	9.4	52t	1
Thurman TM	9	5	31	3.4	11	0
B. Jones	5	0	75	15.0	32	0
Thompson	1	0	31	31.0	31	0
Ta. Williams	1	0	9	9.0	9	0
Titans	45	13	418	9.3	52t	1
Opponents	32	20	144	4.5	15	0
KICKOFF RETUR	NS	No	Yds	Avg	Lg	TD
P. Jones		43	1127	26.2	85	0
Roby		22	495	22.5	59	0
Pavton		2	24	12.0	24	0

RODY	22	495	22.5	59	U
Payton	2	24	12.0	24	0
Thurman TM	2	42	21.0	25	0
Fleming	1	9	9.0	9	0
Titans	70	1697	24.2	85	0
Opponents	57	1290	22.6	50	0
FIELD GOALS	1-19	20-29	30-39	40-49	50+
Bironas	0/0	10/10	6/7	5/7	2/5
Titans	0/0	10/10	6/7	5/7	2/5

••
Bironas/Titans: (47N) (39G, 29G, 47G) (41G, 39G) (34G, 38N)
(52G, 58N, 49G) (24G, 29G, 47G) (53G) (39G, 24G) (50N)
() (35G, 41G, 21G, 22G) (51N, 24G) (46N, 23G, 21G) (38G)

6/6

5/5

(24G) () Opponents: (44G, 27G) (30G) (46G) (20G) (32G, 38G, 43G, 47G) (52N, 21G) (33G, 24G) (22G, 32G) (37G, 19G, 39N) (31G) (34N) () (30G, 37B, 31N) (36B) (25G) (46G, 38G)

Opponents

Vanden Bosch 12.5, LaBoy 6.5, Bulluck 5, Long 3.5, Haynesworth 3, Starks 3, Sirmon 2.5, Odom 2, Schobel 1, Thompson 1, Clauss 0.5, Waddell 0.5 Titans 41, Opponents 31

TACKLES (Solo-Assists-Total)
Bulluck (106-44-150), Vanden Bosch (55-45-100), Sirmon (56-33-89), Kassell (56-33-89), Haynesworth (52-33-85), T. Williams

(65-18-83), Thompson (63-15-78), Starks (40-38-78), LaBoy
(36-28-64), P. Jones (43-10-53), Woolfolk (42-10-52), Odom
(28-22-50), Long (30-19-49), Hill (40-6-46), Clauss (13-17-30),
Boiman (13-15-28), Waddell (13-4-17), Reynolds (9-5-14),
Schobel (7-4-11), Beckham (9-1-10), Sandy (1-1-2), Spencer
(1-0-1), Nickey (1-0-1), Gardner (0-0-0), Fuller (0-0-0)
Team Totals: 779-401-1180

USUAL STARTING LINEUP

OFFENSE

Drew Bennett (83) WR Brad Hopkins (72) Zach Piller (69) Justin Hartwig (77) Benji Olson (75) LG С RG Michael Roos (71) Erron Kinney (88) Brandon Jones (81) RT TE WR Troy Fleming (44)/Ben Troupe (84) Steve McNair (9) FB/TE

QB Chris Brown (29)

DEFENSE

LE Kyle Vanden Bosch (93)

Randy Starks (90) Albert Haynesworth (92) LT RT RE Antwan Odom (98) LLB Peter Sirmon (59) Brad Kassell (55) MLB Keith Bulluck (53) Reynaldo Hill (21) RLB LCB RCB Pacman Jones (32) SS Tank Williams (25) Lamont Thompson (28) FS

SPECIALISTS

Rob Bironas (2) Craig Hentrich (15)

Pro Bowl All-Pro

GM: Floyd Reese; Head Coach: Jeff Fisher Asst. Coaches: Norm Chow (off. coord.), Jim Schwartz (def. coord.), George Henshaw (asst. head coach/ off.), Dave McGinnis (LB), Chuck Cecil (S/nickel), Marty Galbraith (ST asst.), Ned James (off. asst.), Craig Johnson (QB), Alan Lowry (ST), Mike Munchak (OL), Ray Sherman (WR), Sherman Smith (RB), Jim Washburn (DL), Steve Watterson (strength and conditioning), Everett Withers (DB)

AMERICAN FOO	TBALL C	ONFERE	NCE ST	ANDINGS
AFC EAST	W	L	Т	Pct
New England	10	6	0	.625
Miami	9	7	0	.562
Buffalo	5	11	0	.312
N.Y. Jets	4	12	0	.250
AFC NORTH	W	L	Т	Pct
Cincinnati	11	5	0	.688
* Pittsburgh	11	5	0	.688
Baltimore	6	10	0	.375
Cleveland	6	10	0	.375
AFC SOUTH	W	L	Т	Pct
Indianapolis	14	2	0	.875
 * Jacksonville 	12	4	0	.750
Tennessee	4	12	0	.250
Houston	2	14	0	.125
AFC WEST	W	L	Т	Pct
Denver	13	3	0	.812
Kansas City	10	6	0	.625
San Diego	9	7	0	.562
Oakland	4	12	0	.250

NATIONAL FOOT	BALL C	ONFERE	NCE ST	ANDINGS
NFC EAST	W	L	Т	Pct
N.Y. Giants	11	5	0	.688
* Washington	10	6	0	.625
Dallas	9	7	0	.562
Philadelphia	6	10	0	.375
NFC NORTH	W	L	Т	Pct
Chicago	11	5	0	.688
Minnesota	9	7	0	.562
Detroit	5	11	0	.312
Green Bay	4	12	0	.250
NFC SOUTH	W	L	Т	Pct
Tampa Bay	11	5	0	.688
* Carolina	11	5	0	.688
Atlanta	8	8	0	.500
New Orleans	3	13	0	.188
NFC WEST	W	L	Т	Pct
Seattle	13	3	0	.812
St. Louis	6	10	0	.375
Arizona	5	11	0	.312
San Francisco	4	12	0	.250





2004 SEASON (5-11 REGULAR SEASON, 0-0 PLAYOFFS) · 4TH PLACE AFC SOUTH

DATE	OPPONENT	SCORE	W/L	ATT
Sep. 11	at Miami	17-7	W	69,987
Sep.19	INDIANAPOLIS	17-31	L	68,932
Sep. 26	JACKSONVILLE	12-15	L	68,932
Oct. 3	at San Diego	17-38	L	54,006
Oct. 11	at Green Bay	48-27	W	70,420
Oct. 17	HOUSTON	10-20	L	68,932
Oct. 24	at Minnesota	3-20	L	64,108
Oct. 31	CINCINNATI	27-20	W	68,932
Nov. 7	BYE			
Nov. 14	CHICAGO	17-19*	L	68,932
Nov. 21	at Jacksonville	18-15	W	69,703
Nov. 28	at Houston	21-31	L	70,721
Dec. 5	at Indianapolis	24-51	L	57,278
Dec. 13	KANSAS CITY	38-49	L	68,932
Dec. 19	at Oakland	35-40	L	44,299
Dec. 25	DENVER	16-37	L	68,809
Jan. 2	DETROIT	24-19	W	68,809
* Overtime				
			_	

	TITANS	OPP
Total First Downs	308	318
Rushing	85	99
Passing	200	189
Penalty	23	30
3rd Down: Made/Att	74/217	62/186
3rd Down Pct.	34.1	33.3
4th Down: Made/Att	12/27	9/12
4th Down Pct.	44.4	75.0
Possession Avg.	31:40	28:20
Total Net Yards	5487	5724
Avg. Per Game	342.9	357.8
Total Plays	1053	977
Avg. Per Play	5.2	5.9
Net Yards Rushing	1871	1917
Avg. Per Game	116.9	119.8
Total Rushes	420	421
Avg. Per Play	4.5	4.6
Net Yards Passing	3616	3807
Avg. Per Game	226.0	237.9
Sacked/Yards Lost	44/317	32/220
Gross Yards	3933	4027
Att./Comp.	589/356	524/333
Completion Pct.	60.4	63.5
Had Intercepted	19	18
Punts/Average	79/42.9	74/43.6
Net Punting Avg.	79/38.2	74/38.8
Penalties/Yards	110/923	95/774
Fumbles/Ball Lost	33/12	22/12
Touchdowns	41	52
Rushing	12	18
Passing	27	29
Returns	2	5

							PTS
	106	111	4	9 7	8 ()	344
	76	117	9	9 14	5 2	2	439
TD	RU	PA	RT	PAT	FG	S	TP
0	0	0	0	37/37	17/22	0	88
11	0	11	0			0	66
7	0	7	0			0	42
6	6	0	0			0	36
4	4	0	0			0	24
3	0	3	0			0	18
2	0	2	0			0	12
2	0	2	0			0	12
1	1	0	0			0	8
1	0	1	0			0	6
1	0	0	1			0	6
1	0	0	1			0	6
1	0	1	0			0	6
1	1	0	0			0	6
0	0	0	0	2/2	1/2	0	5
0	0	0	0	0/0	1/3	0	3
41	12	27	2	39/39	19/27	0	344
52	18	29	5	50/50	23/28	3	439
	TD 0 11 7 6 4 3 2 2 1 1 1 1 1 0 0 41	76 TD RU 0 0 11 0 7 0 6 6 4 4 3 0 2 0 1 1 1 1 0 1 0 1 0 1 0 1 0 1 1 0 0 0 0	76 117 TD RU PA 0 0 0 0 11 0 17 7 0 7 6 6 0 0 4 4 0 0 3 0 2 2 0 2 1 1 0 0 1 0 0 1 0 0 1 0 0 1 0 0 4 1 1 2 27	76 117 9 TD RU PA RT 0 0 0 0 0 11 0 11 0 7 0 7 0 6 6 0 0 0 4 4 0 0 3 0 3 0 2 0 2 0 2 0 2 0 1 1 0 0 1 1 0 0 1 1 0 0 1 1 0 0 1 1 0 0 1 1 0 0 0 1 1 0 0 1 1 0 0 1 1 0 0 1 1 0 0 1 1 0 0 1 1 0 0 1 1 0 0 1 1 0 0 1 1 0 0 1 1 0 0 1 1 0 0 1 1 0 0 1 1 0 0 1 1 0 0 1 1 0 0 1 1 0 0 1 1 0 0 1 1 0 0 1 1 0 0 0 0 0 0 0 0 0 0 0 0 0 0 41 12 27 2	76 117 99 14 TD RU PA RT PAT 0 0 0 37/37 11 0 11 0 7 0 7 0 6 6 0 0 4 4 0 0 2 0 2 0 2 0 2 0 2 0 2 0 1 1 0 0 1 0 0 1 1 0 0 1 1 0 0 1 1 0 0 0 1 1 0 0 0 0 0 0 1 1 0 0 0 0 0 0 0 0 0 0 0 0 0 0	76	TO RU PA RT PAT FG S 0 0 0 0 37/37 17/22 0 11 0 11 0 0 0 0 0 0 7 0 7 0

2-Pt Conversions: McNair, Titans 1-2, Opponents 1-2

No	Yds	Avg	Lg	TD
220	1067	4.9	52	6
137	509	3.7	43	4
23	128	5.6	23	1
17	62	3.6	20	0
11	50	4.5	14	1
7	40	5.7	13	0
1	12	12.0	12	0
1	8	8.0	8	0
	220 137 23 17 11 7	220 1067 137 509 23 128 17 62 11 50 7 40 1 12	220 1067 4.9 137 509 3.7 23 128 5.6 17 62 3.6 11 50 4.5 7 40 5.7 1 12 12.0	220 1067 4.9 52 137 509 3.7 43 23 128 5.6 23 17 62 3.6 20 11 50 4.5 14 7 40 5.7 13 1 12 12.0 12

Johnson Mason	2	-2 -3	-1.0 -3.0	-1 -3	0
Titans	420	1871	4.5	52	12
Opponents	421	1917	4.6	55	18
RECEIVING	No	Yds	Avg	Lg	TD
Mason	96	1168	12.2	37t	7
Bennett	80	1247	15.6	48t	11
Troupe	33	329	10.0	33	1
Kinney	25	193	7.7	21	3
Meier	25	127	5.1	29	2
A. Smith	22	169	7.7	31	0
Berlin	20	278	13.9	31	1
Brown	20	147	7.4	21	0
Fleming	19	164	8.6	37	2
Holcombe	11	60	5.5	9	0
McAddley	2	38	19.0	36	0
Calico	2	13	6.5	9	0
Volek	1	0	0.0	0	0
Titans	356	3933	11.0	48t	27
Opponents	333	4027	12.1	62	29
INTERCEPTIONS	No	Yds	Avg	Lg	TD
Dyson	6	135	22.5	44	0
Thompson	4	77	19.3	37t	1
Bulluck	2	25	12.5	25	0

INTERCEPTIONS		No	Yds	Avg	Lg	TD
Dyson		6	135	22.5	44	0
Thompson		4	77	19.3	37t	1
Bulluck		2	25	12.5	25	0
Woolfolk		1	25	25.0	25	0
Tank Williams		1	13	13.0	13	0
McGarrahan		1	11	11.0	11	0
Rolle		1	0	0.0	0	0
Waddell		1	0	0.0	0	0
Gardner		1	-1	-1.0	-1	0
Titans		18	285	15.8	44	1
Opponents		19	306	16.1	51t	2
PUNTING No	Yds	Ava	Net	TB	In La	В

Henuich	13	3117	42.1	30.0	O	20	04	U
Elling TM	6	272	45.3	40.2	1	1	58	0
Titans	79	3389	42.9	38.2	9	21	64	0
Opponents	74	3223	43.6	38.8	9	24	66	0
PUNT RETUR	RNS	No	FC	Yds	Avg	Lg	3	TD
Mason		24	12	93	3.9	13	3	0
Waddell		9	3	54	6.0	18	3	0

Titans	40	16	173	4.3	20	0
Opponents	31	26	195	6.3	75t	1
KICKOFF RETI	JRNS	No	Yds	Avg	Lg	TD
McAddley		38	849	22.3	45	0
Fleming		18	316	17.6	30	0
Waddell		17	342	20.1	33	0
Holcombe		3	26	8.7	14	0
Bennett		1	-8	-8.0	-8	0
Kinney		1	21	21.0	21	0
Schobel		1	12	12.0	12	0
Titans		79	1558	19.7	45	0
Opponents		69	1389	20.1	35	0

FIELD GOALS	1-19	20-29	30-39	40-49	50+
Anderson	0/0	4/5	4/4	9/12	0/1
Hentrich	0/0	0/0	0/0	0/0	1/3
Elling TM	0/0	1/1	0/1	0/0	0/0
Titans	0/0	5/6	4/5	9/12	1/4
Opponents	0/0	12/12	5/7	3/6	3/3

Anderson: () (39G) (26G, 40G) (24G) (36G, 38G, 42B) (40G) (40G) (23G, 45G) (33G) (41G) () (45G, 43B) (50N, 27G) (41N) (44G, 43G) (40G, 27B)

(44G, 43G) (40G, 27B)

Hentrich: ()()()()()()()()()(58N, 52B)()()()()()()(50G)()

Team: (33N, 22G) (39G) (26G, 40G) (24G) (36G, 38G, 42B)

(40G) (40G) (23G, 45G) (58N, 33G, 52B) (41G)() (45G, 43B)

(50N, 27G) (41N) (44G, 43G, 50G) (40G, 27B)

Opponents: (46N) (28G) () (31G) (39G, 53G) (21G, 50G) (29G, 29G) (28G, 50G) (39N, 29G) (35G, 48G, 44N) (29G, 41B) (47G, 20G, 37G) () (42G) (22G, 34N, 22G, 30G) (26G, 26G)

Berlin Titans

SACKS
Carter 6.0, Bulluck 5.0, Long 5.0, Starks 4.5, LaBoy 3.5, Hall 2.5, Odom 2.0, Haynesworth 1.0, Williams 1.0, Schulters 1.0, McGarrahan 0.5

Titans 32.0, Opponents 44.0

TACKLES (Solo-Assists-Total)
Bulluck (108-63-171), Kassell (83-45-128), Carter (40-42-82),
Hall (42-30-72), Thompson (56-7-63), Haynesworth (39-23-62), Starks (28-25-53), Williams (42-10-52), Long (31-17-48), Odom (21-22-43), Dyson (34-6-40), Woolfolk (35-5-40), LaBoy (18-16-34), Nickey (28-6-34), Waddell (29-2-31), McGarrahan

PASSING	Att	Cmp	Pct	Yards	Yds/Att	TD	Int	Lg	Sk/Yds	Rating
Volek	357	218	61.1	2486	6.96	18	10	48t	30/216	87.1
McNair	215	129	60.0	1343	6.25	8	9	37t	13/95	73.1
Johnson	12	6	50.0	68	5.67	0	0	33	1/6	67.4
Hentrich	4	2	50.0	10	2.50	0	0	6	0/0	56.3
Bennett	1	1	100.0	26	26.00	1	0	26t	0/0	158.3
Titans	589	356	60.4	3933	6.68	27	19	48t	44/317	82.1
Opponents	524	333	63.5	4027	7.69	29	18	62	32/220	91.2

(26-3-29), Rolle (24-2-26), Ena (15-10-25), Boiman (7-17-24), Clauss (9-8-17), Schobel (10-5-15), Calmus (11-4-15), Schulters (12-0-12), Gardner (9-1-10), Thomas (5-2-7), Reynolds (4-1-5), Beckham (5-0-5), Amato (3-1-4) Team Totals: 774-373-1,147

USUAL STARTING LINEUP

OFFENS	SE .
WR	Derrick Mason (85)
LT	Brad Hopkins (72)
LG	Jacob Bell (60)
С	Justin Hartwig (77)
RG	Benji Olson (75)
RT	Fred Miller (71)
TE	Erron Kinney (88)
WR	Drew Bennett (83)
FB	Robert Holcombe (35)
QB	Steve McNair (9)/Billy Volek (7)
DD	Chair Bassan (20)

RB Chris Brown (29)

DEFENSE

LE	Antwan Odom (98)
LT	Kevin Carter (93)
RT	Albert Haynesworth (92)
RE	Carlos Hall (97)
LLB	Rocky Boiman (50)
MLB	Brad Kassell (55)
RLB	Keith Bulluck (53)
LCB	Andre Dyson (22)
RCB	Samari Rolle (21)
SS	Tank Williams (25)
FS	Lamont Thompson (28)

SPECIALISTS

Gary Anderson (1) Craig Hentrich (15)

Pro Bowl All-Pro

GM: Floyd Reese; Head Coach: Jeff Fisher Asst. Coaches: Mike Heimerdinger (off. coord.), Jim Schwartz (def. coord.), George Henshaw (asst. head coach/off.), Dave McGinnis (LB), Chuck Cecil (S/Nickel), Ned James (off. asst.), Craig Johnson (QB), Alan Lowry (ST), Mike Munchak (OL), Sherman Smith (RB), Steve Walters (WR), Jim Washburn (DL), Steve Watterson (strength & rehab.), Everett Withers (DB)

AMERICAN FOOT	TBALL C	ONFERE	NCE ST	ANDINGS
AFC EAST	W	L	Т	Pct
New England	14	2	0	.875
* N.Y. Jets	10	6	0	.625
Buffalo	9	7	0	.562
Miami	4	12	0	.250
AFC NORTH	W	L	Т	Pct
Pittsburgh	15	1	0	.938
Baltimore	9	7	0	.562
Cincinnati	8	8	0	.500
Cleveland	4	12	0	.250
AFC SOUTH	W	L	Т	Pct
Indianapolis	12	4	0	.750
Jacksonville	9	7	0	.562
Houston	7	9	0	.438
Tennessee	5	11	0	.312
AFC WEST	W	L	Т	Pct
San Diego	13	3	0	.812
* Denver	10	6	0	.625
Kansas City	7	9	0	.438
Oakland	5	11	0	.312

NATIONAL FOOT	BALL C	ONFERE	NCE ST	ANDINGS
NFC EAST	W	L	Т	Pct
Philadelphia	13	3	0	.812
N.Y. Giants	6	10	0	.375
Dallas	6	10	0	.375
Washington	6	10	0	.375
NFC NORTH	W	L	Т	Pct
Green Bay	10	6	0	.625
* Minnesota	8	8	0	.500
Detroit	6	10	0	.375
Chicago	5	11	0	.312
NFC SOUTH	W	L	Т	Pct
Atlanta	11	5	0	.688
New Orleans	8	8	0	.500
Carolina	7	9	0	.438
Tampa Bay	5	11	0	.312
NFC WEST	W	L	Т	Pct
Seattle	9	7	0	.562
* St. Louis	8	8	0	.500
Arizona	6	10	0	.375
San Francisco	2	14	0	.125

^{*} Wild Card for Playoffs





2003 SEASON (12-4 REGULAR SEASON, 1-1 PLAYOFFS) · 2ND PLACE AFC SOUTH

McCareins

DATE	OPPONENT	SCORE	W/L	ATT
Sep. 7	OAKLAND	25-20	W	68,809
Sep.14	at Indianapolis	7-33	L	59,999
Sep. 21	NEW ORLEANS	27-12	W	68,809
Sep. 28	at Pittsburgh	30-13	W	63,244
Oct. 5	at New England	30-38	L	68,436
Oct. 12	HOUSTON	38-17	W	68,809
Oct. 19	at Carolina	37-17	W	72,851
Oct. 26	at Jacksonville	30-17	W	55,918
Nov. 2	BYE			
Nov. 9	MIAMI	31-7	W	68.809
Nov. 16	JACKSONVILLE	10-3	W	68,809
Nov. 23	at Atlanta	38-31	W	70,891
Dec.1	at NY Jets	17-24	L	77,710
Dec. 7	INDIANAPOLIS	27-29	L	68,809
Dec. 14	BUFFALO	28-26	W	68,809
Dec. 21	at Houston	27-24	W	70,758
Dec. 28	TAMPA BAY	33-13	W	68,809
Jan. 3	at Baltimore	20-17	W	69,452
Jan. 10	at New England	14-17	L	68,436
* Overtime				

	TITANS	OPP
Total First Downs	310	275
Rushing	84	79
Passing	211	167
Penalty	15	29
3rd Down: Made/Att	86/211	51/184
3rd Down Pct.	40.8	27.7
4th Down: Made/Att	6/14	11/18
4th Down Pct.	42.9	61.1
Possession Avg.	32:52	27:08
Total Net Yards	5501	4901
Avg. Per Game	343.8	306.3
Total Plays	1013	926
Avg. Per Play	5.4	5.3
Net Yards Rushing	1623	1295
Avg. Per Game	101.4	80.9
Total Rushes	486	342
Avg. Per Play	3.3	3.8
Net Yards Passing	3878	3606
Avg. Per Game	242.4	225.4
Sacked/Yards Lost	25/153	38/223
Gross Yards	4031	3829
Att./Comp.	502/315	546/332
Completion Pct.	62.7	60.8
Had Intercepted	9	21
Punts/Average	71/43.9	78/42.2
Net Punting Avg.	71/37.8	78/35.9
Penalties/Yards	110/887	96/793
Fumbles/Ball Lost	24/12	21/13
Touchdowns	48	35
Rushing	11	10
Passing	30	20
Returns	7	5

BY PERIODS		1			3	<u> 4 </u>		<u> 115</u>
Titans		103	120	8	2 13	0 (0	435
Opponents		52	75	7	5 12	2 (0	324
••								
SCORING	TD	RU	PA	RT	PAT	FG	S	TP
Anderson	0	0	0	0	42/42	27/31	0	123
Mason	8	0	8	0			0	48
McCareins	8	0	7	1			0	48
George	5	5	0	0			0	30
Calico	4	0	4	0			0	26
McNair	4	4	0	0			0	26
Bennett	4	0	4	0			0	24
Kinney	4	0	3	1			0	24
Holcombe	2	1	1	0			0	14
Hentrich	0	0	0	0	1/1	4/5	0	13
Dyson	2	0	0	2			0	12
Wycheck	2	0	2	0			0	12
Boiman	1	0	0	1			1	8
Berlin	1	0	1	0			0	6
Bulluck	1	0	0	1			0	6
Rolle	1	0	0	1			0	6
Volek	1	1	0	0			0	6
Nedney	0	0	0	0	0/1	1/1	0	3
Titans	48	11	30	7	43/44	32/37	1	435
Opponents	35	10	20	5	34/34	26/30	0	324

2-Pt Conversions: Calico, McNair, Holcombe, **Titans 3-4, Opponents 0-1**

RUSHING	No	Yds	Avg	Lg	TD
George	312	1031	3.3	27	5
Brown	56	221	3.9	28	0
Holcombe	63	201	3.2	21	1
McNair	38	138	3.6	23	4

McCareins			1	13	13.0	13	0
Mason			3	11	3.7	7	0
Calico			1	5	5.0	5	0
Volek			11	4	0.4	5	1
O'Donnell			1	-1	-1.0	-1	0
Titans			486	1623	3.3	28	11
Opponents			342	1295	3.8	42	10
RECEIVING			No	Yds	Avg	Lg	TD
Mason			95	1303	13.7	50t	8
McCareins			47	813	17.3	73	7
Kinney			41	381	9.3	28	3
Bennett			32	504	15.8	48	4
George			22	163	7.4	22	Ö
Holcombe			19	121	6.4	11	1
Calico			18	297	16.5	45	4
Wycheck			17	165	9.7	25	2
Meier			13	159	12.2	27	0
Brown			8	61	7.6	11	0
Berlin			1	50	50.0	50t	1
McGarrahan			1	10	10.0	10	0
McNair			1	4	4.0	4	0
Titans			315	4031	12.8	73	30
Opponents			332	3829	11.5	86t	20
INTERCEPTION	SNC		No	Yds	Avg	Lg	TD
Rolle			6	141	23.5	52	0
Dyson			4	62	15.5	51t	2
Boiman			2	70	35.0	60t	1
Calmus			2	26	13.0	15	0
Bulluck			2	9	4.5	9	0
Tank Williams			2	0	0.0	0	0
Woolfolk			1	4	4.0	4	0
Beckham			1	0	0.0	0	0
Kearse			11	0	0.0	0	0
Titans			21	312	14.9	60t	3
Opponents			9	264	29.3	95t	3
PUNTING	No	Yds	Avg	Net	тв	In Lg	я В
Hentrich	71	3117	43.9			26 58	
Titans	71	3117	43.9			26 58	
Opponents	78	3290	42.2			24 6	5 0
PUNT RETUR	RNS	No	FC	Yds	Avg	Lg	TD
McCareins		29	17	330	11.4	58t	1
Mason		8	5	99	12.4	21	0
Titans		37	22	429	11.6	58t	1
Opponents		30	13	276	9.2	59t	1
KICKOFF RE	TUR	NS	No	Yds	Avg	Lg	TD
Schifino			35	703	20.1	39	0
McCareins			13	256	19.7	25	0
Mason			5	106	21.2	34	0
Jackson			3	77	25.7	31	0
Berlin			4	73	18.3	25	0
Holcombe			4	38	9.5	20	0
Kinney			3	37	12.3	17	0
Meier			1	9	9.0	9	0
Titans			68	1299	19.1	39	<u>ŏ</u>
Opponents			81	1521	18.8	71	Ö
- 1-1							,
FIELD GOAL	S		1-19	20-29	30-39	40-49	50+
Anderson	_		0/0	5/5	12/12	10/14	0/0

Anderson: () () (22G, 43G) () (43G, 46N, 33G, 37G, 41G) (33G) (40G, 32G, 34G) (43G, 43G, 33G) (35G) (33G, 48N) (44N, 22G) (35G) (40G, 40G) (29G, 39G, 41N) (41G, 26G) (37G, 33G, 43G, 23G)

0/0

0/0

0/0

0/0

Hentrich: (49G, 34G, 33G)()()()(48G)()()()()()()()()(52N)()()()()

SACKS

Anderson

Opponents

Hentrich

Nednev

Kearse 9.5, Carter 5.5, Smith 4.5, Thomas 4.0, Bulluck 3.0, Hall 3.0, Haynesworth 2.5, Boiman 1.5, Calmus 1.0, Long 1.0, McGarrahan 1.0, Schulters 1.0, Tank Williams 0.5, Titans 38.0, Opponents 25.0

ritario co.c, opponento 20.0

TACKLES (Solo-Assists-Total)
Bulluck (110-61-171), Sirmon (76-65-141), Schulters (68-21-89),
Tank Williams (58-23-81), Carter (49-30-79), Smith (36-37-73),
Kearse (40-27-67), Hall (42-24-66), Dyson (54-10-64), Calmus
(34-27-61), Boiman (26-29-55), Haynesworth (25-24-49), Kassell

PASSING	Att	Cmp	Pct	Yards	Yds/Att	TD	Int	Lg	Sk/Yds	Rating
McNair	400	250	62.5	3215	8.04	24	7	73	19/108	100.4
Volek	69	44	63.8	545	7.90	4	1	50t	6/45	101.4
O'Donnell	27	18	66.7	232	8.59	2	1	34t	0/0	102.7
Hentrich	5	2	40.0	25	5.00	0	0	15	0/0	56.3
Bennett	1	1	100.0	14	14.00	0	0	14	0/0	118.8
Titans	502	315	62.7	4031	8.03	30	9	73	25/153	100.3
Opponents	546	332	60.8	3829	7.01	20	21	86t	38/223	78.2

(23-18-41), Rolle (23-6-29), McGarrahan (20-7-27), Thomas (16-11-27), Atkins (11-9-20), Woolfolk (15-4-19), Beckham (16-1-17), Thompson (5-2-7), Echols (3-1-4), Long (2-0-2), Wells (1-0-1), Kramer (10-0-0), Nickey (0-0-0)

Kramer (0-0-0), Nickey (0-0-0) Team Totals: 753-437-1,190

USUAL STARTING LINEUP

OFFEN	OFFENSE						
WR	Derrick Mason (85)						
TE	Erron Kinney (88)						
LT	Brad Hopkins (72)						
LG	Zach Piller (69)						
С	Justin Hartwig (77)						
RG	Benji Olson (75)						
RT	Fred Miller (71)						
TE	Frank Wycheck (89)						
WR	Drew Bennett (83)						
WR	Justin McCareins (86)						
OB	Steve McNair (9)						

DEFENSE

RB

LE	Kevin Carter (93)
LT	Robaire Smith (98)
RT	Albert Haynesworth (92)
RE	Jevon Kearse (90)
LLB	Peter Sirmon (59)
MLB	Rocky Calmus (54)
RLB	Keith Bulluck (53)
LCB	Andre Dyson (22)
RCB	Samari Rolle (21)
SS	Tank Williams (25)
FS	Lance Schulters (31)

Eddie George (27)

SPECIALISTS

Gary Anderson (1)
Craig Hentrich (15)

NFL Co-MVP: Steve McNair Pro Bowl All-Pro

GM: Floyd Reese; Head Coach: Jeff Fisher Asst. Coaches: Mike Heimerdinger (off. coord.), Jim Schwartz (def. coord.), George Henshaw (asst. head coach/off.), Gunther Cunningham (asst. head coach defense/LB), Chuck Cecil (def. asst.), Ned James (off. asst.), Craig Johnson (QB), Alan Lowry (ST), Mike Munchak (OL), Sherman Smith (RB), Steve Walters (WR), Jim Washburn (DL), Steve Watterson (strength & rehab.), Everett Withers (DB)

AMERICAN FOO	TBALL C	ONFERE	NCE ST	ANDINGS
AFC EAST	W	L	Т	Pct
New England	14	2	0	.875
Miami	10	6	0	.625
Buffalo	6	10	0	.375
N.Y. Jets	6	10	0	.375
AFC NORTH	W	L	Т	Pct
Baltimore	10	6	0	.625
Cincinnati	8	8	0	.500
Pittsburgh	6	10	0	.375
Cleveland	5	11	0	.312
AFC SOUTH	w	L	Т	Pct
Indianapolis	12	4	0	.750
* Tennessee	12	4	Ö	.750
Jacksonville	5	11	0	.312
Houston	5	11	Ō	.312
AFC WEST	w	Ĺ	Ť	Pct
Kansas City	13	3	0	.812
* Denver	10	6	Ō	.625
Oakland	4	12	Ö	.250
San Diego	4	12	0	.250
oui. Diogo	•		Ü	.200
NATIONAL FOOT				
NFC EAST	W	L	T	Pct
Philadelphia	12	4	0	.750
* Dallas	10	6	0	.625
Washington	5	11	0	.312
N.Y. Giants	4	12	0	.250
NFC NORTH	W	L	Т	Pct
Green Bay	10	6	0	.625
Minnesota	9	7	0	.562
Chicago	7	9	0	.438
Detroit	5	11	0	.312
NFC SOUTH	W	L	Т	Pct
Carolina	11	5	0	.688
New Orleans	8	8	0	.500
Tampa Bay	7	9	0	.438
Atlanta	5	11	0	.312
NFC WEST	W	L	Т	Pct
St. Louis	12	4	0	.750
* Seattle	10	6	0	.625

9

San Francisco Arizona 0



BY DEDIONS

.438

10/14

12/16

212

0/0

8/9

12/12

14/14

212

0/0

6/9

0/0

0/0

11/11

0/0

0/1

1/1

1/1

2002 SEASON (II-5 REGULAR SEASON, I-I PLAYOFFS) · IST PLACE AFC SOUTH

DATE	OPPONENT	SCORE	W/L	ATT
Sep. 8	PHILADELPHIA	27-24	W	68,804
Sep. 15	at Dallas	13-21	L	62,527
Sep. 22	CLEVELAND	28-31*	L	68,804
Sep. 29	at Oakland	25-52	L	58,719
Oct. 6	WASHINGTON	14-31	L	68,804
Oct. 13	JACKSONVILLE	23-14	W	68,804
Oct. 20	BYE			
Oct. 27	at Cincinnati	30-24	W	52,822
Nov. 3	at Indianapolis	23-15	W	56,752
Nov. 10	HOUSTON	17-10	W	68,804
Nov. 17	PITTSBURGH	31-23	W	68,804
Nov. 24	at Baltimore	12-13	L	69,365
Dec. 1	at N.Y. Giants	32-29*	W	78,640
Dec. 8	INDIANAPOLIS	27-17	W	68,804
Dec. 16	NEW ENGLAND	24-7	W	68,809
Dec. 22	at Jacksonville	28-10	W	51,033
Dec. 29	at Houston	13-3	W	70,694
Jan. 11	PITTSBURGH	34-31*	W	68,809
Jan. 19	at Oakland	24-41	L	62,544
* Overtime				

	TITANS	OPP
Total First Downs	312	297
Rushing	112	75
Passing	182	197
Penalty	18	25
3rd Down: Made/Att	94/216	76/202
3rd Down Pct.	43.5	37.6
4th Down: Made/Att	9/16	9/18
4th Down Pct.	56.3	50.0
Possession Avg.	32:47	27:13
Total Net Yards	5272	4964
Avg. Per Game	329.5	310.3
Total Plays	1032	974
Avg. Per Play	5.1	5.1
Net Yards Rushing	1952	1424
Avg. Per Game	122.0	89.0
Total Rushes	511	372
Avg. Per Play	3.8	3.8
Net Yards Passing	3320	3540
Avg. Per Game	207.5	221.3
Sacked/Yards Lost	21/121	40/213
Gross Yards	3441	3753
Att./Comp.	500/306	562/339
Completion Pct.	61.2	60.3
Had Intercepted	15	18
Punts/Average	66/41.3	77/41.6
Net Punting Avg.	66/33.9	77/36.2
Penalties/Yards	112/891	99/853
Fumbles/Ball Lost	20/10	22/11
Touchdowns	42	40
Rushing	16	7
Passing	22	27
Returns	4	6

Titans		76	127	6	7 9	4	3	367
Opponents		72	71	6	8 11	0	3	324
SCORING	TD	RU	PA	RT	PAT	FG	s	TP
Nedney	0	0	0	0	36/36	25/31	0	111
George	14	12	2	0			0	86
Mason	5	0	5	0			0	30
K. Dyson	4	0	4	0			0	24
Simon	4	1	3	0			0	24
McNair	3	3	0	0			0	20
Bennett	2	0	2	0			0	12
McCareins	2	0	2	0			0	12
Wycheck	2	0	2	0			0	12
Bulluck	1	0	0	1			0	6
Coady	1	0	0	1			0	6
A. Dyson	1	0	0	1			0	6
Green	1	0	1	0			0	6
Meier	1	0	1	0			0	6
Sirmon	1	0	0	1			0	6
Titans	42	16	22	4	36/36	25/31	0	367
Opponents	40	7	27	6	36/36	14/21	0	324

2

1

3

4 OT PTS

2-Pt Conversions: George, McNair, Titans 2-6, Opponents 3-4

RUSHING	No	Yds	Avg	Lg	TD
George	343	1165	3.4	35	12
McNair	82	440	5.4	26	3
Holcombe	47	242	5.1	39	0
Green	21	71	3.4	12	0
McCareins	2	18	9.0	16	0
Simon	9	18	2.0	13	1
Hentrich	1	5	5.0	5	0

301

306

339

3

61.2

60.0

50.0

100.0

61.2

60.3

3387

24

13

3441

3753

6.88

4.80

6.50

17.0

6.88

6.68

492

500

562

5

Comella	1	0	0.0	0	0
O'Donnell	3	-3	-1.0	-1	0
K. Dyson	2	-4	-2.0	5	0
Titans	511	1952	3.8	39	16
Opponents	372	1424	3.8	42	7
RECEIVING	No	Yds	Avg	Lg	TD
Mason	79	1012	12.8	40	5
K. Dyson	41	460	11.2	40	4
Wycheck	40	346	8.7	19	2
George	36	255	7.1	14t	2
Bennett	33	478	14.5	53	2
McCareins	19	301	15.8	55	2
Simon	16	167	10.4	42t	3
Kinney	13	173	13.3	31	0
Holcombe	10	91	9.1	18	0
Comella	10	70	7.0	17	0
Green	7	57	8.1	21	1
Meier	1	17	17.0	17t	1
Berlin	1	14	14.0	14	0
Titans	306	3441	11.2	55	22
Opponents	339	3753	11.1	75	27
INTERCEPTIONS	No	Yds	Avg	Lg	TD
Schulters	6	56	9.3	28	0
Sirmon	3	88	29.3	32t	1
A D	0	27	0.0	4.04	

Opponents	333	3733		10	
INTERCEPTIONS	No	Yds	Avg	Lg	TD
Schulters	6	56	9.3	28	0
Sirmon	3	88	29.3	32t	1
A. Dyson	3	27	9.0	16t	1
Rolle	2	0	0.0	0	0
Coady	1	24	24.0	24t	1
Bulluck	1	5	5.0	5	0
Williams	1	0	0.0	0	0
Mitchell	1	-2	-2.0	-2	0
Titans	18	198	11.0	32t	3
Opponents	15	179	11.9	82t	2

PUNTING	No	Yds	Avg	Net	IB	In	Lg	_B_
Hentrich	65	2725	41.9	33.9	5	28	56	1
Titans	66	2725	41.3	33.9	5	28	56	1
Opponents	77	3202	41.6	36.2	10	22	61	1

PUNT RETURNS	No	FC	Yds	Avg	Lg	TD
Simon	13	6	113	8.7	30	0
Mason	9	12	60	6.7	21	0
McCareins	6	4	44	7.3	16	0
Titans	28	22	217	7.8	30	0
Opponents	28	19	390	13.9	83t	3
KICKOFF RETUR	NS	No	Yds	Avg	Lg	TD
Simon		20	371	18.6	29	0

Opponents	74	1482	20.0	54	0
Titans	50	982	19.6	48	0
Green	1	10	10.0	10	0
Kinney	3	41	13.7	25	0
McCareins	13	300	23.1	48	0
Berlin	13	260	20.0	32	0
Simon	20	371	18.6	29	0

FIELD GOALS	1-19	20-29	30-39	40-49	50+
Nedney	0/0	9/9	10/12	5/8	1/2
Titans	0/0	9/9	10/12	5/8	1/2
Opponents	1/2	3/3	5/7	4/6	1/3

Nedney: (33G, 47G) (37G, 53G) () () () (40G, 26G, 33G, 32N) (33G, 28G, 46G) (28G, 34G, 39G) (49N, 24G) (39N, 43G) (32G, 37G, 40G, 21G) (54N, 38G) (35G, 29G) (45N, 28G) (46N) (28G,

Opponents: (3OG) () (52N, 33G) (28G) (31G) () (44G) (46N) (51G) (31N, 37N) (26G, 43G) (38G, 36G, 19G) (44G, 44N) () (24G) (50N, 19N, 42G)

Carter 10.0, C. Hall 8.0, Ford 3.5, Smith 2.5, Kearse 2.0, Schulters 2.0, Sirmon 2.0, Thornton 2.0, Williams 2.0, Bulluck 1.0, A. Dyson 1.0, Godfrey 1.0, Haynesworth 1.0, J. Thomas 1.0

Titans 40.0, Opponents 21.0 TACKLES (Solo-Assists-Total)

Bulluck (116-64-180), Sirmon (83-47-130), Schulters (75-19-94), Smith (41-32-73), Carter (42-29-71), Hall (43-27-70), Williams (55-14-69), A. Dyson (54-7-61), Haynesworth (31-24-55), Mitchell (40-11-51), Ford (24-21-45), Rolle (37-7-44), Godfrey (27-17-44), Thornton (21-23-44), Chamberlin (14-13-27), Echols (13-6-19), Thomas (11-5-16), Calmus (9-4-13), Aldridge (8-5-13), Coady (10-2-12), Kearse (6-5-11), Morris (7-2-9), Boiman (1-5-6), Beckham (1-0-1), Kassell (0-1-1) Team Totals: 769-390-1159

22

0

0

22

27

USUAL STARTING LINEUP

OFFENSE

WR Derrick Mason (85) Erron Kinney (88)/Greg Comella (33) TE/FB

Brad Hopkins (72) Zach Piller (69) Gennaro DiNapoli (64) LG C RG Benji Olson (75) RT Fred Miller (71) TE Frank Wycheck (89)

Kevin Dyson (87)

Steve McNair (9) RB Eddie George (27)

DEFENSE

WR

Kevin Carter (93) LE IT John Thornton (78) Henry Ford (92) RT RE Carlos Hall (97) LLB Peter Sirmon (59) MLB Randall Godfrey (56) Keith Bulluck (53) RLB Andre Dyson (22)

LCB Samari Rolle (21) RCB SS Tank Williams (25) Lance Schulters (31) FS

SPECIALISTS

Joe Nedney (6) Craig Hentrich (15)

Pro Bowl All-Pro

GM: Floyd Reese; Head Coach: Jeff Fisher Asst. Coaches: Mike Heimerdinger (off. coord.), Jim Schwartz (def. coord.), George Henshaw (asst. head coach/off.), Gunther Cunningham (asst. head coach defense/LB), Chuck Cecil (def. asst.), Ned James (off. asst.), Craig Johnson (QB), Alan Lowry (ST), Mike Munchak (OL), Sherman Smith (RB), Steve Walters (WR), Jim Washburn (DL), Steve Watterson (strength & rehab.), Everett Withers

AMERICAN FOOTBALL CONFERENCE STANDINGS

AFC EAST	W	L	Т	Pct
N.Y. Jets	9	7	0	.562
New England	9	7	0	.562
Miami	9	7	0	.562
Buffalo	8	8	0	.500
AFC NORTH	W	L	Т	Pct
Pittsburgh	10	5	1	.656
* Cleveland	9	7	0	.562
Baltimore	7	9	0	.438
Cincinnati	2	14	0	.125
AFC SOUTH	W	L	Т	Pct
AFC SOUTH Tennessee	W 11	L 5	T 0	Pct .688
		L 5 6	-	
Tennessee	11		0	.688
Tennessee * Indianapolis	11 10	6	0 0	.688 .625
Tennessee * Indianapolis Jacksonville	11 10 6	6 10	0 0 0	. 688 .625 .375
Tennessee * Indianapolis Jacksonville Houston	11 10 6 4	6 10 12	0 0 0 0	.688 .625 .375 .250
Tennessee * Indianapolis Jacksonville Houston AFC WEST	11 10 6 4 W	6 10 12 L	0 0 0 0 T	.688 .625 .375 .250 Pct
Tennessee * Indianapolis Jacksonville Houston AFC WEST Oakland	11 10 6 4 W 11	6 10 12 L 5	0 0 0 0 T	.688 .625 .375 .250 Pct .688

NATIONAL FOOTBALL CONFERENCE STANDINGS

NFC EAST	w	L	Т	Pct
Philadelphia	12	4	0	.750
* N.Y. Giants	10	6	0	.625
Washington	7	9	0	.438
Dallas	5	11	0	.312
NFC NORTH	W	L	Т	Pct
Green Bay	12	4	0	.750
Minnesota	6	10	0	.375
Chicago	4	12	0	.250
Detroit	3	13	0	.188
NFC SOUTH	W	L	Т	Pct
Tampa Bay	12	4	0	.750
* Atlanta	9	6	1	.594
New Orleans	9	7	0	.562
Carolina	7	9	0	.438
NFC WEST	W	L	Т	Pct
San Francisco	10	6	0	.625
St. Louis	7	9	0	.438
Seattle	7	9	0	.438
Arizona	5	11	0	.312

^{*} Wild Card for Playoffs



PASSING

O'Donnell

Wycheck

Hentrich

Titans

McNair

BY PERIODS



15

15

18

0

55

0

13

55

75

84.0

72.1

70.8

118.8

83.9

82.8

Sk/Yds

21/121

21/121

40/213

0/0

0/0

0/0

2001 SEASON (7-9 REGULAR SEASON, 0-0 PLAYOFFS) · 3RD PLACE AFC CENTRAL (TIED)

DATE	OPPONENT	SCORE	W/L	ATT
Sep. 9	MIAMI	23-31	L	68,798
Sep. 23	at Jacksonville	6-13	L	65,994
Sep. 30	BYE			
Oct. 7	at Baltimore	7-26	L	69,494
Oct. 14	TAMPA BAY	31-28*	W	68,798
Oct. 21	at Detroit	27-24	W	76,940
Oct. 29	at Pittsburgh	7-34	L	63,763
Nov. 4	JACKSONVILLE	28-24	W	68,798
Nov. 12	BALTIMORE	10-16	L	68,798
Nov. 18	at Cincinnati	20-7	W	63,865
Nov. 25	PITTSBURGH	24-34	L	68,801
Dec. 2	at Cleveland	31-15	W	72,818
Dec. 9	at Minnesota	24-42	L	64,271
Dec.16	GREEN BAY	26-20	W	68,804
Dec. 22	at Oakland	13-10	W	61,934
Dec. 30	CLEVELAND	38-41	L	68,798
Jan. 6	CINCINNATI	21-23	L	68,798
* Overtime				

	TITANS	OPP
Total First Downs	288	300
Rushing	87	79
Passing	179	192
Penalty	22	29
3rd Down: Made/Att	98/233	74/212
3rd Down Pct.	42.1	34.9
4th Down: Made/Att	2/15	7/14
4th Down Pct.	13.3	50.0
Possession Avg.	31:29	28:31
Total Net Yards	5352	5515
Avg. Per Game	334.5	344.7
Total Plays	1026	996
Avg. Per Play	5.2	5.5
Net Yards Rushing	1794	1431
Avg. Per Game	112.1	89.4
Total Rushes	468	405
Avg. Per Play	3.8	3.5
Net Yards Passing	3558	4084
Avg. Per Game	222.4	255.3
Sacked/Yards Lost	43/309	32/175
Gross Yards	3867	4259
Att./Comp.	515/307	559/328
Completion Pct.	59.6	58.7
Had Intercepted	17	13
Punts/Average	85/42.0	82/41.3
Net Punting Avg.	85/37.0	82/35.7
Penalties/Yards	119/1025	88/832
Fumbles/Ball Lost	18/11	21/11
Touchdowns	39	46
Rushing	12	17
Passing	23	27
Returns	4	2

Titans Opponents		84 61	73 127	9 7	0 8 4 12		3 0	336 388
SCORING	TD	RU	PA	RT	PAT	FG	s	TP
Nedney	0	0	0	0	34/35	20/28	0	94
Mason	10	0	9	1			0	62
K.Dyson	7	0	7	0			0	44
George	5	5	0	0			0	30
McNair	5	5	0	0			0	30
Wycheck	4	0	4	0			0	24
Green	2	1	1	0			0	12
Mitchell	2	0	0	2			0	12
Bennett	1	0	1	0			0	8
Hicks	1	1	0	0			0	6
Kinney	1	0	1	0			0	6
Myers	1	0	0	1			0	6
Fisk	Ω	Ω	Ω	Ω			1	2

34/35

2 44/44 20/28

22/29

336

0 388

2-Pt Conversions: Mason, K. Dyson, Bennett, Titans 3-4, Opponents 1-2

46 17

23

27

RUSHING	No	Yds	Avg	Lg	TD
George	315	939	3.0	27	5
McNair	75	414	5.5	24	5
Hicks	56	341	6.1	51	1
Green	15	71	4.7	21	1
O'Donnell	6	28	4.7	15	0
Wycheck	1	1	1.0	1	0
Titans	468	1794	3.8	51	12
Opponents	405	1431	3.5	48t	17

RECEIVING	No	Yds	Avg	Lg	TD
Mason	73	1128	15.5	71t	9
Wycheck	60	672	11.2	30	4
K.Dyson	54	825	15.3	68t	7
George	37	279	7.5	25	0
Kinney	25	263	10.5	24	1
Bennett	24	329	13.7	50	1
Green	12	64	5.3	10	1
Sanders	5	74	14.8	22	0
Hicks	5	22	4.4	9	0
McCareins	3	88	29.3	36	0
Meier	3	31	10.3	18	0
Natkin	2	42	21.0	27	0
Berlin	2	28	14.0	19	0
Coleman	1	19	19.0	19	0
Ours	1_	3	3.0	3	0
Titans	307	3867	12.6	71t	23
Opponents	328	4259	13.0	78	27
INTERCEPTIONS	No	Yds	Avg	Lg	TD
A. Dyson	3	36	12.0	36	0
Rolle	3	3	1.0	3	0
Bulluck	2	21	10.5	21	0
Robinson	2	13	6.5	13	0
Godfrey	1	5	5.0	5	0
Booker	1	0	0.0	0	0
_		_		_	_

Opponents			17	163	9.6	45	5t	2
PUNTING	No	Yds	Avg	Net	ТВ	In	Lg	В
Hentrich	85	3567	42.0	37.0	8	28	70	0
Titans Opponents	85 82	3567 3388	42.0 41.3	37.0 35.7	8 9	28 25	70 58	0 1

Yds

Mason	20	19	128	6.4	20	0
J.Walker	14	4	125	8.9	36	0
McCareins	2	0	29	14.5	18	0
Titans	36	23	282	7.8	36	0
Opponents	36	20	264	7.3	31	0
KICKOFF RETU	RNS	No	Yds	Avg	Lg	TD
Mason		34	748	22.0	101t	1
Berlin		13	253	19.5	32	0
Coleman		11	251	22.8	34	0
McCareins		4	70	17.5	21	0
J. Walker		3	33	11.0	19	0
Green		2	20	10.0	12	0
Bennett		1	11	11.0	11	0
Kinney		1	13	13.0	13	0
Long		1	10	10.0	10	0
Rolle		1	3	3.0	3	0
Titans		71	1413	19.9	101t	1
Opponents		57	1418	24.9	81	0

FIELD GOALS	1-19	20-29	30-39	40-49	50+
Nedney	0/0	6/6	5/5	8/15	1/2
Titans	0/0	6/6	5/5	8/15	1/2
Opponents	0/0	4/4	15/17	2/7	1/1

Nedney: (51G) (47N, 22G,43G) (46N) (44G, 45G, 47N,49G) (38G, 4G, 30G, 46G) (48N) (51N, 46G) (48N, 27G) (41G, 37G) (49G) (29G) (37G) (44N, 24G) (22G, 21G) (31G) () **Opponents:** (37G) (35G,37N,39G) (26G,25G) () (40B, 23G) (48N,42G, 27G) (38G) (31G,33G30G) () (39G),47N37G) () () (33G,54G) (40N,35G,33N,42N) (30G,44G) (30G,33G, 34G)

SACKS

Favors Titans

PUNT RETURNS No

Kearse 10.0, Evans 5.5, Fisk 2.5, Carter 2.0, Rolle 2.0, Smith 2.0, Favors 1.5, Morris 1.5, Bulluck 1..0, Chamberlin 1.0, Ford 1.0, Godfrey 1.0, Robinson 1.0

Titans 32.0, Opponents 43.0

TACKLES (Solo-Assists-Total)
Godfrey (79-32-111), Robinson (58-43-101) Phenix (63-24-87), Evans (53-24-77), Fisk (38-30-68), Kearse (39-25-64), Bulluck (35-29-64), Carter (39-22-61), Favors (34-27-61), A. Dyson (52-6-58), Rolle (52-4-56), Morris (34-12-46), Ford (24-20-44), Jenkins (12-3-15), Porter (26-5-31), Bishop (22-5-27), Mitchell (22-3-25), Salave'a (6-12-18), J. Walker (8-9-17), Smith (8-8-16). Chamberlin (12-3-15), Booker (6-2-8), Myers (2-2-4), Thomas (2-1-3), Green (1-0-1)

Team Totals: 751-352-1103

PASSING	Att	Cmp	Pct	Yards	Yds/Att	TD	Int	Lg	Sk/Yds	Rating
McNair	431	264	61.3	3350	7.77	21	12	71t	37/251	90.2
O'Donnell	76	42	55.3	496	6.53	2	2	35t	6/58	73.1
Volek	3	0	0.0	0	0.00	0	0	0	0/0	39.6
Green	2	0	0.0	0	0.00	0	2	0	0/0	0.0
Hentrich	2	0	0.0	0	0.00	0	1	0	0/0	0
Wycheck	1	1	100.0	21	21.00	0	0	21	0/0	118.8
Titans	515	307	59.6	3867	7.51	23	17	71t	43/309	84.2
Opponents	559	328	58.7	4259	7.62	27	13	78	32/175	89.1

USUAL STARTING LINEUP

OFFENSE Derrick Mason (85) WR

Erron Kinney (88) TE/FB Brad Hopkins (72) Zach Piller (69) Bruce Matthews (74) LG С RG Benji Olson (75) RT Fred Miller (71) TE Frank Wycheck (89) WR Kevin Dyson (87) Steve McNair (9) RB Eddie George (27)

DEFENSE

Kevin Carter (93) Josh Evans (91) Jason Fisk (97) IT RT RE Jevon Kearse (90) LLB Greg Favors (51) Randall Godfrey (56) Eddie Robinson (55) MLB RLB Andre Dyson (22) RCB Samari Rolle (21) SS Aric Morris (28) FS Perry Phenix (35)

SPECIALISTS

Joe Nedney (6) Craig Hentrich (15)

Pro Bowl All-Pro

TD

GM: Floyd Reese; Head Coach: Jeff Fisher Asst. Coaches: Mike Heimerdinger (off. coord.), Jim Schwartz (def. coord.), George Henshaw (asst. head coach/off.), Gunther Cunningham (asst. head coach defense/LB), Chuck Cecil (def. asst.), Craig Johnson (off. asst.), Alan Lowry (ST), Mike Munchak (OL), Sherman Smith (RB), Steve Walters (WR), Jim Washburn (DL), Steve Watterson (strength & rehab.), Everett Withers (DB)

AMERICAN FOOTBALL CONFERENCE STANDINGS

AFC EAST	W	L	Т	Pct
New England	11	5	0	.688
* Miami	11	5	0	.688
* N.Y. Jets	10	6	0	.625
Indianapolis	6	10	0	.375
Buffalo	3	13	0	.188
AFC CENTRAL	W	L	Т	Pct
Pittsburgh	13	3	0	.812
* Baltimore	10	6	0	.625
Cleveland	7	9	0	.438
Tennessee	7	9	0	.438
Jacksonville	6	10	0	.375
Cincinnati	6	10	0	.375
AFC WEST	W	L	Т	Pct
Oakland	10	6	0	.625
Seattle	9	7	0	.562
Denver	8	8	0	.500
Kansas City	6	10	0	.375
San Diego	5	11	0	.312

NATIONAL FOOTBALL CONFERENCE STANDINGS

NFC EAST	W	L	Т	Pct
Philadelphia	11	5	0	.688
Washington	8	8	0	.500
N.Y. Giants	7	9	0	.438
Arizona	7	9	0	.438
Dallas	5	11	0	.312
NFC CENTRAL	W	L	Т	Pct
Chicago	13	3	0	.812
* Green Bay	12	4	0	.750
* Tampa Bay	9	7	0	.562
Minnesota	5	11	0	.312
Detroit	2	14	0	.125
NFC WEST	W	L	Т	Pct
St. Louis	14	2	0	.875
* San Francisco	12	4	0	.750
New Orleans	7	9	0	.438
Atlanta	7	9	0	.438
Carolina	1	15	0	.062

* Wild Card for Playoffs



BY PERIODS

Opponents



2000 SEASON (13-3 REGULAR SEASON, O-1 PLAYOFFS) · IST PLACE AFC CENTRAL

DATE	OPPONENT	SCORE	W/L	ATT
Sep. 3	at Buffalo	13-16	L	77,492
Sep. 10	KANSAS CITY	17-14*	W	68,203
Sep. 17	BYE			
Sep. 24	at Pittsburgh	23-20	W	51,769
Oct. 1	NY GIANTS	28-14	W	68,341
Oct. 8	at Cincinnati	23-14	W	63,406
Oct. 16	JACKSONVILLE	27-13	W	68,498
Oct. 22	at Baltimore	14-6	W	69,200
Oct. 30	at Washington	27-21	W	83,472
Nov. 5	PITTSBURGH	9-7	W	68,498
Nov. 12	BALTIMORE	23-24	L	68,490
Nov. 19	CLEVELAND	24-10	W	68,498
Nov. 26	at Jacksonville	13-16	L	65,454
Dec. 3	at Philadelphia	15-13	W	65,639
Dec. 10	CINCINNATI	35-3	W	68,498
Dec. 17	at Cleveland	24-0	W	72,318
Dec. 25	DALLAS	31-0	W	68,498
Jan. 7	BALTIMORE	10-24	L	68,527
* Overtime				

	TITANS	OPP
Total First Downs	299	215
Rushing	107	62
Passing	167	134
Penalty	25	19
3rd Down: Made/Att	97/228	68/221
3rd Down Pct.	42.5	30.8
4th Down: Made/Att	4/11	1/12
4th Down Pct.	36.4	8.3
Possession Avg.	33:48	26:12
Total Net Yards	5350	3814
Avg. Per Game	334.4	238.4
Total Plays	1036	908
Avg. Per Play	5.2	4.2
Net Yards Rushing	2085	1390
Avg. Per Game	130.3	86.9
Total Rushes	546	387
Net Yards Passing	3265	2424
Avg. Per Game	204.1	151.5
Sacked/Yards Lost	28/165	55/337
Gross Yards	3430	2761
Att./Comp.	462/286	466/242
Completion Pct.	61.9	51.9
Had Intercepted	16	17
Punts/Average	76/40.8	105/42.7
Net Punting Avg.	76/36.3	105/35.0
Penalties/Yards	107/870	97/778
Fumbles/Ball Lost	24/14	39/13
Touchdowns	38	20
Rushing	14	7
Passing	18	10

								<u> </u>
Titans		65	111	7	5 9	2 3	3	346
Opponents		36	50	3	0 7	5 ()	191
SCORING	TD	RU	PA	RT	PAT	FG	S	TP
Del Greco	0	0	0	0	37/38	27/33	0	118
George	16	14	2	0			0	96
Mason	6	0	5	1			0	36
Wycheck	4	0	4	0			0	24
Neal	2	0	2	0			0	12
Thigpen	2	0	2	0			0	12
Bulluck	1	0	0	1			0	6
K.Dyson	1	0	1	0			0	6
Ford	1	0	0	1			0	6
Godfrey	1	0	0	1			0	6
Kinney	1	0	1	0			0	6
Phenix	1	0	0	1			0	6
Rolle	1	0	0	1			0	6
Thomas	1	0	1	0			0	6
Hentrich	0	0	0	0	0/0	0/1	0	0
Titans	38	14	18	6	37/38	27/34	0	346
Opponents	20	7	10	3	20/20	17/22	0	191

6

2-Pt Conversions: Titans 0-0, Opponents 0-0

396

462

466

64

Returns

BY PERIODS

RUSHING	No	Yds	Avg	Lg	TD
George	403	1509	3.7	35t	14
McNair	71	404	5.7	25	0
Thomas	61	175	2.9	20	0
Mason	1	1	1.0	1	0
Neal	1	-2	-2.0	-2	0
O'Donnell	9	-2	2	4	0
Titans	546	2085	3.8	35t	14
Opponents	387	1390	3.6	80t	7

248

286

242

36

62 6

56.3

100.0

61.9

51.9

RECEIVING	No	Yds	Avg	Lg	TD
Wycheck	70	636	9.1	26	4
Mason	63	895	14.2	34	5
George	50	453	9.1	24	2
Sanders	33	536	16.2	54	0
Kinney	19	197	10.4	19	1
Thigpen	15	289	19.3	56t	2
Pickens	10	242	24.2	67	0
Neal	9	31	3.4	8	2
Thomas	8	35	4.4	9t	1
Dyson	6	104	17.3	30t	1
Roan	3	12	4.0	6	0
Titans	286	3430	12.0	67	18
Opponents	242	2761	11.4	48	10
INTERCEPTIONS	No	Yds	Avg	Lg	TD
Rolle	7	140	20.0	81t	1
Sidney	3	19	6.3	19	0

• •					
INTERCEPTIONS	No	Yds	Avg	Lg	TD
Rolle	7	140	20.0	81t	1
Sidney	3	19	6.3	19	0
Godfrey	2	25	12.5	24t	1
D. Walker	2	4	2.0	4	0
Phenix	1	87	87.0	87t	1
Bulluck	1	8	8.0	8t	1
Booker	1	2	2.0	2	0
Titans	17	285	16.8	87t	4
Opponents	16	236	14.8	42t	3

PUNTING	No	Yds	Avg	Net	тв	In	Lg	В
Hentrich	76	3101	40.8	36.3	9	33	67	0
Titans	76	3101	40.8	36.3	9	33	67	0
Opponents	105	4484	42.7	35.0	7	30	64	0

PUNT RETURNS	No	FC	Yds	Avg	Lg	TD
Mason	51	17	662	13.0	69t	1
Thigpen	1	1	9	9.0	9	0
D.Walker	1	0	0	0.0	0	0
Titans	53	18	671	12.7	69t	1
Opponents	28	21	160	5.7	20	0
KICKOFF RETUR	NS	No	Yds	Avg	Lg	TD
M		40	4400	07.0		$\overline{}$

THORIGIT INETOTATO			A. a	-9	
Mason	42	1132	27.0	66	0
Coleman	2	54	27.0	27	0
Leach	1	10	10.0	10	0
Neal	1	15	15.0	15	0
Thornton	1	16	16.0	16	0
Titans	47	1227	26.1	66	0
Opponents	76	1587	20.9	38	0

FIELD GOALS	1-19	20-29	30-39	40-49	50+
Del Greco	0/0	13/15	7/8	6/9	1/1
Hentrich	0/0	0/0	0/0	0/0	0/1
Titans	0/0	13/15	7/8	6/9	1/2
Opponents	0/0	5/5	6/8	6/7	0/2

Del Greco:(38G, 27G) (36G) (24G, 40G, 40G) (46N) (22G, 41G, 33N, 34G) (26G, 44N, 28G) () (46G, 21G) (21G, 24N, 31G, 29G) (23G, 43N) (22G) (30G, 38G, 28N) (26G, 42G, 22G, 44G, 50G) () (33G) (21G)

38G) (23G, 40G) (45G) () ()

3

PTS

SACKS
Kearse 11.5, Holmes 8.0, Favors 5.5, Robinson 4.0, Salave'a 4.0, Thornton 4.0, Embray 3.5, Godfrey 3.0, Bishop 2.5, Smith 2.5, Fisk 2.0, Ford 2.0, Rolle 1.5, Killens 1.0 Titans 55.0, Opponents 28.0

Rolle (27-15-42), Phenix (20-5-25), Sidney (15-6-21), Bulluck (13-8-21), Booker (11-9-20), Embray (7-9-16), Myers (8-3-11), McCullough (6-2-8), Smith (4-2-6), Chamberlin (0-2-2), Killens (2-0-2), Morris (0-1-1) Team Totals: 693-416-1109

USUAL STARTING LINEUP

OFFENSE

OI I LINE	/ L
WR	Derrick Mason (85)
LT	Brad Hopkins (72)
LG	Bruce Matthews (74)
С	Kevin Long (60)
RG	Benji Olson (75)
RT	Fred Miller (71)
TE	Frank Wycheck (89)
WR	Chris Sanders (81)
QB	Steve McNair (9)
RB	Eddie George (27)
FB	Lorenzo Neal (41)

DEFENSE

LE	Jevon Kearse (90)
LT	John Thornton (78)
RT	Jason Fisk (97)
RE	Kenny Holmes (99)
LLB	Greg Favors (51)
MLB	Randall Godfrey (56)
RLB	Eddie Robinson (55)
LCB	Denard Walker (25)
RCB	Samari Rolle (21)
SS	Blaine Bishop (23)
FS	Marcus Robertson (31)

SPECIALISTS

Al Del Greco (3) Craig Hentrich (15)

Pro Bowl All-Pro

GM: Floyd Reese; Head Coach: Jeff Fisher Asst. Coaches: Mike Heimerdinger (off. coord.), Gregg Williams (def. coord.), George Henshaw (asst. head coach/off.), Jerry Gray (DB), Craig Johnson (off. asst.), Alan Lowry (ST), Mike Munchak (OL), Jim Schwartz (LB), Sherman Smith (RB), Ronnie Vinklarek (def. asst.), Steve Walters (WR), Jim Washburn (DL), Steve Watterson (strength & rehab.)

AMERICAN FOOTBALL CONFERENCE STANDINGS

AFC EAST	w	L	Т	Pct
Miami	11	5	0	.688
* Indianapolis	10	6	0	.625
N.Y. Jets	9	7	0	.563
Buffalo	8	8	0	.500
New England	5	11	0	.313
AFC CENTRAL	W	L	Т	Pct
Tennessee	13	3	0	.813
* Baltimore	12	4	0	.750
Pittsburgh	9	7	0	.563
Jacksonville	7	9	0	.438
Cincinnati	4	12	0	.250
Cleveland	3	13	0	.188
AFC WEST	W	L	Т	Pct
Oakland	12	4	0	.750
* Denver	11	5	0	.688
Kansas City	7	9	0	.438
Seattle	6	10	0	.375
San Diego	1	15	0	.063

NATIONAL FOOTBALL CONFERENCE STANDINGS

NFC EAST	W	L	Т	Pct
N.Y. Giants	12	4	0	.750
 * Philadelphia 	11	5	0	.688
Washington	8	8	0	.500
Dallas	5	11	0	.313
Arizona	3	13	0	.188
NFC CENTRAL	W	L	Т	Pct
Minnesota	11	5	0	.688
* Tampa Bay	10	6	0	.625
Green Bay	9	7	0	.563
Detroit	9	7	0	.563
Chicago	5	11	0	.313
NFC WEST	W	L	Т	Pct
New Orleans	10	6	0	.625
* St. Louis	10	6	0	.625
Carolina	7	9	0	.438
San Francisco	6	10	0	.375
Atlanta	4	12	0	.250

* Wild Card for Playoffs



PASSING

O'Donnell

Wycheck Titans

Opponents

McNair



13

3

16

17

83.2

74.3

158.3

83.2

62.0

Sk/Yds

24/141

28/165

55/337

3/23

56t

67

67

48

15

2

18

10

Yds/Att

7.19

8.28

7 42

5.92

2847

530

3430

2761

1999 SEASON (13-3 REGULAR SEASON, 3-1 PLAYOFFS) · 2ND PLACE AFC CENTRAL

DATE	OPPONENT	SCORE	W/L	ATT
Sep. 12	CINCINNATI	36-35	W	65,272
Sep. 19	CLEVELAND	26-9	W	65,904
Sep. 26	at Jacksonville	20-19	W	61,502
Oct. 3	at San Francisco	22-24	L	67,447
Oct. 10	BALTIMORE	14-11	W	65,486
Oct. 17	at New Orleans	24-21	W	51,875
Oct. 24	BYE			
Oct. 31	ST. LOUIS	24-21	W	66,415
Nov. 7	at Miami	0-17	L	74,109
Nov. 14	at Cincinnati	24-14	W	46,017
Nov. 21	PITTSBURGH	16-10	W	66,619
Nov. 28	at Cleveland	33-21	W	72,008
Dec. 5	at Baltimore	14-41	L	67,854
Dec. 9	OAKLAND	21-14	W	66,357
Dec. 19	ATLANTA	30-17	W	66,196
Dec. 26	JACKSONVILLE	41-14	W	66,641
Jan. 2	at Pittsburgh	47-36	W	48,025
Jan. 8	BUFFALO	22-16	W	66,782
Jan. 16	at Indianapolis	19-16	W	57,097
Jan. 23	at Jacksonville	33-14	W	75,206
Jan. 30	ST. LOUIS	16-23	L	72,625
* Overtime				

	TITANS	OPP
Total First Downs	294	300
Rushing	109	81
Passing	167	193
Penalty	18	26
3rd Down: Made/Att	83/217	70/200
3rd Down Pct.	38.2	35.0
4th Down: Made/Att	7/12	4/14
4th Down Pct.	58.3	28.6
Possession Avg.	31:30	28:30
Total Net Yards	5296	5245
Avg. Per Game	331.0	327.8
Total Plays	1011	994
Avg. Per Play	5.2	5.3
Net Yards Rushing	1811	1550
Avg. Per Game	113.2	96.9
Total Rushes	459	383
Net Yards Passing	3485	3695
Avg. Per Game	217.8	230.9
Sacked/Yards Lost	25/137	54/305
Gross Yards	3622	4000
Att./Comp.	527/304	557/312
Completion Pct.	57.7	56.0
Had Intercepted	13	16
Punts/Average	90/42.5	80/42.9
Net Punting Avg.	90/38.1	80/37.2
Penalties/Yards	114/1069	128/1010
Fumbles/Ball Lost	17/9	39/24
Touchdowns	46	39
Rushing	19	8
Passing	23	26
Returns	4	5

BY PERIODS		1	2			4 0		PTS
Titans		113	97		5 9	7	0	392
Opponents		44	93	10	3 8	4	0	324
SCORING	TD	RU	PA	RT	PAT	FG	S	TP
Del Greco	0	0	0	0	43/43	21/25	0	106
E. George	13	9	4	0			0	78
McNair	8	8	0	0			0	48
Dyson	4	0	4	0			0	24
Thigpen	4	0	4	0			0	24
Neal	3	1	2	0			0	18
Roan	3	0	3	0			0	18
Byrd	2	0	2	0			0	12
Wycheck	2	0	2	0			0	12
Harris	1	0	1	0			0	8
Kearse	1	0	0	1			0	6
Mason	1	0	Ō	1			0	6
Mitchell	1	0	Ō	1			0	6
Sanders	1	0	1	0			0	6
Thomas	1	1	0	0			0	6
Walker	1	0	0	1			0	6
Thornton	0	0	0	0			1	2
Titans	46	19	23	4	43/43	21/25	4	392
Onnonents	39	8	26	5	33/33	15/22	2	324

2-Pt Conversions: Harris, Titans 1-3, Opponents 4-6

RUSHING	No	Yds	Avg	Lg	TD
E. George	320	1304	4.1	40	9
McNair	72	337	4.7	38	8
Thomas	43	164	3.8	22	1
Dyson	1	3	3.0	3	0
Hentrich	2	1	0.5	1	0

PASSING	Att	Cmp	Pct	Yards	Yds/Att	TD	Int	Lg	Sk/Yds	Rating
McNair	331	187	56.5	2179	6.58	12	8	65t	16/74	78.6
O'Donnell	195	116	59.5	1382	7.09	10	5	54t	9/63	87.6
Wycheck	1	1	100.0	61	61.00	1	0	61t	0/0	158.3
Titans	527	304	57.7	3622	6.87	23	13	65t	25/137	83.1
Opponents	557	312	56.0	4000	7.18	26	16	78t	54/305	82.3

Neal	2	1	0.5	1t	1
O'Donnell	19	1	0.1	4	0
Titans	459	1811	3.9	40	19
Opponents	383	1550	4.0	72	8
RECEIVING	No	Yds	Avg	Lg	TD
Wycheck	69	641	9.3	35	2
Dyson	54	658	12.2	47t	4
E. George	47	458	9.7	54t	4
Thigpen	38	648	17.1	35	4
Harris	26	297	11.4	62t	1
Sanders	20	336	16.8	48t	1
Byrd	14	261	18.6	65t	2
Roan	9	93	10.3	24t	3
Thomas	9	72	8.0	26	0
Mason	8	89	11.1	31	0
Neal	7	27	3.9	8	2
Kent	3	42	14.0	25	0
Titans	304	3622	11.9	65t	23
Opponents	312	4000	12.8	78t	26
INTERCEPTIONS	No	Yds	Avg	Lg	TD
Rolle	4	65	16.3	30	0
Sidney	3	12	4 0	7	Ω

INTERCEPTIONS	No	Yds	Avg	Lg	TD
Rolle	4	65	16.3	30	0
Sidney	3	12	4.0	7	0
Holmes	2	17	8.5	19	0
Dorsett	1	43	43.0	43	0
Mitchell	1	42	42.0	42t	1
Bowden	1	29	29.0	29	0
Walker	1	27	27.0	27	0
Fisk	1	17	17.0	17	0
Robertson	1	3	3.0	3	0
Jackson	1	2	2.0	2	0
Titans	16	257	16.1	43	1
Opponents	13	227	17.5	47t	2

PUNTING	No	Yds	Avg	Net	TB	In	Lg	В
Hentrich	90	3824	42.5	38.1	3	35	78	0
Titans	90	3824	42.5	38.1	3	35	78	0
Opponents	80	3435	42.9	37.2	5	25	72	2

PUNT RETURNS	No	FC	Yds	Avg	Lg	TD
Mason	26	15	225	8.7	65t	1
Preston TM	8	2	59	7.4	12	0
Byrd	2	0	8	4.0	8	0
S. George	1	0	18	18.0	18	0
Rolle	1	0	23	23.0	23	0
Sidney	1	0	4	4.0	4	0
Thigpen	1	0	21	21.0	21	0
Titans	40	17	358	9.0	65t	1
Opponents	45	22	335	7.4	32	0

KICKOFF RETURNS	No	Yds	Avg	Lg	TD
Mason	41	805	19.6	41	0
Preston TM	5	119	23.8	29	0
S. George	4	63	15.8	22	0
Byrd	2	16	8.0	9	0
Kent	2	24	12.0	13	0
Neal	2	15	7.5	14	0
Titans	56	1042	18.6	41	0
Opponents	76	1596	21.0	99t	2

FIELD GOALS	1-19	20-29	30-39	40-49	50+
Del Greco	1/1	8/8	7/9	4/6	1/1
Titans	1/1	8/8	7/9	4/6	1/1
Opponents	0/0	4/4	4/7	6/9	1/2

Del Greco: (50G, 33G) (35G,44N) (44G, 48G) (21G, 22G,28G) () (42N,19G) (27G) (33N) (26G) () (27G,31G, 37N) (39G,33G) () (38G,27G,43N) (30G,20G) (42G)

Opponents: (33G,38G) (41G) (42G) (39G) (44G,46G,50G) (24G,42G) (54N,38N) (43N,46G) (32N) (44N,24G) () (21G,27G) (32N,45N) (32G) () ()

Kearse 14.5, Robinson 6.0, Ford 5.5, Thornton 4.5, Fisk 4.0, Holmes 4.0, Bowden 3.5, Evans 3.5. Rolle 3.0, Bishop 2.5, Jones 1.0, Frederick 0.5, Jackson 0.5, Robertson 0.5, Wortham

<u>0.5</u> Titans 54.0, Opponents 25.0

TACKLES (Solo-Assists-Total)

Bishop (80-33-113), Robinson (84-49-113), Robertson (64-28-92), Kearse (59-26-85), Bowden (54-27-81), Wortham (50-31-81), Fisk (41-39-80), Rolle (57-13-70), Walker (47-9-56), Evans (26-28-54), Ford (26-15-41), Phenix (32-7-39), Sidney (34-5-39), Holmes (20-18-38), Thornton (23-10-33), Killens (13-12-25), Jackson (18-4-22), Colman (12-9-21), Jones (12-7-19), Dorsett (10-1-11), Frederick (2-8-10), Salave'a (4-6-10), Mitchell (6-1-7), McCullough (3-0-3)
Team Totals: 760-383-1143

USUAL STARTING LINEUP

OFFENSE

WR Kevin Dyson (87) Brad Hopkins (72) Bruce Matthews (74) C RG Kevin Long (60) Benji Olson (75) RT Jon Runyan (69) ΤE Frank Wycheck (89) WR Yancey Thigpen (82) Steve McNair (9) QB Eddie George (27) FΒ Lorenzo Neal (41)

DEFENSE

Jevon Kearse (90) <u>LE</u> Josh Evans (91) Jason Fisk (97) IT RT RE Kenny Holmes (99) LLB Eddie Robinson (55) MLB Barron Wortham (52) Joe Bowden (58) RLB Denard Walker (25) Samari Rolle (21) **RCB** Blaine Bishop (23) Marcus Robertson (31) SS FS

SPECIALISTS

Al Del Greco (3) Craig Hentrich (15)

Pro Bowl

All-Pro

GM: Floyd Reese; Head Coach: Jeff Fisher Asst. Coaches: George Henshaw (asst. head coach/ run game), Les Steckel (off. coord.), Gregg Williams (def. coord.), Bart Andrus (QB), O'Neill Gilbert (LB), Jerry Gray (DB), Alan Lowry (ST), Mike Munchak (OL), Jim Schwartz (def. asst.), Sherman Smith (RB), Steve Walters (WR), Jim Washburn (DL), Steve Watterson (strength & rehab.)

AMERICAN FOOTBALL CONFERENCE STANDINGS

AFC EAST	W	L	Т	Pct
Indianapolis	13	3	0	.813
* Buffalo	11	5	0	.688
* Miami	9	7	0	.563
N.Y. Jets	8	8	0	.500
New England	8	8	0	.500
AFC CENTRAL	W	L	Т	Pct
Jacksonville	14	2	0	.875
* Tennessee	13	3	0	.813
Baltimore	8	8	0	.500
Pittsburgh	6	10	0	.375
Cincinnati	4	12	0	.250
Cleveland	2	14	0	.125
AFC WEST	W	L	Т	Pct
Seattle	9	7	0	.563
Kansas City	9	7	0	.563
Oakland	8	8	0	.500
San Diego	8	8	0	.500
Denver	6	10	0	.375

NFC EAST	w	L	T	Pct
Washington	10	6	0	.625
* Dallas	8	8	0	.500
N.Y. Giants	7	9	0	.438
Arizona	6	10	0	.375
Philadelphia	5	11	0	.313
NFC CENTRAL	W	L	Т	Pct
Tampa Bay	11	5	0	.688
* Minnesota	10	6	0	.625
* Detroit	8	8	0	.500
Green Bay	8	8	0	.500
Chicago	6	10	0	.375
NFC WEST	W	L	Т	Pct
St. Louis	13	3	0	.813
Carolina	8	8	0	.500
Atlanta	5	11	0	.313
San Francisco	4	12	0	.250
New Orleans	3	13	0	.188

^{*} Wild Card for Playoffs



TITANS VS. THE NEL

All-time regular season and playoff records versus 31 current NFL opponents

	FIRST	REGI	JLAR SEA	ASON	PO	STSEAS	ON	(COMBINE	D		
OPPONENT	MEETING	HOME	AWAY	TOTAL	HOME	AWAY	TOTAL	HOME	AWAY	TOTAL	STREAK	LAST TIME
Arizona Cardinals	1970	2-5-0	2-3-0	4-8-0	0-0	0-0	0-0	2-5-0	2-3-0	4-8-0	L3	9/12/21 at Ten, L 13-38
Atlanta Falcons	1972	6-2-0	3-5-0	9-7-0	0-0	0-0	0-0	6-2-0	3-5-0	9-7-0	W2	10/29/23 at Ten, W 28-23
Baltimore Ravens	1996	6-6-0^	5-5-0	11-11-0	0-3	2-0	2-3	6-9-0	7-5-0	13-14-0	L2	10/15/23 at Ten, L 16-24
Buffalo Bills	1960	15-8-0	14-11-0	29-19-0	1-0	0-2	1-2	16-8-0	14-13-0	30-21-0	L2	10/20/24 at Buf, L 10-34
Carolina Panthers	1996	2-2-0	2-1-0	4-3-0	0-0	0-0	0-0	2-2-0	2-1-0	4-3-0	W1	11/26/23 at Ten, W 17-10
Chicago Bears	1973	3-4-0	4-3-0	7-7-0	0-0	0-0	0-0	3-4-0	4-3-0	7-7-0	L1	9/8/24 at Chi, L 17-24
Cincinnati Bengals	1968	24-15-1	17-21-0	41-36-1	0-1	0-1	0-2	24-16-1	17-22-0	41-38-1	L1	12/15/24 at Ten, L 27-37
Cleveland Browns	1970	14-20-0	17-17-0	31-37-0	0-0	1-0	1-0	14-20-0	18-17-0	32-37-0	L2	9/24/23 at Cle, L 3-27
Dallas Cowboys	1970	2-6-0	5-3-0	7-9-0	0-0	0-0	0-0	2-6-0	5-3-0	7-9-0	L1	12/29/22 at Ten, L 13-27
Denver Broncos	1960	16-6-0	8-10-1	24-16-1	1-0	0-2	1-2	17-6-0	8-12-1	25-18-1	W2	11/13/22 at Ten, W 17-10
Detroit Lions	1971	6-2-0	4-2-0	10-4-0	0-0	0-0	0-0	6-2-0	4-2-0	10-4-0	L1	10/27/24 at Det, L 14-52
Green Bay Packers	1972	3-4-0	5-3-0	8-7-0	0-0	0-0	0-0	3-4-0	5-3-0	8-7-0	L1	9/22/24 at Ten, L 14-30
Houston Texans	2002	12-11-0	12-11-0	24-22-0	0-0	0-0	0-0	12-11-0	12-11-0	24-22-0	L1	1/5/25 at Ten, L 14-23
Indianapolis Colts	1970	10-18-0	11-21-0	21-39-0	0-0	1-0	1-0	10-18-0	12-21-0	22-39-0	L4	12/22/24 at Ind, L 30-38
Jacksonville Jaguars	1995	19-11-0	15-15-0	34-25-0	0-0	1-0	1-0	19-11-0	16-15-0	35-25-0	L2	12/29/24 at Jax, L 13-20
Kansas City Chiefs	1960	14-10-0	10-18-0	24-28-0	0-2	1-1	1-3	14-12-0	11-19-0	25-31-0	L1	11/6/22 at KC, L 17-20 (OT)
Las Vegas Raiders	1960	15-14-0	7-12-0	22-26-0	0-0	0-4	0-4	15-14-0	7-16-0	22-30-0	W2	9/25/22 at Ten, W 24-22
Los Angeles Chargers	1960	13-9-0	3-20-1^	16-29-1	1-0	2-1	3-1	14-9-0	5-21-1	19-30-1	L1	11/10/24 at LAC, L 17-27
Los Angeles Rams	1973	3-4-0	3-3-0	6-7-0	0-0	0-0	0-1*	3-4-0	3-3-0	6-8-0*	W1	11/7/21 at LAR, W 28-16
Miami Dolphins	1966	9-8-0	10-13-0	19-21-0	0-0	1-0	1-0	9-8-0	11-13-0	20-21-0	W3	9/30/24 at Mia, W 31-12
Minnesota Vikings	1974	3-3-0	2-7-0	5-10-0	0-0	0-0	0-0	3-3-0	2-7-0	5-10-0	L1	11/17/24 at Ten, L 13-23
New England Patriots	1960	12-7-0	5-17-1	17-24-1	0-0	2-2	2-2	12-7-0	7-19-1	19-26-1	W1	11/3/24 at Ten, W 20-17 (OT)
New Orleans Saints	1971	3-4-1	6-3-0	9-7-1	0-0	0-0	0-0	3-4-1	6-3-0	9-7-1	L1	9/10/23 at NO, L 15-16
New York Giants	1973	3-4-0	3-3-0	6-7-0	0-0	0-0	0-0	3-4-0	3-3-0	6-7-0	L1	9/11/22 at Ten, L 20-21
New York Jets	1960	18-8-0	6-14-1	24-21-1	1-0	0-0	1-0	19-8-0	6-13-1	25-21-1	L2	9/15/24 at Ten, L 17-24
Philadelphia Eagles	1972	3-3-0	2-5-0	5-8-0	0-0	0-0	0-0	3-3-0	2-5-0	5-8-0	L1	12/4/22 at Phi, L 10-35
Pittsburgh Steelers	1970	19-19-0	12-27-0	31-46-0	1-1	0-2	1-3	20-20-0	12-29-0	32-49-0	L5	11/2/23 at Pit, L 16-20
San Francisco 49ers	1970	3-5-0	3-4-0	6-9-0	0-0	0-0	0-0	3-5-0	3-4-0	6-9-0	W1	12/23/21 at Ten, W 20-17
Seattle Seahawks	1977	4-4-0	3-7-0	7-11-0	1-0	0-0	1-0	5-4-0	3-7-0	8-11-0	L1	12/24/23 at Ten, L 17-20
Tampa Bay Buccaneers	1976	8-0-0	2-3-0	10-3-0	0-0	0-0	0-0	8-0-0	2-3-0	10-3-0	L1	11/12/23 at TB, L 6-20
Washington Commanders	1971	4-2-0	4-5-0	8-7-0	0-0	0-0	0-0	4-2-0	4-5-0	8-7-0	L1	12/1/24 at Was, L 19-42

^{*} Series vs. Los Angeles Rams includes Super Bowl XXXIV loss in Atlanta, Ga.

Notes: The Cardinals were previously the Phoenix Cardinals (1988-93), St. Louis Cardinals (1960-87) and Chicago Cardinals (1920-59). The Bears were previously the Decatur Staleys (1920) and Chicago Staleys (1921). The Browns did not play from 1996-98 and rejoined league as expansion team in 1999. The Colts were previously the Baltimore Colts (1953-83). The Chiefs were previously the Dallas Texans (1960-62). The Patriots were previously the Boston Patriots (1960-70). The Jets were previously the New York Titans (1960-62). The Raiders were previously the Oakland Raiders (1960-81 and 1995-2019) and the Los Angeles Raiders (1982-94). The Rams were previously the Cleveland Rams (1937-42, 1944-45) and the St. Louis Rams (1995-2015).





[^] Series vs. Los Angeles Chargers includes a 2018 road loss in London, U.K.

[^] Series vs. Baltimore Ravens includes a 2023 home loss in London, U.K.

TEAM-BY-TEAM RESULTS

Oilers/Titans Home Stadium Dates

1960-64: Jeppesen Stadium, Houston 1965-67: Rice Stadium, Houston

1968-96: Astrodome, Houston 1997: Liberty Bowl, Memphis

1998: Vanderbilt Stadium, Nashville

1999-Present: Nissan Stadium, Nashville

Abbreviations

AFL Champ - AFL Championship game AFL Div - AFL Divisional playoff game WC - first round playoff game (Wild Card)

Div - Divisional playoff game Champ - AFC Championship game

SB - Super Bowl XXXIV



vs. ARIZONA CARDINALS

Regular Season: 4-8 (Home 2-5, Away 2-3) • Playoffs: 0-0

Date	Site	W/L	Score
11-1-70	St.L	L	0-44
10-20-74	Hou	L	27-31
10-7-79	Hou	L	17-24
10-27-85	St.L	W	20-10
11-20-88	Hou	W	38-20
12-4-94	Hou	L	12-30
10-26-97	Ariz	W	41-14
10-23-05	Ariz	L	10-20

Points: Titans 239, Cardinals 297 Longest Win Streak: 2 (1985-88) Longest Losing Streak: 3 (Twice, last 2013-21) At Nissan Stadium: 1-2

At Univ. of Phoenix Stadium: 0-1



vs. ATLANTA FALCONS

Regular Season: 9-7 (Home 6-2, Away 3-5) • Playoffs: 0-0

Date	Site	W/L	Score
12-3-72	Atl	L	10-20
11-28-76	Hou	W	20-14
9-3-78	Atl	L	14-20
11-29-81	Hou	L	27-31
9-23-84	Atl	L	10-42
10-25-87	Hou	W	37-33

Site	W/L	Score
Atl	L	27-47
Hou	W	33-17
Atl	W	23-13
Tenn	W	30-17
Atl	W	38-31
Tenn	W	20-13
	Atl Hou Atl Tenn Atl	Hou W Atl W Tenn W Atl W

Date	Site	W/L	Score	
11-20-11	Atl	L	17-23	
10-25-15	Tenn	L	7-10	
9-29-19	Atl	W	24-10	
10-29-23	Tenn	W	28-23	

Points: Titans 365, Falcons 364 Longest Win Streak: 5 (1993-2007) Longest Losing Streak: 3 (1978-84) At Nissan Stadium: 3-1

At Georgia Dome: 2-1 At Mercedes-Benz Stadium: 1-0



vs. BALTIMORE RAVENS

Regular Season: 11-11 (Home 6-6, Away 5-5) • Playoffs: 2-3 (Home 0-3, Away 2-0)

Date	Site	W/L	Score
9-15-96	Hou	W	29-13
12-22-96	Balt	W	24-21 OT
9-21-97	Tenn	L	10-36
12-14-97	Balt	L	19-21
10-11-98	Balt	W	12-8
12-6-98	Tenn	W	16-14
10-10-99	Tenn	W	14-11
12-5-99	Balt	L	14-41
10-22-00	Balt	W	14-6

Date	Site	W/L	Score
11-12-00	Tenn	L	23-24
1-7-01	Tenn	L	10-24 (Div)
10-7-01	Balt	L	7-26
11-12-01	Tenn	L	10-16
11-24-02	Balt	L	12-13
1-3-04	Balt	W	20-17 (WC)
9-18-05	Tenn	W	25-10
11-12-06	Tenn	L	26-27
10-05-08	Balt	W	13-10

Date	Site	W/L	Score
1-10-09	Tenn	L	10-13 (Div)
9-18-11	Tenn	W	26-13
11-9-14	Balt	L	7-21
11-5-17	Tenn	W	23-20
10-14-18	Tenn	L	0-21
1-11-20	Balt	W	28-12 (Div)
11-22-20	Balt	W	30-24 OT
1-10-21	Tenn	L	13-20 (WC)
10-15-23	Tenn*	L	16-24

Points: Titans 435, Ravens 482 Longest Win Streak: 3 (1998-99) Longest Losing Streak: 5 (2000-02) At Nissan Stadium: 4-7 At M&T Bank Stadium: 6-4 *At Tottenham Hot Spur Stadium: 0-1 Series Sweeps: Titans (1996, 98); Ravens (1997, 2001)

vs. BUFFALO BILLS

Regular Season: 29-19 (Home 15-8, Away 14-11) • Playoffs: 1-2 (Home 1-0, Away 0-2)

Date	Site	W/L	Score
10-30-60	Buf	L	24-25
12-11-60	Hou	W	31-23
10-8-61	Hou	L	12-22
10-29-61	Buf	W	28-16
9-9-62	Buf	W	28-23
10-7-62	Hou	W	17-14
9-28-63	Buf	W	31-20
10-20-63	Hou	W	28-14
10-11-64	Hou	L	17-48
11-1-64	Buf	L	10-24
10-31-65	Buf	W	19-17
12-5-65	Hou	L	18-29
9-25-66	Buf	L	20-27
11-20-66	Hou	L	20-42
9-17-67	Buf	W	20-3
10-29-67	Hou	W	10-3

Date	Site	W/L	Score		
10-27-68	Buf	W	30-7		
12-7-68	Hou	W	35-6		
9-21-69	Buf	W	17-3		
10-5-69	Hou	W	28-14		
12-12-71	Buf	W	20-14		
11-10-74	Buf	W	21-9		
9-19-76	Buf	W	13-3		
10-15-78	Hou	W	17-10		
9-25-83	Buf	L	13-30		
11-10-85	Buf	L	0-20		
12-21-86	Hou	W	16-7		
9-20-87	Buf	L	30-34		
1-1-89	Buf	L	10-17 (Div)		
9-24-89	Hou	L	41-47 OT		
11-26-90	Hou	W	27-24		
12-27-92	Hou	W	27-3		

Date	Site	W/L	Score
1-3-93	Buf	L	38-41 OT (WC)
10-11-93	Buf	L	7-35
9-18-94	Hou	L	7-15
12-24-95	Buf	W	28-17
11-23-97	Tenn	W	31-14
1-8-00	Tenn	W	22-16 (WC)
9-3-00	Buf	L	13-16
12-14-03	Tenn	W	28-26
12-24-06	Buf	W	30-29
11-15-09	Tenn	W	41-17
12-4-11	Buf	W	23-17
10-21-12	Buf	W	35-34
10-11-15	Tenn	L	13-14
10-7-18	Buf	L	12-13
10-6-19	Tenn	L	7-14
10-13-20	Tenn	W	42-16

Date	Site	W/L	Score
10-18-21	Tenn	W	34-31
9-19-22	Buf	L	7-41
10-20-24	Buf	L	10-34

Points: Titans 1,106, Bills 1,038 Longest Win Streak: 10 (1967-78) Longest Losing Streak: 3 (last

2015-19)

At Nissan Stadium: 5-1 overall (1-0 post)

At Ralph Wilson Stadium: 6-7 over-

all (0-2 postseason) At New Era Field: 0-1 overall At Highmark Stadium: 0-2 overall

Series Sweeps: Titans (1962, 63, 67, 68, 69); Bills (1964, 66)



vs. CAROLINA PANTHERS

Regular Season: 4-3 (Home 2-2, Away 2-1) • Playoffs: 0-0

Date	Site	W/L	Score
11-24-96	Hou	L	6-31
10-19-03	Car	W	37-17
11-4-07	Tenn	W	20-7
11-13-11	Car	W	30-3
11-15-15	Tenn	L	10-27

Date	Site	W/L	Score	
11-3-19	Car	L	20-30	
11-26-23	Tenn	W	17-10	

Total Points: Titans 140, Panthers 125

Longest Win Streak: 3 (2003-11) Longest Losing Streak: 2 (2015-19) At Nissan Stadium: 2-1

At Bank of America Stadium: 2-1





29



vs. CHICAGO BEARS

Regular Season: 7-7 (Home 3-4, Away 4-3) • Playoffs: 0-0

	Site	W/L	Score		Date	Site	W/L	Score
8-73	Chi	L	14-35		12-7-92	Hou	W	24-7
-77	Hou	W	47-0		10-22-95	Chi	L	32-35
6-80	Chi	W	10-6		10-25-98	Tenn	L	20-23
2-86	Hou	L	7-20		11-14-04	Tenn	L	17-19 OT
5-89	Chi	W	33-28		11-9-08	Chi	W	21-14
֡	8-73 -77 6-80 2-86	8-73 Chi -77 Hou 6-80 Chi 2-86 Hou	8-73 Chi L -77 Hou W 6-80 Chi W 2-86 Hou L	Site W/L Score 8-73 Chi L 14-35 -77 Hou W 47-0 6-80 Chi W 10-6 2-86 Hou L 7-20 5-89 Chi W 33-28	8-73 Chi L 14-35 -77 Hou W 47-0 6-80 Chi W 10-6 2-86 Hou L 7-20	8-73 Chi L 14-35 12-7-92 -77 Hou W 47-0 10-22-95 6-80 Chi W 10-6 10-25-98 2-86 Hou L 7-20 11-14-04	8-73 Chi L 14-35 12-7-92 Hou -77 Hou W 47-0 10-22-95 Chi 6-80 Chi W 10-6 10-25-98 Tenn 2-86 Hou L 7-20 11-14-04 Tenn	8-73 Chi L 14-35 12-7-92 Hou W -77 Hou W 47-0 10-22-95 Chi L 6-80 Chi W 10-6 10-25-98 Tenn L 2-86 Hou L 7-20 11-14-04 Tenn L

Date	Site	W/L	Score
11-4-12	Tenn	L	20-51
11-27-16	Chi	W	27-21
11-8-20	Tenn	W	24-17
9-8-24	Chi	L	17-24

Total Points: Titans 313, Bears 290 Longest Win Streak: 2 (last 1989-92) Longest Losing Streak: 3 (1995-04) At Nissan Stadium: 1-2

At Soldier Field: 4-3

vs. CINCINNATI BENGALS Regular Season: 41-36-1 (Home 24-15-1, Away 17-21) • Playoffs: 0-2 (Home 0-1, Away 0-1)

								ľ							
Date	Site	W/L	Score	Date	Site	W/L	Score		<u>Date</u>						
11-3-68	Cin	W	27-17	10-26-80	Hou	W	23-3		10-27-91	10-27-91 Hou	10-27-91 Hou W	10-27-91 Hou W 35-3			
11-9-69	Hou	Τ	31-31	10-4-81	Hou	W	17-10								
10-4-70	Cin	W	20-13	11-1-81	Cin	L	21-34			10-25-92 Hou					
12-13-70		L	20-30	9-12-82	Cin	L	6-27			10-24-93 Hou					
10-31-71	Hou	W	10-6	1-2-83	Hou	L	27-35		11-14-93						
11-21-71	Cin	L	13-28	11-6-83	Hou	L	14-55		9-25-94						
10-29-72		L	7-30	11-20-83		L	10-38		11-13-94						
12-17-72		L	17-61	10-7-84	Cin	L	3-13		9-24-95						
9-23-73	Cin	L	10-24	10-28-84		L	13-31		11-12-95						
12-16-73		L	24-27	10-20-85		W	27-44		10-6-96						
10-27-74		W	21-34	12-1-85	Cin	L	27-45		12-15-96						12 12 22 1111 2 12 11
11-17-74		W	20-3	10-19-86		L	28-31		10-12-97						
10-5-75	Hou	L	19-21	11-9-86	Hou	W	32-28		12-4-97			-			
11-30-75		L	19-23	11-1-87	Cin	W	31-29		9-6-98				7.1	,	,,,,,
10-24-76		L	7-27	12-27-87		W	21-17		10-18-98				====		
11-14-76		L	27-31	10-23-88		L	21-44		9-12-99				9	,	3
10-30-77		L	10-13 OT	12-11-88		W	41-6		11-14-99						
12-18-77		W	21-16	11-13-89		W	26-24		10-8-00						
10-29-78		L	13-28	12-17-89		L	7-61		12-10-00						
11-26-78	Hou	W	17-10	10-14-90		W	48-17		11-18-01				- , - , -		1 , 1 , 1 , 1 , 1 , 1 , 1 , 1 , 1 , 1 ,
9-23-79	Cin	W	30-27 OT	12-23-90		L	20-40		1-6-02					(- , -, -,	(- , -, -, -, -, -, -, -, -, -, -, -, -,
11-18-79	Hou	W	42-21	1-6-91	Cin	L	14-41 (WC)		10-27-02						
9-28-80	Cin	W	13-10	9-8-91	Cin	W	30-7		10-31-04	10-31-04 Tenn	10-31-04 Tenn W	10-31-04 Tenn W 27-20			

vs. CLEVELAND BROWNS Regular Season: 31-37 (Home 14-20, Away 17-17) • Playoffs: 1-0 (Home 0-0, Away 1-0)

Date	Site	W/L	Score	Date	Site	W/L	Score	Date	Site	W/L	Score	Date	Site	W/L	Score
11-22-70	Clev	L	14-28	9-15-80	Clev	W	7-16	11-18-90	Clev	W	35-23	12-7-08	Tenn	W	28-9
12-7-70	Hou	L	10-21	11-30-80	Hou	L	14-17	12-9-90	Hou	W	58-14	10-2-11	Clev	W	31-13
9-19-71	Clev	L	0-31	9-13-81	Clev	W	9-3	11-17-91	Hou	W	28-24	10-5-14	Tenn	L	28-29
11-28-71	Hou	L	24-27	12-3-81	Hou	W	17-13	12-15-91	Clev	W	17-14	9-20-15	Clev	L	14-28
10-22-72	Hou	L	17-23	12-26-82	Hou	L	14-20	11-8-92	Hou	L	14-24	10-16-16	Tenn	W	28-26
11-5-72	Clev	L	0-20	10-30-83	Clev	L	19-25 OT	12-20-92	Clev	W	17-14	10-22-17	Clev	W	12-9
10-21-73	Clev	L	13-42	12-11-83	Hou	W	27-34	11-21-93	Clev	W	27-20	9-8-19	Clev	W	43-13
11-11-73	Hou	L	13-23	11-25-84	Clev	L	10-27	12-12-93	Hou	W	19-17	12-6-20	Tenn	L	35-41
9-22-74	Clev	L	7-20	12-16-84	Hou	L	20-27	10-13-94	Hou	L	8-11	9-24-23	Clev	L	3-27
12-15-74	Hou	W	24-28	10-13-85	Hou	L	6-21	11-27-94	Clev	L	10-34				
10-12-75	Clev	W	10-40	12-15-85	Clev	L	21-28	9-17-95	Hou	L	7-14	Total Poi	nts: Ti	tans 1	,371, Browns
12-21-75	Hou	W	10-21	9-14-86	Hou	L	20-23	11-5-95	Clev	W	37-10	1,391			
11-7-76	Hou	L	7-21	11-30-86	Clev	L	10-13 OT	9-19-99	Tenn	W	26-9	Longest '	Win S	treak:	6 (1995-01)
12-5-76	Clev	L	10-13	10-11-87	Clev	W	15-10	11-28-99	Clev	W	33-21	Longest	Losing	g Stre	ak: 9 (1970-74)
10-16-77	Hou	L	23-24	11-22-87	Hou	L	7-40	11-19-00	Tenn	W	24-10	At Nissar	ո Stad	ium: 4	4-4
12-11-77	Clev	W	15-19	11-7-88	Hou	W	24-17	12-17-00	Clev	W	24-0	At Clevel	and B	rown	s Stadium: 6-3
10-1-78	Clev	W	13-16	12-18-88	Clev	L	23-28	12-2-01	Clev	W	31-15	Series Sv	veeps	: Titar	ns (1975, 78, 81,
11-5-78	Hou	W	10-14	12-24-88	Clev	W	24-23 (WC)	12-30-01	Tenn	L	38-41	90, 91, 93	s, 99, 0	00); Br	owns (1970, 71,
9-30-79	Hou	W	31-10	10-29-89	Clev	L	17-28	9-22-02	Tenn	L	28-31 OT	72, 73, 76	, 84, 8	35, 86	, 89, 94)
12-2-79	Clev	L	7-14	12-23-89	Hou	L	20-24	11-6-05	Clev	L	14-20				

vs. DALLAS COWBOYS

Regular Season: 7-9 (Home 2-6, Away 5-3) • Playoffs: 0-0

Date	Site	W/L	Score	Date	Site	W/L	Score	Total Points: Titans 295, Cowboys
12-20-70	Dal	L	10-52	11-27-97	Dal	W	27-14	374
11-24-74	Hou	L	0-10	12-25-00	Tenn	W	31-0	Longest Win Streak: 2 (last 1997-00)
11-22-79	Dal	W	30-24	9-15-02	Dal	L	13-21	Longest Losing Streak: 2 (last
12-13-82	Hou	L	7-37	10-1-06	Tenn	L	14-45	2002-06)
9-29-85	Hou	L	10-17	10-10-10	Dal	W	34-27	At Nissan Stadium: 1-3
11-24-88	Dal	W	25-17	9-14-14	Tenn	L	10-26	At AT&T Stadium: 2-0
11-10-91	Hou	W	26-23 OT	11-5-18	Dal	W	28-14	
9-11-94	Dal	L	17-20	12-29-22	Tenn	L	13-27	







vs. DENVER BRONCOS

Regular Season: 24-16-1 (Home 16-6, Away 8-10-1) • Playoffs: 1-2 (Home 1-0, Away 0-2)

Date	Site	W/L	Score	Date	Site	W/L	Score	Date	Site	W/L	Score
11-6-60	Den	W	45-25	10-1-67	Hou	W	10-6	10-6-85	Den	L	20-31
11-20-60	Hou	W	20-10	11-12-67	Den	W	20-18	10-4-87	Den	W	40-10
11-5-61	Den	W	55-13	11-17-68	Hou	W	38-17	1-10-88	Den	L	10-34 (Div)
11-26-61	Hou	W	45-14	10-26-69	Hou	W	24-21	10-6-91	Hou	W	42-14
10-21-62	Den	L	10-20	11-16-69	Den	Τ	20-20	1-4-92	Den	L	24-26 (Div)
12-2-62	Hou	W	34-17	11-29-70	Hou	W	31-21	10-18-92	Den	L	21-27
9-14-63	Hou	W	14-20	9-17-72	Den	L	17-30	11-26-95	Hou	W	42-33
10-13-63	Den	W	33-24	10-14-73	Hou	L	20-48	12-25-04	Tenn	L	16-37
9-27-64	Den	W	38-17	12-8-74	Den	L	14-38	11-19-07	Den	L	20-34
12-20-64	Hou	W	34-15	10-10-76	Hou	W	17-3	10-3-10	Tenn	L	20-26
10-17-65	Den	L	17-28	12-4-77	Hou	L	14-24	9-25-11	Tenn	W	17-14
11-14-65	Hou	L	21-31	12-23-79	Hou	W	13-7 (WC)	12-8-13	Den	L	28-51
9-3-66	Hou	W	45-7	11-2-80	Den	W	20-16	12-11-16	Tenn	W	13-10
10-2-66	Den	L	38-40	10-9-83	Hou	L	14-26	10-13-19	Den	L	0-16

Site W/L Score Date 9-14-20 Den W 16-14 11-13-22 Tenn W 17-10

Total Points: Titans 1,073, Broncos

Longest Win Streak: 5 (1962-65) Longest Losing Streak: 3 (1972-74,

2004-10)

At Nissan Stadium: 3-2

At Empower Field at Mile High: 1-3 Series Sweeps: Titans (1960, 61, 63,

64, 67, 68); Broncos (1965)



vs. DETROIT LIONS

Regular Season: 10-4 (Home 6-2, Away 4-2) • Playoffs: 0-0

Date	Site	W/L	Score	Date	Site	W/L	Score
10-17-71	Hou	L	7-31	12-10-95	Hou	L	17-24
10-26-75	Hou	W	24-8	10-21-01	Det	W	27-24
11-13-83	Hou	W	27-17	1-2-05	Tenn	W	24-19
10-5-86	Det	L	13-24	11-27-08	Det	W	47-10
11-5-89	Hou	W	35-31	9-23-12	Tenn	W	44-41 OT
11-26-92	Det	W	24-21	9-18-16	Det	W	16-15

Site W/L Score 12-20-20 Tenn W 46-25 10-27-24 Det 14-52

Total Points: Titans 365, Lions 342 Longest Win Streak: 6 (2001-20) Longest Losing Streak: 1 (last 2024) At Nissan Stadium: 3-0 At Ford Field: 2-1



vs. GREEN BAY PACKERS

Regular Season: 8-7 (Home 3-4, Away 5-3) • Playoffs: 0-0

Date	Site	W/L	Score	Date	Site	W/L	Score
11-19-72	Hou	L	10-23	12-13-92	Hou	L	14-16
9-25-77	GB	W	16-10	12-20-98	GB	L	22-30
12-14-80	GB	W	22-3	12-16-01	Tenn	W	26-20
9-4-83	Hou	L	38-41 OT	10-11-04	GB	W	48-27
9-7-86	GB	W	31-3	11-02-08	Tenn	W	19-16 OT

Site W/L Score Date 12-23-12 GB 7-55 11-13-16 Tenn W 47-25 12-27-20 GB L 14-40 11-17-22 GB W 27-17 9/22/24 Ten L 14-30

Total Points: Titans 355, Packers

Longest Win Streak: 3 (last 2001-08) Longest Losing Streak: 2 (1992-98)

At Nissan Stadium: 3-1 At Lambeau Field: 5-3



vs. HOUSTON TEXANS

Regular Season: 24-22 (Home 12-11, Away 12-11) • Playoffs: 0-0

Data Site Will Searce Data Site Will Searce Data Site Will Searce	Data
Date Site W/L Score Date Site W/L Score Date Site W/L Score	Date
11-10-02 Tenn W 17-10 9-20-09 Tenn L 31-34 10-2-16 Hou L 20-27	12-17-23
12-29-02 Hou W 13-3	12-31-23
10-12-03 Tenn W 38-17	11-24-24
12-21-03 Hou W 27-24 12-19-10 Tenn W 31-17 12-3-17 Tenn W 24-13	1-5-25
10-17-04 Tenn L 10-20 10-23-11 Tenn L 7-41 9-16-18 Tenn W 20-17	
11-28-04 Hou L 21-31	Total Poin
10-9-05 Hou W 34-20 9-30-12 Hou L 14-38 12-15-19 Tenn L 21-24	Longest V
12-11-05 Tenn W 13-10	Longest L
10-29-06 Tenn W 28-22 9-15-13 Hou L 24-30 OT 10-18-20 Tenn W 42-36 OT	At Nissan
12-10-06 Hou W 26-20 OT	At NRG St
10-21-07 Hou W 38-36 10-26-14 Tenn L 16-30 11-21-21 Tenn L 13-22	Series Sw
12-2-07 Tenn W 28-20	05, 06, 07,
9-21-08 Tenn W 31-12	15, 23)
12-14-08 Hou L 12-13	

Site W/L Score 16-19 OT Tenn L Hou 3-26 - 1 Hou W 32-27 Tenn I 14-23 nts: Titans 956, Texans 1,088

Win Streak: 7 (2005-08) Losing Streak: 5 (2014-16) n Stadium: 12-11

Stadium: 12-11 weeps: Titans (2002, 03, 7, 20); Texans (2004, 12, 14,



vs. INDIANAPOLIS COLTS

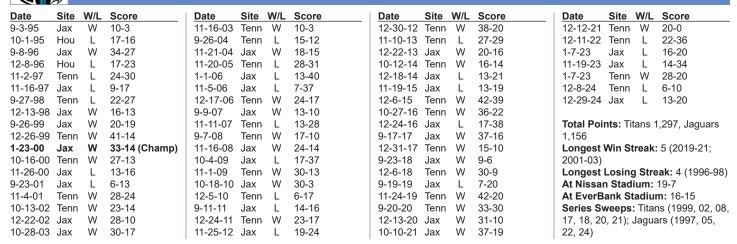
Regular Season: 21-39 (Home 10-18, Away 11-21) • Playoffs: 1-0 (Home 0-0, Away 1-0)

Date	Site	W/L	Score	Date	Site	W/L	Score	Date	Site	W/L	Score	Date	Site V	N/L	Score
10-11-70	Hou	L	20-24	9-19-04	Tenn	L	17-31	12-1-13	Ind	L	14-22	10-8-23	Ind	L	16-23
11-4-73	Balt	W	31-27	12-5-04	Ind	L	24-51	9-28-14	Ind	L	17-41	12-3-23	Tenn	L	28-31 OT
11-1-76	Balt	L	14-38	10-2-05	Tenn	L	10-31	12-28-14	Tenn	L	10-27	10-13-24	Tenn	L	17-20
10-14-79	Balt	W	28-16	12-4-05	Ind	L	3-35	9-27-15	Tenn	L	33-35	12-22-24	Ind	L	30-38
9-21-80	Hou	W	21-16	10-8-06	Ind	L	13-14	1-3-16	Ind	L	24-30				
12-18-83	Balt	L	10-20	12-3-06	Tenn	W	20-17	10-23-16	Tenn	L	26-34	Total Po	ints: Tita	ns 1	,1234, Colts
9-9-84	Hou	L	21-35	9-16-07	Tenn	L	20-22	11-20-16	Ind	L	17-24	1,519			
12-22-85	Ind	L	16-34	12-30-07	Ind	W	16-10	10-16-17	Tenn	W	36-22	Longest	Win Str	eak:	5 (2020-22)
11-23-86	Hou	W	31-17	10-27-08	Tenn	W	31-21	11-26-17	Ind	W	20-16	Longest	Losing	Stre	ak: 11 (2011-
11-29-87	Ind	L	27-51	12-28-08	Ind	L	0-23	11-18-18	Ind	L	10-38	16)	_		
9-4-88	Ind	W	17-14 OT	10-11-09	Tenn	L	9-31	12-30-18	Tenn	L	17-33	At Nissa	n Stadiu	ım: 7	'-16
9-23-90	Hou	W	24-10	12-06-09	Ind	L	17-27	9-15-19	Tenn	L	17-19	At RCA I	Dome: 5	-8	
9-13-92	Ind	W	20-10	12-9-10	Tenn	L	28-30	12-1-19	Ind	W	31-17	At Lucas	Oil Sta	dium	ı: 5-12
9-4-94	Ind	L	21-45	1-2-11	Ind	L	20-23	11-12-20	Tenn	L	17-34	Series S	weeps:	Titan	s (2002, 17, 21
1-16-00	Ind	W	19-16 (Div)	10-30-11	Tenn	W	27-10	11-29-20	Ind	W	45-26	22); Colts	s (2003,	04, 0	5, 09, 10, 12,
11-3-02	Ind	W	23-15	12-18-11	Ind	L	13-27	9-26-21	Tenn	W	25-16	13, 14, 1	5, 16, 18	, 23,	24)
12-8-02	Tenn	W	27-17	10-28-12	Tenn	L	13-19 OT	10-31-21	Ind	W	34-31 OT				•
9-14-03	Ind	L	7-33	12-9-12	Ind	L	23-27	10-2-22	Ind	W	24-17				
12-7-03	Tenn	L	27-29	11-14-13	Tenn	L	27-30	10-23-22	Tenn	W	19-10				











vs. KANSAS CITY CHIEFS Regular Season: 24-28 (Home 14-10, Away 10-18) • Playoffs: 1-3 (Home 0-2, Away 1-1)

Date	Site	W/L	Score	Date	Site	W/L	Score	Date	Site	W/L	Score	Date	Site	W/L	Score
10-16-60	Hou	W	20-10	10-22-67	KC	W	24-19	11-03-85	Hou	W	23-20	12-26-10	KC	L	14-34
12-04-60	Dal	L	0-24	9-09-68	Hou	L	21-26	9-21-86	KC	L	13-27	10-6-13	Tenn	L	17-26
10-01-61	Dal	L	21-26	11-28-68	KC	L	10-24	10-09-88	Hou	W	7-6	9-7-14	KC	W	26-10
10-22-61	Hou	W	38-7	10-12-69	KC	L	0-24	11-26-89	KC	L	0-34	12-18-16	KC	W	19-17
10-28-62	Hou	L	7-31	11-08-70	KC	L	9-24	12-16-90	KC	W	27-10	1-6-18	KC	W	22-21 (WC)
11-04-62	Dal	W	14-6	9-26-71	Hou	L	16-20	9-16-91	Hou	W	17-7	11-10-19	Tenn	W	35-32
12-23-62	Hou	L	17-20 (AFL	11-18-73	KC	L	14-38	9-20-92	Hou	W	23-20	1-19-20	KC	L	24-35 (Champ)
			Champ)	9-29-74	Hou	L	7-17	9-12-93	Hou	W	30-0	10-24-21	Tenn	W	27-3
10-06-63	KC	L	7-28	11-02-75	KC	W	17-13	1-16-94	Hou	L	20-28 (Div)	11-6-22	KC	L	17-20 (OT)
10-27-63	Hou	W	28-7	11-27-77	Hou	W	34-20	12-18-94	KC	L	9-31				
10-04-64	KC	L	7-28	9-10-78	KC	W	20-17	11-19-95	KC	L	13-20	Total Poi	nts: Ti	tans 1	,046, Chiefs
11-22-64	Hou	L	19-28	9-16-79	Hou	W	20-6	9-01-96	Hou	L	19-20	1,208			
10-24-65	Hou	W	38-36	10-12-80	KC	L	20-21	9-10-00	Ten	W	17-14	Longest	Win S	treak:	4 (last 2014-19)
11-28-65	KC	L	21-52	11-15-81	KC	L	10-23	12-13-04	Ten	L	38-49	Longest	Losin	g Stre	ak: 7 (1968-74)
10-30-66	KC	L	23-48	10-23-83	Hou	L	10-13	12-16-07	KC	W	26-17	At Nissa	n Stad	ium:	3-2
9-09-67	Hou	L	20-25	11-11-84	KC	W	17-16	10-19-08	KC	W	34-10	At Arrow	head :	Stadiu	ım: 9-10



vs. LAS VEGAS RAIDERS Regular Season: 22-26 (Home 15-14, Away 7-12) • Playoffs: 0-4 (Home 0-0, Away 0-4)

				ن النائد							, , , , , , , , , , , , , , , , , , , ,		(, , , , , , , , , , , , , , , , , , ,		-, -
Date	Site	W/L	Score	Date	Site	W/L	Score	Date	Site	W/L	Score	Date	Site V	V/L	Score
9-11-60	Oak	W	37-22	9-29-68	Hou	L	15-24	11-19-89	Hou	W	23-7	12-8-19	Oak '	W	42-21
9-25-60	Hou	L	13-14	9-14-69	Oak	L	17-21	9-1-91	Hou	W	47-17	9-25-22	Tenn	W	24-22
9-9-61	Hou	W	55-0	12-21-69	Oak	L	7-56 (AFL Div)	10-30-94	LA	L	14-17				
12-17-61	Oak	W	47-16	11-14-71	Oak	L	21-41	8-31-97	Tenn	W	24-21 OT	Total Po	ints: Tita	ns 1	,177, Raiders
11-11-62	Oak	W	28-20	10-9-72	Hou	L	0-34	12-9-99	Tenn	W	21-14	1,243			
12-9-62	Hou	W	32-17	12-2-73	Hou	L	6-17	12-22-01	Oak	W	13-10	Longest	Win Stre	eak:	4 (1961-62)
9-7-63	Hou	L	13-24	12-14-75	Oak	W	27-26	9-29-02	Oak	L	25-52	Longest	Losing 9	Strea	ak: 9 (1966-73)
12-22-63	Oak	L	49-52	9-26-76	Hou	L	13-14	1-19-03	Oak	L	24-41 (Champ)	At Nissa	n Stadiu	m : 5	5-4
9-19-64	Hou	W	42-28	11-13-77	Oak	L	29-34	9-7-03	Tenn	W	25-20	At Oakla	nd Alam	eda	Coliseum:
11-15-64	Oak	L	10-20	10-8-78	Oak	L	17-21	12-19-04	Oak	L	35-40	3-11			
9-26-65	Oak	L	17-21	11-11-79	Hou	W	31-17	10-30-05	Tenn	L	25-34	At Allegi	ant Stad	ium	: 0-0
11-7-65	Hou	L	21-33	12-28-80	Oak	L	7-27 (WC)	10-28-07	Tenn	W	13-9	Series S	weeps: 7	Γitan:	s (1961,62);
9-10-66	Hou	W	31-0	11-8-81	Hou	W	17-16	9-12-10	Tenn	W	38-13	Raiders (1963, 65)	
11-6-66	Oak	L	23-38	9-11-83	LA	L	6-20	11-24-13	Oak	W	23-19				
12-10-67	Hou	L	7-19	9-2-84	Hou	L	14-24	11-29-15	Tenn	L	21-24				
12-31-67	Oak	L	7-40 (AFL	10-26-86	Hou	L	17-28	9-25-16	Tenn	L	10-17				
			Champ)	9-11-88	Hou	W	38-35	9-10-17	Tenn	L	16-26				







vs. LOS ANGELES CHARGERS Regular Season: 16-29-1 (Home 13-9, Away 3-20-1) • Playoffs: 3-1 (Home 1-0, Away 2-1)

Date	Site	W/L	Score	Date	Site	W/L	Score	Date	Site	W/L	Score	Date	Site	W/L	Score
9-18-60	Hou	W	38-28	9-24-67	SD	L	3-13	9-30-90	SD	W	17-7	11/10/24	LA	L	17-27
11-13-60	LA	L	21-24	12-16-67	Hou	W	17-24	9-27-92	Hou	W	27-0				
1-1-61	Hou	W	24-16 (AFL	9-21-68	SD	L	14-30	9-19-93	SD	L	17-18	Total Poi	nts: Ti	tans 1	,059, Chargers
			Champ)	11-27-69	Hou	L	17-21	9-13-98	Tenn	L	7-13	1,226			
9-24-61	SD	L	24-34	10-25-70	SD	Τ	31-31	10-3-04	SD	L	17-38	Longest	Win St	reak:	4 (1961-62,
12-3-61	Hou	W	33-13	12-19-71	Hou	W	49-33	9-17-06	SD	L	7-40	1987-92)			
12-24-61	SD	W	10-3 (AFL	11-26-72	SD	L	20-34	12-9-07	Tenn	L	17-23 OT	Longest	Losing	Stre	ak: 9 (1993-
			Champ)	9-15-74	Hou	W	21-14	1-6-08	SD	L	6-17 (WC)	2012)			
9-23-62	SD	W	42-17	9-28-75	Hou	W	33-17	12-25-09	Tenn	L	17-42	At Nissa	n Stad	ium: 🤇	3-2
11-25-62	Hou	W	33-27	10-17-76	SD	L	27-30	10-31-10	SD	L	25-33	At Qualc	omm S	Stadiu	ım: 3-13-1
12-1-63	SD	L	0-27	12-17-78	Hou	L	24-45	9-16-12	SD	L	10-38	At Stubh	lub Ce	nter:	0-0
12-15-63	Hou	L	14-20	12-29-79	SD	W	17-14 (Div)	9-22-13	Tenn	W	20-17	At SoFi S	Stadiur	n: 0-2	2
9-12-64	SD	L	21-27	9-16-84	SD	L	14-31	11-6-16	SD	L	35-43	*At Wem	bley St	tadiuı	m: 0-1
10-25-64	Hou	L	17-20	11-24-85	Hou	W	37-35	10-21-18	LA*	L	19-20	Series S	weeps	: Titar	ıs (1962); Char-
10-3-65	SD	L	14-31	12-7-86	SD	L	0-27	10-20-19	Tenn	W	23-20	gers (196	3, 64, 6	35)	
12-12-65	Hou	L	26-37	12-6-87	Hou	W	33-18	12-18-22	LA	L	14-17				
12-4-66	Hou	L	22-28	9-17-89	SD	W	34-27	9-17-23	Tenn	W	27-24				



vs. LOS ANGELES RAMS

Regular Season: 6-7 (Home 3-4, Away 3-3) • Playoffs: 0-1 (Neutral Site 0-1)

Date	Site	W/L	Score	Date	Site	W/L	Score	Total Points: Titans 314, Rams 285
10-7-73	Hou	L	26-31	10-31-99	Tenn	W	24-21	Longest Win Streak: 2 (2009-13)
9-24-78	Hou	L	6-10	1-30-00	Atl	L	16-23 (SB 34)	Longest Losing Streak: 2 (last
9-6-81	LA	W	27-20	9-25-05	St.L	L	27-31	2000-05)
12-9-84	LA	L	16-27	12-13-09	Tenn	W	47-7	At Nissan Stadium: 2-1
9-13-87	Hou	W	20-16	11-3-13	StL	W	28-21	At Edward Jones Dome: 1-1
11-4-90	LA	L	13-17	12-24-17	Tenn	L	27-23	At L.A. Memorial Coliseum: 0-0
9-26-93	Hou	L	28-13	11-7-21	LAR	W	28-16	At SoFi Stadium: 1-0



vs. MIAMI DOLPHINS Regular Season: 19-21 (Home 9-8, Away 10-13) • Playoffs: 1-0 (Home 0-0, Away 1-0)

Date	Site	W/L	Score	Date	Site	W/L	Score	Date	Site \	W/L	Score	Date	Site	W/L	Score
10-23-66	Hou	L	13-20	12-24-78	Mia	W	17-9 (WC)	9-9-01	Tenn	L	23-31	12-11-23	Mia	W	28-27
12-18-66	Mia	L	28-29	11-5-79	Mia	W	9-6	11-9-03	Tenn	W	31-7	9-30-24	Tenn	W	31-12
12-3-67	Hou	W	17-14	9-20-81	Hou	L	10-16	9-11-04	Mia	W	17-7				
12-23-67	Mia	W	41-10	12-4-83	Hou	L	17-24	12-24-05	Mia	L	10-24	Total Poi	nts: Ti	tans 8	05, Dolphins
9-14-68	Mia	W	24-10	10-14-84	Mia	L	10-28	9-24-06	Mia	L	10-13	761			
10-6-68	Hou	L	7-24	9-8-85	Hou	W	26-23	12-20-09	Tenn	W	27-24 OT	Longest	Win St	treak:	3 (1967-68,
9-28-69	Hou	W	22-10	11-2-86	Mia	L	7-28	11-14-10	Mia	L	17-29	78-79, 20	22-24)		
11-23-69	Mia	W	32-7	10-1-89	Hou	W	39-7	11-11-12	Mia	W	37-3	Longest	Losing	Stre	ak: 5 (1992-01)
9-27-70	Hou	L	10-20	10-20-91	Mia	W	17-13	10-18-15	Tenn	L	10-38	At Nissa	n Stad	ium: 🤇	3-2
9-24-72	Mia	L	13-34	11-22-92	Mia	L	16-19	10-9-16	Mia	W	30-17	At Hard I	Rock S	tadiu	m : 6-8
11-16-75	Hou	W	20-19	11-17-96	Hou	L	20-23	10-8-17	Mia	L	10-16	Series S	weeps:	: Titan	ıs (1967, 69);
10-2-77	Mia	L	7-27	9-7-97	Mia	L	13-16 OT	9-9-18	Mia	L	20-27	Dolphins	(1966)		
11-20-78	Hou	W	35-30	11-7-99	Mia	L	0-17	1-2-22	Tenn	W	34-3				



vs. MINNESOTA VIKINGS

Regular Season: 5-10 (Home 3-3, Away 2-7) • Playoffs: 0-0

	3										, ,	,	· · · · · · · · · · · · · · · · · · ·
Date	Site	W/L	Score	Date	Site	W/L	Score		Date	Site	W/L	Score	Total Points: Titans 232, Vikings 373
10-13-74	Min	L	10-51	10-8-95	Min	L	17-23	_	9-11-16	Tenn	L	16-25	Longest Win Streak: 1 (last 2020)
12-21-80	Hou	W	20-16	12-26-98	Tenn	L	16-26		9-27-20	Min	W	31-30	Longest Losing Streak: 4 (1995-04)
10-16-83	Min	L	14-34	12-9-01	Min	L	24-42		11-17-24	Tenn	L	13-23	At Nissan Stadium: 1-2
12-14-86	Hou	W	23-10	10-24-04	Min	L	3-20						At Metrodome: 1-6
9-10-89	Min	L	7-38	9-28-08	Tenn	W	30-17						At U.S. Bank Stadium: 1-0
11-15-92	Min	W	17-13	10-7-12	Min	L	7-30						



vs. NEW ENGLAND PATRIOTS Regular Season: 17-24-1 (Home 12-7, Away 5-17-1) • Playoffs: 2-2 (Home 0-0, Away 2-2)

Date	Site	W/L	Score	Date	Site	W/L	Score	Date	Site	W/L	Score	Date	Site	W/L	Score
11-25-60	NE	W	24-10	11-5-67	NE	L	7-18	10-18-87	Hou	L	7-21	11-11-18	Tenn	W	34-10
12-18-60	Hou	W	37-21	11-26-67	Hou	W	27-6	9-25-88	Hou	W	31-6	1-4-20	NE	W	20-13 (WC)
10-13-61	NE	Τ	31-31	10-13-68	NE	W	16-0	10-8-89	NE	L	13-23	11-28-21	NE	L	13-36
11-12-61	Hou	W	27-15	12-15-68	Hou	W	45-17	9-22-91	NE	L	20-24	11-3-24	Tenn	W	20-17 OT
9-16-62	NE	L	21-34	11-2-69	NE	L	0-24	10-17-93	NE	W	28-14				
11-18-62	Hou	W	21-17	12-14-69	Hou	W	23-27	9-20-98	NE	L	16-27	Total Poi	nts: Tit	ans 9	24, Patriots
11-1-63	NE	L	3-45	11-7-71	NE	L	20-28	12-16-02	Tenn	W	24-7	1,135			
12-8-63	Hou	L	28-46	11-25-73	Hou	L	0-32	10-5-03	NE	L	30-38	Longest	Win St	reak:	4 (1975-80)
11-6-64	NE	L	24-25	9-21-75	NE	W	7-0	1-10-04	NE	L	14-17 (Div)	Longest	Losing	Stre	ak: 6 (2003-15)
11-29-64	Hou	L	17-34	11-12-78	NE	W	26-23	12-31-06	Tenn	L	23-40	At Nissa	n Stadi	um: 3	3-2
9-19-65	Hou	W	10-31	12-31-78	NE	W	31-14 (Div)	10-18-09	NE	L	0-59	At Gillett	e Stad	ium:	1-6
12-18-65	NE	L	14-42	11-10-80	Hou	W	38-34	9-9-12	Tenn	L	13-34	Series S	weeps:	Titar	ıs (1960, 68);
9-25-66	NE	L	21-27	10-18-81	NE	L	10-38	12-20-15	NE	L	16-33	Patriots (1963, 6	4, 66)
11-13-66	Hou	L	14-38	11-28-82	NE	L	21-29	1-13-18	NE	L	14-35 (Div)				







vs. NEW ORLEANS SAINTS

Regular Season: 9-7-1 (Home 3-4-1, Away 6-3) • Playoffs: 0-0

Date	Site	W/L	Score	
10-3-71	Hou	Т	13-13	
10-3-76	NO	W	31-26	
12-10-78	NO	W	17-12	
11-22-81	Hou	L	24-27	
9-30-84	Hou	L	10-27	
12-13-87	NO	L	10-24	

Date	Site	W/L	Score
10-21-90	Hou	W	23-10
9-5-93	NO	L	21-33
11-10-96	NO	W	31-14
10-17-99	NO	W	24-21
9-21-03	Tenn	W	27-12
9-24-07	NO	W	31-14

Date	Site	W/L	Score
12-11-11	Tenn	L	17-22
11-8-15	NO	W	34-28 OT
12-22-19	Tenn	L	28-38
11-14-21	Tenn	W	23-21
9-10-23	NO	L	15-16

Total Points: Titans 379, Saints 358 Longest Win Streak: 4 (1996-07) Longest Losing Streak: 3 (1981-87) At Nissan Stadium: 2-2 At Superdome: 6-3



vs. NEW YORK GIANTS

Regular Season: 6-7 (Home 3-4, Away 3-3) • Playoffs: 0-0

Date	Site	W/L	Score	
9-16-73	NY	L	14-34	
12-5-82	NY	L	14-17	
12-8-85	Hou	L	14-35	
12-21-91	l NY	L	20-24	
11-21-94	Hou	L	10-13	

Date	Site	W/L	Score	
11-9-97	Tenn	W	10-6	
10-1-00	Tenn	W	28-14	
12-1-02	NY	W	32-29 OT	
11-26-06	Tenn	W	24-21	
9-26-10	NY	W	29-10	

7-36
17-0
20-21

Total Points: Titans 239, Giants 260 Longest Win Streak: 5 (1997-10) Longest Losing Streak: 5 (1973-94) At Nissan Stadium: 2-2

At Giants Stadium: 1-2 At MetLife Stadium: 2-0



vs. NEW YORK JETS

Regular Season: 24-21-1 (Home 18-8, Away 6-13-1) • Playoffs: 1-0 (Home 1-0, Away 0-0)

Date	Site	W/L	Score	
10-9-60	Hou	W	27-21	
10-23-60	NY	W	42-28	
11-19-61	Hou	W	49-13	
12-10-61	NY	W	48-21	
10-14-62	Hou	W	56-17	
12-15-62	NY	W	44-10	
9-22-63	NY	L	17-24	
11-10-63	Hou	W	31-27	
10-17-64	NY	L	21-24	
12-13-64	Hou	W	33-17	
9-12-65	Hou	W	27-21	
11-21-65	NY	L	14-41	
9-18-66	NY	L	13-52	
10-16-66	Hou	W	24-0	

Date	Site	W/L	Score
10-15-67	NY	Т	28-28
10-20-68	Hou	L	14-20
11-10-68	NY	L	7-26
10-20-69	NY	L	17-26
12-6-69	Hou	L	26-34
10-1-72	Hou	W	26-20
11-3-74	NY	W	27-22
9-18-77	Hou	W	20-0
10-28-79	Hou	W	27-24
11-23-80	NY	L	28-31 OT
9-27-81	NY	L	17-33
11-18-84	Hou	W	31-20
9-18-88	NY	L	3-45
10-28-90	Hou	L	12-17

Date	Site	W/L	Score
10-13-91	NY	W	23-20
12-29-91	Hou	W	17-10 (WC)
1-2-94	Hou	W	24-0
12-24-94	Hou	W	24-10
12-17-95	Hou	W	23-6
12-1-96	NY	W	35-10
11-22-98	Tenn	L	3-24
12-1-03	NY	L	17-24
9-10-06	Tenn	L	16-23
12-23-07	Tenn	W	10-6
11-23-08	Tenn	L	13-34
9-27-09	NY	L	17-24
12-17-12	Tenn	W	14-10
10-6-13	Tenn	W	38-13

Date	Site	W/L	Score
12-14-14	Tenn	L	11-16
12-13-15	NYJ	L	8-30
12-2-18	Tenn	W	26-22
10-3-21	NYJ	L	24-27 OT
9-15-24	Tenn	L	17-24

Total Points: Titans 1,089, Jets 995 Longest Win Streak: 6 (last 1991-Longest Losing Streak: 4 (1968-69)

At Nissan Stadium: 4-4 At Giants Stadium: 2-3 At MetLife Stadium: 0-2 Series Sweeps: Titans (1960, 61,

62); Jets (1968, 69)



vs. PHILADELPHIA EAGLES

Regular Season: 5-8 (Home 3-3, Away 2-5) • Playoffs: 0-0

Date	Site	W/L	Score	
11-12-72	Hou	L	17-18	
12-16-79	Hou	L	20-26	
12-19-82	Phi	L	14-35	
10-2-88	Phi	L	23-32	
12-2-91	Hou	L	6-13	

Site	W/L	Score
Phi	L	6-21
Phi	W	15-13
Tenn	W	27-24
Phi	W	31-13
Tenn	W	37-19
	Phi Phi Tenn Phi	Phi L Phi W Tenn W Phi W

Date	Site	W/L	Score
11-23-14	Phi	L	24-43
9-30-18	Tenn	W	26-23
12-4-22	Phi	L	10-35

Total Points: Titans 256, Eagles 315 Longest Win Streak: 4 (2000-10) Longest Losing Streak: 6 (1972-94) At Nissan Stadium: 3-0 At Lincoln Financial Field: 1-2



vs. PITTSBURGH STEELERS

Date

Regular Season: 31-46 (Home 19-19, Away 12-27) • Playoffs: 1-3 (Home 1-1, Away 0-2)

Date	Site	W/L	Score
9-20-70	Pitt	W	19-7
10-18-70	Hou	L	3-7
10-24-71	Pitt	L	16-23
12-5-71	Hou	W	29-3
10-15-72	Pitt	L	7-24
12-10-72	Hou	L	3-9
9-30-73	Hou	L	7-36
12-9-73	Pitt	L	7-33
10-6-74	Hou	L	7-13
12-1-74	Pitt	W	13-10
11-9-75	Pitt	L	17-24
11-24-75	Hou	L	9-32
11-21-76	Pitt	L	16-32
12-11-76	Hou	L	0-21
10-9-77	Hou	W	27-10
10-23-77	Pitt	L	10-27
10-23-78	Pitt	W	24-17
12-3-78	Hou	L	3-13
1-7-79	Pitt	L	5-34 (Champ)
9-9-79	Pitt	L	7-38
12-10-79	Hou	W	20-17
1-6-80	Pitt	L	13-27 (Champ)
9-7-80	Pitt	L	17-31

Date	Site	W/L	Score
12-4-80	Hou	W	6-0
10-26-81	Pitt	L	13-26
12-20-81	Hou	W	21-20
11-21-82	Hou	L	10-24
9-18-83	Hou	L	28-40
10-2-83	Pitt	L	10-17
11-4-84	Pitt	L	7-35
12-2-84	Hou	W	23-20 OT
9-22-85	Pitt	L	0-20
11-17-85	Hou	L	7-30
9-28-86	Hou	L	16-22 OT
11-16-86	Pitt	L	10-21
11-15-87	Pitt	W	23-3
12-20-87	Hou	W	24-16
10-16-88	Pitt	W	34-14
12-4-88	Hou	L	34-37
10-22-89	Hou	W	27-0
12-3-89	Pitt	W	23-16
12-31-89	Hou	L	26-23 OT (WC)
9-16-90	Pitt	L	9-20
12-30-90	Hou	W	34-14
11-24-91	Pitt	L	14-26
12-8-91	Hou	W	31-6

Date	Site	W/L	Score
9-6-92	Hou	L	24-29
11-1-92	Pitt	L	20-21
11-28-93	Hou	W	23-3
12-19-93	Pitt	W	26-17
10-3-94	Pitt	L	14-30
11-6-94	Hou	L	9-12 OT
9-10-95	Hou	L	17-34
12-3-95	Pitt	L	7-21
9-29-96	Pitt	L	16-30
10-20-96	Hou	W	23-13
9-28-97	Pitt	L	24-37
12-21-97	Tenn	W	16-6
11-1-98	Pitt	W	41-31
11-15-98	Tenn	W	23-14
11-21-99	Tenn	W	16-10
1-2-00	Pitt	W	47-36
9-24-00	Pitt	W	23-20
11-5-00	Tenn	W	9-7
10-29-01	Pitt	L	7-34
11-25-01	Tenn	L	24-34
11-17-02	Tenn	W	31-23
1-11-03	Tenn	W	34-31 OT (Div)
9-28-03	Pitt	W	30-13

Date	Site	W/L	Score
9-11-05	Pitt	L	7-34
12-21-08	Tenn	W	31-14
9-10-09	Pitt	L	10-13 OT
9-19-10	Tenn	L	11-19
10-9-11	Pitt	L	17-38
10-11-12	Tenn	W	26-23
9-8-13	Pit	W	16-9
11-17-14	Tenn	L	24-27
11-16-17	Pit	L	17-40
10-25-20	Tenn	L	24-27
12-19-21	Pit	L	13-19
11-2-23	Pit	L	16-20

Total Points: Titans 1,406, Steelers 1.710

Longest Win Streak: 7 (1997-00) Longest Losing Streak: 5 (last 1994-96)

At Nissan Stadium: 6-4 At Heinz Field: 2-6

Series Sweeps: Titans (1987, 89, 93, 98, 99, 00); Steelers (1972, 73, 75, 76, 83, 85, 86, 92, 94, 95, 01)







vs. SAN FRANCISCO 49ERS

Regular Season: 6-9 (Home 3-5, Away 3-4) • Playoffs: 0-0

Date	Site	W/L	Score	Di
11-15-70	Hou	L	20-30	10
12-7-75	SF	W	27-13	12
9-17-78	Hou	W	20-19	10
12-13-81	SF	L	6-28	10
10-21-84	Hou	L	21-34	11
11-8-87	SF	L	20-27	11

Date	Site	W/L	Score
10-7-90	Hou	L	21-24
12-25-93	SF	W	10-7
10-27-96	Hou	L	9-10
10-3-99	SF	L	22-24
11-27-05	Tenn	W	33-22
11-8-09	SF	W	34-27

Date	Site	W/L	Score
10-20-13	Tenn	L	17-31
12-17-17	SF	L	23-25
12-23-21	Tenn	W	20-17

Total Points: Titans 303, 49ers 338 Longest Win Streak: 2 (1975-78, 2005-09)

Longest Losing Streak: 4 (1981-90)

At Nissan Stadium: 2-1 At Candlestick Park: 3-3 At Levi's Stadium: 0-1



vs. SEATTLE SEAHAWKS

Regular Season: 7-11 (Home 4-4, Away 3-7) • Playoffs: 1-0 (Home 1-0, Away 0-0)

Date	Site	W/L	Score
11-20-77	Sea	W	22-10
10-21-79	Sea	L	14-34
10-5-80	Hou	L	7-26
10-11-81	Hou	W	35-17
9-19-82	Hou	W	23-21
1-3-88	Hou	W	23-20 OT (WC)
11_13_88	Sea	- 1	24-27

Date	Site	W/L	Score
12-2-90	Sea	L	10-13 OT
11-7-93	Hou	W	24-14
12-11-94	Hou	L	14-16
11-3-96	Sea	L	16-23
10-5-97	Sea	L	13-16
11-29-98	Sea	L	18-20
12-18-05	Tenn	L	24-28

Date	Site	W/L	Score
1-3-10	Sea	W	17-13
10-13-13	Sea	L	13-20
9-24-17	Tenn	W	33-27
9-19-21	Sea	W	33-30 OT
12-24-23	Tenn	L	17-20

Total Points: Titans 380, Seahawks

Longest Win Streak: 3 (1981-87) Longest Losing Streak: 5 (1994-05)

At Nissan Stadium: 1-2 At CenturyLink Field: 1-1 At Lumen Field: 1-0



vs. TAMPA BAY BUCCANEERS

Regular Season: 10-3 (Home 8-0, Away 2-3) • Playoffs: 0-0

Date	Site	W/L	Score	Date	Site	W/L	Score
9-12-76	Hou	W	20-0	10-14-01	Tenn	W	31-28 OT
10-19-80	Hou	W	20-14	12-28-03	Tenn	W	33-13
11-27-83	TB	L	24-33	10-14-07	TB	L	10-13
12-10-89	Hou	W	20-17	11-27-11	Tenn	W	23-17
10-29-95	Hou	W	19-7	9-13-15	TB	W	42-14
11-8-98	TB	W	31-22	10-27-19	Tenn	W	27-23

Site W/L Score 11-12-23 TB L 6-20

Total Points: Titans 306, Buccaneers

Longest Win Streak: 5 (1989-03) Longest Losing Streak: 1 (1983,

2007, 2023)

At Nissan Stadium: 4-0

At Raymond James Stadium: 2-2

vs. WASHINGTON COMMANDERS

Regular Season: 8-7 (Home 4-2, Away 4-5) • Playoffs: 0-0

Date	Site	W/L	Score
10-10-71	Wash	L	13-22
10-19-75	Hou	W	13-10
9-2-79	Wash	W	29-27
9-15-85	Wash	L	16-13
10-30-88	Hou	W	41-17
11-3-91	Wash	L	13-16 OT

Date	Site	W/L	Score
10-19-97	Tenn	W	28-14
10-30-00	Wash	W	27-21
10-6-02	Tenn	L	14-31
10-15-06	Wash	W	25-22
11-21-10	Tenn	L	16-19 OT
10-20-14	Wash	L	17-19

Date	Site	W/L	Score
12-22-18	Tenn	W	25-16
10-9-22	Was	W	21-17
12-1-24	Was	L	19-42

Total Points: Titans 314, Commanders 309 Longest Win Streak: 2 (1975-1979 1997-00, 2018-22) Longest Losing Streak: 2 (2010-14)

At Nissan Stadium: 1-2 At Northwest Field: 3-2







TITANS ALL-TIME FIRST-ROUND DRAFT PICKS

Year	Pick	Player	Pos.	College	Year	Pick	Player	Pos.	College
2024	7	JC Latham	Т	Alabama	1988	22	Lorenzo White	RB	Michigan State
2023	11	Peter Skoronski	OL	Northwestern	1987	3	Alonzo Highsmith	RB	Miami (Fla.)
2022	18	Treylon Burks	WR	Arkansas		20	Haywood Jeffires	WR	North Carolina State
2021	22	Caleb Farley	CB	Virginia Tech	1986	3	Jim Everett	QB	Purdue
2020	29	Isaiah Wilson	Т	Georgia	1985	3	Ray Childress	DE	Texas A&M
2019	19	Jeffery Simmons	DT	Mississippi State		11	Richard Johnson	DB	Wisconsin
2018	22	Rashaan Evans	LB	Alabama	1984	2	Dean Steinkuhler	Т	Nebraska
2017	5	Corey Davis	WR	Western Michigan	1983	9	Bruce Matthews	G	Southern California
	18	Adoree' Jackson	CB	Southern California	1982	8	Mike Munchak	G	Penn State
2016	8	Jack Conklin	Т	Michigan State	1981		(none)		
2015	2	Marcus Mariota	QB	Oregon	1980		(none)		
2014	11	Taylor Lewan	Т	Michigan	1979		(none)		
2013	10	Chance Warmack	G	Alabama	1978	1	Earl Campbell	RB	Texas
2012	20	Kendall Wright	WR	Baylor	1977	11	Morris Towns	Τ	Missouri
2011	8	Jake Locker	QB	Washington	1976		(none)		
2010	16	Derrick Morgan	DE	Georgia Tech	1975	6	Robert Brazile	LB	Jackson State
2009	30	Kenny Britt	WR	Rutgers		15	Don Hardeman	RB	Texas A&M-Kingsville
2008	24	Chris Johnson	RB	East Carolina	1974		(none)		
2007	19	Michael Griffin	DB	Texas	1973	1	John Matuszak	DE	Tampa
2006	3	Vince Young	QB	Texas		14	George Amundson	RB	Iowa State
2005	6	Pacman Jones	CB	West Virginia	1972	6	Greg Sampson	DE	Stanford
2004		(none)			1971	3	Dan Pastorini	QB	Santa Clara
2003	28	Andre Woolfolk	CB	Oklahoma	1970	14	Doug Wilkerson	G	North Carolina Central
2002	15	Albert Haynesworth	DT	Tennessee	1969	15	Ron Pritchard	LB	Arizona State
2001		(none)			1968		(none)		
2000	30	Keith Bulluck	LB	Syracuse	1967	5	George Webster	LB	Michigan State
1999	16	Jevon Kearse	DE	Florida		23	Tom Regner	G	Notre Dame
1998	16	Kevin Dyson	WR	Utah	1966		Tommy Nobis	LB	Texas
1997	18	Kenny Holmes	DE	Miami (Fla.)	1965		Lawrence Elkins	TE	Baylor
1996	14	Eddie George	RB	Ohio State	1964		Scott Appleton	DT	Texas
1995	3	Steve McNair	QB	Alcorn State	1963		Danny Brabham	LB	Arkansas
1994	26	Henry Ford	DE	Arkansas	1962		Ray Jacobs	DT	Howard Payne
1993	13	Brad Hopkins	Т	Illinois	1961		Mlke Ditka	TE	Pittsburgh
1992		(none)			1960		Billy Cannon	HB	Loiusiana State
1991		(none)							
1990	15	Lamar Lathon	LB	Houston					
1989	23	David Williams	Т	Florida					



The Titans drafted Jeffery Simmons in the first round of the 2019 NFL Draft.





2024

Rd.	Pick	Player	Pos.	College
1	7	JC Latham	Т	Alabama
2	38	T'Vondre Sweat	NT	Texas
3	71	(Traded to Arizona)		
4	106	Cedric Gray	LB	North Carolina
5a	142	(Traded to Carolina)		
5b	146	Jarvis Brownlee Jr.	CB	Louisville
6	182	Jha'Quan Jackson	WR	Tulane
7a	221	(Traded to Kansas City)		
7b	227	(Traded to Cleveland)		
7c	242	James Williams	LB	Miami (Fla.)
7d	252	Jaylen Harrell	OLB	Michigan

Draft Notes

General Manager: Ran Carthon

- 3 Pick traded to Arizona in 2023 (see 2023, 2a)
- 5a Pick traded to Carolina in 2022 for 7a and OL Dennis Daley
- 5b, 6 Picks and S Terrell Edmunds acquired (6 reacquired; see 7c) from Philadelphia in 2023 for S Kevin Byard
- 7a Pick and OL Dennis Daley acquired from Carolina in 2022 for 5a; traded to Kansas City in 2024 (see 7d)
- 7b Pick traded to Cleveland in 2024 for T Leroy Watson
- 7c Pick and DB Ugo Amadi acquired from Philadelphia in 2022 for 6 (see 5b)
- 7d Pick and CB L'Jarius Sneed acquired from Kansas City in 2024 for 7a and a third-round pick in 2025

2023

Rd.	Pick	Player	Pos.	College
1	11	Peter Skoronski	OL	Northwestern
2a	33	Will Levis	QB	Kentucky
2b	41	(Traded to Arizona)		
3a	72	(Traded to Arizona)		
3b	81	Tyjae Spears	RB	Tulane
4	110	(Traded to Atlanta)		
5	147	Josh Whyle	TE	Cincinnati
6a	186	Jaelyn Duncan	OL	Maryland
6b	189	(Traded to L.A. Rams)		
7	228	Colton Dowell	WR	Tennessee-Martin

Draft Notes

General Manager: Ran Carthon

- 2a, 3b Picks acquired from Arizona for 2b, 3a and a third-round pick in 2024
- 4 Pick traded to Atlanta in 2021 (see 2022, 2b)
- 6a Pick acquired from Atlanta in 2021 (see 2022, 2b)
- 6b Pick traded to L.A. Rams in 2022 for WR Robert Woods

2022

Rd.	Pick	Player	Pos.	College
1a	18	Treylon Burks	WR	Arkansas
1b	26	(Traded to N.Y. Jets)		
2a	35	Roger McCreary	CB	Auburn
2b	58	(Traded to Atlanta)		
3a	69	Nicholas Petit-Frere	OL	Ohio State
3b	86	Malik Willis	QB	Liberty
3c	90	(Traded to Las Vegas)		
3d	101	(Traded to N.Y. Jets)		
4a	131	Hassan Haskins	RB	Michigan
4b	143	Chig Okonkwo	TE	Maryland
5a	163	Kyle Philips	WR	UCLA
5b	169	(Traded to Las Vegas)		
6a	204	Theo Jackson	S	Tennessee
6b	219	Chance Campbell	LB	Mississippi
7	247	(Traded to Miami)		

Draft Notes

General Manager: Jon Robinson

- 4b, 6b Awarded as a compensatory selections
- 1a, 3d Picks acquired from Philadelphia for WR A.J. Brown
- 2b Pick traded in 2021 with a fourth-round pick in 2023 to Atlanta for

WR Julio Jones and a sixth-round pick in 2023

- 2a, 3a, 5a Picks acquired from N.Y. Jets for 1b, 3d
- 3b Pick acquired from Las Vegas for 3c and 5b
- 7 Pick traded with T Isaiah Wilson to Miami in 2021 (see 2021 7a)

2021

Rd.	Pick	Player	Pos.	College
1	22	Caleb Farley	CB	Virginia Tech
2	53	Dillon Radunz	Τ	North Dakota State
3a	85	(Traded to Green Bay)		
3b	92	Monty Rice	ILB	Georgia
3c	100	Elijah Molden	CB	Washington
4a	109	Dez Fitzpatrick	WR	Louisville
4b	126	(Traded to Carolina)		
4c	135	Rashad Weaver	OLB	Pittsburgh
5	166	(Traded to Carolina)		
6a	185	(Traded to L.A. Chargers)		
6b	205	Racey McMath	WR	Louisiana State
6c	215	Brady Breeze	S	Oregon
7a	232	(Traded to Carolina)		
7b	249	(Traded to L.A. Rams)		

Draft Notes

General Manager: Jon Robinson

- 3b, 4c Picks acquired from Green Bay for 3a
- 3c Awarded as a compensatory selection
- 4a Pick acquired from Carolina for 4b, 5 and 7a
- 6a Pick acquired from Jacksonville in 2020 for OLB Kamalei Correa and 7b; traded to L.A. Chargers in 2020 for CB Desmond King II
- 6c Pick acquired from Kansas City in 2020 (see 2020, 7b)
- 7a Pick acquired from Miami for T Isaiah Wilson and a seventh-round choice in 2022; traded with 4b and 5 to Carolina for 4a
- 7b Pick and OLB Kamalei Correa traded to Jacksonville in 2020 for 6a

2020

Rd.	Pick	Player	Pos.	College
1	29	Isaiah Wilson	T	Georgia
2	61	Kristian Fulton	CB	Louisiana State
3	93	Darrynton Evans	RB	Appalachian State
4	135	(Traded to Miami)		
5	174	Larrell Murchison	DL	North Carolina State
6	208	(Traded to Green Bay)		
7a	224	Cole McDonald	QB	Hawaii
7b	237	(Traded to Kansas City)		
7c	243	Chris Jackson	DB	Marshall
7a 7b	224 237	Cole McDonald (Traded to Kansas City)		

Draft Notes

General Manager: Jon Robinson

- 4 Pick traded to Miami in 2019 (see 2019, 6a)
- 6 Pick traded to Green Bay in 2019 for OLB Reggie Gilbert
- 7a Pick acquired in a 2019 trade with Cleveland for WR Taywan Taylor
- 7b Pick acquired in a trade with Denver for DT Jurrell Casey and then traded to Kansas City for a sixth-round choice in 2021

2019

Rd.	Pick	Player	Pos.	College
1	19	Jeffery Simmons	DT	Mississippi State
2	51	A.J. Brown	WR	Mississippi
3	82	Nate Davis	OL	Charlotte
4a	116	Amani Hooker	DB	lowa
4b	121	(Traded to N.Y. Jets)		
5a	157	(Traded to N.Y. Jets)		
5b	168	D'Andre Walker	OLB	Georgia
6a	188	David Long	LB	West Virginia
6b	191	(Traded to Baltimore)		_
7	233	(Traded to Miami)		

Draft Notes

General Manager: Jon Robinson

- 4a, 5b Picks acquired in a trade with N.Y. Jets for 4b and 5a
- 6a Pick and QB Ryan Tannehill acquired in a trade with Miami for a seventh-round pick (233 overall) and a fourth-round pick in 2020
- 6b Pick acquired in a trade with Baltimore for LB Kamalei Correa





2018

Rd.	Pick	Player	Pos.	College
1a	22	Rashaan Evans	LB	Alabama
1b	25	(traded to Baltimore)		
2a	41	Harold Landry	OLB	Boston College
2b	57	(traded to Oakland)		_
3	89	(traded to Oakland)		
4	125	(traded to Baltimore)		
5a	152	Dane Cruikshank	DB	Arizona
5b	162	(traded to Baltimore)		
6a	199	Luke Falk	QB	Washington State
6b	215	(acquired from Baltimore a	and trade	ed back to Baltimore)
7	243	(traded to Kansas City)		

Draft Notes

General Manager: Jon Robinson

- 1a, 6b Picks acquired in a trade with Baltimore for 1b and 4 (6b later traded back to Baltimore)
- 2a Pick acquired in a trade with Oakland for 2b and 3
- 5a Pick acquired in a trade with Baltimore for 5b and 6b (6b originally traded from Baltimore to Tennessee before being traded back to Baltimore)
- 7 Pick traded to Kansas City in 2017 for defensive lineman David King

2017

2011				
Rd.	Pick	Player	Pos.	College
1a	5	Corey Davis	WR	Western Michigan
1b	18	Adoree' Jackson	CB	Southern California
2	52	(traded to Cleveland)		
3a	72	Taywan Taylor	WR	Western Kentucky
3b	83	(traded to New England)		
3c	100	Jonnu Smith	TE	Florida International
4	124	(Traded to New England)		
5a	155	Jayon Brown	LB	UCLA
5b	164	(Traded to Philadelphia)		
6a	200	(Traded to N.Y. Giants)		
6b	203	(Traded to Denver)		
6c	207	(Traded to Cincinnati)		
6d	214	(Traded to Philadelphia)		
6e	217	Corey Levin	OL	Chattanooga
7a	227	Josh Carraway	OLB	Texas Christian
7b	236	Brad Seaton	Т	Villanova
7c	241	Khalfani Muhammad	RB	California

Draft Notes

General Manager: Jon Robinson

- 2 Pick traded to Cleveland during 2016 draft (see 2016, 1b)
- 3a, 6a Picks acquired in a trade with New England for 3b and 4
- $^{\bullet}$ 3c Compensatory selection; acquired in a trade with the Los Angeles Rams during the 2016 draft (see 2016, 1a)
- 5a Pick acquired in a trade with Philadelphia for 5b, 6d
- 6b Pick traded to Denver during 2016 draft (see 2016, 5b)
- 6c, 7c Picks acquired in a trade with the N.Y. Giants for 6a
- 6d Pick acquired in a trade with Atlanta in 2015 (see 2016, 6c)
- 6e, 7a Picks acquired in a trade with Cincinnati for 6c

2016

Rd.	Pick	Player	Pos.	College
1a	1	(traded to Los Angeles Ra	ıms)	_
1b	8	Jack Conklin	Т	Michigan State
1c	15	(traded to Cleveland)		_
2a	33	Kevin Dodd	OLB	Clemson
2b	43	Austin Johnson	DL	Penn State
2c	45	Derrick Henry	RB	Alabama
3a	64	Kevin Byard	S	Middle Tennessee State
3b	76	(traded to Cleveland)		
4a	100	(traded to Philadelphia)		
4b	113	(traded to Los Angeles Ra	ıms)	
5a	140	Tajae Sharpe	WR	Massachusetts
5b	157	LeShaun Sims	CB	Southern Utah
6a	176	(traded to Denver)		
6b	177	(traded to Los Angeles Ra	ıms)	

6c	193	Sebastian Tretola	G	Arkansas
7a	222	Aaron Wallace	OLB	UCLA
7b	253	Kalan Reed	CB	Southern Mississippi

Draft Notes

General Manager: Jon Robinson

- 1b, 6a Picks acquired in a trade with Cleveland for 1c, 3b and a 2017 second-round choice
- 1c, 2b, 2c, 3b Picks and 2017 first-round and third-round choices acquired in a trade with the L.A. Rams for 1a, 4b and 6b
- 4b Pick acquired in a trade with Philadelphia for 4a and RB DeMarco Murray
- 5b, 7b Picks acquired in a trade with Denver for 6a and a 2017 sixth-round choice
- \bullet 6c Pick and a 2017 sixth-round choice acquired in 2015 from Atlanta for G Andy Levitre.

2015

Rd.	Pick	Player	Pos.	College
1	2	Marcus Mariota	QB	Oregon
2a	33	(traded to New York Gian	ts)	
2b	40	Dorial Green-Beckham	WR	Oklahoma
3	66	Jeremiah Poutasi	OL	Utah
4a	100	Angelo Blackson	DE	Auburn
4b	108	Jalston Fowler	FB	Alabama
5	138	David Cobb	RB	Minnesota
6a	177	Deiontrez Mount	OLB	Louisville
6b	208	Andy Gallik	С	Boston College
7a	219	(traded to New England)		
7b	245	Tre McBride	WR	William & Mary

Draft Notes

General Manager: Ruston Webster

- 2b, 4b, 7 Picks acquired from New York Giants for 2a.
- 6b Pick acquired in 2014 from New England for LB Akeem Ayers and 7a.

2014

Rd.	Pick	Player	Pos.	College
1	11	Taylor Lewan	T	Michigan
2a	42	(traded to Philadelphia)		-
2b	54	Bishop Sankey	RB	Washington
3	77	(traded to San Francisco)		_
4a	112	DaQuan Jones	DL	Penn State
4b	122	Marqueston Huff	DB	Wyoming
5	151	Avery Williamson	LB	Kentucky
6a	178	Zach Mettenberger	QB	Louisiana State
6b	186	(traded to Washington)		
7	228	(traded to Washington)		

Draft Notes

General Manager: Ruston Webster

- \bullet 2b, 4b Picks acquired in trade with Philadelphia for 2a.
- 3 Pick traded to San Francisco during 2013 draft (see 2013, 2a).
- 6a Pick acquired in trade with Washington for 6b and 7.

2013

Rd.	Pick	Player	Pos.	College	
1	10	Chance Warmack	G	Alabama	
2a	34	Justin Hunter	WR	Tennessee	
2b	40	(traded to San Francisco)			
3a	70	Blidi Wreh-Wilson	CB	Connecticut	
3b	97	Zaviar Gooden	LB	Missouri	
4	107	Brian Schwenke	С	California	
5	142	Lavar Edwards	DE	Louisiana State	
6a	176	(traded to Minnesota)			
6b	202	Khalid Wooten	CB	Nevada	
7a	216	(traded to San Francisco)			
7b	248	Daimion Stafford	S	Nebraska	
Draft Notes					

Draft Notes

General Manager: Ruston Webster





- 2a Pick acquired in trade with San Francisco for 2b, 7a and a thirdround pick in 2014.
- 6a Pick traded to Minnesota in 2012 for a seventh-round pick in 2012.
- 3b, 6b, 7b Awarded as compensatory selections

2012 Rd.	Pick	Player	Pos.	College
1	20	Kendall Wright	WR	Baylor
2	52	Zach Brown	LB	North Carolina
2	52	Zach brown	LD	North Carolina
3	82	Mike Martin	DT	Michigan
4	115	Coty Sensabaugh	CB	Clemson
5a	145	Taylor Thompson	TE	Southern Methodist
5b	155	(traded to Miami)		
6	190	Markelle Martin	S	Oklahoma State
7a	211	Scott Solomon	DE	Rice
7b	227	(traded to Miami)		

Draft Notes

General Manager: Ruston Webster

- 5a Pick acquired in trade with Miami for 5b and 7b
- 7a Pick acquired in trade with Minnesota for a sixth-round choice in 2013

2011

Rd.	Pick	Player	Pos.	College
1	8	Jake Locker	QB	Washington
2	39	Akeem Ayers	LB	UCLA
3	77	Jurrell Casey	DT	Southern California
4a	109	Colin McCarthy	LB	Miami (Fla.)
4b	130	Jamie Harper	RB	Clemson
5	142	Karl Klug	DL	lowa
6	175	Byron Stingily	Τ	Louisville
7a	212	Zach Clayton	DT	Auburn
7b	251	Tommie Campbell	DB	California (Pa.)

Draft Notes

General Manager: Mike Reinfeldt

• 4b, 7b - Awarded as compensatory selections

2010

Rd.	Pick	Player	Pos.	College
1	16	Derrick Morgan	DE	Georgia Tech
2	47	(traded to New England)		
3a	77	Damian Williams	WR	Southern California
3b	97	Rennie Curran	LB	Georgia
4a	104	Alterraun Verner	CB	UCLA
4b	111	(traded to Seattle)		
5	148	Robert Johnson	S	Utah
6a	176	Rusty Smith	QB	Florida Atlantic
6b	185	(traded to Seattle)		
6c	207	Myron Rolle	S	Florida State
7a	222	Marc Mariani	WR	Montana
7b	241	David Howard	DT	Brown

Draft Notes

General Manager: Mike Reinfeldt

- 3b, 6c, 7b Awarded as compensatory selections
- 2 Traded to New England in 2009 (see 2009 3a)
- 4a, 6a Picks acquired in trade with Seattle for RB LenDale White, DT Kevin Vickerson, 4b and 6b

2009

Rd.	Pick	Player	Pos.	College
1	30	Kenny Britt	WR	Rutgers
2	62	Sen'Derrick Marks	DT	Auburn
3a	89	Jared Cook	TE	South Carolina
3b	94	Ryan Mouton	CB	Hawaii
4a	130	Gerald McRath	LB	Southern Mississippi
4b	135	Troy Kropog	T/G	Tulane
5a	166	(Traded to Dallas)		
5b	173	Javon Ringer	RB	Michigan State

6a	203	Jason McCourty	CB	Rutgers
6b	206	Dominique Edison	WR	Stephen F. Austin
7a	239	Ryan Durand	G	Syracuse
7b	242	Nick Schommer	S	North Dakota State

Draft Notes

General Manager: Mike Reinfeldt

- 4b, 5b, 6b, 7b Awarded as compensatory selections
- 3a Pick acquired in trade with New England for second round pick in
- 5a Pick traded to Dallas (see 2008 4c)

2008

Rd.	Pick	Player	Pos.	College
1	24	Chris Johnson	RB	East Carolina
2	54	Jason Jones	DL	Eastern Michigan
3	85	Craig Stevens	TE	California
4a	103	William Hayes	DE	Winston-Salem State
4b	124	(Traded to Washington)		
4c	126	Lavelle Hawkins	WR	California
4d	134	Stanford Keglar	LB	Purdue
5	157	(Traded to Washington)		
6	189	(Traded to Seattle)		
7	229	Cary Williams	CB	Washburn

Draft Notes

General Manager: Mike Reinfeldt

- 4d Awarded as compensatory selection
- 4a Pick acquired in trade with Washington for fourth round pick (#124 overall) and fifth round pick (#157 overall).
- 4b Traded to Washington (see 4a)
- 4c Pick acquired in trade with Dallas for Pacman Jones
- 5 Pick traded to Washington (see 4a)
- 6 Pick traded to Seattle for Bryce Fisher

2007

Rd.	Pick	Player	Pos.	College
1	19	Michael Griffin	S	Texas
2	50	Chris Henry	RB	Arizona
3	80	Paul Williams	WR	Fresno State
4a	115	Leroy Harris	G/C	North Carolina State
4b	128	Chris Davis	WR	Florida State
5	152	Antonio Johnson	DT	Mississippi State
6a	188	Joel Filani	WR	Texas Tech
6b	204	Jacob Ford	DE	Central Arkansas
6c	206	Ryan Smith	CB	Florida
7	223	Mike Otto	Τ	Purdue

Draft Notes

General Manager: Mike Reinfeldt

- 4b Pick acquired in trade with Baltimore for Steve McNair in 2006.
- 6b Pick acquired in trade with San Diego for Billy Volek in 2006.
- 6c Pick acquired in trade with Indianapolis for seventh round pick (#238 overall) in 2006. That selection was originally obtained from Indianapolis for Rocky Calmus.

2006

Rd.	. Pick	Player	Pos.	College
1	3	Vince Young	QB	Texas
2a	39	(Traded to Philadelphia)		
2b	45	LenDale White	RB	Southern California
3	70	(Traded to Buffalo)		
4a	102	Calvin Lowry	S	Penn State
4b	116	Stephen Tulloch	LB	North Carolina State
5a	137	Terna Nande	LB	Miami (Ohio)
5b	169	Jesse Mahelona	DT	Tennessee
6	172	Jonathan Orr	WR	Wisconsin
7a	215	Cortland Finnegan	CB	Samford
7b	238	(Traded to Indianapolis)		
7c	245	Spencer Toone	LB	Utah
7d	246	Quinton Ganther	RB	Utah







General Manager: Floyd Reese

- 5b, 7c and 7d awarded as compensatory selections
- 2a Pick traded to Philadelphia (see 2b)
- 2b Pick acquired from Philadelphia along with 2006 fourth round pick (116 overall) for the Titans second round pick (39 overall)
- 3 Pick traded to Buffalo for RB Travis Henry in 2005
- 7b Pick acquired from Indianapolis for LB Rocky Calmus in 2005 and traded back to Indianapolis for sixth round selection in 2007

2005

Rd.	Pick	Player	Pos.	College
1	6	Adam Jones	CB	West Virginia
2a	37	(Traded to Detroit)		
2b	41	Michael Roos	Т	Eastern Washington
3a	68	Courtney Roby	WR	Indiana
3b	96	Brandon Jones	WR	Oklahoma
4a	108	Vincent Fuller	S	Virginia Tech
4b	113	David Stewart	Т	Mississippi State
4c	136	Roydell Williams	WR	Tulane
5a	142	Damien Nash	RB	Missouri
5b	150	Daniel Loper	Τ	Texas Tech
6	179	Bo Scaife	TE	Texas
7	218	Reynaldo Hill	CB	Florida

Draft Notes

General Manager: Floyd Reese

- 3b and 4c awarded as compensatory selections
- 2a Pick traded to Detroit (see 2b)
- 2b Pick acquired from Detroit along with 2005 fourth round pick (113 overall) for the Titans second round pick (37 overall)
- 4b Pick acquired from Detroit (see 2b)
- 5b Pick acquired from Kansas City for DE Carlos Hall

2004

Rd.	Pick	Player	Pos.	College
1	27	(Traded to Houston)		-
2a	40	Ben Troupe	TE	Florida
2b	42	Travis LaBoy	DE	Hawaii
2c	57	Antwan Odom	DE	Alabama
3a	71	Randy Starks	DT	Maryland
3b	92	Rich Gardner	CB	Penn State
4a	103	Bo Schobel	DE	Texas Christian
4b	124	Michael Waddell	CB	North Carolina
5a	138	Jacob Bell	G	Miami (Ohio)
5b	159	(Traded to Houston)		
5c	165	Robert Reynolds	LB	Ohio State
6	191	Troy Fleming	RB	Tennessee
7a	230	Jared Clauss	DT	lowa
7b	239	Eugene Amano	С	S.E. Missouri State
7c	241	Sean McHugh	TE	Penn State

Draft Notes

General Manager: Floyd Reese

- 5c, 7b, 7c awarded as compensatory selections
- 1 Pick traded to Houston (see 2a)
- 2a Pick acquired from Houston along with 2004 third round pick (71 overall), fourth round pick (103 overall) and fifth round pick (138 overall) for the Titans 2004 first round pick (27 overall) and fifth round pick (159 overall)
- 2b Pick acquired from New York Jets for WR Justin McCariens
- 3a Pick acquired in Houston trade (see 2a)
- 4a Pick acquired in Houston trade (see 2a)
- 5a Pick acquired in Houston trade (see 2a)
- 5b Pick traded to Houston (see 2a)

2003

Rd.	Pick	Player	Pos.	College
1	28	Andre Woolfolk	СВ	Oklahoma
2	60	Tyrone Calico	WR	Middle Tennessee State
3	93	Chris Brown	RB	Colorado
4	126	Rien Long	DT	Washington State

5a	154	Donnie Nickey	S	Ohio State
5b	164	(Traded to New England)		
6	201	(Traded to New England)		
7a	225	Todd Williams	Τ	Florida State
7b	243	(Traded to New England)		

Draft Notes

General Manager: Floyd Reese

- 5a Pick acquired from New England along with 2003 seventh round pick (225 overall) for the Titans 2003 fifth round pick (164 overall), sixth round pick (201 overall) and seventh round pick (243 overall)
- 5b Pick traded to New England (see 5a)
- 6 Pick traded to New England (see 5a)
- 7a Pick acquired in New England trade (see 5a)
- 7b Pick traded to New England (see 5a)

2002

Rd.	Pick	Player	Pos.	College
1a	14	(Traded to N.Y. Giants)		-
1b	15	Albert Haynesworth	DT	Tennessee
2	45	Tank Williams	S	Stanford
3	77	Rocky Calmus	LB	Oklahoma
4a	110	Mike Echols	CB	Wisconsin
4b	115	Tony Beckham	CB	Wisconsin-Stout
4c	133	Rocky Boiman	LB	Notre Dame
5	151	Jake Schifino	WR	Akron
6	187	Justin Hartwig	G	Kansas
7a	225	Darrell Hill	WR	Northern Illinois
7b	240	Carlos Hall	DE	Arkansas

Draft Notes

General Manager: Floyd Reese

- 4c awarded as compensatory selection
- 1a Pick traded to N.Y. Giants (see 1b)
- 1b Pick acquired from the New York Giants along with 2002 fourth round pick (115 overall) for the Titans 2002 first round pick (14 overall)
- 4b Pick acquired in Giants trade (see 1b)
- 7b Pick acquired from Green Bay for DT Rod Walker

2001

Rd.	Pick	Player	Pos.	College
1	29	(Traded to St. Louis)		
2	60	Andre Dyson	CB	Utah
3	90	Shad Meier	TE	Kansas State
4	124	Justin McCareins	WR	Northern Illinois
5	159	Eddie Berlin	WR	Northern Iowa
6a	192	Dan Alexander	RB	Nebraska
6b	199	Adam Haayer	Т	Minnesota
7a	229	(Traded to Oakland)		
7b	232	Keith Adams	LB	Clemson

Draft Notes

General Manager: Floyd Reese

- 6b, 7b awarded as compensatory selections
- 1 Pick traded to St. Louis for DE Kevin Carter
- 7a Pick traded to Oakland for C Gennaro DiNapoli

2000

Rd.	Pick	Player	Pos.	College
1	30	Keith Bulluck	LB	Syracuse
3a	68	Erron Kinney	TE	Florida
3b	93	Byron Frisch	DE	Brigham Young
4a	124	Bobby Myers	S	Wisconsin
4b	128	Peter Sirmon	LB	Oregon
5a	135	Aric Morris	S	Michigan State
5b	160	Frank Chamberlin	LB	Boston College
6	197	Robaire Smith	DE	Michigan State
7a	213	Mike Green	RB	Houston
7b	237	Wes Shivers	Т	Mississippi State

Draft Notes

General Manager: Floyd Reese





- 4b awarded as compensatory selection
- 7a Pick acquired from Chicago for LB Lemanski Hall

1999

Rd.	Pick	Player	Pos.	College
1	16	Jevon Kearse	DE	Florida
2a	46	(Traded to New England)		
2b	52	John Thornton	DT	West Virginia
3	81	Zach Piller	G	Florida
4a	114	Brad Ware	S	Auburn
4b	117	Donald Mitchell	CB	Southern Methodist
5	151	Kevin Daft	QB	California-Davis
6	186	Darran Hall	WR	Colorado State
7	222	Phil Glover	LB	Utah

Draft Notes

- General Manager: Floyd Reese
 2a Pick traded to New England (see 2b)
- 2b Pick acquired from New England along with 1999 fourth round pick (117 overall) for Titans 1999 second round pick (46 overall)
- 4b Pick acquired in New England trade (see 2b)



2024 Draft Class





ALL-TIME TITANS/OILERS PICKS BY UNIVERSITY (1960-PRESENT)

School	Picks	School	Picks	School	Picks	School	Picks
Texas	21	Southern Methodist	6	Mississippi Southern	2	La Verne	1
Alabama	15	Southern Mississippi	6	Nicholls State	2	Lake Forest	1
Auburn	15	Utah State	6	North Carolina A&T	2	Liberty	1
Oklahoma	15	Fresno State	5	North Dakota State	2	Marshall	1
Baylor	14	Iowa State	5	North Texas State	2	Maryland-Eastern Shore	1
Louisiana State	14	Jackson State	5	Northern Arizona	2	Massachusetts	1
Penn State	14	Louisiana Tech	5	Southwest Missouri	2	McMurry	1
Michigan State	13	Minnesota	5	Samford	2	Minnesota State-Mankato	1
Mississippi	13	New Mexico State	5	South Carolina State	2	Minnesota-Duluth	1
Rice	13	Texas Tech	5	South Dakota State	2	Morningside	1
Georgia	12	Washington State	5	Southern	2	North Dakota	1
Houston	12	Arizona State	4	Texas A&M-Kingsville	2	Northeast Louisiana	1
Miami (Fla.)	12	Boston College	4	Toledo	2	Northeast Missouri	1
Mississippi State	12	Brigham Young	4	Troy State	2	Northeast Oklahoma	1
Southern California	12	Cincinnati	4	Texas-El Paso	2	Northern Colorado	1
Tennessee	12	Colorado	4	Wake Forest	2	Northern Iowa	1
Texas A&M	12	Colorado State	4	Wyoming	2	Northwest Missouri State	1
Northwestern	11	Lamar	4	Air Force	1	New Mexico Highlands	1
Clemson	10	Prairie View	4	Akron	1	Nevada	1
Florida State	10	Syracuse	4	Alabama-Birmingham	1	Oregon State	1
Illinois	10	Tennessee State	4	Angelo State	1	Ottawa	1
	10	Texas Southern	4	Appalachian State	1	Pacific West	1
Michigan	10		4	Arkansas AM&N	1	Panhandle A&M	1
Pittsburgh Purdue		Tulsa	-				1
Stanford	10	Virginia	4	Arkansas Tech	1 1	Pepperdine	1
	10	Virginia Tech	4	Augustana	-	Portland State	1
Wisconsin	10	Western Kentucky	4	Austin Peay	1	Richmond	1
Florida	9	East Carolina	3	Bemidji State	1	Sam Houston State	1
Missouri	9	Florida A&M	3	Benedict	1	Santa Clara	1
Notre Dame	9	Johnson Smith	3	Bishop	1	Shepherd	1
Texas Christian	9	McNeese State	3	Boise State	1	Simpson	1
West Virginia	9	Montana	3	Boston University	1	Southeast Louisiana	1
Arizona	8	Morgan State	3	Brown	1	Southeast Missouri State	1
California	8	New Mexico	3	Cal State-Chico	1	Southern Illinois	1
Grambling State	8	North Carolina Central	3	California, Pa.	1	Southern Utah	1
Iowa	8	Northern Illinois	3	Cameron	1	St. Ambrose	1
Miami (Ohio)	8	Northwestern State (La.)	3	Central Arkansas	1	Tampa	1
Nebraska	8	Rutgers	3	Central Florida	1	Temple	1
Ohio State	8	Southwest Texas State	3	Charlotte	1	Tennessee-Martin	1
UCLA	8	Stephen F. Austin	3	Cheyney	1	Texas A&I	1
Utah	8	West Texas State	3	Concordia College (Minn.)	1	Vanderbilt	1
Kentucky	7	Abilene Christian	2	Connecticut	1	Villanova	1
Louisville	7	Alabama State	2	Detroit	1	Virginia State	1
North Carolina	7	Ball State	2	Drake	1	Washburn	1
North Carolina State	7	Bowling Green	2	East Texas State	1	Washington (Mo.)	1
Oklahoma State	7	California-Davis	2	Eastern Michigan	1	West Texas State	1
Oregon	7	Chattanooga	2	Eastern New Mexico	1	West Virginia State	1
Tulane	7	Duke	2	Eastern Washington	1	West Virginia Tech	1
Washington	7	Humboldt State	2	Florida Atlantic	1	Western Michigan	1
Alcorn State	6	Indiana	2	Florida International	1	Whittier	1
Arkansas	6	Kansas State	2	George Washington	1	Widener	1
Georgia Tech	6	Kent State	2	Hardin-Simmons	1	Wiley	1
Hawaii	6	Lincoln	2	Howard Payne	1	William & Mary	1
Kansas	6	Marquette	2	Idaho	1	Winston-Salem State	1
Maryland	6	Memphis State	2	Jacksonville State	1	Wisconsin-Oshkosh	1
South Carolina	6	Middle Tennessee State	2	Kalamazoo	1	Wisconsin-Stout	1
- 	-		_		•		-





2024 TRADES

Trade Date/Teams	Compensation		Overal	I Player Selected	Note
1. March 29, 2024					
Tennessee Receives:	Player:	CB L'Jarius Snee	d		
	Draft Choice:	Round 7, 2024	#252	OLB Jaylen Harrell	
Kansas City Receives:	Draft Choice: Draft Choice:	Round 7, 2024 Round 3, 2025	#221	(T Travis Clayton)	Pick originally from Carolina; traded to Buffalo
2. April 12, 2024					
Tennessee Receives:	Player:	T Leroy Watson			
Cleveland Receives:	Draft Choice:	Round 7, 2024	#227	CB Myles Harden	
3. Aug. 27, 2024					
Tennessee Receives:	Draft Choice:	Round 7, 2025			
Green Bay Receives:	Player:	QB Malik Willis			
4. Aug. 28, 2024					
Tennessee Receives:	Player:	LB Ernest Jones	IV		
	Draft Choice:	Round 6, 2026			Conditional
L.A. Rams Receive:	Draft Choice:	Round 5, 2026			
5. Aug. 29, 2024					
Tennessee Receives:	Draft Choice:	Round 7, 2026			
L.A. Chargers Receive:	Player:	DB Elijah Molden			
6. Oct. 24, 2024					
Tennessee Receives:	Draft Choice:	Round 5, 2025			Conditional
Kansas City Receives:	Player:	WR DeAndre Hop	okins		
7. Oct. 24, 2024					
Tennessee Receives:	Player: Draft Choice:	Jerome Baker Round 4, 2025			
Seattle Receives:	Player:	LB Ernest Jones	IV		
			2023	TRADES	

2023 TRADES

Trade Date/Teams	Compensation		Overal	I Player Selected	Note			
1. April 28, 2023 (Draft Day Trade)								
Tennessee Receives:	Draft Choice: Draft Choice:	Round 2, 2023 Round 3, 2023	#33 #81	QB Will Levis RB Tyjae Spears	Pick originally from Houston Pick originally from Detroit			
Arizona Receives:	Draft Choice: Draft Choice: Draft Choice:	Round 2, 2023 Round 3, 2023 Round 3, 2024	#41 #72 #71	OLB B.J. Ojulari DB Garrett Williams G Isaiah Adams				
2. Aug. 29, 2023								
Tennessee Receives:	Player:	K Nick Folk						
New England Receives:	Draft Choice:	Round 7, 2025						
3. Oct. 23, 2023								
Tennessee Receives:	Player: Draft Choice: Draft Choice:	S Terrell Edmund Round 5, 2024 Round 6, 2024	ds #146 #182	CB Jarvis Brownlee Jr. WR Jha'Quan Jackson	Pick originally from Minnesota Tennessee's original pick reacquired			
Philadelphia Receives:	Player:	S Kevin Byard						

2022 TRADES

Trade Date/Teams	Compensation		Overall	Player Selected	Note		
1. March 23, 2022							
Tennessee Receives:	Player:	WR Robert Wood	s				
L.A. Rams Receive:	Draft Choice:	Round 6, 2023	#189	OLB Ochaun Mathis			
2. April 28, 2022 (Draft Da	ay Trade)						
Tennessee Receives:	Draft Choice: Draft Choice:	Round 1, 2022 Round 3, 2022	#18 #101	WR Treylon Burks (TE Jeremy Ruckert)	Pick originally from New Orleans Pick originally a New Orleans compensatory selection; traded to NY Jets		
Philadelphia Receives:	Player:	WR A.J. Brown					
3. April 28, 2022 (Draft Day Trade)							
Tennessee Receives:	Draft Choice: Draft Choice:	Round 2, 2022 Round 3, 2022	#35 #69	CB Roger McCreary OL Nicholas Petit-Frere			





		TITANS TR	ADE H	ISTORY SINCE 19	197
	Draft Choice:	Round 5, 2022	#163	WR Kyle Philips	Pick originally from Pittsburgh
N.Y. Jets Receive:	Draft Choice:	Round 1, 2022	#26	OLB Jermaine Johnson	Tiok originally from Fittoburgh
	Draft Choice:	Round 3, 2022	#101	TE Jeremy Ruckert	Pick originally a New Orleans compensatory selection
4. April 29, 2022 (Draft D	Day Trade)				
Tennessee Receives:	Draft Choice:	Round 3, 2022	#86	QB Malik Willis	
Las Vegas Receives:	Draft Choice: Draft Choice:	Round 3, 2022 Round 5, 2022	#90 #169	G Dylan Parham (RB Ty Chandler)	Pick traded to Minnesota
5. Aug. 17, 2022					
Tennessee Receives:	Player:	S Tyree Gillespie			
Las Vegas Receives:	Draft Choice:	Round 7, 2024			Trade conditions not met
6. Aug. 24, 2022	D.	DD II A II			
Tennessee Receives:	Player:	DB Ugo Amadi	110.40	I.B. Ianna Melliana	
Dhiladalahia Dagaiyaa	Draft Choice:	Round 7, 2024	#242	LB James Williams	Diek recognized by Tennesses on Oct. 22, 2022
Philadelphia Receives:	Draft Choice:	Round 6, 2024	#182	(WR Jha'Quan Jackson)	Pick reacquired by Tennessee on Oct. 23, 2023
7. Aug. 29, 2022	D	01.5			
Tennessee Receives:	Player:	OL Dennis Daley		(T.T Ol	B: 1 () 1 () B (() () () () () () () ()
Carolina Receives:	Draft Choice: Draft Choice:	Round 7, 2024 Round 5, 2024	#221 #142	(T Travis Clayton) (WR Anthony Gould)	Pick traded to Buffalo through Kansas City Pick traded to Indianapolis
Carolina recorrec.	Brait Gridies.	1104114 0, 2021		, ,	Tok dada to malanapolio
			<u>2021</u>	<u>TRADES</u>	
Trade Date/Teams 1. March 17, 2021	Compensation		Overall	Player Selected	Note
Tennessee Receives:	Draft Choice:	Round 7, 2021	#232	(DT Phil Hoskins)	Pick originally from Atlanta; traded to Carolina
Miami Receives:	Player:	T Isaiah Wilson	#232	(DTTTIIITIOSKITS)	Tick originally from Atlanta, traded to Carolina
Marii Neceives.	Draft Choice:	Round 7, 2022	#247	QB Skylar Thompson	
2. April 30, 2021 (Draft D	Day Trade)				
Tennessee Receives:	Draft Choice:	Round 3, 2021	#92	ILB Monty Rice	
	Draft Choice:	Round 4, 2021	#135	OLB Rashad Weaver	
Green Bay Receives:	Draft Choice:	Round 3, 2021	#85	WR Amari Rodgers	
3. May 1, 2021 (Draft Da	v Trade)				
Tennessee Receives:	Draft Choice:	Round 4, 2021	#109	WR Dez Fitzpatrick	Pick originally from Houston
Carolina Receives:	Draft Choice:	Round 4, 2021	#126	RB Chuba Hubbard	3 ,
	Draft Choice:	Round 5, 2021	#166	DB Keith Taylor	
	Draft Choice:	Round 7, 2021	#232	DT Phil Hoskins	Pick originally from Atlanta through Miami
4. June 6, 2021					
Tennessee Receives:	Player:	WR Julio Jones			
	Draft Choice:	Round 6, 2023	#186	OL Jaelyn Duncan	
Atlanta Receives:	Draft Choice:	Round 2, 2022	#58	LB Troy Andersen	
	Draft Choice:	Round 4, 2023	#110	(DT Adetomiwa Adebawore) Pick traded to Indianapolis
			<u>2020</u>	<u>TRADES</u>	
Trade Date/Teams	Compensation		Overall	Player Selected	Note
1. March 19, 2020	Droft Obsis	Daux - 1 7 0000	#007	(CD Thelessins Konne)	Diek eriginally from New Frederick to de de 16 16 17
Tennessee Receives: Denver Receives:	Draft Choice:	Round 7, 2020	#237	(CB Thakarius Keyes)	Pick originally from New England; traded to Kansas City
	Player:	DT Jurrell Casey			
2. April 25, 2020 (Draft I			## · =		
Tennessee Receives: Kansas City Receives:	Draft Choice: Draft Choice:	Round 6, 2021 Round 7, 2020	#215 #237	S Brady Breeze CB Thakarius Keyes	Pick originally from New England through Denver
,	2.2 0.10100.		01		Signissi, i.e.i. Hon England anough Dollvoi
3. Oct. 14, 2020	D	D 10 000:	1146=	(I D AI' AI'	B: 1.1 1.1 1.4 0.
Tennessee Receives:	Draft Choice:	Round 6, 2021	#185	(LB Nick Niemann)	Pick traded to L.A. Chargers
Jacksonville Receives:	Draft Choice: Player:	Round 7, 2021 OLB Kamalei Co	#249 rea	(WR Ben Skowronek)	Pick traded to L.A. Rams
4. Nov. 2, 2020					
Tennessee Receives:	Player:	CB Desmond Kin	a II		
L.A. Chargers Receive:	Draft Choice:	Round 6, 2021	#185	LB Nick Niemann	Pick originally from Jacksonville





2019 TRADES

			<u> </u>	TIGABLO	
Trade Date/Teams	Compensation		Overall	Player Selected	Note
1. March 15, 2019				•	
Tennessee Receives:	Player:	QB Ryan Tannel	hill		
	Draft Choice:	Round 6, 2019	#188	LB David Long Jr.	
Miami Receives:	Draft Choice:	Round 7, 2019	#233	RB Chandler Cox	
	Draft Choice:	Round 4, 2020	#135	(G Kevin Dotson)	Pick traded to Pittsburgh
2. April 27, 2019 (Draft	Day Trade)				
Tennessee Receives:	Draft Choice:	Round 4, 2019	#116	DB Amani Hooker	Pick originally from Miami through New Orleans
	Draft Choice:	Round 5, 2019	#168	OLB D'Andre Walker	Pick originally from New Orleans
N.Y. Jets Receive:	Draft Choice:	Round 4, 2019	#121	TE Trevon Wesco	
	Draft Choice:	Round 5, 2019	#157	LB Blake Cashman	
3. August 29, 2019					
Tennessee Receives:	Player:	OLB Reggie Gill	pert		
Green Bay Receives:	Draft Choice:	Round 6, 2020	#208	C Jake Hanson	
4. August 31, 2019					
Tennessee Receives:	Draft Choice:	Round 7, 2020	#224	QB Cole McDonald	
Cleveland Receives:	Player:	WR Taywan Tay	lor		
			<u>2018</u>	<u>TRADES</u>	
Trade Date/Teams	Compensation		Overall	Player Selected	Note
1. April 26, 2018 (Draft	Day Trade)			-	
Tennessee Receives:	Draft Choice:	Round 1, 2018	#22	LB Rashaan Evans	Pick originally from Kansas City through Buffalo
	Draft Choice:	Round 6, 2018	#215	(C Bradley Bozeman)	Pick traded back to Baltimore
Baltimore Receives:	Draft Choice:	Round 1, 2018	#25	TE Hayden Hurst	
	Draft Choice:	Round 4, 2018	#125	(DB Avonte Maddox)	Pick traded to Philadelphia
2. April 27, 2018 (Draft	Day Trade)				
Tennessee Receives:	Draft Choice:	Round 2, 2018	#41	OLB Harold Landry III	
Dakland Receives:	Draft Choice:	Round 2, 2018	#57	DT P.J. Hall	
	Draft Choice:	Round 3, 2018	#89	(T Joseph Noteboom)	Pick traded to L.A. Rams

3. April 28, 2018 (Draft Day Trade)Tennessee Receives: Draft Choice:

Draft Choice:

Draft Choice:

Baltimore Receives:

4. August 28, 2018					
Tennessee Receives:	Player:			LB Kamalei Correa	
Baltimore Receives:	Draft Choice:	Round 6, 2019	#191	(DB Marcus Epps)	Pick traded to Minnesota

#152

#162

#215

Round 5, 2018

Round 5, 2018

Round 6, 2018

2017 TRADES

DB Dane Cruikshank

WR Jordan Lasley

C Bradley Bozeman

Pick originally from Baltimore

Trade Date/Teams	Compensation		Overal	Player Selected	Note		
1. April 28, 2017 (Draft D	ay Trade)			-			
Tennessee Receives:	Draft Choice: Draft Choice:	Round 3, 2017 Round 6, 2017	#72 #200	WR Taywan Taylor (T Adam Bisnowaty)	Pick originally from Carolina Pick traded to N.Y. Giants; originally from Indianapolis		
New England Receives:	Draft Choice: Draft Choice:	Round 3, 2017 Round 4, 2017	#83 #124	DE Derek Rivers (LB Jalen Reeves-Maybin)Pick traded to Detroit			
2. April 29, 2017 (Draft D	ay Trade)						
Tennessee Receives:	Draft Choice:	Round 5, 2017	#155	LB Jayon Brown			
Philadelphia Receives:	Draft Choice: Draft Choice:	Round 5, 2017 Round 6, 2017	#164 #214	(G Isaac Asiata) DT Elijah Qualls	Pick traded to Miami Pick originally from Atlanta		
3. April 29, 2017 (Draft D	ay Trade)						
Tennessee Receives:	Draft Choice: Draft Choice:	Round 6, 2017 Round 7, 2017	#207 #241	(DB Brandon Wilson) RB Khalfani Muhammad	Pick traded to Cincinnati		
N.Y. Giants Receive:	Draft Choice:	Round 6, 2017	#200	T Adam Bisnowaty	Pick originally from Indianapolis through New England		





		TITANS TR	ADE H	ISTORY SINCE 19	97
4. April 29, 2017 (Draft Da	v Trade)				
Tennessee Receives:	Draft Choice:	Round 6, 2017	#217	OL Corey Levin	Compensatory pick
	Draft Choice:	Round 7, 2017	#227	OLB Josh Carraway	
Cincinnati Receives:	Draft Choice:	Round 6, 2017	#207	DB Brandon Wilson	Pick originally from N.Y. Giants
5. Sept. 1, 2017					
	Player:	DE David King			
Kansas City Receives:	Draft Choice:	Round 7, 2018	#243	(DB Keion Crossen)	Conditional draft choice; traded to New England
			<u>2016</u>	TRADES	
Trade Date/Teams	Compensation		Overall	Player Selected	Note
I. March 9, 2016					
Tennessee Receives:	Player:	RB DeMarco Mu	rray		
	Draft Choice:	Round 4, 2016	#113	(LB Nick Kwiatkoski)	Pick traded from Tennessee to Los Angeles to Chicago
Philadelphia Receives:	Draft Choice:	Round 4, 2016	#100	(QB Connor Cook)	Pick traded from Philadelphia to Cleveland to
				(42 23)	Oakland
2. April 14, 2016					
Tennessee Receives:	Draft Choice:	Round 1, 2016	#15	(WR Corey Coleman)	Pick traded from Tennessee to Cleveland
	Draft Choice:	Round 2, 2016	#43	DL Austin Johnson	Pick originally from Philadelphia
	Draft Choice:	Round 2, 2016	#45	RB Derrick Henry	District of from T
	Draft Choice:	Round 3, 2016	#76 ''5	(T Shon Coleman)	Pick traded from Tennessee to Cleveland
	Draft Choice:	Round 1, 2017	#5	WR Corey Davis	0
A B	Draft Choice:	Round 3, 2017	#100	TE Jonnu Smith	Compensatory pick
A. Rams Receive:	Draft Choice:	Round 1, 2016	#1	QB Jared Goff	
	Draft Choice:	Round 4, 2016	#113	(LB Nick Kwiatkoski)	Pick originally from Philadelphia; traded from Lo
	Draft Choice:	Round 6, 2016	#177	TE Temarrick Hemingway	Angeles to Chicago
	Diait Choice.	Round 0, 2010	#177	TE Temamor Hemmigway	
. April 28, 2016 (Draft Da					
ennessee Receives:	Draft Choice:	Round 1, 2016	#8	T Jack Conklin	Pick originally from Miami through Philadelphia
	Draft Choice:	Round 6, 2016	#176	(RB Andy Janovich)	Pick traded from Tennessee to Denver
Cleveland Receives:	Draft Choice:	Round 1, 2016	#170	WR Corey Coleman	Pick originally from Los Angeles
Sieveland Neceives.	Draft Choice:	Round 3, 2016	#15 #76	T Shon Coleman	Pick originally from Los Angeles
	Draft Choice:	Round 2, 2017	#52	QB DeShone Kizer	Tiok originally from 2007 angoles
4. April 30, 2016 (Draft Da	y Trade)				
Tennessee Receives:	Draft Choice:	Round 5, 2016	#157	CB LeShaun Sims	Pick originally from N.Y. Jets
	Draft Choice:	Round 7, 2016	#253	CB Kalan Reed	
Denver Receives:	Draft Choice:	Round 6, 2016	#176	RB Andy Janovich	Pick originally from Cleveland
	Draft Choice:	Round 6, 2017	#203	RB De'Angelo Henderson	
5. Aug. 16, 2016					
Tennessee Receives:	Player:	G/T Dennis Kelly			
Philadelphia Receives:	Player:	WR Dorial Green		n	
			2015	TRADES	
Trade Date/Teams	Compensation		Overall	Player Selected	Note
I. May 1, 2015 (Draft Day		Daying C 0045	#40	MD David One and David	_
Tennessee Receives:	Draft Choice:	Round 2, 2015	#40	WR Dorial Green-Beckhar	II .
	Draft Choice:	Round 4, 2015	#108	FB Jalston Fowler	Diek eriginally from Derver
New York Giants Receive:	Draft Choice:	Round 7, 2015 Round 2, 2015	#245 #33	WR Tre McBride S Landon Collins	Pick originally from Denver
NOW TOIR GIAIRS RECEIVE.	Dian Olloice.	100110 Z, Z013	πυυ	C Landon Comins	
2. Sept. 4, 2015	5 6 6: :		11.75	001 (; -	
	Draft Choice: Draft Choice:	Round 6, 2016	#193 #214	G Sebastian Tretola	Dick traded to Philadelphia
Tennessee Receives:	THAIL FUOICE.	Round 6, 2017	#214	(DT Elijah Qualls)	Pick traded to Philadelphia
		(ADDV LEVIITE			
	Player:	G Andy Levitre			
Atlanta Receives: 3. Sept. 6, 2015	Player:	•			
Atlanta Receives: 3. Sept. 6, 2015 Tennessee Receives:	Player:	RB Terrance Wes			
Tennessee Receives: Atlanta Receives: 3. Sept. 6, 2015 Tennessee Receives: Cleveland Receives:	Player:	•		(none)	Conditions not met for Cleveland to receive pick
Atlanta Receives: 3. Sept. 6, 2015 Tennessee Receives:	Player:	RB Terrance Wes	Pick	,	Conditions not met for Cleveland to receive pick
Atlanta Receives: 3. Sept. 6, 2015 Fennessee Receives:	Player:	RB Terrance Wes	Pick	(none) TRADES	Conditions not met for Cleveland to receive pick





		TITANS TR	ADE	HISTORY SINCE 19	997
1. May 9, 2014 (Draft Day	/ Trade)				
Tennessee Receives:	Draft Choice:	Round 2, 2014	#54	RB Bishop Sankey	
	Draft Choice:	Round 4, 2014	#122	DB Marqueston Huff	
Philadelphia Receives:	Draft Choice:	Round 2, 2014	#42	WR Jordan Matthews	
2. May 10, 2014 (Draft Da	ay Trade)				
Tennessee Receives:	Draft Choice:	Round 6, 2014	#178	QB Zach Mettenberger	
Washington Receives:	Draft Choice:	Round 6, 2014	#186	RB Lache Seastrunk	
	Draft Choice:	Round 7, 2014	#228	K Zach Hocker	
3. Aug. 30, 2014	Don't Ob all a	0	D: .I.	(m. m. m.)	Out difference of the Africa Transport of Association with
Tennessee Receives: Dallas Receives:	Draft Choice: Player:	Conditional 2015 DE Lavar Edward		(none)	Conditions not met for Tennessee to receive pick
	,				
4. Oct. 22, 2014 Tennessee Receives:	Draft Choice:	Round 6, 2015	#208	C Andy Gallik	
New England Receives:	Player:	LB Akeem Ayers	#200	C Alluy Gallik	
	Draft Choice:	Round 7, 2015	#219	(ILB Hayes Pullard)	Pick traded to Cleveland
			2013	TRADES	
Trade Date/Teams	Compensation		Overa	II Player Selected	Note
1. April 26, 2013 (Draft D	ay Trade)			-	
Tennessee Receives:	Draft Choice:	Round 2, 2013	#34	WR Justin Hunter	
San Francisco Receives:	Draft Choice: Draft Choice:	Round 2, 2013 Round 7, 2013	#40 #216	DE Cornellius Carradine (WR Charles Johnson)	Pick by Green Bay after trade from San Francisco
	Draft Choice:	Round 3, 2014	#210 #77	LB Chris Borland	Tick by Green bay after trade from San Francisco
		-, -			
			<u>2012</u>	! TRADES	
Trade Date/Teams	Compensation		Overa	II Player Selected	Note
1. April 28, 2012 (Draft D Tennessee Receives	ay Irade) Draft Choice:	Round 5, 2012	#145	TE Taylor Thompson	
Miami Receives:	Draft Choice:	Round 5, 2012 Round 5, 2012	#145 #155	TE Taylor Thompson LB Josh Kaddu	
	Draft Choice:	Round 7, 2012	#227	WR Rishard Matthews	
2. April 28, 2012 (Draft D	av Trade)				
Tennessee Receives:	Draft Choice:	Round 7, 2012	#211	DE Scott Solomon	
Minnesota Receives:	Draft Choice:	Round 6, 2013	#176	(T David Quessenberry)	Pick by Houston after trade from MIN to AZ to OAK to HOU
			<u>2011</u>	TRADES	
Trade Date/Teams	Compensation		Overa	II Player Selected	Note
1. Sept. 3, 2011	Diaman	ED Order Johnson			
Tennessee Receives: Green Bay Receives:	Player: Draft Choice:	FB Quinn Johnso Conditional 2012		(none)	Conditions not met for Green Bay to receive pick
			<u>2010</u>	TRADES	
Tue de Dete/Teene	Commonantian		0	II. Diawan Calastad	Note
Trade Date/Teams 1. April 24, 2010 (Draft D	Compensation		Overa	II Player Selected	Note
Tennessee Receives:	Draft Choice:	Round 4, 2010	#104	CB Alterraun Verner	
	Draft Choice:	Round 6, 2010	#176	QB Rusty Smith	
Seattle Receives:	Draft Choice:	Round 4, 2010	#111	DB Walter Thurmond	
	Draft Choice:	Round 6, 2010 RB LenDale Whit	#185	TE Anthony McCoy	
	Player: Player:	DT Kevin Vickers			
			<u>2009</u>	TRADES	
Trade Date/Teams	Compensation		Overs	II Player Selected	Note
1. April 26, 2009 (Draft D			Overa	layer Jelecteu	11010
Tennessee Receives:	Draft Choice:	Round 3, 2009	#89	TE Jared Cook	
New England Receives:	Draft Choice:	Round 2, 2010	#47	(LB Daryl Washington)	Pick later traded to Arizona





2008 TRADES

Trade Date/Teams	Compensation		Overal	I Player Selected	Note
1. April 26, 2008 (Draft I					
Tennessee Receives:	Draft Choice:	Round 4, 2008	#126	WR Lavelle Hawkins	
Dallas Receives:	Player:	CB Pacman Jone	es		
	Draft Choice:	Round 5, 2009	#166	DB Michael Hamlin	
2. April 27, 2008 (Draft I	Day)				
Tennessee Receives:	Draft Choice:	Round 4, 2008	#103	DE William Hayes	Pick originally from Atlanta
Washington Receives:	Draft Choices:	Round 4, 2008	#124	CB Justin Tryon	
Ç	Draft Choice:	Round 5, 2008	#157	(G Roy Schuening)	Pick later traded to St. Louis
			2007	TRADES	
Trade Date/Teams	Compensation		Overal	I Player Selected	Note
1. Sept. 11, 2007	Compensation		Overan	r rayer ociooted	Note
Tennessee Receives:	Player:	DE Bryce Fisher			
Seattle Receives:	Draft Choice:	Round 6, 2008	#189	LS Tyler Schmitt	
			<u>2006</u>	TRADES	
Trade Date/Teams	Compensation		Overal	I Player Selected	Note
1. April 29, 2006 (Draft I					
Tennessee Receives:	Draft Choice:	Round 2, 2006	#45	RB LenDale White	
	Draft Choice:	Round 4, 2006	#116	LB Stephen Tulloch	
Philadelphia Receives:	Draft Choice:	Round 2, 2006	#39	T Winston Justice	
2. April 30, 2006 (Draft I	Day)				
Tennessee Receives:	Draft Choice:	Round 6, 2007	#206	CB Ryan Smith	
Indianapolis Receives:	Draft Choice:	Round 7, 2006	#238	CB T.J. Rushing	Pick originally obtained from Ind. for Rocky Calmu
3. June 9, 2006					
Tennessee Receives: Baltimore Receives:	Draft Choice: Player:	Round 4, 2007 QB Steve McNai	#128 r	WR Chris Davis	
4 Camt 20 2006					
4. Sept. 20, 2006 Tennessee Receives:	Draft Choice:	Round 6, 2007	#204	DE Jacob Ford	
San Diego Receives:	Player:	QB Billy Volek	#204	DE Jacob I old	
			<u>2005</u>	TRADES	
Trade Date/Teams	Compensation		Overal	I Player Selected	Note
1. April 6, 2005	Compensation		Overan	i i idyer ociooted	Note
Tennessee Receives: Kansas City Receives:	Draft Choice: Player:	Round 5, 2005 DE Carlos Hall	#150	T Daniel Loper	
2. April 23, 2005 (Draft I	Day)				
Tennessee Receives:	Draft Choice:	Round 2, 2005	#41	T Michael Roos	
Termossee receives.	Draft Choice:	Round 4, 2005	#113	T David Stewart	
Detroit Receives:	Draft Choice:	Round 2, 2005	#37	DE Shaun Cody	
3. July 19, 2005					
Tennessee Receives:	Player:	RB Travis Henry			
Buffalo Receives:	Draft Choice:	Round 3, 2006	#70	CB Ashton Youboty	
4. Sept. 3, 2005					
Tennessee Receives:	Draft Choice:	Round 7, 2006	#238	(CB T.J. Rushing)	Pick traded back to Indianapolis on April 30, 2006
Indianapolis Receives:	Player:	LB Rocky Calmu		·	, , ,
			2004	TRADES	
	_				
Trade Date/Teams 1. March 8, 2004	Compensation		Overal	I Player Selected	Note
Tennessee Receives:	Draft Choice:	Round 2, 2004 WR Justin McCa	#42	DE Travis LaBoy	



New York Jets Receive:

Player:



WR Justin McCareins

•	A! I	0.4	2004	/D	David
∠.	Aprii	44.	2 004	(Draft	Davi

Tennessee Receives:	Draft Choice:	Round 2, 2004	#40	TE Ben Troupe
	Draft Choice:	Round 3, 2004	#71	DT Randy Starks
	Draft Choice:	Round 4, 2004	#103	DE Bo Schobel
	Draft Choice:	Round 5, 2004	#138	G Jacob Bell
Houston Receives:	Draft Choice:	Round 1, 2004	#27	DE Jason Babin
	Draft Choice:	Round 5, 2004	#159	(T Sean Bubin)

2003 TRADES

Pick later traded to Jacksonville

Trade Date/Teams	Compensation		Overa	II Player Selected	Note
1. April 27, 2003 (Draft D	ay)			·	
Tennessee Receives:	Draft Choice:	Round 5, 2003	#154	S Donnie Nickey	Pick originally from Houston
	Draft Choice:	Round 7, 2003	#225	T Todd Williams	Pick originally from St. Louis
New England Receives:	Draft Choice:	Round 5, 2003	#164	C Dan Koppen	
9	Draft Choice:	Round 6, 2003	#201	QB Kliff Kingsbury	
	Draft Choice:	Round 7, 2003	#243	DT Ethan Kelley	
		,		,	

2002 TRADES

Trade Date/Teams	Compensation		Overa	II Player Selected	Note
1. April 20, 2002 (Draft D	Day)			-	
Tennessee Receives:	Draft Choice:	Round 1, 2002	#15	DT Albert Haynesworth	
	Draft Choice:	Round 4, 2002	#115	CB Tony Beckham	
N.Y. Giants Receive:	Draft Choice:	Round 1, 2002	#14	TE Jeremy Shockey	

2001 TRADES

Trade Date/Teams	Compensation		Overall	Player Selected	Note
1. April 4, 2001				_	
Tennessee Receives:	Player:	DE Kevin Carter			
St. Louis Receives:	Draft Choice:	Round 1, 2001	#29	DT Ryan Pickett	
				-	
2. Sept. 2, 2001					
Tennessee Receives:	Draft Choice:	Round 7, 2002	#240	DE Carlos Hall	
Green Bay Receives:	Player:	DT Rod Walker			
3. Sept. 2, 2001					
Tennessee Receives:	Draft Choice	Conditional Future	e Pick	(none)	Conditions not met for Tennessee to receive pick
Carolina Receives:	Player:	S Perry Phenix			

2000 TRADES

Trade Date/Teams	Compensation		Overa	II Player Selected	Note
1. April 15, 2000 (Draft I	Day)			-	
Tennessee Receives:	Draft Choice:	Round 3, 2000	#68	TE Erron Kinney	
	Draft Choice:	Round 5, 2000	#135	S Aric Morris	
Philadelphia Receives:	Draft Choice:	Round 2, 2000	#61	G Bobby Williams	
2. Aug. 27, 2000					
Tennessee Receives:	Player:	C Gennaro DiNa	apoli		
Oakland Receives:	Draft Choice:	Round 7, 2001	#229	WR Ken-Yon Rambo	

1999 TRADES

Trade Date/Teams	Compensation		Overa	II Player Selected	Note
1. April 17, 1999 (Draft D	Day)				
Tennessee Receives:	Draft Choice:	Round 2, 1999	#52	DT John Thornton	
	Draft Choice:	Round 4, 1999	#117	CB Donald Mitchell	
New England Receives:	Draft Choice:	Round 2, 1999	#46	RB Kevin Faulk	





VETERAN FREE AGENCY HISTORY

Free Agents Signed (12)

S Jamal Adams (Seattle)

CB Chidobe Awuzie (Cincinnati)

WR Tyler Boyd (Cincinnati)

OL Saahdiq Charles (Washington)

T Geron Christian Sr. (Cleveland)

C Lloyd Cushenberry III (Denver)

S Quandre Diggs (Seattle)

DL Sebastian Joseph-Day (San Francisco)

LB Kenneth Murray Jr. (L.A. Chargers)

RB Tony Pollard (Dallas)

WR Calvin Ridley (Jacksonville)

QB Mason Rudolph (Pittsburgh)

TE Nick Vannett (L.A. Chargers)

Free Agents Lost (12)

LB Azeez Al-Shaair (Houston)

DL Denico Autry (Houston)

C Aaron Brewer (Miami)

S Terrell Edmunds (Jacksonville)

CB Kristian Fulton (L.A. Chargers) OLB Trevis Gipson (Jacksonville)

RB Derrick Henry (Baltimore)

T Chris Hubbard (San Francisco)

WR Chris Moore (Arizona)

CB Sean Murphy-Bunting (Arizona)

OL Calvin Throckmorton (Denver)

S K'Von Wallace (Seattle)

Free Agents Signed (11)

ILB Azeez Al-Shaair (San Francisco)

OL Daniel Brunskill (San Francisco)

OL Andre Dillard (Philadelphia)

LB Luke Gifford (Dallas)

WR DeAndre Hopkins (Arizona)

DT Jaleel Johnson (Atlanta)

OLB Arden Key (Jacksonville)

WR Chris Moore (Houston)

CB Sean Murphy-Bunting (Tampa Bay)

LB Ben Niemann (Arizona)

TE Trevon Wesco (Chicago)

Free Agents Lost (13)

OLB Tarell Basham (Cincinnati)

T Le'Raven Clark (Pittsburgh)

ILB Dylan Cole (Chicago)

WR Chris Conley (San Francisco)

T Dennis Daley (Arizona)

G Nate Davis (Chicago)

QB Joshua Dobbs (Cleveland)

DE Mario Edwards Jr. (Seattle)

TE Austin Hooper (Las Vegas)

DB Lonnie Johnson Jr. (New Orleans)

ILB David Long Jr. (Miami)

DT Kevin Strong (Arizona)

DE DeMarcus Walker (Chicago)

2022

Players Signed (7)

RB Trenton Cannon (San Francisco)

TE Austin Hooper (Cleveland)

OL Jamarco Jones (Seattle)

LB Justin Lawler (L.A. Rams)

WR Josh Malone (Green Bay)

DB A.J. Moore (Houston) DL DeMarcus Walker (Houston)

Players Lost (11)

WR Cameron Batson (Atlanta) FB Khari Blasingame (Chicago) ILB Jayon Brown (Las Vegas)

S Dane Cruikshank (Chicago)

ILB Rashaan Evans (Atlanta)

TE Anthony Firkser (Atlanta)

RB D'Onta Foreman (Carolina)

WR Marcus Johnson (San Francisco) RB Jeremy McNichols (Atlanta)

DT Kyle Peko (Las Vegas)

OL David Quessenberry (Buffalo)

Players Signed (22)

OLB Ola Adeniyi (Pittsburgh)

DL Denico Autry (Indianapolis)

LB B.J. Bello (L.A. Chargers)

WR Fred Brown (Denver)

DT Trevon Coley (N.Y. Jets)

LS Morgan Cox (Baltimore)

T Christian DiLauro (Pittsburgh) OLB Bud Dupree (Pittsburgh)

S Matthias Farley (N.Y. Jets)

DT Woodrow Hamilton IV (Carolina)

DT Bruce Hector (Carolina)

RB Brian Hill (Atlanta)

CB Jackrabbit Jenkins (New Orleans)

CB Kevin Johnson (Cleveland)

DT Abry Jones (Jacksonville)

CB Chris Jones (Minnesota)

T Kendall Lamm (Cleveland) WR Kalija Lipscomb (Green Bay)

CB Greg Mabin (Jacksonville)

LB Justin March (Dallas)

CB Kevin Peterson (Arizona)

WR Josh Reynolds (L.A. Rams)

Players Lost (12)

OLB Jadeveon Clowney (Cleveland)

WR Corey Davis (N.Y. Jets)

DE Matt Dickerson (Las Vegas)

G/C Jamil Douglas (Buffalo)

DT DaQuan Jones (Carolina) DB Joshua Kalu (N.Y. Giants)

CB Desmond King (Houston)

CB Chris Milton (N.Y. Giants)

TE MyCole Pruitt (San Francisco)

WR Kalif Raymond (Detroit)

TE Jonnu Smith (New England)

CB Tye Smith (Minnesota)

2020

Players Signed (7)

OLB Vic Beasley, Jr. (Atlanta)

DB Ibraheim Campbell (Green Bay)

DL Jack Crawford (Atlanta)

LB Nick Dzubnar (L.A. Chargers)

CB Johnathan Joseph (Houston)

RB Senorise Perry (Buffalo)

T Ty Sambrailo (Atlanta)

Players Lost (6)

T Jack Conklin (Cleveland)

WR Darius Jennings (L.A. Chargers)

DL Austin Johnson (N.Y. Giants)

QB Marcus Mariota (Las Vegas)

WR Tajaé Sharpe (Minnesota) CB LeShaun Sims (Cincinnati)

2019

Players Signed (7)

DL Frank Herron (New England)

TE Ryan Hewitt (Indianapolis)

WR Cody Hollister (New England)

WR Adam Humphries (Tampa Bay)

G Rodger Saffold (L.A. Rams) DL Brent Urban (Baltimore) OLB Cameron Wake (Miami)

Players Lost (2)

TE Luke Stocker (Atlanta)

G Quinton Spain (Buffalo)

Players Signed (10)

CB Malcolm Butler (New England)

WR Michael Campanaro (Baltimore)

LB Will Compton (Washington)

QB Blaine Gabbert (Arizona)

RB Dion Lewis (New England)

S Kendrick Lewis (Baltimore)

DL Bennie Logan (Kansas City)

G Kevin Pamphile (Tampa Bay) OL Xavier Su'a-Filo (Houston)

WR Nick Williams (Atlanta)

Players Lost (3)

DB Curtis Riley (N.Y. Giants)

QB Brandon Weeden (Houston)

LB Avery Williamson (N.Y. Jets)

2017

Players Signed (8)

LB Daren Bates (Oakland)

S Johnathan Cyprien (Jacksonville)

CB Demontre Hurst (Chicago)

OL Tim Lelito (New Orleans) CB Logan Ryan (New England)

S Brynden Trawick (Oakland)

KR/WR Eric Weems (Atlanta) NT Sylvester Williams (Denver)

Players Lost (9)

LB David Bass (Seattle)

T/G Byron Bell (Dallas) CB Valentino Blake (N.Y. Giants)

TE Anthony Fasano (Miami)

C/G Brian Schwenke (Indianapolis)

LB Sean Spence (Indianapolis)

S Daimion Stafford (Pittsburgh) G Chance Warmack (Philadelphia)

WR Kendall Wright (Chicago)

2016

Players Signed (7)

CB Brice McCain (Miami)

C Ben Jones (Houston) QB Matt Cassel (Dallas)

WR Rishard Matthews (Miami)

LB Sean Spence (Pittsburgh) CB Antwon Blake (Pittsburgh) S Rashad Johnson (Arizona)

Players Lost (5)

LB Zach Brown (Buffalo) FB Steven Johnson (Pittsburgh)

OL Joe Looney (Dallas)

DT Mike Martin (Philadelphia) CB Coty Sensabaugh (Los Angeles)

2015

Players Signed (7)

T Byron Bell (Carolina)

CB Perrish Cox (San Francisco)

WR Harry Douglas (Atlanta) TE Anthony Fasano (Kansas City)

WR Hakeem Nicks (Indianapolis)

VETERAN FREE AGENCY HISTORY

OLB Brian Orakpo (Washington) S Da'Norris Searcy (Buffalo)

Players Lost (3)

CB Brandon Ghee (Cincinnati) FB Collin Mooney (Atlanta) WR Nate Washington (Houston)

2014

Players Signed (8)

RB Dexter McCluster (Kansas City)
DL Al Woods (Pittsburgh)
QB Charlie Whitehurst (San Diego)
LB Wesley Woodyard (Denver)
T Michael Oher (Baltimore)
LB Shaun Phillips (Denver)
G/C Eric Olsen (Pittsburgh)
WR Brian Robiskie (Atlanta)

Players Lost (4)

CB Alterraun Verner (Tampa Bay) WR Damian Williams (Miami) WR Kenny Britt (St. Louis) QB Rusty Smith (N.Y. Giants)

2013

Players Signed (14)

S George Wilson (Buffalo)
LB Moise Fokou (Indianapolis)
RB Shonn Greene (N.Y. Jets)
DT Sammie Hill (Detroit)
G Andy Levitre (Buffalo)
TE Delanie Walker (San Francisco)
G/C Rob Turner (St. Louis)
QB Ryan Fitzpatrick (Buffalo)
S Bernard Pollard (Baltimore)
DE Ropati Pitoitua (Kansas City)
WR Kevin Walter (Houston)
C/G Chris Spencer (Chicago)
RB Jalen Parmele (Jacksonville)
DT Antonio Johnson (Indianapolis)

Players Lost (5)

TE Jared Cook (St. Louis) LB Zac Diles (Kansas City) G Leroy Harris (Detroit) DT Sen'Derrick Marks (Jacksonville) DE Jarius Wynn (San Diego)

2012

Players Signed (7)

G Steve Hutchinson (Minnesota)
DE Kamerion Wimbley (Oakland)
DE Leger Douzable (Jacksonville)
LB Zac Diles (Indianapolis)
G Kyle DeVan (Philadelphia)
C Jon Cooper (Minnesota)
S Aaron Francisco (Detroit)

Players Lost (6)

WR Donnie Avery (Indianapolis)
CB Cortland Finnegan (St. Louis)
S Chris Hope (Atlanta)
DE William Hayes (St. Louis)
DE Jason Jones (Seattle)
LB Barrett Ruud (Seattle)

2011

Players Signed (11)

QB Matt Hasselbeck (Seattle) DT Shaun Smith (Kansas City) TE Daniel Graham (Denver) LB Barrett Ruud (Tampa Bay)
CB Frank Walker (Minnesota)
S Jordan Babineaux (Seattle)
T Pat McQuistan (Miami)
S Anthony Smith (Green Bay)

T Adam Terry (Jacksonville) RB Kestahn Moore (Washington) WR Kevin Curtis (Kansas City)

Players Lost (4)

DE Jason Babin (Philadelphia) QB Kerry Collins (Indianapolis) LB Stephen Tulloch (Detroit) TE Bo Scaife (Cincinnati)

2010

Players Signed (6)

LB Will Witherspoon (Philadelphia)
P/K Ricky Schmitt (San Francisco)
DE Jason Babin (Philadelphia)
CB Tye Hill (Atlanta)
QB Chris Simms (Denver)
TE Sean Ryan (Washington)

Players Lost (2)

DE Kyle Vanden Bosch (Detroit) TE Alge Crumpler (New England)

2009

Players Signed (5)

CB DeMarcus Faggins (Houston) DT Jovan Haye (Tampa Bay) WR Mark Jones (Carolina) QB Patrick Ramsey (Denver) WR Nate Washington (Pittsburgh)

Players Lost (6)

CB Chris Carr (Baltimore)
DT Albert Haynesworth (Washington)
WR Brandon Jones (San Francisco)
CB Eric King (Detroit)
T Daniel Loper (Detroit)
QB Chris Simms (Denver)

2008

Players Signed (7)

TE Dwayne Blakley (Atlanta)
CB Chris Carr (RFA-Oakland)
TE Alge Crumpler (Atlanta)
DE Jevon Kearse (Philadelphia)
WR Justin McCareins (N.Y. Jets)
OT Jake Scott (Indianapolis)
LB Josh Stamer (Buffalo)

Players Lost (8)

G Jacob Bell (St. Louis) RB Chris Brown (Houston) LB Gilbert Gardner (Detroit) TE Ben Hartsock (Atlanta) DE Travis LaBoy (Arizona) DE Antwan Odom (Cincinnati) DT Randy Starks (Miami) TE Ben Troupe (Tampa Bay)

2007

Players Signed (6)

LB Ryan Fowler (RFA-Dallas) WR Justin Gage (Chicago) CB Nick Harper (Indianapolis) CB Kelly Herndon (Seattle) QB Tim Rattay (Tampa Bay) S Bryan Scott (New Orleans)

Players Lost (3)

WR Drew Bennett (St. Louis) DT Robaire Smith (Cleveland) WR Bobby Wade (Minnesota)

2006

Players Signed (4)

WR David Givens (New England) S Chris Hope (Pittsburgh) C Kevin Mawae (N.Y. Jets) LB David Thornton (Indianapolis)

Players Lost (4)

LB Rocky Boiman (Dallas)
C Justin Hartwig (Carolina)
LB Brad Kassell (N.Y. Jets)
S Tank Williams (Minnesota)

2005

Players Signed (1)

DE Kyle Vanden Bosch (Arizona)

Players Lost (4)

RB Antowain Smith (New Orleans) WR Eddie Berlin (Chicago) CB Andre Dyson (Seattle) TE Shad Meier (New Orleans)

2004

Players Signed (0)

Players Lost (2)

DE Jevon Kearse (Philadelphia) DT Robaire Smith (Houston)

2003

Players Signed (0)

Players Lost (5)

WR Kevin Dyson (Carolina) DT John Thornton (Cincinnati) CB Dainon Sidney (Buffalo) CB Donald Mitchell (Dallas) S Rich Coady (Indianapolis)

2002

Players Signed (4)

S Lance Schulters (San Francisco) FB Greg Comella (N.Y. Giants) C Jeff Smith (Jacksonville) RB Robert Holcombe (St. Louis)

Players Lost (4)

DT Jason Fisk (San Diego) DT Josh Evans (N.Y. Jets) LB Greg Favors (Indianapolis) C Kevin Long (Jacksonville)

2001

Players Signed (2)

K Joe Nedney (Carolina) CB DeRon Jenkins (San Diego)

Players Lost (2)

DE Kenny Holmes (N.Y. Giants) CB Denard Walker (Denver)

2000

Players Signed (2)

LB Randall Godfrey (Dallas)





VETERAN FREE AGENCY HISTORY

T Fred Miller (St. Louis)

Players Lost (5)

LB Joe Bowden (Dallas) LB Doug Colman (Oakland) S Anthony Dorsett (Oakland) TE Jackie Harris (Dallas) T Jon Runyan (Philadelphia)

1999

Players Signed (5)

DT Jason Fisk (Minnesota) DT Mike Jones (New England) FB Lorenzo Neal (Tampa Bay) QB Neil O'Donnell (Cincinnati) DE Mike Frederick (Jets)

Players Lost (3)

DE Anthony Cook (Washington) C Mark Stepnoksi (Dallas) DT Gary Walker (Jacksonville)

1998

Players Signed (3)

TE Jackie Harris (Tampa Bay) P Craig Hentrich (Green Bay) WR Yancey Thigpen (Pittsburgh)

Players Lost (1)

G Kevin Donnalley (Miami)

Players Signed (2)

QB Dave Krieg (Chicago) LB Lonnie Marts (Tampa Bay)

Players Lost (2)

LB Michael Barrow (Carolina) CB Cris Dishman (Washington)

1996

Players Signed (4)

WR Willie Davis (Kansas City) RB Ronnie Harmon (San Diego) S Rafael Robinson (Seattle) P Reggie Roby (Tampa Bay)

Players Lost (1)

LB Eddie Robinson (Jacksonville)

Players Signed (5)

QB Chris Chandler (Rams) KR Mel Gray (Detroit) C Mark Stepnoski (Dallas)

T Irv Eatman (Atlanta) WR Derek Russell (Denver)

Players Lost (5)

LB Lamar Lathon (Carolina) S Bo Orlando (San Diego) DE Tim Roberts (New England) G Bill Schultz (Denver) RB Lorenzo White (Cleveland)

1994

Players Signed (5)

TE Pat Carter (Rams) P Rich Camarillo (Arizona) QB Sean Salisbury (Minnesota) DE Kenny Davidson (Pittsburgh) RB Todd McNair (Kansas City)

Players Lost (3)

DE William Fuller (Philadelphia) DE Sean Jones (Green Bay) P Greg Montgomery (Detroit)

Players Signed (2)

WR Willie Drewrey (Tampa Bay) LB Robert Lyles (Atlanta)

Players Lost (3)

LB Rick Graf (Washington) CB Jerry Gray (Tampa Bay) T Don Maggs (Denver)

1992

Plan B

Players Signed (3)

CB Jerry Gray (Los Angeles) WR Jeff Query (Green Bay) RB Spencer Tillman (San Francisco)

Players Lost (4)

LB Eric Fairs (Buffalo) WR Drew Hill (Atlanta) WR Alex Johnson (New England) WR Tony Jones (Atlanta)

1991

Plan B

Players Signed (7)

DE Robert Banks (Cleveland) S Eric Bergeson (Atlanta) LB Rick Graf (Miami) S John Hagy (Buffalo) WR Richard Johnson (Detroit) WR Cedric Jones (New England) RB Kerry Porter (Denver)

Players Lost (4)

CB Steve Brown (San Francisco) RB Victor Jones (New England) S Brett Tucker (Buffalo) K Tony Zendejas (Los Angeles)

1990

Plan B

Players Signed (8)

S David Arnold (Pittsburgh) WR Bernard Ford (Dallas) WR Carl Harry (Washington) DE Ezra Johnson (Indianapolis) S Terry Kinard (Giants) S Leander Knight (Jets) WR Geral McNeil (Cleveland) G Tommy Robinson (Atlanta)

Players Lost (7)

S Jeff Donaldson (Chiefs) S Tracey Eaton (Arizona) FB Tracy Johnson (Atlanta) TE Bob Mrosko (Giants) DE Anthony Spears (Dallas) TE Chris Verhulst (Denver) C/G George Yarno (Green Bay)

1989

Plan B

Players Signed (7)

FB Carl Byrum (Buffalo) DE Mark Garalczyk (Jets) WR Kenny Jackson (Philadelphia) TE Calvin Magee (Tampa Bay) LB Matt Monger (Jets) DE/TE Colin Scotts (Árizona) C/G George Yarno (Atlanta)

Players Lost (13)

DE Robert Banks (Cleveland) S Keith Bostic (Indianapolis) LB Toby Caston (Detroit) LB Kurt Crain (Green Bay) T John Davis (Buffalo) WR Willie Drewrey (Tampa Bay) LB Mark Dusbabek (Minnesota) QB Brent Pease (Miami) RB Spencer Tillman (San Francisco) T David Viaene (New England) FB Ray Wallace (Pittsburgh) T Doug Williams (Seattle) TE Jamie Williams (San Francisco)





ALL-TIME COACHES ROSTER

Anderson, Colt	2024
Andrus, Bart	-99 2008
April, Bobby	2016
# Armstrong, Neill	1062 63
Aukerman, Craig	2017-23
Baggett, Charlie	1003 04
Baugh, Sammy	1072
Beatty, Bruce	
Beightol, Larry	1995
Bell, Brian 1986-8 Bettis, Tom 1986-8 # Biles, Ed 1974-8	. 2018-24
Bettis, Iom	37, '93-94
# Biles, Ed 1974-8	30, '81-83
Blackburn, Chase	2022
Blaney, Brandon	. 2016-17
Bloom, Ben	2024
Boghosian, Sam	. 1974-75
Booker, Scott	. 2018-23
Bostad, Bob	. 2014-15
Bourgeois, Andy	. 1973-83
# Bowen, Shane	. 2018-23
Bratkowski, Bob	2016
Breaux, Don	1972
Browder, Trevor	2024
Brown, Greg	. 1997-98
Brown, Steve	2012-15
Bugel, Joe	1977-80
Burke, Matt	2006-08
Bush, Frank1992-94, 2011	-12 2024
Butler, Kylan	2022-24
Byner, Earnest	20022-24
Callahan, Bill	2024
\$ Callahan, Brian	2024
Collabor Dov	1001 02
Callahan, RayCampbell, Hugh	1001-02
Campbell, Hugh	. 1904-00
Carpenter, Lew	. 1973-74
Carter, Keith	. 2018-22
Carter, Perry	2024
# Cecil, Chuck	. 2001-10
Childress, Joe	. 1966-70
Cioffi, Louie	. 2014-15
* Chow, Norm	. 2005-07
Cohen, Scott	2024
Conkright, W.F. "Red"	. 1963-64
Coombs, Kerry	. 2018-19
* Coury, Dick	. 1994-96
Croom. Sylvester	. 2013-17
Crow, Ryan Cunningham, Gunther	. 2018-23
Cunningham, Gunther	. 2001-03
* Dalton, O. Kay	. 1983-84
Devlin, John	. 1984-85
Devore, Hugh	. 1966-70
Dews, Tony	
Dickson George	1971
Donatell, Steve	2024
* Downing, Todd	2019-22
Dry, F.A	. 1966-70
Durden, Earnel	1973
Eason, Nick	
# Eddy, Jim	
Edwards, Matt	. 2018-21
Ettinger, John	1964
* Faragalli, Joe	1985
#\$ Fisher, Jeff	1994-10
Frazier, Erik	2021-22
Fuchs, Scott	
Fuller, Curtis	
Gaines, Gene	
Galat, Joe	1004-00
Galbraith, Marty	2005 10
Gambold Rob	1079 99
Gambold, Bob	2012 12
Gannon, Jonathan	2012-13
Gee, Mondray	1007.00
Gilbert, O'Neill	. 1997-99
* Gilbride, Kevin	. 1989-94
Gillman, Śid	19/3-/4
# Glanville, Jerry	1984-89
Graves, Fred	. 2007-10
# Gray, Jerry1997-00	
Grimm, Russ	
Hamilton, Justin	2023
Hardegree, Bo	2024
Harris, Chris	. 2023-24
Haslett, Jim	. 2020-21

Hauck, Tim	2009-10
* Heimerdinger, Mike 2000-0	4. '08-10
Helton, Kim	1987-89
Henley, Chandler	2018-20
Henning, Dan	1072
Henshaw, George	05, 2013
* Hill, King	19/1-80
Hoffman, Steve	2013-17
* Holz, Nick	2024
Houghtaling, Jason	2021-23
Houston, Ken	1982-85
# Horton, Ray	2014-15
Huff, Gary	1086
Hughes Ed	1071
Hughes, Ed	1062.62
ivy, Frank_Pop	1902-03
Jackson, Frisman	2017
Jackson, Milt	1986-88
Jackson, Steve	17, 2024
James. Ned	2002-05
* Jamieson, Dick	1986-87
Jefferson, Shawn	2013-15
Johnson, Craig	2010-10
Johnson, Graig	2000-10
Jones, June	1987-88
Jones, Matt	2023-24
Jones, Tom	
Jones, Ronnie	1993
Jordan, Randy	2024
Kaczor, Nate	2012-15
Kanavy, Tom	2017-18
Kelly, Tim	2022-23
King, Bobby	2022-23
Kuhr, Zak	2020-23
* LaFleur, Matt	2018
# LeBeau, Dick	2015-17
Lemm, Wally1960-6	1. '66-70
Lemmerman, Bruce	1984-85
Levine, Anthony	2023-24
Legist Legi	2023-24
Locust, Lori	2023-24
* Loggains, Dowell	2008-13
London, Charles20	11, 2023
Lovat, Mark	2024
Lowry, Alan	1996-12
Madro, Joe	
Matthews, Bruce	
Matthews, Cannon	2014-15
Maxie, Brett	2017-13
Macalana Millan	4000.07
McCalmon, Miller	1980-87
McCollum, Payton	2024
McCullough, Ken	1976
McCullough, Ken	1966-70
McGinnis, Dave	.2004-11
McKenzie, Tyrone	2018-19
McMillan, Clinton	2022-24
McNulty, John	2014-15
* Michael Janes	2014 10
* Michael, Jason	2014-17
Midget, Anthony	2020-22
Midget, AnthonyMillard, Keith	2020-22 2012-13
Midget, Anthony	2020-22 2012-13 1971-73
Midget, Anthony	2020-22 2012-13 1971-73 2018-23
Midget, Anthony. Millard, Keith Miller, Burnie. Moore, Rob. \$ Mularkey, Mike.	2020-22 2012-13 1971-73 2018-23 2014-17
Midget, Anthony. Millard, Keith Miller, Burnie. Moore, Rob. \$ Mularkey, Mike.	2020-22 2012-13 1971-73 2018-23 2014-17
Midget, Anthony	2020-22 2012-13 1971-73 2018-23 2014-17 1995-13
Midget, Anthony	2020-22 2012-13 1971-73 2018-23 2014-17 1995-13 1981
Midget, Anthony	2020-22 2012-13 1971-73 2018-23 2014-17 1995-13 1981 1995-98
Midget, Anthony	2020-22 2012-13 1971-73 2018-23 2014-17 1995-13 1981 1995-98 1989-94
Midget, Anthony Millard, Keith Miller, Burnie Moore, Rob \$ Mularkey, Mike \$ Munchak, Mike # Nolan, Dick Norris, Rex Novak, Frank O'Hara, Pat	2020-22 2012-13 1971-73 2018-23 2014-17 1995-13 1981 1995-98 1989-94 2018-23
Midget, Anthony. Millard, Keith Miller, Burnie Moore, Rob. \$ Mularkey, Mike \$ Munchak, Mike # Nolan, Dick Norris, Rex Novak, Frank O'Hara, Pat Outten, Justin	2020-22 2012-13 1971-73 2018-23 2014-17 1995-13 1981 1995-98 1989-94 2018-23 2023-24
Midget, Anthony. Millard, Keith Miller, Burnie	2020-22 2012-13 1971-73 2018-23 2014-17 1995-13 1981 1995-98 1989-94 2018-23 2023-24 1984-85
Midget, Anthony	2020-22 2012-13 1971-73 2018-23 2014-17 1995-13 1981 1995-98 1989-94 2018-23 2023-24 1984-85 2011-12
Midget, Anthony	2020-22 2012-13 1971-73 2018-23 2014-17 1995-13 1981 1995-98 1989-94 2018-23 2023-24 1984-85 2011-12 1990-94
Midget, Anthony	2020-22 2012-13 1971-73 2018-23 2014-17 1995-13 1981 1995-98 1989-94 2018-23 2023-24 1984-85 2011-12 1990-94
Midget, Anthony Millard, Keith Miller, Burnie Moore, Rob \$ Mularkey, Mike \$ Munchak, Mike # Nolan, Dick Norris, Rex Novak, Frank O'Hara, Pat Outten, Justin Padilla, Bob * Palmer, Chris	2020-22 2012-13 1971-73 2018-23 2014-17 1995-13 1981 1995-98 1989-94 2018-23 2023-24 1984-85 2011-12 1990-94 2011-13
Midget, Anthony Millard, Keith Miller, Burnie Moore, Rob \$ Mularkey, Mike. \$ Munchak, Mike # Nolan, Dick Norris, Rex. Novak, Frank O'Hara, Pat Outten, Justin Padilla, Bob * Palmer, Chris. Parlavecchio, Chet Patullo, Kevin	2020-22 2012-13 1971-73 2018-23 2014-17 1995-13 1981 1995-98 1989-94 2018-23 2023-24 1984-85 2011-12 1990-94 2011-13
Midget, Anthony. Millard, Keith Miller, Burnie Moore, Rob. \$ Mularkey, Mike. \$ Munchak, Mike # Nolan, Dick. Norris, Rex. Novak, Frank. O'Hara, Pat. Outten, Justin Padilla, Bob * Palmer, Chris	2020-22 2012-13 1971-73 2018-23 2014-17 1995-13 1981 1995-98 1989-94 2018-23 2023-24 1984-85 2011-12 1990-94 .2011-13 2014 1972-75
Midget, Anthony. Millard, Keith Miller, Burnie Moore, Rob \$ Mularkey, Mike \$ Munchak, Mike # Nolan, Dick Norris, Rex Novak, Frank O'Hara, Pat Outten, Justin Padilla, Bob * Palmer, Chris	2020-22 2012-13 1971-73 2018-23 2014-17 1995-13 1981 1995-98 1989-94 2018-23 2023-24 1984-85 2011-12 1990-94 .2011-13 2014 1972-75 2018-19
Midget, Anthony. Millard, Keith Miller, Burnie. Moore, Rob	2020-22 2012-13 1971-73 2018-23 2014-17 1995-13 1981 1995-98 1989-94 2018-23 2023-24 1984-85 2011-12 1990-94 .2011-13 2014 192-75 2018-19 2018-19
Midget, Anthony Millard, Keith Miller, Burnie Moore, Rob \$ Mularkey, Mike \$ Munchak, Mike # Nolan, Dick Norris, Rex Novak, Frank O'Hara, Pat Outten, Justin Padilla, Bob * Palmer, Chris Pardee, Jack Parlavecchio, Chet Patullo, Kevin Peccatiello, Larry # Pees, Dean Pees, Matt Pendergast, Clancy	2020-22 2012-13 1971-73 2018-23 2014-17 1995-13 1981 1995-98 189-94 2018-23 2023-24 1984-85 2011-12 2011-13 2014 1972-75 2018-19 2018-19
Midget, Anthony Millard, Keith Miller, Burnie Moore, Rob \$ Mularkey, Mike \$ Munchak, Mike # Nolan, Dick Norris, Rex Novak, Frank O'Hara, Pat Outten, Justin Padilla, Bob * Palmer, Chris Pardee, Jack Parlavecchio, Chet Patullo, Kevin Peccatiello, Larry # Pees, Dean Pees, Matt Pendergast, Clancy Perry, Rod	2020-22 2012-13 1971-73 2018-23 2014-17 1995-13 1981 1995-98 1989-94 2018-23 2023-24 1984-85 2011-12 1990-94 .2011-13 2014 1972-75 2018-19 2018-19 2018-19 1995-96
Midget, Anthony Millard, Keith Miller, Burnie Moore, Rob. \$ Mularkey, Mike. \$ Munchak, Mike # Nolan, Dick Norris, Rex. Novak, Frank O'Hara, Pat Outten, Justin Padilla, Bob * Palmer, Chris. Parlavecchio, Chet Patullo, Kevin. Peccatiello, Larry # Pees, Dean Pees, Matt Pendergast, Clancy Perty, Rod. Peterson, Bill	2020-22 2012-13 1971-73 2018-23 2014-17 1995-13 1981 1995-98 1989-94 2018-23 2023-24 1984-85 2011-12 1990-94 2011-13 2014 1972-75 2018-19 2018-19 1995-96 1972-73
Midget, Anthony. Millard, Keith Miller, Burnie Moore, Rob. \$ Mularkey, Mike. \$ Munchak, Mike # Nolan, Dick Norris, Rex Novak, Frank. O'Hara, Pat Outten, Justin Padilla, Bob * Palmer, Chris	2020-22 2012-13 1971-73 2018-23 2014-17 1995-13 1981 1995-98 1989-94 2018-23 2023-24 1984-85 2011-12 1990-94 .2011-13 2014 1972-75 2018-19 2018-19 1995-96 1995-96 1972-73
Midget, Anthony. Millard, Keith Miller, Burnie Moore, Rob. \$ Mularkey, Mike. \$ Munchak, Mike # Nolan, Dick Norris, Rex Novak, Frank. O'Hara, Pat Outten, Justin Padilla, Bob * Palmer, Chris	2020-22 2012-13 1971-73 2018-23 2014-17 1995-13 1981 1995-98 1989-94 2018-23 2023-24 1984-85 2011-12 1990-94 .2011-13 2014 1972-75 2018-19 2018-19 1995-96 1995-96 1972-73
Midget, Anthony. Millard, Keith Miller, Burnie Moore, Rob \$ Mularkey, Mike. \$ Munchak, Mike # Nolan, Dick Norris, Rex Novak, Frank O'Hara, Pat Outten, Justin Padilla, Bob * Palmer, Chris	2020-22 2012-13 1971-73 2018-23 2014-17 1995-13 1981 1995-98 1989-94 2018-23 2023-24 1984-85 2011-12 1990-94 .2011-13 2014 1972-75 2018-19 2018-19 1995-96 1972-73 1974-77
Midget, Anthony Millard, Keith Miller, Burnie Moore, Rob \$ Mularkey, Mike \$ Munchak, Mike # Nolan, Dick Norris, Rex. Novak, Frank O'Hara, Pat. Outten, Justin Padilla, Bob * Palmer, Chris Pardee, Jack Parlavecchio, Chet Patullo, Kevin. Peccatiello, Larry # Pees, Dean. Pees, Matt Pendergast, Clancy Perry, Rod. Peterson, Bill Petitbon, Richie # Phillips, O.A. "Bum" Phillips, Wade	2020-22 2012-13 1971-73 2018-23 2014-17 1995-13 1981 1995-98 189-94 2018-23 2023-24 1984-85 2011-12 1990-94 2011-13 2014 1972-75 2018-19 2018-19 1995-96 1972-73 1974-77 1974-80 1976-80
Midget, Anthony Millard, Keith Miller, Burnie Moore, Rob \$ Mularkey, Mike \$ Munchak, Mike # Nolan, Dick Norris, Rex Novak, Frank O'Hara, Pat Outten, Justin Padilla, Bob * Palmer, Chris Pardee, Jack Parlavecchio, Chet Patullo, Kevin Peccatiello, Larry # Pees, Dean Pees, Matt Pendergast, Clancy Petrson, Bill Petitbon, Richie # Phillips, O.A. "Bum" Phillips, Wade Piraino, Frank	2020-22 2012-13 1971-73 2018-23 2014-17 1995-13 1981 1995-98 1989-94 2018-23 2023-24 1984-85 2011-12 1990-94 .2011-13 2014 1972-75 2018-19 2018-19 995-96 1972-73 1974-77 1974-80 1976-80 2019-23
Midget, Anthony Millard, Keith Miller, Burnie Moore, Rob \$ Mularkey, Mike \$ Munchak, Mike # Nolan, Dick Norris, Rex. Novak, Frank O'Hara, Pat. Outten, Justin Padilla, Bob * Palmer, Chris Pardee, Jack Parlavecchio, Chet Patullo, Kevin. Peccatiello, Larry # Pees, Dean. Pees, Matt Pendergast, Clancy Perry, Rod. Peterson, Bill Petitbon, Richie # Phillips, O.A. "Bum" Phillips, Wade	2020-22 2012-13 1971-73 2018-23 2014-17 1995-13 1981 1995-98 1989-94 2018-23 2023-24 1984-85 2011-12 1990-94 2011-13 2014 1972-75 2018-19 2018-19 1995-96 1972-73 1974-77 1974-80 1976-80 2019-23 1981-83

Porter, Taylor	0047 40
	2017-18
Porter, Taylor Purnell, Russ	1995-98
Quinn, Tom	2023
Quilli, loili	2023
Ragone, Dave	2011-13
Rapp, Vic	
Reese, Floyd	1986-89
* Rhome, Jerry	1995-96
D'	1000-00
Rice, George	
Roberts, Al	1084-85
T(0)01t0,711	0000
Roberts, Haley	2023-24
Robertson, Marcus	2007-11
Nobel (3011, Ivial cus	2007-11
Robinson, Wayne	
* Robiskie, Terry	2016-17
Trobistic, ferry	
Rocker, Tracy	2011-13, 2024
Rouse, Tyler	2022-23
Touse, Tylei	2022-20
# Ryan, Buddy	1993
Rymkus, Lou	1060 61 '65
Tyrrikus, Lou	1900-01, 03
Sában, Ńick#* Schlinkman, Walt	1988-89
#* Schlinkman Walt	1060_63
# Oci illi iki ilai i, vvait	1300-03,
# Schwartz, Jim	1965-71, 1976
# Schwartz lim 1	000-08 2021-22
# Ochwartz, Jilli	333-00, 2021-22
Selcer, Dick	1981-82
Shaw, John	
Ollaw, John D.	000 00 0005 00
Sherman, Ray 1	988-89, 2005-06
* Shipp, Ken	1077-78
Olipp, Reli	
Shively, Doug	1986-89
* Shofner, Jim	1081_82
Onomer, Jim	1301-02
# Sidwell, Steve	1995-96
Simmons, Warren	1006
Similions, Warren	1990
Simpson, Jackie	1972
Skipper, Jim	2011_12
* Smith, Arthur	2011-20
Smith, Giff	2014-15
Officer, Offi	2014-13
Smith, Jerry	1972
Smith, Richard	1988-92
Smith, Sherman	1995-0 <i>7</i>
Spanos, Lou	2014-17
Sparios, Lou	2014-17
Speedie, Mac	1960-61
Spencer, Joe	1961-65
Openicer, 000	1301-03
Stanley, Jim	1990-94
Staub, Ralph	1082-83
Otaub, realpii	
Steber, John	1964
* Steckel, Les	1995-99
Ctantal Luisa	
Steckel, Luke	
Stewart Rayna	
Stewart, Rayna	2009-10
Stocker, Luke	2009-10 2023-24
Stocker, LukeStreicher, John	2009-10 2023-24 2018-23
Stocker, LukeStreicher, John	2009-10 2023-24 2018-23
Stocker, Luke Streicher, John# Studley Chuck	2009-10 2023-24 2018-23 1983
Stocker, Luke Streicher, John# Studley Chuck	2009-10 2023-24 2018-23 1983
Stocker, Luke Streicher, John# Studley Chuck	2009-10 2023-24 2018-23 1983
Stocker, Luke	
Stocker, Luke	2009-10 2023-24 2018-23 1983 2014-23 1964-65 1990-92 2024 2024 2016-17
Stocker, Luke Streicher, John # Studley, Chuck Sullivan, Mike Taylor, Hugh "Bones" Thomas, Pat Thorne, Grant Tolbert, Tyke Townsend, Deshea Tucker, Jason	2009-10 2023-24 2018-23 1983 2014-23 1964-65 1990-92 2024 2024 2016-17 2015-16
Stocker, Luke Streicher, John # Studley, Chuck Sullivan, Mike Taylor, Hugh "Bones" Thomas, Pat Thorne, Grant Tolbert, Tyke Townsend, Deshea Tucker, Jason	2009-10 2023-24 2018-23 1983 2014-23 1964-65 1990-92 2024 2024 2016-17 2015-16
Stocker, Luke Streicher, John # Studley, Chuck Sullivan, Mike Taylor, Hugh "Bones" Thomas, Pat Thorne, Grant Tolbert, Tyke Townsend, Deshea Tucker, Jason Udeze, Kenechi	2009-10 2023-24 2018-23 1983 2014-23 1964-65 1990-92 2024 2024 2016-17 2015-16
Stocker, Luke Streicher, John # Studley, Chuck Sullivan, Mike Taylor, Hugh "Bones" Thomas, Pat Thorne, Grant Tolbert, Tyke Townsend, Deshea Tucker, Jason Udeze, Kenechi Valero, Art	
Stocker, Luke Streicher, John # Studley, Chuck Sullivan, Mike Taylor, Hugh "Bones" Thomas, Pat Thorne, Grant Tolbert, Tyke Townsend, Deshea Tucker, Jason Udeze, Kenechi Valero, Art	
Stocker, Luke	
Stocker, Luke Streicher, John # Studley, Chuck Sullivan, Mike Taylor, Hugh "Bones" Thomas, Pat Thorne, Grant Tolbert, Tyke Townsend, Deshea Tucker, Jason Udeze, Kenechi Valero, Art Vinklarek, Ronnie \$ Vrabel, Mike	2009-10 2023-24 2018-23 1983 2014-23 1964-65 1990-92 2024 2016-17 2015-16 2021 2000 2018-21
Stocker, Luke Streicher, John # Studley, Chuck Sullivan, Mike Taylor, Hugh "Bones" Thomas, Pat Thorne, Grant Tolbert, Tyke Townsend, Deshea Tucker, Jason Udeze, Kenechi Valero, Art Vinklarek, Ronnie \$ Vrabel, Mike	2009-10 2023-24 2018-23 1983 2014-23 1964-65 1990-92 2024 2016-17 2015-16 2021 2000 2018-21
Stocker, Luke Streicher, John # Studley, Chuck Sullivan, Mike Taylor, Hugh "Bones" Thomas, Pat Thorne, Grant Tolbert, Tyke Townsend, Deshea Tucker, Jason Udeze, Kenechi Valero, Art Vinklarek, Ronnie \$ Vrabel, Mike	2009-10 2023-24 2018-23 1983 2014-23 1964-65 1990-92 2024 2016-17 2015-16 2021 2000 2018-21
Stocker, Luke Streicher, John # Studley, Chuck Sullivan, Mike Taylor, Hugh "Bones". Thomas, Pat Thorne, Grant. Tolbert, Tyke Townsend, Deshea Tucker, Jason Udeze, Kenechi Valero, Art Vinklarek, Ronnie \$ Vrabel, Mike # Wallner, Fred Walsh, Bill.	2009-10 2023-24 2018-23 1983 2014-23 1964-65 1990-92 2024 2016-17 2015-16 2021 2011 2000 2018-21 1960-61 1983-86
Stocker, Luke Streicher, John # Studley, Chuck Sullivan, Mike Taylor, Hugh "Bones". Thomas, Pat Thorne, Grant. Tolbert, Tyke Townsend, Deshea Tucker, Jason Udeze, Kenechi Valero, Art Vinklarek, Ronnie \$ Vrabel, Mike # Wallner, Fred Walsh, Bill.	2009-10 2023-24 2018-23 1983 2014-23 1964-65 1990-92 2024 2016-17 2015-16 2021 2011 2000 2018-21 1960-61 1983-86
Stocker, Luke Streicher, John # Studley, Chuck Sullivan, Mike Taylor, Hugh "Bones" Thomas, Pat Thorne, Grant. Tolbert, Tyke Townsend, Deshea Tucker, Jason Udeze, Kenechi Valero, Art Vinklarek, Ronnie \$ Vrabel, Mike # Wallner, Fred Walsh, Bill Walters, Steve	2009-10 2023-24 2018-23 1983 2014-23 1964-65 1990-92 2024 2016-17 2015-16 2021 2011 2000 2018-21 1960-61 1983-86 1999-05
Stocker, Luke Streicher, John # Studley, Chuck Sullivan, Mike Taylor, Hugh "Bones" Thomas, Pat Thorne, Grant Tolbert, Tyke Townsend, Deshea Tucker, Jason Udeze, Kenechi Valero, Art Vinklarek, Ronnie \$ Vrabel, Mike # Wallner, Fred Walsh, Bill Walters, Steve Washburn, Jim	
Stocker, Luke Streicher, John # Studley, Chuck Sullivan, Mike Taylor, Hugh "Bones" Thomas, Pat Thorne, Grant Tolbert, Tyke Townsend, Deshea Tucker, Jason Udeze, Kenechi Valero, Art Vinklarek, Ronnie \$ Vrabel, Mike # Wallner, Fred Walsh, Bill Walters, Steve Washburn, Jim	
Stocker, Luke Streicher, John # Studley, Chuck Sullivan, Mike Taylor, Hugh "Bones" Thomas, Pat Thorne, Grant Tolbert, Tyke Townsend, Deshea Tucker, Jason Udeze, Kenechi Valero, Art Vinklarek, Ronnie \$ Vrabel, Mike # Wallner, Fred Walsh, Bill Walters, Steve Washburn, Jim Watterson, Steve	2009-10 2023-24 2018-23 1983 2014-23 1964-65 1990-92 2024 2016-17 2015-16 2021 2011 2000 2018-21 1960-61 1983-86 1999-05 1999-05
Stocker, Luke. Streicher, John. # Studley, Chuck. Sullivan, Mike. Taylor, Hugh "Bones" Thomas, Pat. Thorne, Grant Tolbert, Tyke. Townsend, Deshea Tucker, Jason. Udeze, Kenechi. Valero, Art. Vinklarek, Ronnie. \$ Vrabel, Mike. # Wallner, Fred Walsh, Bill. Walters, Steve Washburn, Jim. Watterson, Steve Wessman, Richie	2009-10 2023-24 2018-23 1983 2014-23 1964-65 1990-92 2024 2016-17 2015-16 2021 2000 2018-21 1960-61 1983-86 1999-05 1999-10 1988-17 2009-10
Stocker, Luke. Streicher, John. # Studley, Chuck. Sullivan, Mike. Taylor, Hugh "Bones" Thomas, Pat. Thorne, Grant Tolbert, Tyke. Townsend, Deshea Tucker, Jason. Udeze, Kenechi. Valero, Art. Vinklarek, Ronnie. \$ Vrabel, Mike. # Wallner, Fred Walsh, Bill. Walters, Steve Washburn, Jim. Watterson, Steve Wessman, Richie	2009-10 2023-24 2018-23 1983 2014-23 1964-65 1990-92 2024 2016-17 2015-16 2021 2000 2018-21 1960-61 1983-86 1999-05 1999-10 1988-17 2009-10
Stocker, Luke. Streicher, John. # Studley, Chuck. Sullivan, Mike. Taylor, Hugh "Bones" Thomas, Pat. Thorne, Grant Tolbert, Tyke. Townsend, Deshea Tucker, Jason. Udeze, Kenechi. Valero, Art. Vinklarek, Ronnie \$ Vrabel, Mike # Wallner, Fred Walsh, Bill. Walters, Steve Washburn, Jim Watterson, Steve Wessman, Richie \$ Whisenhunt, Ken	2009-10 2023-24 2018-23 1983 2014-23 1964-65 1990-92 2024 2016-17 2015-16 2021 2011 2000 2018-21 1960-61 1983-86 1999-05 1999-10 1988-17 2009-10 2014-15
Stocker, Luke Streicher, John # Studley, Chuck Sullivan, Mike Taylor, Hugh "Bones". Thomas, Pat Thorne, Grant. Tolbert, Tyke Townsend, Deshea Tucker, Jason Udeze, Kenechi Valero, Art Vinklarek, Ronnie \$ Vrabel, Mike # Wallner, Fred Walsh, Bill Walters, Steve Washburn, Jim Watterson, Steve Wessman, Richie \$ Whisenhunt, Ken # Williams, Gregg	2009-10 2023-24 2018-23 1983 2014-23 1964-65 1990-92 2024 2016-17 2015-16 2021 2011 2000 2018-21 1960-61 1983-86 1999-05 1999-10 1988-17 2004-15 2014-15 1993-00, 2013
Stocker, Luke Streicher, John # Studley, Chuck Sullivan, Mike Taylor, Hugh "Bones". Thomas, Pat Thorne, Grant. Tolbert, Tyke Townsend, Deshea Tucker, Jason Udeze, Kenechi Valero, Art Vinklarek, Ronnie \$ Vrabel, Mike # Wallner, Fred Walsh, Bill Walters, Steve Washburn, Jim Watterson, Steve Wessman, Richie \$ Whisenhunt, Ken # Williams, Gregg	2009-10 2023-24 2018-23 1983 2014-23 1964-65 1990-92 2024 2016-17 2015-16 2021 2011 2000 2018-21 1960-61 1983-86 1999-05 1999-10 1988-17 2004-15 2014-15 1993-00, 2013
Stocker, Luke Streicher, John # Studley, Chuck Sullivan, Mike Taylor, Hugh "Bones" Thomas, Pat Thorne, Grant. Tolbert, Tyke Townsend, Deshea Tucker, Jason Udeze, Kenechi Valero, Art Vinklarek, Ronnie \$ Vrabel, Mike # Wallner, Fred Walsh, Bill Walters, Steve Washburn, Jim Watterson, Steve Wessman, Richie \$ Whisenhunt, Ken # Williams, Gregg	2009-10 2023-24 2018-23 1983 2014-23 1964-65 1990-92 2024 2016-17 2015-16 2021 2011 2000 2018-21 1960-61 1983-86 1999-05 1999-10 1988-17 2009-10 2014-15 1993-00, 2013 2018-23
Stocker, Luke Streicher, John # Studley, Chuck Sullivan, Mike Taylor, Hugh "Bones" Thomas, Pat Thorne, Grant Tolbert, Tyke Townsend, Deshea Tucker, Jason Udeze, Kenechi Valero, Art Vinklarek, Ronnie \$ Vrabel, Mike # Wallner, Fred Walsh, Bill Walters, Steve Washburn, Jim Watterson, Steve Wessman, Richie \$ Whisenhunt, Ken # Williams, Gregg Williams, Terrell Willis, Keith	2009-10 2023-24 2018-23 1983 2014-23 1964-65 1990-92 2024 2016-17 2015-16 2021 2011 2000 2018-21 1960-61 1983-86 1999-05 1999-10 2014-15 1993-00, 2013 2018-23 2018-23
Stocker, Luke. Streicher, John. # Studley, Chuck. Sullivan, Mike. Taylor, Hugh "Bones" Thomas, Pat. Thorne, Grant Tolbert, Tyke. Townsend, Deshea Tucker, Jason. Udeze, Kenechi Valero, Art Vinklarek, Ronnie \$ Vrabel, Mike. # Wallner, Fred Walsh, Bill Walters, Steve Washburn, Jim. Watterson, Steve Wessman, Richie \$ Whisenhunt, Ken # Williams, Gregg Williams, Gregg Williams, Terrell Willis, Keith # Wilson, Dennard	2009-10 2023-24 2018-23 1983 2014-23 1964-65 1990-92 2024 2016-17 2015-16 2021 2000 2018-21 1960-61 1983-86 1999-05 1999-10 1988-17 2009-10 2014-15 1993-00, 2013 2016-27 2016-17 2024
Stocker, Luke. Streicher, John. # Studley, Chuck. Sullivan, Mike. Taylor, Hugh "Bones" Thomas, Pat. Thorne, Grant Tolbert, Tyke. Townsend, Deshea Tucker, Jason. Udeze, Kenechi Valero, Art Vinklarek, Ronnie \$ Vrabel, Mike. # Wallner, Fred Walsh, Bill Walters, Steve Washburn, Jim. Watterson, Steve Wessman, Richie \$ Whisenhunt, Ken # Williams, Gregg Williams, Gregg Williams, Terrell Willis, Keith # Wilson, Dennard	2009-10 2023-24 2018-23 1983 2014-23 1964-65 1990-92 2024 2016-17 2015-16 2021 2000 2018-21 1960-61 1983-86 1999-05 1999-10 1988-17 2009-10 2014-15 1993-00, 2013 2016-27 2016-17 2024
Stocker, Luke. Streicher, John. # Studley, Chuck. Sullivan, Mike. Taylor, Hugh "Bones" Thomas, Pat. Thorne, Grant Tolbert, Tyke. Townsend, Deshea Tucker, Jason. Udeze, Kenechi. Valero, Art. Vinklarek, Ronnie. \$ Vrabel, Mike. # Wallner, Fred Walsh, Bill. Walters, Steve Washburn, Jim Watterson, Steve Wessman, Richie. \$ Whisenhunt, Ken # Williams, Gregg Williams, Terrell Willis, Keith. # Wilson, Dennard Withers, Everett	2009-10 2023-24 2018-23 1983 2014-23 1964-65 1990-92 2024 2016-17 2015-16 2021 2011 2010 2018-21 1960-61 1983-86 1999-05 1999-10 1988-17 2009-10 2014-15 1993-00, 2013 2018-23 2016-17 2024
Stocker, Luke. Streicher, John. # Studley, Chuck. Sullivan, Mike. Taylor, Hugh "Bones" Thomas, Pat. Thorne, Grant Tolbert, Tyke. Townsend, Deshea. Tucker, Jason. Udeze, Kenechi. Valero, Art. Vinklarek, Ronnie \$ Vrabel, Mike # Wallner, Fred Walsh, Bill. Walters, Steve. Washburn, Jim. Watterson, Steve. Wessman, Richie \$ Whisenhunt, Ken # Williams, Gregg Williams, Terrell Willis, Keith # Wilson, Dennard Withers, Everett Woodfin, Zac	2009-10 2023-24 2018-23 1983 2014-23 1964-65 1990-92 2024 2015-16 2021 2011 2000 2018-21 1960-61 1983-86 1999-05 1999-10 2014-15 1993-00, 2013 2018-23 2016-17 2024 2001-06 2024
Stocker, Luke. Streicher, John. # Studley, Chuck. Sullivan, Mike. Taylor, Hugh "Bones" Thomas, Pat. Thorne, Grant Tolbert, Tyke. Townsend, Deshea. Tucker, Jason. Udeze, Kenechi. Valero, Art. Vinklarek, Ronnie \$ Vrabel, Mike # Wallner, Fred Walsh, Bill. Walters, Steve. Washburn, Jim. Watterson, Steve. Wessman, Richie \$ Whisenhunt, Ken # Williams, Gregg Williams, Terrell Willis, Keith # Wilson, Dennard Withers, Everett Woodfin, Zac	2009-10 2023-24 2018-23 1983 2014-23 1964-65 1990-92 2024 2015-16 2021 2011 2000 2018-21 1960-61 1983-86 1999-05 1999-10 2014-15 1993-00, 2013 2018-23 2016-17 2024 2001-06 2024
Stocker, Luke. Streicher, John. # Studley, Chuck. Sullivan, Mike. Taylor, Hugh "Bones" Thomas, Pat. Thorne, Grant Tolbert, Tyke. Townsend, Deshea. Tucker, Jason. Udeze, Kenechi. Valero, Art. Vinklarek, Ronnie \$ Vrabel, Mike # Wallner, Fred Walsh, Bill. Walters, Steve. Washburn, Jim. Watterson, Steve. Wessman, Richie \$ Whisenhunt, Ken # Williams, Gregg Williams, Terrell Willis, Keith # Wilson, Dennard Withers, Everett Woodfin, Zac	2009-10 2023-24 2018-23 1983 2014-23 1964-65 1990-92 2024 2015-16 2021 2011 2000 2018-21 1960-61 1983-86 1999-05 1999-10 2014-15 1993-00, 2013 2018-23 2016-17 2024 2001-06 2024
Stocker, Luke. Streicher, John. # Studley, Chuck. Sullivan, Mike. Taylor, Hugh "Bones" Thomas, Pat. Thorne, Grant Tolbert, Tyke. Townsend, Deshea. Tucker, Jason. Udeze, Kenechi. Valero, Art. Vinklarek, Ronnie \$ Vrabel, Mike # Wallner, Fred Walsh, Bill. Walters, Steve. Washburn, Jim. Watterson, Steve. Wessman, Richie \$ Whisenhunt, Ken # Williams, Gregg Williams, Terrell Willis, Keith # Wilson, Dennard Withers, Everett Woodfin, Zac	2009-10 2023-24 2018-23 1983 2014-23 1964-65 1990-92 2024 2015-16 2021 2011 2000 2018-21 1960-61 1983-86 1999-05 1999-10 2014-15 1993-00, 2013 2018-23 2016-17 2024 2001-06 2024
Stocker, Luke Streicher, John # Studley, Chuck Sullivan, Mike Taylor, Hugh "Bones" Thomas, Pat Thorne, Grant Tolbert, Tyke Townsend, Deshea Tucker, Jason Udeze, Kenechi Valero, Art Vinklarek, Ronnie \$ Vrabel, Mike # Wallner, Fred Walsh, Bill Walters, Steve Washburn, Jim Watterson, Steve Wessman, Richie \$ Whisenhunt, Ken # Williams, Gregg Williams, Terrell Willis, Keith # Wilson, Dennard Withers, Everett Woodfin, Zac Woolley, Joe Young, Bob	2009-10 2023-24 2018-23 1983 2014-23 1964-65 1990-92 2024 2016-17 2015-16 2021 2011 2000 2018-21 1960-61 1983-86 1999-05 1999-10 2014-15 1993-00, 2013 2016-17 2024 2001-06 2024 1973-75 1990-94
Stocker, Luke. Streicher, John. # Studley, Chuck. Sullivan, Mike. Taylor, Hugh "Bones" Thomas, Pat. Thorne, Grant Tolbert, Tyke. Townsend, Deshea Tucker, Jason. Udeze, Kenechi Valero, Art Vinklarek, Ronnie \$ Vrabel, Mike. # Wallner, Fred Walsh, Bill Walters, Steve Washburn, Jim. Watterson, Steve Wessman, Richie \$ Whisenhunt, Ken # Williams, Gregg Williams, Gregg Williams, Terrell Willis, Keith # Wilson, Dennard Withers, Everett Woodfin, Zac Woolley, Joe Young, Bob Young, John Paul	2009-10 2023-24 2018-23 1983 2014-23 1964-65 1990-92 2024 2016-17 2015-16 2021 2000 2018-21 1960-61 1983-86 1999-05 1999-10 1988-17 2009-10 2014-15 1993-00, 2013 2018-23 2016-17 2024 2001-06 2024 1973-75 1990-94
Stocker, Luke. Streicher, John. # Studley, Chuck. Sullivan, Mike. Taylor, Hugh "Bones" Thomas, Pat. Thorne, Grant Tolbert, Tyke. Townsend, Deshea Tucker, Jason. Udeze, Kenechi Valero, Art Vinklarek, Ronnie \$ Vrabel, Mike. # Wallner, Fred Walsh, Bill Walters, Steve Washburn, Jim. Watterson, Steve Wessman, Richie \$ Whisenhunt, Ken # Williams, Gregg Williams, Gregg Williams, Terrell Willis, Keith # Wilson, Dennard Withers, Everett Woodfin, Zac Woolley, Joe Young, Bob Young, John Paul	2009-10 2023-24 2018-23 1983 2014-23 1964-65 1990-92 2024 2016-17 2015-16 2021 2000 2018-21 1960-61 1983-86 1999-05 1999-10 1988-17 2009-10 2014-15 1993-00, 2013 2018-23 2016-17 2024 2001-06 2024 1973-75 1990-94
Stocker, Luke. Streicher, John. # Studley, Chuck. Sullivan, Mike. Taylor, Hugh "Bones" Thomas, Pat. Thorne, Grant Tolbert, Tyke. Townsend, Deshea Tucker, Jason. Udeze, Kenechi. Valero, Art. Vinklarek, Ronnie. \$ Vrabel, Mike # Wallner, Fred. Walsh, Bill. Walters, Steve. Washburn, Jim. Watterson, Steve. Wessman, Richie. \$ Whisenhunt, Ken. # Williams, Gregg. Williams, Gregg. Williams, Terrell. Willis, Keith. # Wilson, Dennard. Withers, Everett. Woodfin, Zac. Woolley, Joe. Young, Bob. Young, John Paul. Yowarsky, Walt.	2009-10 2023-24 2018-23 1983 2014-23 1964-65 1990-92 2024 2016-17 2015-16 2021 2011 2000 2018-21 1960-61 1983-86 1999-05 1999-10 1988-17 2009-10 2014-15 1993-00, 2013 2018-23 2016-17 2024 2001-06 2024 1973-75 1990-94 1978-80 1971
Stocker, Luke. Streicher, John. # Studley, Chuck. Sullivan, Mike. Taylor, Hugh "Bones" Thomas, Pat. Thorne, Grant Tolbert, Tyke. Townsend, Deshea Tucker, Jason. Udeze, Kenechi. Valero, Art. Vinklarek, Ronnie \$ Vrabel, Mike # Wallner, Fred Walsh, Bill. Walters, Steve Washburn, Jim Watterson, Steve Wessman, Richie \$ Whisenhunt, Ken # Williams, Gregg Williams, Terrell Willis, Keith. # Wilson, Dennard Withers, Everett Woodfin, Zac Woolley, Joe Young, Bob Young, John Paul Yowarsky, Walt Zernhelt, John.	2009-10 2023-24 2018-23 1983 2014-23 1964-65 1990-92 2024 2015-16 2021 2011 2010 2018-21 1960-61 1983-86 1999-05 1999-10 1988-17 2009-10 2014-15 1993-00, 2013 2016-17 2024 2001-06 2024 1973-75 1990-94 1978-80 1978-80 1978-80 1978-81
Stocker, Luke. Streicher, John. # Studley, Chuck. Sullivan, Mike. Taylor, Hugh "Bones" Thomas, Pat. Thorne, Grant Tolbert, Tyke. Townsend, Deshea Tucker, Jason. Udeze, Kenechi. Valero, Art. Vinklarek, Ronnie. \$ Vrabel, Mike # Wallner, Fred. Walsh, Bill. Walters, Steve. Washburn, Jim. Watterson, Steve. Wessman, Richie. \$ Whisenhunt, Ken. # Williams, Gregg. Williams, Gregg. Williams, Terrell. Willis, Keith. # Wilson, Dennard. Withers, Everett. Woodfin, Zac. Woolley, Joe. Young, Bob. Young, John Paul. Yowarsky, Walt.	2009-10 2023-24 2018-23 1983 2014-23 1964-65 1990-92 2024 2015-16 2021 2011 2010 2018-21 1960-61 1983-86 1999-05 1999-10 1988-17 2009-10 2014-15 1993-00, 2013 2016-17 2024 2001-06 2024 1973-75 1990-94 1978-80 1978-80 1978-80 1978-81
Stocker, Luke. Streicher, John. # Studley, Chuck. Sullivan, Mike. Taylor, Hugh "Bones" Thomas, Pat. Thorne, Grant Tolbert, Tyke. Townsend, Deshea Tucker, Jason. Udeze, Kenechi. Valero, Art. Vinklarek, Ronnie \$ Vrabel, Mike # Wallner, Fred Walsh, Bill. Walters, Steve Washburn, Jim Watterson, Steve Wessman, Richie \$ Whisenhunt, Ken # Williams, Gregg Williams, Terrell Willis, Keith. # Wilson, Dennard Withers, Everett Woodfin, Zac Woolley, Joe Young, Bob Young, John Paul Yowarsky, Walt Zernhelt, John.	2009-10 2023-24 2018-23 1983 2014-23 1964-65 1990-92 2024 2016-17 2015-16 2021 2011 2000 2018-21 1960-61 1983-86 1999-05 1999-10 2014-15 1993-00, 2013 2016-17 2024 2001-06 2024 1973-75 1990-90 1978-80 1971 2006-12

* Indicates offensive coordinator during tenure # Indicates defensive coordinator during tenure \$ Indicates head coach during tenure





ALL-TIME HEAD COACHES SUMMARY							
СОАСН	YEARS	WON	LOST	TIED	PCT.	PTS.	ALLOWED
Lou Rymkus*	1960-61	12	7	1	.625	546	414
Wally Lemm	1961, 1966-70	38	40	4	.487	1,785	1,702
Frank "Pop" Ivy	1962-63	17	12	0	.586	706	662
Sammy Baugh	1964	4	10	0	.285	310	355
Hugh "Bones" Taylor	1965	4	10	0	.285	298	429
Ed Hughes	1971	4	9	1	.321	251	330
Bill Peterson**	1972-73	1	18	0	.052	241	553
Sid Gillman	1973-74	8	15	0	.347	358	556
O.A. "Bum" Phillips	1975-80	59	38	0	.608	1,857	1,741
Ed Biles***	1981-83	8	23	0	.258	526	774
Chuck Studley	1983	2	8	0	.200	179	286
Hugh Campbell****	1984-85	8	22	0	.266	487	787
Jerry Glanville	1985-89	35	35	0	.500	1,535	1,637
Jack Pardee#	1990-94	44	35	0	.556	1,771	1,418
Jeff Fisher	1994-2010	147	126	0	.538	5,872	5,719
Mike Munchak	2011-13	22	26	0	.458	1,017	1,069
Ken Whisenhunt##	2014-15	3	20	0	.130	379	597
Mike Mularkey	2015-17	21	22	0	.488	925	1,054
Mike Vrabel	2018-23	56	48	0	.538	2,326	2,252
Brian Callahan	2024	3	14	0	.176	311	460
TOTALS	1960-2024	496	538	6	.480	21,680	22,895

(includes postseason)

ALL-TIME STARTING QUARTERBACK SUMMARY (REGULAR SEASON)

Quarterback	Seasons	Wins	Losses	Ties	Pct.	Quarterback	Seasons	Wins	Losses	Ties	Pct.
George Blanda	1960-66	44	38	0	.537	Chris Chandler	1995-96	11	14	0	.440
Jacky Lee	1960-67	4	5	1	.450	Steve McNair	1995-05	76	55	0	.580
Don Trull	1964-69	4	9	2	.333	Neil O'Donnell	1999-03	6	2	0	.750
Buddy Humphrey	1966	0	1	0	.000	Billy Volek	2000-06	3	7	0	.300
Pete Beathard	1967-69	15	11	0	.577	Matt Mauck	2005	0	1	0	.000
Bob Davis	1967-69	3	2	1	.583	Vince Young	2006-10	30	17	0	.638
Charley Johnson	1970-71	3	11	0	.214	Kerry Collins	2006-10	15	17	0	.469
Jerry Rhome	1970	0	3	1	.125	Rusty Smith	2010-11	0	1	0	.000
Dan Pastorini	1971-79	53	54	0	.495	Matt Hasselbeck	2011-12	11	10	0	.524
Lynn Dickey	1971-74	2	7	1	.250	Jake Locker	2011-14	9	14	0	.391
Kent Nix	1972	0	2	0	.000	Ryan Fitzpatrick	2013	3	6	0	.333
John Hadl	1976-77	1	5	0	.167	Charlie Whitehurst	2014	1	4	0	.200
Gifford Nielsen	1978-83	3	11	0	.214	Zach Mettenberger	2014-15	0	10	0	.000
Ken Stabler	1980-81	16	12	0	.571	Marcus Mariota	2015-19	29	32	0	.475
John Reaves	1981	1	1	0	.500	Matt Cassel	2016-17	1	1	0	.500
Archie Manning	1982-83	0	8	0	.000	Blaine Gabbert	2018	2	1	0	.667
Oliver Luck	1982-86	3	6	0	.333	Ryan Tannehill	2019-23	39	24	0	.619
Warren Moon	1984-93	70	69	0	.504	Malik Willis	2022	1	2	0	.333
Brent Pease	1987-88	2	1	0	.667	Joshua Dobbs	2022	0	2	0	.000
Cody Carlson	1987-94	11	8	0	.579	Will Levis	2023-24	5	16	0	.238
Billy Joe Tolliver	1994	0	7	0	.000	Mason Rudolph	2024	1	4	0	.200
Bucky Richardson	1992-94	1	3	0	.250						







^{*} Released after five games in 1961
** Released after five games in 1973

^{***} Resigned after six games in 1983
**** Released after 14 games in 1985

[#] Released after 10 games in 1994 ## Released after seven games in 2015

2024 (3-14)

2027 (J- 1 - 1		
Date	W-L	Opponent	Starter
Sept. 8	L	at Chicago	Levis
Sept. 15	L	N.Y. Jets	Levis
Sept. 22	L	Green Bay	Levis
Sept. 30	W	at Miami	Levis
Oct.13	L	Indianapolis	Levis
Oct. 20	L	at Buffalo	Rudolph
Oct. 27	L	at Detroit	Rudolph
Nov. 3	W	New England	Rudolph
Nov. 10	L	at L.A. Chargers	Levis
Nov. 17	L	Minnesota	Levis
Nov. 24	W	at Houston	Levis
Dec. 1	L	at Washington	Levis
Dec. 8	L	Jacksonville	Levis
Dec. 15	L	Cincinnati	Levis
Dec. 22	L	at Indianapolis	Rudolph
Dec. 29	L	at Jacksonville	Rudolph
Jan 5-6	- 1	Houston	Levis

Levis (2-10), Rudolph (1-4)

2023 (6-11)

Date	W-L	Opponent	Starter
Sept. 10	L	at New Orleans	Tannehill
Sept. 17	W	L.A. Chargers	Tannehill
Sept. 24	L	at Cleveland	Tannehill
Oct. 1	W	Cincinnati	Tannehill
Oct.8	L	at Indianapolis	Tannehill
Oct. 15	L	Baltimore	Tannehill
Oct. 29	W	Atlanta	Levis
Nov. 2	L	at Pittsburgh	Levis
Nov. 12	L	at Tampa Bay	Levis
Nov.19	L	at Jacksonville	Levis
Nov.26	W	Carolina	Levis
Dec. 3	L	Indianapolis	Levis
Dec. 11	W	at Miami	Levis
Dec. 18	L	Houston	Levis
Dec. 24	L	Seattle	Tannehill
Dec. 31	L	at Houston	Levis
Jan. 6-7	W	Jacksonville	Tannehill

Tannehill (3-5), Levis (3-6)

2022 (7-10)

2022 (7	7-10)		
Date	W-L	Opponent	Starter
Sept. 11	L	N.Y. Giants	Tannehill
Sept. 19	L	at Buffalo	Tannehill
Sept. 25	W	Las Vegas	Tannehill
Oct. 2	W	at Indianapolis	Tannehill
Oct. 9	W	at Washington	Tannehill
Oct. 23	W	Indianapolis	Tannehill
Oct. 30	W	at Houston	Willis
Nov. 6	L	at Kansas City	Willis
Nov. 13	W	Denver	Tannehill
Nov. 17	W	at Green Bay	Tannehill
Nov. 27	L	Cincinnati	Tannehill
Dec. 4	L	at Philadelphia	Tannehill
Dec. 11	L	Jacksonville	Tannehill
Dec. 18	L	at L.A. Chargers	Tannehill
Dec. 24	L	Houston	Willis
Dec. 29	L	Dallas	Dobbs
Jan. 7	L	at Jacksonville	Dobbs

Tannehill (6-6), Willis (1-2), Dobbs (0-2)

2021 (12-5)

Date	W-L	Opponent	Starter
Sept. 12	L	Arizona	Tannehill
Sept. 19	W	at Seattle	Tannehill
Sept. 27	W	Indianapolis	Tannehill
Oct. 3	L	at N.Y. Jets	Tannehill
Oct. 10	W	at Jacksonville	Tannehill
Oct. 18	W	Buffalo	Tannehill
Oct. 24	W	Kansas City	Tannehill

Oct. 31 W at Indian	apolis Tannehill					
Nov. 7 W at L.A. R	ams Tannehill					
Nov. 14 W New Orle	eans Tannehill					
Nov. 21 L Houston	Tannehill					
Nov. 28 L at New E	ingland Tannehill					
Dec. 12 W Jackson	ille Tannehill					
Dec. 19 L at Pittsbu	ırgh Tannehill					
Dec. 23 W San Fran	ncisco Tannehill					
Jan. 2 W Miami	Tannehill					
Jan. 9 W at Housto	on Tannehill					
Divisonal						
Jan. 22 L Cincinna	ti Tannehill					

Tannehill (12-5, 0-1)

2020 (11-5)

2020 (11-5 <i>)</i>		
Date	W-L	Opponent	Starter
Sept. 14	W	at Denver	Tannehill
Sept. 20	W	Jacksonville	Tannehill
Sept. 27	W	at Minnesota	Tannehill
Oct. 13	W	Buffalo	Tannehill
Oct. 18	W	Houston	Tannehill
Oct. 25	L	Pittsburgh	Tannehill
Nov. 1	L	at Cincinnati	Tannehill
Nov. 8	W	Chicago	Tannehill
Nov. 12	L	Indianapolis	Tannehill
Nov. 22	W	at Baltimore	Tannehill
Nov. 29	W	at Indianapolis	Tannehill
Dec. 6	L	Cleveland	Tannehill
Dec. 13	W	at Jacksonville	Tannehill
Dec. 20	W	Detroit	Tannehill
Dec. 27	L	at Green Bay	Tannehill
Jan. 3	W	at Houston	Tannehill
Wild Cal	rd		
Jan. 10	L	Baltimore	Tannehill

Tannehill (11-5, 0-1)

2019 (9-7)

2019 (9	9- 7)			
Date	W-L	Opponent	Starter	
Sept. 8	W	at Cleveland	Mariota	
Sept. 15	L	Indianapolis	Mariota	
Sept. 19	L	at Jacksonville	Mariota	
Sept. 29	W	at Atlanta	Mariota	
Oct. 6	L	Buffalo	Mariota	
Oct. 13	L	at Denver	Mariota	
Oct. 20	W	L.A. Chargers	Tannehill	
Oct. 27	W	Tampa Bay	Tannehill	
Nov. 3	L	at Carolina	Tannehill	
Nov. 10	W	Kansas City	Tannehill	
Nov. 24	W	Jacksonville	Tannehill	
Dec. 1	W	at Indianapolis	Tannehill	
Dec. 8	W	at Oakland	Tannehill	
Dec. 15	L	Houston	Tannehill	
Dec. 22	L	New Orleans	Tannehill	
Dec. 30	W	at Houston	Tannehill	
Wild Cal	rd			
Jan. 4	W	at New England	Tannehill	
Division	al			
Jan. 11	W	at Baltimore	Tannehill	
AFC Championship				
<u>Jan. 19</u>	L	at Kansas City	Tannehill	
Mariota (2-4), Tannehill (7-3, 2-1)				

2018 (9-7)

(-	/		
Date	W-L	Opponent	Starter
Sept. 9	L	at Miami	Mariota
Sept. 16	W	Houston	Gabbert
Sept. 23	W	at Jacksonville	Gabbert
Sept. 30	W	Philadelphia	Mariota
Oct. 7	L	at Buffalo	Mariota
Oct. 14	L	Baltimore	Mariota
Oct. 21	L	at L.A. Chargers	Mariota

	147		
Nov. 5	W	at Dallas	Mariota
Nov. 11	W	New England	Mariota
Nov. 18	L	at Indianapolis	Mariota
Nov. 26	L	at Houston	Mariota
Dec. 2	W	N.Y. Jets	Mariota
Dec. 6	W	Jacksonville	Mariota
Dec. 16	W	at N.Y. Giants	Mariota
Dec. 22	W	Washington	Mariota
Dec. 30	L	Indianapolis	Gabbert

Mariota (7-6), Gabbert (2-1)

2017 (9-7)

2017 (3-7)				
Date	W-L	Opponent	Starter	
Sept. 10	L	Oakland	Mariota	
Sept. 17	W	at Jacksonville	Mariota	
Sept. 24	W	Seattle	Mariota	
Oct. 1	L	at Houston	Mariota	
Oct. 8	L	at Miami	Cassel	
Oct. 16	W	Indianapolis	Mariota	
Oct. 22	W	at Cleveland	Mariota	
Nov. 5	W	Baltimore	Mariota	
Nov. 12	W	Cincinnati	Mariota	
Nov. 16	L	at Pittsburgh	Mariota	
Nov. 26	W	at Indianapolis	Mariota	
Dec. 3	W	Houston	Mariota	
Dec. 10	L	at Arizona	Mariota	
Dec. 17	L	at San Francisco	Mariota	
Dec. 24	L	Los Angeles Rams	Mariota	
Dec. 31	W	Jacksonville	Mariota	
Wild Card				
Jan. 6	W	at Kansas City	Mariota	
Divisional				
Jan. 13	L	at New England	Mariota	
Mariota (9-6, 1-1), Cassel (0-1)				

2016 (9-7)

Date	W-L	Opponent	Starter
Sept. 11	L	Minnesota	Mariota
Sept. 18	W	at Detroit	Mariota
Sept. 25	L	Oakland	Mariota
Oct. 2	L	at Houston	Mariota
Oct. 9	W	at Miami	Mariota
Oct. 16	W	Cleveland	Mariota
Oct. 23	L	Indianapolis	Mariota
Oct. 27	W	Jacksonville	Mariota
Nov. 6	L	at San Diego	Mariota
Nov. 13	W	Green Bay	Mariota
Nov. 20	L	at Indianapolis	Mariota
Nov. 27	W	at Chicago	Mariota
Dec. 11	W	Denver	Mariota
Dec. 18	W	at Kansas City	Mariota
Dec. 24	L	at Jacksonville	Mariota
Jan. 1	W	Houston	Cassel
Mariota	(9.7)	Cassal (4.0)	

Mariota (8-7), Cassel (1-0)

2015 (3-13)

2010 (3-13)				
Date	W-L	Opponent	Starter	
Sept. 13	W	at Tampa Bay	Mariota	
Sept. 20	L	at Cleveland	Mariota	
Sept. 27	L	Indianapolis	Mariota	
Oct. 11	L	Buffalo	Mariota	
Oct. 18	L	Miami	Mariota	
Oct. 25	L	Atlanta	Mettenberger	
Nov. 1	L	at Houston	Mettenberger	
Nov. 8	W	at New Orleans	Mariota	
Nov. 15	L	Carolina	Mariota	
Nov. 19	L	at Jacksonville	Mariota	
Nov. 29	L	Oakland	Mariota	
Dec. 6	W	Jacksonville	Mariota	
Dec. 13	L	at N.Y. Jets	Mariota	





Mantaka	(0.0)	M - 44 I /0	4)
Jan. 3	L	at Indianapolis	Mettenberger
Dec. 27	L	Houston	Mettenberger
Dec. 20	L	at New England	Mariota

Mariota (3-9), Mettenberger (0-4)

2014 (2-14)

\-					
Date	W-L	Opponent	Starter		
Sept. 7	W	at Kansas City	Locker		
Sept. 14	L	Dallas	Locker		
Sept. 21	L	at Cincinnati	Locker		
Sept. 28	L	at Indianapolis	Whitehurst		
Oct. 5	L	Cleveland	Locker		
Oct. 12	W	Jacksonville	Whitehurst		
Oct. 19	L	at Washington	Whitehurst		
Oct. 26	L	Houston	Mettenberger		
Nov. 9	L	at Baltimore	Mettenberger		
Nov. 17	L	Pittsburgh	Mettenberger		
Nov. 23	L	at Philadelphia	Mettenberger		
Nov. 30	L	at Houston	Mettenberger		
Dec. 7	L	N.Y. Giants	Mettenberger		
Dec. 14	L	N.Y. Jets	Locker		
Dec. 18	L	at Jacksonville	Whitehurst		
Dec. 28	L	Indianapolis	Whitehurst		
Looker /	4 4\	Mbitchurch (4.4)	Mattanharmar		

Locker (1-4), Whitehurst (1-4), Mettenberger (0-6)

2013 (7-9)

Date	W-L	Opponent	Starter
Sept. 8	W	at Pittsburgh	Locker
Sept. 15	L	at Houston	Locker
Sept. 22	W	San Diego	Locker
Sept. 29	W	N.Y. Jets	Locker
Oct. 6	L	Kansas City	Fitzpatrick
Oct. 13	L	at Seattle	Fitzpatrick
Oct. 20	L	San Francisco	Locker
Nov. 3	W	at St. Louis	Locker
Nov. 10	L	Jacksonville	Locker
Nov. 14	L	Indianapolis	Fitzpatrick
Nov. 24	W	at Oakland	Fitzpatrick
Dec. 1	L	at Indianapolis	Fitzpatrick
Dec. 8	L	at Denver	Fitzpatrick
Dec. 15	L	Arizona	Fitzpatrick
Dec. 22	W	at Jacksonville	Fitzpatrick
Dec. 29	W	Houston	Fitzpatrick

Locker (4-3), Fitzpatrick (3-6)

2012 (6-10)

,_ ,,	,		
Date	W-L	Opponent	Starter
Sept. 9	L	New England	Locker
Sept. 16	L	at San Diego	Locker
Sept. 23	W	Detroit	Locker
Sept. 30	L	at Houston	Locker
Oct. 7	L	at Minnesota	Hasselbeck
Oct. 11	W	Pittsburgh	Hasselbeck
Oct. 21	W	at Buffalo	Hasselbeck
Oct. 28	L	Indianapolis	Hasselbeck
Nov. 4	L	Chicago	Hasselbeck
Nov. 11	W	at Miami	Locker
Nov. 25	L	at Jacksonville	Locker
Dec. 2	L	Houston	Locker
Dec. 9	L	at Indianapolis	Locker
Dec. 17	W	N.Y. Jets	Locker
Dec. 23	L	at Green Bay	Locker
Dec. 30	W	Jacksonville	Locker

Locker (4-7), Hasselbeck (2-3)

2011 (9-7)

Date	W-L	Opponent	Starter
Sept. 11	L	at Jacksonville	Hasselbeck
Sept. 18	W	Baltimore	Hasselbeck
Sent 25	\٨/	Denver	Hasselheck

Oct. 2	W	at Cleveland	Hasselbeck
Oct. 9	L	at Pittsburgh	Hasselbeck
Oct. 23	L	Houston	Hasselbeck
Oct. 30	W	Indianapolis	Hasselbeck
Nov. 6	L	Cincinnati	Hasselbeck
Nov. 13	W	at Carolina	Hasselbeck
Nov. 20	L	at Atlanta	Hasselbeck
Nov. 27	W	Tampa Bay	Hasselbeck
Dec. 4	W	at Buffalo	Hasselbeck
Dec. 11	L	New Orleans	Hasselbeck
Dec. 18	L	at Indianapolis	Hasselbeck
Dec. 24	W	Jacksonville	Hasselbeck
Jan. 1	W	at Houston	Hasselbeck

Hasselbeck (9-7)

2010 (6-10)

_0.0 (20:0 (0:0)			
Date	W-L	Opponent	Starter	
Sept. 12	W	Oakland	Young	
Sept. 19	L	Pittsburgh	Young	
Sept. 26	W	at N.Y. Giants	Young	
Oct. 3	L	Denver	Young	
Oct. 10	W	at Dallas	Young	
Oct. 18	W	at Jacksonville	Young	
Oct. 24	W	Philadelphia	Collins	
Oct. 31	L	at San Diego	Young	
Nov. 14	L	at Miami	Collins	
Nov. 21	L	Washington	Young	
Nov. 28	L	at Houston	Smith	
Dec. 5	L	Jacksonville	Collins	
Dec. 9	L	Indianapolis	Collins	
Dec. 19	W	Houston	Collins	
Dec. 26	L	at Kansas City	Collins	
Jan. 2	L	at Indianapolis	Collins	

Young (4-4), Collins (2-5), Smith (0-1)

2009 (8-8)

Date	W-L	Opponent	Starter	
Sept. 10	L	at Pittsburgh	Collins	
Sept. 20	L	Houston	Collins	
Sept. 27	L	at N.Y. Jets	Collins	
Oct. 4	L	at Jacksonville	Collins	
Oct. 11	L	Indianapolis	Collins	
Oct. 18	L	at New England	Collins	
Nov. 1	W	Jacksonville	Young	
Nov. 8	W	at San Francisco	Young	
Nov. 15	W	Buffalo	Young	
Nov. 23	W	at Houston	Young	
Nov. 29	W	Arizona	Young	
Dec. 6	L	at Indianapolis	Young	
Dec. 13	W	St. Louis	Young	
Dec. 20	W	Miami	Young	
Dec. 25	L	San Diego	Young	
Jan. 3	W	at Seattle	Young	

Young (8-2), Collins (0-6)

2008 (13-3)

Dec. 28	L	at Indianapolis	Collins
Division	al		
Jan. 10	L(P)	Baltimore	Collins
Young (1-0) Collins (12-3 0-1)			

2007 (10-6)

Date	W-L	Opponent	Starter	
Sept. 9	W	at Jacksonville	Young	
Sept. 16	L	Indianapolis	Young	
Sept. 24	W	at New Orleans	Young	
Oct. 7	W	Atlanta	Young	
Oct. 14	L	at Tampa Bay	Young	
Oct. 21	W	at Houston	Collins	
Oct. 28	W	Oakland	Young	
Nov. 4	W	Carolina	Young	
Nov. 11	L	Jacksonville	Young	
Nov. 19	L	at Denver	Young	
Nov. 25	L	at Cincinnati	Young	
Dec. 2	W	Houston	Young	
Dec. 9	L	San Diego	Young	
Dec. 16	W	at Kansas City	Young	
Dec. 23	W	N.Y. Jets	Young	
Dec. 30	W	at Indianapolis	Young	
Wild Card				
<u>Jan. 6</u>	L (P)	at San Diego	Young	
Young (9-6, 0-1), Collins (1-0)				

2006 (8-8)

(-	-,		
Date	W-L	Opponent	Starter
Sept. 10	L	N.Y. Jets	Collins
Sept. 17	L	at San Diego	Collins
Sept. 24	L	at Miami	Collins
Oct. 1	L	Dallas	Young
Oct. 8	L	at Indianapolis	Young
Oct. 15	W	at Washington	Young
Oct. 29	W	Houston	Young
Nov. 5	L	at Jacksonville	Young
Nov. 12	L	Baltimore	Young
Nov. 19	W	at Philadelphia	Young
Nov. 26	W	N.Y. Giants	Young
Dec. 3	W	Indianapolis	Young
Dec. 10	W	at Houston	Young
Dec. 17	W	Jacksonville	Young
Dec. 24	W	at Buffalo	Young
Dec. 31	L	New England	Young

Young (8-5), Collins (0-3)

2005 (4-12)

Date	W-L	Opponent	Starter
Sept. 11	L	at Pittsburgh	McNair
Sept. 18	W	Baltimore	McNair
Sept. 25	L	at St. Louis	McNair
Oct. 2	L	Indianapolis	McNair
Oct. 9	W	at Houston	McNair
Oct. 16	L	Cincinnati	McNair
Oct. 23	L	at Arizona	Volek
Oct. 30	L	Oakland	McNair
Nov. 6	L	at Cleveland	McNair
Nov. 20	L	Jacksonville	McNair
Nov. 27	W	San Francisco	McNair
Dec. 4	L	at Indianapolis	McNair
Dec. 11	W	Houston	McNair
Dec. 18	L	Seattle	McNair
Dec. 24	L	at Miami	McNair
Jan. 1	L	at Jacksonville	Mauck
McNair (4-10), Volek (0-1), Mauck (0-1)			

2004 (5-11)

2004 (0 11)				
Date	W-L	Opponent	Starter	
Sept.11	W	at Miami	McNair	
Sept.19	L	Indianapolis	McNair	





W

Dec. 21

Pittsburgh

Collins

Sept. 26	L	Jacksonville	McNair
Oct. 3	L	at San Diego	Volek
Oct. 11	W	at Green Bay	McNair
Oct. 17	L	Houston	McNair
Oct. 24	L	at Minnesota	McNair
Oct. 31	W	Cincinnati	Volek
Nov. 14	L	Chicago	Volek
Nov. 21	W	at Jacksonville	McNair
Nov. 28	L	at Houston	McNair
Dec. 5	L	at Indianapolis	Volek
Dec. 13	L	Kansas City	Volek
Dec. 19	L	at Oakland	Volek
Dec. 25	L	Denver	Volek
Jan. 2	W	Detroit	Volek

Volek (2-6), McNair (3-5)

2003 (12-4)

_000 (,			
Date	W-L	Opponent	Starter	
Sept. 7	W	Oakland	McNair	
Sept. 14	L	at Indianapolis	McNair	
Sept. 21	W	New Orleans	McNair	
Sept. 28	W	at Pittsburgh	McNair	
Oct. 5	L	at New England	McNair	
Oct. 12	W	Houston	McNair	
Oct. 19	W	at Carolina	McNair	
Oct. 26	W	at Jacksonville	McNair	
Nov. 9	W	Miami	McNair	
Nov. 16	W	Jacksonville	McNair	
Nov. 23	W	at Atlanta	McNair	
Dec. 1	L	at N.Y. Jets	McNair	
Dec. 7	L	at Indianapolis	McNair	
Dec. 14	W	Buffalo	Volek	
Dec. 21	W	at Houston	McNair	
Dec. 28	W	Tampa Bay	O'Donnell	
Wild Card				
Jan. 3	W (P)	at Baltimore	McNair	
Divisional				
Jan. 10	L (P)	at New England	McNair	
McNair (10-4,	1-1), Volek (1-0),	O'Donnell (1-0)	

2002 (11-5)

Dete	14/ 1	0	Ctantan	
Date	W-L	Opponent	Starter	
Sept. 8	W	Philadelphia	McNair	
Sept. 15	L	at Dallas	McNair	
Sept. 22	L	Cleveland	McNair	
Sept. 28	L	at Oakland	McNair	
Oct. 6	L	Washington	McNair	
Oct. 13	W	Jacksonville	McNair	
Oct. 27	W	at Cincinnati	McNair	
Nov. 3	W	at Indianapolis	McNair	
Nov. 10	W	Houston	McNair	
Nov. 17	W	Pittsburgh	McNair	
Nov. 24	L	at Baltimore	McNair	
Dec. 1	W	at N.Y. Giants	McNair	
Dec. 8	W	Indianapolis	McNair	
Dec. 16	W	New England	McNair	
Dec. 22	W	at Jacksonville	McNair	
Dec. 29	W	at Houston	McNair	
Divisional				
Jan. 11	W (P)	Pittsburgh	McNair	
AFC Championship				
Jan. 19	L (P)	at Oakland	McNair	
McNair (11-5, 1-1)				

2001 (7-9)

Date	W-L	Opponent	Starter
Sept. 9	L	Miami	McNair
Sept. 23	L	at Jacksonville	O'Donnell
Oct. 7	L	at Baltimore	McNair
Oct. 14	W	Tampa Bay	McNair
Oct. 21	W	at Detroit	McNair

Oct. 29	L	at Pittsburgh	McNair	
Nov. 4	W	Jacksonville	McNair	
Nov. 12	L	Baltimore	McNair	
Nov. 18	W	at Cincinnati	McNair	
Nov. 25	L	Pittsburgh	McNair	
Dec. 2	W	at Cleveland	McNair	
Dec. 9	L	at Minnesota	McNair	
Dec. 16	W	Green Bay	McNair	
Dec. 22	W	at Oakland	McNair	
Dec. 30	L	Cleveland	McNair	
Jan. 6	L	Cincinnati	McNair	

McNair (7-8), O'Donnell (0-1)

2000 (13-3)

Date	W-L	Opponent	Starter	
Sept. 3	L	at Buffalo	McNair	
Sept. 10	W	Kansas City	McNair	
Sept. 24	W	at Pittsburgh	O'Donnell	
Oct. 1	W	N.Y. Giants	McNair	
Oct. 8	W	at Cincinnati	McNair	
Oct. 16	W	Jacksonville	McNair	
Oct. 22	W	at Baltimore	McNair	
Oct. 30	W	at Washington	McNair	
Nov. 5	W	Pittsburgh	McNair	
Nov. 12	L	Baltimore	McNair	
Nov. 19	W	Cleveland	McNair	
Nov. 26	L	at Jacksonville	McNair	
Dec. 3	W	at Philadelphia	McNair	
Dec. 10	W	Cincinnati	McNair	
Dec. 17	W	at Cleveland	McNair	
Dec. 25	W	Dallas	McNair	
Divisional				
Jan. 7	L (P)	Baltimore	McNair	
McNair (12-3, 0-1), O'Donnell (1-0)				

1999 (13-3)

13-3 <i>)</i>				
W-L	Opponent	Starter		
W	Cincinnati	McNair		
W	Cleveland	O'Donnell		
W	at Jacksonville	O'Donnell		
L	at San Francisco	O'Donnell		
W	Baltimore	O'Donnell		
W	at New Orleans	O'Donnell		
W	St. Louis	McNair		
L	at Miami	McNair		
W	at Cincinnati	McNair		
W	Pittsburgh	McNair		
W	at Cleveland	McNair		
L	at Baltimore	McNair		
W	Oakland	McNair		
W	Atlanta	McNair		
W	Jacksonville	McNair		
W	at Pittsburgh	McNair		
rd				
W (P)	Buffalo	McNair		
al				
W (P)	at Indianapolis	McNair		
AFC Championship				
W (P)	at Jacksonville	McNair		
Super Bowl XXXIV				
		McNair		
McNair (9-2, 3-1), O'Donnell (4-1)				
	W-L W W L W W L W W W W W W W	W-L Opponent W Cincinnati W Cleveland W at Jacksonville L at San Francisco W Baltimore W at New Orleans W St. Louis L at Miami W at Cincinnati W Pittsburgh W at Cleveland L at Baltimore W Oakland W Atlanta W Jacksonville W at Pittsburgh dW (P) Buffalo al W (P) at Indianapolis ampionship W (P) at Jacksonville owl XXXIV L (P) St. Louis		

1998 (8-8)

Date	W-L	Opponent	Starter
Sept. 6	W	at Cincinnati	McNair
Sept. 13	L	San Diego	McNair
Sept. 20	L	at New England	McNair
Sept. 27	L	Jacksonville	McNair
Oct. 11	W	at Baltimore	McNair
Oct. 18	W	Cincinnati	McNair

Oct. 25	L	Chicago	McNair
Nov. 1	W	at Pittsburgh	McNair
Nov. 8	W	at Tampa Bay	McNair
Nov. 15	W	Pittsburgh	McNair
Nov. 22	L	N.Y. Jets	McNair
Nov. 29	L	at Seattle	McNair
Dec. 6	W	Baltimore	McNair
Dec. 13	W	at Jacksonville	McNair
Dec. 20	L	at Green Bay	McNair
Dec. 26	L	Minnesota	McNair
McNair (8-8)			

1997 (8-8)

Date	W-L	Opponent	Starter	
Aug. 31	W	Oakland	McNair	
Sept. 7	L	at Miami	McNair	
Sept. 21	L	Baltimore	McNair	
Sept. 28	L	at Pittsburgh	McNair	
Oct. 5	L	at Seattle	McNair	
Oct. 12	W	Cincinnati	McNair	
Oct. 19	W	Washington	McNair	
Oct. 26	W	at Arizona	McNair	
Nov. 2	L	Jacksonville	McNair	
Nov. 9	W	N.Y. Giants	McNair	
Nov. 16	L	at Jacksonville	McNair	
Nov. 23	W	Buffalo	McNair	
Nov. 27	W	at Dallas	McNair	
Dec. 4	L	at Cincinnati	McNair	
Dec. 14	L	at Baltimore	McNair	
Dec. 21	W	Pittsburgh	McNair	
McNair (8-8)				

1996 (8-8)

Date	W-L	Opponent	Starter
Sept. 1	L	Kansas City	Chandler
Sept. 8	W	at Jacksonville	Chandler
Sept. 15	W	Baltimore	Chandler
Sept. 29	L	at Pittsburgh	Chandler
Oct. 6	W	at Cincinnati	Chandler
Oct. 13	W	at Atlanta	Chandler
Oct. 20	W	Pittsburgh	Chandler
Oct. 27	L	San Francisco	Chandler
Nov. 3	L	at Seattle	McNair
Nov. 10	W	at New Orleans	Chandler
Nov. 17	L	Miami	Chandler
Nov. 24	L	Carolina	Chandler
Dec. 1	W	N.Y. Jets	McNair
Dec. 8	L	Jacksonville	McNair
Dec. 15	L	Cincinnati	Chandler
Dec. 22	W	at Baltimore	McNair
O1 !!	/0 0		

Chandler (6-6), McNair (2-2)

1995 (7-9)

Date	W-L	Opponent	Starter
Sept. 3	W	at Jacksonville	Chandler
Sept. 10	L	Pittsburgh	Chandler
Sept. 17	L	Cleveland	Furrer
Sept. 24	W	at Cincinnati	Chandler
Oct. 1	L	Jacksonville	Chandler
Oct. 8	L	at Minnesota	Chandler
Oct. 22	L	at Chicago	Chandler
Oct. 29	W	Tampa Bay	Chandler
Nov. 5	W	at Cleveland	Chandler
Nov. 12	L	Cincinnati	Chandler
Nov. 19	L	at Kansas City	Chandler
Nov. 26	W	Denver	Chandler
Dec. 3	L	at Pittsburgh	Chandler
Dec. 10	L	Detroit	Chandler
Dec. 17	W	N.Y. Jets	McNair
Dec. 24	W	Buffalo	McNair
Chandle	r (5-8)	McNair (2-0) F	Furrer (0-1)

Chandler (5-8), McNair (2-0), Furrer (0-1)





1994 (2-14)

Date	W-L	Opponent	Starter
Sept. 4	L	at Indianapolis	Carlson
Sept. 11	L	at Dallas	Richardson
Sept. 18	L	Buffalo	Richardson
Sept. 25	W	Cincinnati	Carlson
Oct. 3	L	at Pittsburgh	Carlson
Oct. 13	L	Cleveland	Richardson
Oct. 24	L	at Philadelphia	Carlson
Oct. 30	L	at L.A. Raiders	Tolliver
Nov. 6	L	Pittsburgh	Carlson
Nov. 13	L	at Cincinnati	Tolliver
Nov. 21	L	N.Y. Giants	Tolliver
Nov. 27	L	at Cleveland	Tolliver
Dec. 4	L	Arizona	Tolliver
Dec. 11	L	Seattle	Tolliver
Dec. 18	L	at Kansas City	Tolliver
Dec. 24	W	N.Y. Jets	Richardson

Tolliver (0-7), Carlson (1-4), Richardson (1-3)

1993 (12-4)

Date	W-L	Opponent	Starter	
Sept. 5	L	at New Orleans	Moon	
Sept. 12	W	Kansas City	Moon	
Sept. 19	L	at San Diego	Moon	
Sept. 26	L	L.A. Rams	Moon	
Oct. 11	L	at Buffalo	Moon	
Oct. 17	W	at New England	Carlson	
Oct. 24	W	Cincinnati	Moon	
Nov. 7	W	Seattle	Moon	
Nov. 14	W	at Cincinnati	Moon	
Nov. 21	W	at Cleveland	Moon	
Nov. 28	W	Pittsburgh	Moon	
Dec. 5	W	Atlanta	Moon	
Dec. 12	W	Cleveland	Moon	
Dec. 19	W	at Pittsburgh	Moon	
Dec. 25	W	at San Francisco	Moon	
Jan. 2	W	N.Y. Jets	Carlson	
Divisional				
Jan. 16	L (P)	Kansas City	Moon	

Moon (10-4, 0-1), Carlson (2-0)

1992 (10-6)

1002 (10 0)				
Date	W-L	Opponent	Starter	
Sept. 6	L	Pittsburgh	Moon	
Sept. 13	W	at Indianapolis	Moon	
Sept. 20	W	Kansas City	Moon	
Sept. 27	W	San Diego	Moon	
Oct. 11	W	at Cincinnati	Moon	
Oct. 18	L	at Denver	Moon	
Oct. 25	W	Cincinnati	Moon	
Nov. 1	L	at Pittsburgh	Moon	
Nov. 8	L	Cleveland	Moon	
Nov. 15	W	at Minnesota	Moon	
Nov. 22	L	at Miami	Carlson	
Nov. 26	W	at Detroit	Carlson	
Dec. 7	W	Chicago	Carlson	
Dec. 13	L	Green Bay	Carlson	
Dec. 20	W	at Cleveland	Carlson	
Dec. 27	W	Buffalo	Carlson	
Wild Card				
Jan. 3	L (P)	at Buffalo	Moon	

Moon (6-4, 0-1), Carlson (4-2)

1991 (11-5)

Date	W-L	Opponent	Starter
Sept. 1	W	L.A. Raiders	Moon
Sept. 8	W	at Cincinnati	Moon
Sept. 16	W	Kansas City	Moon
Sept. 22	L	at New England	Moon
Oct 6	W	Denver	Moon

Oct. 13	W	at N.Y. Jets	Moon	
Oct. 20	W	at Miami	Moon	
Oct. 27	W	Cincinnati	Moon	
Nov. 3	L	at Washington	Moon	
Nov. 10	W	Dallas	Moon	
Nov. 17	W	Cleveland	Moon	
Nov. 24	L	at Pittsburgh	Moon	
Dec. 2	L	Philadelphia	Moon	
Dec. 8	W	Pittsburgh	Moon	
Dec. 15	W	at Cleveland	Moon	
Dec. 21	L	at N.Y. Giants	Moon	
Wild Ca	rd			
Dec. 29	W (P)	N.Y. Jets	Moon	
Divisional				
Jan. 4	L (P)	at Denver	Moon	
Moon (11-5, 1-1)				

1990 (9-7)

Date	W-L	Opponent	Starter	
Sept. 9	L	at Atlanta	Moon	
Sept. 16	L	at Pittsburgh	Moon	
Sept. 23	W	Indianapolis	Moon	
Sept. 30	W	at San Diego	Moon	
Oct. 7	L	San Francisco	Moon	
Oct. 14	W	Cincinnati	Moon	
Oct. 21	W	New Orleans	Moon	
Oct. 28	L	N.Y. Jets	Moon	
Nov. 4	L	at L.A. Rams	Moon	
Nov. 18	W	at Cleveland	Moon	
Nov. 25	W	Buffalo	Moon	
Dec. 2	L	at Seattle	Moon	
Dec. 9	W	Cleveland	Moon	
Dec. 16	W	at Kansas City	Moon	
Dec. 23	L	at Cincinnati	Moon	
Dec. 30	W	Pittsburgh	Carlson	
Wild Card				
Jan. 6	L(P)	at Cincinnati	Carlson	

Moon (8-7), Carlson (1-0, 0-1)

1989 (9-7)

Date	W-Ĺ	Opponent	Starter	
Sept. 10	L	at Minnesota	Moon	
Sept. 17	W	at San Diego	Moon	
Sept. 24	L	Buffalo	Moon	
Oct. 1	W	Miami	Moon	
Oct. 8	L	at New England	Moon	
Oct. 15	W	at Chicago	Moon	
Oct. 22	W	Pittsburgh	Moon	
Oct. 29	L	at Cleveland	Moon	
Nov. 5	W	Detroit	Moon	
Nov. 13	W	Cincinnati	Moon	
Nov. 19	W	L.A. Raiders	Moon	
Nov. 26	L	at Kansas City	Moon	
Dec. 3	W	at Pittsburgh	Moon	
Dec. 10	W	Tampa Bay	Moon	
Dec. 17	L	at Cincinnati	Moon	
Dec. 23	L	Cleveland	Moon	
Wild Car	rd			
Dec. 31	L (P)	Pittsburgh	Moon	
Moon (9-7, 0-1)				

1988 (10-6)

W-L	Opponent	Starter
W	at Indianapolis	Moon
W	L.A. Raiders	Carlson
L	at N.Y. Jets	Carlson
W	New England	Carlson
L	at Philadelphia	Carlson
W	Kansas City	Carlson
W	at Pittsburgh	Moon
L	at Cincinnati	Moon
	W W L W L W	W at Indianapolis W L.A. Raiders L at N.Y. Jets W New England L at Philadelphia W Kansas City W at Pittsburgh

0-4-00	147	\A/ I- !	M		
Oct. 30	W	Washington	Moon		
Nov. 7	W	Cleveland	Moon		
Nov. 13	L	at Seattle	Moon		
Nov. 20	W	Phoenix	Moon		
Nov. 24	W	at Dallas	Moon		
Dec. 4	L	Pittsburgh	Moon		
Dec. 11	W	Cincinnati	Moon		
Dec. 18	L	at Cleveland	Moon		
Wild Ca	rd				
Dec. 24	W (P)	at Cleveland	Moon		
Divisional					
<u>Jan. 1</u>	L (P)	at Buffalo	Moon		
Moon (7-4, 1-1), Carlson (3-2)					

1987 (9-6)

Date	W-L	Opponent	Starter	
Sept. 13	W	L.A. Rams	Moon	
Sept. 20	L	at Buffalo	Moon	
Oct. 4	W	at Denver	Pease	
Oct. 11	W	at Cleveland	Pease	
Oct. 18	L	New England	Pease	
Oct. 25	W	Atlanta	Moon	
Nov. 1	W	at Cincinnati	Moon	
Nov. 8	L	at San Francisco	Moon	
Nov. 15	W	at Pittsburgh	Moon	
Nov. 22	L	Cleveland	Moon	
Nov. 29	L	at Indianapolis	Moon	
Dec. 6	W	San Diego	Moon	
Dec. 13	L	at New Orleans	Moon	
Dec. 20	W	Pittsburgh	Moon	
Dec. 27	W	Cincinnati	Moon	
Wild Cal	rd			
Jan. 3	W (P)	Seattle	Moon	
Division	al			
Jan. 10	L (P)	at Denver	Moon	
Moon (7-5, 1-1), Pease (2-1)				

1986 (5-11)

Date	W-L	Opponent	Starter
Sept. 7	W	at Green Bay	Moon
Sept. 14	L	Cleveland	Moon
Sept. 21	L	at Kansas City	Moon
Sept. 28	L	Pittsburgh	Moon
Oct. 5	L	at Detroit	Moon
Oct. 12	L	Chicago	Moon
Oct. 19	L	at Cincinnati	Moon
Oct. 26	L	L.A. Raiders	Moon
Nov. 2	L	at Miami	Moon
Nov. 9	W	Cincinnati	Moon
Nov. 16	L	at Pittsburgh	Moon
Nov. 23	W	Indianapolis	Moon
Nov. 30	L	at Cleveland	Moon
Dec. 7	L	at San Diego	Luck
Dec. 14	W	Minnesota	Moon
Dec. 21	W	Buffalo	Moon
Moon (5	-10), L	uck (0-1)	

1985 (5-11)

	,		
Date	W-L	Opponent	Starter
Sept. 8	W	Miami	Moon
Sept. 15	L	at Washington	Moon
Sept. 22	L	at Pittsburgh	Moon
Sept. 29	L	Dallas	Moon
Oct. 6	L	at Denver	Moon
Oct. 13	L	Cleveland	Moon
Oct. 20	W	Cincinnati	Moon
Oct. 27	W	at St. Louis	Moon
Nov. 3	W	Kansas City	Moon
Nov. 10	L	at Buffalo	Moon
Nov. 17	L	Pittsburgh	Moon
Nov. 24	W	San Diego	Luck





Dec. 1	L	at Cincinnati	Luck	
Dec. 8	L	N.Y. Giants	Moon	
Dec. 15	L	at Cleveland	Moon	
Dec. 22	L	at Indianapolis	Moon	

Moon (4-10), Luck (1-1)

1984 (3-13)

Date	W-L	Opponent	Starter
Sept. 2	L	L.A. Raiders	Moon
Sept. 9	L	Indianapolis	Moon
Sept. 16	L	at San Diego	Moon
Sept. 23	L	at Atlanta	Moon
Sept. 30	L	New Orleans	Moon
Oct. 7	L	at Cincinnati	Moon
Oct. 14	L	at Miami	Moon
Oct. 21	L	San Francisco	Moon
Oct. 28	L	Cincinnati	Moon
Nov. 4	L	at Pittsburgh	Moon
Nov. 11	W	at Kansas City	Moon
Nov. 18	W	N.Y. Jets	Moon
Nov. 25	L	at Cleveland	Moon
Dec. 2	W	Pittsburgh	Moon
Dec. 9	L	at L.A. Rams	Moon
Dec. 16	L	Cleveland	Moon

Moon (3-13)

1983 (2-14)

Date	W-L	Opponent	Starter	
Sept. 4	L	Green Bay	Manning	
Sept. 11	L	at L.A. Raiders	Manning	
Sept. 18	L	Pittsburgh	Manning	
Sept. 25	L	at Buffalo	Nielsen	
Oct. 2	L	at Pittsburgh	Nielsen	
Oct. 9	L	Denver	Nielsen	
Oct. 16	L	at Minnesota	Nielsen	
Oct. 23	L	Kansas City	Nielsen	
Oct. 30	L	at Cleveland	Nielsen	
Nov. 6	L	Cincinnati	Nielsen	
Nov. 13	W	Detroit	Luck	
Nov. 20	L	at Cincinnati	Luck	
Nov. 27	L	at Tampa Bay	Luck	
Dec. 4	L	Miami	Luck	
Dec. 11	W	Cleveland	Luck	
Dec. 18	L	at Baltimore	Luck	
Nielsen (0-7), Luck (2-4), Manning (0-3)				

1982 (1-8)

1302 (1-0 <i>)</i>			
Date	W-L	Opponent	Starter	
Sept. 12	L	at Cincinnati	Nielsen	
Sept. 19	W	Seattle	Nielsen	
Nov. 21	L	Pittsburgh	Nielsen	
Nov. 28	L	at New England	Manning	
Dec. 5	L	at N.Y. Giants	Manning	
Dec. 13	L	Dallas	Manning	
Dec. 19	L	at Philadelphia	Manning	
Dec. 26	L	Cleveland	Manning	
Jan. 2	L	Cincinnati	Nielsen	

Nielsen (1-3), Manning (0-5)

1981 (7-9)

	,		
Date	W-L	Opponent	Starter
Sept. 6	W	at L.A. Rams	Stabler
Sept. 13	W	at Cleveland	Stabler
Sept. 20	L	Miami	Stabler
Sept. 27	L	at N.Y. Jets	Stabler
Oct. 4	W	Cincinnati	Stabler
Oct. 11	W	Seattle	Stabler
Oct. 18	L	at New England	Stabler
Oct. 26	L	at Pittsburgh	Stabler
Nov. 1	L	at Cincinnati	Stabler
Nov 8	\/\/	Oakland	Reaves

Nov. 15	L	at Kansas City	Reaves
Nov. 22	L	New Orleans	Stabler
Nov. 29	L	Atlanta	Stabler
Dec. 3	W	Cleveland	Stabler
Dec. 13	L	at San Francisco	Nielsen
Dec. 20	W	Pittsburgh	Nielsen

Stabler (5-7), Reaves (1-1), Nielsen (1-1)

1980 (11-5)

Date	W-L	Opponent	Starter	
Sept. 7	L	at Pittsburgh	Stabler	
Sept.15	W	at Cleveland	Stabler	
Sept. 21	W	Baltimore	Stabler	
Sept. 28	W	at Cincinnati	Stabler	
Oct. 5	L	Seattle	Stabler	
Oct. 12	L	at Kansas City	Stabler	
Oct. 19	W	Tampa Bay	Stabler	
Oct. 26	W	Cincinnati	Stabler	
Nov. 2	W	at Denver	Stabler	
Nov. 10	W	New England	Stabler	
Nov. 16	W	at Chicago	Stabler	
Nov. 23	L	at N.Y. Jets	Stabler	
Nov. 30	L	Cleveland	Stabler	
Dec. 4	W	Pittsburgh	Stabler	
Dec. 14	W	at Green Bay	Stabler	
Dec. 21	W	Minnesota	Stabler	
Wild Card				
Dec. 28	L(P)	at Oakland	Stabler	

Stabler (11-5, 0-1)

1979 (11-5)

10.0 (11.0)				
Date	W-L	Opponent	Starter	
Sept. 2	W	at Washington	Pastorini	
Sept. 9	L	at Pittsburgh	Pastorini	
Sept. 16	W	Kansas City	Nielsen	
Sept. 23	W	at Cincinnati	Pastorini	
Sept. 30	W	Cleveland	Pastorini	
Oct. 7	L	St. Louis	Pastorini	
Oct. 14	W	at Baltimore	Pastorini	
Oct. 21	L	at Seattle	Pastorini	
Oct. 28	W	N.Y. Jets	Pastorini	
Nov. 5	W	at Miami	Pastorini	
Nov. 11	W	Oakland	Pastorini	
Nov. 18	W	Cincinnati	Pastorini	
Nov. 22	W	at Dallas	Pastorini	
Dec. 2	L	at Cleveland	Pastorini	
Dec. 10	W	Pittsburgh	Pastorini	
Dec. 16	L	Philadelphia	Pastorini	
Wild Car	rd			
Dec. 23	W (P)	Denver	Pastorini	
Divisional				
Dec. 29	W (P)	at San Diego	Nielsen	
AFC Cha	ampio	nship		
Jan. 6	L (P)	at Pittsburgh	Pastorini	
Pastorini (10-5, 1-1), Nielsen (1-0, 1-0)				

1978 (10-6)

Date	W-L	Opponent	Starter
Sept. 3	L	at Atlanta	Pastorini
Sept. 10	W	at Kansas City	Pastorini
Sept. 17	W	San Francisco	Pastorini
Sept. 24	L	L.A. Rams	Pastorini
Oct. 1	W	at Cleveland	Pastorini
Oct. 8	L	at Oakland	Pastorini
Oct. 15	W	Buffalo	Pastorini
Oct. 23	W	at Pittsburgh	Pastorini
Oct. 29	L	at Cincinnati	Pastorini
Nov. 5	W	Cleveland	Pastorini
Nov. 12	W	at New England	Pastorini
Nov. 20	W	Miami	Pastorini
Nov. 26	W	Cincinnati	Pastorini

Dec. 3	L	Pittsburgh	Pastorini			
Dec. 10	W	at New Orleans	Pastorini			
Dec. 17	L	San Diego	Pastorini			
Wild Ca	rd					
Dec. 24	W (P)	at Miami	Pastorini			
Divisional						
Dec. 31	W (P)	at New England	Pastorini			
AFC Championship						
Jan. 7	L (P)	at Pittsburgh	Pastorini			
Pastorii	Pastorini (10-6, 2-1)					

1977 (8-6)

Date	W-L	Opponent	Starter
Sept. 18	W	N.Y. Jets	Pastorini
Sept. 25	W	at Green Bay	Pastorini
Oct. 2	L	at Miami	Pastorini
Oct. 9	W	Pittsburgh	Pastorini
Oct. 16	L	Cleveland	Hadl
Oct. 23	L	at Pittsburgh	Pastorini
Oct. 30	L	at Cincinnati	Hadl
Nov. 6	W	Chicago	Pastorini
Nov. 13	L	at Oakland	Pastorini
Nov. 20	W	at Seattle	Pastorini
Nov. 27	W	Kansas City	Pastorini
Dec. 4	L	Denver	Pastorini
Dec. 11	W	at Cleveland	Pastorini
Dec. 18	W	Cincinnati	Pastorini
Dootovin	: /0 4	Hadl (0.2)	

Pastorini (8-4), Hadl (0-2)

1976 (5-9)

Date	W-L	Opponent	Starter
Sept. 12	W	Tampa Bay	Pastorini
Sept. 19	W	at Buffalo	Pastorini
Sept. 26	L	Oakland	Pastorini
Oct. 3	W	at New Orleans	Pastorini
Oct. 10	W	Denver	Pastorini
Oct. 17	L	at San Diego	Pastorini
Oct. 24	L	Cincinnati	Pastorini
Nov. 1	L	at Baltimore	Pastorini
Nov. 7	L	Cleveland	Pastorini
Nov. 14	L	at Cincinnati	Hadl
Nov. 21	L	at Pittsburgh	Hadl
Nov. 28	W	Atlanta	Hadl
Dec. 5	L	at Cleveland	Hadl
Dec. 11	L	Pittsburgh	Pastorini
Pastorin	i (4-6)) Hadl (1-3)	

Pastorini (4-6), Hadl (1-3)

1975 (10-4)

Date	W-L	Opponent	Starter
Sept. 21	W	at New England	Pastorini
Sept. 28	W	San Diego	Pastorini
Oct. 5	L	Cincinnati	Pastorini
Oct. 12	W	at Cleveland	Pastorini
Oct. 19	W	Washington	Pastorini
Oct. 26	W	Detroit	Pastorini
Nov. 2	W	at Kansas City	Pastorini
Nov. 9	L	at Pittsburgh	Pastorini
Nov. 16	W	Miami	Pastorini
Nov. 24	L	Pittsburgh	Pastorini
Nov. 30	L	at Cincinnati	Pastorini
Dec. 7	W	at San Francisco	Pastorini
Dec. 14	W	at Oakland	Pastorini
Dec. 21	W	Cleveland	Pastorini
Pastorini (10-4)			

1974 (7-7)

1317(1	-11		
Date	W-L	Opponent	Starter
Sept. 15	W	San Diego	Dickey
Sept. 22	L	at Cleveland	Dickey
Sept. 29	L	Kansas City	Dickey
Oct. 6	L	Pittsburgh	Dickey





Oct. 13	L	at Minnesota	Pastorini
Oct. 20	L	St. Louis	Pastorini
Oct. 27	W	at Cincinnati	Pastorini
Nov. 3	W	at N.Y. Jets	Pastorini
Nov. 10	W	at Buffalo	Pastorini
Nov. 17	W	Cincinnati	Pastorini
Nov. 24	L	Dallas	Pastorini
Dec. 1	W	at Pittsburgh	Pastorini
Dec. 8	L	at Denver	Pastorini
Dec. 15	W	Cleveland	Pastorini

Pastorini (6-4), Dickey (1-3)

1973 (1-13)

Date	W-L	Opponent	Starter
Sept. 16	L	at N.Y. Giants	Pastorini
Sept. 23	L	at Cincinnati	Pastorini
Sept. 30	L	Pittsburgh	Pastorini
Oct. 7	L	L.A. Rams	Pastorini
Oct. 14	L	Denver	Pastorini
Oct. 21	L	at Cleveland	Pastorini
Oct. 28	L	at Chicago	Pastorini
Nov. 4	W	at Baltimore	Dickey
Nov. 11	L	Cleveland	Dickey
Nov. 18	L	at Kansas City	Dickey
Nov. 25	L	New England	Dickey
Dec. 2	L	Oakland	Pastorini
Dec. 9	L	at Pittsburgh	Pastorini
Dec. 16	L	Cincinnati	Pastorini

Pastorini (0-10), Dickey (1-3)

1972 (1-13)

Date	W-L	Opponent	Starter
Sept. 17	L	at Denver	Pastorini
Sept. 24	L	at Miami	Pastorini
Oct. 1	W	N.Y. Jets	Pastorini
Oct. 9	L	Oakland	Pastorini
Oct. 15	L	at Pittsburgh	Pastorini
Oct. 22	L	Cleveland	Pastorini
Oct. 29	L	at Cincinnati	Pastorini
Nov. 5	L	at Cleveland	Pastorini
Nov. 12	L	Philadelphia	Pastorini
Nov. 19	L	Green Bay	Pastorini
Nov. 26	L	at San Diego	Pastorini
Dec. 3	L	at Atlanta	Nix
Dec. 10	L	Pittsburgh	Pastorini
Dec. 17	L	Cincinnati	Nix

Pastorini (1-11), Nix (0-2)

1971 (4-9-1)

137 1 (4-3-1)			
Date	W-L	Opponent	Starter
Sept. 19	L	at Cleveland	Johnson
Sept. 26	L	Kansas City	Johnson
Oct. 3	Τ	New Orleans	Dickey
Oct. 10	L	at Washington	Johnson
Oct. 17	L	Detroit	Pastorini
Oct. 24	L	at Pittsburgh	Pastorini
Oct. 31	W	Cincinnati	Pastorini
Nov. 7	L	at New England	Pastorini
Nov. 14	L	at Oakland	Dickey
Nov. 21	L	at Cincinnati	Pastorini
Nov. 28	L	Cleveland	Johnson
Dec. 5	W	Pittsburgh	Pastorini
Dec. 12	W	at Buffalo	Pastorini
Dec. 19	W	San Diego	Pastorini
Johnson	า (0-4)	, Pastorini (4-4),	Dickey (0-1-1)

1970 (3-10-1)

1010(, , ,	• /		
Date	W-L	Opponent	Starter	
Sept. 20	W	at Pittsburgh	Johnson	
Sept. 27	L	Miami	Johnson	
Oct. 4	W	at Cincinnati	Johnson	
Oct. 11	L	Baltimore	Johnson	

Oct. 18	L	Pittsburgh	Johnson
Oct. 25	Τ	at San Diego	Rhome
Nov. 1	L	at St. Louis	Rhome
Nov. 8	L	at Kansas City	Johnson
Nov. 15	L	San Francisco	Johnson
Nov. 22	L	at Cleveland	Johnson
Nov. 29	W	Denver	Johnson
Dec. 7	L	Cleveland	Johnson
Dec. 13	L	Cincinnati	Rhome
Dec. 20	L	at Dallas	Rhome

Johnson (3-7), Rhome (0-3-1)

1969 (6-6-2)

Date	W-L	Opponent	Starter
Sept.14	L	at Oakland	Beathard
Sept. 21	W	at Buffalo	Beathard
Sept. 28	W	Miami	Beathard
Oct. 5	W	Buffalo	Beathard
Oct. 12	L	at Kansas City	Beathard
Oct. 20	L	at N.Y. Jets	Beathard
Oct. 26	W	Denver	Beathard
Nov. 2	L	at Boston	Beathard
Nov. 9	Т	Cincinnati	Trull
Nov. 16	Т	at Denver	Trull
Nov. 23	W	at Miami	Beathard
Nov. 27	L	San Diego	Beathard
Dec. 6	L	N.Y. Jets	Trull
Dec. 14	W	Boston	Beathard
Playoff			
Dec. 21	L (P)	at Oakland	Beathard

Beathard (6-5, 0-1), Trull (0-1-2)

1968 (7-7)

Date W-L		Opponent	Starter
Sept. 9	L	Kansas City	Beathard
Sept. 14	W	at Miami	Beathard
Sept. 21	L	at San Diego	Beathard
Sept. 29	L	Oakland	Beathard
Oct. 6	L	Miami	Davis
Oct. 13	W	at Boston	Davis
Oct. 20	L	N.Y. Jets	Davis
Oct. 27	W	at Buffalo	Trull
Nov. 3	W	at Cincinnati	Trull
Nov. 10	L	at N.Y. Jets	Trull
Nov. 17	W	Denver	Beathard
Nov. 28	L	at Kansas City	Beathard
Dec. 7	W	Buffalo	Beathard
Dec. 15	W	Boston	Trull

Beathard (3-4), Trull (3-1), Davis (1-2)

1967 (9-4-1)

Date	W-L	Opponent	Starter	
Sept. 9	L	Kansas City	Lee	
Sept. 17	W	at Buffalo	Lee	
Sept. 24	L	at San Diego	Lee	
Oct. 1	W	Denver	Davis	
Oct. 15	Τ	at N.Y. Jets	Davis	
Oct. 22	W	at Kansas City	Beathard	
Oct.29	W	Buffalo	Beathard	
Nov. 5	L	at Boston	Beathard	
Nov. 12	W	at Denver	Beathard	
Nov. 26	W	Boston	Beathard	
Dec. 3	W	Miami	Beathard	
Dec. 10	L	Oakland	Beathard	
Dec. 16	W	San Diego	Beathard	
Dec. 23	W	at Miami	Beathard	
AFL Cha	ampio	nship		
Dec. 31	L (P)	at Oakland	Beathard	
Reathar	d (7-2	0-1) Lee (1-2) I	Davis (1-0-1)	

1966 (3-11)

Date	44-L	Opponent	Starter
Sept. 3	W	Denver	Blanda
Sept. 10	W	Oakland	Blanda
Sept. 18	L	at N.Y. Jets	Blanda
Sept. 25	L	at Buffalo	Blanda
Oct. 2	L	at Denver	Blanda
Oct. 16	W	N.Y. Jets	Blanda
Oct. 23	L	Miami	Blanda
Oct. 30	L	at Kansas City	Blanda
Nov. 6	L	at Oakland	Trull
Nov. 13	L	at Boston	Trull
Nov. 20	L	Buffalo	Trull
Dec. 4	L	San Diego	Trull
Dec. 11	L	Boston	Humphrey
Dec. 18	L	at Miami	Trull
Blanda (3-5), 1	Frull (0-5), Hump	hrey (0-1)

1965 (4-10)

(,		
Date	W-L	Opponent	Starter
Sept. 12	W	N.Y. Jets	Blanda
Sept. 19	W	Boston	Blanda
Sept. 26	L	at Oakland	Blanda
Oct. 3	L	at San Diego	Blanda
Oct. 17	L	at Denver	Blanda
Oct. 24	W	Kansas City	Trull
Oct. 31	W	at Buffalo	Trull
Nov. 7	L	Oakland	Blanda
Nov. 14	L	Denver	Blanda
Nov. 21	L	at N.Y. Jets	Blanda
Nov. 28	L	at Kansas City	Blanda
Dec. 5	L	Buffalo	Blanda
Dec. 12	L	San Diego	Trull
Dec. 18	L	at Boston	Blanda

Blanda (2-9), Trull (2-1)

1964 (4-10)

Date	W-L	Opponent	Starter					
Sept. 12	L	at San Diego	Blanda					
Sept. 19	W	Oakland	Blanda					
Sept. 27	W	at Denver	Blanda					
Oct. 4	L	at Kansas City	Blanda					
Oct. 11	L	Buffalo	Blanda					
Oct. 17	L	at N.Y. Jets	Blanda					
Oct. 25	L	San Diego	Blanda					
Nov. 1	L	at Buffalo	Blanda					
Nov. 6	L	at Boston	Blanda					
Nov. 15	L	at Oakland	Blanda					
Nov. 22	L	Kansas City	Trull					
Nov. 29	L	Boston	Blanda					
Dec. 13	W	N.Y. Jets	Blanda					
Dec. 20	W	Denver	Blanda					
Blanda (Blanda (4-9), Trull (0-1)							

1963 (6-8)

1000 (, 0,			
Date	W-L	Opponent	Starter	
Sept. 7	L	Oakland	Blanda	
Sept. 14	W	Denver	Blanda	
Sept. 22	L	at N.Y. Jets	Blanda	
Sept. 28	W	Buffalo	Blanda	
Oct. 6	L	Kansas City	Blanda	
Oct. 13	W	Denver	Blanda	
Oct. 20	W	Buffalo	Blanda	
Oct. 27	W	Kansas City	Blanda	
Nov. 1	L	at Boston	Blanda	
Nov. 10	W	N.Y. Jets	Blanda	
Dec. 1	L	at San Diego	Blanda	
Dec. 8	L	Boston	Blanda	
Dec. 15	L	San Diego	Lee	
Dec. 22	L	at Oakland	Blanda	
Dlanda /	6 7\ I	00 (0.1)		

Blanda (6-7), Lee (0-1)





1962 (1	1-3)			Oct. 1	L	at Dallas	Blanda	Nov. 6	W	at Denver	Blanda
•	W-L	Opponent	Starter	Oct. 8	L	Buffalo	Lee	Nov. 13	L	at L.A. Chargers	Blanda
Sept. 9	W	at Buffalo	Blanda	Oct. 13	Т	at Boston	Lee	Nov. 20	W	Denver	Lee
Sept. 16	L	at Boston	Blanda	Oct. 22	W	Dallas	Lee	Nov. 25	W	at Boston	Lee
Sept. 23	W	at San Diego	Blanda	Oct. 29	W	at Buffalo	Blanda	Dec. 4	L	at Dallas	Lee
Oct. 7	W	Buffalo	Blanda	Nov. 5	W	at Denver	Blanda	Dec. 11	W	Buffalo	Blanda
Oct. 14	W	N.Y. Titans	Blanda	Nov. 12	W	Boston	Blanda	Dec. 18	W	Boston	Blanda
Oct. 21	L	at Denver	Blanda	Nov. 19	W	N.Y. Titans	Blanda	AFL Cha	ampic	nship	
Oct. 28	L	Dallas	Blanda	Nov. 26	W	Denver	Blanda	Jan. 1	W (P)	L.A. Chargers	Blanda
Nov. 4	W	at Dallas	Blanda	Dec. 3	W	San Diego	Blanda	Blanda (8-3, 1	-0), Lee (2-1)	
Nov. 11	W	at Oakland	Blanda	Dec. 10	W	at N.Y. Titans	Blanda				
Nov. 18	W	Boston	Blanda	Dec. 17	W	at Oakland	Blanda				
Nov. 25	W	San Diego	Blanda	AFL Cha	mpio	nship					
Dec. 2	W	Denver	Blanda	Dec. 24 \	W (P)	at San Diego	Blanda				
Dec. 9	W	Oakland	Blanda	Blanda (9-2, 1	-0), Lee (1-1-1)					
Dec. 15	W	at N.Y. Titans	Blanda								
AFL Cha	mpio	nship		1960 (1	(0-4)						
Dec. 23	L (P)	Dallas	Blanda	Date	W-L	Opponent	Starter				
Blanda (11-3,	0-1)		Sept. 11	W	at Oakland	Blanda				
				Sept. 18	W	L.A. Chargers	Blanda				
1961 (1	0-3-	1)		Sept. 25	L	Oakland	Blanda				
Date	W-L	Opponent	Starter	Oct. 9	W	N.Y. Titans	Blanda				
Sept. 9	W	Oakland	Blanda	Oct. 16	W	Dallas	Blanda				
Sept. 24	L	at San Diego	Blanda	Oct. 23	W	at N.Y. Titans	Blanda				
	_			Oct. 30	L	at Buffalo	Blanda				

ALL-TIME ALL-PRO SELECTIONS

AFL ALL-PRO

1960 George Blanda, QB (Honorable Mention, UPI) Billy Cannon, RB (Second Team, UPI, OF) Mike Dukes, LB (First Team, UPI) Don Floyd, DE (Honorable Mention, UPI) Bill Groman, E (First Team, UPI, OF) Charlie Hennigan, RB (Honorable Mention, UPI) Al Jamison, T (First Team, AP, Second Team OF) Mark Johnston, S (First Team, AP, Second Team, UPI, OF) Rich Michael, T (First Team, UPI, OF) Dennit Morris, LB (Second Team OF, Honorable Mention, UPI) Jim Norton, S (Honorable Mention, UPI) Hugh Pitts, LB (Honorable Mention, UPI) Dave Smith, (First Team, AP, UPI, OF) Julian Spence, CB (First Team, UPI) Orville Trask, DT (Second Team, UPI, OF) Fred Wallner, T (Honorable Mention, UPI) 1961 Tony Banfield, CB (First Team, AP, UPI, OF, SN, Second Team, NY) George Blanda, QB (First Team, AP, UPI, OF, SN, NY) Billy Cannon, HB (First Team, AP, UPI, OF, SN, NY) Don Floyd, DE (First Team, OF) Bill Groman, E (First Team, AP, SN, Second Team, UPI, NY) Charlie Hennigan, E (First Team, AP, UPI, OF, SN, NY) Ed Husmann, DT (Second Team, UPI, NY) Al Jamison, T (First Team, AP, UPI, OF, SN, NY) Mark Johnston, S (First Team, NY) Jim Norton, S (Second Team, UPI, NY) Bob Schmidt, C (Second Team, OF) Bob Talamini, G (Second Team, OF, UPI) Charley Tolar, FB (Second Team, UPI, OF) 1962 Tony Banfield, CB, (First Team, AP, UPI, OF) George Blanda, QB (Second Team, AP, UPI) Doug Cline, OLB (Second Team, AP UPI) Don Floyd, DE (First Team, AP, UPI, OF) Charlie Hennigan, E (First Team, AP, UPI, OF) Ed Husmann, DT (First Team AP, UPI) Al Jamison, T (First Team, AP, UPI) Jim Norton, S (First Team, UPI, Second Team, AP) Bob Schmidt, C (Second Team, AP, UPI) Bob Talamini, G (First Team UPI, OF)

Charley Tolar, FB (Second Team, AP, UPI)

1963 Tony Banfield, CB (First Team, AP, UPI, OF, PF)

Doug Cline, OLB (Second Team, AP, NY, UPI) Don Floyd, DE (Second Team, NY) Fred Glick, S (First Team, AP, UPI, OF, NEA, NY) Charlie Hennigan, E (Second Team, NEA, NY, Honorable Mention, Ed Husmann, DT (Second Team, UPI) Bobby Jancik, S (Second Team, NY, Honorable Mention, AP, UPI) Rich Michael, T (Honorable Mention, UPI) Bob Schmidt, C (Second Team, UPI, NEA) Bob Talamini, G (First Team, AP, OF, NEA, NY, Second Team, UPI) Hogan Wharton, G (Honorable Mention, AP) 1964 Sonny Bishop, T (Second Team, UPI) Sid Blanks, T (Second Team, UPI) Don Floyd, DE (Second Team, UPI) Fred Glick, S (First Team, OF, Second Team, NEA) Charlie Hennigan, E (First Team, AP, UPI, NEA, OF, NY) Pete Jaguess, CB (Second Team, AP) Bob Talamini, G (First Team, NEA, OF, Second Team, AP, UPI, NY) 1965 Sonny Bishop, G (Second Team, NY) Ode Burrell, RB (Second Team, NY) Willie Frazier, TE (First Team, AP, UPI, OF, NEA, NY) W.K. Hicks, CB (Second Team, AP, UPI, NY) Bob Talamini, G (First Team, AP, UPI, OF, NY) 1966 Johnny Baker, OLB (Second Team, NEA) George Blanda, K (Second Team, NY) Walter Suggs, T (Second Team, UPI, NEA) Bob Talamini, G (First Team, OF, Second Team, UPI, NEA, NY) 1967 Miller Farr, CB (First Team, AP, UPI, NEA, SN, FN, NY, DE) Hoyle Granger, RB (Second Team, AP, UPI, NEA) Pat Holmes, DE (First Team, AP, UPI, NEA, FN, DE, Second Team, SN, NY) Bobby Maples, C (Second Team, AP, UPI, NY) Jim Norton, S (First Team, FN, DE, Second Team, AP, UPI, NY) Walter Suggs, T (First Team, SN, FN, Second Team, AP, UPI, NEA) Bob Talamini, G (First Team, AP, UPI, NEA, SN, FN, DE) George Webster, OL (First Team, AP, UPI, NEA, SN, FN, NY, DE) 1968 Miller Farr, CB (First Team, PF, AP, UPI, NEA, SN, FN, NY, FW) Hoyle Granger, RB (Second Team, FN) Ken Houston, S (Second Team, SN, NEA) Alvin Reed, TE (First Team, SN, FN, NY, Second Team, AP, UPI) Walter Suggs, T (First Team, SN, Second Team, AP, UPI, NEA, FN)

George Webster, OLB (First Team, PF, WA, AP, UPI, NEA, SN, FN,

George Blanda, QB (Second Team, AP, NY)





61

NY, FW)

1969 Elvin Bethea, DE (Second Team, UPI)

Sonny Bishop, G (Second Team, SN, Honorable Mention, UPI)

Garland Boyette, MLB (Honorable Mention, UPI)

Miller Farr, CB (First Team, SN, Second Team, AP, UPI, NEA, NY,

Hoyle Granger, RB (Second Team, SI, Honorable Mention, UPI, PF) Ken Houston, S (First Team, NY, SI, Second Team, AP, UPI, SN,

Alvin Reed, TE (First Team, SN, Second Team, AP, UPI, NEA, NY, SI, PF)

Tom Regner, G (Honorable Mention, UPI)

George Webster, OLB (First Team, WA, AP, UPI, NEA, SN, NY, SI, PF, Second Team, HF, NEA)

Walter Suggs, T (Second Team, AP, UPI, NEA, NY)

NFL ALL-PRO

- 1970 Ken Houston, S (Second Team, NEA)
- 1971 Ken Houston, S (First Team, DZ, TP, FW, Second Team, WA, NEA, FN)
- 1972 Ken Houston, S (Second Team, WA, NEA)
- 1973 Elvin Bethea, DE (Second Team, NEA)
- 1975 Elvin Bethea, DE (First Team, FN, CP, Second Team, AP, NEA) Robert Brazile, OLB (First Team, DZ) Curley Culp, DT (First Team, AP, WA, NEA, NY, FW) Billy Johnson, KR (First Tean, FW, Second Team, FN)
- 1976 Robert Brazile, OLB (First Team, WA, FN, NY, Second Team, AP)
- 1977 Robert Brazile, OLB (First Team, NEA, Second Team, AP) Ken Burrough, WR (Second Team, AP, NEA) Curley Culp, DT (Second Team, NEA) Billy Johnson, KR (First Team, AP, WA, TP, NY, FX, CP, RS, FW)
- 1978 Elvin Bethea, DE (Second Team, NEA) Robert Brazile, OLB (First Team, AP, WA, NEA, CP, FW) Earl Campbell, RB (First Team, AP, WA, NEA, CP, DZ, NY, FX, FW) Curley Culp, DT (Second Team, AP, NEA)
- 1979 Elvin Bethea, DE (Second Team, AP)

Robert Brazile, OLB (First Team, AP, FW, NEA, WA)

Earl Campbell, RB (First Team, AP, SN, FW, NEA, WA)

Curly Culp, DT (Second Team, AP)

Toni Fritsch, PK (First Team, AP, WA, NEA, DZ)

Leon Gray, T (First Team, AP, WA, NEA, CP, FW)

Vernon Perry, S (First Team, DZ)

Mike Reinfeldt, S (First Team, AP, WA, NEA, CP, NY, FX, FW)

1980 Gregg Bingham, ILB (First Team, FX)

Robert Brazile, OLB (First Team, WA, NEA, SN, CP, FD, FX, FW, Second Team, AP)

Earl Campbell, RB (First Team, AP, WA, NEA, SN, CP, FD, DZ, NY, FX. FW)

Leon Gray, T (First Team, AP, WA, SN, FD, FW, Second Team, NEA)

Bob Young, G (First Team, FD)

1981 Greag Bingham, ILB (Honorable Mention, DH)

Robert Brazile, OLB (Second Team, AP, DH)

Earl Campbell, RB (First Team, CP, Second Team, DH)

Dave Casper, TE (Honorable Mention, DH)

Vernon Perry, S (First Team, CP, Honorable Mention, DH)

- 1982 Earl Campbell, RB (Honorable Mention, DH)
- Dave Casper, TE (Honorable Mention, OA) 1983 Earl Campbell, RB (Honorable Mention, DH)
 - Mike Munchak, G (Second Team, NEA)
- 1984 Mike Munchak, G (Second Team, NEA, DH)
- 1985 Bo Eason, S (Second Team, NEA)

Bruce Matthews, T (Honorable Mention, DH)

Mike Munchak, T (First Team, FD, Second Team, AP, NEA, DH)

1986 Bruce Matthews, T (Third Team, GN)

1987 Keith Bostic, S (First Team, NEA, FD, FI, Second Team, AP, DH)

Ray Childress, DE (Honorable Mention, DH)

Ernest Givins, WR (Honorable Mention, DH)

Warren Moon, QB (Honorable Mention, DH)

Mike Munchak, G (First Team, AP, WA, NEA, SN, FO, FD, TP, DH) Mike Rozier, RB (Honorable Mention, DH)

1988 Patrick Allen, CB (Honorable Mention, AP) Keith Bostic, S (Honorable Mention, AP)

Ray Childress, DE (Second Team, AP, NEA, CP, FD, Honorable

LEGEND

- AP -**Associated Press**
- CP -College & Pro Football Newsweekly
- DMN -**Dallas Morning News**
- DB -Dick Butkus Football Network
- DE -**Detroit News**
- DH -Don Heinrich (Pro Football Scouts)
- DP -Diet Pepsi Rookie Rookie of the Year
- DZ -Paul Zimmerman (N.Y. Post, 1969 -78; Sports III., 1979-present)
- FD -Football Digest
- FI -NFL Films
- FN -Football News
- FO-Gordon Forbes, USA Today
- FW -Pro Football Weekly
- FX -Larry Fox, N.Y. Daily News
- GN -Gannett News Service
- HF -Pro Football Hall of Fame
- JT -Joe Theismann
- NA -The National
- NBC -NBC Sports.com
- NEA -**Newspaper Enterprise Association**
- NY -New York Daily News
- OA -Bob Oates, L.A. Times
- OF -Official AFL Team
- PF -Pro Football Digest
- PK -Peter King, Sports Illust.
- RS -Pamela Robbins Scott
- SI -Sports Illustrated
- SN -The Sporting News
- TP -Topps All-Pro Team
- UPI -United Press International
- IISA -**USA Today**
- Pro Football Writers of America WA -

Mention, DH)

Jeff Donaldson, S (Second Team, CP, Honorable Mention, AP, DH) Drew Hill, WR (First Team, DH, Honorable Mention, AP)

Bruce Matthews, G (First Team, AP, WA, SN, FD, FO, DZ, DH, FW, Second Team, NEA, CP)

Warren Moon, QB (Honorable Mention, DH)

Mike Munchak, G (First Team, WA, NEA, FO, FW, Second Team,

1989 Ray Childress, DE (Second Team, AP, Honorable Mention, DH) Bruce Matthews, G (First Team, AP, SN, DZ, FD, FI, FW, Second Team, NEA, CP)

Greg Montgomery, P (First Team, NEA, Honorable Mention, DH) Warren Moon, QB (Honorable Mention, DH)

Mike Munchak, G (First Team, NEA, FO, Second Team, AP) Eugene Seale, ST (First Team, FW)

1990 Ray Childress, DE (First Team, WA, CP, FO, DZ, SN, DH, Second Team, AP, NEA, NA, Honorable Mention, PK)

Ernest Givins, WR (Second Team, AP, Honorable Mention, DH, PK) Drew Hill, WR (Honorable Mention, AP, DH)

Haywood Jeffires, WR (Second Team, CP, NA, Honorable Mention, DH)

Richard Johnson, CB (Second Team, CP, Honorable Mention, AP) Terry Kinard, S (Honorable Mention, AP)

Bruce Matthews, G (First Team, AP, WA, NEA, CP, FO, SN, FI, DH, FW, Second Team, PK)

Bubba McDowell, S (Honorable Mention, AP, DH)





Tennessee Titans

ALL-TIME ALL-PRO SELECTIONS

Greg Montgomery, P (Honorable Mention, AP, DH)

Warren Moon, QB (First Team, SN, FI, Second Team, AP, DH, Honorable Mention, FD, PK)

Mike Munchak, G (Second Team, AP, DH)

1991 Ray Childress, DT (First Team, NEA, CP, FO, FD, FI, DH, Honorable Mention, AP)

Cris Dishman, CB (First Team, AP, FO, FD, FI, DH, FW, Second Team, CP)

William Fuller, DE (Honorable Mention, AP, DH)

Haywood Jeffires, WR (First Team, AP, WA, FD, FI, Second Team, NEA, CP, DH)

Bruce Matthews, C (First Team, NEA, FD, FI, FW, Second Team, AP, CP)

Bubba McDowell, S (Second Team, AP, CP, DH)

Warren Moon, QB (Honorable Mention, AP, DH)

Mike Munchak, G (First Team, AP, WA, FW, CP, FD, Second

Team, NEA, Honorable Mention, DH)

Bo Orlando, S (Honorable Mention, AP)

Al Smith, MLB (First Team, WA, FW, Second Team, CP, DH, Honorable Mention, AP)

1992 Ray Childress, DT (First Team, AP, WA, NEA, CP, FO, DZ, FI, JT) Cris Dishman, S (Honorable Mention, AP)

William Fuller, DE (Honorable Mention, AP, JT)

Ernest Givins, WR (Honorable Mention, JT)

Haywood Jeffires, WR (Honorable Mention, AP, JT)

Bruce Matthews, C (First Team, AP, WA, NEA, SN, FD, JT, Second Team, CP)

Bubba McDowell, S (First Team, JT, Honorable Mention, AP)

Greg Montgomery, P (Honorable Mention, AP, JT)

Mike Munchak, G (Second Team, AP, CP, JT)

Al Smith, MLB (First Team, AP, FD, Second Team, NEA, CP, FO, Honorable Mention, JT)

Lorenzo White, RB (Honorable Mention, AP, JT)

1993 Ray Childress, DT (First Team, FO, Second Team, AP, CP, FD, Honorable Mention, JT)

Al Del Greco, K (Second Team, FD, Honorable Mention, AP)

Cris Dishman, CB (Honorable Mention, AP, JT)

Sean Jones. DE (Honorable Mention, AP. JT)

Bruce Matthews, C (First Team, WA, SN, CP, FD, FI, Second Team, AP)

Greg Montgomery, P (First Team, AP, WA, SN, CP, FD, FI, Honorable Mention, JT)

Warren Moon, QB (Honorable Mention, AP, JT)

Mike Munchak, G (First Team, FD, FI, Second Team, AP, CP)

Bo Orlando, S (Honorable Mention, AP)

Marcus Robertson, S (First Team, AP, SN, JT, Second Team, CP) Webster Slaughter, WR (Honorable Mention, AP)

Al Smith, MLB (Honorable Mention, AP)

1994 Rich Camarillo, P (Honorable Mention, AP)

Bruce Matthews, C (Honorable Mention, AP)

1995 Michael Barrow, MLB (First Team, DZ)

Blaine Bishop, S (First Team, DZ, Second Team, FD, Honorable Mention, AP)

Darryll Lewis, CB (First Team, FD, TJ, Honorable Mention, AP) Bruce Matthews, G (Second Team, BM, Honorable Mention, AP) Mark Stepnoski, C (Honorable Mention, AP)

1996 Blaine Bishop, S (Honorable Mention, AP)

Al Del Greco, K (Honorable Mention, AP)

Cris Dishman, CB (Honorable Mention, AP)

Mel Gray, KR (Honorable Mention, AP)

Bruce Matthews, G, (First Team, DB, Second Team, AP, FD) John Henry Mills, ST (Second Team, FI)

Mark Stepnoski, C (Second Team, AP, FD)

1997 Blaine Bishop, S (Honorable Mention, AP)

Brad Hopkins, T (First Team, DZ, Honorable Mention, AP) Bruce Matthews, G (Honorable Mention, AP)

Marcus Robertson, S (First Team, DZ, Honorable Mention, AP)

1998 Craig Hentrich, P (First Team, AP, WA, CP, SN, FD, USA) Bruce Matthews, G (First Team, AP, WA, SN, USA, Second Team,

Frank Wycheck, TE (First Team, DZ, Second Team, CP, FD)

1999 Eddie George, RB (Second Team, AP, CP, FD)

Jevon Kearse, DE (First Team, AP, DZ, CP, SN, FD, FW, WA) Bruce Matthews, G (First Team, AP, FD, FW, WA) Jon Runyan, T (Second Team, AP, FD)

2000 Blaine Bishop, S (First Team, FD, Second Team, AP) Keith Bulluck, ST (Second Team, FD)

Eddie George, RB (First Team, AP, CP, FD, FW, WA)

Jevon Kearse, DE (First Team, FO)

Derrick Mason, KR (First Team, AP, CP, DZ, FO, FW, SN, WA, Second Team, FD)

Bruce Matthews, G (First Team, AP, FW, SN, FD, WA) Samari Rolle, CB (First Team, AP, CP, FD, FW, SN, WA)

2001 Frank Wycheck, TE (Second Team, AP)

2002 Keith Bulluck, LB (Second Team, AP)

2003 Keith Bulluck, LB (First Team, AP, DZ, FW, WA, PK) Steve McNair, QB (Second Team, AP, FD, First Team, DZ) Craig Hentrich, P (First Team, PD)

2004 Keith Bulluck, LB (First Team, DZ)

2007 Albert Haynesworth, DT (First Team, AP, DZ, FW, WA) Rob Bironas, K (First Team, AP, SN, SI)

2008 Albert Haynesworth, DT (First Team, AP, SN, SI, NBC, DMN)
Cortland Finnegan, CB (First Team, AP, SN, SI, NBC, DMN)
Kevin Mawae, C (First Team, AP, NBC)
Michael Roos, OT (First Team, AP, SN, SI, DMN)

David Stewart, OT (Second Team, AP)

2009 Tony Brown, DT (SI)

Chris Johnson, RB (First Team, AP, SN, SI, FW/WA)
Michael Roos, OT (First Team, DMN, Second Team, AP)

2010 Michael Griffin, S (Second Team, AP)

2011 Michael Roos, OT (First Team, SN)

2013 Jurrell Casey, DT (Second Team, AP) Alterraun Verner, CB (First Team, SI, Second Team, AP)

2016 Jack Conklin, T (First Team, AP)

2017 Kevin Byard, S (First Team, AP, WA)
Brett Kern, P (First Team, SN, Second Team, AP)
Taylor Lewan, T (First Team, SN)

2018 Kevin Byard, S (Second Team, WA)

2019 Derrick Henry, RB (First Team, WA, Second Team, AP) Derrick Henry, Flex (Second Team, AP) Brett Kern, P (First Team, AP, WA, SN)

2020 Derrick Henry, RB (First Team, AP, WA, SN)

2021 Kevin Byard, S (First Team, AP, WA, SN) Jeffery Simmons, DT (Second Team, AP)

2022 Derrick Henry, RB (First Team, SN)

Jeffery Simmons, DT (First Team, SN, Sec

Jeffery Simmons, DT (First Team, SN, Second Team, AP)
Ryan Stonehouse (First Team, SN, Second Team, AP)

ALL-AFC

1970 Elvin Bethea, DE (Honorable Mention, UPI)
Glen Ray Hines, T (Honorable Mention, UPI)
Ken Houston, S (First Team, FW, Second Team, UPI)
Jerry LeVias, WR (Honorable Mention, UPI)
Zeke Moore, CB (Honorable Mention, UPI)
Ron Pritchard, OLB (Second Team, UPI)
Alvin Reed, TE (First Team, UPI, FW)
Walter Suggs, T (Honorable Mention, UPI)

1971 Elvin Bethea, DE (First Team, FW, Second Team, UPI) Ken Houston, S (First Team, UPI, SN, FW) Ron Pritchard, OLB (Second Team, UPI)

1972 Elvin Bethea, DE (First Team, SN, Second Team, UPI) Ken Houston, S (Second Team, UPI) Guy Murdock, C (All-Rookie) Mike Tilleman, DT (Honorable Mention, UPI)

1973 Gregg Bingham, LB (All-Rookie) Elvin Bethea, DE (Second Team, UPI) John Matuszak, DT (All-Rookie)

1974 Elvin Bethea, DE (First Team, FW, TP, Second Team, UPI)
Gregg Bingham, MLB (Honorable Mention, UPI)
Ken Burrough, WR (Honorable Mention, UPI)

1975 Elvin Bethea, DE (First Team, NY) Robert Brazile, OLB (Second Team, UPI, All-Rookie) Curley Culp, DT (First Team, AP, UPI, SN, FW, NY, TP)





Tennessee Titans

ALL-TIME ALL-PRO SELECTIONS

Billy Johnson, KR (First Team, FW, TP) Ernest Givins, WR (First Team, UPI) 1976 Elvin Bethea, DE (Honorable Mention, UPI) Drew Hill, WR (First Team, FN, Second Team, UPI) Robert Brazile, OLB (First Team, UPI, SN, FW, NY, TP, PB) Bruce Matthews, G (First Team, UPI, FW, FN) Curley Culp, DT (First Team, SN, FW, TP, PB, Second Team, UPI) Warren Moon, QB (First Team, UPI, FW, FN) 1977 Elvin Bethea, DE (Honorable Mention, UPI) Mike Munchak, G (First Team, FN, Second Team, UPI) Robert Brazile. OLB (Second Team. UPI) 1991 Ray Childress, DT (First Team, UPI, FW) Ken Burrough, WR (Second Team, UPI) Cris Dishman, CB (First Team, UPI, FW, FN) Rob Carpenter, RB (All-Rookie) John Flannery, G/C (All-Rookie, FW, WA) Curley Culp, DT (First Team, FW, Honorable Mention, UPI) William Fuller, DE (First Team, UPI, FW, FN) Haywood Jeffires, WR (First Team, UPI, FW, FN) Bill Currier, DB (All-Rookie) Billy Johnson, KR (First Team, FW, NY) Bruce Matthews. C (First Team. FW) George Reihner, G (All-Rookie) Mike Munchak, G (First Team, UPI, FW, FN) 1978 Elvin Bethea, DE (First Team, UPI, FW, NY, FX) Al Smith, (First Team, UPI, FW, FN) Robert Brazile, OLB (First Team, UPI, SN, FW, FX, TP) 1992 Ray Childress, DT (First Team, FW) Earl Campbell, RB (First Team, UPI, SN, FW, NY, FX, TP, All-Rook-Haywood Jeffires, WR (First Team, UPI, FW, FN) Bruce Matthews, C (First Team, UPI, FW, FN) Curley Culp, DT (Second Team, UPI) Greg Montgomery, P (First Team, UPI) Greg Sampson, T (Second Team, UPI) Mike Munchak, G (First Team, UPI, FW, FN) 1979 Jesse Baker, DE (All-Rookie) Eddie Robinson, LB (All-Rookie, FW, WA) Robert Brazile, OLB (First, UPI, SN, FW) Al Smith, MLB (First Team, FW, FN) Earl Campbell, RB (First Team, UPI, SN, FW, NY, FX, TP) 1993 Ray Childress, DT (First Team, UPI, FW, FN) Brad Hopkins, T (All-Rookie, FW, WA) Curley Culp, DT (Second Team, UPI) Toni Fritsch, PK (First Team, UPI, SN, FW, NY, FX, TP) Bruce Matthews, C (First Team, UPI, FW, FN) Greg Montgomery, P (First Team, UPI, FW, FN) Leon Gray, T (First Team, UPI, SN, FW) Carl Mauck, C (Second Team, UPI) Mike Munchak, G (First Team, UPI, FW, FN) Vernon Perry, S (All-Rookie) 1995 Blaine Bishop, S (First Team, UPI, FW, FN) Mike Reinfeldt, S (First Team, UPI, SN, FW, NY, FX, TP) Darryll Lewis, CB (First Team, FN, Second Team, UPI) 1980 Gregg Bingham, ILB (First Team, FX) Bruce Matthews, G (First Team, UPI, FW, FN) Robert Brazile, OLB (First Team, UPI, FW, NY, FX, TP, PB) Marcus Robertson, S (First Team, UPI, FW) Earl Campbell, RB (First Team, UPI, FW, NY, FX, TP, PB) Chris Sanders, WR (All-Rookie, FW, WA) Leon Grav. T (First Team. UPI, FW, TP) Gary Walker, DT (All-Rookie, FW, WA) 1996 Blaine Bishop, S (Second Team, UPI) Carl Mauck, C (First Team, FX, Honorable Mention, UPI) Al Del Greco, K (Second Team, UPI) Vernon Perry, S (Second Team, UPI) Mike Reinfeldt, S (Second Team, UPI) Eddie George, RB (Second Team, UPI, All-Rookie, FW, WA) Carl Roaches, KR (All-Rookie) Bruce Matthews, G (First Team, UPI, FW, FN) Greg Stemrick, CB (Second Team, UPI) John Henry Mills, ST (First Team, FW) 1981 Robert Brazile, OLB (First Team, TP, Second Team, UPI) Mark Stepnoski, C (Second Team, UPI) Earl Campbell, RB (First Team, FX, NY, Second Team, UPI) 1997 Kenny Holmes, DE (All-Rookie, FW, WA) Bruce Matthews, G (First Team, FW, FN) Leon Gray, T (Second Team, UPI) 1998 Vernon Perry, S (First Team, FX) Craig Hentrich, P (First Team, FW, FN) Carl Roaches, KR (First Team, FW, TP) Kevin Long, C (All-Rookie, FW, WA) 1982 Robert Brazile, OLB (First Team, UPI) Bruce Matthews, G (First Team, FW, FN) 1999 Eddie George, RB (First Team, FW) 1983 Steve Brown, CB (All-Rookie) Bruce Matthews, T (All-Rookie) Jevon Kearse, DE (First Team, FW, FN, All-Rookie, FW, WA) Harvey Salem, T (All-Rookie) Bruce Matthews, G (First Team, FW, FN) Tim Smith, WR (First Team, FW) John Thornton, DT (All-Rookie, FW, WA) Brian Sochia, DT (All-Rookie) 2000 Blaine Bishop, S (First Team, FN) 1984 Warren Moon (All-Rookie) Eddie George, RB (First Team, FN, FW) Mike Munchak, G (First Team, FW, Second Team, UPI) Brad Hopkins, T (First Team, FW) Dean Steinkuhler, T (All-Rookie) Derrick Mason, KR (First Team, FN, FW), PR (First Team, FW) 1985 Ray Childress, DE (All-Rookie, WA) Bruce Matthews, G (First Team, FN, FW) Mike Munchak, G (First Team, FN, Second Team, FN, UPI) Samari Rolle, CB (First Team, FW, FN) 1986 Ray Childress, DE (First Team, FN) 2002 Jeff Fisher (Coach of the Year, FD) Ernest Givins, WR (All-Rookie, FW, WA) Steve McNair, QB (First Team, SI) (3rd in MVP voting, AP) 1987 Keith Bostic, S (First Team, UPI, FW) Carlos Hall, DE (All-Rookie, FW, WA) Mike Munchak, G (First Team, UPI, FW, FN) Keith Bulluck, LB (First Team, FW, FD) (Second Team All-Pro, AP) Mike Rozier, RB (Second Team, UPI) Lance Schulters, S (First Team, FW) 1988 Ray Childress, DE (First Team, UPI, FW) Kevin Carter, DE (Second Team, FD) Drew Hill, WR (Second Team, UPI) 2003 Keith Bulluck, LB (First Team, FW) Bruce Matthews, G (First Team, UPI, FW, FN) Craig Hentrich, P (First Team, FW) 2004 Jacob Bell, G (All-Rookie, FW, WA) Warren Moon, QB (Second Team, UPI) Mike Munchak, G (First Team, FW, Second Team, UPI) 2005 Pacman Jones, CB/PR/KR (All-Rookie, CP, FW, WA) Eugene Seale, ST (First Team, FW) 2006 Vince Young, QB (All-Rookie, PF, WA) 1989 Ray Childress, DE (Second Team, UPI) 2007 Kevin Mawae, C (First Team, PK) 2008 Cortland Finnegan, CB (First Team, WA) John Grimsley, ILB (Second Team, UPI) Bruce Matthews, G (First Team, UPI, FW, FN) Chris Johnson, RB (First Team, WA, All-Rookie, FW, WA, SN) Bubba McDowell, CB (All-Rookie, FW, WA) Kevin Mawae, C (First Team, WA) Greg Montgomery, P (First Team, UPI, FW) 2009 Chris Johnson, RB (First Team, WA) Warren Moon, QB (First Team, UPI, FN) 2010 Marc Mariani, PR/KR (All-Rookie, FW, WA, SN) Mike Munchak, G (First Team, UPI, FW) 2013 Jurrell Casey, DT (First Team, WA) Tony Zendejas, K (Second Team, UPI) 2016 DeMarco Murray, RB (First Team, WA) 1990 Ray Childress, DT (First Team, FN, Second Team, UPI) 2017 Kevin Byard, S (First Team, WA)





ALL-TIME ALL-PRO SELECTIONS

Brett Kern, P (First Team, WA)

2018 Derrick Henry, RB (First Team, WA)
Brett Kern, P (First Team, WA)
Taylor Lewan, T (First Team, WA)

2019 Derrick Henry, RB (First Team, WA)
Brett Kern, P (First Team, WA)

2020 Derrick Henry, RB (First Team, WA)

2021 Kevin Byard, S (First Team, WA)

2023 Derrick Henry, RB (First Team, WA)

ALL-TIME HONORS

			ALL-TIME HUNUKS		
(Numb parenti	er of individual Pro Bowls selected in hesis)	1968	George Webster, LB (1) Sonny Bishop, G (1)		Leon Gray, T (2) Carl Roaches, KR (1)
			Garland Boyette, MLB (1)	1982	Robert Brazile, OLB (7)
AFL A	ALL-STARS		Miller Farr, CB (2)	1983	Earl Campbell, RB (5)
1961	Tony Banfield, CB (1)		Hoyle Granger, RB (2)	1984	Mike Munchak, G (1)
	George Blanda, QB (1)		Glen Ray Hines, T (1)	1985	Mike Munchak, G (2)
	Billy Cannon, HB (1)		Pat Holmes, DE (2)	1987	Keith Bostic, S (1)
	Don Floyd, DE (1)		Bobby Maples, C (1)		Mike Munchak, G (3)
	Charlie Hennigan, E (1)		Alvin Reed, TE (1) Walter Suggs, T (2)	1988	Mike Rozier, RB (1) Keith Bostic, S (2)
	Ed Husmann, DT (1)		George Webster, LB (2)	1900	Ray Childress, DE (1)
	Al Jamison, T (1)	1969	Jim Beirne, WR (1)		John Grimsley, ILB (1)
	Mark Johnston, S (1)	1000	Elvin Bethea, DE (1)		Drew Hill, WR (1)
	Bob McLeod, E (1) Dennit Morris, LB (1)		Garland Boyette, MLB (2)		Bruce Matthews, G (1)
	Bob Schmidt, C (1)		Miller Farr, CB (3)		Warren Moon, QB (1)
	Charley Tolar, FB (1)		Glen Ray Hines, T (2)		Mike Munchak, G (4)
1962	Tony Banfield, CB (2)		Ken Houston, S (2)		Mike Rozier, RB (2)
	George Blanda, QB (2)		Jerry LeVias, WR (1)	1989	Bruce Matthews, G (2)
	Willard Dewveall, E (1)		Zeke Moore, CB (1)		Warren Moon, QB (2)
	Don Floyd, DE (2)		Alvin Reed, TE (2)		Mike Munchak, G (5)
	Fred Glick, S (1)		George Webster, LB (3)	1990	Ray Childress, DT (2)
	Charlie Hennigan, E (2)				Ernest Givins, WR (1)
	Ed Husmann, DT (2)	AFC F	PRO BOWL		Drew Hill, WR (2)
	Al Jamison, T (2)	1970	Ken Houston, S (3)		Bruce Matthews, G (3)
	Rich Michael, T (1)		Zeke Moore, CB (2)		Warren Moon, QB (3) Mike Munchak, G (6)
	Jim Norton, S (1)	1971	Elvin Bethea, DE (2)	1991	Ray Childress, DT (3)
	Bob Schmidt, C (2)	4070	Ken Houston, S (4)	1331	Cris Dishman, CB (1)
	Bob Talamini, G (1)	1972	Elvin Bethea, DE (3)		William Fuller, DE (1)
1963	Charley Tolar, FB (2) Tony Banfield, CB (3)	1973	Ken Houston, S (5) Elvin Bethea, DE (4)		Haywood Jeffires, WR (1)
1903	George Blanda, QB (3)	1974	Elvin Bethea, DE (4)		Bruce Matthews, C (4)
	Fred Glick, S (2)	1975	Elvin Bethea, DE (6)		Warren Moon, QB (4)
	Charlie Hennigan, E (3)	1070	Ken Burrough, WR (1)		Mike Munchak, G (7)
	Ed Husmann, DT (3)		Curley Culp, DT (1)		Al Smith, MLB (1)
	Rich Michael, T (2)		Billy Johnson, KR (1)	1992	Ray Childress, DT (4)
	Jim Norton, S (2)		Dan Pastorini, QB (1)		Curtis Duncan, WR (1)
	Bob Schmidt, C (3)	1976	Robert Brazile, OLB (1)		Ernest Givins, WR (2)
	Bob Talamini, G (2)		Curley Culp, DT (2)		Haywood Jeffires, WR (2)
1964	Sid Blanks, RB (1)	1977	Robert Brazile, OLB (2)		Bruce Matthews, C (5)
	Don Floyd, DE (3)		Ken Burrough, WR (2)		Warren Moon, QB (5)
	Fred Glick, S (3)		Curley Culp, DT (3)		Mike Munchak, G (8) Al Smith, MLB (2)
	Charlie Hennigan, E (4)	4070	Billy Johnson, KR (2)		Lorenzo White, RB (1)
	Pete Jaquess, CB (1)	1978	Elvin Bethea, DE (7)	1993	Ray Childress, DT (5)
1965	Bob Talamini, G (3)		Robert Brazile, OLB (3)	1.000	Haywood Jeffires, WR (3)
1900	Ode Burrell, RB (2) Willie Frazier, TE (1)		Earl Campbell, RB (1) Curley Culp, DT (4)		Sean Jones, DE (1)
	Charlie Hennigan, E (5)	1979	Elvin Bethea, DE (8)		Bruce Matthews, C (6)
	Bob Talamini, G (4)	1373	Robert Brazile, OLB (4)		Greg Montgomery, P (1)
1966	Charles Frazier, E (1)		Earl Campbell, RB (2)		Warren Moon, QB (6)
	W.K. Hicks, CB (1)		Toni Fritsch, K (1)		Mike Munchak, G (9)
	Bob Talamini, G (5)		Leon Gray, T (1)		Webster Slaughter, WR (2,1)
1967	Woody Campbell, RB (1)		Mike Reinfeldt, S (1)	1994	Bruce Matthews, C (7)
	Miller Farr, CB (1)	1980	Robert Brazile, OLB (5)	1995	Blaine Bishop, S (1)
	Hoyle Granger, RB (1)		Dave Casper, TE (1)		Darryll Lewis, CB (1)
	Pat Holmes, DE (1)		Earl Campbell. RB (3)		Bruce Matthews, C (8)
	Jim Norton, S (3)	405.	Greg Stemrick, CB (1)	1996	Mark Stepnoski, C (4, 1) Blaine Bishop, S (2)
	Walter Sugge T (1)	1921	RODERT RESTUR () R (6)	1330	שומוווכ שואווטף, ט (ב)



Walter Suggs, T (1)

Bob Talamini, G (6)



1981

Robert Brazile, OLB (6)

Earl Campbell, RB (4)

Blaine Bishop, S (2)

Bruce Matthews, G (9)

John Henry Mills, ST (1)

		REE TIPLE HOROKS	
	Mark Stepnoski, C (5, 2)	2020 WR A.J. Brown (1)	2006 Vince Young, QB (SI, DP)
1997	Blaine Bishop, S (3)	- ()	
1991		RB Derrick Henry (2)	NFL OFFENSIVE ROOKIE OF YEAR
	Eddie George, RB (1)	2021 S Kevin Byard (2)	1978 Earl Campbell, RB (FW)
	Bruce Matthews, G (10)	OLB Harold Landry III (1)	1996 Eddie George, RB (AP, FW, FD, CP)
1998	Eddie George, RB (2)	G Rodger Saffold III (1)	2006 Vince Young, QB (AP, PF, WA)
	Craig Hentrich, P (1)	DT Jeffery Simmons (1)	
	Bruce Matthews, G (11)	2022 RB Derrick Henry (3)	NEL DEFENSIVE DOOKIE OF VEAD
	Frank Wycheck, TE (1)	C Ben Jones (1)	NFL DEFENSIVE ROOKIE OF YEAR
1999	Eddie George, RB (3)	DT Jeffery Simmons (2)	1975 Robert Brazile, LB (AP)
1999	Jevon Kearse, DE (1)	LS Morgan Cox (4, 1)	1979 Jesse Baker, DT (FW)
			1999 Jevon Kearse, DE (AP, FN, FW, CP, FD)
	Frank Wycheck, TE (2)	2023 RB Derrick Henry (4)	, ,
	Bruce Matthews, G (12)	2024 DT Jeffery Simmons (3)	AFC PLAYER OF YEAR
2000	Blaine Bishop, S (4)		
	Eddie George, RB (4)	ASSOCIATED PRESS NFL MVP	1978 Earl Campbell, RB (SN, NY)
	Brad Hopkins, T (1)	1979 Earl Campbell, RB	2000 Eddie George, RB (FN)
	Jevon Kearse, DE (2)	2003 Steve McNair, QB	
	Derrick Mason, KR (1)	2003 Steve McNail, QD	AFC OFFENSIVE PLAYER OF YEAR
	Bruce Matthews, G (13)		1978 Earl Campbell, RB (UPI, KC)
	Steve McNair, QB (1)	ASSOCIATED PRESS COMEBACK	1990 Warren Moon, QB (UPI)
		PLAYER OF THE YEAR	1990 Wallell Wooll, QD (OFI)
	Samari Rolle, CB (1)	2019 Ryan Tannehill, QB	
	Frank Wycheck, TE (3)	Eviv Tyan famicini, QD	AFC DEFENSIVE PLAYER OF YEAR
2001	Bruce Matthews, G (14)		1975 Robert Brazile, LB (SN)
	Jevon Kearse, DE (3)	ASSOCIATED PRESS COACH OF	1979 Jesse Baker, DT (FW)
2002	Kevin Carter, DE (2, 1)	THE YEAR	Mike Reinfeldt, S (KC)
2003	Steve McNair, QB (2)	2021 Mike Vrabel	
	Keith Bulluck, LB (1)	TOTAL WING VIGOOI	DIET DEDOL DOOME OF VEAD
	Brad Hopkins, OT (2)	DDO FOOTDALL WOITEDS 40000	DIET PEPSI ROOKIE OF YEAR
	Craig Hentrich, P (2)	PRO FOOTBALL WRITERS ASSOCI-	2006 Vince Young, QB
	Derrick Mason, WR (2)	ATION COACH OF THE YEAR	
2005		2021 Mike Vrabel	ED BLOCK COURAGE AWARD
2005	Steve McNair, QB (3)	TOTAL TABLE	(nominee from each NFL team for courage in
	Kyle Vanden Bosch, DE (1)	DEDT DELL TROPUN	battling injuries)
2006	Vince Young, QB (1)	BERT BELL TROPHY	, ,
2007	Rob Bironas, K (1)	(NFL Most Valuable Player presented by Phila-	1984 Bob Hamm
	Albert Haynesworth, DT (1)	delphia Maxwell Club)	1985 Pat Howell
	Kyle Vanden Bosch, DE (2)	1979 Earl Campbell, RB	1986 Dean Steinkuhler
2008	Cortland Finnegan, CB (1)	' '	1987 Kent Hill
	Albert Haynesworth, DT (2)	BERT BELL ROOKIE OF YEAR	1988 Alonzo Highsmith
	Kevin Mawae, C (7, 1)		1989 Doug Smith
		(NFL Rookie Most Valuable Player presented by	1990 Mike Munchak
	Chris Hope, S (1)	Philadelphia Maxwell Club)	1991 Bubba McDowell
	Chris Johnson, RB (1)	1996 Eddie George, RB	1992 Warren Moon
	Michael Roos, OT (1)		
	Kerry Collins, QB (2, 1)	AFL PLAYER OF YEAR	
	Michael Griffin, S (1)	1961 George Blanda, QB (UPI, SN)	1994 Marcus Robertson
2009	Chris Johnson, RB (2)		1995 Barron Wortham
	Kevin Mawae, C (8, 2)	1967 George Blanda, QB (SN)	1996 Blaine Bishop
	Kyle Vanden Bosch, DE (3)		1997 Bruce Matthews
	Vince Young, QB (2)	AFL DEFENSIVE ROOKIE OF YEAR	1998 Steve Jackson
2010	Jason Babin, DE (1)	1967 George Webster, LB (SN)	1999 Steve McNair
2010		2 - 1 - 1 - 1 - 1 - 1 - 1 - 1	2000 Kenny Holmes
	Michael Griffin, S (2)	NEL DI AVED OF THE VEAD	2001 Kevin Dyson
	Chris Johnson, RB (3)	NFL PLAYER OF THE YEAR	2002 Eddie George
	Marc Mariani, KR/PR (1)	1978 Earl Campbell, RB (NEA, WA, FD, NY)	•
2013	Alterraun Verner, CB (1)	1979 Earl Campbell, RB (NEA,WA)	
2015	Jurrell Casey, DT (1)	1980 Earl Campbell, RB (NEA, NY, CP)	2004 Keith Bulluck
	Delanie Walker, TE (1)	2003 Steve McNair, QB (DZ)	2005 Tank Williams
2016	DT Jurrell Casey (2)	` ′	2006 Brandon Jones
	T Taylor Lewan (1)	NFL OFFENSIVE PLAYER OF YEAR	2007 David Thornton
	RB DeMarco Murray (3, 1)		2008 Chris Hope
	OLB Brian Orakpo (4, 1)	1978 Earl Campbell, RB (AP)	2009 Kevin Mawae
	,	1979 Earl Campbell, RB (AP, FW)	2010 Will Witherspoon
2047	TE Delanie Walker (2)	1980 Earl Campbell, RB (AP)	2011 Derrick Morgan
2017	S Kevin Byard (1)	1990 Warren Moon, QB (AP)	2012 Kenny Britt
	DT Jurrell Casey (3)	2009 Chris Johnson, RB (AP)	,
	P Brett Kern (1)	2020 Derrick Henry, RB (AP)	2013 David Stewart
	T Taylor Lewan (2)	3 '	2014 Michael Griffin
	ST Brynden Trawick (1)	NFL DEFENSIVE PLAYER OF YEAR	2015 Craig Stevens
	TE Delanie Walker (3)		2016 Jason McCourty
2018	DT Jurrell Casey (4)	1975 Curley Culp, DT (NEA)	2017 Karl Klug
	P Brett Kern (2)	1979 Jesse Baker, DT (FW)	2018 Jack Conklin
	T Taylor Lewan (3)		2019 Jonnu Smith
2040		NFL ROOKIE OF YEAR	2020 Jeffery Simmons
2019	DT Jurrell Casey (5)	1978 Earl Campbell, RB (AP)	2021 Nick Westbrook-Ikhine
	RB Derrick Henry (1)	1979 Jesse Baker, DT (FW)	2022 Robert Woods
	P Brett Kern (3)		
	QB Ryan Tannehill (1)	1996 Eddie George, RB (SN, FW, SI)	2023 Dillon Radunz





			ALL-TIME HUNURS		
2024	Ryan Stonehouse	ı	(AFC Offensive)	i i	Al Del Greco, K, Week 14
202-	Tydir Storieriodoc		Ray Childress, DT, Week 15		(AFC Special Teams)
TITAN	S MAN OF THE YEAR		(AFC Defensive)		Eddie Robinson, LB, Week 14
	ee from each NFL team for Walter Payton		William Fuller, DE, Week 16		(AFC Defensive)
•	n of the Year)	1992	(AFC Defensive) Cody Carlson, QB, Week 13		Eddie George, RB, Week 16 (AFC Offensive)
1996	Marcus Robertson	1992	(AFC Offensive)	2001	Joe Nedney, K, Week 5
1997	Al Del Greco		Lorenzo White, RB, Week 16		(AFC Special Teams)
1998 1999	Al Del Greco Chris Sanders		(AFC Offensive)		Joe Nedney, K, Week 6
2000	Kenny Holmes		Ray Childress, DT, Week 17		(AFC Special Teams)
2001	Jason Fisk	1993	(AFC Defensive) Marcus Robertson, S, Week 2		Steve McNair, QB, Week 8 (AFC Offensive)
2002	Kevin Carter	1993	(AFC Defensive)		Derrick Mason, WR, Week 10
2003	Kevin Carter		Greg Montgomery, P, Week 7		(AFC Special Teams)
2004 2005	Kevin Carter Steve McNair		(AFC Special Teams)		Steve McNair, QB, Week 12
2006	Keith Bulluck		Warren Moon, QB, Week 8	0000	(AFC Offensive)
2007	Keith Bulluck		(AFC Offensive) Gary Brown, RB, Week 11	2002	Carlos Hall, DE, Week 1 (AFC Defensive)
2008	David Thornton		(AFC Offensive)		Steve McNair, QB, Week 9
2009	Kyle Vanden Bosch		Marcus Robertson, S, Week 12		(AFC Offensive)
2010 2011	Cortland Finnegan Cortland Finnegan		(AFC Defensive)		Frank Wycheck, TE, Divisional
2012	Jared Cook		William Fuller, DE, Week 13	0000	(NFL Offensive)
2013	Delanie Walker		(AFC Defensive) Steve Jackson, CB, Week 14	2003	Craig Hentrich, P, Week 1 (AFC Special Teams)
2014	Jason McCourty		(AFC Defensive)		Rocky Boiman, LB, Week 4
2015 2016	Delanie Walker Jurrell Casey		Gary Brown, RB, Week 16		(AFC Defensive)
2017	Wesley Woodyard		(AFC Offensive)		Jevon Kearse, DE, Week 7
2018	Jurrell Casey		Blaine Bishop, S, Week 17		(AFC Defensive)
2019	Ben Jones		(AFC Defensive) Ray Childress, DT, Week 18		Justin McCareins, WR, Week 12 (AFC Special Teams)
2020	Kevin Byard		(AFC Defensive)		Craig Hentrich, P, Week 16
2021 2022	Derrick Henry Derrick Henry	1995	Chris Chandler, QB, Week 4		(AFC Special Teams)
2023	Jeffery Simmons		(AFC Offensive)		Gary Anderson, K, Week 17
2024	Jeffery Simmons		John Henry Mills, LB, Week 4 (AFC Special Teams)		(AFC Special Teams) Gary Anderson, K, Wild Card
			Cris Dishman, CB, Week 9		(AFC Special Teams)
	PLAYER OF WEEK		(AFC Defensive)	2004	Chris Brown, RB, Week 5
1984	Larry Moriarty, RB, Week 11	1996	Eddie George, RB, Week 2		(AFC Offensive)
1985	(AFC Offensive) Steve Brown, CB, Week 1		(AFC Offensive)	2005	Pacman Jones, CB, Week 14
1000	(AFC Defensive)		Mel Gray, KR, Week 6 (AFC Defensive)	2006	(AFC Special Teams) Vince Young, QB, Week 16
	Bo Eason, S, Week 12	1997	Eddie George, RB, Week 1	2000	(AFC Offensive)
400=	(AFC Defensive)		(AFC Offensive)		Casey Cramer, TE, Week 6
1987	Eugene Seale, LB, Week 4 (AFC Defensive)		M. Robertson, FS, Week 14		(AFC Special Teams)
1988	Ray Childress, DT, Week 1	1998	(AFC Defensive) Blaine Bishop, SS, Week 6		Rob Bironas, K, Week 13 (AFC Special Teams)
	(AFC Defensive)	1330	(AFC Defensive)	2007	Chris Brown, RB, Week 1
	Allen Pinkett, RB, Week 4		Mike Archie, RB, Week 7		(AFC Offensive)
	(AFC Offensive) Drew Hill, WR, Week 9		(AFC Special Teams)		Keith Bulluck, LB, Week 3
	(AFC Offensive)		Eddie George, RB, Week 10		(AFC Defensive)
1989	Warren Moon, QB, Week 6		(AFC Offensive) Craig Hentrich, P, Week 10		Kyle Vanden Bosch, DE, Week 16 (AFC Defensive)
	(AFC Offensive)		(AFC Special Teams)		Rob Bironas, K, Week 7
1990	Warren Moon, QB, Week 6	1999	Al Del Greco, K, Divisional		(AFC Special Teams)
	(AFC Offensive) Johnny Meads, LB, Week 7		(AFC Special Teams)		Rob Bironas, K, Week 17
	(AFC Defensive)		Steve McNair, QB, Week 8, 16, AFC Champ.	2008	(AFC Special Teams) Cortland Finnegan, Week 1
	Warren Moon, QB, Week 11		(AFC Offensive)	2000	(AFC Defensive)
	(AFC Offensive)		Derrick Mason, WR/KR,		Keith Bulluck, LB, Week 2
	Lorenzo White, RB, Week 12		Week 12, AFC Champ.		(AFC Special Teams)
	(AFC Offensive) Warren Moon, QB, Week 15		(AFC Special Teams)		Craig Hentrich, P, Week 10
	(AFC Offensive)		Eddie Robinson, LB, Week 14 (AFC Defensive)		(AFC Special Teams) Chris Hope, S, Week 8
	Cody Carlson, QB, Week 17		Kevin Dyson, Frank Wycheck,		(AFC Defensive)
4001	(AFC Offensive)		Wild Card	2009	Chris Johnson, RB, Week 8
1991	Lamar Lathon, LB, Week 2 (AFC Defensive)		(AFC Special Teams)		(AFC Offensive)
	Ernest Givins, WR, Week 6	2000	Derrick Mason, KR/PR, Week 4		Vince Young, QB, Week 12
	(AFC Ofensive)		(AFC Special Teams) Randall Godfrey, LB, Week 8, 17		(AFC Offensive) Keith Bulluck, LB, Week 14
	Haywood Jeffires, WR, Week 7		(AFC Defensive)		(AFC Defensive)
	(AFC Offensive)		Samari Rolle, CB, Week 9	2010	Chris Johnson, RB, Week 5
	Warren Moon, QB, Week 12		(AFC Defensive)		(AFC Offensive)





ALL-TIME HONORS					
	Marc Mariani, KR/PR, Week 11	PLAYE	R OF WEEK	2009	Chris Johnson, RB, Week 8
	(AFC Special Teams)	2000	Eddie George, RB, Week 6		Chris Johnson, RB, Week 12
2011	Marc Mariani, KR/PR, Week 10		Bruce Matthews, G, Week 7	2012	Chris Johnson, RB, Week 7
	(AFC Special Teams)			2013	Chris Johnson, RB, Week 9
	Chris Johnson, RB, Week 12	NFL P	LAYER OF MONTH	2016	DeMarco Murray, RB, Week 10
	(AFC Offensive) Colin McCarthy, LB, Week 13	1988	Drew Hill, WR, September	2018	Derrick Henry, RB, Week 14 Derrick Henry, RB, Week 15
	(AFC Defensive)		(AFC Offensive)	2019	Derrick Henry, RB, Week 10
2012	Darius Reynaud, KR/PR, Week 3	1990	Warren Moon, QB, November (AFC Offensive)	20.0	Derrick Henry, RB, Week 12
	(AFC Special Teams)	1991	Cris Dishman, CB, October		Derrick Henry, RB, Week 13
	Chris Johnson, RB, Week 7	1331	(AFC Defensive)		Derrick Henry, RB, Week 14
	(AFC Offensive)	1992	Lorenzo White, RB, December		Derrick Henry, RB, Week 17
	Darius Reynaud, KR/PR, Week 17		(AFC Offensive)	2020	Derrick Henry, RB, Week 6
2013	(AFC Special Teams) Alterraun Verner, CB, Week 4	1993	Gary Brown, RB, November		Derrick Henry, RB, Week 11 Derrick Henry, RB, Week 12
2010	(AFC Defensive)		(AFC Offensive)		Derrick Henry, RB, Week 14
2014	Jurrell Casey, DT, Week 6		Al Del Greco, K, November (AFC Special Teams)		Derrick Henry, RB, Week 15
	(AFC Defensive)		Cris Dishman, CB, December	2021	Derrick Henry, RB, Week 2
2015	Marcus Mariota, QB, Week 1, 9		(AFC Defensive)		Derrick Henry, RB, Week 3
0040	(AFC Offensive)	1996	Al Del Greco, K, October	0000	Derrick Henry, RB, Week 5
2016	Marcus Mariota, QB, Week 10 (AFC Offensive)		(AFC Special Teams)	2023	Derrick Henry, RB, Week 18
	Ryan Succop, K, Week 15	1998	Craig Hentrich, P, November	EEDE	X GROUND PLAYER OF YEAR
	(AFC Special Teams)	1999	(AFC Special Teams) Jevon Kearse, DE, December	2009	Chris Johnson, RB
2017	Ryan Succop, K, Week 6	1999	(AFC Defensive)	2019	Derrick Henry, RB
	(AFC Special Teams)	2000	Derrick Mason, KR/PR, October	2020	Derrick Henry, RB
	Kevin Byard, S, Week 7, 17		(AFC Special Teams)		2 ·
2040	(AFC Defensive)	2002	Steve McNair, QB, December	NFLF	ROOKIE OF MONTH
2018	Dane Cruikshank, S, Week 2 (AFC Special Teams)		(AFC Offensive)	1996	Eddie George, RB, Sept.
	Marcus Mariota, QB, Week 4	2003	Steve McNair, QB, October	1999	Jevon Kearse, DE, Sept., Nov., Dec.
	(AFC Offensive)	2007	(AFC Offensive) Rob Bironas, K, October	2008	Chris Johnson, RB, Sept.
	Wesley Woodyard, LB, Week 10	2007	(AFC Special Teams)	2015	Marcus Mariota, QB, Sept.
	(AFC Defensive)	2008	Albert Haynesworth, DT, September	2019	A.J. Brown, WR, Dec.
	Derrick Henry, RB, Week 14 (AFC Offensive)		(AFC Defensive)	5550	LNEL BOOKIE OF THE WEEK
2019	Cameron Wake, OLB, Week 1	2009	Chris Johnson, RB, November	I	I NFL ROOKIE OF THE WEEK
20.0	(AFC Defensive)	2040	(AFC Offensive)	2006	Vince Young, QB, Week 12 Vince Young, QB, Week 13
	Ryan Tannehill, QB, Week 14	2010	Michael Griffin, S, October (AFC Defensive)		Vince Young, QB, Week 14
	(AFC Offensive)	2012	Darius Reynaud, KR/PR, September		Vince Young, QB, Week 16
	Derrick Henry, RB, Week 17		(AFC Special Teams)	2008	Chris Johnson, RB, Week 7
2020	(AFC Offensive) Stephen Gostkowski, K, Week 3	2016	Marcus Mariota, QB, November		Chris Johnson, RB, Week 9
2020	(AFC Special Teams)	004=	(AFC Offensive)	2011 2015	Colin McCarthy, LB, Week 13 Marcus Mariota, QB, Week 1
	Derrick Henry, RB, Week 6, 17	2017	Ryan Succop, K, September	2019	A.J. Brown, WR, Week 12
	(AFC Offensive)	2018	(AFC Special Teams) Derrick Henry, RB, December	2023	Will Levis, QB, Week 8
	Jeffery Simmons, DT, Week 9	20.0	(AFC Offensive)		, . ,
2024	(AFC Defensive)	2019	Ryan Tannehill, QB, December	AFC (OFFENSIVE ROOKIE OF YEAR
2021	Derrick Henry, RB, Week 2 (AFC Offensive)		(AFC Offensive)	1996	Eddie George, RB (PF, FD, CP)
	Derrick Henry, RB, Week 6	2020	Stephen Gostkowski, K, September	2006	Vince Young, QB (AP, PF, WA)
	(AFC Offensive)		(AFC Special Teams) Derrick Henry, RB, October	450	DEFENDING BOOKIE OF VEAD
	Randy Bullock, K, Week 8		(AFC Offensive)		DEFENSIVE ROOKIE OF YEAR
	(AFC Special Teams)	2021	Kevin Byard, S, October	1999	Jevon Kearse, DE (AP, PFW, FN, CPFW)
	Ryan Tannehill, QB, Week 18 (AFC Offensive)		(AFC Defensive)	ΔEI A	LL-ROOKIE
2022	Randy Bullock, K, Week 7	2022	Derrick Henry, RB, October	1967	George Webster, LB
	(AFC Special Teams)		(AFC Offensive)	1001	200.ge 11020to., <u>2</u> 2
	Derrick Henry, RB, Week 8		Ryan Stonehouse, P, October (AFC Special Teams)	NFL A	LL-ROOKIE
	(AFC Offense)		(o oposiai realits)	1972	Guy Murdock, C
	Ryan Stonehouse, P, Week 10	FEDEX	AIR PLAYER OF WEEK	1973	Gregg Bingham, LB
2022	(AFC Special Teams)	2003	Steve McNair, QB, Week 6	46==	John Matuszak, DT
2023	Nick Folk, K, Week 2 (AFC Special Teams)	2004	Billy Volek, QB, Week 14	1975	Robert Brazile, LB
	Ryan Stonehouse, P, Week 12	2015	Marcus Mariota, QB, Week 9	1977	Rob Carpenter, RB Bill Currier, DB
	(AFC Special Teams)	2016	Marcus Mariota, QB, Week 10		George Reihner, G
	Harold Landry III, OLB, Week 14	2019 2020	Ryan Tannehill, QB, Week 14 Ryan Tannehill, QB, Week 6	1978	Earl Campbell, RB
0004	(AFC Defense)	2020	ryan famenin, QD, Week 0	1979	Jesse Baker, DT
2024	Nick Folk, K, Week 4 (AFC Special Teams)	FEDE	GROUND PLAYER OF WEEK		Vernon Perry, S
	(Al O Opecial Teams)	2004	Chris Brown, RB, Week 5	1980	Carl Roaches, KR
NEL C	OM ALL HEADT	2007	Chris Brown, RB, Week 1	1983	Steve Brown, CB Bruce Matthews, T
IVPL.C	OM ALL-HEART	<u> </u>			Diago Matinowo, 1





	Harvey Salem, T	I	Earl Campbell, RB		Jurrell Casey, DT (defense)
	Brian Sochia, DT		Billy Johnson, RS		Wesley Woodyard, LB (special teams)
1984	Warren Moon, QB		Bruce Matthews, G	2020	Derrick Henry, RB (offense)
	Dean Steinkuhler, T				Ryan Tannehill, QB (offense)
1985	Ray Childress, DT	TFAM	CAPTAINS (SINCE 2007)		Kevin Byard, S (defense)
1986	Ernest Givins, WR	2007	Vince Young, QB (offense)		DaQuan Jones, NT (defense)
1989	Bubba McDowell, S		Kevin Mawae, C (offense)		Brett Kern, P (special teams)
1991	John Flannery, C		Keith Bulluck, LB (defense)	2021	Derrick Henry, RB (offense)
1992	Eddie Robinson, LB		Kyle Vanden Bosch, DE (defense)		Ryan Tannehill, QB (offense)
1993	Brad Hopkins, T		Craig Hentrich, P (special teams)		Kevin Byard, S (defense)
1995	Chris Sanders, WR	2008	Vince Young, QB (offense)		Jeffery Simmons, DT (defense)
4006	Gary Walker, DT Eddie George, RB		Kevin Mawae, C (offense)	2022	Brett Kern, P (special teams)
1996 1997	Kenny Holmes, DE		Keith Bulluck, LB (defense)	2022	Derrick Henry, RB (offense) Ryan Tannehill, QB (offense)
1998	Kevin Long, C		Kyle Vanden Bosch, DE (defense)		Ben Jones, C (offense)
1999	Jevon Kearse, DE		Craig Hentrich, P (special teams)		Kevin Byard, S (defense)
1555	John Thornton, DT	2009	Kerry Collins, QB (offense)		Jeffery Simmons, DT (defense)
2002	Carlos Hall, DE		Kyle Vanden Bosch, DE (defense)	2023	Derrick Henry, RB (offense)
2004	Jacob Bell, G		Craig Hentrich, P (special teams)		Ryan Tannehill, QB (offense)
2005	Pacman Jones, CB/PR/KR		Donnie Nickey, S (special teams)		Kevin Byard, S (defense)
2006	Vince Young, QB	2010	Vince Young, QB (offense)		Jeffery Simmons, DT (defense)
2008	Chris Johnson, RB		Ahmard Hall, FB (offense)		Azeez Al-Shaair, LB (defense)
2010	Marc Mariani, PR/KR		Stephen Tulloch, LB (defense) Donnie Nickey, S (special teams)		Morgan Cox, LS (special teams)
2014	Taylor Lewan, T	2011	J. (1	2024	Lloyd Cushenberry III, C (offense)
2016	Jack Conklin, T	2011	Matt Hasselbeck, QB (offense) Cortland Finnegan, CB (defense)		Will Levis, QB (offense)
2019	A.J. Brown, WR		Tim Shaw, LB (special teams)		Kenneth Murray Jr., LB (defense)
2022	Chig Okonkwo, TE	2012	Jake Locker, QB (offense)		Jeffery Simmons, DT (defense)
	Ryan Stonehouse, P		Steve Hutchinson, G (offense)		Morgan Cox, LS (special teams)
2024	T'Vondre Sweat, NT		Jason McCourty, CB (defense)		
			Colin McCarthy, LB (defense)		GEORGE GOOD GUY AWARD
	BOWL PLAYER OF GAME		Tim Shaw, LB (special teams)		ed by Nashville media to the player that
1976	Billy Johnson, PR	2013	Jake Locker, QB (offense)	'	access and insight helping them best
2017	Delanie Walker, TE (Offensive MVP)		Michael Roos, T (offense)	do their j	
			Nate Washington, WR (offense)	2022	Kevin Byard
NFL 7	5th ANNIVERSARY TEAM		Jason McCourty, CB (defense)	2023 2024	Daniel Brunskill
	Ken Houston, S		Bernard Pollard, S (defense)	2024	Nick Westbrook-Ikhine
	Billy Johnson, PR		Patrick Bailey, LB (special teams)		
		2014	Jake Locker, QB (offense)		S 25TH ANNIVERSARY TEAM
AFL A	LL-TIME TEAM		Nate Washington, WR (offense)	(d at the conclusion of the 2023 season
	George Blanda, K (First Team)		Jurrell Casey, DT (defense) Wesley Woodyard, LB (defense)	,	mittee of local media members;
	Miller Farr, CB (Second Team)		George Wilson, S (special teams)	* aenotes	s unanimous selection)
	Charlie Hennigan, WR (Second Team) Bob Talamini, G (Second Team)	2015	Taylor Lewan, T (offense)	QB (3):	
	George Webster, LB (First Team)		Delanie Walker, TE (offense)	αΔ (0).	Marcus Mariota
	George Webster, Eb (First reality)		Jurrell Casey, DT (defense)	RB (3):	Eddie George*, Derrick Henry*,
A.E. A	II DECADE TEAM		Marcus Mariota, QB (offense)		Chris Johnson*
	LL-DECADE TEAM		Dexter McCluster, RB (offense)	WR (4):	Derrick Mason*, A.J. Brown,
1970s	Robert Brazile, LB (Second Team)		Jason McCourty, CB (defense)	TE (2):	Nate Washington, Drew Bennett Frank Wycheck*, Delanie Walker*
	Earl Campbell, RB (Second Team)		Brian Orakpo, OLB (defense)	T (3):	Brad Hopkins*, Michael Roos,
	Ken Houston, S (First Team) Billy Johnson, KR (Second Team)		Wesley Woodyard, LB (special teams)	- (-)-	Taylor Lewan
1980s	Billy Johnson, PR (First Team)	2016	Marcus Mariota, QB (offense)	G (3):	Bruce Matthews*, Benji Olson*,
.0000	Mike Munchak, G (Second Team)		Delanie Walker, TE (offense)	0 (6)	Zach Piller
1990s	Mel Gray, PR & KR (Second Team)		Jurrell Casey, DT (defense) Brian Orakpo, OLB (defense)	C (2):	Kevin Mawae*, Ben Jones
	Bruce Matthews, G (First Team)		Daimion Stafford, S (special teams)	FB (1): <i>DEFENS</i>	Lorenzo Neal
	Mark Stepnoski, C (Second Team)		Wesley Woodyard, LB (special teams)	DE (3):	Jevon Kearse*, Kyle Vanden Bosch*,
2000s	Kevin Mawae, C (First Team)	2017	Marcus Mariota, QB (offense)	(-,	Denico Autry (tie), Kevin Carter (tie)
			Delanie Walker, TE (offense)	IL (3):	Albert Haynesworth*, Jurrell Casey,
PRO F	OOTBALL HALL OF FAME		Jurrell Casey, DT (defense)		Jeffery Simmons
	IME TEAM		Brian Orakpo, OLB (defense)	LB (6):	Keith Bulluck*, Harold Landry III, Derrick Morgan, Wesley Woodyard,
ALL-I	Bruce Matthews, G		Tim Shaw, Alumni (special teams)		Brian Orakpo, Stephen Tulloch
	George Blanda, K		Wesley Woodyard, LB (special teams)	CB (4):	Samari Rolle*, Cortland Finnegan*,
	Ocorge Blanda, IX	2018	Ben Jones, C (offense)	(- / -	Jason McCourty, Logan Ryan
NEI A	1 111/1611		Marcus Mariota, QB (offense)	S (3):	Kevin Byard*, Blaine Bishop,
NFL A 1999	LUMNI Jevon Kearse, DE		Delanie Walker, TE (offense)		Michael Griffin
1333	(Pass Rusher of the Year)		Jurrell Casey, DT (defense)		L TEAMS
2000	Bruce Matthews, G		Wesley Woodyard, LB (defense)	P (1): PK (1):	Brett Kern Rob Bironas
_555	(Offensive Lineman of the Year)	2040	Daren Bates, LB (special teams)	LS (1):	Ken Amato
	(2019	Ben Jones, C (offense) Marcus Mariota, QB (offense)	RS (1):	Derrick Mason
			iviai cus iviai icia, QD (UIICHSC)		Tim Shaw
NFI 1	00 ALL-TIME TEAM		Kevin Byard, S (defense)	ST (1):	Tilli Silaw





TITANS/OILERS HALL OF FAME & RING OF HONOR

In recognition of the 40th season of the Houston Oilers/Tennessee Titans organization in 1999, the team's late owner K.S. "Bud" Adams, Jr. created an official team Hall of Fame, featuring players and staff from the past, while creating a special place for Titans stars of the future to be recognized.

On Sept. 7, 2008, the same day Titans owner K.S. "Bud" Adams, Jr. was added to the Titans/Oilers Hall of Fame, he unveiled the Ring of Honor at Nissan Stadium during the team's season opener. The Ring of Honor would feature the same players inducted into the team Hall of Fame. The initial members of the Ring of Honor included Adams, Elvin Bethea, George Blanda, Earl Campbell, Mike Holovak, Ken Houston, Mike Munchak, Jim Norton, Warren Moon and Bruce Matthews.

Through 2023, 18 individuals were named to the franchise's Hall of Fame and Ring of Honor. Most recently, the franchise added wide receiver and return specialist Billy "White Shoes" Johnson to the Ring of Honor in 2023.

NAME	POSITION	YEARS WITH FRANCHISE	INDUCTED
K.S. "Bud" Adams, Jr.	Team Owner/Founder	1959-2013	Sept. 7, 2008
Elvin Bethea	Defensive End	1968-83	Dec. 9, 1999
George Blanda	Quarterback/Kicker	1960-66	Dec. 9, 1999
Robert Brazile	Linebacker	1975-84	Oct. 14, 2018
Earl Campbell	Running Back	1978-84	Dec. 9, 1999
Jeff Fisher	Head Coach	1994-2010	Nov. 21, 2021
Eddie George	Running Back	1996-2003	Oct. 27, 2008
Mike Holovak	General Manager	1981-99	Dec. 9, 1999
Ken Houston	Safety	1967-72	Dec. 9, 1999
Billy "White Shoes" Johnson	Wide Receiver/Returner	1974-1980	Dec. 17, 2023
Bruce Matthews	Offensive Lineman	1983-2002	Dec. 8, 2002
Steve McNair	Quarterback	1995-2005	Oct. 27, 2008
Warren Moon	Quarterback	1984-93	Oct. 1, 2006
Mike Munchak	Guard	1982-93	Dec. 9, 1999
Jim Norton	Safety/Punter	1960-68	Dec. 9, 1999
O.A. "Bum" Phillips	Head Coach	1975-80	Sept. 26, 2021
Floyd Reese	General Manager	1986-2006	Nov. 21, 2021
Frank Wycheck	Tight End	1995-2003	Oct. 27, 2008



Eddie George, Steve McNair and Frank Wycheck were inducted into the team's Hall of Fame and Ring of Honor during the 2008 season.





FRANCHISE PRO FOOTBALL HALL OF FAMERS

GEORGE BLANDA

QUARTERBACK/KICKER • 6'2" • 215 lbs • COLLEGE: KENTUCKY NFL SEASONS: 26 • YEARS WITH OILERS: 7 (1960-66) HOMETOWN: YOUNGWOOD, PA. • BORN: SEPT. 27, 1927 GAMES PLAYED: 340 • HALL OF FAME INDUCTION: 1981

George Blanda, who came out of retirement with the emergence of the American Football League in 1960, was the offensive catalyst for the explosive Oiler squads of the early 1960s. He played quarterback and handled the placekicking chores in Columbia blue for seven of his NFLrecord 26 seasons in the league. Blanda was the team's leading passer and scorer in each of those seven seasons and still owns franchise records for most extra points (299), most touchdown passes in a season (36) and most touchdown passes in a game (7). He is also third in points scored with 596. The 36 scoring tosses stood as an NFL record for an astounding 23 years. Blanda's NFL career records included most games (340). most points (2,002) and most extra points (943). He also passed for 236 touchdowns. Blanda captained the Oilers to two consecutive AFL titles in 1960 and 1961, earning AFL Player of the Year honors in 1961. Blanda's career was divided into three distinct parts, 10 years with the Chicago Bears, seven seasons with the Houston Oilers and nine years with the Oakland Raiders. In 1970, he became the oldest quarterback to play in a title game. He was just a month shy of his 49th birthday when he retired before the 1976 season. Blanda passed away at age 83 on Sept. 27, 2010.

KEN HOUSTON

SAFETY • 6'3" • 197 lbs • COLLEGE: PRAIRIE VIEW A&M NFL SEASONS: 14 • YEARS WITH OILERS: 6 (1967-72) HOMETOWN: LUFKIN, TEXAS • BORN: NOV. 12, 1944 GAMES PLAYED: 196 • HALL OF FAME INDUCTION: 1986

Considered one of the best safeties in football history, Ken Houston picked off 49 passes (898 yards), recovered 21 fumbles and scored 12 touchdowns over his 14-season NFL career, earning Pro Bowl honors 12 consecutive times (1968-69 AFL, 1970-79 NFL). Houston returned an NFLrecord nine interceptions for a touchdown in his six seasons as an Oiler. Four of those scores came in 1971, tying an NFL record. He returned two in one game against San Diego in the 1971 season finale, which also ties an NFL mark. His other three touchdowns came on a punt return, a fumble return and a blocked field goal return. Houston also holds the Oilers record for most career interception return yards with 650. With a long, fluid stride, Houston had excellent speed and quickness. His 6-3, 197-pound frame made him an ideal pass defender. Yet his lean, muscular body helped him to become a punishing tackler. Originally a ninth-round draft choice out of Prairie View A&M, Houston earned a starter's role by the third game of his rookie season. Two weeks later in a game against the New York Jets, he scored two touchdowns, one on a 71-yard blocked field goal attempt, and the other on a 43-vard interception return. After excelling for six years with the Oilers, Ken was traded to the Redskins for five veteran players in 1973. The Redskins once referred to Houston as "pro football's most underrated superstar," but his capabilities were widely recognized. He won all-league acclaim with the Oilers in 1969 and 1971, and then was either All-Pro or All-NFC with the Redskins every year from 1973 to 1979. He was selected for either the AFL All-Star game or the AFC-NFC Pro Bowl 12 straight seasons from 1968 through 1979. He played in 183 consecutive games before suffering a broken arm against the New York Giants Nov. 25, 1979.

EARL CAMPBELL

RUNNING BACK • 5'11" • 232 lbs • COLLEGE: TEXAS NFL SEASONS: 8 • YEARS WITH OILERS: 7 (1978-84) HOMETOWN: TYLER, TEXAS • BORN: MARCH 29, 1955 GAMES PLAYED: 115 • HALL OF FAME INDUCTION: 1991

Earl Campbell, a 5-11, 232-pound ball-carrying dynamo from the University of Texas, joined the Houston Oilers as the first player taken in the 1978 National Football League Draft. The first player to earn All-Southwest Conference honors four years, Campbell was a consensus All-America

and the Heisman Trophy winner in 1977. Campbell took the NFL by storm from the outset. In 1978, he was named the NFL's Most Valuable Player, All-Pro, and Rookie of the Year. He won the league rushing championship with a club-record 1,450 yards and was named to the AFC Pro Bowl squad. It was more of the same the next two years with NFL rushing titles, MVP honors, and consensus All-Pro acclaim each season. He followed his rookie campaign with 1,697 yards in 1979, but his finest year came in 1980 when he rushed for 1,934 yards, which at the time was second only to 0. J. Simpson's 2,003 yards gained in 1973. That year, Campbell gained over 200 yards in four games. In 1981, he won his fourth straight AFC rushing title with 1,376 yards. A sensational runner, Campbell was picked for the Pro Bowl five of his first six NFL seasons (1978-81, 1983). In his eight-year career, which finished in New Orleans, Campbell rushed 2,187 times for 9,407 yards, and 74 touchdowns, retiring as the NFL's seventh all-time leading rusher. He also gained 806 yards on 121 receptions to bring his career combined net vards total to 10.213. He set Oilers records for most career yards (8,574), most career attempts (1,979), most touchdown runs (73) and most consecutive games with a rushing touchdown (5). His most famous performance came in a Monday night game against Miami in his rookie season. That night, he rushed for 199 yards and four touchdowns to lead the Oilers to a spectacular 35-30 victory. In spite of the constant pounding he took from opposing defenders, Earl missed only six games out of 115 because of injuries. Midway into his seventh season, he was traded by the Oilers to the New Orleans Saints for a first-round draft pick. He played a season and a half with the Saints before retiring after the 1985 campaign. Campbell is one of just four people officially designated a Texas Legend by the Texas State Legislature. The others are Davy Crockett, Sam Houston and Stephen F. Austin. Campbell was the only designee of the 20th century.

CHARLIE JOINER

WIDE RECEIVER • 5'11" • 188 lbs • COLLEGE: GRAMBLING NFL SEASONS: 18 • YEARS WITH OILERS: 4 (1969-72) HOMETOWN: MANY, LA. • BORN: OCT. 14, 1947 GAMES PLAYED: 239 • HALL OF FAME INDUCTION: 1996

Charlie Joiner played 18 seasons in the NFL, including his first four with the Houston Oilers. One of the league's most prolific receivers, he amassed 750 career receptions for 12,146 yards and 65 touchdowns, ranking as the league's leading receiver of all-time when he retired at the age of 39 in 1986. His 18 seasons played were longer than any other wide receiver in history at the time of his retirement. The Oilers originally targeted Joiner for the defensive backfield when they picked the 5-11, 180-pounder from Grambling in the fourth round of the 1969 AFL-NFL Draft. Joiner played briefly on defense and the kickoff return team but soon became established as a premier pass catcher. Joiner caught 82 of his 750 career passes as an Oiler, totaling 1,480 yards and 12 touchdowns. He paced the squad with 681 yards and seven touchdown grabs in 1971. In his fourth season in 1972, Houston sent him to the Cincinnati Bengals in a four-player swap. Four years later in 1976, he was traded to San Diego. With the Chargers, Joiner blossomed into super-stardom. He and quarterback Dan Fouts formed a lethal pass-catch team that accounted for the preponderance of his 586 receptions as a Charger. During his 11 years in San Diego, Joiner caught 50 or more passes seven times and had 70 or more receptions three seasons. Injuries cut into his playing time at the beginning, but in a 193-game span over his final 13 seasons, Joiner missed only one game. He was an All-NFL pick in 1980 and a Pro Bowl choice three times. In the 1980 AFC title game, he led the Chargers with six receptions for 130 yards and two touchdowns. Blessed with excellent speed and tantalizing moves, Joiner averaged 16.2 yards per catch and accounted for 12,146 yards and 65 touchdowns. When he was inducted into the Pro Football Hall of Fame in 1996, Joiner ranked fifth in receptions and sixth in receiving yardage on the NFL's all-time list. Joiner was once described by San Francisco 49ers coaching great Bill Walsh as "the most intelligent, the smartest, the most calculating receiver the game has ever known."





FRANCHISE PRO FOOTBALL HALL OF FAMERS

MIKE MUNCHAK

GUARD • 6'3" • 281 lbs • COLLEGE: PENN STATE
NFL SEASONS: 12 • YEARS WITH OILERS: 12 (1982-93)
HOMETOWN: SCRANTON, PA. • BORN: MARCH 5, 1960
GAMES PLAYED: 159 • HALL OF FAME INDUCTION: 2001

Mike Munchak was the eighth player overall and the first offensive lineman chosen in the 1982 National Football League draft. Selected by the Oilers, the former Penn State standout was an immediate success with the Houston club, earning the starting left guard spot in his first training camp. The 6-3, 281-pound lineman wasted little time establishing himself as one of the premier guards in the NFL. In 1984, in just his third year in the league, he was named to the first of seven All-AFC teams. That same year he received the first of nine Pro Bowl invitations. Not coincidentally, the Oilers' on-the-field successes increased as Munchak's development and experience increased. From their dismal 1-8 record in the strike-shortened 1982 season, the Oilers improved nearly every year that Munchak played. Along the way, the team advanced to the playoffs seven consecutive years (1987-1993) and captured the 1991 and 1993 AFC Central Divisional crowns. Munchak was a devastating blocker and considered the key to an offensive line that kept the Oilers at or near the top of the NFL's offensive statistical categories. In 1988 he led the Oilers' offensive line that gave up just 24 quarterback sacks which was third in the NFL. It was also the fewest sacks allowed by the team in 10 seasons. The following season the offensive line held opponents to no sacks in six games. In 1991, the Oilers offensive line finished second in the AFC and fourth in the NFL in the fewest quarterback sacks allowed. Behind the Munchak-led line, Houston led the NFL in total offense in 1990 and passing offense in 1990 and 1991. The Oilers finished second in points scored in 1990 and second in total offense in 1991. Equally effective as a run blocker, Munchak led the Oilers offensive charge in 1993 as the team finished fourth in the NFL in both average gain per rushing play (4.4) and average gain per offensive play (5.3). Although he suffered from chronic knee problems, Munchak played in 159 regular season games. His 12 seasons with the Oilers tied him for second longest in the franchise's history at the time of his retirement. He became the first player inducted into the Hall of Fame who played his entire career with the Oilers. Long-time teammate Bruce Matthews presented Munchak for induction.

ELVIN BETHEA

DEFENSIVE END • 6'2" • 260 lbs • COLLEGE: NORTH CAROLINA A&T NFL SEASONS: 16 • YEARS WITH OILERS: 16 (1968-83) HOMETOWN: TRENTON, N.J. • BORN: MARCH 1, 1946 GAMES PLAYED: 210 • HALL OF FAME INDUCTION: 2003

Defensive end Elvin Bethea, an eight-time Pro Bowl selection during his outstanding career with the Houston Oilers, was named to the five-man class of the 2003 Pro Football Hall of Fame that included running back Marcus Allen, guard Joe DeLamielleure, wide receiver James Lofton, and coach Hank Stram. A third-round draft pick in 1968 (77th player overall) Bethea played in 210 games over 16 seasons, never missing a game until breaking his arm on Nov. 13, 1977. He was considered a "steal" in a draft class that produced three future Hall of Fame players in Larry Csonka, Art Shell, and Ron Yary. When he retired, he held three team records relating to career service: most seasons (16), most career regular season games played (210), and most consecutive regular season games played (135). Having led the team in sacks in six seasons, Bethea's unofficial 105-career sack total still ranks first in franchise history, including his team-best 17 sacks in 1973. He recorded four sacks and a fumble recovery in his best single game performance against San Diego in 1976. He played in eight playoff games and posted 691 career tackles. Bethea also played in eight Pro Bowls (1970, 1972-1976, 1979, 1980) and earned All-Pro secondteam honors in 1973, 1975, 1978, and 1979. More than just a pass rusher, Bethea was also effective against the run. Eventhough 1974 was the first year such statistics were compiled by the Oilers, his 691 career tackles, are still among the best in franchise history, even excluding the first six years of his career. "When people ask me who the best guy I ever played against was I always tell them Elvin Bethea and Lyle Alzado because both

of them were complete ballplayers," said Art Shell, Hall of Fame member of the Oakland Raiders. "Elvin was one of the quickest guys I've ever been around. We always had to double-team him. There were times when I was supposed to block him when he would get by me so quick. And then Gene Upshaw was supposed to pick him up and he also got by him so quick that we would get back to the huddle and Upshaw would say, 'Did you see that?' and I'd say, 'Yeah, I saw that. He just beat the heck out of me too!' Elvin was just a great player."

WARREN MOON

QUARTERBACK • 6'3" • 212 lbs • COLLEGE: WASHINGTON NFL SEASONS: 17 • YEARS WITH OILERS: 10 (1984-93)

HOMETOWN: LOS ANGELES, CALIF. • BORN: NOVEMBER 18, 1956 GAMES PLAYED: 208 • HALL OF FAME INDUCTION: 2006

Warren Moon, the fourth leading passer in NFL history, was inducted into the 2006 class of the Pro Football Hall of Fame. Moon played 10 years (1984-93) with the Oilers/Titans organization and holds the franchise records for passing yards (33,685) and touchdowns (196), while leading the Oilers to seven consecutive playoff appearances from 1987-93. During a 17-year NFL career, Moon played for the Houston Oilers, Minnesota Vikings, Seattle Seahawks and Kansas City Chiefs and amassed 49,325 passing yards, 291 touchdowns and 102 wins. He earned nine Pro Bowl invitations (tied for the most by a quarterback with John Elway and Dan Marino), posted nine 3,000 yard seasons, 49 300-yard games and led his team to nine playoff appearances. His eight consecutive playoff berths matched a feat accomplished by Terry Bradshaw and Joe Montana. At the time of his retirement, he held the single-season passing yardage record for three different franchises: Oilers (4,367 in 1991), Vikings (4,364 in 1994) and Seahawks (3,678 in 1997). Moon tallied many accomplishments during his Oiler career. His finest season came in 1990, throwing for 4,689 yards (363 for 584) and 33 touchdowns in only 15 games. He earned AP NFL Offensive Player of the Year for his efforts and his third of nine Pro Bowl invitations. Against Kansas City in 1990, Moon threw for 527 yards, which ranks as the second highest single-game total in NFL history (Norm Van Brocklin, 554 yards in 1951). In 1991, he surpassed the previous season's yardage total with 4,690 yards and became just the third player (Marino, Fouts) in NFL history to produce consecutive 4,000 yard passing seasons. Moon joined the Oilers and the NFL in 1984, after six seasons in the Canadian Football League, where he led his team to five Grey Cups (League Champions). In the CFL, Moon threw for 21,228 yards and 144 touchdowns. Moon was driven to play in the CFL after drawing little interest from the NFL as a starting quarterback following his senior season at the University of Washington. Moon became the first African-American quarterback to be inducted into the Pro Football Hall of Fame and his legacy as a minority quarterback cannot be underestimated. At the time of his arrival in the NFL only two black guarterbacks had been significant starters for their NFL teams (Shack Harris, Rams; Doug Williams, Tampa Bay).

BRUCE MATTHEWS

GUARD/TACKLE/CENTER • 6'5" • 305 lbs • COLLEGE: USC NFL SEASONS: 19 • YEARS WITH OILERS: 19 (1983-2001) HOMETOWN: ARCADIA, CALIF. • BORN: AUGUST 8, 1961 GAMES PLAYED: 296 • HALL OF FAME INDUCTION: 2007

Arguably one of the best offensive linemen to ever play the game, Bruce Matthews became the first Tennessee Titan to be inducted into the Pro Football Hall of Fame. At the time of his retirement, Matthews played in more NFL games (296) than any non-kicker in the league's history. Longevity and durability were his hallmarks, but that coupled with his unparalleled play, earning a league record 14 consecutive Pro Bowl (9 at guard and 6 at center) selections (tied with Merlin Olsen) and seven times named AP All-Pro, made him one of the all-time greats. He rose to the challenges presented to him in starting at every position on the offensive line during his NFL career (87 C, 99 LG, 67 RG, 22 RT, 17 LT). He becomes the first Hall of Fame offensive lineman to play significant time





FRANCHISE PRO FOOTBALL HALL OF FAMERS

at all five offensive line positions. A constant for the Oilers/Titans franchise, Matthews started in a team record 229 consecutive games (streak started at Indianapolis, Nov. 29, 1987) and never missed a game because of injury. His 19 seasons also are a team record and he ranks second in NFL history for years with one team behind Jackie Slater, who spent 20 seasons with the Rams. Matthews and G Randall McDaniel (Vikings) were the only two NFL players to play in every game during the decade of the 90's. Matthews was a part of nearly one-half of the franchise's first 42-years of history and helped the team win 146 games, make the playoffs nine times, earn the only three AFC Central titles in team history, earn an AFC Championship and the franchise's only Super Bowl appearance. He blocked for 15 quarterbacks and 27 running backs, including five different 1,000-yard rushers (Earl Campbell, Mike Rozier, Lorenzo White, Gary Brown and Eddie George). During his career, he played in offenses that produced nine 1,000-yard rushing seasons and eight 3,000-yard passers. Additionally, he played in 42 different stadiums during his NFL career. During his career, Matthews blocked on a line that helped produce 65 100-yard rushing performances and 48 300-yard passing performances. Originally drafted by the Houston Oilers in the first round (ninth overall) of the 1983 NFL Draft, Matthews earned All-America honors at the University of Southern California. Matthews and his brother. Clav. each played 19 NFL seasons and the duo set an NFL record for games played by a pair of brothers with 574 games. Clay Matthews played in 278 games during his NFL career. Matthews had his number 74 jersey retired by the team and was inducted into the organization's Hall of Fame during a December, 2002 ceremony. Matthews joined a 2007 Hall of Fame class that included Dallas Cowboys WR Michael Irvin, Buffalo Bills RB Thurman Thomas, Detroit Lions TE Charlie Sanders, Cleveland Browns G Gene Hickerson, and St. Louis CB Roger Wehrli.

CURLEY CULP

DEFENSIVE TACKLE • 6'2" • 265 lbs • COLLEGE: ARIZONA STATE NFL SEASONS: 14 • YEARS WITH OILERS: 7 (1974-1980) HOMETOWN: YUMA, ARIZ. • BORN: MARCH 10, 1946 GAMES PLAYED: 179 • HALL OF FAME INDUCTION: 2013

Curley Culp was voted into the Pro Football Hall of Fame in 2013. A sixtime Pro Bowl selection, Culp played in 179 games during his NFL career with the Kansas City Chiefs (1968-1974), Houston Oilers (1974-1980) and Detroit Lions (1980-81). He was considered the prototypical nose tackle and helped pioneer the 3-4 defense. Hailing from Arizona State, where he was an All-American in both football and wrestling, Culp was selected in the second round of the 1968 NFL Draft by the Denver Broncos, who intended to use him as an offensive guard. However, his brief stint in Denver ended when he was traded to the Chiefs, who inserted him permanently on the defensive side. In 1969, the Chiefs won Super Bowl IV, and Culp was an instrumental member of one of the league's top defenses. He helped the Chiefs defeat the Oakland Raiders in the AFL Championship Game and the Minnesota Vikings in the Super Bowl. In 1974, during his seventh campaign in Kansas City, Culp was traded to the Oilers along with a first-round draft pick (used to select Robert Brazile) in exchange for John Matuszak. The move paid almost immediate dividends for the Oilers, who previously suffered through 1-13 records in both 1972 and 1973. In 1975, Culp's first full season in Houston, he helped the Oilers to a record of 10-4, the first winning mark for the club in eight years. With Culp anchoring the defense, the Oilers finished with the AFC's top-ranked run defense (third in the NFL). Individually, Culp produced arguably the finest season of his career, recording 11.5 sacks and earning NFL Defensive Player honors by the Newspaper Enterprise Association. Culp continued as a leader of the Oilers defense that culminated in back-to-back appearances in the AFC championship games in 1978 and 1979. He was named to one AFL All-Star Game and five Pro Bowls during his career. Culp also was picked as a first-team All-Pro in 1975 and a second-team selection in 1971, 1977, 1978, and 1979. He was selected first- or second-team All-AFC five times. "Curley Culp was perhaps the strongest man I ever lined up against," said Raiders Hall of Fame center Jim Otto. Culp used his strong wrestling background to create havoc for opposing guards and centers. He was the 1968 NCAA heavyweight wrestling champion and was named to the U.S.

Olympic wrestling team that year. Culp joined a 2013 Hall of Fame class that included offensive linemen Larry Allen and Jonathan Ogden, wide receiver Cris Carter, coach Bill Parcells, linebacker Dave Robinson and defensive lineman Warren Sapp.

ROBERT BRAZILE

LINEBACKER • 6'4" • 241 lbs • COLLEGE: JACKSON STATE NFL SEASONS: 10 • YEARS WITH OILERS: 10 (1975-84) HOMETOWN: MOBILE, ALA. • BORN: FEB. 7, 1953 GAMES PLAYED: 147 • HALL OF FAME INDUCTION: 2018

Robert Brazile was voted into the Pro Football Hall of Fame in 2018. As a rookie in 1975, he made an instant impact as he helped Houston notch the franchise's first winning season in eight years with a 10-4 record. He went on to win Defensive Rookie of the Year in 1975. With his speed, strength, tackling and coverage ability, Brazile helped revolutionize the outside linebacker position in a 3-4 defense. Nicknamed 'Dr. Doom,' Brazile started all 147 regular season games during his career and made seven postseason starts, including back-to-back AFC Championship Games (1978-79). He recorded nine tackles and one fumble recovery in the 1978 AFC Championship game. He was elected to seven career Pro Bowls and named All-Pro for five consecutive seasons (1976-80). Brazile registered a career-best 185 tackles in 1978 on his way to helping the Oilers secure three consecutive 10-win seasons and three consecutive playoff berths (1987-80). His career statistics include 13 interceptions, 14 fumble recoveries and 6.5 sacks in both 1976 and 1980. Brazile was named to the NFL's All-Decade Team of the 1970s.

KEVIN MAWAE

CENTER • 6'4" • 289 lbs • COLLEGE: LOUISIANA STATE NFL SEASONS: 16 • YEARS WITH TITANS: 4 (2005-09) HOMETOWN: LEEVILLE, LA. • BORN: JAN. 23, 1971 GAMES PLAYED: 241 • HALL OF FAME INDUCTION: 2019

Kevin Mawae was elected to the Pro Football Hall of Fame Class of 2019 and became the first established Titan without connections to the Houston Oilers to receive the honor. He played four seasons (2006-09) in Tennessee. Mawae entered the NFL as a second-round pick of the Seattle Seahawks in the 1994 NFL Draft. He began his career at right guard before being moved to center at the start of the 1996 season and remained at that position for the rest of his NFL career. After four seasons (1994-97) in the Northwest, the Louisiana State product signed a free agent deal with the New York Jets in 1998. In his first season in New York, Mawae helped running back Curtis Martin rush for a Jets franchise record eight 100-yard rushing games en route to 1,287-yard season. In 1999, he was named to his first of eight Pro Bowls and paved the way for Martin's then franchise-record 1,464 rushing yards. The 6-foot-4-inch, 289-pounder played in an astounding 177 consecutive games before a serious triceps injury ended his 2005 campaign after six games. Mawae signed a free agent deal with the Titans in 2006. In his first season with Tennessee, he made an immediate impact and was a part of an offense that ranked third in the AFC and fifth in the NFL in rushing with 2,214 yards. Three seasons later, he helped Chris Johnson amass a franchise-best 2,006 rushing yards, becoming just the sixth player all-time to accomplish the feat. In 241 career games over 16 seasons, Mawae was extremely durable and known for his toughness in the trenches. He was a first-team, all-decade center for the 2000s and blocked for a 1,000-yard rusher in 13 of his 16 seasons. Running backs Chris Warren (1,545 yards in 1994), Martin (1,697 in 2004), LenDale White (1,110 in 2007) and Johnson (2,006 in 2009) had the highest season rushing totals of their careers with Mawae on the line. He played 90 games in which there was a 100-yard rusher, the most by any offensive lineman in NFL history.





RETIRED JERSEY NUMBERS

In the history of the Oilers/Titans franchise, only eight players have had the distinction of having their jersey number retired — Jim Norton (No. 43), Elvin Bethea (No. 65), Earl Campbell (No. 34), Mike Munchak (No. 63), Bruce Matthews (No. 74), Warren Moon (No. 1), Eddie George (No. 27) and Steve McNair (No. 9).



Jim Norton played nine seasons for the Oilers (1960-68) as a safety and as a punter, establishing team records at both positions. As a rookie from the University of Idaho, Norton was a member of the Oilers' 1960 AFL Championship team. A four-time league all-star, he holds the club record for most interceptions in a career with 45. Also an accomplished punter, Norton was tops in club history with 519 career punts for a 42.3-yard career average and a long kick of 79 yards (11/22/64 vs. Kansas City).



Elvin Bethea joined the Oilers in 1968 after an outstanding career at North Carolina A&T. He started at defensive end in the 1968 season opener and didn't miss a game until breaking his arm in November 1977. That streak of 135 consecutive games played stands third in team history. An eight-time Pro Bowler (1970, 1972-76, 1978-80), Bethea ranks second for most seasons played (16, 1968-83), while his 210 games played (1968-83) also stands second behind Bruce Matthews. Bethea led the team

in sacks six times, including a career-best mark of 17 in 1973. The Oilers honored him with an "Elvin Bethea Appreciation Night" on Aug. 4, 1983. He became the sixth player in franchise history to be inducted into the Pro Football Hall of Fame on Aug. 3, 2003.



Earl Campbell, the franchise's third leading rusher and a member of the Pro Football Hall of Fame, was honored by having his number retired at ceremonies on Aug. 13, 1987. He set a single-season club record with a league-leading 1,450 yards his rookie season. Campbell followed that performance with 1,697 yards in 1979 and an astounding 1,934 yards in 1980. Both those totals led the NFL and the latter was second only to O.J. Simpson's 2,003 yards in 1973. Campbell was selected to five

Pro Bowls (1978-81, 1983) and retired as the NFL's seventh all-time leading rusher (9,407). He ranks third in franchise history in career rushing yards (8,574) and attempts (1,979), second in touchdown runs (73) and first in most consecutive games with a rushing touchdown (5).



Mike Munchak joined the Oilers as a first-round draft pick in 1982 out of Penn State. He was the first offensive lineman selected in the draft and the eighth overall selection. Munchak won the starting left guard position as a rookie and went on to play in 12 campaigns (1982-93) and 159 games (156 starts) for the Oilers. He is tied for third on the team's all-time list for seasons played and ranks fifth in games played. Munchak became a fixture on an offensive line that helped the Oilers to seven consecutive

playoff appearances (1987-93). One of the premier guards in the National Football League, Munchak was selected to NFL's "Team of the Decade" for the 1980s and was chosen in 1989 to Oilers' 30th Anniversary "Dream Team." He ranks second in club annals with nine Pro Bowl selections, seven as a starter. Munchak announced his retirement on July 21, 1994, and on the same day, K.S. "Bud" Adams, Jr,. announced that jersey No. 63 would be retired on "Mike Munchak Appreciation Day" on Nov. 6, 1994.



Bruce Matthews played in more games (296) than any non-kicker in NFL history. Longevity and durability were his hallmark. And that, coupled with his unparalleled play, in which he tied a league record with 14 Pro Bowl selections (tied with Merlin Olsen) and earned All-Pro honors six times, made him one of the all-time greats. He rose to the challenges presented to him in playing every position on the offensive line during his NFL career (87 at center, 99 at left guard, 67 at right guard, 22 at right tackle,

and 17 at left tackle). His number was retired during a halftime ceremony in Nashville on Dec. 8, 2002.



Warren Moon, the fourth leading passer in NFL history at the time his number was retired, played 10 years (1984-93) with the organization and holds the franchise records for passing yards (33,685) and touchdowns (196), while leading the Oilers to seven consecutive playoff appearances from 1987-93. Moon's finest season came in 1990, throwing for 4,689 yards (363-for-584) and 33 touchdowns in only 15 games and becoming the third player in NFL history to produce consecutive 4,000-yard

passing seasons. He earned AP NFL Offensive Player of the Year for his efforts and his third Pro Bowl berth. His jersey was retired in a halftime ceremony in Nashville on Oct. 1, 2006.



Eddie George became the organization's all-time leading rusher as well as its all-time scrimmage yards leader in eight seasons with the team. His 10,009 rushing yards from 1996–2003 ranked second in the NFL (Curtis Martin), while his 12,153 scrimmage yards in the same time frame were third (Marshall Faulk, Martin). His accolades included four Pro Bowl selections (1997–2000), AP All-Pro honors (2000) and the AP Rookie of the Year Award (1996). George also set franchise standards for career rushing

attempts (2,733), career touchdowns (74), 1,000-yard rushing seasons (seven), seasons as the team's leading rusher (eight) and career playoff rushing yards (776). During his time with the Titans he amassed 36 100-yard rushing performances (second to Earl Campbell's 39), resulting in a 30-6 record in those contests. He established an NFL mark with 130 consecutive starts by a running back to begin a career—a total which ranked second in NFL history for consecutive starts by a running back at any point. His jersey was retired in a halftime ceremony in Nashville on Sept. 15, 2019.



Steve McNair played 11 seasons with the organization (1995–2005), becoming its second all-time leading passer (27,141 yards) and recording the most wins as a starting quarterback (76). At the time his jersey was retired, he trailed only Warren Moon on the franchise's all-time passing yards list and also ranked second for the organization in completions (2,305), completion percentage (59.5) and passer rating (83.3). He ranked third in touchdown passes (156). His 3,439 rushing yards and 36 touchdown runs

were the most in team history by a quarterback. McNair earned three of his four career Pro Bowl berths with the Titans (2000, 2003 and 2005), and in 2003, he shared Associated Press NFL Most Valuable Player honors with Peyton Manning after leading the league with a 100.4 rating. He became the first African-American quarterback to win MVP honors. McNair was the third player in the history of the NFL to pass for 30,000 yards and rushed for 3,500 yards, along with Fran Tarkenton and Steve Young. Only Brett Favre and Manning started more combined NFL regular season and postseason games than McNair (134) from the time he became a full-time starter in 1997 through 2005. He was selected with the third overall draft pick in 1995. His jersey was retired in a halftime ceremony in Nashville on Sept. 15, 2019.





OILERS LOGO HISTORY

The original Oilers helmet, circa 1960, was blue with a white stripe down the middle. The oil derrick logo was also white. Although the derrick itself remained, many subtle changes were made to the helmets over the years. In 1964, two red stripes were added to the white striping on top of the helmet. Two years later, the helmet color was changed to silver with red and blue striping. The derrick, meanwhile, was changed to blue with a red outline and white background. In 1972, the helmet color was switched back to blue with red and white striping, while the derrick was changed to white with a red outline. Three years later, the helmet color was changed to its familiar white with red and blue striping. The derrick was then switched to blue with a red outline. The helmets boasted a gray facemask. In 1981, the facemask was switched to red. In 1997, the Oilers added the Tennessee logo to the back of their helmet upon their relocation to Nashville. In 1999, the franchise unveiled a new logo as the team was renamed the Tennessee Titans.














The original Houston Oilers helmet from 1960-65 was blue with a white stripe down the middle.















HELMET HISTORY



1960-1965, 1994 Throwback Games (Red stripe added in 1964)



1966-1970



1971 (Additional silver stripe was used for some games; gap between the blue and red stripe pictured)



1972-1974









2018-present









STADIUM HISTORY

JEPPESEN STADIUM — Houston



Years Played 1960-64 **Record** 26-11

First Game. 9/18/60 — Oilers 38, Los Angeles Chargers 28 (20,156)

Last Game 12/20/64 — Oilers 34, Denver 15 (15,839)

Highlights: Oilers capture inaugural AFL Championship with a 24-16 win over the San Diego Chargers at Jeppesen Stadium (1/1/61)...Oilers defend that title the following year with a 10-3 win at San Diego...Jeppesen record crowd of 37,981 watches Dallas nip Oilers 20-17 in overtime in the 1962 AFL Championship Game (12/23/62).

RICE STADIUM — Houston



Years Played 1965-67 **Record** 11-10

First Game 9/12/65 — Oilers 27, New York Jets 21 (52,680) Last Game 12/16/67 — Oilers 24, San Diego 17 (19,870)

Highlights: Oilers wallop Denver 45-7 (9/3/66), setting an AFL record by not allowing a Broncos first down...after four straight losing seasons, Oilers clinch Eastern Division title with 24-17 win over Chargers (12/17/67)...in 1967, Oilers become first team to go from last in the division to first in one season.

ASTRODOME — Houston



Years Played 1968-96

 Record
 ...
 113-103-2 (regular season), 3-2 (playoffs)

 First Game
 ...
 9/9/68 — Kansas City 26, Oilers 21 (45,083)

 Last Game
 ...
 12/15/96 — Cincinnati 21, Oilers 13 (15,131)

Highlights: Astrodome was the first domed stadium in the NFL...Oilers 3-2 in playoff games at Astrodome...Oilers appeared in 16 "Monday Night Football" telecasts, going 10-6...in 1980 season finale against Minnesota (12/21/80), Earl Campbell sets NFL record with his fourth 200-yard rushing game of the season... Campbell finishes with 1,934 yards, then the second-highest total in league history...Oilers set team record for points in a game with 58-14 drubbing of Cleveland (12/9/90)...Oilers beat Steelers 31-6 to win first-ever undisputed AFC Central Division title (12/8/91)...Oilers win club-record 11th consecutive game with 24-0 win over the New York Jets (1/2/94)...three former Oilers — Elvin Bethea (No. 65), Campbell (No. 34) and Mike Munchak (No. 63) — have their numbers retired.

LIBERTY BOWL — Memphis



Year Played 1997 **Record** 6-2

First Game...... 8/31/97 — Oilers 24, Oakland 21, OT (30,171) **Last Game**...... 12/21/97 — Oilers 16, Pittsburgh 6 (50,677)

Highlights: The Oilers played their first season in Tennessee at the Liberty Bowl in Memphis...Eddie George ties a franchise record with 216 yards rushing as the Tennessee Oilers win their inaugural game in Tennessee, a 24-21 overtime win over Oakland in Memphis...Oilers close out season with 16-6 win over division-winner Pittsburgh.

DUDLEY FIELD (VANDERBILT STADIUM) — Nashville



Year Played.....1998 **Record**......3-5

First Game.......9/13/98 — San Diego 13, Oilers 7 (41,089) Last Game......12/26/98 — Minnesota 26, Oilers 16 (41,121)

Highlights: Frank Wycheck catches pass from Steve McNair to score club's first touchdown in Nashville (9/13)...Oilers pummel Cincinnati 44-14 for first win in Nashville (10/18)...Al Del Greco kicks game-winning field goal to secure season sweep of Pittsburgh (11/15).

NISSAN STADIUM — Nashville



Years Played 1999-Present

First Game. 9/12/99 — Tennessee 36, Cincinnati 35 (65,272)

Highlights: At Nissan Stadium, the Tennessee Titans have recorded a 117-90 home record (combined regular season and playoffs through 2022), including an undefeated 9-0 home mark in 1999. Adelphia Coliseum, as the stadium was first named, opened its doors in the national spotlight with a preseason victory over the Atlanta Falcons on Aug. 27, 1999. Tennessee opened the regular season with a come-from-behind 36-35 victory over Cincinnati. But the most memorable victory of the season came in a 22-16 Wild Card victory over Buffalo on Jan. 8, 2000. In that game, Kevin Dyson fielded a lateral pass from Frank Wycheck with 16 seconds left and raced 75 yards down the sideline for the winning score. That play, which propelled Tennessee into an AFC Divisional showdown at Indianapoliis the following week, was immediately dubbed "The Music City Miracle" and will go down as one of the most memorable moments in NFL history. The Titans won 12 consecutive games to open their new stadium, breaking the NFL record. The Coliseum's name was changed to LP Field in 2006. On June 25, 2015, Nissan and the Titans announced a 20-year stadium naming rights agreement.





1997

January 1 - The team promotes linebackers coach Gregg Williams to defensive coordinator.

January 3 - After relieving Jerry Rhome of his duties, the Oilers make wide receivers coach Les Steckel the team's offensive coordinator/quarterbacks

February 24 - Oilers trade QB Chris Chandler to the Atlanta Falcons for two 1997 draft choices (4th and 6th).

May 3 - City of Nashville holds ground-breaking ceremonies for the team's downtown stadium.

May 8 - After formulating an agreement earlier with Harris County (Houston), K.S. "Bud" Adams, Jr. and Astrodome USA owner Drayton McLane, Jr. reach a settlement for the final year of Oilers' lease at the Astrodome. Under appointed mediator Alice Oliver Parrott, the two sides clear the biggest step in the team's ability to play games in Tennessee for the 1997 season.

June 5 - Oilers reach agreement with Memphis Sports Authority, clearing the way for the team to play its games in the Liberty Bowl.

June 12 - Oilers hold press conference in Nashville to formally announce the club's intention to play the 1997 season in Tennessee, and introduce an inaugural patch and logo which merges the Oilers traditional "Oil derrick" with the Tennessee state flag.

July 18 - Oilers players report to Tennessee State University for their first training camp in the state of Tennessee. Also, Oilers sign DE Kenny Holmes, 1997 first-round selection, to a four-year contract.

July 19 - Oilers sign GM Floyd Reese to a four-year extension running through 2001 season.

August 2 - Oilers play first preseason game of 1997 season at Liberty Bowl in Memphis, falling to the New Orleans Saints 21-12.

August 9 - Oilers play their first ever game at Vanderbilt Stadium, an 18-12 preseason loss to Washington.

August 15 - Oilers move into their temporary training facility in Bellevue.

August 23 - Oilers promote Don MacLachlan to Executive Vice President of Marketing, Broadcasting, and Ticketing.

August 27 - Oilers sign free agent SS Blaine Bishop.

August 31 - Oilers open their inaugural season in the state of Tennessee with a 24-21 overtime win over the Oakland Raiders at Liberty Bowl. RB Eddie George ties Billy Cannon's franchise record for rushing yards in a game with 216 yards on 35 carries. With the game-winning field goal in overtime, K Al Del Greco becomes the Oilers all-time points leader, surpassing George Blanda's total of 596 points.

October 27 - In their first-ever trip to Arizona, the Oilers defeat the Cardinals 41-14.

November 27 - Oilers defeat Dallas 27-14 on Thanksgiving Day in front of a national-television audience. It marked the first regular season game in Texas for the Oilers since their move to Tennessee.

December 11 - G Bruce Matthews, RB Eddie George, and SS Blaine Bishop are selected to the Pro Bowl. Matthews extends the mark for consecutive selections (10) and surpasses G Mike Munchak for most overall selections (9).

December 14 - Oilers fall to the Baltimore Ravens 21-19 in the final game at Baltimore's Memorial Stadium. It marked the second time the Oilers closed the stadium, because on Dec. 18, 1983, the Oilers played at the Baltimore Colts in what would be their final game in Baltimore.

December 21 - Oilers close their inaugural season in Tennessee with an 8-8 record after a 16-6 win over Pittsburgh in Memphis.

1998

February 14 - Oilers agree to terms with free agent WR Yancey Thigpen from Pittsburgh.

February 19 - Oilers agree to terms with free agent P/K Craig Hentrich from Green Bav.

February 24 - Oilers reach agreement with Shelby County Sports Authority and Memphis Park Commission to be released from the final year of their lease at the Liberty Bowl.

March 4 - Oilers and Vanderbilt University reach tentative agreement for the Oilers to play at Vanderbilt Stadium for the 1998 season.

March 11 - Oilers agree to terms with free agent TE Jackie Harris from Tampa Bay.

HOUSTON OILERS TO TENNESSEE TITANS

After trying unsuccessfully for many years to construct a deal with the city of Houston for a new football or multi-use stadium, Oilers owner K.S. "Bud" Adams, Jr. decided that moving his franchise to another city might be the only solution left to keep the team financially competitive. In the spring of 1995, research was completed and several cities were identified as desirable for relocation and at the top of the list was Nashville, Tenn.

In the summer of 1995, Adams contacted Nashville's mayor, Phil Bredesen, to see if the city would be interested in having the team relocate to the region. A 70-day exclusive negotiating period was agreed to and in November the two had signed a relocation agreement that would bring the Oilers to Nashville. In April of 1996, the NFL approved the team's relocation and on May 7th, the voters of Davidson County approved a referendum on using public funding for the new downtown stadium.

Dec. 15, 1996 would mark the Oilers final home game at the Astrodome in Houston – a 21-13 loss to Cincinnati in front of 15,131 fans. In May of 1997, the team reached a settlement with the Astrodome that let them escape the final year of the contract and allowing the team to play the 1997 season in Tennessee.

With the new stadium in Nashville still two years from completion, the team decided to play at Memphis' Liberty Bowl until the stadium was complete. The Tennessee Oilers opened their inaugural season in the state of Tennessee with a 24-21 overtime win over the Oakland Raiders at the Liberty Bowl in front only 30,000 fans.

The Oilers struggled with low attendance throughout the 1997 season and by March of 1998, the Oilers reached an agreement to play the 1998 season at Vanderbilt Stadium in Nashville. Crowds at Vanderbilt Stadium were an improvement from the previous year, but the team could only muster a 3-5 home mark. During the 1998 season, Adams announced the Oilers name would be retired and the team would be renamed the Titans as they entered their new stadium for the 1999 season.

In April of 1999, the team unveiled their new Titans uniforms and in August the team played its first game at Nissan Stadium (named Adelphia Coliseum at the time. The 1999 season ended with the franchise's first Super Bowl berth in the team's 40-year history. A total of 20 players endured the entire odyssey of playing in Houston in 1996, Memphis in 1997, Vanderbilt in 1998 and LP Field in 1999.



Bud Adams presents Nashville Mayor Phil Bredesen with an official team





April 16 – A tornado rips through Nashville, damaging three cranes and 10 portable trailers at the Oilers East Bank Stadium construction site.

April 18 – In the franchise's first draft as the Tennessee Oilers, the club selects WR Kevin Dyson from Utah with its first-round selection (16th overall) in the NFL Draft.

April 23 – Oilers finalize deal to play at Vanderbilt Stadium for the 1998 season.

May 15 – Oilers finalize deal to acquire land in MetroCenter for a permanent practice facility to be finished in the summer of 1999.

May 28 – Oilers reach agreement with Tennessee State University to hold the Oilers 1998 Training Camp on TSU's campus. It marks the first time in club history that the Oilers have had consecutive training camps outside the state of Texas.

July 29 – Owner K.S. "Bud" Adams, Jr., listens to the Tennesssee fans and announces that he will change the name of the team. An advisory council is later formed to research names and a "Guess the Name" contest is introduced to fans to gain additional feedback.

Oct. 18 - Oilers win first home game in Nashville, a 44-14 victory over Cincinnati.

Oct. 29 – Former Oiler and nine-time Pro Bowl Guard Mike Munchak is announced among 76 nominees for the Pro Football Hall of Fame.

Sept. 12 – Oilers play first regular season home game in Nashville vs. San Diego Chargers.

Nov. 4 - First Oilers coach, Lou Rymkus, passes away at 78.

Nov. 14 – Oilers owner K.S. "Bud" Adams, Jr., announces that the Oilers will become the "Tennessee Titans" beginning in 1999. "We wanted a new nickname to reflect strength, leadership and other heroic qualities," Adams said.

Dec. 22 – Oilers owner K.S. "Bud" Adams, Jr., unveils new Tennessee Titans logo and colors, featuring the fire of the Titans and exemplifying power, strength, knowledge and excellence. "I feel we have developed a logo that fans throughout the state of Tennessee and around the country will embrace for years to come," Adams said.

Dec. 26 - Oilers era comes to end against Minnesota Vikings.

1999

January 1 – G Bruce Matthews and P Craig Hentrich earn All-Pro honors. **February 8 –** G Bruce Matthews, P Craig Hentrich, RB Eddie George & TE Frank Wycheck represent AFC in Pro Bowl.

February 26 - Steve Walters (WR's) and Jim Washburn (DL) added to coaching staff.

April 13 – Titans unveil new uniforms and helmets before packed crowd at the new stadium.

April 17 – Titans make Florida DE Jevon Kearse their first selection in the 1999 NFL Draft.

May 3 – Veteran players tour stadium and practice facilty. Mr. Adams presents pair of tickets to each stadium worker in appreciation of their hard work

May 3 – George Henshaw promoted to Assistant Head Coach/Running game. Jim Schwartz added to staff as Defensive Assistant/Quality Control Coach.

May 8 – Final auditions determine first ever Titans cheerleading squad.

May 13 - 11-time Pro Bowl offensive lineman Bruce Matthews re-signs with team.

May 14 - Stadium lights turned on for 100-hour test.

May 17 – Titans announce that 1999 training camp will be held at Baptist Sports Park in Bellevue.

May 18 - Stadium sod is laid down.

July 8 - Adelphia Coliseum name and logo are unveiled at a downtown ceremony.

July 23 – Titans name former Minnesota Senior Vice President Jeff Diamond President and Chief Operating Officer, and agree to terms with former Pittsburgh Pro Bowl quarterback Neil O'Donnell.

July 27 – The Titans sign their first-round draft selection, Florida DE Jevon Kearse, to a multi-year contract.

August 15 – The Tennessee franchise plays its first preseason game under the name Titans, a 22-20 loss at Kansas City. The game is the first in franchise history played in a uniform other than the Oilers.



Eddie George, Frank Wycheck, Craig Hentrich and Blaine Bishop model the Titans' new uniforms in 1999.

HOME SWEET HOME

The newly-named Tennessee Titans opened their new stadium, Adelphia Coliseum (eventually to be named Nissan Stadium) with the regular season opener on Sept. 12, 1999 against the Cincinnati Bengals. The back and forth game would end with the Titans hanging on for a 36-35 win. The win would start a historic streak of 12 consecutive wins to open the new stadium. The 12 consecutive wins were the most in the modern era for a new stadium (Texas Stadium, 9 wins in 1971) and one short of the all-time record by the Buffalo Americans in 1920. The Titans first loss in their new home would come against the Baltimore Ravens on Nov. 12, 2000. The winning streak actually began in the spring of 1998, when a devastating tornado ripped through Nashville, but only gave a glancing blow to the under construction stadium and sparing it from destruction.

August 27 – Titans defeat Atlanta, 17-3, in the first preseason game at Adelphia Coliseum.

September 2 – Owner K.S. "Bud" Adams, Jr. and his wife, Nancy, announce the creation of the Tennessee Titans Foundation, an organization established to serve the charitable interests of the state of Tennessee by providing financial support and other resources to non-profit organizations, enriching and strengthening communities throughout the state. Adams donates \$500,000 to start the foundation.

September 5 – Cornerback Darryll Lewis, the team leader in interceptions in each of the past five seasons, is released.

September 12 – Al Del Greco kicks a 33-yard field goal to lift the Titans to a 36-35 win over Cincinnati in the first regular season game and victory at Adelphia Coliseum. The win, in front of 65,272 fans, is the team's first as the Titans, and quarterback Steve McNair passes for a career-high 341 yards in the victory.

September 26 – The team wins its first road contest as the Titans, a 20-19 victory at Jacksonville sealed by a Samari Rolle interception in the end zone with under a minute remaining.

October 31 – Steve McNair returns after missing five games because of a back injury to lead the Titans to defeat the previously-unbeaten St. Louis Rams, 24-21 at Adelphia Coliseum. McNair is named Miller Lite NFL Player of the Week for his performance in the victory.

December 19 - Tennessee clinches the franchise's first playoff berth since 1993 with a 30-17 win over Atlanta at Adelphia Coliseum.

December 22 – G Bruce Matthews, RB Eddie George, DE Jevon Kearse and TE Frank Wycheck are named to the AFC team for the Pro Bowl. Matthews extends his franchise records for consecutive and overall selections (12), and Kearse becomes the first rookie defensive end selected to the Pro Bowl in AFC history and the first in the NFL since 1978. **December 26** – Tennessee defeats Jacksonville for the fourth consecutive time, a 41-14 victory in which Steve McNair throws five touchdown passes. McNair earns his first AFC Offensive Player of the Week and his second





Tennessee Titans

Miller Lite NFL Player of the Week honor this season for his efforts. The win completes the first unbeaten home regular season in club history.

2000

January 8 – In a play known as the "Music City Miracle," Kevin Dyson returns a Frank Wycheck lateral on a kickoff return 75 yards for a touchdown, lifting the Titans to a 22-16 victory in the AFC Wild Card playoff game over the Buffalo Bills. The improbable play, which occurred with just 16 seconds remaining in the game, gives the franchise its first playoff win in Tennessee in addition to its first since 1993.

January 16 – Eddie George rushes for 162 yards, including a 68-yard touchdown run, as the Titans defeat the Indianapolis



Kevin Dyson races down the

Colts, 19-16, in an AFC Divisional Playoff sideline in the Music City Miracle. game at the RCA Dome.

January 23 – The Titans beat Jacksonville for the third time of the season and fifth consecutive time, using 23 second-half points en route to a 33-14 win at Alltel Stadium in Jacksonville. Steve McNair runs for two touchdowns and Derrick Mason returns a kickoff 80 yards in the win. The win sends Tennessee to its first Super Bowl in franchise history and its first AFC/AFL Championship since 1961.

January 30 – The Titans fall short in their quest to win Super Bowl XXXIV, as Kevin Dyson is stopped one yard short of the end zone on the final play of the game in a 23-16 St. Louis Rams victory.



February 16 – The Titans sign unrestricted free agents LB Randall Godfrey (Dallas) and T Fred Miller (St. Louis).

March 7 - Mike Heimerdinger is named offensive coordinator, replacing Les Steckel.

March 13 – Craig Johnson (quality control/offense) and Ronnie Vinklarek (quality control/defense) are added to the coaching staff, while Jim Schwartz is promoted to linebackers coach.

June 15 – The Titans extend the contract of Head Coach Jeff Fisher and expand his title to Executive Vice President.

July 19 - The Titans extend the contract of RB Eddie George.

August 14 – The Titans host Monday Night Football for the first time since moving to Tennessee. A sell-out crowd of 68,072 at Adelphia Coliseum watch the Titans defeat St. Louis, 30-3, in a preseason Super Bowl XXXIV rematch.

October 16 – The Titans host their first regular season Monday Night Football game at Adelphia Coliseum, a 27-13 victory over the Jacksonville Jaguars.

November 12 – Tennessee's NFL record of 12 consecutive victories to open a new stadium ends in a 24-23 loss to the Baltimore Ravens.

December 14 – S Blaine Bishop, RB Eddie George, T Brad Hopkins, DE Jevon Kearse, KR Derrick Mason, G Bruce Matthews, CB Samari Rolle and TE Frank Wycheck are named to the AFC team for the Pro Bowl. QB

Steve McNair is added as an alternate, giving the Titans nine players on the Pro Bowl roster, the most for the franchise since nine players were selected in 1992.

December 17 – At Cleveland, Bruce Matthews passes brother Clay on NFL games played list at 279 games. Both are honored in pre-game ceremony. **December 25 –** The Titans clinch the AFC Central Division Championship with a 31-0 victory against the Dallas Cowboys, earning a 13-3 record for the second-consecutive season and home-field advantage throughout the playoffs. The defensive unit finishes the season ranked first overall in the NFL.

2001

January 7 – Baltimore defeats the Titans, 24-10, in an AFC Divisional Playoff game at Adelphia Coliseum.

February 1 – Defensive coordinator Gregg Williams is hired as head coach of the Buffalo Bills.

February 2 - Jim Schwartz is promoted to defensive coordinator.

February 6 – Gunther Cunningham, former Kansas City Chiefs head coach, is named assistant head coach defense/linebackers.

March 2 - The Titans re-sign unrestricted free agent WR/KR Derrick Mason, who set an NFL record in 2000 with 2.690 all-purpose yards.

March 7 – The Titans agree to terms with unrestricted free agent K Joe Nedney from the Carolina Panthers.

March 28 – The Titans agree to trade their first pick (29th overall) in the 2001 NFL Draft to the St. Louis Rams for defensive end Kevin Carter.

May 22 – The NFL announces its plans to realign divisions beginning in 2002, placing the Titans in the new AFC South with the Jacksonville Jaguars, Indianapolis Colts and expansion Houston Texans.

August 4 – Mike Munchak, Titans offensive line coach and former Houston Oilers guard, is inducted in the Pro Football Hall of Fame after being selected for enshrinement on Jan. 27.

September 25 – Former Nashville Kats (Arena Football League) Head Coach Pat Sperduto is hired as director of arena football league operations. **October 7 –** Starting at center in Baltimore, Bruce Matthews plays in his 283rd NFL game and surpasses Jim Marshall for first place on league's all-time list for games played among non-kickers.

December 30 – Eddie George records a season-high 130 yards rushing against Cleveland, marking the 30th 100-yard game of his career. Additionally, George becomes the first RB in franchise history to post 200 career pass receptions.

2002

January 2 – Bruce Matthews is named to his 14th consecutive Pro Bowl, tying him with Merlin Olsen for the most Pro Bowl selections in league history. Jevon Kearse also is selected for the third consecutive year.

April 5 – The team begins its fifth annual Tennessee Titans Caravan. With 16 players plus staff participating, Titans Caravan V goes on to make 64 stops, including 27 schools, in Tennessee, Kentucky and Alabama over a two-week period.

April 20 – The Titans select DT Albert Haynesworth with their first pick (15th overall) in the 2002 NFL Draft.

April 30 – Titans owner K.S. "Bud" Adams announces that he has purchased an expansion Arena Football League team that will begin play in Nashville in 2004. The team will keep the name of the previous AFL team that played in Nashville, the Nashville Kats.

May 15 – The Titans reach an agreement with Citadel Communications to move the Titans' flagship radio station to Nashville's 103 WKDF (103.3 FM).

June 4 – The Titans reach a tentative agreement with Adelphia Business Solutions to have Adelphia's name removed from the coliseum, pending court approval.

July 15 – Offensive lineman Bruce Matthews officially announces his NFL retirement from the offices of Titans owner K.S. "Bud" Adams, Jr., in Houston, Texas

December 1 – RB Eddie George becomes franchise's all-time leading rusher, passing Earl Campbell, in victory at New York Giants.

December 8 – Former Titans/Oilers offensive lineman Bruce Matthews is inducted into Titans' Hall of Fame and has his jersey retired during special





halftime ceremony during Colts game.

December 22 - Titans clinch inaugural AFC South Division with 28-10 victory at Jacksonville.

December 29 - Titans go undefeated in inaugural AFC South division with 13-3 victory at Houston, securing a first-round bye in playoffs. The Titans become NFL's third team to advance to playoffs after starting their season

2003

January 1 - QB Steve McNair finishes third in league MVP voting behind Rich Gannon and Brett Favre.

January 11 - Titans defeat Steelers 34-31 in bruising AFC Divisional Playoff Game.

January 19 - Titans play in franchise's fourth AFC Championship Game, but fall short at Oakland, 41-24.

January 25 - Former Houston Oilers DE Elvin Bethea named to the Pro Football Hall of Fame's 2003 class.

February 3 - Head coach Jeff Fisher coaches the AFC to a 45-20 victory in Pro

February 7 - Titans president Jeff Diamond signs a new one-year contract.

June 25 - Head coach Jeff Fisher agrees to terms on a long-term contract extension.

December 7 - Frank Wycheck becomes the fourth tight end in NFL history to record



Joe Nedney's field goal beats Steelers.

500 career receptions in Tennessee's 29-27 loss at home to Indianapolis. December 7 - WR Derrick Mason catches six passes for 64 yards at home vs. Indianapolis to record his third consecutive 1,000-yard receiving

December 18 - The NFL announces that four Titans are going to the 2004 Pro Bowl - QB Steve McNair (named the starter), along with LB Keith Bulluck, WR Derrick Mason, and P Craig Hentrich. OT Brad Hopkins would later be named to the Pro Bowl as a reserve.

December 21 - QB Steve McNair leads a miraculous comeback at Houston, throwing the game-winning touchdown to Drew Bennett with 17 seconds left in Tennessee's 27-24 victory on the road. In the process, McNair surpasses 3,000 passing yards for the season, joining Warren Moon as only the second QB in franchise history to do so four times.

December 28 - Recently re-signed QB Neil O'Donnell starts following injuries to Steve McNair and Billy Volek. He threw for 232 yards and a pair of touchdowns in Tennessee's season-ending 33-13 victory over the defending Super Bowl Champion Tampa Bay Buccaneers. It marked O'Donnell's last NFL game as he would announce his retirement following the season. Eddie George becomes the 17th running back in NFL history to record 10,000 rushing yards in the team's victory over the Bucs. George

rushes for 87 yards to push him over the 1,000-yard rushing mark for the seventh time in his eight NFL seasons. It marked the final regular season game and the final home game for George as a Titan.

January 2 - QB Steve McNair named NFL's co-MVP along with Colts QB Peyton Manning. Each player receives 16 votes from a national panel of 50 journalists.

January 3 - Titans defeat Ravens 20-17 in AFC Wild Card Playoff Game in Baltimore. January 10 - Titans fall at New England in AFC Divisional Playoff Game, the coldest playoff game in franchise history (four degrees, minus 10 wind chill).



Steve McNair is named NFL co-MVP at the conclusion of the 2003 season.

Tennessee Titans

January 11 - K Gary Anderson, the NFL's

all-time leading scorer (2,346 points), announces his retirement after 22 seasons.

January 20 - Titans owner K.S. "Bud" Adams re-assumes team president role after Jeff Diamond's contract expires.

January 23 - TE Frank Wycheck announces his retirement from the NFL after 11 seasons in the league.

April 24 - Titans select a league-high 13 players in the 2004 NFL Draft, including three players in the second round (the team traded its first-round pick) - TE Ben Troupe, DE Travis LaBoy and DE Antwan Odom.

July 22 - Titans release RB Eddie George.

September 11 - The Titans season opener at Miami is played on Saturday instead of Sunday due to impending Hurricane Ivan. Titans running back Chris Brown rushes for 100 yards in his first NFL start en route to the team's 17-7 victory.

October 11 - On Monday Night Football, Steve McNair quarterbacks the Titans to a 48-27 victory over Green Bay to give him 71 career wins as a starter, surpassing Warren Moon's previous franchise record of 70 victories. The 48 points set a Lambeau Field record for a visiting team. Also in the game, running back Chris Brown carries 27 times for 148 yards and two touchdowns, joining Stump Mitchell (St. Louis Cardinals) and Don Calhoun (New England Patriots) to become the third player in NFL history to gain 100 or more rushing yards in four of his first five NFL starts.

December 13 - Running back Chris Brown totals 91 yards against Kansas City to become the franchise's eighth player to eclipse 1,000 season rushing yards. He finishes the season with 1,067 yards on 220 carries.

December 19 – Titans quarterback Billy Volek becomes fourth quarterback in NFL history to pass for 400 or more yards in two consecutive games after passing for 426 yards against Kansas City (12/13) and 492 yards at Oakland (12/19). The 918-yard total is the second-best two-game total in NFL history behind Phil Simms' record of 945 yards (1985).

2005

January 28 - The Arena Football League's Nashville Kats begin play under owner K.S. "Bud" Adams, Jr., winning 47-38 at the Columbus Destroyers.

February 9 - University of Southern California assistant Norm Chow is hired as Titans offensive coordinator after a 32-year career in college football.

February 21 - Titans part ways with six veterans - K Joe Nedney, DE Kevin Carter, CB Samari Rolle, RB/FB Robert Holcombe, T Fred Miller and WR Derrick Mason - due to salary cap concerns.

April 23 - Titans select West Virginia cornerback Adam "Pacman" Jones with the sixth overall pick in the 2005 NFL Draft.

May 6 - Titans owner K.S. "Bud" Adams, Jr. pledges \$600,000 over three years for scholarship program that provides money for college for one student-athlete from every high school in Tennessee.

September 6 - Through his foundation, quarterback Steve McNair organizes a relief drive for victims of Hurricane Katrina. Titans fans respond in droves, arriving at LP Field to fill over 20 tractor trailers worth of goods to be sent to the Gulf Coast region.

September 18 - Titans General Manager Floyd Reese becomes the first GM in team history to record 100 wins as the Titans defeat the Ravens by a score of 25-10.

October 9 - Head Coach Jeff Fisher becomes the 34th coach in NFL history and the first in franchise history to notch 100 wins as the Titans win at Houston by a score of 34-20. Also in the game, quarterback Steve McNair became the 49th player in NFL history and second player in franchise history to reach 25,000 career passing yards.



Eddie George salutes the fans following his final home game as a Titan.





2006

February 12 – Titans defensive end Kyle Vanden Bosch plays in his first career Pro Bowl. In his first season with the Titans, Vanden Bosch finished fourth in the NFL with 12.5 sacks, the most by a team member since 1999. **February 24 –** K.S. "Bud" Adams, Jr. is inducted into the Tennessee Sports Hall of Fame.

March 13-15 – After a delay to the start of the NFL year due to collective bargaining talks between the league and the NFL Players Association, the Titans strike quickly in the initial days of free agency. They agree to terms with four veteran unrestricted free agents – linebacker David Thornton (Indianapolis), wide receiver David Givens (New England), center Kevin Mawae (N.Y. Jets) and safety Chris Hope (Pittsburgh) – within a three day span.

April 29 – Titans select quarterback Vince Young out of the University of Texas with the third overall pick in the 2006 NFL Draft.

June 6 – Titans and Louisiana Pacific Corporation reach an agreement on a new naming rights sponsorship that calls for the team's home stadium to be named LP Field. LP obtains the naming rights for 10 years.

June 9 – Titans trade quarterback Steve McNair to the Baltimore Ravens in exchange for a fourth-round draft choice in 2007.

June 14 – Offensive tackle Brad Hopkins announces his retirement from the NFL. Hopkins retires after playing in 194 games, the third-most in franchise history at the time (Matthews, Bethea). His 188 starts were the second-most in team history for an offensive lineman (Matthews).

July 29 - Titans sign first-round pick, QB Vince Young.

August 26 – Steve Underwood promoted to Senior Executive Vice President/Chief Operating Officer.

August 5 – Former Houston Oilers QB Warren Moon is inducted into the Pro Football Hall of Fame.

November 26 – Trailing 21-0 entering the fourth quarter, Vince Young leads the Titans to 24 unanswered points, posting the largest comeback by a rookie QB in NFL history. Rob Bironas' 49-yard field goal caps the stunning victory over the Giants at LP Field.

December 3 – Rob Bironas kicks franchise-long 60-yard field goal to beat the Colts, 20-17, at LP Field. The 60-yarder tied Steve Cox and Morten Andersen for the fourth-longest field goal in NFL history.

December 10 – Vince Young returns to his hometown and runs for a 39-yard touchdown in overtime to defeat the Texans, 26-20, at Reliant Stadium.

December 31 – Titans exercise 2007 option on head coach Jeff Fisher's contract.

2007

January 3 – Vince Young named the Associated Press Offensive Rookie of the Year.

January 5 – After 13 seasons at the helm, Floyd Reese resigns as general manager of the Titans.

February 1 - Vince Young named Diet Pepsi NFL Rookie of the Year.

February 3 – Former offensive lineman Bruce Matthews becomes the first franchise player that wore the Titans uniform to be voted into the Pro Football Hall of Fame.

February 10 – Vince Young becomes the first rookie quarterback in NFL history to play in the Pro Bowl.

February 12 – Titans name former Oilers safety Mike Reinfeldt the team's new General Manager.

February 28 – Vincent Marino hired from NFL office as Senior Director of Football Administration.

April 10 - NFL suspends Adam "Pacman" Jones for 2007 season.

April 28 – Titans select Texas DB Michael Griffin with the 19th overall pick in the NFL Draft.

August 4 - Bruce Matthews inducted into Pro Football Hall of Fame.

August 4 – NFL Commissioner Roger Goodell visits Titans training camp.

September 24 – Keith Bulluck intercepts a career-high three passes as the Titans cruise to a 31-14 victory at New Orleans on Monday Night Football.

October 21 – Rob Bironas kicks an NFL-record eight field goals, including a game-winning 29-yarder, as the Titans defeat the Houston Texans 38-36 at Reliant Stadium.

December 30 – Titans win last three regular season games, including a 16-10 victory at Indianapolis in the season finale to clinch the AFC's final playoff spot and the team's first postseason berth since 2003.

2008

January 6 – Vince Young becomes the youngest quarterback in franchise history to start in playoffs as the Titans fall 17-6 at San Diego in an AFC Wild Card game.

January 15 - Titans release offensive coordinator Norm Chow of his duties.

January 17 – Titans hire Mike Heimerdinger as offensive coordinator.

February 10 – Albert Haynesworth, Kyle Vanden Bosch and Rob Bironas play in Pro Bowl.

February 20 - Titans use franchise tag on DT Albert Haynesworth.

March 6 - Titans sign former Eagles DE Jevon Kearse as unrestricted free agent.

March 27 – Veteran guard Benji Olson announces retirement after 10 NFL seasons.

April 5 - Titans unveil new logo to celebrate team's 10th anniversary.

April 17 – Titans hold press conference honoring retirement of former franchise QB Steve McNair.

April 26 – Titans select East Carolina RB Chris Johnson with first pick (24th overall) in NFL Draft.

April 26 – Titans trade CB Pacman Jones to Dallas Cowboys for fourthround draft pick and additional considerations (resulted in 4th-round pick in 2009 from Titans to Cowboys).

July 25 – The Titans reach a one-year contract agreement with franchised free agent defensive tackle Albert Haynesworth.

September 7 – On the same day Titans owner K.S. "Bud" Adams, Jr. is added to the Titans/Oilers Hall of Fame, he unveils a Titans/Oilers Ring of Honor at LP Field during the season opener against Jacksonville. The initial members of the Ring of Honor include Adams, Elvin Bethea, George Blanda, Earl Campbell, Mike Holovak, Ken Houston, Mike Munchak, Jim Norton, Warren Moon and Bruce Matthews.

September 21 – Cornerback Cortland Finnegan sets a club record with a 99-yard INT return for a TD in a win against the Houston Texans.

September 28 – A 30-17 victory over the Minnesota Vikings at LP Field gives the Titans four consecutive wins to open the season for the first time in franchise history.

October 19 – In a 34-10 victory at Kansas City, the Titans set a franchise rushing record with 332 rushing yards, including 168 yards by Chris Johnson and 149 yards by LenDale White.

October 27 – At halftime of a Monday night game against the Colts at LP Field, the Titans induct Steve McNair, Eddie George and Frank Wycheck to the Titans/Oilers Hall of Fame and the Ring of Honor.

November 2 – On a day in which the Titans win in overtime against the Green Bay Packers, the club celebrates its 100th consecutive sellout at LP Field, including every preseason, regular season and playoff game from the time the stadium opened in 1999.

November 16 – With a 24-14 win at Jacksonville, the Titans win their 10th consecutive game to open the 2008 season and their 13th consecutive regular season game dating back to the last three regular season games of 2007.

November 27 – At Detroit on Thanksgiving, the Titans defeat the Lions 47-10, the team's seventh-highest margin of victory of all-time and Detroit's highest margin of defeat on Thanksgiving.

December 7 – The Titans clinch the AFC South title with a 28-9 victory over the Cleveland Browns at LP Field. It is the ninth division crown in club history.

December 16 - Six Titans are selected to the Pro Bowl - center Kevin Mawae, left tackle Michael Roos, running back Chris

Jevon Kearse celebrates the Titans' 10-0 start in 2008.

Johnson, defensive tackle Albert Haynesworth, safety Chris Hope and



cornerback Cortland Finnegan. Additionally, quarterback Kerry Collins and safety Michael Griffin are named to the roster at a later date as alternates. December 31 - The Titans defeat the Pittsburgh Steelers 31-14 to secure home-field advantage throughout the AFC Playoffs and tie the franchise record for most regular season wins (13).

2009

February 1 - Nancy Adams, co-owner, vice chairman of the board and wife of K.S. "Bud" Adams, Jr., passes away in Houston at the age of 84.

February 12 - Chuck Cecil is elevated from secondary coach to defensive coordinator, replacing Jim Schwartz, who was hired as head coach by the Detroit Lions.

April 1 - The Titans unveil a new logo to celebrate the club's 50th season, incorporating the Oilers' oil derrick logo with the fireball logo and the number 50.

March 2 - The Titans sign unrestricted free agent wide receiver Nate Washington from the Pittsburgh Steelers.

April 25 - The Titans select Rutgers WR Kenny Britt with the 24th overall selection in the 2009 NFL Draft, the first of 11 Titans draft choices.

July 4 - Former Titans quarterback Steve McNair is shot and killed in

July 8-9 - The Titans open LP Field to the public for fans to pay their respects to Steve McNair. On July 9, a memorial service is held at Mt. Zion Baptist Church in Whites Creek, Tenn.

July 11 - After a funeral service at Reed Green Coliseum in Hattiesburg, Miss., Steve McNair's body is laid to rest at Griffith Cemetery, approximately 20 miles from his home in Mt. Olive, Miss.

August 3 - The Titans celebrate the 50th anniversary (Aug. 3, 1959) of K.S. "Bud" Adams, Jr.'s announcement of Houston's entry in the American Football League.

August 6 - The Titans announce that they will wear a "9" helmet sticker during the season to honor the late Steve McNair. The sticker appears on the back of the helmet and remains in place throughout the entire 2009

August 9 - In a 21-18 Hall of Fame Game victory over the Buffalo Bills in Canton, Ohio, the Titans debut their 50th anniversary "legacy" uniforms. They wear the uniforms a total of four times in 2009.

October 18 - The Titans suffer the worst loss in franchise history at New England, losing 59-0 in their sixth consecutive loss to open the season. After a bye the next week, they win five consecutive games and finish at 8-8, becoming the only team in NFL history to win more than six games after starting the season at 0-6.

November 1 - At LP Field, Chris Johnson rushes for 228 yards in a victory over the Jacksonville Jaguars to set a new franchise single-game rushing record

November 29 - Quarterback Vince Young leads a 99-yard drive in the final minutes of a game against the Arizona Cardinals to give the Titans a 20-17 win at LP Field. Young connects with rookie wide receiver Kenny Britt on a 10-yard touchdown pass as time expires.

2010

January 3 - With a 134-yard rushing performance in the season finale at Seattle, running back Chris Johnson becomes the sixth player in NFL history to reach 2,000 rushing yards in a season. Totaling 2,006 yards on 358 carries, he joined Eric Dickerson, Jamal Lewis, Barry Sanders, Terrell Davis and O.J. Simpson as the only players to accomplish the feat. He also set a new team single-season rushing record (Earl Campbell), and he became the NFL's new single-season leader in total yards from scrimmage (2,509), surpassing Marshall Faulk's former record. The Titans defeat the Seahawks 17-13.

January 13 - Running back Chris Johnson is named Associated Press NFL Offensive Player of the Year.

February 18 - The Titans' all-time leading punter, Craig Hentrich, announces his NFL retirement.

April 22 - The Titans select Georgia Tech defensive end Derrick Morgan with the 16th overall pick in the NFL Draft.

October 24 - The Titans open the season with a 5-2 start after defeating the Philadelphia Eagles 37-19. Wide receiver Kenny Britt amasses the fifthmost receiving yards in franchise history with 225 yards on a career-high seven receptions with three touchdowns.

November 21 - Marc Mariani returns a punt 87 yards for a touchdown against Washington becoming just the second Titans/Oilers player to record a punt return and a kickoff return for touchdowns in the same regular season.



Johnson poses with offensive players and coaches after becoming just the sixth player in NFL history to reach 2,000 yards rushing in a season.

2011

January 21 - The Titans release defensive coordinator Chuck Cecil of his

January 28 - The Titans and head coach Jeff Fisher agree to part ways.

February 7 - The Titans name Mike Munchak the 16th head coach in franchise history.

February 8 - The Titans release offensive coordinator Mike Heimerdinger of his duties.

February 12 - The Titans hire Jerry Gray as defensive coordinator.

February 15 – The Titans hire Chris Palmer as offensive coordinator.

March 4 - The Collective Bargaining Agreement between the NFL and the Players Association expires.

March 11 - NFL players are locked out of team facilities due to the collective bargaining stalemate between the clubs and NFL Players Association.

April 28 - The Titans select Washington quarterback Jake Locker with the eighth overall pick in the NFL Draft.

July 25 - The lockout ends after a new CBA is reached.

July 28 - The Titans terminate quarterback Vince Young's contract.

July 29 - On the day players report to training camp, the Titans sign unrestricted free agent quarterback Matt Hasselbeck. In total, within a week of the lockout ending, the Titans sign contracts with nine draft choices, 14 rookie free agents, three restricted free agents and eight unrestricted free

September 1 - The Titans and Chris Johnson agree to terms on a new, multi-year contract, ending the running back's holdout.

September 18 - Mike Munchak notches his first victory as a head coach as the Titans defeat the Baltimore Ravens 26-13 at LP Field.

October 19 - The Titans and Nashville Mayor Karl Dean announce proposed renovation plans for LP Field, including much larger and sharper video screens, a greatly enhanced sound system, elevators to provide service for upper deck seat holders, and general improvements to LP Field infrastructure. The team announces that the improvements would not require new revenues, but instead will be covered by user fees already being collected.

December 7 - Metro Council approves a bond issuance of up to \$28 million to finance renovations at LP Field.

2012

January 1 - With a 23-22 victory in the season finale at Houston, the franchise records its 400th all-time win in the regular season and playoffs, all under the ownership of K.S. "Bud" Adams, Jr. In the victory,





Matt Hasselbeck eclipses 3,500 passing yards on the season and Nate Washington reaches the 1,000-yard receiving mark. Additionally, Chris Johnson records 1,000 rushing yards for the fourth consecutive season.

January 18 – The Titans elevate Mike Reinfeldt to senior executive vice president/chief operating officer and Ruston Webster to executive vice president/general manager. Lake Dawson is promoted to vice president of player personnel.

February 4 – Titans Owner K.S. "Bud" Adams, Jr. is named the first winner of the NFL's Salute To Service Award. Adams is recognized at the NFL Honors event for his outstanding efforts in supporting U.S. service members and veterans.

March 5 – The Titans use the franchise tag on safety Michael Griffin, who was scheduled to become an unrestricted free agent on March 13.

April 26 – The Titans select Baylor wide receiver Kendall Wright with the 20th overall pick in the 2012 NFL Draft.

June 19 – The Titans reach an agreement with franchise player Michael Griffin on a long-term contract.

July 30 – Wide receiver O.J. Murdock is found dead in Tampa, Fla., of a self-inflicted wound.

August 3 – Former Titans linebacker Keith Bulluck announces his retirement from the NFL during a press conference at Baptist Sports Park. September 23 – In a 44-41 overtime victory over the Detroit Lions, the Titans become the first team in NFL history to score five touchdowns of 60 yards or longer in a game, reaching the end zone on a punt return by Tommie Campbell, a kickoff return by Darius Reynaud, a fumble return by Alterraun Verner and touchdown receptions by Jared Cook and Nate Washington. Locker passes for 378 yards in his first career win as a starter. November 26 – The Titans dismiss offensive coordinator Chris Palmer and name quarterbacks coach Dowell Loggains as the new offensive coordinator.

December 17 – In a 14-10 victory over the New York Jets on *Monday Night Football*, Chris Johnson sets a franchise record with a 94-yard touchdown run.

December 30 – The Titans defeat the Jacksonville Jaguars 38-20 and become the first team in NFL history with two punt return touchdowns (both by Darius Reynaud) and two interception return touchdowns (both by Zach Brown) in the same game. They also become only the second team in NFL history with four total return touchdowns in a game.

December 31 – Mike Reinfeldt is dismissed as senior executive vice president/chief operating officer.

2013

February 2 – Former Oilers defensive tackle Curley Culp is selected for enshrinement in the Pro Football Hall of Fame.

March 14 – The Titans sign tight end Delanie Walker as an unrestricted free agent from the San Francisco 49ers.

April 1 - Former Oilers head coach Jack Pardee passes away.

July 11 – Titans team headquarters is renamed Saint Thomas Sports Park after Saint Thomas Hospital announces it is renaming its Baptist Hospital properties.

October 18 - Former Oilers head coach Bum Phillips passes away.

October 21 – At his home in Houston, Titans Founder, Owner, Chairman of the Board, President and CEO K.S. "Bud" Adams, Jr. passes away from natural causes at the age of 90. Called a "pioneer and innovator" by NFL Commissioner Roger Goodell upon his death, Adams was in his 54th year leading the organization.

 $\mbox{{\bf October}}\mbox{{\bf 28}}\mbox{{\bf -}}\mbox{{\bf K.S.}}$ "Bud" Adams, Jr. is entombed at Forest Park Westheimer Cemetery in Houston.

October 29 – The Titans announce Tommy Smith will be team president and chief executive officer; Susie Adams Smith and Amy Adams Hunt will serve as co-chairpersons; and Kenneth Adams IV will join the Titans board as a director.

2014

January 4 – The Titans and head coach Mike Munchak agree to part ways.

January 13 – San Diego Chargers offensive coordinator and former

Arizona Cardinals head coach Ken Whisenhunt is hired as the 17th head

coach in Titans/Oilers history.

April 4 - The Titans release running back Chris Johnson.

May 8 - The Titans select Michigan tackle Taylor Lewan with the 11th overall pick in the 2014 NFL Draft.

2015

March 20 – President and CEO Tommy Smith announces he is retiring from that role. The Titans begin the search process for a new team CEO/ president and install Steve Underwood as interim president.

April 30 – The Titans select Oregon quarterback Marcus Mariota with the second overall pick in the 2015 NFL Draft.

June 25 – The Titans and Nissan announce a 20-year agreement to rename the team's home venue Nissan Stadium.

September 1 – Following a bout with cancer, 85-year-old Titans scout C.O. Brocato dies. Brocato spent 40 years with the organization after joining the club in 1975.

September 13 – Quarterback Marcus Mariota makes his regular season debut, completing 13 of 15 passes for 209 yards with four touchdowns and no interceptions (158.3 passer rating). He becomes the second rookie in NFL history to throw four touchdown passes in a season opener, joining Fran Tarkenton (1961).

November 3 – The Titans relieve head coach Ken Whisenhunt of his duties and name assistant head coach/tight ends Mike Mularkey as interim head coach for the remainder of the season.

2016

January 4 – The Titans relieve general manager Ruston Webster of his duties. Steve Underwood is named as the team's president and chief executive officer on a permanent basis, with the interim tag removed from his title.

January 14 – The Titans hire Tampa Bay Buccaneers director of player personnel Jon Robinson as general manager.

January 16 – Mike Mularkey is named as the 18th head coach in franchise history, taking over the role after serving the final nine games of 2015 as the interim head coach.

April 14 – Two weeks prior to the 2016 NFL Draft, the Titans trade the first overall pick to the Los Angeles Rams. The Titans also deal a fourth-round pick and a sixth-round pick in the deal. In exchange, the Titans receive a first-round pick (15th overall), a pair of second-round picks and a third-round pick in 2016, plus the Rams' 2017 first- and third-rounders.

December 20 – Running back DeMarco Murray, tight end Delanie Walker, tackle Taylor Lewan, outside linebacker Brian Orakpo and defensive tackle Jurrell Casey are named to the Pro Bowl, giving the Titans five or more Pro Bowl selections for the first time since 2008.

2017

January 5 – Jon Robinson is promoted to executive vice president/general manager.

April 27 – The Titans select wide receiver Corey Davis (fifth overall) and cornerback Adoree' Jackson (18th overall) in the first round of the 2017 NFL Draft, marking the first time the team makes two picks in the first round since 1987.

December 19 – Defensive tackle Jurrell Casey, punter Brett Kern and tackle Taylor Lewan are named to the Pro Bowl. Safety Kevin Byard, special teamer Brynden Trawick and tight end Delanie Walker are later named to the squad, giving the Titans five or more Pro Bowl selections in consecutive seasons.

December 31 – The Titans clinch their 22nd playoff berth in franchise history with a 15-10 victory over the Jacksonville Jaguars in the regular season finale at Nissan Stadium.

2018

January 6 – The Titans open the NFL postseason with a 22-21 win over the Kansas City Chiefs at Arrowhead Stadium, giving the franchise its first postseason win since Jan. 3, 2004. After the Titans trailed 21-3 at the start of the second half, their victory tied for the second-largest comeback by a road team in NFL playoff history.

January 15 - The Titans and head coach Mike Mularkey agree to part







Controlling owner Amy Adams Strunk, along with current and former Titans players, unveiled the team's new uniforms on April 4, 2018.

ways.

January 20 – Houston Texans defensive coordinator Mike Vrabel is hired as the 19th head coach in Titans/Oilers history.

February 3 – Former Oilers outside linebacker Robert Brazile is elected to the Pro Football Hall of Fame (inducted Aug. 4, 2018).

April 4 – In downtown Nashville, the Titans unveil new uniforms in front of an estimated audience of 15,000-20,000 fans. The event marked the first significant uniform alterations for the club since 1999.

May 23 - In Atlanta at the annual Spring League Meeting, the NFL announces that the 2019 NFL Draft will take place in Nashville.

September 9 – The Titans and Dolphins open the 2018 season with a seven-hour, 10-minute contest, the longest NFL game since the 1970 merger. The game features two separate lightning delays that totaled three hours and 59 minutes.

October 21 – The Titans travel to London to face the Los Angeles Chargers at Wembley Stadium. The contest marks the franchise's first regular season game at an overseas location.

December 6 – Running back Derrick Henry sets a franchise record with 238 rushing yards and ties a franchise mark with four rushing touchdowns, including an NFL-record-tying 99-yard rushing score against Jacksonville. **December 20** – Defensive tackle Jurrell Casey, punter Brett Kern and tackle Taylor Lewan are named to the Pro Bowl.

2019

February 2 – Former Titans center Kevin Mawae is elected to the Pro Football Hall of Fame (inducted Aug. 3, 2019).

April 25-27 – The 2019 NFL Draft is held in downtown Nashville. Nashville shatters a draft record with more than 600,000 fans attending during the three-day event and sets another draft record with more than 47.5 million television viewers. For the city of Nashville, the event generated a record \$133 million in direct spending, a 79 percent increase over the previous draft in Dallas (\$74 million). The economic impact was another record-breaker at \$224 million, also a 79 percent increase over the \$125 million in 2018.

April 25 - The Titans select Mississippi State defensive lineman Jeffery



The 2019 NFL Draft was held in downtown Nashville.

Simmons with the 19th overall pick in the first round of the 2019 NFL Draft. **June 12 –** Titans controlling owner Amy Adams Strunk announces that the franchise will retire Steve McNair's No. 9 jersey and Eddie George's No. 27 jersey.

July 30 – Titans controlling owner Amy Adams Strunk announces \$450,000 in grant funding to 10 local non-profit organizations in the spaces of education, African American history and culture, social justice, diversionary and re-entry programs, immigrant outreach and domestic violence and sexual assault. The National Museum of African American Music and the NAACP Freedom Fund each receive \$100,000 grants.

September 15 – During a halftime ceremony in a game against the Indianapolis Colts, the Titans retire Steve McNair's No. 9 jersey and Eddie George's No. 27 jersey.

November 13 – The Titans announce plans to begin a 60,000-square-foot expansion of Saint Thomas Sports Park, nearly doubling the footprint of the team's headquarters in Nashville.

December 13 – The Titans hold a groundbreaking ceremony for the expansion of Saint Thomas Sports Park. Controlling owner Amy Adams Strunk is joined by Tennessee Governor Bill Lee and U.S. Senators Lamar Alexander and Marsha Blackburn.

December 29 – The Titans conclude the 2019 season with a 35-14 victory at Houston. They finish the regular season 9-7 and clinch a wild card playoff berth. Derrick Henry rushes for 211 yards (fifth-most in franchise history) and three touchdowns, and in the process, he captures the 2019 NFL rushing title with 1,540 rushing yards. A.J. Brown's 124 yards in the game make him the franchise's third 1,000-yard rookie receiver (Bill Groman and Ernest Givins).

2020

January 4 – The Titans defeat the New England Patriots 20-13 in a wild card game. Derrick Henry rushes for 182 yards to set a new franchise postseason record.

January 11 – The Titans defeat the Baltimore Ravens 28-12 in a divisional playoff game. Derrick Henry rushes for 195 yards to establish a franchise postseason record for the second consecutive week.

January 19 – The Titans play at Kansas City in their first AFC Championship Game since Jan. 19, 2003. Their playoff run comes to an end with a 35-24 loss to the Chiefs.

March 4 – The Titans Foundation and controlling owner Amy Adams Strunk announce a donation of \$1 million to The Community Foundation of Middle Tennessee following the devastation of an EF-3 tornado that swept through the region on the night of March 2-3. The NFL Foundation also contributes \$250,000. On March 6, Titans players and staff members volunteer with the cleanup and relief effort in Nashville.

March 15 – A new collective bargaining between the NFL and NFL Players Association is ratified. The agreement runs through the 2030 season.

March 15 – The Titans announce a multi-year contract extension with quarterback Ryan Tannehill.

March 16 – The NFL announces the postponement of all in-person offseason programs in response to the coronavirus pandemic. Teams are later given the option of conducting virtual offseason programs but are prohibited from gathering at team facilities for the duration of the offseason. **March 16** – The Titans place the franchise tag on running back Derick

March 16 – The Titans place the franchise tag on running back Derrick Henry and later come to terms on a long-term contract agreement.

April 23 – The 2020 NFL Draft is held in a virtual setting with all team personnel and draftees at their own homes due to the COVID-19 pandemic. **May 8 –** The Titans elevate Burke Nihill to team president/CEO after Steve Underwood announces his retirement from a full-time role.

June 11 – Titans controlling owner Amy Adams Strunk adds her voice and the voice of the organization to support the peaceful protests calling for equality and denouncing racism in the wake of the death of George Floyd. "Hearts, minds and institutions need to change throughout our country," she says. "Those who face racism need to be heard, and more importantly, understood by those who haven't listened before ... Hearing our players and coaches speak over the last two weeks has been constructive to this vital discussion. I support our players using peaceful protests and their platforms to advance us as a nation. I would encourage those who haven't thought about these issues before to understand the pain, anger







and frustration of the black community. Black lives matter. We should all agree on that."

July 25 - The NFL cancels all 2020 preseason contests and modifies all team's training camps because of safety protocols involving the COVID-19 pandemic. However, the 2020 regular season starts as scheduled.

October 13 - The Titans defeat the Buffalo Bills 42-16 at Nissan Stadium in the NFL's second Tuesday game since 1946. Positive COVID-19 test results force the Titans to close their headquarters on Tuesday, Sept. 29, and reschedule their game with the Pittsburgh Steelers. The facility does not reopen until Saturday, Oct. 10. Following just three days of in-person activities, the Titans take the field against the previously unbeaten Bills and win convincingly. At the time of the Bills game, the Titans had eight players on their reserve/COVID-19 lists, including five from their active/inactive roster. At the outbreak's peak, there were a total of 14 players on the reserve/COVID-19 lists.

December 18 - The Titans and the City of Nashville announce that they are engaged in formal discussions regarding the future of Nissan Stadium. The discussions aim to secure the Titans' future in Nashville and facilitate the creation of a new Nashville neighborhood surrounding the facility.

2021

January 3 - The Titans clinch the AFC South division crown with a 41-38 victory over the Houston Texans after practice squad call-up kicker Sam Sloman bounces a 37-yard field goal attempt off the right upright and through as time expires in regulation. It gives the Titans their first AFC South championship since 2008. In the victory, Derrick Henry captures his second consecutive NFL rushing title after posting a franchise-record 250 rushing yards. He accumulates 2,027 rushing yards on the 2020 season, making him just the eighth player in NFL history to reach the 2,000-yard rushing mark.

February 6 – Running back Derrick Henry is named Associated Press NFL Offensive Player of the Year.

June 6 – The Titans acquire wide receiver Julio Jones in a trade with the Atlanta Falcons. The Titans send a 2022 second-round pick and a conditional 2023 fourth-round selection to Atlanta in exchange for Jones and a 2023 sixth-round pick.

September 26 - The Titans induct former Oilers coach O.A. "Bum" Phillips into the franchise's Ring of Honor. Phillips was the personification of the 'Luv Ya Blue Era' as the head coach of the Oilers for six seasons (1975-80). Upon leaving the organization, he owned a .608 winning percentage (59-38), the best at that time by any Oilers head coach with at least two full seasons.

November 21 - The Titans induct former head coach Jeff Fisher and former general manager Floyd Reese into the franchise's Ring of Honor. Fisher is the winningest coach in franchise history, amassing 147 wins from 1994-2010 and the team's only Super Bowl appearance following the 1999 season. Reese had a 21-year run (1986-2006) with the Oilers/Titans as a coach and executive and is the winningest general manager in franchise history.

2022

January 2 - The Titans defeat the Miami Dolphins 34-3 at Nissan Stadium, clinching their second consecutive AFC South division title. It marks the organization's first back-to-back division titles since the Oilers won the AFL Eastern division each season from 1960 to 1962.

January 9 - The Titans finish the 2021 regular season with a 28-25 victory at Houston and in the process earned the No. 1 seed in the AFC playoffs for the first time since 2008. The Titans set an NFL record for a non-strike year by using 91 total players in 2021.

February 10 - Mike Vrabel is named the Associated Press NFL Coach of the Year, becoming the franchise's first head coach to accomplish the feat. He also earned NFL Coach of the Year honors from the Pro Football Writers of America, Sporting News, 101 Awards and the NFL on FOX Awards.

April 28 - During the first round of the 2022 NFL Draft, the Titans trade wide receiver A.J. Brown to the Philadelphia Eagles in exchange for a first-round pick (18th overall) and a third-round pick (101st overall).

October 18 - Former Titans tight end Delanie Walker announces his retirement at Nissan Stadium. He finishes his career as a three-time Pro Bowl selection (2015-17), four-time captain and two-time Walter Payton NFL Man of the Year nominee (2013, 2015).

October 20 - At Tennessee State University, the Titans announce a new community benefits platform with 16 local and regional organizations. The ONE Community platform includes multi-faceted programs to reach many



of Nashville's most underserved communities with a focus on three areas: Opportunity, Neighborhoods and Education.

October 30 - At Houston, running back Derrick Henry rushes for 219 yards and two touchdowns, giving him 75 total career touchdowns to break Eddie George's franchise record (74).

December 6 - The Titans part ways with general manager Jon Robinson. Vice president of player personnel Ryan Cowden will lead the player personnel department for the remainder of the 2022 season.

2023

January 18 - Former San Francisco 49ers director of player personnel Ran Carthon is hired as the 14th general manager in franchise history.

January 31 - The Titans announce that a monofilament, synthetic turf playing surface will be installed at Nissan Stadium, citing a review of both injury data and the growth patterns of natural grass in the region leading to the decision.

February 24 - The Titans and Nashville Mayor John Cooper submit an agreement for approval by the Nashville Metro Council to build a new, enclosed stadium on Nashville's East Bank.

April 11 - The Titans announce a multi-year contract extension with defensive tackle Jeffery Simmons.

April 26 - The Titans receive final approval from the Metropolitan Nashville Council with a 26-12 vote to move forward with plans to build a new, enclosed stadium set on Nashville's East Bank. The stadium agreement includes a new 30-year lease and non-relocation pact between the Titans and the Nashville Sports Authority. The terms remove the previous obligation of Nashville's General Fund to maintain and upgrade the stadium and return 66 acres of land to the City of Nashville previously





restricted by parking lots through 2039. The team will contribute nearly \$48 million over the life of the lease to the Nashville Needs Impact Fund, a fund directed by the Metro Council to support city needs such as public education, public transit, affordable housing, and several other areas. The new stadium, estimated at 1.75 million square feet with a seating capacity of approximately 60,000, is anticipated to bring in year-round major events; will host Tennessee State University home football games, extending the long-standing partnership between TSU and the Titans; and include a 12,000 square foot community space to host classes for local schools, job trainings, and other community events. The Titans are responsible for \$840 million of stadium funding and any cost overruns. The State of Tennessee will contribute \$500 million, and the remaining \$760 million of the \$2.1 billion budget will come from revenue bonds issued by the Metro Sports Authority to be repaid through a one-percent increase in Davidson County's hotel occupancy tax, in-stadium sales tax, 50 percent of sales tax from future development of the stadium's campus, rent paid by the team. and a pre-existing ticket tax of three dollars per ticket sold that will carry over to the new building. The stadium budget includes stadium-related infrastructure required to open the building.

June 1 - Titans all-time leading punter Brett Kern announces his NFL retirement at Ascension Saint Thomas Sports Park. At the time of his retirement, he ranks as the franchise's all-time career leader in punts (923), gross punting average (45.9 yards), net punting average (40.8) and punts placed inside the 20 (373), and his 197 career games played with the team ranks third in club history behind Bruce Matthews (296) and Elvin Bethea (210).

December 17 - The Titans induct Billy "White Shoes" Johnson into the franchise's Ring of Honor.

2024

January 7 – Derrick Henry rushes for 153 yards and a touchdown on 19 carries in a season-ending victory over the Jaguars. It was his final performance with the Titans before signing with the Baltimore Ravens as an unrestricted free agent on March 13, 2024.

January 9 - The Titans relieve head coach Mike Vrabel of his duties.

January 24 – Cincinnati Bengals offensive coordinator Brian Callahan is hired as the 20th head coach in Titans/Oilers history.

February 29 – On a Leap Day afternoon, Tennessee Titans controlling owner Amy Adams Strunk, Tennessee Governor Bill Lee, Nashville Mayor Freddie O'Connell, and over 700 community members joined together to celebrate groundbreaking of the New Nissan Stadium, setting in motion construction of the dynamic facility scheduled to open in 2027.

2025

January 7 - The Titans relieve general manager Ran Carthon of his duties.





HOME/AWAY WIN-LOSS RECORDS

REGU Year	LAR SE	ASON L	HOME I	RECORD Pct.	ī		GULAR SE			
1960	6	1	0	.857		<u>Year</u> 1960		L	T 0	Pct. .571
1961	6	1	0	.857		1960		2	1	.643
1962	6	1	0	.857		1962		2	0	.714
1963	4	3	0	.571		1963		5	0	.286
1964	3	4	0	.429		1964		6	0	.143
1965	3	4	0	.429		1965		6	0	.143
1966	3	4	0	.429		1966		7	0	.000
1967	5	2	0	.714		1967		2	1	.643
1968	3	4	0	.429		1968		3	0	.571
1969	4	2	1	.643		1969		4	1	.357
1970	1	6	0	.143		1970		4	1	.357
1971	3	3	1	.500		1971		6	0	.143
1972	1	6	0	.143		1972		7	0	.000
1973	0	7	0	.000		1973	1	6	0	.143
1974	3	4	0	.429		1974	4	3	0	.571
1975	5	2	0	.714		1975	5	2	0	.714
1976	3	4	0	.429		1976	2	5	0	.286
1977	5	2	0	.714		1977	3	4	0	.429
1978	5	3	0	.625		1978	5	3	0	.625
1979	6	2	0	.750		1979	5	3	0	.625
1980	6	2	0	.750		1980	5	3	0	.625
1981	5	3	0	.625		1981	2	6	0	.250
1982	1	4	0	.200		1982	2 0	4	0	.000
1983	2	6	0	.250		1983	0	8	0	.000
1984	2	6	0	.250		1984	. 1	7	0	.125
1985	4	4	0	.500		1985	j 1	7	0	.125
1986	4	4	0	.500		1986	1	7	0	.125
1987	5	2	0	.714		1987		4	0	.500
1988	7	1	0	.875		1988		5	0	.375
1989	6	2	0	.750		1989		5	0	.375
1990	6	2	0	.750		1990		5	0	.375
1991	7	1	0	.875		1991		4	0	.500
1992	5	3	0	.625		1992		3	0	.625
1993	7	1	0	.875		1993		3	0	.625
1994	2	6	0	.250		1994		8	0	.000
1995	3	5	0	.375		1995		4	0	.500
1996	2	6	0	.250		1996		2	0	.750
1997	6	2	0	.750		1997		6	0	.250
1998	3	5	0	.375		1998		3	0	.625
1999	8 7	1	0	1.000		1999		3	0	.625
2000 2001		5	0	.875 .375		2000 2001		2	0	.750 .500
2001	3 6	2	0	.375 .750		2001		3	0	.625
	7	1	_				_	_	_	
2003 2004	2	6	0	.875 .250		2003 2004		3 5	0	.635
2005	3	5	0	.375		2005		7	0	.125
2006	4	4	0	.500		2006		4	0	.500
2007	5	3	0	.625		2007		3	0	.625
2008	7	1	0	.875		2008		2	0	.750
2009	5	3	0	.625		2009		5	0	.375
2010	3	5	0	.375		2010		5	0	.375
2011	5	3	0	.625		2011		4	0	.500
2012	4	4	0	.500		2012		6	0	.250
2013	3	5	0	.375		2013		4	0	.500
2014	1	7	0	.125		2014		7	0	.125
2015	1	7	0	.125		2015		6	0	.250
2016	5	3	0	.625		2016		4	0	.500
2017	6	2	0	.750		2017		5	0	.375
2018	6	2	0	.750		2018		5	0	.375
2019	4	4	0	.500		2019		3	0	.625
2020	5	3	0	.625		2020		2	0	.750
2021	7	2	0	.778		2021		3	0	.625
2022	3	5	0	.375		2022		5	0	.444
2023	5	4	0	.556		2023		7	0	.125
2024	1	7	0	.125		2024	2	7	0	.222
Totals:	274	224	2	.550		Tota	ls: 205	291	4	.414
					!					

ALL-TIME FRANCHISE TOTALS (REGULAR SEASON ONLY)

	W	L	Т	Pct.	
Totals:	479	515	6	.482	





MONTH-BY-MONTH WIN-LOSS RECORDS

YEAR	AUG.	SEPT.	ост.	NOV.	DEC.	JAN.	TOTAL
1960	0-0	2-1	3-1	3-1	2-1	0-0	10-4
1961	0-0	1-1	2-2-1	4-0	3-0	0-0	10-3-1
1962	0-0	2-1	2-2	4-0	3-0	0-0	11-3
1963	0-0	2-2	3-1	1-2	0-3	0-0	6-8
1964	0-0	2-1	0-4	0-5	2-0	0-0	4-10
1965	0-0	2-1	2-2	0-4	0-3	0-0	4-10
1966	0-0	2-2	1-3	0-3	0-3	0-0	3-11
1967	0-0	1-2	3-0-1	2-1	3-1	0-0	9-4-1
1968	0-0	1-3	2-2	2-2	2-0	0-0	7-7
1969	0-0	2-1	2-2	1-2-2	1-1	0-0	6-6-2
1970	0-0	1-1	1-2-1	1-4	0-3	0-0	3-10-1
1971	0-0	0-2	1-3-1	0-4	3-0	0-0	4-9-1
1972	0-0	0-2	1-4	0-4	0-3	0-0	1-13
1973	0-0	0-3	0-4	1-3	0-3	0-0	1-13
1974	0-0	1-2	1-3	3-1	2-1	0-0	7-7
1975	0-0	2-0	3-1	2-3	3-0	0-0	10-4
1976	0-0	2-1	2-2	1-4	0-2	0-0	5-9
1977	0-0	2-0	1-4	3-1	2-1	0-0	8-6
1978	0-0	2-2	3-2	4-0	1-2	0-0	10-6
1979	0-0	4-1	2-2	4-0	1-2	0-0	11-5
1980	0-0	3-1	2-2	3-2	3-0	0-0	11-5
1981	0-0	2-2	2-2	1-4	2-1	0-0	7-9
1982	0-0	1-1	0-0	0-2	0-4	0-1	1-8
1983	0-0	0-4	0-5	1-3	1-2	0-0	2-14
1984	0-0	0-5	0-4	2-2	1-2	0-0	3-13
1985	0-0	1-3	2-2	2-2	0-4	0-0	5-11
1986	0-0	1-3	0-4	2-3	2-1	0-0	5-11
1987	0-0	1-1	3-1	2-3	3-1	0-0	9-6
1988	0-0	3-1	3-2	3-1	1-2	0-0	10-6
1989	0-0	1-2	3-2	3-1	2-2	0-0	9-7
1990	0-0	2-2	2-2	2-1	3-2	0-0	9-7
1991	0-0	3-1	4-0	2-2	2-2	0-0	11-5
1992	0-0	3-1	2-1	2-3	3-1	0-0	10-6
1993	0-0	1-3	2-1	4-0	4-0	1-0	12-4
1994	0-0	1-3	0-4	0-4	1-3	0-0	2-14
1995	0-0	2-2	1-3	2-2	2-2	0-0	7-9
1996	0-0	2-2	3-1	1-3	2-2	0-0	8-8
1997	1-0	0-3	3-1	3-2	1-2	0-0	8-8
1998	0-0	1-3	2-1	3-2	2-2	0-0	8-8
1999	0-0	3-0	3-1	3-1	3-1	1-0	13-3
2000	0-0	2-1	5-0	2-2	4-0	0-0	13-3
2001	0-0	0-2	2-2	2-2	3-2	0-1	7-9
2002	0-0	1-3	2-1	3-1	5-0	0-0	11-5
2003	0-0	3-1	3-1	3-0	3-2	0-0	12-4
2004	0-0	1-2	2-3	1-2	0-4	1-0	5-11
2005	0-0	1-2	1-4	1-2	1-3	0-1	4-12
2006	0-0	0-3	2-2	2-2	4-1	0-0	8-8
2007	0-0	2-1	3-1	1-3	4-1	0-0	10-6
2008	0-0	4-0	3-0	4-1	2-2	0-0	13-3
2009	0-0	0-3	0-3	5-0	2-2	1-0	8-8
2010	0-0	2-1	3-2	0-3	1-3	0-1	6-10
2011	0-0	2-1	2-2	2-2	2-2	1-0	9-7
2012	0-0	1-3	2-2	1-2	2-3	0-0	6-10
2013	0-0	3-1	0-3	2-2	2-3	0-0	7-9
2014	0-0	1-3	1-3	0-4	0-4	0-0	2-14
2015	0-0	1-2	0-3	1-4	1-3	0-1	3-13
2016	0-0	1-2	3-2	2-2	2-1	1-0	9-7
2017	0-0	2-1	2-2	3-1	2-3	0-0	9-7
2018	0-0	3-1	0-3	2-2	4-1	0-0	9-7
2019	0-0	2-2	2-2	2-1	3-2	0-0	9-7
2020	0-0	3-0	2-1	3-2	2-2	1-0	11-5
2021	0-0	2-1	4-1	2-2	2-1	2-0	12-5
2022	0-0	1-2	4-0	2-2	0-5	0-1	7-10
2023	0-0	1-2	2-2	1-3	1-4	1-0	6-11
2024	0-0	1-3	0-3	2-2	0-5	0-1	3-14
TOTALS	1-0	102-115	122-133-4	126-136-2	118-124	10-7	479-515-6





SITUATIONAL REGULAR SEASON WIN-LOSS RECORD

VS. AFL TEAMS

Total: 70-66-4 Home: 44-26-1 Away: 26-40-3

VS. AFC TEAMS (1970-PRESENT)

Total: 303-343-1 Home: 177-146-0 Away: 126-197-1

VS. AFC SOUTH TEAMS

Total: 65-73-0 Home: 35-34-0 Away 30-39-0

VS. AFC NORTH TEAMS (2002-PRESENT)

Total: 20-27-0 Home: 11-13-0 Away: 9-14-0

VS. AFC CENTRAL TEAMS (1970-2001)

Total: 100-110-0 Home: 55-51-0 Away: 45-59-0

VS. AFC EAST TEAMS

Total: 59-64-0 Home: 35-22-0 Away: 24-42-0

VS. AFC WEST TEAMS

Total: 59-69-1 Home: 41-26-0 Away: 18-43-1

VS. NFC TEAMS (1970-PRESENT)

Total: 106-106-1 Home: 54-52-1 Away: 52-54-0

VS. NFC SOUTH TEAMS

Total: 16-9-0 Home: 9-4-0 Away: 7-5-0

VS. NFC NORTH TEAMS (2002-PRESENT)

Total: 14-11-0 Home: 7-5-0 Away: 7-6-0

VS. NFC CENTRAL TEAMS (1970-2001)

Total: 21-18-0 Home: 12-8-0 Away: 9-10-0

VS. NFC EAST TEAMS

Total: 29-35-0 Home: 13-18-0 Away: 16-17-0

VS. NFC WEST TEAMS

Total: 26-33-1 Home: 13-17-1 Away: 13-16-0

MONDAY NIGHT FOOTBALL

Total: 27-19-0 Home: 15-9-0 Away: 12-10-0

WEEK AFTER MNF

Total: 22-23-0 Home: 16-9-0 Away: 6-14-0

SUNDAY NIGHT FOOTBALL

Total: 12-12-0 (ESPN 8-6; TNT 2-2; NBC 2-4)

Home: 8-5-0 Away: 4-7-0

TUESDAY FOOTBALL

Total: 1-0-0 (CBS 1-0) Home: 1-0-0 Away: 0-0-0

THURSDAY NIGHT FOOTBALL

Total: 8-12-0 (ABC 2-0; ESPN 1-1; TNT 0-1; NBC 0-2*; NFLN 4-7*^; FOX 1-1^; Amazon Prime 2-3^)

Home: 7-5-0 Away: 1-7-0

*11/16/17 at Pittsburgh was broadcasted on both NBC and NFLN.

^12/6/18 vs. Jacksonville and 11/12/20 vs. Indianapolis were broadcasted on NFLN, FOX

and Amazon Prime.

FRIDAY FOOTBALL

Total: 0-1-0 (NFLN 0-1)

Home: 0-1-0 Away: 0-0-0

SATURDAY FOOTBALL

Total: 2-3-0 (ABC 1-0, ESPN 0-3, FOX/NFLN

1-0) Home: 1-2-0 Away 1-1-0

OVERTIME

Total: 23-25-0 Home: 15-13-0 Away 8-12-0

SEASON OPENERS

Total: 31-33-0 Home: 15-14-0 Away: 16-19-0

LONDON GAMES SERIES

Total: 0-2-0 Home: 0-1-0 Away: 0-1-0

DOMES

Total: 145-146-2

Astrodome (Houston): 113-103-2 AT&T Stadium (Dallas): 2-0 Edward Jones Dome (St. Louis): 0-1 Ford Field (Detroit): 2-1 Georgia Dome (Atlanta): 2-1 Kingdome (Seattle): 1-6

Lucas Oil Stadium (closed) (Indianapolis): 2-10 Mercedes-Benz Stadium (closed) (Atlanta): 1-0

Metrodome (Minneapolis): 1-6 NRG Stadium (closed) (Houston): 9-7 RCA Dome (Indianapolis): 4-7 Silverdome (Detroit): 2-1 Superdome (New Orleans): 6-3 U.S. Bank Stadium (Minnesota): 1-0

HOTTEST/COLDEST GAMES

SIX HOTTEST GAMES

DATE	OPPONENT	SCORE	WEATHER
9/11/83	at L.A. Raiders	6-20 (L)	96°, clear
9/9/90	at Atlanta	27-47 (L)	94°, partly cloudy
10/7/62	BUFFALO	17-14 (W)	93°, showers
9/14/65	N.Y. JETS	27-21 (W)	93°, sunny
9/15/19	INDIANAPOLIS	17-19 (L)	93°, sunny
10/6/63	at Kansas City	7-28 (L)	92°, sunny

15 COLDEST GAMES

DATE	OPPONENT	SCORE	WEATHER
12/18/16	at Kansas City	19-17 (W)	1°, clear (-9° wind chill)
*1/10/04	at New England	14-17 (L)	4°, clear (-10° wind chill)
12/11/77	at Cleveland	19-15 (W)	7°, clear (-7° wind chill)
12/17/89	at Cincinnati	7-61 (L)	9°, overcast (0° wind chill)
*1/19/20	at Kansas City	24-35 (L)	17°, sunny (5° wind chill)
12/8/13	at Denver	28-51 (L)	18°, clear (11° wind chill)
12/26/10	at Kansas City	14-34 (L)	19°, cloudy (10° wind chill)
12/24/22	vs. Houston	14-19 (L)	20°, clear and cold (6° wind chill)
12/17/00	at Cleveland	24-0 (W)	20°, snow (-10° wind chill)
12/14/80	at Green Bay	22-3 (W)	20°, clear (9° wind chill)
*1/6/80	at Pittsburgh	13-27 (L)	22°, part. cloudy (12° wind chill)
12/15/85	at Cleveland	21-28 (L)	22°, overcast (-7° wind chill)
12/18/88	at Cleveland	23-28 (L)	22°, overcast (0° wind chill)
12/16/07	at Kansas City	26-17 (W)	22°, clear (14° wind chill)
12/31/17	vs. Jacksonville	15-10 (W)	23°, clear, (16° wind chill)

^{*} Playoff game





PRIMETIME RESULTS

FRANCHISE RECORD IN PRIMETIME GAMES

Day	Overall	Pct.	Home	Road	
Monday Night	27-19	.587	15-9	12-10	
Tuesday Night	1-0	1.000	1-0	0-0	
Thursday Night	8-12	.400	7-5	1-7	
Friday Night	0-1	.000	0-1	0-0	
Saturday Night	1-3	.250	0-2	1-1	
Sunday Night	12-12	.500	8-5	4-7	
Totals	49-47	510	31_22	19-25	

PRIMETIME GAMES BY DATE

	PRIMETIME GAMES BY DATE							
Year	Date	Opponent	Score	W/L				
1970	Mon., Dec. 7	CLEVELAND (ABC)	10-21	L				
1972	Mon., Oct. 9	OAKLAND (ABC)	0-34	L				
1975	Mon., Nov. 24	PITTSBURĞH (ÁBC)	9-32	L				
1976	Mon., Nov. 1	at Baltimore (ABC)	14-38	Ĺ				
1978	Mon., Oct. 23	at Pittsburgh (ABC)	24-17	W				
		3 ()						
1978	Mon., Nov. 20	MIAMI (ABC)	35-30	W				
1979	Mon., Nov. 5	at Miami (ABC)	9-6	W				
1979	Mon., Dec. 10	PITTSBURGH (ABC)	20-17	W				
1980	Mon., Sept. 15	at Cleveland (ABC)	16-7	W				
1980	Mon., Nov. 10	NEW ENGLAND (ABC)	38-34	W				
1980	Thurs., Dec. 4	PITTSBURGH (ABC)	6-0	W				
1981	Mon., Oct. 26	at Pittsburgh (ABC)	13-26	L				
1981	Thur., Dec. 3	CLEVELAND (ABĆ)	17-13	W				
1982	Mon., Dec. 13	DALLAS (ABC)	7-37	L				
1988	Sun., Oct. 30	WASHINGTON (ESPN)	41-17	W				
		, ,		W				
1988	Mon., Nov. 7	CLEVELAND (ABC)	24-17					
1988	Sun., Dec. 4	PITTSBURGH (ESPN)	34-37	L				
1989	Mon., Nov. 13	CINCINNATI (ABC)	26-24	W				
1989	Sat., Dec. 23	CLEVELAND (ESPN)	20-24	L				
1990	Sun., Sept. 16	at Pittsburgh (TNT)	9-20	L				
1990	Mon., Nov. 26	BUFFALO (ABC)	27-24	W				
1990	Sun., Dec. 30	PITTSBURGH (ESPN)	34-14	W				
1991	Sun., Sept. 8	at Cincinnati (TNT)	30-7	W				
1991	Mon., Sept. 16	KANSAS CITY (ABC)	17-7	W				
1991	Sun., Nov. 17	CLEVELAND (ESPN)	28-24	W				
	,	, ,						
1991	Mon., Dec. 2	PHILADELPHIA (ABC)	6-13	L				
1992	Mon., Dec. 7	CHICAGO (ABC)	24-7	W				
1992	Sun., Dec. 13	GREEN BAY (ESPN)	14-16	L				
1992	Sun., Dec. 27	BUFFALO (ESPN)	27-3	W				
1993	Sun., Sept. 5	at New Orleans (TNT)	21-33	L				
1993	Mon., Oct. 11	at Buffalo (ABC)	7-35	L				
1993	Sun., Nov. 28	PITTSBURGH (ESPN)	23-3	W				
1994	Sun., Jan. 2	N.Y. JETS (ESPN)	24-0	W				
1994	Mon., Oct. 3	at Pittsburgh (ABĆ)	14-30	L				
1994	Thurs., Oct. 13	CLEVELAND (TNT)	8-11	L				
1994	Mon., Oct. 24	at Philadelphia (ABC)	6-21	Ĺ				
1994	Mon., Nov. 21	N.Y. GIANTS (ABC)	10-13	L				
1995	Sun., Nov. 19	at Kansas City (ESPN)	13-20	L				
1996	Sun., Oct. 6	at Cincinnati (TNT)	30-27	W,				
1997	Thurs., Dec. 4	at Cincinnati (ESPN)	14-41	L				
1998	Sun., Nov. 8	at Tampa Bay (ESPN)	31-22	W				
1999	Sun., Nov. 7	at Miami (ESPN)	0-17	L				
1999	Thurs., Dec. 9	OAKLAND (ESPN)	21-14	W				
2000	Sun., Sept. 3	at Buffalo (ÈSPN)	13-16	L				
2000	Mon., Oct. 16	JACKSONVILLE (ABC)	27-13	W				
2000	Mon., Oct. 30	at Washington (ABC)	27-21	W				
2000	Mon, Dec. 25	DALLAS (ABC)	31-0	W				
		MIAMI (ESPN)						
2001	Sun, Sept. 9		23-31	L				
2001	Mon., Oct. 29	at Pittsburgh (ABC)	7-34	L				
2001	Mon., Nov. 12	BALTIMORE (ABC)	10-16	L				
2001	Sat., Dec. 22	at Oakland (ABC)	13-10	W				
2002	Mon., Dec. 16	NEW ENGLAND (ABC)	24-7	W				
2003	Sun., Sept. 7	OAKLAND (ESPN)	25-20	W				
2003	Mon., Dec. 1	at New York Jets (ABC)	17-24	L				
2004	Mon., Oct. 11	at Green Bay (ABC)	48-27	W				
2004	Mon., Dec. 13	KANSAS CITY (ABC)	38-49	Ľ				
2004	Sat., Dec. 25	DENVER (ESPN)	16-37	Ĺ				
	Mon., Sept. 24	, ,		W				
2007		at New Orleans (ESPN)	31-14					
2007	Mon., Nov. 19	at Denver (ESPN)	20-34	L				
2007	Sun., Dec. 30	at Indianapolis (NBC)	16-10	W				
2008	Mon., Oct. 27	INDIANAPOLIS (ESPN)	31-21	W				
2009	Thurs., Sept. 10	at Pittsburgh (NBC)	10-13	Ľ,				
2009	Sun., Oct. 11	INDIANAPOLIS (NBC)	9-31	L				
		• ,						

2009	Mon., Nov. 23	at Houston (ESPN)	20-17	W
		` ,		
2009	Fri., Dec. 25	SAN DIEGO (NFLN)	17-42	L
2010	Mon., Oct. 18	at Jacksonville (ESPN)	30-3	W
2010	Thurs., Dec. 9	INDIANAPOLIS (NFLN)	28-30	L
2012	,	, ,		W
	Thurs., Oct. 11	PITTSBURGH (NFLN)	26-23	
2012	Mon., Dec. 17	N.Y. JETS (ESPN)	14-10	W
2013	Thurs., Nov. 14	INDIANAPOLIS (NFLN)	27-30	L
2014	Mon., Nov. 17	PITTSBURGH (ESPN)	24-27	L
		` ,		
2014	Thurs., Dec. 18	at Jacksonville (NFLN)	13-21	L
2015	Thurs., Nov. 19	at Jacksonville (NFLN)	13-19	L
2016	Thurs., Oct. 27	JACKSONVILLÈ (NFLN)	36-22	W
		` ,		
2017	Mon., Oct. 16	INDIANAPOLIS (ESPN)	36-22	W
2017	Thurs., Nov. 16	at Pittsburgh (NBC/NFLN)	17-40	L
2018	Mon., Nov. 5	at Dallas (ESPN)	28-14	W
2018	Mon., Nov. 26	at Houston (ESPN)	17-34	L
		,		
2018	Thurs., Dec.6	JACKSONVILLE (FOX/NFLN)	30-9	W
2018	Sun., Dec. 30	INDIANAPOLIS (NBC)	17-33	L
2019	Thurs., Sept. 19	at Jacksonville (NFLN)	7-20	L
2020	Mon., Sept. 14	at Denver (ESPN)	16-14	W
		, ,		
2020	Tues., Oct. 13	BUFFALO (CBS)	42-16	W
2020	Thurs., Nov. 12	INDIANAPOLIS (FOX/NFLN)	17-34	L
2020	Sun., Dec. 27	at Green Bay (NBC)	14-40	L
2021		BUFFALO (ESPN)		W
	Mon., Oct. 18	` ,	34-31	
2021	Sun., Nov. 7	at L.A. Rams (NBC)	28-16	W
2021	Thurs., Dec. 23	SAN FRANCISCO (NFLN)	20-17	W
2022	Mon., Sept. 19	at Buffalo (ESPN)	7-41	L
	' I			
2022	Sun., Nov. 6	at Kansas City (NBC)	17-20	L
2022	Thurs., Nov. 17	at Green Bay (Prime Video)	27-17	W
2022	Thurs., Dec. 29	DALLAS (Prime Video)	13-27	L
2022	Sat., Jan. 7	at Jacksonville (ESPN/ABC)	16-20	L
		,		
2023	Thurs., Nov. 2	at Pittsburgh (Prime Video)	16-20	L
2023	Mon., Dec. 11	at Miami (ESPN)	28-27	W
2024	Mon., Sept. 30	at Miami (ESPN)	31-12	W
	, ,	,		
	B.	Y DAY OF WEEK		
Tuesday		Y DAY OF WEEK		
	Night Games (1-0)		40.46	١٨/
Tuesday 2020		BUFFALO (CBS)	42-16	W
	Night Games (1-0)		42-16	W
2020	Night Games (1-0)	BUFFALO (CBS)	42-16	W
2020 Thursda	Night Games (1-0) Oct. 13 y Night Games (8-1	BUFFALO (CBS)		
2020 Thursda 1980	Night Games (1-0) Oct. 13 y Night Games (8-1 Dec. 4	BUFFALO (CBS) 2) PITTSBURGH (ABC)	6-0	W
2020 Thursda 1980 1981	Night Games (1-0) Oct. 13 y Night Games (8-1 Dec. 4 Dec. 3	BUFFALO (CBS) 2) PITTSBURGH (ABC) CLEVELAND (ABC)	6-0 17-13	W
2020 Thursda 1980	Night Games (1-0) Oct. 13 y Night Games (8-1 Dec. 4	BUFFALO (CBS) 2) PITTSBURGH (ABC)	6-0	W
2020 Thursda 1980 1981	Night Games (1-0) Oct. 13 y Night Games (8-1 Dec. 4 Dec. 3	BUFFALO (CBS) 2) PITTSBURGH (ABC) CLEVELAND (ABC)	6-0 17-13	W
2020 Thursda 1980 1981 1994 1997	Night Games (1-0) Oct. 13 y Night Games (8-1 Dec. 4 Dec. 3 Oct. 13 Dec. 4	BUFFALO (CBS) 2) PITTSBURGH (ABC) CLEVELAND (ABC) CLEVELAND (TNT) at Cincinnati (ESPN)	6-0 17-13 8-11 14-41	W W L
2020 Thursda 1980 1981 1994 1997 1999	Night Games (1-0) Oct. 13 y Night Games (8-1 Dec. 4 Dec. 3 Oct. 13 Dec. 4 Dec. 9	BUFFALO (CBS) 2) PITTSBURGH (ABC) CLEVELAND (ABC) CLEVELAND (TNT) at Cincinnati (ESPN) OAKLAND (ESPN)	6-0 17-13 8-11 14-41 21-14	W W L L
2020 Thursda 1980 1981 1994 1997 1999 2009	Night Games (1-0) Oct. 13 y Night Games (8-1 Dec. 4 Dec. 3 Oct. 13 Dec. 4 Dec. 9 Sept. 10	BUFFALO (CBS) 2) PITTSBURGH (ABC) CLEVELAND (ABC) CLEVELAND (TNT) at Cincinnati (ESPN) OAKLAND (ESPN) at Pittsburgh (NBC)	6-0 17-13 8-11 14-41 21-14 10-13	W W L L
2020 Thursda 1980 1981 1994 1997 1999	Night Games (1-0) Oct. 13 y Night Games (8-1 Dec. 4 Dec. 3 Oct. 13 Dec. 4 Dec. 9	BUFFALO (CBS) 2) PITTSBURGH (ABC) CLEVELAND (ABC) CLEVELAND (TNT) at Cincinnati (ESPN) OAKLAND (ESPN)	6-0 17-13 8-11 14-41 21-14 10-13 28-30	W W L L W L
2020 Thursda 1980 1981 1994 1997 1999 2009	Night Games (1-0) Oct. 13 y Night Games (8-1 Dec. 4 Dec. 3 Oct. 13 Dec. 4 Dec. 9 Sept. 10	BUFFALO (CBS) 2) PITTSBURGH (ABC) CLEVELAND (ABC) CLEVELAND (TNT) at Cincinnati (ESPN) OAKLAND (ESPN) at Pittsburgh (NBC)	6-0 17-13 8-11 14-41 21-14 10-13	W W L L
Thursda 1980 1981 1994 1997 1999 2009 2010	Night Games (1-0) Oct. 13 y Night Games (8-1 Dec. 4 Dec. 3 Oct. 13 Dec. 4 Dec. 9 Sept. 10 Dec. 9 Oct. 11	BUFFALO (CBS) 2) PITTSBURGH (ABC) CLEVELAND (ABC) CLEVELAND (TNT) at Cincinnati (ESPN) OAKLAND (ESPN) at Pittsburgh (NBC) INDIANAPOLIS (NFLN) PITTSBURGH (NFLN)	6-0 17-13 8-11 14-41 21-14 10-13 28-30 26-23	W W L W L
Thursda 1980 1981 1994 1997 1999 2009 2010 2012 2013	Night Games (1-0) Oct. 13 y Night Games (8-1 Dec. 4 Dec. 3 Oct. 13 Dec. 4 Dec. 9 Sept. 10 Dec. 9 Oct. 11 Nov. 14	BUFFALO (CBS) 2) PITTSBURGH (ABC) CLEVELAND (ABC) CLEVELAND (TNT) at Cincinnati (ESPN) OAKLAND (ESPN) at Pittsburgh (NBC) INDIANAPOLIS (NFLN) PITTSBURGH (NFLN) INDIANAPOLIS (NFLN)	6-0 17-13 8-11 14-41 21-14 10-13 28-30 26-23 27-30	W W L W L
Thursda 1980 1981 1994 1997 1999 2009 2010 2012 2013 2014	Night Games (1-0) Oct. 13 y Night Games (8-1) Dec. 4 Dec. 3 Oct. 13 Dec. 4 Dec. 9 Sept. 10 Dec. 9 Oct. 11 Nov. 14 Dec. 18	BUFFALO (CBS) 2) PITTSBURGH (ABC) CLEVELAND (ABC) CLEVELAND (TNT) at Cincinnati (ESPN) OAKLAND (ESPN) at Pittsburgh (NBC) INDIANAPOLIS (NFLN) PITTSBURGH (NFLN) INDIANAPOLIS (NFLN) at Jacksonville (NFLN)	6-0 17-13 8-11 14-41 21-14 10-13 28-30 26-23 27-30 13-21	W W L W L
Thursda 1980 1981 1994 1997 1999 2009 2010 2012 2013	Night Games (1-0) Oct. 13 y Night Games (8-1 Dec. 4 Dec. 3 Oct. 13 Dec. 4 Dec. 9 Sept. 10 Dec. 9 Oct. 11 Nov. 14	BUFFALO (CBS) 2) PITTSBURGH (ABC) CLEVELAND (ABC) CLEVELAND (TNT) at Cincinnati (ESPN) OAKLAND (ESPN) at Pittsburgh (NBC) INDIANAPOLIS (NFLN) PITTSBURGH (NFLN) INDIANAPOLIS (NFLN)	6-0 17-13 8-11 14-41 21-14 10-13 28-30 26-23 27-30 13-21 13-19	W W L W L W
Thursda 1980 1981 1994 1997 1999 2009 2010 2012 2013 2014	Night Games (1-0) Oct. 13 y Night Games (8-1) Dec. 4 Dec. 3 Oct. 13 Dec. 4 Dec. 9 Sept. 10 Dec. 9 Oct. 11 Nov. 14 Dec. 18	BUFFALO (CBS) 2) PITTSBURGH (ABC) CLEVELAND (ABC) CLEVELAND (TNT) at Cincinnati (ESPN) OAKLAND (ESPN) at Pittsburgh (NBC) INDIANAPOLIS (NFLN) PITTSBURGH (NFLN) INDIANAPOLIS (NFLN) at Jacksonville (NFLN)	6-0 17-13 8-11 14-41 21-14 10-13 28-30 26-23 27-30 13-21	W W L W L
2020 Thursda 1980 1981 1994 1997 1999 2009 2010 2012 2013 2014 2015 2016	Night Games (1-0) Oct. 13 y Night Games (8-1) Dec. 4 Dec. 3 Oct. 13 Dec. 4 Dec. 9 Sept. 10 Dec. 9 Oct. 11 Nov. 14 Dec. 18 Nov. 19 Oct. 27	BUFFALO (CBS) 2) PITTSBURGH (ABC) CLEVELAND (ABC) CLEVELAND (TNT) at Cincinnati (ESPN) OAKLAND (ESPN) at Pittsburgh (NBC) INDIANAPOLIS (NFLN) PITTSBURGH (NFLN) INDIANAPOLIS (NFLN) at Jacksonville (NFLN) JACKSONVILLE (NFLN)	6-0 17-13 8-11 14-41 21-14 10-13 28-30 26-23 27-30 13-21 13-19 36-22	W W L W L W
2020 Thursda, 1980 1981 1994 1997 1999 2009 2010 2012 2013 2014 2015 2016 2017	Night Games (1-0) Oct. 13 y Night Games (8-1) Dec. 4 Dec. 3 Oct. 13 Dec. 4 Dec. 9 Sept. 10 Dec. 9 Oct. 11 Nov. 14 Dec. 18 Nov. 19 Oct. 27 Nov. 16	BUFFALO (CBS) 2) PITTSBURGH (ABC) CLEVELAND (ABC) CLEVELAND (TNT) at Cincinnati (ESPN) OAKLAND (ESPN) at Pittsburgh (NBC) INDIANAPOLIS (NFLN) PITTSBURGH (NFLN) INDIANAPOLIS (NFLN) at Jacksonville (NFLN) at Jacksonville (NFLN) JACKSONVILLE (NFLN) at Pittsburgh (NBC/NFLN)	6-0 17-13 8-11 14-41 21-14 10-13 28-30 26-23 27-30 13-21 13-19 36-22 17-40	W W L L W L L W L
2020 Thursda, 1980 1981 1994 1997 1999 2009 2010 2012 2013 2014 2015 2016 2017 2018	Night Games (1-0) Oct. 13 y Night Games (8-1) Dec. 4 Dec. 3 Oct. 13 Dec. 4 Dec. 9 Sept. 10 Dec. 9 Oct. 11 Nov. 14 Dec. 18 Nov. 19 Oct. 27 Nov. 16 Dec. 6	BUFFALO (CBS) 2) PITTSBURGH (ABC) CLEVELAND (ABC) CLEVELAND (TNT) at Cincinnati (ESPN) OAKLAND (ESPN) at Pittsburgh (NBC) INDIANAPOLIS (NFLN) PITTSBURGH (NFLN) INDIANAPOLIS (NFLN) at Jacksonville (NFLN) at Jacksonville (NFLN) JACKSONVILLE (NFLN) at Pittsburgh (NBC/NFLN)	6-0 17-13 8-11 14-41 21-14 10-13 28-30 26-23 27-30 13-21 13-19 36-22 17-40 30-9	W W L L W L L W L W
Thursda 1980 1981 1994 1997 1999 2009 2010 2012 2013 2014 2015 2016 2017 2018 2019	Night Games (1-0) Oct. 13 y Night Games (8-1) Dec. 4 Dec. 3 Oct. 13 Dec. 4 Dec. 9 Sept. 10 Dec. 9 Oct. 11 Nov. 14 Dec. 18 Nov. 19 Oct. 27 Nov. 16 Dec. 6 Sept. 19	BUFFALO (CBS) 2) PITTSBURGH (ABC) CLEVELAND (ABC) CLEVELAND (TNT) at Cincinnati (ESPN) OAKLAND (ESPN) at Pittsburgh (NBC) INDIANAPOLIS (NFLN) PITTSBURGH (NFLN) INDIANAPOLIS (NFLN) at Jacksonville (NFLN) at Jacksonville (NFLN) at Jacksonville (NFLN) JACKSONVILLE (FOX/NFLN) at Jacksonville (FOX/NFLN) at Jacksonville (FOX/NFLN)	6-0 17-13 8-11 14-41 21-14 10-13 28-30 26-23 27-30 13-21 13-19 36-22 17-40 30-9 7-20	WWWLL
2020 Thursda, 1980 1981 1994 1997 1999 2009 2010 2012 2013 2014 2015 2016 2017 2018	Night Games (1-0) Oct. 13 y Night Games (8-1) Dec. 4 Dec. 3 Oct. 13 Dec. 4 Dec. 9 Sept. 10 Dec. 9 Oct. 11 Nov. 14 Dec. 18 Nov. 19 Oct. 27 Nov. 16 Dec. 6	BUFFALO (CBS) 2) PITTSBURGH (ABC) CLEVELAND (ABC) CLEVELAND (TNT) at Cincinnati (ESPN) OAKLAND (ESPN) at Pittsburgh (NBC) INDIANAPOLIS (NFLN) PITTSBURGH (NFLN) INDIANAPOLIS (NFLN) at Jacksonville (NFLN) at Jacksonville (NFLN) JACKSONVILLE (NFLN) at Pittsburgh (NBC/NFLN)	6-0 17-13 8-11 14-41 21-14 10-13 28-30 26-23 27-30 13-21 13-19 36-22 17-40 30-9	W W L L W L L W L W
Thursda 1980 1981 1994 1997 1999 2009 2010 2012 2013 2014 2015 2016 2017 2018 2019	Night Games (1-0) Oct. 13 y Night Games (8-1) Dec. 4 Dec. 3 Oct. 13 Dec. 4 Dec. 9 Sept. 10 Dec. 9 Oct. 11 Nov. 14 Dec. 18 Nov. 19 Oct. 27 Nov. 16 Dec. 6 Sept. 19	BUFFALO (CBS) 2) PITTSBURGH (ABC) CLEVELAND (ABC) CLEVELAND (TNT) at Cincinnati (ESPN) OAKLAND (ESPN) at Pittsburgh (NBC) INDIANAPOLIS (NFLN) PITTSBURGH (NFLN) INDIANAPOLIS (NFLN) at Jacksonville (NFLN) at Jacksonville (NFLN) at Jacksonville (NFLN) JACKSONVILLE (FOX/NFLN) at Jacksonville (FOX/NFLN) at Jacksonville (FOX/NFLN)	6-0 17-13 8-11 14-41 21-14 10-13 28-30 26-23 27-30 13-21 13-19 36-22 17-40 30-9 7-20 17-34	WWWLL
Thursda 1980 1981 1994 1997 1999 2009 2010 2012 2013 2014 2015 2016 2017 2018 2019 2020 2021	Night Games (1-0) Oct. 13 y Night Games (8-1) Dec. 4 Dec. 3 Oct. 13 Dec. 4 Dec. 9 Sept. 10 Dec. 9 Oct. 11 Nov. 14 Dec. 18 Nov. 19 Oct. 27 Nov. 16 Dec. 6 Sept. 19 Nov. 12 Dec. 23	BUFFALO (CBS) 2) PITTSBURGH (ABC) CLEVELAND (ABC) CLEVELAND (TNT) at Cincinnati (ESPN) OAKLAND (ESPN) at Pittsburgh (NBC) INDIANAPOLIS (NFLN) PITTSBURGH (NFLN) INDIANAPOLIS (NFLN) at Jacksonville (NFLN) at Jacksonville (NFLN) at Jacksonville (NFLN) at Jacksonville (NFLN) at Pittsburgh (NBC/NFLN) at Pittsburgh (NBC/NFLN) at Jacksonville (FOX/NFLN) at Jacksonville (FOX/NFLN) san FRANCISCO (NFLN)	6-0 17-13 8-11 14-41 21-14 10-13 28-30 26-23 27-30 13-21 13-19 36-22 17-40 30-9 7-20 17-34 20-17	WWWLLLWWLLLWWLLLWWWLLLWWW
Thursda 1980 1981 1994 1997 1999 2009 2010 2012 2013 2014 2015 2016 2017 2018 2019 2020 2021 2022	Night Games (1-0) Oct. 13 y Night Games (8-1) Dec. 4 Dec. 3 Oct. 13 Dec. 4 Dec. 9 Sept. 10 Dec. 9 Oct. 11 Nov. 14 Dec. 18 Nov. 19 Oct. 27 Nov. 16 Dec. 6 Sept. 19 Nov. 12 Dec. 23 Nov. 17	BUFFALO (CBS) 2) PITTSBURGH (ABC) CLEVELAND (ABC) CLEVELAND (TNT) at Cincinnati (ESPN) OAKLAND (ESPN) at Pittsburgh (NBC) INDIANAPOLIS (NFLN) PITTSBURGH (NFLN) INDIANAPOLIS (NFLN) at Jacksonville (NFLN) at Jacksonville (NFLN) at Jacksonville (NFLN) JACKSONVILLE (FOXNFLN) at Pittsburgh (NBC/NFLN) at Jacksonville (NFLN) INDIANAPOLIS (FOX/NFLN) AT JACKSONVILLE (FOX/NFLN) AT JACKSONVILLE (FOX/NFLN) AT JACKSONVILLE (NFLN) AT JACKSONVILL	6-0 17-13 8-11 14-41 21-14 10-13 28-30 26-23 27-30 13-21 13-19 36-22 17-40 30-9 7-20 17-34 20-17 27-17	WWWLLLWWLLLWWLLLWWWW
Thursda 1980 1981 1994 1997 1999 2009 2010 2012 2013 2014 2015 2016 2017 2018 2019 2020 2021 2022 2022	Night Games (1-0) Oct. 13 y Night Games (8-1) Dec. 4 Dec. 3 Oct. 13 Dec. 4 Dec. 9 Sept. 10 Dec. 9 Oct. 11 Nov. 14 Dec. 18 Nov. 19 Oct. 27 Nov. 16 Dec. 6 Sept. 19 Nov. 12 Dec. 23 Nov. 17 Dec. 29	BUFFALO (CBS) 2) PITTSBURGH (ABC) CLEVELAND (ABC) CLEVELAND (TNT) at Cincinnati (ESPN) OAKLAND (ESPN) at Pittsburgh (NBC) INDIANAPOLIS (NFLN) PITTSBURGH (NFLN) indianapolis (NFLN) at Jacksonville (NFLN) at Jacksonville (NFLN) JACKSONVILLE (NFLN) at Pittsburgh (NBC/NFLN) JACKSONVILLE (FOX/NFLN) at Jacksonville (NFLN) INDIANAPOLIS (FOX/NFLN) at Jacksonville (NFLN) ACKSONVILLE (FOX/NFLN) at Green Bay (Prime Video) DALLAS (Prime Video)	6-0 17-13 8-11 14-41 21-14 10-13 28-30 26-23 27-30 13-21 13-19 36-22 17-40 30-9 7-20 17-34 20-17 27-17	WWWLLWWWLL
Thursda 1980 1981 1994 1997 1999 2009 2010 2012 2013 2014 2015 2016 2017 2018 2019 2020 2021 2022	Night Games (1-0) Oct. 13 y Night Games (8-1) Dec. 4 Dec. 3 Oct. 13 Dec. 4 Dec. 9 Sept. 10 Dec. 9 Oct. 11 Nov. 14 Dec. 18 Nov. 19 Oct. 27 Nov. 16 Dec. 6 Sept. 19 Nov. 12 Dec. 23 Nov. 17	BUFFALO (CBS) 2) PITTSBURGH (ABC) CLEVELAND (ABC) CLEVELAND (TNT) at Cincinnati (ESPN) OAKLAND (ESPN) at Pittsburgh (NBC) INDIANAPOLIS (NFLN) PITTSBURGH (NFLN) INDIANAPOLIS (NFLN) at Jacksonville (NFLN) at Jacksonville (NFLN) at Jacksonville (NFLN) JACKSONVILLE (FOXNFLN) at Pittsburgh (NBC/NFLN) at Jacksonville (NFLN) INDIANAPOLIS (FOX/NFLN) AT JACKSONVILLE (FOX/NFLN) AT JACKSONVILLE (FOX/NFLN) AT JACKSONVILLE (NFLN) AT JACKSONVILL	6-0 17-13 8-11 14-41 21-14 10-13 28-30 26-23 27-30 13-21 13-19 36-22 17-40 30-9 7-20 17-34 20-17 27-17	WWWLLLWWLLLWWLLLWWWW
Thursda 1980 1981 1994 1997 1999 2009 2010 2012 2013 2014 2015 2016 2017 2018 2019 2020 2021 2022 2022	Night Games (1-0) Oct. 13 y Night Games (8-1) Dec. 4 Dec. 3 Oct. 13 Dec. 4 Dec. 9 Sept. 10 Dec. 9 Oct. 11 Nov. 14 Dec. 18 Nov. 19 Oct. 27 Nov. 16 Dec. 6 Sept. 19 Nov. 12 Dec. 23 Nov. 17 Dec. 29	BUFFALO (CBS) 2) PITTSBURGH (ABC) CLEVELAND (ABC) CLEVELAND (TNT) at Cincinnati (ESPN) OAKLAND (ESPN) at Pittsburgh (NBC) INDIANAPOLIS (NFLN) PITTSBURGH (NFLN) indianapolis (NFLN) at Jacksonville (NFLN) at Jacksonville (NFLN) JACKSONVILLE (NFLN) at Pittsburgh (NBC/NFLN) JACKSONVILLE (FOX/NFLN) at Jacksonville (NFLN) INDIANAPOLIS (FOX/NFLN) at Jacksonville (NFLN) ACKSONVILLE (FOX/NFLN) at Green Bay (Prime Video) DALLAS (Prime Video)	6-0 17-13 8-11 14-41 21-14 10-13 28-30 26-23 27-30 13-21 13-19 36-22 17-40 30-9 7-20 17-34 20-17 27-17	WWWLLWWWLL
2020 Thursda 1980 1981 1994 1997 1999 2009 2010 2012 2013 2014 2015 2016 2017 2018 2019 2020 2021 2022 2023	Night Games (1-0) Oct. 13 y Night Games (8-1) Dec. 4 Dec. 3 Oct. 13 Dec. 4 Dec. 9 Sept. 10 Dec. 9 Oct. 11 Nov. 14 Dec. 18 Nov. 19 Oct. 27 Nov. 16 Dec. 6 Sept. 19 Nov. 12 Dec. 23 Nov. 17 Dec. 29 Nov. 2	BUFFALO (CBS) 2) PITTSBURGH (ABC) CLEVELAND (ABC) CLEVELAND (TNT) at Cincinnati (ESPN) OAKLAND (ESPN) at Pittsburgh (NBC) INDIANAPOLIS (NFLN) PITTSBURGH (NFLN) indianapolis (NFLN) at Jacksonville (NFLN) at Jacksonville (NFLN) JACKSONVILLE (NFLN) at Pittsburgh (NBC/NFLN) JACKSONVILLE (FOX/NFLN) at Jacksonville (NFLN) INDIANAPOLIS (FOX/NFLN) at Jacksonville (NFLN) ACKSONVILLE (FOX/NFLN) at Green Bay (Prime Video) DALLAS (Prime Video)	6-0 17-13 8-11 14-41 21-14 10-13 28-30 26-23 27-30 13-21 13-19 36-22 17-40 30-9 7-20 17-34 20-17 27-17	WWWLLWWWLL
Thursda 1980 1981 1994 1997 1999 2009 2010 2012 2013 2014 2015 2016 2017 2018 2019 2020 2021 2022 2023	Night Games (1-0) Oct. 13 y Night Games (8-1) Dec. 4 Dec. 3 Oct. 13 Dec. 4 Dec. 9 Sept. 10 Dec. 9 Oct. 11 Nov. 14 Dec. 18 Nov. 19 Oct. 27 Nov. 16 Dec. 6 Sept. 19 Nov. 12 Dec. 23 Nov. 17 Dec. 29 Nov. 2 ight Games (0-1)	BUFFALO (CBS) 2) PITTSBURGH (ABC) CLEVELAND (ABC) CLEVELAND (TNT) at Cincinnati (ESPN) OAKLAND (ESPN) at Pittsburgh (NBC) INDIANAPOLIS (NFLN) PITTSBURGH (NFLN) INDIANAPOLIS (NFLN) at Jacksonville (NFLN) at Jacksonville (NFLN) JACKSONVILLE (NFLN) at Pittsburgh (NBC/NFLN) JACKSONVILLE (FOX/NFLN) at Jacksonville (NFLN) JACKSONVILLE (FOX/NFLN) at Jacksonville (NFLN) INDIANAPOLIS (FOX/NFLN) at Jacksonville (NFLN) INDIANAPOLIS (FOX/NFLN) at Green Bay (Prime Video) DALLAS (Prime Video) at Pittsburgh (Prime Video)	6-0 17-13 8-11 14-41 21-14 10-13 28-30 26-23 27-30 13-21 13-19 36-22 17-40 30-9 7-20 17-34 20-17 27-17 13-27 16-20	WWWLL
2020 Thursda 1980 1981 1994 1997 1999 2009 2010 2012 2013 2014 2015 2016 2017 2018 2019 2020 2021 2022 2023	Night Games (1-0) Oct. 13 y Night Games (8-1) Dec. 4 Dec. 3 Oct. 13 Dec. 4 Dec. 9 Sept. 10 Dec. 9 Oct. 11 Nov. 14 Dec. 18 Nov. 19 Oct. 27 Nov. 16 Dec. 6 Sept. 19 Nov. 12 Dec. 23 Nov. 17 Dec. 29 Nov. 2	BUFFALO (CBS) 2) PITTSBURGH (ABC) CLEVELAND (ABC) CLEVELAND (TNT) at Cincinnati (ESPN) OAKLAND (ESPN) at Pittsburgh (NBC) INDIANAPOLIS (NFLN) PITTSBURGH (NFLN) indianapolis (NFLN) at Jacksonville (NFLN) at Jacksonville (NFLN) JACKSONVILLE (NFLN) at Pittsburgh (NBC/NFLN) JACKSONVILLE (FOX/NFLN) at Jacksonville (NFLN) INDIANAPOLIS (FOX/NFLN) at Jacksonville (NFLN) ACKSONVILLE (FOX/NFLN) at Green Bay (Prime Video) DALLAS (Prime Video)	6-0 17-13 8-11 14-41 21-14 10-13 28-30 26-23 27-30 13-21 13-19 36-22 17-40 30-9 7-20 17-34 20-17 27-17	WWWLLWWWLL
Thursda 1980 1981 1994 1997 1999 2009 2010 2012 2013 2014 2015 2016 2017 2018 2019 2020 2021 2022 2023	Night Games (1-0) Oct. 13 y Night Games (8-1) Dec. 4 Dec. 3 Oct. 13 Dec. 4 Dec. 9 Sept. 10 Dec. 9 Oct. 11 Nov. 14 Dec. 18 Nov. 19 Oct. 27 Nov. 16 Dec. 6 Sept. 19 Nov. 12 Dec. 23 Nov. 17 Dec. 29 Nov. 2 ight Games (0-1)	BUFFALO (CBS) 2) PITTSBURGH (ABC) CLEVELAND (ABC) CLEVELAND (TNT) at Cincinnati (ESPN) OAKLAND (ESPN) at Pittsburgh (NBC) INDIANAPOLIS (NFLN) PITTSBURGH (NFLN) INDIANAPOLIS (NFLN) at Jacksonville (NFLN) at Jacksonville (NFLN) JACKSONVILLE (NFLN) at Pittsburgh (NBC/NFLN) JACKSONVILLE (FOX/NFLN) at Jacksonville (NFLN) JACKSONVILLE (FOX/NFLN) at Jacksonville (NFLN) INDIANAPOLIS (FOX/NFLN) at Jacksonville (NFLN) INDIANAPOLIS (FOX/NFLN) at Green Bay (Prime Video) DALLAS (Prime Video) at Pittsburgh (Prime Video)	6-0 17-13 8-11 14-41 21-14 10-13 28-30 26-23 27-30 13-21 13-19 36-22 17-40 30-9 7-20 17-34 20-17 27-17 13-27 16-20	WWWLL
Thursda 1980 1981 1994 1997 1999 2009 2010 2012 2013 2014 2015 2016 2017 2018 2019 2020 2021 2022 2022 2023 Friday N	Night Games (1-0) Oct. 13 y Night Games (8-1) Dec. 4 Dec. 3 Oct. 13 Dec. 4 Dec. 9 Sept. 10 Dec. 9 Oct. 11 Nov. 14 Dec. 18 Nov. 19 Oct. 27 Nov. 16 Dec. 6 Sept. 19 Nov. 12 Dec. 23 Nov. 17 Dec. 29 Nov. 2 ight Games (0-1)	BUFFALO (CBS) 2) PITTSBURGH (ABC) CLEVELAND (ABC) CLEVELAND (TNT) at Cincinnati (ESPN) OAKLAND (ESPN) at Pittsburgh (NBC) INDIANAPOLIS (NFLN) PITTSBURGH (NFLN) INDIANAPOLIS (NFLN) at Jacksonville (NFLN) at Jacksonville (NFLN) at Jacksonville (NFLN) JACKSONVILLE (FOX/NFLN) at Pittsburgh (NBC/NFLN) JACKSONVILLE (FOX/NFLN) AT Jacksonville (NFLN) INDIANAPOLIS (FOX/NFLN) SAN FRANCISCO (NFLN) at Green Bay (Prime Video) DALLAS (Prime Video) at Pittsburgh (Prime Video)	6-0 17-13 8-11 14-41 21-14 10-13 28-30 26-23 27-30 13-21 13-19 36-22 17-40 30-9 7-20 17-34 20-17 27-17 13-27 16-20	WWWLL
Thursda 1980 1981 1994 1997 1999 2009 2010 2012 2013 2014 2015 2016 2017 2018 2019 2020 2021 2022 2022 2023 Friday N 2009 Saturday	Night Games (1-0) Oct. 13 y Night Games (8-1) Dec. 4 Dec. 3 Oct. 13 Dec. 4 Dec. 9 Sept. 10 Dec. 9 Oct. 11 Nov. 14 Dec. 18 Nov. 19 Oct. 27 Nov. 16 Dec. 6 Sept. 19 Nov. 12 Dec. 23 Nov. 17 Dec. 29 Nov. 2 ight Games (0-1) Dec. 25	PITTSBURGH (ABC) CLEVELAND (ABC) CLEVELAND (TNT) at Cincinnati (ESPN) OAKLAND (ESPN) at Pittsburgh (NBC) INDIANAPOLIS (NFLN) PITTSBURGH (NFLN) INDIANAPOLIS (NFLN) at Jacksonville (NFLN) at Jacksonville (NFLN) at Jacksonville (NFLN) JACKSONVILLE (FOX/NFLN) JACKSONVILLE (FOX/NFLN) at Jacksonville (NFLN) indianapolis (FOX/NFLN) at Jacksonville (NFLN) INDIANAPOLIS (FOX/NFLN) SAN FRANCISCO (NFLN) at Green Bay (Prime Video) DALLAS (Prime Video) at Pittsburgh (Prime Video)	6-0 17-13 8-11 14-41 21-14 10-13 28-30 26-23 27-30 13-21 13-19 36-22 17-40 30-9 7-20 17-34 20-17 27-17 13-27 16-20	WWWLLLWWLLLWWWLLLLWWLLLLWWWLLLLWWWLLLL
Thursda 1980 1981 1994 1997 1999 2009 2010 2012 2013 2014 2015 2016 2017 2018 2019 2020 2021 2022 2022 2023 Friday N 2009 Saturday 1989	Night Games (1-0) Oct. 13 y Night Games (8-1) Dec. 4 Dec. 3 Oct. 13 Dec. 4 Dec. 9 Sept. 10 Dec. 9 Oct. 11 Nov. 14 Dec. 18 Nov. 19 Oct. 27 Nov. 16 Dec. 6 Sept. 19 Nov. 12 Dec. 23 Nov. 17 Dec. 29 Nov. 2 ight Games (0-1) Dec. 25 v Night Games (1-2) Dec. 23	BUFFALO (CBS) 2) PITTSBURGH (ABC) CLEVELAND (ABC) CLEVELAND (TNT) at Cincinnati (ESPN) OAKLAND (ESPN) at Pittsburgh (NBC) INDIANAPOLIS (NFLN) PITTSBURGH (NFLN) iNDIANAPOLIS (NFLN) at Jacksonville (NFLN) at Jacksonville (NFLN) JACKSONVILLE (FOX/NFLN) JACKSONVILLE (FOX/NFLN) at Pittsburgh (NBC/NFLN) it Jacksonville (NFLN) JACKSONVILLE (FOX/NFLN) at Pittsburgh (NBC/NFLN) at Jacksonville (NFLN) iNDIANAPOLIS (FOX/NFLN) at Green Bay (Prime Video) DALLAS (Prime Video) at Pittsburgh (Prime Video) SAN DIEGO (NFLN)	6-0 17-13 8-11 14-41 21-14 10-13 28-30 26-23 27-30 13-21 13-19 36-22 17-40 30-9 7-20 17-34 20-17 27-17 13-27 16-20	WWWLLLWWLLLWWWLLLLWWWLLLLWWWLLLLWWWLLLL
2020 Thursda, 1980 1981 1994 1997 1999 2009 2010 2012 2013 2014 2015 2016 2017 2018 2019 2020 2021 2022 2023 Friday N 2009 Saturday, 1989 2001	Night Games (1-0) Oct. 13 y Night Games (8-1) Dec. 4 Dec. 3 Oct. 13 Dec. 4 Dec. 9 Sept. 10 Dec. 9 Oct. 11 Nov. 14 Dec. 18 Nov. 19 Oct. 27 Nov. 16 Dec. 6 Sept. 19 Nov. 12 Dec. 23 Nov. 17 Dec. 29 Nov. 2 ight Games (0-1) Dec. 25 y Night Games (1-2) Dec. 23 Dec. 23 Dec. 22	PITTSBURGH (ABC) CLEVELAND (ABC) CLEVELAND (TNT) at Cincinnati (ESPN) OAKLAND (ESPN) at Pittsburgh (NBC) INDIANAPOLIS (NFLN) PITTSBURGH (NFLN) INDIANAPOLIS (NFLN) at Jacksonville (NFLN) at Jacksonville (NFLN) JACKSONVILLE (NFLN) at Pittsburgh (NBC/NFLN) JACKSONVILLE (FOX/NFLN) AT Jacksonville (NFLN) INDIANAPOLIS (FOX/NFLN) at Jacksonville (NFLN) at Jacksonville (NFLN) JACKSONVILLE (FOX/NFLN) at Jacksonville (NFLN) INDIANAPOLIS (FOX/NFLN) SAN FRANCISCO (NFLN) at Green Bay (Prime Video) DALLAS (Prime Video) at Pittsburgh (Prime Video) SAN DIEGO (NFLN) CLEVELAND (ESPN) at Oakland (ABC)	6-0 17-13 8-11 14-41 21-14 10-13 28-30 26-23 27-30 13-21 13-19 36-22 17-40 30-9 7-20 17-34 20-17 27-17 13-27 16-20	WWWLLLWWLLLWWLLLWWWLLLWWWLLLWWWWLLLWWWWLLLWWWW
2020 Thursda 1980 1981 1994 1997 1999 2009 2010 2012 2013 2014 2015 2016 2017 2018 2019 2020 2021 2022 2023 Friday N 2009 Saturday 1989 2001 2004	Night Games (1-0) Oct. 13 y Night Games (8-1) Dec. 4 Dec. 3 Oct. 13 Dec. 4 Dec. 9 Sept. 10 Dec. 9 Oct. 11 Nov. 14 Dec. 18 Nov. 19 Oct. 27 Nov. 16 Dec. 6 Sept. 19 Nov. 12 Dec. 23 Nov. 17 Dec. 29 Nov. 2 ight Games (0-1) Dec. 25 v Night Games (1-2) Dec. 23 Dec. 22 Dec. 25	BUFFALO (CBS) 2) PITTSBURGH (ABC) CLEVELAND (ABC) CLEVELAND (TNT) at Cincinnati (ESPN) OAKLAND (ESPN) at Pittsburgh (NBC) INDIANAPOLIS (NFLN) PITTSBURGH (NFLN) INDIANAPOLIS (NFLN) at Jacksonville (NFLN) at Jacksonville (NFLN) JACKSONVILLE (FOXNFLN) at Pittsburgh (NBC/NFLN) JACKSONVILLE (FOXNFLN) at Jacksonville (NFLN) INDIANAPOLIS (FOXNFLN) at Jacksonville (NFLN) SAN FRANCISCO (NFLN) at Green Bay (Prime Video) DALLAS (Prime Video) at Pittsburgh (Prime Video) SAN DIEGO (NFLN) CLEVELAND (ESPN) at Oakland (ABC) DENVER (ESPN)	6-0 17-13 8-11 14-41 21-14 10-13 28-30 26-23 27-30 13-21 13-19 36-22 17-40 30-9 7-20 17-34 20-17 27-17 13-27 16-20 17-42	WWWLLLWWLLLWWWLLLLWWWLLLLWWWLLLLWWWLLLL
2020 Thursda, 1980 1981 1994 1997 1999 2009 2010 2012 2013 2014 2015 2016 2017 2018 2019 2020 2021 2022 2023 Friday N 2009 Saturday, 1989 2001	Night Games (1-0) Oct. 13 y Night Games (8-1) Dec. 4 Dec. 3 Oct. 13 Dec. 4 Dec. 9 Sept. 10 Dec. 9 Oct. 11 Nov. 14 Dec. 18 Nov. 19 Oct. 27 Nov. 16 Dec. 6 Sept. 19 Nov. 12 Dec. 23 Nov. 17 Dec. 29 Nov. 2 ight Games (0-1) Dec. 25 y Night Games (1-2) Dec. 23 Dec. 23 Dec. 22	PITTSBURGH (ABC) CLEVELAND (ABC) CLEVELAND (TNT) at Cincinnati (ESPN) OAKLAND (ESPN) at Pittsburgh (NBC) INDIANAPOLIS (NFLN) PITTSBURGH (NFLN) INDIANAPOLIS (NFLN) at Jacksonville (NFLN) at Jacksonville (NFLN) JACKSONVILLE (NFLN) at Pittsburgh (NBC/NFLN) JACKSONVILLE (FOX/NFLN) AT Jacksonville (NFLN) INDIANAPOLIS (FOX/NFLN) at Jacksonville (NFLN) at Jacksonville (NFLN) JACKSONVILLE (FOX/NFLN) at Jacksonville (NFLN) INDIANAPOLIS (FOX/NFLN) SAN FRANCISCO (NFLN) at Green Bay (Prime Video) DALLAS (Prime Video) at Pittsburgh (Prime Video) SAN DIEGO (NFLN) CLEVELAND (ESPN) at Oakland (ABC)	6-0 17-13 8-11 14-41 21-14 10-13 28-30 26-23 27-30 13-21 13-19 36-22 17-40 30-9 7-20 17-34 20-17 27-17 13-27 16-20	WWWLLLWWLLLWWLLLWWWLLLWWWLLLWWWWLLLWWWWLLLWWWW
2020 Thursda 1980 1981 1994 1997 1999 2009 2010 2012 2013 2014 2015 2016 2017 2018 2019 2020 2021 2022 2023 Friday N 2009 Saturday 1989 2001 2004	Night Games (1-0) Oct. 13 y Night Games (8-1) Dec. 4 Dec. 3 Oct. 13 Dec. 4 Dec. 9 Sept. 10 Dec. 9 Oct. 11 Nov. 14 Dec. 18 Nov. 19 Oct. 27 Nov. 16 Dec. 6 Sept. 19 Nov. 12 Dec. 23 Nov. 17 Dec. 29 Nov. 2 ight Games (0-1) Dec. 25 v Night Games (1-2) Dec. 23 Dec. 22 Dec. 25	BUFFALO (CBS) 2) PITTSBURGH (ABC) CLEVELAND (ABC) CLEVELAND (TNT) at Cincinnati (ESPN) OAKLAND (ESPN) at Pittsburgh (NBC) INDIANAPOLIS (NFLN) PITTSBURGH (NFLN) INDIANAPOLIS (NFLN) at Jacksonville (NFLN) at Jacksonville (NFLN) JACKSONVILLE (FOXNFLN) at Pittsburgh (NBC/NFLN) JACKSONVILLE (FOXNFLN) at Jacksonville (NFLN) INDIANAPOLIS (FOXNFLN) at Jacksonville (NFLN) SAN FRANCISCO (NFLN) at Green Bay (Prime Video) DALLAS (Prime Video) at Pittsburgh (Prime Video) SAN DIEGO (NFLN) CLEVELAND (ESPN) at Oakland (ABC) DENVER (ESPN)	6-0 17-13 8-11 14-41 21-14 10-13 28-30 26-23 27-30 13-21 13-19 36-22 17-40 30-9 7-20 17-34 20-17 27-17 13-27 16-20 17-42	WWWLLLWWLLLWWWLLLWWWLLLWWWLLLWWWLLLWWWLLLWWWLLLWWWLLLWWWLLLWWWLLLWWWLLLWWWLLLWWWLLLWWWLLLWWWLLWWWLLLWWWLLWWWLLWWWLLWWWLLWWWLLWWWW

WASHINGTON (ESPN)

PITTSBURGH (ESPN)

PITTSBURGH (ESPN)

CLEVELAND (ESPN)

at Pittsburgh (TNT)

at Cincinnati (TNT)





W

L

L

W

W

W

41-17

34-37

9-20

34-14

30-7

28-24

1988

1988

1990

1990

1991

1991

Sunday Night Games (12-11)

Oct. 30

Dec. 4

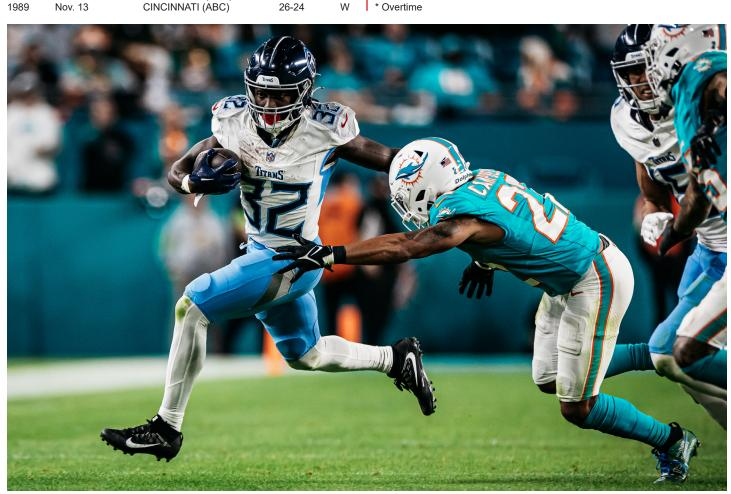
Sept. 16

Dec. 30

Sept. 8

Nov. 17

PRIMETIME RESULTS 1992 Dec. 13 GREEN BAY (ESPN) 14-16 1990 Nov. 26 **BUFFALO (ABC)** 27-24 W 27-3 W 1991 1992 Dec. 27 **BUFFALO (ESPN)** Sept. 16 KANSAS CITY (ABC) 17-7 W 1993 21-33 1991 6-13 Sept. 5 at New Orleans (TNT) L Dec. 2 PHILADELPHIA (ABC) L 24-7 1993 Nov. 28 PITTSBURGH (ESPN) 23-3 W 1992 Dec. 7 CHICAGO (ABC) W 1994 Jan. 2 N.Y. JETS (ESPN) 24-0 W 1993 Oct. 11 at Buffalo (ABC) 7-35 1995 Nov. 19 at Kansas City (ESPN) 13-20 1994 Oct. 3 at Pittsburgh (ABC) 14-30 L L 1996 Oct. 6 at Cincinnati (TNT) 30-27 W3 1994 Oct. 24 at Philadelphia (ABC) 6-21 L 1998 Nov. 8 at Tampa Bay (ESPN) 31-22 W 1994 Nov. 21 N.Y. GIANTS (ABC) 10-13 L 2000 JACKSONVILLE (ABC) 27-13 W 1999 Nov. 7 at Miami (ESPN) 0 - 17L Oct. 16 2000 Sept. 3 at Buffalo (ESPN) 13-16 2000 Oct. 30 at Washington (ABC) 27-21 W L 2001 Sept. 9 MIAMI (ESPN) 23-31 2000 Dec. 25 DALLAS (ABC) 31-0 W L 2003 Sept. 7 OAKLAND (ESPN) 25-20 W 2001 Oct. 29 at Pittsburgh (ABC) 7-34 L 2007 Dec. 30 at Indianapolis (NBC) 16-10 W 2001 Nov. 12 BALTIMORE (ABC) 10-16 L 24-7 INDIANAPOLIS (NBC) 9-31 W 2009 Oct. 11 L 2002 Dec. 16 **NEW ENGLAND (ABC)** Dec. 30 INDIANAPOLIS (NBC) 17-33 2003 at New York Jets (ABC) 17-24 2018 L Dec. 1 L 2020 Dec. 27 at Green Bay (NBC) 14-40 2004 Oct. 11 at Green Bay (ABC) 48-27 W 1 2021 Nov. 7 at L.A. Rams (NBC) 28-16 W 2004 Dec. 13 KANSAS CITY (ABC) 38-49 L 2022 at Kansas City (NBC) 17-20 2007 Sept. 24 at New Orleans (ESPN) 31-14 W Nov. 6 2007 Nov. 19 at Denver (ESPN) 20-34 L Monday Night Football (26-19) INDIANAPOLIS (ESPN) W 2008 Oct. 27 31-21 **CLEVELAND (ABC)** 10-21 1970 Dec. 7 2009 Nov. 23 at Houston (ESPN) 20-17 W 1972 Oct. 9 OAKLAND (ABC) 0-34 2010 Oct. 18 at Jacksonville (ESPN) 30-3 W N.Y. JETS (ESPN) 1975 Nov. 24 PITTSBURGH (ABC) 9-32 2012 14-10 W L Dec. 17 PITTSBURGH (ESPN) 1976 Nov. 1 at Baltimore (ABC) 14-38 L 2014 Nov. 17 24-27 L INDIANAPOLIS (ESPN) 1978 Oct. 23 at Pittsburgh (ABC) 24-17 W 2017 Oct. 16 36-22 W 1978 Nov. 20 MIAMI (ABC) 35-30 W 2018 Nov. 5 at Dallas (ESPN) 28-14 W 1979 Nov. 5 at Miami (ABC) 9-6 W 2018 Nov. 26 at Houston (ESPN) 17-34 L PITTSBURGH (ABC) 20-17 2020 Sept. 14 W 1979 Dec. 10 W at Denver (ESPN) 16-14



The Titans beat the Miami Dolphins on Monday Night Football on Dec. 11, 2023. Rookie Tyjae Spears totaled 118 scrimmage yards.



1980

1980

1981

1982

1988

Sept. 15

Nov. 10

Oct. 26

Dec. 13

Nov. 7

at Cleveland (ABC)

at Pittsburgh (ABC)

CLEVELAND (ABC)

DALLAS (ABC)

NEW ENGLAND (ABC)

16-7

38-34

13-26

24-17

7-37

W

W

L

L

W

2021

2022

2023

2024

Oct. 18

Sept. 19

Dec. 11

Sept. 30

BUFFALO (ESPN)

at Buffalo (ESPN)

at Miami (ESPN)

at Miami (ESPN)

34-31

7-41

28-27

31-12

W

L

W

W



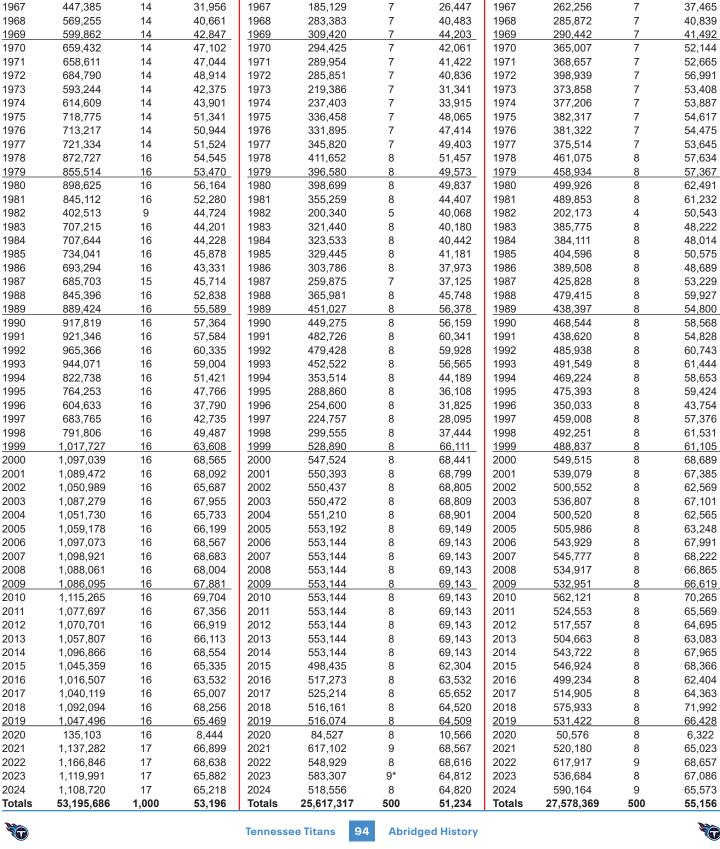
ALL-TIME OFFENSIVE YARDS AND RANKINGS

	ALL I		CINSIVE IA			
	Total	First	Rush	Net Pass	Total	Total
Year	Plays	Downs	Yards (Rank)	Yards (Rank)	Yards (Rank)	Points
1960	930	262	1,565 (3)	3,371 (1)	4,936 (1)	379
1961	964	293	1,896 (2)	4,392 (1)	6,288 (1)	513
1962	943	266	1,742 (4)	3,229 (2)	4,971 (2)	387
1963	870	254	1,210 (7)	3,222 (1)	4,432 (4)	302
1964	942	284	1,347 (7)	3,527 (2)	4,874 (4)	310
1965	905	227	1,178 (7)	2,813 (2)	3,991 (5)	298
1966	926	246	1,515 (5)	2,897 (4)	4,412 (7)	335
1967	828	207	2,122 (1)	1,381 (9)	3,503 (8)	258
1968	905	240	1,804 (4)	2,548 (4)	4,352 (5)	303
1969	965	256	1,706 (5)	2,825 (2)	4,531 (4)	278
1970	922	232	1,556 (19)	2,506 (7)	4,062 (10)	217
1971	815	201	1,106 (26)	2,409 (6)	3,515 (22)	251
1972	817	183	1,518 (23)	1,673 (23)	3,191 (26)	164
1973	840	193	1,388 (26)	1,919 (16)	3,307 (24)	199
1974	817	200	1,361 (26)	1,977 (20)	3,338 (24)	236
1975	900	234	2,068 (12)	1,869 (23)	3,937 (19)	293
1976	878	199	1,498 (27)	2,072 (15)	3,570 (24)	222
1977	879	228	1,989 (14)	1,875 (17)	3,864 (18)	299
1978	993	276	2,476 (6)	2,338 (18)	4,814 (16)	283
1979	1,034	268	2,571 (4)	2,256 (25)	4,827 (22)	362
1980	1,063	329	2,635 (2)	3,007 (17)	5,642 (4)	295
1981	947	241	1,734 (23)	2,777 (23)	4,511 (27)	281
1982	551	138	799 (26)	1,574 (19)	2,373 (28)	136
1983	1,033	295	1,998 (18)	2,902 (23)	4,900 (24)	288
1984	969	284	1,656 (23)	3,228 (17)	4,884 (23)	240
1985	998	270	1,570 (25)	3,082 (19)	4,652 (24)	284
1986	1,089	299	1,700 (19)	3,449 (13)	5,149 (16)	274
1987	998	294	1,923 (14)	3,300 (7)	5,223 (8)	345
1988	1,010	308	2,249 (4t)	2,956 (22)	5,205 (14)	424
1989	1,028	327	1,928 (12)	3,499 (10)	5,427 (9)	365
1990	1,006	376	1,417 (24)	4,805 (1)	6,222 (1)	405
1991	1,022	353	1,366 (23)	4,621 (1)	5,987 (2)	386
1992	958	339	1,626 (18)	4,029 (1)	5,655 (3)	352
1993	1,066	330	1,792 (12)	3,866 (3)	5,658 (3)	368
1994	1,036	278	1,682 (12)	2,799 (25)	4,481 (26)	226
1995	1,046	295	1,664 (18)	3,241 (19)	4,905 (23)	348
1996	972	287	1,950 (6)	3,098 (21)	5,048 (18)	345
1997	993	288	2,414 (3)	2,505 (29)	4,919 (18)	333
1998 1999	1,016 1,011	308 294	1,970 (9) 1,811 (13)	3,291 (15) 3,479 (13t)	5,261 (9) 5,290 (13)	330 392
2000	1,036	299	2,084 (7)	3,266 (16)	5,350 (14)	346
2001	1,026	288	1,794 (12)	3,558 (8t)	5,352 (8)	336
2002	1,032	312	1,952 (11)	3,320 (20)	5,272 (17)	367
2003	1,013	310	1,623 (26)	3,878 (5)	5,501 (8)	435
2004	1,053	308	1,871 (14)	3,616 (10)	5,487 (11)	344
2005	1,022	279	1,525 (23)	3,597 (9)	5,122 (17)	299
2006	945	261	2,214 (5)	2,596 (30)	4,810 (27)	324
2007	1,037	306	2,109 (5)	2,878 (27)	4,987 (21)	301
2008	973	268	2,199 (7)	2,819 (27)	5,018 (21)	375
2009	990	288	2,592 (2)	3,031 (23)	5,623 (12)	354
2010	907	252	1,727 (17)	3,107 (25)	4,834 (27)	356
2011	984	281	1,438 (31)	3,923 (12)	5,361 (17)	325
2012	957	260	1,687 (21)	3,323 (22)	5,010 (26)	330
2013	1,032	311	1,894 (14)	3,496 (21)	5,390 (22)	362
2014	919	258	1,447 (26)	3,412 (22)	4,859 (29)	254
2015	976	298	1,485 (25)	3,503 (25t)	4,988 (30)	299
2016 2017	1,008 974	322 290	2,187 (3)	3,541 (25)	5,728 (11) 5,024 (23)	381 334
2017	974	290 289	1,833 (15) 2,023 (7)	3,191 (23) 2,975 (29)	5,024 (23) 4,998 (25)	310
2019	936	317	2,023 (7)	3,582 (21)	5,805 (12)	402
2020	1,031	381	2,690 (2)	3,653 (23)	6,343 (2t)	491
2020	1,133	362	2,404 (5)	3,418 (24)	5,822 (17)	419
2022	992	277	2,131 (13)	2,914 (30)	5,045 (30)	298
2023	1,002	298	1,846 (17)	3,067 (29)	4,913 (28)	305
2024	1,032	309	1,855 (19t)	3,317 (26)	5,172 (26)	311
	*		. \ ' - /		. \ \ -1	

ALL-TIME DEFENSIVE YARDS AND RANKINGS

Year	Total Plays	First	Rush	Net Pass	Total Yards (Rank)	Total
1960	995	Downs 282	Yards (Rank) 1,027 (2)	Yards (Rank) 3,874 (8)	4,901 (6)	Points 285
1961	899	235	1,634 (6)	2,391 (2)	4,025 (2)	242
1962	880	217	1,569 (3)	2,561 (2)	4,130 (2)	270
1963	873	256	1,710 (7)	2,606 (3)	4,316 (6)	372
1964	896	267	1,961 (7)	3,280 (6)	5,241 (8)	355
1965	946	271	2,683 (8)	2,470 (2)	5,153 (8)	429
1966	881	244	1,833 (7)	3,162 (8)	4,995 (9)	396
1967	910	233	1,637 (7)	2,418 (3)	4,055 (4)	199
1968	854	198	1,704 (4)	1,671 (1)	3,375 (1)	248
1969	833	183	1,556 (5)	2,217 (2)	3,773 (2)	279
1970	840	227	1,793 (17)	2,605 (24)	4,398 (25)	352
1971	880	237	1,723 (11)	2,072 (10)	3,795 (9)	330
1972	894	263	2,591 (25)	2,143 (11)	4,734 (23)	380
1973	929	274	2,410 (23)	2,237 (20)	4,647 (24)	447
1974	919	268	2,050 (19)	2,375 (20)	4,425 (22)	282
1975	952	264	1,680 (3)	2,457 (17)	4,137 (11)	226
1976	935	226	2,072 (16)	1,915 (8)	3,987 (10)	273
1977	933	247	1,815 (10)	2,142 (20)	3,957 (14)	230
1978	1,021	292	2,072 (9)	2,842 (24)	4,914 (17t)	298
1979	1,038	304	2,225 (17)	2,765 (14)	4,990 (13)	331
1980	932	259	1,811 (8)	2,801 (4)	4,612 (5)	251
1981	1,084	325	2,411 (24)	3,315 (17)	5,726 (24)	355
1982	613	187	1,225 (23)	2,213 (25)	3,438 (28)	245
1983	1,031	332	2,787 (28)	2,845 (4)	5,632 (22)	460
1984	1,075	345	2,789 (28)	3,179 (11)	5,968 (27)	437
1985	1,091	356	2,814 (28)	3,341 (18)	6,155 (27)	412
1986	1,054	285	2,035 (20)	2,999 (8)	5,034 (13)	329
1987	976	287	1,848 (17)	3,145 (17)	4,993 (17)	349
1988	985 940	304 314	1,592 (4)	3,266 (13)	4,858 (8)	365
<u>1989</u> 1990	890	279	1,669 (9) 1,575 (8)	3,542 (17) 3,060 (14)	5,211 (13)	412 307
1990	984	280	1,575 (8)	3,208 (14)	4,635 (11) 4,748 (9)	251
1992	907	254	1,634 (9)	2,577 (3)	4,211 (3)	258
1993	1,003	289	1,273 (1)	3,601 (23)	4,874 (14)	238
1994	971	275	2,120 (28)	2,795 (2)	4,915 (9)	352
1995	983	267	1,526 (8)	3,125 (3)	4,651 (5)	324
1996	956	271	1,385 (2)	3,225 (13)	4,610 (6)	319
1997	992	292	1,573 (4)	3,658 (27)	5,231 (22)	310
1998	955	279	1,610 (9t)	3,511 (20)	5,121 (16)	320
1999	994	300	1,550 (10)	3,695 (25)	5,245 (17)	324
2000	908	215	1,390 (3)	2,423 (1)	3,813 (1)	191
2001	996	300	1,431 (5)	4,084 (31)	5,515 (25)	388
2002	974	297	1,424 (2)	3,540 (25)	4,964 (10)	324
2003	926	275	1,295 (1)	3,606 (30)	4,901 (12)	324
2004	977	318	1,917 (18)	3,807 (26)	5,724 (27)	439
2005	960	294	1,894 (22)	3,216 (17)	5,110 (19)	421
2006	1,062	329	2,313 (30)	3,602 (27)	5,915 (32)	400
2007	978	268	1,478 (5)	3,187 (10)	4,665 (5)	297
2008	1,022	276	1,502 (6)	3,196 (9)	4,698 (7)	234
2009	1,038	323	1,711 (10t)	4,139 (31)	5,850 (28)	402
2010	1,139	356	1,851 (20)	4,032 (29)	5,883 (26)	339
2011	1,080	324	2,053 (24)	3,629 (14)	5,682 (T-18)	317
2012	1,086	358	2,035 (24)	3,964 (26)	5,999 (27)	471
2013	1,027	329	1,795 (20)	3,612 (11)	5,407 (14)	381
2014	1,099	357	2,195 (31)	3,773 (15)	5,968 (27)	438
2015	1,003	317	1,797 (18)	3,678 (7)	5,475 (12)	423
2016	1,031	324	1,413 (2)	4,307 (30)	5,720 (20)	378
2017	1,046	323	1,420 (4)	3,828 (25)	5,248 (13)	356 303
2018 2019	1,001 1,056	298 335	1,863 (18)	3,471 (6)	5,334 (8) 5,752 (21)	303 331
2019	1,056	391	1,672 (12) 1,933 (19)	4,080 (24)	5,752 (21) 6,372 (28)	331 439
2020	1,076	331	1,438 (2)	4,439 (29) 4,169 (25)	5,607 (12)	459 354
2021	1,039	339	1,307 (1)	4,169 (25) 4,671 (32)	5,978 (23)	354 359
2022	1,100	334	1,831 (13)	3,866 (18)	5,697 (18)	367
2023	1,090	314	2,277 (26)	3,014 (2)	5,291 (2)	460
2027	1,000	017	2,211 (20)	0,017 (2)	0,201 (2)	700

ALL-TIME REGULAR SEASON ATTENDANCE TOTALS YEARLY TOTALS **HOME TOTALS AWAY TOTALS** Attendance Games Year Attendance Games Average Attendance Games **Average** Year Average 272,940 14 19,496 1960 140,136 7 20,019 1960 132,804 7 18,972 316,379 14 22,599 1961 195,024 7 27,861 1961 121,355 7 17,336 7 14 200,285 7 28,612 94,823 295,108 21,079 1962 1962 13,546 14 7 24,088 1963 163,372 7 23,339 1963 173,863 24,838 337,235 327,284 14 23,377 1964 141,777 7 20,254 1964 185,507 7 26,501 34,408 14 1965 240,857 7 1965 209,392 7 450,249 32,161 29,913 411,555 14 29,397 1966 177,896 7 25,414 1966 233,659 7 33,380 447,385 14 31,956 1967 185,129 7 26,447 1967 262,256 7 37,465 7 569,255 14 40,661 1968 283,383 40,483 1968 285,872 7 40,839 599,862 14 42,847 1969 309,420 7 44,203 1969 290,442 41,492 659,432 14 47,102 1970 294,425 7 42,061 1970 365,007 7 52,144 658,611 14 47,044 1971 289,954 7 41,422 1971 368,657 7 52,665 7 7 684,790 14 48,914 1972 285,851 40,836 1972 398,939 56,991 7 373,858 7 14 42,375 1973 219,386 31,341 1973 53,408 593.244 7 7 14 43,901 237,403 1974 53,887 614,609 1974 33,915 377,206 14 51,341 1975 336,458 7 48,065 1975 382,317 7 54,617 718,775 713.217 14 50.944 1976 331.895 7 47.414 1976 381,322 7 54.475 721.334 14 51.524 1977 345.820 7 49.403 1977 375.514 7 53.645 8 8 872,727 16 54,545 1978 411,652 51,457 1978 461,075 57,634 855,514 16 53,470 1979 396,580 8 49,573 1979 458,934 8 57,367 898,625 16 56,164 1980 398,699 8 49,837 1980 499,926 8 62,491 845,112 16 52,280 1981 355,259 8 44,407 1981 489,853 8 61,232 5 402,513 9 44,724 1982 200,340 40,068 1982 202,173 4 50,543 16 44,201 8 8 707,215 1983 321,440 40,180 1983 385,775 48,222 48,014 323,533 R 40,442 8 707,644 16 44,228 1984 1984 384,111 734,041 8 404,596 8 16 45,878 1985 329,445 41,181 1985 50,575 693.294 16 1986 303,786 8 37,973 1986 389.508 8 48.689 43,331 685,703 15 45,714 1987 259.875 7 37,125 1987 425,828 8 53,229 8 8 845,396 16 52,838 1988 365,981 45,748 1988 479,415 59,927 55,589 1989 438,397 8 889,424 16 1989 451,027 8 56,378 54,800 16 57,364 1990 449,275 8 56,159 1990 468,544 8 58,568 917,819 921,346 16 57,584 1991 482,726 8 60,341 1991 438,620 8 54,828 965,366 16 60,335 1992 479,428 8 59,928 1992 485,938 8 60,743 944,071 16 59,004 1993 452,522 8 56,565 1993 491,549 8 61,444 16 51,421 1994 8 44,189 1994 8 58,653 822,738 353,514 469,224 16 47,766 1995 288,860 8 36,108 1995 475,393 8 764.253 59.424 37,790 8 8 43,754 604,633 16 1996 254,600 31,825 1996 350,033 683,765 16 42,735 1997 224,757 8 28,095 1997 459,008 8 57,376 791,806 16 49,487 1998 299,555 8 37,444 1998 492,251 8 61,531 1,017,727 16 63,608 1999 528,890 8 66,111 1999 488,837 8 61,105 1,097,039 16 68,565 2000 547,524 8 68,441 2000 549,515 8 68,689 1,089,472 16 68,092 2001 550,393 8 68,799 2001 539,079 8 67,385 16 8 8 1,050,989 65,687 2002 550,437 68,805 2002 500,552 62,569 16 2003 550,472 8 68,809 2003 8 67,101 1,087,279 67,955 536,807 8 16 2004 8 2004 1,051,730 65,733 551,210 68,901 500,520 62,565 8 69,149 8 16 2005 553,192 2005 505,986 63,248 1,059,178 66,199 16 2006 8 69.143 2006 8 67,991 1,097,073 68,567 553,144 543,929 1,098,921 16 68.683 2007 553.144 8 69.143 2007 545.777 8 68.222 1,088,061 16 68,004 2008 553,144 8 69,143 2008 534,917 8 66,865





Year

1960

1961

1962

1963

1964

1965

1966