

ASCENSION SAINT THOMAS SPORTS PARK

460 Great Circle Rd. Nashville, TN 37228 615-565-4000 (same for training camp)



TRAINING CAMP

Ascension Saint Thomas Sports Park

NISSAN STADIUM/TICKET OPERATIONS

One Titans Way Nashville, TN 37213 615-565-4200 (Ticket Dept.)

615-565-4300 (Nissan Stadium Administration)

Capacity: 69,143

Online: NissanStadium.com, TennesseeTitans.com/tickets

TITANS FOOTBALL COMMUNICATIONS

615-565-4100

Robbie Bohren Vice President, Football Communications

Jim Wyatt Senior Writer/Editor
Dwight Spradlin Director of Media Relations
Jared Puffer Media Relations Manager
Kim Smith Media Relations Coordinator
Micah Banks Media Relations Seasonal Assistant

TITANS' OFFICIAL WEBSITE

www.TennesseeTitans.com

MOBILE APP

apps.yinzcam.com/nfl/ten

SOCIAL MEDIA

Facebook: @titans Instagram: @titans TikTok: @titans Twitter: @titans YouTube: /titans

ONLINE MEDIA RESOURCES

www.TennesseeTitans.com/media www.TennesseeTitans.com/mediaguide

TITANS COLORS

Titans Blue (Pantone 279), Titans Navy (289), Titans Red (186), Titans Silver (877 metallic), White, DK Steel Grey (425), Wolf Grey (429)

DIVISION/CONFERENCE/LEAGUE TITLES

- Two AFL Championships (1960, 1961)
- One AFC Championship (1999)
- Four AFL Eastern Division Championships (1960, 1961, 1962, 1967)
- Four AFC South Division Championships (2002, 2008, 2020, 2021)
- Three AFC Central Division Championships (1991, 1993, 2000)
- Four AFL Championship Game Appearances (1960, 1961, 1962, 1967)
- Five AFC Championship Game Appearances (1978, 1979, 1999, 2002, 2019)
- One Super Bowl Appearance (XXXIV)
- 25 Playoff Appearances (1960, 1961, 1962, 1967, 1969, 1978, 1979, 1980, 1987, 1988, 1989, 1990, 1991, 1992, 1993, 1999, 2000, 2002, 2003, 2007, 2008, 2017, 2019, 2020, 2021)

TITANS/OILERS ALL-TIME RECORD

Regular Season:	463-480-6
Home:	265-208-2
Road:	198-272-4
As Titans:	196-173-0
As Oilers:	267-307-6
Postseason:	17-23
Home:	6-7
Road:	11-15
Super Bowl (XXXIV):	0-1

2022 TITANS SCHEDULE

PRESEASON

Day	Date	Opponent	NICKOII	1 V	
Thu	8/11	at Baltimore	6:30 p.m.	WKRN	
Sat	8/20	TAMPA BAY	6 p.m.	WKRN	
Sat	8/27	ARIZONA	6 p.m.	WKRN	

REGULAR SEASON

		REGULAR SEAS	UN	
Day	Date	Opponent	Kickoff	TV
Sun	9/11	N.Y. GIANTS	3:25 p.m.	FOX
Mon	9/19	at Buffalo	6:15 p.m.	ESPN
Sun	9/25	LAS VEGAS	Noon	FOX
Sun	10/2	at Indianapolis	Noon	FOX
Sun	10/9	at Washington	Noon*	CBS
Sun	10/16	BYE		
Sun	10/23	INDIANAPOLIS	Noon*	CBS
Sun	10/30	at Houston	3:05 p.m.*	CBS
Sun	11/6	at Kansas City	7:20 p.m.*	NBC
Sun	11/13	DENVER	Noon*	CBS
Thu	11/17	at Green Bay	7:15 p.m.	Prime Video
Sun	11/27	CINCINNATI	Noon*	CBS
Sun	12/4	at Philadelphia	Noon*	FOX
Sun	12/11	JACKSONVILLE	Noon*	CBS
Sun	12/18	at L.A. Chargers	3:25 p.m.*	CBS
Sat	12/24	HOUSTON	Noon*	CBS
Thu	12/29	DALLAS	7:15 p.m.	Prime Video
Sat-Sun	1/7-1/8	at Jacksonville	TBD	TBD

All kickoff times Central

* Time, TV subject to change

FRANCHISE TIMELINE

1960–1996 Houston Oilers

1997 Team Relocates from Houston to Nashville
 1997 Tennessee Oilers (Liberty Bowl, Memphis)
 1998 Tennessee Oilers (Vanderbilt Stadium, Nashville)
 1999-Present Tennessee Titans (Nissan Stadium, Nashville)

FRANCHISE CAREER RECORD HOLDERS

Rushing Yards	Eddie George (1996–2003)	10,009
Passing Yards	Warren Moon (1984-1993)	33,685
Receiving Yards	Ernest Givins (1986–1994)	7,935
Receptions	Ernest Givins (1986–1994)	542
Interceptions	Jim Norton (1960-1968)	45
Sacks	Elvin Bethea (1968–1983)	105
Field Goals	Al Del Greco (1991–2000)	246
Points	Al Del Greco (1991–2000)	1,060
Touchdowns	Eddie George (1996–2003)	74
Wins (Coach)	Jeff Fisher (1994–2010)	147
Wins (QB)	Steve McNair (1995–2005)	81

FRANCHISE SEASON RECORD HOLDERS

Rushing Yards	Derrick Henry (2020)	2,027
Passing Yards	Warren Moon (1991)	4,690
Receiving Yards	Charlie Hennigan (1961)	1,746
Receptions	Charlie Hennigan (1964)	101
Interceptions	Fred Glick (1963)	12
	Mike Reinfeldt (1979)	12
Sacks	Elvin Bethea (1973)	17
Field Goals	Al Del Greco (1998)	36
Points	Ryan Succop (2017)	136
	Al Del Greco (1998)	136
Touchdowns	Earl Campbell (1979)	19

MEDIA GUIDE TABLE OF CONTENTS

TEAM INCORMATION (C.C.)	Damiel Henry	Come by Come Toom State 200 200
TEAM INFORMATION (2-6)	Derrick Henry	Game-by-Game Team Stats 262-263
Fingertip Information 2	Dontrell Hilliard	Postseason Game-by-Game Team Stats . 264
Table of Contents	Cody Hollister	Game-by-Game Starters 265
Staff Directory4-6	Amani Hooker	Game-by-Game Leaders 266
otali bileotory	Austin Hooper	Game-by-Game Individual Stats 266-288
	Tommy Hudson	Field Goals and Scoring
TITANS EXECUTIVES (7-14)	Chris Jackson	Game Summaries
Amy Adams Strunk8		Game Summanes 293-310
Burke Nihill 9	Theo Jackson	
	Ben Jones	RECORDS (311-354)
Jon Robinson	Jamarco Jones	All-Pro and Pro Bowl Leaders 312
Gil Beverly	Joe Jones	League Season Leaders
Adolpho Birch III	Naquan Jones	•
Ryan Cowden12	Joshua Kalu	Leaders by Category
Vin Marino		Year-by-Year Leaders
Shannon Myers	Brett Kern	Individual Records
Adam Nuse14	Mason Kinsey152	Team Records
	Harold Landry III	Two-Point Conversions
Dan Werly14	Justin Lawler	
	Corey Levin	Shutouts
COACHING STAFF (15-39)		Game-Winning Field Goals 344
	Taylor Lewan	All-Time Return Touchdowns 345-346
Mike Vrabel	David Long Jr	Top Performances
Shane Bowen	Greg Mabin	100-Yard Rushing Games 346-348
Todd Downing	Josh Malone	300-Yard Passing Games
Craig Aukerman 20	Roger McCreary 173-174	
Brian Bell	Racey McMath	100-Yard Receiving Games 349-351
Chase Blackburn	· · · · · · · · · · · · · · · · · · ·	Career 100- and 300-Yard Games 352
	Elijah Molden	Top Performances by Teammates 353
Scott Booker22	A.J. Moore Jr	Largest Win/Loss Margins 354
Kylan Butler 23	Briley Moore	g
Keith Carter	Daniel Munyer	
Ryan Crow	Larrell Murchison	HISTORY (355-536)
Tony Dews		Year-by-Year Stats, 1960-2021 356-417
	Chig Okonkwo	Preseason
Erik Frazier	Nicholas Petit-Frere	All-Time Summary 418
Jason Houghtaling 26-27	Kyle Philips189-190	
Tim Kelly27-28	Dillon Radunz	Year-by-Year Results 418-420
Bobby King	Monty Rice	Titans vs. the NFL
Zak Kuhr	Jordan Roos	Summary
Clinton McMillan		Team-by-Team Results
	Jeffery Simmons	Titans and the NFL Draft 429-443
Anthony Midget	Buster Skrine	All-Time First-Rounders 429
Rob Moore	Kevin Strong	
Pat O'Hara	Geoff Swaim	All-Time Selections 430-442
Frank Piraino	Ryan Tannehill	Picks by University 443
Tyler Rouse	Teair Tart218-219	Trade History, 1997-2022 444-450
Jim Schwartz	DeMarcus Walker	Free Agency History 451-453
		All-Time Coaches Roster 454
Luke Steckel	Rashad Weaver	Head Coaches Summary
John Streicher	Nick Westbrook-Ikhine	•
Mike Sullivan	Jordan Wilkins	All-Time Player Roster
Terrell Williams	Chris Williamson	All-Time Jersey Numbers 466-473
	Malik Willis	Practice Squad Players 474-476
VETERANO O DRAFT BIOMO (40 040)	Robert Woods	NFL Europa Players 477
VETERANS & DRAFT PICKS (40-240)		Starting Quarterback Summary 477
Rosters	Logan Woodside	Year-by-Year Starting Quarterbacks 478-483
Alphabetical 41-42		T
Numerical	ROOKIE FREE AGENTS (241-250)	Honors
Pronunciation Guide		All-Pro Selections 484-487
	David Anenih	Pro Bowl Selections 488-489
Positional	Tre Avery	Miscellaneous Honors 489-492
How They Were Built 47	Julius Chestnut243	Titans/Oilers Hall of Fame 492
Ola Adeniyi	Haskell Garrett	Pro Football Hall of Famers
Denico Autry	Kenneth George Jr 244	
Aaron Brewer	Jack Gibbens	Retired Jersey Numbers504
Randy Bullock	Michael Griffin II	Oilers Logo History505
		Stadium History 506
Treylon Burks	Hayden Howerton	Historical Highlights 507-524
Kevin Byard	Brandon Lewis 246	Win/Loss Records
Chance Campbell 70-71	Jalen McKenzie 246	
Trenton Cannon	Xavier Newman	Home/Away Records
Shyheim Carter74	Thomas Odukoya	Month-by-Month Records 526
Tory Carter	-	Situational Win-Loss Records 527
	Sam Okuayinonu	Primetime Results 528-529
Rodney Clemons	Jayden Peevy248	Overtime History530-532
Dylan Cole	Reggie Roberson Jr248	Hottest/Coldest Games
Morgan Cox 81-82	Andrew Rupcich 249	All-Time Offensive Yards/Rankings 533
Zach Cunningham 83-86	Caleb Shudak	· ·
Nate Davis		All-Time Defensive Yards/Rankings 534
	Ryan Stonehouse 250	
	Ryan Stonehouse	Attendance
Christian DiLauro	Ryan Stonehouse	Attendance
Bud Dupree	Tre Swilling	
Bud Dupree 90-93 Caleb Farley 94-95	Tre Swilling	PLAYOFF HISTORY (537-574)
Bud Dupree	Tre Swilling	PLAYOFF HISTORY (537-574) Franchise Playoff Game History538
Bud Dupree 90-93 Caleb Farley 94-95 Dez Fitzpatrick 96-97	2021 REVIEW (251-310) 2021-22 Transactions	PLAYOFF HISTORY (537-574)
Bud Dupree 90-93 Caleb Farley 94-95 Dez Fitzpatrick 96-97 Kristian Fulton 98-99	Z021 REVIEW (251-310) 2021-22 Transactions 252-255 Participation Chart 256-257	PLAYOFF HISTORY (537-574) Franchise Playoff Game History538
Bud Dupree 90-93 Caleb Farley 94-95 Dez Fitzpatrick 96-97 Kristian Fulton 98-99 Carson Green 100	2021 REVIEW (251-310) 2021-22 Transactions 252-255 Participation Chart 256-257 Regular Season Stats 258	PLAYOFF HISTORY (537-574) Franchise Playoff Game History
Bud Dupree 90-93 Caleb Farley 94-95 Dez Fitzpatrick 96-97 Kristian Fulton 98-99 Carson Green 100 Juwan Green 101	Z021 REVIEW (251-310) 2021-22 Transactions 252-255 Participation Chart 256-257	PLAYOFF HISTORY (537-574) Franchise Playoff Game History. 538 All-Time Playoff Leaders. 539 Individual Records 540-545 Team Records 545-550
Bud Dupree 90-93 Caleb Farley 94-95 Dez Fitzpatrick 96-97 Kristian Fulton 98-99 Carson Green 100 Juwan Green 101 Da'Shawn Hand 102-103	Z021 REVIEW (251-310) 2021-22 Transactions 252-255 Participation Chart 256-257 Regular Season Stats 258 Regular Season Defensive Stats 259	PLAYOFF HISTORY (537-574) Franchise Playoff Game History 538 All-Time Playoff Leaders 539 Individual Records 540-545 Team Records 545-550 Big Days/Playoffs 550
Bud Dupree 90-93 Caleb Farley 94-95 Dez Fitzpatrick 96-97 Kristian Fulton 98-99 Carson Green 100 Juwan Green 101	2021 REVIEW (251-310) 2021-22 Transactions 252-255 Participation Chart 256-257 Regular Season Stats 258	PLAYOFF HISTORY (537-574) Franchise Playoff Game History

TITANS STAFF DIRECTORY

OWNERSHIP

Amy Adams Strunk Chairman, Board of Directors

Kenneth S. Adams, IV . . Board of Directors

Barclay Adams Susan Lewis

GENERAL MANAGER

Jon Robinson Executive Vice President/General Manager

HEAD COACH

Mike Vrabel Head Coach

EXECUTIVE LEADERSHIP

Burke Nihill President & CEO

Gil Beverly Senior Vice President, Chief Marketing &

Revenue Officer

Adolpho Birch III Senior Vice President, Business Affairs & Chief

Legal Officer

Surf Melendez Vice President & Executive Creative Director
Shannon Myers Senior Vice President & Chief Financial Officer
Adam Nuse Senior Vice President, Business Operations
Dan Werly Senior Vice President, General Counsel & Chief

of Staff

COACHING

Craig Aukerman..... Special Teams

Brian Bell..... Sports Performance Coordinator

Chase Blackburn Assistant Special Teams

Scott Booker Safeties

Shane Bowen Defensive Coordinator
Kylan Butler Offensive Assistant
Keith Carter Offensive Line
Ryan Crow Outside Linebackers
Tony Dews Running Backs
Todd Downing Offensive Coordinator
Erik Frazier Offensive Skill Assistant
Jason Houghtaling Offensive Line Assistant
Tim Kelly Passing Game Coordinator

Bobby King Inside Linebackers

Zak Kuhr Inside Linebackers Assistant

Clinton McMillan Defensive Assistant

Frank Piraino Sports Performance Director
Tyler Rouse Sports Performance Assistant
Jim Schwartz Senior Defensive Assistant

Luke Steckel Tight Ends

John Streicher Football Development Coordinator

Mike Sullivan Assistant Offensive Line

Terrell Williams Defensive Line

FOOTBALL ADMINISTRATION

Max Curtis Coordinator, Football Administration & Executive Assistant to EVP/General Manager

Vin Marino Vice President, Football Administration

FOOTBALL COMMUNICATIONS

Robbie Bohren. Vice President, Football Communications

Jim Wyatt...... Senior Writer & Editor

Dwight Spradlin.... Director, Media Relations

Jared Puffer.... Manager, Media Relations

Kim Smith.... Coordinator, Media Relations

Micah Banks Seasonal Media Relations Assistant

PLAYER PERSONNEL

Ryan Cowden Vice President, Player Personnel Monti Ossenfort Director, Player Personnel

Brian Gardner Director, Pro Scouting

Jon Salge. Director, College Scouting

Kevin Turks Assistant Director, Pro Scouting

Adam Bondi Lead Developer, Football Technology

Matt lammarino Assistant Developer, Analytical Football Research

Jay Thomas..... Personnel Analyst

Casey Callahan . Area Scout
Patrick Callaway . Area Scout
TJ Earley . Area Scout
Tom Roth . Area Scout
Wes Slay . Area Scout
Matt Miller . College Scout
Mike Boni . National Scout
Dale Thompson . National Scout
Blaise Taylor . Pro Scout

Brandon Taylor Pro Scout

Corey Cooper Scouting Assistant
Mical Johnson Scouting Assistant
Aaron Sanders Scouting Assistant

PLAYER ENGAGEMENT

Chic Ejiasi Director, Player Engagement

James Mitchell..... Coordinator, Organizational Life Enrichment &

Team Chaplain

EQUIPMENT

Joey Barranco Head Equipment Manager Jerome Kline Equipment Assistant Paul Noska Equipment Manager

Matt Thompson Equipment Assistant

FOOTBALL TECHNOLOGY

Anthony Pastrana Vice President, Football Technology

Craig Patterson Assistant Director, Video

Ben Lawson..... Video Assistant

TEAM OPERATIONS

Brent Akers Vice President, Team Operations

Chris Matusek Director, Football Facilities & Team Operations

Nick Hardesty Team Operations Assistant Luke Morrow Team Operations Assistant David Maynor Maintenance Technician

TITANS STAFF DIRECTORY

MEDICAL STAFF

Todd Toriscelli Vice President, Sports Medicine Matt Gregg. Associate Head Athletic Trainer Salvador Lopez Director, Sports Rehabilitation

Mike Micca. Assistant Athletic Trainer & Physical Therapist

Cam Baker...... Assistant Athletic Trainer
Jon Takahashi..... Assistant Athletic Trainer
Clay Taylor...... Assistant Athletic Trainer
Lauren Silvio...... Nutrition Coordinator
Dr. Thomas Byrd..... Team Physician
Dr. Daniel Lamar.... Team Physician
Dr. Damon Petty.... Team Physician
Dr. John Williams... Team Physician
Dr. John Zvijac..... Team Physician

BROADCASTING

Mike Keith Vice President, Broadcasting

Amie Wells Associate Director, Broadcasting

Jeanette Morley Coordinator, Broadcast Production

Jack Mummert Coordinator, Broadcast Production

BUSINESS INTELLIGENCE & ANALYTICS

Alex Knodel Senior Director, Business Intelligence Tommy Francis Director, Business Intelligence

Catie Hopkins Senior Manager, Paid Media

Casey Dant Data Analyst

Cody King Business Insights Analyst
Sara DeVene Coordinator, CRM
Alyssa Gallegos Coordinator, Paid Media

COMMUNITY IMPACT

Ralph Ockenfels Vice President, Business Development Tina Tuggle Vice President, Community Impact

Johari Matthews Programs Director

Jackie Goodwin Manager, Community Impact & Gameday

Entertainment

Susanna Adams Coordinator, Community Impact

Justin Sullivan Mascot Coordinator

Jeremy Schutte Assistant, Community Impact

T-Rac Mascot

CORPORATE PARTNERSHIPS

Gary Treangen. Vice President, Head of Corporate Partnerships

& Activation

 ${\bf Brad\ McClanahan\ .}\ .\ .\ .\ .\ {\bf Senior\ Director,\ Corporate\ Partnerships}$

Tate Kelly.......... Director, Corporate Partnerships
Patrick Scully....... Director, Corporate Partnerships
McKenzie Benoit...... Manager, Client Services & Activation

Amanda Lockwood Manager, Corporate Partnerships Activation

Lynne McCracken Manager, Client Services

Kaity Diskerud Senior Coordinator, Corporate Partnerships

Activation

CREATIVE, CONTENT & EVENT PRODUCTION

David Schindler Senior Director/Executive Producer, Event

Presentation & Production

Brian Myers Senior Director, Production, Broadcast &

Technology

Nate Bain..... Director, Social Media & Influencer Marketing

Strategy

Kris Bazen Design Director

Nik Conklin ... Director, Video Content

Julia Perkins ... Director, Project Management

Donald Page ... Associate Director, Photography

Ashley Farrell ... Broadcast & Digital Producer

Todd Gray ... Video Content Producer

Steve Wisinski...... Content Producer, Live Events & Broadcast

Troy Wisneski Social Video Producer

Kyle Holly..... Manager, Production Engineering & Operations

Cameron Faulkner.... Coordinator, Photography
Allie Mobley..... Project Coordinator
Emily Starkey.... Manager, Social Media
Katie Moseley Coordinator, Social Media
Israel Vaides Creative Videographer/Editor

FINANCE

Patrick Byrd...... Senior Director, Finance & Controller

Cam Cooper Director, Financial Planning & Analysis

Shereme Siewnarine... Senior Director, Finance Ryan Thramer..... Director, Finance

Shannon McPeters Payroll & Accounting Services

Nick Hahn Manager, Accounting LeeAnder Holden Specialist, Accounting Ben Rutter Specialist, Accounting

GROUNDS

Terry Porch Director, Sports Field
Michael Henry Manager, Sports Field
Dudley Johnson Coordinator, Sports Field
Zachary McPherson ... Sports Field Assistant
Chris Olson Sports Field Assistant
Elijah Potter Sports Field Assistant
Joey Thomas Sports Field Assistant

HUMAN RESOURCES

Allie Lessmiller. Director, Human Resources
Hailey Langowski. Manager, Human Resources
Erin Martindale Coordinator. Human Resources

INFORMATION TECHNOLOGY

Russ Hudson...... Vice President, Information Technology Canton Cooper Director, Information Technology

Paul Fenner...... Manager, Information Systems

Jonnie Raber Network Manager

Colton Belmondo..... Information Technology Assistant Willie Nelson Information Systems Assistant

Anthony King Tech Support Specialist

LEGAL

Valeria Williams Associate General Counsel Jorene Martin. Legal Project Manager

TITANS STAFF DIRECTORY

MARKETING & COMMUNICATIONS

Kate Guerra Vice President, Marketing & Communications

Josh Corey Director, Marketing - Youth & Community
Engagement

Jenny DeLoach Director, Marketing - Fan Engagement

Jeff Harding Director, Digital Strategy

Savanna Howie Manager, Public Relations & Corporate
Communications

Caroline Palmer Manager, Youth & Community Engagement

Claire Stefanelli Coordinator, Digital Platforms

SECURITY

John Albertson..... Director, Security
Brett Bumpus..... Manager, Security & Safety
Jeb Johnston.... Coordinator, Security
Enoch Lankford.... Security Shift Supervisor
Sarah Lund.... Security Shift Supervisor
Dennis Smith... Security Shift Supervisor

STADIUM EVENTS AND EXPERIENCE

Ashlee Stokely....... Vice President, Stadium Events & Experience Rachel Guymon...... Director, Special Events

Sam Fischer Manager, Stadium Experience
Austin Mitchell Manager, Stadium Events
Haley Schaafsma Manager, Special Events

Keith Bremer Senior Coordinator, Stadium Experience Austin Kindred Senior Coordinator, Stadium Experience

Leah Allison Coordinator, Special Events Gaby Bardfield Coordinator, Stadium Events Colleen Coomes Stadium & Events Assistant

STADIUM OPERATIONS

Bob Flynn Vice President, Facilities & Game Day

Operations

David Haywood Director, Guest Safety

Jeremy Wells Director, Stadium Operations

Derek Amelunke Manager, Audio/Visual

Floyd Hyde Manager, Stadium Safety

James Peterson. Manager, Stadium Operations

George Sargent Manager, Engineering

Jeni Zahn........... Manager, Guest Safety
Marterrio Johnson..... Coordinator, Stadium Operations

Scot Baldwin Electrician

Jose Reyes ... Maintenance Technician
Jerry Woodall ... Maintenance Technician
Tim Young ... Maintenance Technician
Jim Bohling ... Operations Technician
Clifford Thomas ... Operations Technician
Les Carlisle ... Security Shift Supervisor
James Strohmeier ... Security Shift Supervisor
Ryan Peters ... Security Shift Supervisor

STRATEGIC OPERATIONS

Kellen DeCoursey Project Executive
Katie Lilford Administrative Officer
Ginny Needham. Associate Chief of Staff
Carter Speers Manager, Strategic Operations

Maddie Burnett Office Coordinator Leticia Johnson Executive Assistant

TICKETING

Brooke Ellenberger Vice President, Ticketing

Stephanie Atkins Vice President, Client Services & Hospitality Andy Bradshaw Senior Director, Premium Sales & Hospitality

Jim Rice...... Senior Director, Ticket Sales
Chris Sprunger Senior Director, Ticket Operations
Erica Gallardo Director, Membership Services

Matt Mango Director, Group Sales

Joey Meredith . . . Director, Ticket Sales

Drew Silver . . . Director, Premium Sales

Katie Grubbs Associate Director, Premium Experience
Matt Youtsey Associate Director, Ticket Operations
Taylor Dawson Manager, Membership Experience &

Communications

Lauren Dilger....... Manager, Ticket Operations
Cooper Fazio...... Manager, Ticket Operations
Ali MirRasekhian..... Manager, Premium Sales
Tramaine Parks...... Manager, Inside Sales

Kady Cox..... Coordinator, Premium Services

Ryan Geissbuhler Coordinator, Ticket Operations - Finance

Cat Hunt Specialist, Premium Experience
Justin Ventline Senior Account Executive, Business

Development

Cole Horan Senior Account Executive, Group Sales

Ryan Logan......... Senior Account Executive, Membership Services Jordan Johnson...... Account Executive, Business Development

Brandon Yunker..... Account Executive, Business Development

Bryanna Graham Account Executive, Group Sales
Natalie Page Account Executive, Group Sales
Ben Stefaniak Account Executive, Group Sales
Carli Anderson Account Executive, Ticket Sales
Kevin Coleman Account Executive, Ticket Sales
Sara Gonzalez Account Executive, Ticket Sales
Mike Scharfenberg ... Account Executive, Ticket Sales
Seth Suckow Account Executive, Ticket Sales

Cameron Vinson Account Executive, Ticket Sales

Daniella Bernasconi.... Account Executive, Club Membership Services
Timara Gore Account Executive, Club Membership Services
Jacob Carli..... Account Executive, Membership Services
Corbin Cothren Account Executive, Membership Services
Drew Nipper..... Account Executive, Membership Services



TENNESSEE TITANS EXECUTIVES

AMY ADAMS **Strunk**

CONTROLLING OWNER AND CHAIRMAN, BOARD OF DIRECTORS

Amy Adams Strunk assumed the role of controlling owner of the team in March 2015. She also serves as the co-chairman of the franchise's Board of Directors.

In her time as controlling owner Strunk has transformed the franchise through her vision, commitment and decisions that have set the team on an ascending trajectory. She hired Jon Robinson as General Manager and Mike Vrabel as Head Coach, while installing Steve Underwood first and then Burke Nihill to the position of President/CEO. Additionally, she has annually committed significant resources to upgrade Nissan Stadium and the team's practice facility, Ascension Saint Thomas Sports Park. Strunk also continues to grow the administrative staff for the franchise with significant additions across all departments.

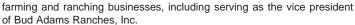
All those changes and investments translated to success on the field as the Titans went from a three-win team in 2015, to posting six consecutive winning seasons, playoff berths in four of the last five years, a trip to the AFC Championship game in 2019, back-to-back division titles (2020, 2021) and the top seed in the AFC playoffs in 2021. It was the franchise's first division title since 2008, first consecutive division titles since 1960-62, first appearance in the AFC Championship game since 2002, and the streak of six consecutive winning seasons is the longest in the "Titans era" (1999-present).

In the spring of 2018, she collaborated with Nashville city officials to secure the 2019 NFL Draft for downtown Nashville. By any measure, the 2019 NFL Draft was the most successful in NFL history, drawing a record 600,000 fans to downtown Nashville over the three-day event and setting television ratings records. In June of 2019, Strunk was honored by the Tennessee Sports Hall of Fame as the "Tennessean of the Year," for her role in bring the NFL Draft to Nashville and her work to transform the franchise into a consistent winner.

Impacting communities has been an important centerpiece of her ownership tenure. Last year, a combined \$200,000 (monetary donation and in-kind aid) went to support the Waverly (Tenn.) community following devastating flooding. When a tornado struck Nashville and Middle Tennessee in 2020, Strunk stepped up to donate \$1 million from the Titans Foundation to the Community Foundation of Middle Tennessee to help those affected by the disaster. In July 2019, Strunk presented \$450,000 in grant funding to 10 local non-profit organizations.

One of the daughters of Titans franchise founder K.S. "Bud" Adams, Jr., Strunk was raised on football and is proud of her father's role in founding the American Football League as well as the decades of leadership he provided not only to the Titans franchise, but also to the National Football League. Her goal is to build upon that legacy and establish the Titans as one of the league's elite franchises.

An independent businesswoman for more than 30 years, Strunk is the owner and president of both Kenada Farms and the Little River Oil and Gas Company. She has been significantly involved in the family's



"I believe in hiring good people and letting them do their jobs," said Strunk. "Everything should revolve around what's best for the Titans and not around the owner. While I talk frequently with the leaders of the Titans as I do with all of our family's companies, the people in our football operations need the control and latitude necessary to create an exciting and competitive team. "Our business staff needs the same freedom in order for our organization to reach its full potential and to continue to create a first-class fan experience at Nissan Stadium. Decisions will always be made based on what is the best for the team to reach our goals of becoming one of the elite franchises of the NFL and enriching the communities of Nashville and Middle Tennessee.

"Nashville is one of the most dynamic and rapidly growing cities in the nation with a very promising future," said Strunk. "We are proud to be a part of Nashville and Middle Tennessee, and we want the Titans to be a leader in providing opportunities for people and businesses in the city and the region to achieve their dreams."

In 2016, Strunk was appointed to the NFL's Hall of Fame Committee. Her appointment continues a family legacy, as her father was a long-time member of the committee. Additionally, in 2017, Strunk was named to the Board of Trustees for the Pro Football Hall of Fame.

A graduate of the University of Texas with a degree in history, Strunk is an avid horse enthusiast whose other interests include farming, ranching, tennis and a variety of other outdoor activities. She also served as a volunteer coach of both the boys and girls varsity tennis teams at her daughter's high school.

Never one to turn down a challenge, during the 2017 offseason, Strunk accepted an invitation to skydive with members of the Army's Golden Knights to kick off draft week.

Strunk is married to her husband Bill. She has three children — Tracy, Tommy, and Blanche, who are all avid sports fans and outdoor enthusiasts.



BURKE NIHILL PRESIDENT AND CEO





Burke Nihill is in his seventh season with the Titans in 2022, and his third as the team's President and CEO. He originally joined the organization as General Counsel in 2016, was elevated to Vice President and General Counsel in 2019 and Senior Vice President – Business Operations & Chief Legal Officer in 2020.

Taking the reins in May of 2020, his first two seasons as the team President and CEO were defined by progress and change on many fronts. Among Burke's early projects was to develop a new mission statement – "Win, Serve, Entertain" - which has become a centering statement around decision-making for the franchise. The statement guides all aspects of the organization – football, ticketing, sponsorships, community impact, content creation, fan engagement, stadium management.

Burke was a central figure in the remodeling and additions to the team headquarters, Ascension Saint Thomas Sports Park. Overseeing a project that more than doubled the facility's size, the new building brought the vast majority the team's employees together under one roof for the first time, which will enhance the ability of departments to collaborate and communicate more efficiently.

Additionally, Burke has been at the forefront of the discussions with Metro Nashville government and the State of Tennessee about a re-imagined stadium along the city's East Bank.

In 2020, Burke took over as President in the middle of the COVID-19 pandemic and guided the franchise through an array of challenges. During 2020 season, the Titans were one of only 14 NFL teams to host fans for the majority of their games and it was the culmination of months of preparation to host fans safely.

In his previous roles with the team, Burke oversaw the club's legal and human resources functions and worked on club initiatives related to state and local government, company culture, and general business planning and strategy for both the Titans and Nissan Stadium. During his time with the Titans, he has participated in the negotiation of club contracts with team sponsors, media rights partners, stadium vendors, and major concert and event promoters. Burke was instrumental in Nashville's effort to secure and execute the 2019 NFL Draft.

Before joining the Titans, Burke worked in various legal and management roles across a range of industries, including technology, big-box retail, and professional services.

Burke received his bachelor's degree in Business Administration from Illinois Wesleyan University and his law degree with honors from Chicago-Kent College of Law.

Burke lives in the Nashville area, with his wife, Holly, and their three children.



Burke Nihill was named Titans President and CEO in 2020.

JON **Robinson**

EXECUTIVE VICE PRESIDENT/GENERAL MANAGER

Jon Robinson enters his seventh season as the team's general manager. He was hired in January of 2016 and was promoted in 2017 to executive vice president/general manager.

Robinson's work in his first six years helped the team go from three wins in the season prior to his arrival to six consecutive winning seasons, earning playoff berths in four of the past five seasons, a spot in the 2019 AFC Championship Game, back-to-back AFC South division titles (2020, 2021) and the AFC's number one seed in 2021. Robinson also is the only general manger in franchise history to oversee six consecutive winning seasons. Currently, the Titans and Kansas City are the only NFL teams without a losing season from 2016 to 2021. In re-constructing the roster during his tenure with the team, Robinson has selected 52 players in the draft, engineered 29 trades, made 17 waiver claims and hundreds of free agent signings.

Leading into the 2022 season, Robinson traded a 2023 sixth-round pick for veteran wide receiver Robert Woods from the Los Angeles Rams and signed two-time Pro Bowl tight end Austin Hooper, while making a draft day trade to acquire first and third round selections from Philadelphia for wide receiver A.J. Brown. Additionally, the Titans added several offensive pieces in the draft - wide receiver Treylon Burks (first round), offensive lineman Nicholas Petit-Frere (third round), quarterback Malik Willis (third round), running back Hassan Haskins (fourth round), tight end Chig Okonkwo (fourth round) and wide receiver Kyle Philips (fifth round).

The 2021 season was one of successes and challenges, as the team captured their second division title in as many years and tied for the best record in the AFC, while fielding an NFL-record 91 players over the course of the season. In preparing for the 2021 season, Robinson made key additions to bolster both sides of the ball by signing free agents outside linebacker Bud Dupree, defensive lineman Denico Autry and cornerback Jackrabbit Jenkins and trading for wide receiver Julio Jones. The draft saw the addition of cornerback Caleb Farley and offensive lineman Dillon Radunz in the first two rounds. In season, Robinson claimed linebacker Zach Cunningham off waivers from division rival Houston.

In 2020, Robinson assembled a team that captured the first division title (11-5 record) and hosted their first home playoff game since 2008. Tennessee did so while navigating the challenges associated with the COVID-19 pandemic. Coming off a successful 2019 campaign, Robinson locked up running back Derrick Henry and quarterback Ryan Tannehill to long-term contracts headed into the 2020 season. Those two keyed an offense that ranked second in the NFL in total offense (396.4 yards/gm) and fourth in scoring offense (30.7 points/gm). The Titans yardage total was the most in franchise history and Henry became just the eighth player in NFL history to surpass 2,000-rushing yards in a season (2,027).

In the 2019 offseason, Robinson added key veterans to bolster the roster, engineering a trade with Miami that brought Tannehill to the team, while also adding guard Rodger Saffold, wide receiver Adam Humphries and outside linebacker Cameron Wake. Robinson also was able to keep two key contributors on the roster, re-signing safety Kenny Vaccaro and punter Brett Kern. On draft day, Robinson added Mississippi State defensive lineman Jeffery Simmons in the first round and wide receiver A.J. Brown from Ole Miss in the second round.

Early in the 2018 unrestricted free agent signing period, Robinson targeted a pair of former New England Patriots: cornerback Malcolm Butler and running back Dion Lewis. During the 2018 NFL Draft, Robinson used trades to move up three times as he selected linebackers Rashaan Evans and Harold Landry.

During the 2017 offseason, Robinson used free agency to address needs on defense and special teams. Most notably, he spearheaded deals for

cornerback Logan Ryan (New England), safety Johnathan Cyprien (Jacksonville) and special teams Pro Bowler Brynden Trawick (Oakland).



In the 2017 NFL Draft, Robinson spent first-round picks on wide receiver Corey Davis (fifth overall) and cornerback Adoree' Jackson (18th overall). It marked the first time the franchise had a pair of first-round draft selections since 1987. Overall, the members of the 2017 draft class combined for 76 games played and 42 starts as rookies.

In his first year as an NFL general manager, Robinson's leadership and decision-making helped the Titans triple their win total from the previous season, finishing 9-7 in 2016 after a 3-13 finish in 2015. The six-win improvement tied for the most in franchise history (1967 and 1974) and doubled the previous club benchmark for the most wins in the first year under a new general manager (three by Bum Phillips in 1975).

Within the first four months at his post, Robinson pulled the trigger on several key personnel decisions. On March 9, 2016, he made his first major acquisition, swapping fourth-round draft picks with the Philadelphia Eagles in exchange for running back DeMarco Murray. The trade provided major dividends in 2016, as Murray led the AFC and ranked third in the NFL with 1,287 rushing yards.

Around the same time, Robinson began to work the free agent market. Ben Jones and wide receiver Rishard Matthews highlighted the haul, and both were instrumental in helping to transform the Titans offense into the 11th-ranked unit in the NFL in 2016. Jones started all 16 games and keyed a rushing attack that ranked third in the league, while Matthews set career highs with 65 receptions (tied for the team lead), a team-high 945 receiving yards and a team-high nine touchdown receptions. The latter number tied for sixth in the NFL and tied for ninth in franchise history.

On April 14, 2016, two weeks before the NFL Draft, Robinson and the Titans dealt the first overall pick to the Los Angeles Rams in one of the biggest trades in recent NFL history. The Titans gave up the No. 1 pick and a fourth-rounder in order to receive the 15th overall pick, two second-rounders and a third-rounder in 2016, plus the Rams' first- and third-round picks in 2017. From 1990–2015, there were seven trades involving the No. 1 overall pick, but this was the first since 2004, when the San Diego Chargers selected Eli Manning with the first pick and dealt his rights to the New York Giants.

The Titans had their hands at one point or another on 17 selections in the 2016 draft due to five different trades (including one trade in 2015), and in the end, they ended up with a class of 10 players, including four of the



Jon Robinson is in his seventh season with the Titans.

Tennessee Titans 2022 Media Guide

top 45 picks. Robinson swung a draft-day trade with the Cleveland Browns to move back up to the eighth slot to choose Michigan State tackle Jack Conklin.

All 10 members of Robinson's first draft class played in at least one game in 2016. They accumulated a total of 110 games played and 38 starts, including 16 starts at right tackle by Conklin. The eighth-overall pick capped his successful rookie campaign by being named first-team All-Pro by Associated Press. Other rookies in 2016 who made significant contributions included Henry, safety Kevin Byard and fifth-round wide receiver Tajaé Sharpe. Byard earned first-team All-Pro honors and a Pro Bowl berth in his second season.

Robinson arrived in Tennessee with a wide range of experience from working his way up on the personnel side of the NFL. From 2014–2015, he served as director of player personnel for the Buccaneers and oversaw both college and pro departments as the team rebuilt its roster. The 2015 Buccaneers draft class made a significant impact, including four rookie starters: quarterback Jameis Winston, tackle Donovan Smith, guard Ali Marpet and linebacker Kwon Alexander.

Prior to joining Tampa Bay, Robinson spent 12 years with the New England Patriots, including his last five years (2009-13) as the director of college scouting. In the five years heading up their college scouting, the Patriots

added a number of key components to their roster that won the Super Bowl in 2014, including wide receiver Julian Edelman, defensive back Devin McCourty, tight end Rob Gronkowski, tackle Nate Solder and defensive end Chandler Jones. He joined the Patriots as an area scout in 2002, a role he served for four seasons. Robinson then spent two years (2006-07) as a regional scout, before being promoted to assistant director of college scouting in 2008 and then director of college scouting in 2009. In his time scouting for the Patriots the team won 10 division titles, four conference titles and two Super Bowls (2003, 2004).

Robinson played three years at Southeast Missouri State as a defensive lineman after starting his college career at the Air Force Academy. Following his college career as a player, he spent one season (1998) coaching at his alma mater and three years (1999-2001) coaching at Nicholls State.

A native of Union City, Tenn., Robinson and his wife, Jaimie, have two daughters, Taylor and Bailey.

He and his wife are deeply involved in the Juvenile Diabetes Research Foundation (JDRF), as the disease affects their oldest daughter, Taylor. In 2018, the Robinsons chaired the JDRF Gala in Nashville which raised over \$1.8 million for diabetes research.

GIL **Beverly**

SENIOR VICE PRESIDENT/CHIEF MARKETING & REVENUE OFFICER

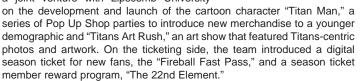
Gil Beverly enters his fourth season with the Titans and his second as Senior Vice President/Chief Marketing & Revenue Officer. In his role, he directs Ticketing, Marketing, Corporate Partnerships and Business Intelligence. He joined the team in 2019 as team's Vice President of Brand, Marketing & Communications.

Over his first three years with the team, he has spearheaded innovation, engagement, synergy and new ideas across all areas he oversees. The results have been clearly apparent for the organization and for the fan base.

In 2021, the Titans debuted a number of new initiatives to engage with the local market, including a partnership with Williamson County Schools that launched the first-ever Girls Flag Football league in the state of Tennessee. The success of the program led to the flag program expanding to Metro Nashville schools in 2022. Beverly also directed a move to bring more local food selections to Nissan Stadium, introducing "Nashville Flavor," which included Nashville favorites – Martin's Barbecue, Slim & Husky's Pizza and Party Fowl. The team also created the first "Battle of the Bands" competition, where bands vied for a chance to play at halftime of a Titans game. All of these initiatives culminated in a record attendance number for the Monday Night Football game against Buffalo in October.

In 2020, working with local and national health experts, the Titans were one of a handful of NFL teams to host fans for the majority of the season at limited capacity. With the challenges associated with a season being played during a pandemic, Beverly's team found new ways to connect with fans at home. The team hosted a Virtual Draft Party around the NFL Draft and launched a variety of content series that gave fans an inside look at players' lives away from the football field. The organization also debuted a brand campaign called "Tennessee Tough" that illustrated the resiliency, unity and hope of Tennessee community. The campaign featured video assets as well as a new downtown mural spanning over 130 feet. As COVID-19 restrictions eased, the Titans hosted several in-person 'Celebrate 615' events in tribute to the city of Nashville.

In his first season with the Titans, Beverly challenged and guided departments to find innovative ways to engage with fans. Highlights on the marketing side included a joint venture with Lipscomb University



Before joining the Titans, Beverly worked as Vice President, Partnership Solutions for Learfield IMG-College. In this role he oversaw the development of marketing & sponsorship programs across over 200 collegiate athletics departments and other related sports properties. In doing so, he helped to create and drive partnerships with a range of Fortune 500 companies including Allstate, Nissan and State Farm, among others.

Prior to his experience at Learfield, Beverly served as Vice President College Sports Marketing for ESPN. In doing so, he was involved in development of sponsorship architecture and promotional strategy around various media properties including the College Football Playoff, SEC Network, College GameDay and Tournament Challenge, among others.

A native of Evanston, III., Beverly graduated from the undergraduate division of the Wharton School of Business at the University of Pennsylvania. He then went on to secure his MBA from the Warsaw Sports Marketing Center at the University of Oregon.



Titans Executives

ADOLPHO **Birch III**

SENIOR VICE PRESIDENT/CHIEF LEGAL OFFICER

Adolpho Birch is in his third season with the Titans as Senior Vice President & Chief Legal Officer. He joined the organization in 2020 after spending 23 years at the NFL's league headquarters in New York. Birch's responsibilities with the Titans include league and legal affairs, government relations, DEI efforts, community impact and the Titans Foundation.

Since returning to Nashville, Birch has been a catalyst for enhancing the team's Community Impact footprint and reformulating the vision and reach of the Titans Foundation. He also has taken on a key role in the advancement of a re-imagined stadium and development along the city's East Bank, working with Metro Nashville and the State of Tennessee and leading stakeholder engagement efforts throughout the state.

As an advisor to Commissioners Paul Tagliabue and Roger Goodell, Birch held several senior-level roles during his time at NFL headquarters. Prior to leaving for the Titans, Birch served as the NFL's Senior Vice President of Labor Policy & League Affairs. In that capacity, he had a leading role in negotiating and enforcing critical policies affecting the integrity of the game, including those on substances of abuse, performance-enhancing drugs, gambling and personal conduct. He also advanced the NFL's legislative, political and regulatory interests on key issues such as youth concussion laws, the league's tax status and the FCC's blackout rule. In supervising the NFL's player engagement efforts, he focused on continuing education, financial education, career development and clinical assistance to support player and employee off-field success. Additionally, he served on executive working groups and cross-organizational committees including those related to sponsorship, legalized sports betting, media advertising policy and disaster relief.

Prior to his career with the NFL, Birch clerked for the Honorable Thomas A. Wiseman, Jr., Chief Judge of the U.S. District Court for the Middle District of Tennessee. He then worked in private practice in Houston as an associate at Fulbright & Jaworski (now Norton Rose Fulbright) and later a labor and litigation boutique.



A Nashville native and graduate of Father Ryan High School, Birch attended Vanderbilt University Law School as a Patricia Roberts Harris Scholar, serving on the Editorial Board of the Vanderbilt Law Review and

earning his juris doctorate in 1991. He did his undergraduate work at Harvard University, where he graduated with honors in government.

Birch is involved in many professional and philanthropic organizations, including the Vanderbilt University Board of Trust (Secretary); Sports Lawyers Association (Board of Directors); Partnership Tennessee; Partnership for Clean Competition (Board of Governors); and the Business of Sports School, New York City (Industry Advisory Board), and was named a Best of the Bar honoree by the Nashville Business Journal in 2021 and 2022. In May 2021, he was elected to the Board of Directors for Ingram Industries. That same month, he was elected to serve as a director for the national Horseracing Integrity and Safety Authority. In January 2022, he was appointed to the Tennessee Access to Justice Commission.

His father, A.A. Birch, Jr., was the first African American Chief Justice of the Tennessee Supreme Court and became the first judge to serve at every level of the Tennessee judiciary. In 2006, the city of Nashville named its new criminal justice building after him. His mother, Dr. Janet Winifred Scott Birch, was a longtime Professor of Clinical Psychology at Meharry Medical College and active community leader.

RYAN COWDEN VICE PRESIDENT OF PLAYER PERSONNEL

Ryan Cowden is in his 23rd NFL season and his seventh with the Titans. In 2018, he was promoted to Vice President of Player Personnel. He originally joined the franchise in 2016, as the Director of Player Personnel.

Cowden oversees all areas of the scouting department, both college and pro, including advance scouting, free agency preparation, and evaluation of players in the NFL and all other professional leagues. In addition, he assists with college scouting and preparation for the NFL Draft.

He joined the Titans after 16 years with the Carolina Panthers. In Carolina, Cowden last held the title of Assistant Director of College Scouting, a position he held for two years. Prior to that role, he served as the team's National Scout/Senior College Scout for two years (2012-14) and was a national scout from 2008-12.



Cowden originally joined the Panthers as a scouting assistant in 2000. He became an area scout in 2001 and was responsible for the southeast area from 2001-07. During his time in Carolina, the franchise won two NFC

titles, five division crowns and advanced to the playoffs six times.

Cowden and his wife, Dana, have a son, Noah, and a daughter, London.



VIN MARINO VICE PRESIDENT OF FOOTBALL ADMINISTRATION

Vincent Marino is in his 16th season with the Titans and 12th as Vice President of Football Administration in 2022. He originally joined the organization in 2007, as the Senior Director of Football Administration after spending 18 years at the NFL offices in New York.

Marino's primary responsibilities include the management of the Titans' salary cap and player contract negotiations. He interacts closely with Titans General Manager Jon Robinson on numerous football-related issues.

Marino also serves as the Titans liaison with the NFL office regarding labor and contract issues as well as player personnel matters. In 2014, he was selected to participate in the prestigious NFL's Career Development Symposium at the Wharton School of Business in Philadelphia. Currently, he is a member of the NFL Player Insurance Trust; and additionally, he sits on the appeals panels for the NFL Player Tuition Assistance Plan and the NFL Severance Pay Plan.

During his time with the NFL's Management Council, Marino spent eight years in the Player Personnel Department (Analyst, 1990-95; Manager/Player Personnel, 1995-98) and eight years in Labor Operations (Sr. Manager of Labor Operations, 1998-03), the last three as the Director of Labor Operations (2003-06). Marino gained expertise in various capacities

and his experience includes: being a primary club contact for player contract valuations, enforcing the rules of the CBA (collective bargaining agreement), salary cap regulation and participating in a strategic group related

to forming the CBA between the league and the players.

Additionally, he has assisted the league in Super Bowl game operations and has served as a replay communicator at numerous games during his tenure. He originally joined the NFL as an assistant in the Public Relations department, where he spent two years.

Born and raised in the Bronx, N.Y., Marino graduated from the Bronx High School of Science and went on to earn summa cum laude honors from Fordham University. While at Fordham, he earned a communications degree and is a member of Phi Beta Kappa.

Marino and his wife, Nikoleta, have two sons: Nikolas and Alexander.

SHANNON MYERS SENIOR VICE PRESIDENT & CFO

Shannon Myers enters her second season with the Titans in 2022, and first as Senior Vice President & Chief Financial Officer. She originally joined the franchise as Vice President of Finance in 2021.

Myers oversees the financial operations for the Tennessee Titans, Nissan Stadium and the Tennessee Titans Foundation. Her primary responsibilities include management of all corporate accounting and financial reporting, as well as establishing budgets, forecasting and managing cash flow. Myers champions the club's data-driven mindset and utilizes data analytics to maximize efficiencies in the business planning process. Along with the club's finance department, she also oversees the club's human resources department which focuses on people and culture. Her primary responsibilities include employee engagement, benefits administration and compensation analysis. She also recently created a Titans Professional Women's Network and looks forward to pioneering the creation of additional Employee Resources Groups (ERGs).

Prior to joining the club, Myers worked in public accounting with Ernst & Young (EY) in Nashville for over 10 years. As an Assurance Senior Manager with EY, she advised clients on technical accounting issues, financial reporting



requirements, process improvement opportunities and strengthening internal controls. While at EY, she held several leadership roles including co-leading the Nashville Professional Women's Network,

founding/leading the Nashville Working Mom's Network, serving on the Nashville People Advisory Forum, and serving as a member of the EY Faculty Network instructing various internal EY training events.

Myers is a native of Portage, Mich. She is a graduate of Western Kentucky University, where she was captain of the softball team her senior season and majored in accounting. She is currently a registered Certified Public Accountant (CPA) in the State of Tennessee. Family is very important to her as she enjoys spending time with her husband, Graham, and their three boys Brayden, Easton and Cole. She is also passionate about serving in the community with her fellow Titans family.



ADAM NUSE

SENIOR VICE PRESIDENT, BUSINESS OPERATIONS

Adam Nuse enters his second season with the Titans in 2022, and his first as Senior Vice President, Business Operations. He originally joined the franchise in 2021, as the Vice President of Business Operations.

Nuse leads the team's Stadium Operations, Facilities, Events, Fan Experience and IT functions.

Prior to joining the Titans in 2021, Nuse spent five seasons as General Manager and Chief Operating Officer of the Nashville Sounds, overseeing all day-to-day operations related to the organization. Under his leadership, the Sounds broke attendance records and were regularly recognized by industry publications as leaders in operational excellence and fan experience. Most recently, in 2019 Baseball America awarded the Sounds with its prestigious Freitas Award in recognition of the club's community involvement, long-term business success and consistent operational excellence.

Nuse currently serves on the Nashville Sports Council Board of Directors and the Nashville Sports Authority's Women's Professional Sports Committee. He also serves on the board of directors for Boy

Scouts of America, Middle Tennessee and the Bowling Green East Little League.

The Texas native holds a bachelor's degree in business administration from the University of Oklahoma, a master's degree in sports administration from Wichita State University, and a doctorate in organizational leadership from Western Kentucky University.



DANIEL **WERLY**

SENIOR VICE PRESIDENT, GENERAL COUNSEL & CHIEF OF STAFF

Werly is entering his third season with the Titans in 2022 and first as Senior Vice President, General Counsel & Chief of Staff. Werly originally joined the Titans in 2020, as General Counsel and was promoted to Vice President, General Counsel & Chief of Staff in 2021.

Werly's responsibilities include oversight of the club's legal matters related to the Titans and Nissan Stadium. He also oversees the club's Strategic Operations department.

Prior to joining the Titans in June 2020, Werly was the first General Counsel of Nashville Soccer Club and worked at several law firms, primarily focusing on representing professional sports teams and leagues. He sits on the boards of W.O. Smith School of Music and the Pedigree Foundation and is on the Advisory Board of the American Bar Association's Sports Division. He has also served as an Adjunct Professor or Law at Vanderbilt University Law School.

Werly is from Libertyville, Ill., and earned his Bachelor's degree in Sports Studies/Business Legal Studies from Miami University and his Juris Doctorate from Georgetown University Law Center.



Dan resides in Nashville with his wife Liz, sons Jack and Campbell, and their dog Birdie.



TENNESSEE TITANS COACHING STAFF

MIKE VRABEL

Mike Vrabel is in his fifth season with the Titans after being named the 19th head coach in franchise history on Jan. 20, 2018. In February 2022, he received a contract extension from Titans controlling owner Amy Adams Strunk.

During his first four seasons in Tennessee, Vrabel led the Titans to a 43-27 overall record and three postseason appearances. He joined Jack Pardee and Jerry Glanville as the only head coaches in team annals to preside over at least three playoff squads in their initial four seasons as head coach, and he tied Pardee (43-26) for the most total wins by a head coach in his first four seasons with the organization. The Titans won back-to-back AFC South titles in 2020 and 2021, marking the first time the organization accomplished the feat since the Oilers won the first three AFL Eastern division titles from 1960 to 1962. The team had not gone to the playoffs in three consecutive seasons since a seven-year postseason stretch by the Oilers from 1987 to 1993.

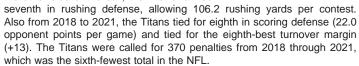
Vrabel received one of the NFL's highest honors when he was named the Associated Press NFL Coach of the Year after directing the Titans to a 12-5 regular-season record in 2021. The Titans won the AFC South, and they claimed the top seed in the AFC playoff field for the first time since 2008. They did so despite needing to use 91 total players during the season—the most in NFL history in a non-strike year. From after the final preseason roster cuts through the end of the season, the team placed 26 different players on injured reserve and 21 different players on the reserve/COVID-19 list, plus additional practice squad players that received those designations.

The 2021 Titans ranked second in rushing defense (84.6 yards allowed per game), 12th in total defense (329.8), sixth on third down (36.7 percent), sixth in scoring defense (20.8 points per game) and ninth in sacks (43). Offensively, the Titans finished fifth in rushing (141.4 yards per game) despite missing Derrick Henry for nine games due to injury. The offense also ranked eighth on third down (43.6 percent), fifth in the red zone (63.9 percent) and first in goal-to-go efficiency (87.5 percent).

Situationally, Vrabel's teams fared among the NFL leaders in several categories during his first four seasons as head coach. From 2018 to 2021, their .909 winning percentage (40-4) in regular season games in which they had a fourth-quarter lead ranked second in the NFL behind the New Orleans Saints (.939). In the same time period, the Titans had a .714 winning percentage in three-point games (15-6), which led the league. Vrabel's team was 5-1 in overtime games from 2018 through 2021, tying the Saints (5-1) for the most overtime wins.



From 2018 to 2021, the Titans had the NFL's second-best rushing offense, averaging 143.7 rushing yards per game. Only the Baltimore Ravens were better (173.6). On the other side of the ball, the Titans ranked



In 2020, the Titans made their second consecutive playoff appearance under Vrabel. The Titans won the 2020 AFC South title with an 11-5 record in the regular season, claiming their best record and first division title since going 13-3 in 2008. They finished with a 5-1 record within the division and a 6-2 mark in road games, all while navigating the challenges of the COVID-19 pandemic.

The Titans led the NFL in 2020 with a plus-11 turnover differential. Their 23 takeaways ranked seventh in the NFL, while their 12 turnovers were the second-fewest in the league and tied for the ninth-lowest number since the NFL went to a 16-game schedule in 1978.

The Titans tied for second place in total offense (396.4 yards per game) and ranked fourth in scoring offense (30.7 points per game) in 2020. They became the first team in NFL history to generate at least 2,500 rushing yards (2,690) and 3,500 net passing yards (3,653) while surrendering 25 or fewer sacks (25). Their 6,343 total yards and 381 first downs established franchise records, while their 491 points amounted to the organization's second-best total. The Titans joined the 1997 Detroit Lions as the only teams in NFL history to feature a 2,000-yard rusher (2,027 by Henry), a 3,000-yard passer (3,819 by Ryan Tannehill) and a 1,000-yard receiver (1,075 by A.J. Brown).

In 2019, Vrabel led the franchise to the AFC Championship game for the first time since 2002, after posting his second consecutive 9-7 mark in the regular season. His 20 wins over the first two seasons were the second most in franchise history (Pardee, 21 wins) and he became the first head coach to win multiple playoff games within the first two years. The 2019 Titans became just the third team since 1990 to start the season 2-4 or worse and reach the Championship Game (2002, Titans and 1996, Jacksonville).

The 2019 squad ranked in the NFL's top 10 in scoring margin (eighth, +71), turnover margin (sixth, +6), offensive yards per play (fourth, 6.12), rushing offense (third, 138.9 yards per game), red-zone efficiency (first, 75.6 percent), total touchdowns (tied for third, 54) and third-down defense (eight, 36.3 percent). Individually, Henry led the NFL in rushing, Tannehill was the league's highest rated passer and Brown was the NFL's leading rookie receiver.

In his first season as a head coach, Vrabel guided the Titans to a 9-7 record and to within one game of a playoff berth, all while playing one of the NFL's toughest schedules. The Titans played a league-high nine games during the regular season against seven eventual playoff teams, and their four wins against playoff clubs tied for the most in the league. Only New England, the Los Angeles Rams and Carolina had as many. The Titans committed only 82 penalties in 2018. Not only was that number the best in franchise history over a 16-game season, it was the lowest total by an NFL team since 2014.

The Titans improved from having the 13th-ranked NFL defense in 2017 to an eighth-overall ranking in 2018 (333.4 yards allowed per game). They finished third in scoring defense at 18.9 points allowed per game, recording their best mark since 2008. The 2018 Titans defense also ranked second

in the red zone (44.7 touchdown percentage), 10th on third down (36.6 percent), sixth in passing defense (216.9 yards per game), second in touchdowns allowed (32) and first in fourth-quarter defense (65.9 yards per game).

The 2018 Titans offense relied heavily upon a strong running attack. Averaging 126.4 rushing yards per game, the team upgraded from the NFL's 15th-ranked rushing offense the year before Vrabel arrived to the seventh-ranked rushing offense in 2018.

Vrabel ascended quickly to his position as a head coach following a 14-year playing career as a linebacker with the Pittsburgh Steelers (1997-2000), New England Patriots (2001-08) and Kansas City Chiefs (2009-10). He spent three years as an assistant coach at Ohio State (2011-13) and four years on the Houston Texans staff (2014-17), including 2017 as the defensive coordinator, before he was hired to his current post by Titans controlling owner Amy Adams Strunk.

Vrabel's accomplishments as a player included three Super Bowl wins (2001, 2003 and 2004), one Pro Bowl selection (2007) and an All-Pro honor (2007). He appeared in 206 NFL games and totaled 57 sacks, 496 tackles, 11 interceptions (one returned for a touchdown), 20 forced fumbles and nine fumble recoveries. A cerebral and versatile athlete, he also saw action as a tight end and totaled 10 touchdown receptions. Additionally, his teams advanced to the playoffs eight times (20 postseason games), with Vrabel recording eight postseason sacks and two additional postseason touchdown receptions.

Vrabel has spent his football life around accomplished leaders. After entering the NFL as a player in 1997, he played or coached under Bill Belichick, Bill Cowher, Romeo Crennel, Urban Meyer and Bill O'Brien. He gleaned attributes from each that helped form his philosophies as a head coach.

Upon arriving in Tennessee, Vrabel stated: "We want to build a culture around winning, competitiveness and toughness. Everything we do is going to be geared towards winning and being physical. We want to prepare our players so they know what to do, which will allow them to play fast and aggressive."

Vrabel likewise made his own indelible impression on the same group of coaches. Upon the trade of Vrabel from the Patriots to the Chiefs in 2009, Belichick, who coached Vrabel his entire time in New England, made this comment: "Mike Vrabel epitomizes everything a coach could seek in a professional football player: toughness, intelligence, playmaking, leadership, versatility and consistency at the highest level. Behind the scenes, Mike's wit and personality is one of the things we have all enjoyed about coming to work every day. The toughest aspect of my job is the day I stop coaching people like Mike, who did everything in his power to contribute to team success. Of all the players I have coached in my career, there is nobody I enjoyed working with more than Mike."

Vrabel joined the Titans after four seasons with O'Brien at the Houston Texans, spending the first three seasons (2014-16) coaching linebackers and one year (2017) as the team's defensive coordinator. During his time in Houston, the Texans built one of the top defenses in the NFL and experienced tremendous success as a team, earning division titles in 2015 and 2016.

In 2017, Vrabel's first year as a defensive coordinator, the Texans finished the campaign with 19 players on injured reserve. Despite the setbacks, he led the defense to the fifth-best third-down percentage in the NFL and a franchise-record 3.97 yards per carry by opponents. Houston also had 18 different players record at least half a sack and 26 players tally at least one tackle for loss.

As the Texans linebackers coach from 2014-16, Vrabel helped mold several top-notch performers within his position group, including Jadeveon Clowney, Whitney Mercilus, Benardrick McKinney and Brian Cushing. During those three seasons, the Texans defense ranked third in the NFL in yards allowed per game (319.9) and net passing yards (218.4). Houston also ranked first in third-down defense (33.6 percent), fourth in opponent completion percentage (59.5) and sixth in points allowed per game (19.8).

The 2016 Texans ranked number one in the NFL – for the first time in franchise history – in total defense, surrendering only 301.3 yards per game. The defense also gave up the fewest first downs per game (17.0) and second-fewest net passing yards per game in the league (201.6). Clowney, Mercilus and McKinney all earned second-team All-Pro honors, while Clowney was named to the Pro Bowl for the first time in his career after posting then personal bests with 52 tackles, six sacks, 16 tackles for loss and 17 quarterback hits. Mercilus led the team in sacks for the first time in his career with 7.5 quarterback takedowns and tied for the NFL lead with four defensive fumble recoveries. McKinney led the team with a then career-high 129 tackles and became the second player in franchise history with over 100 tackles and five sacks in a season.

The 2015 Texans had the top third-down defense in the NFL, allowing a 28.5 percent conversion rate, which was the lowest percentage in franchise history and the lowest by any NFL team since the 2003 Titans (27.7 percent). The 2015 defense also set a franchise mark with 45 sacks – 22.5 of which came from Vrabel's linebacking corps. The 2015 squad also finished third in the NFL in net yards per game (310.2) and net passing yards allowed per game (210.4) and tied for seventh in points allowed per game (19.6). Cushing's 110 tackles led the linebacking corps and were the third-highest mark of his career. Mercilus enjoyed the best year of his career as he set a personal high with 12 sacks.

Prior to joining the NFL coaching ranks, Vrabel transitioned immediately from an NFL player to college coach. He started as the linebacker coach at Ohio State in 2011 and coached the defensive line from 2012–2013. In 2012, the Buckeyes finished the season undefeated at 12-0, and Vrabel was named Big Ten Recruiter of the Year by ESPN.com. That same season, he coached four Ohio State defensive linemen who were either drafted into the NFL or signed free agent contracts.

Vrabel was selected by the Pittsburgh Steelers in the third round (91st overall) of the 1997 NFL Draft after playing four years at Ohio State (1993-96). With the Buckeyes, he was a dominant performer, earning back-to-back All-American honors and becoming the first two-time winner of the Big Ten Conference Defensive Lineman of the Year Award (1995 and 1996). He graduated from Ohio State with a degree in exercise science.

Joined by former Ohio State teammates Luke Fickell and Ryan Miller, Vrabel co-founded the 2nd & 7 Foundation. The non-profit's mission is "to promote reading by providing free books and positive role models to kids in need while encouraging young athletes of the community to pay it forward." Founded in 1999 in Columbus, Ohio, the 2nd & 7 Foundation now has reading programs across the country. Students receive books from the foundation's original "Hog Mollies" series.

A native of Akron, Ohio, Vrabel attended Walsh Jesuit High School. He and his wife, Jennifer, have two sons: Tyler and Carter.

Mike Vrabel's Coaching Timeline:


2018-22: Head Coach, Tennessee Titans2017: Defensive Coordinator, Houston Texans

2014-16: Linebackers, Houston Texans
2012-13: Defensive Line, Ohio State
2011: Linebackers, Ohio State

Mike Vrabel's Playing Timeline:

2009-10: Linebacker, Kansas City Chiefs
2001-08: Linebacker, New England Patriots
1997-2000: Linebacker, Pittsburgh Steelers
1993-96: Defensive End, Ohio State

SHANE BOWEN DEFENSIVE COORDINATOR



ns ranked second Bowen serving as linebackers coach, the Owls went 6-5 in the Big South rusher all season Conference.

Bowen spent the 2012 campaign as a defensive graduate assistant at Ohio State. He assisted with the defensive line, a unit that produced two first-team All-Big Ten selections and the conference's Defensive Player of the Year, former Texans outside linebacker John Simon. The Buckeyes concluded the year with a 12-0 mark and ranked No. 3 nationally.

The 2012 season at Ohio State was the first time Bowen and current Titans head coach Mike Vrabel were on the same staff. They reunited from 2016-17 with the Texans.

Bowen began his coaching career as a student assistant at Georgia Tech after an injury ended his playing career during his junior season. He finished the year assisting with the linebackers before being named an offensive graduate assistant in 2010. He held that position for two years before leaving for Ohio State.

Bowen was a three-year letterman at Georgia Tech, where he played outside linebacker. He started 10 games and had a streak of 38 consecutive games played before an injury sidelined him for the remainder of his junior season. He helped the Yellow Jackets win Atlantic Coast Conference (ACC) Coastal Division titles in 2006 and 2008. The team also played in three consecutive bowl games, participating in the 2007 Gator Bowl, 2007 Humanitarian Bowl and 2008 Chick-fil-A Bowl.

Bowen, named to the Dean's List three times while at Georgia Tech, earned a Bachelor of Science degree in business management in 2009, and a master's degree in workforce development and education from Ohio State in 2014. He is a native of Pickerington, Ohio.

He and his wife, Courtney, have a daughter, Harper Belle, and a son, Brooks.

In Bowen's first season as defensive coordinator, the Titans ranked second in the NFL in rushing defense (84.6). Only one individual rusher all season accumulated more than 70 rushing yards in a game against the Titans.

The 2021 defense tied for ninth in sacks (43), while outside linebacker Harold Landry III (12 sacks) and defensive linemen Denico Autry (nine sacks) and Jeffery Simmons (8.5) made up the NFL's only trio with at least eight sacks each. In the divisional playoffs, the Titans set a new franchise postseason record and matched the NFL postseason record with nine sacks against the Cincinnati Bengals.

Bowen's unit also ranked 12th in total defense (329.8 per game), sixth on third down (36.7 percent) and sixth in scoring defense (20.8 points per game) in 2021.

Landry, Simmons and safety Kevin Byard were all named to the Pro Bowl following the 2021 campaign, with Byard adding first-team All-Pro honors.

In 2020, Bowen added defensive play-caller to his responsibilities as outside linebackers coach. The Titans defense ranked seventh in the NFL with 23 takeaways, which tied for the most by a Titans defense since 2013 (25). The Titans also tallied 15 interceptions, which ranked seventh in the NFL and the most by the Titans since 2012 (19).

With Bowen as his position coach for the first three seasons of his career, Landry totaled a team-high 19 sacks from 2018 through 2020. Other than Jevon Kearse (36.0), Landry produced the highest sack total by a Titans/Oilers player in his first three NFL seasons since individual sacks became an official NFL statistic in 1982. In 2020, Landry led the team with a career-high 32 quarterback pressures and a career-high 10 tackles for loss.

Among Titans outside linebackers in 2019, Landry (nine sacks) and Kamalei Correa (five) achieved career highs in sacks, while undrafted rookie Derick Roberson added three sacks.

In 2018, the Titans defense ranked eighth overall (333.4 yards per game), third in points allowed (18.9 per game), 10th on third down (36.6 percent) and second in the red zone (44.7 touchdown percentage). Bowen helped two rookies—Landry, a second-round draft pick, and undrafted free agent Sharif Finch—combine for six sacks.

Bowen joined the Titans after spending two seasons with the Houston Texans as a defensive assistant. In 2017, despite being beset by key injuries, the Texans ranked fifth in third-down defense and set a franchise record for fewest yards per carry by opponents (3.97). In 2016, he was part of a coaching staff that produced the NFL's top-ranked defense (301.3 yards allowed per game) for the first time in franchise history. The 2016 squad, which also gave up the fewest first downs (17.0) and second-fewest net passing yards (201.6) per game, won the AFC South Division and advanced to the Divisional Playoff Round.

Shane Bowen's Coaching Timeline:

2021-22: Defensive Coordinator, Tennessee Titans
2018-20: Outside Linebackers, Tennessee Titans
2016-17: Defensive Assistant, Houston Texans
2013-15: Linebackers, Kennesaw State

2012: Defensive Graduate Assistant, Ohio State
2010-11: Offensive Graduate Assistant, Georgia Tech
2009: Assistant Linebackers, Georgia Tech

TODD DOWNING OFFENSIVE COORDINATOR



Todd Downing enters his fourth season with the Titans, his 22nd NFL season and his 24th season in coaching. He was promoted to offensive coordinator in 2021 after initially joining the Titans in 2019 as tight ends coach.

In 2021, the Titans offense ranked fifth in rushing (141.4 yards per game) despite missing reigning NFL rushing champion Derrick Henry for nine games due to injury. Henry led the NFL with 937 rushing yards and 10 rushing touchdowns in the first eight weeks of the season before landing on injured reserve. In Henry's absence, running backs D'Onta Foreman (566 rushing yards) and Dontrell Hilliard (350) each set career highs in rushing.

Meanwhile, quarterback Ryan Tannehill placed third on the franchise's single-season passing charts in attempts (531), completions (357) and completion percentage (67.2) in 2021, and his 3,734 passing yards ranked fourth all-time.

The 2021 offense ranked eighth on third down (43.6 percent), fifth in the red zone (63.9 percent) and first in goal-to-go efficiency (87.5 percent) despite injuries causing the Titans to tie for the league high with 39 total players used on offense. They had 25 offensive players with at least one scrimmage touch, which tied for the league's third-highest total.

While Downing coached the tight ends from 2019 to 2020, their 21 touchdowns tied for the third-highest total in the NFL among tight end groups. Over those two seasons the Titans tight ends also produced the league's seventh-best receiving yardage total (1,915) and tied for the eighth-best reception total (170).

Among their peers in 2020, the Titans tight end corps ranked second in total touchdowns (14), third in touchdown receptions (12), sixth in receptions (94) and ninth in receiving yards (967). Jonnu Smith tied the franchise single-season record for tight ends with eight touchdown catches, which also tied for third place in the NFL in 2020. Emerging playmaker Anthony Firkser also set career highs with 39 receptions and 387 yards. The tight end corps, which also featured MyCole Pruitt and Geoff Swaim, played a pivotal role in Henry's 2,027-yard rushing season.

In Downing's initial campaign with the team, the Titans tight ends totaled 76 receptions and seven touchdowns as a group. Downing helped Smith set career highs in receptions (35) and yards (439). Firkser (15 games) and Pruitt (10 starts) also saw the most extensive playing time of their careers, as Pro Bowl veteran Delanie Walker was limited to only seven total games due to injuries. The tight ends played an integral role in the Titans finishing third in the NFL in rushing offense (138.9 yards per game).

Downing joined the Titans after spending 2018 with the Minnesota Vikings as tight ends coach. In his one season with Downing, Pro Bowl tight end Kyle Rudolph posted the second-highest reception (64) and yardage totals (634) of his eight-year career. Downing was initially hired as a senior offensive assistant in the spring before being named the tight ends coach near the start of training camp.

Downing served as the Raiders offensive coordinator in 2017 after spending two years as quarterbacks coach. During his Raiders tenure, he helped Derek Carr earn three consecutive Pro Bowl berths (2015-17).

In 2016, Downing helped the Raiders offense finish sixth in the NFL in total offense (373.3 yards per game) while Carr enjoyed a career year. Carr finished with 3,937 yards on 357-of-560 passing (63.8 percent) with 28 touchdowns, six interceptions and a passer rating of 96.7. In Week 8 against Tampa Bay, he set the franchise record with 513 passing yards in the team's overtime victory, the second time a Downing-coached quarterback surpassed 500 yards in a game (Matthew Stafford on Jan. 1, 2012).

Carr's 2016 campaign was highlighted by seven fourth quarter/overtime comeback and game-winning drives in 2016. His seven such games ranked second in the NFL in 2016 and set a new franchise single-season

record. Carr also became the first quarterback in NFL history with five game-winning touchdown passes in the fourth quarter/overtime in a single season. He was named the Castrol Edge Clutch Performer of the Year.

In his first season with Oakland, Downing helped Carr post one of the most prolific passing campaigns in team history on his way to becoming the first quarterback to represent the Raiders in the Pro Bowl since 2002. For his efforts with the position group in 2015, Downing was named Pro Football Focus' Quarterbacks Coach of the Year. Raiders quarterbacks combined for the second-most passing touchdowns (34) and the third-most passing yards (4,129) in team history.

Prior to joining the Raiders, Downing coached quarterbacks for the Buffalo Bills in 2014 after coaching for the Detroit Lions from 2009 to 2013. Downing served as the Lions offensive quality control coach in 2009, assistant quarterbacks coach in 2010 and quarterbacks coach from 2011-13.

In Downing's three seasons as quarterbacks coach in Detroit, Stafford started all 48 games and passed for at least 4,600 yards and 20 touchdowns each year, including a 5,000-yard, 41-touchdown season in 2011, which led to the Lions' first playoff berth since 1999. Under Downing's tutelage, Stafford went on to become the franchise leader in attempts, completions and passing yards, and he ranked second in touchdowns with 109 by the end of 2013.

Before working exclusively with quarterbacks, Downing served as a defensive assistant and assistant special teams coach with the St. Louis Rams in 2006 and 2007. In 2008, he was named assistant secondary/ defensive quality control coach in St. Louis.

Downing got his start in the NFL with Minnesota, where he worked as an intern and coaching assistant from 2001-02 and as a football systems analyst from 2003-04. He was named offensive quality control coach for the Vikings in 2005. He helped the Vikings achieve top-five offfensive finishes in three years (2003-05) and a playoff appearance in 2004.

Before he entered the NFL ranks, Downing began his coaching career with his high school alma mater, Eden Prairie High School, from 1999 to 2000. In 2000, he helped lead the Eagles to the Minnesota Class 5-A State Title.

Downing studied business communications at the University of Minnesota. He played quarterback for a semi-pro team, the Minnesota Maulers, from 2000-03.

Todd Downing's Coaching Timeline:

2021-22: Offensive Coordinator, Tennessee Titans

2019-20: Tight Ends, Tennessee Titans2018: Tight Ends, Minnesota Vikings

2017: Offensive Coordinator, Oakland Raiders

2015-16: Quarterbacks, Oakland Raiders
2014: Quarterbacks, Buffalo Bills
2011-13: Quarterbacks, Detroit Lions

2010: Assistant Quarterbacks, Detroit Lions2009: Offensive Quality Control, Detroit Lions

2008: Assistant Secondary/Quality Control, St. Louis Rams2006-07: Defensive Assistant/Assistant Special Teams, St. Louis Rams

2005: Quality Control – Offense, Minnesota Vikings2003-04: Football Systems Analyst, Minnesota Vikings

2001-02: Intern/Assistant, Minnesota Vikings

1999-2000: Assistant Coach, Eden Prairie (Minn.) High School

CRAIG AUKERMAN



Craig Aukerman enters his sixth season with the Titans and his fifth season as special teams coach. The 2022 campaign is his 13th NFL season and his 23rd year coaching. He originally joined the Titans in 2017 as assistant special teams coach.

During Aukerman's first five seasons in Tennessee, punter Brett Kern ranked second in the NFL among qualifiers with a 42.5-yard net punting average. In the same period, the Titans ranked 10th in punt return average (8.8 yards) and had the fifth-fewest special teams penalties in the NFL (67).

In 2021, kicker Randy Bullock finished ninth in franchise history with 120 points in a single season, while Kern had the league's third-best ratio of punts inside the 20 to touchbacks (18:1). Chester Rogers ranked fifth in the NFL with a 9.8-yard punt return average, the best by a Titans player since 2012 (13.2 by Darius Reynaud). The kickoff coverage unit ranked eighth in the league (20.3-yard average).

In 2020, Aukerman managed three punters, two kickers and two long snappers who saw playing time during the season. Kern's 59.5 percent (22 of 37) of punts placed inside the 20 was the best of any player with at least 30 punts in a season since 1991. Stephen Gostkowski's seven 50-yard field goals established a new franchise record, and Gostkowski's 46 extra points ranked fourth in club annals.

In 2019, Tennessee tied New England for the NFL lead with four total blocked kicks and punts (three field goals and one extra point). It was the team's highest number of total blocks in its "Titans era" (1999 to present). The Titans' three blocked field goals in 2019 were the most in the NFL and the most by the club since 1997.

Also in 2019, the Titans finished fourth in the NFL in net punting. Kern was named to his third consecutive Pro Bowl, and he added first-team Associated Press All-Pro honors. His 37 punts inside the 20 led the NFL, and his 43.1-yard net average ranked second in team history.

The 2019 Titans tied for sixth place in the NFL with only 14 special teams penalties, following a season in 2018 with just nine special teams penalties, which ranked second in the NFL behind Minnesota (eight). From 2000 through 2018, the lowest previous single-season penalty total for the Titans special teams units was 14 infractions in 2002. Only the Vikings had fewer total special teams flags than the Titans from 2018-19.

In 2018, the Titans set a new NFL record for kickoff return average (32.0), becoming the first team in NFL history to average more than 30.0 yards per kickoff return in a season. Darius Jennings' 31.7-yard kickoff return average set a new individual franchise record, and his 94-yard touchdown return at Miami was one of two special teams touchdowns on the season. The other came on a fake punt against Houston on a 66-yard touchdown pass from Kevin Byard to Dane Cruikshank.

Kern's 41.7-yard net average ranked second in team annals at the time (surpassed in 2019). His 39 punts placed inside the 20-yard line set a franchise record, and his 52.7 percent of punts (39 of 74) placed inside the 20 led the NFL.

In 2017, with Aukerman serving as assistant special teams coach, Kern's 44.6-yard net average ranked second in NFL history, and his 49.7-yard gross average was eighth in league annals. Both numbers led the NFL. Additionally, kicker Ryan Succop tied a franchise record with 136 points during the season, while his 35 field goals tied for second place in team history.

Aukerman joined the Titans after four seasons (2013-16) with the San Diego Chargers, first as an assistant special teams coach (2013-15) and then as the special teams coordinator (2016). In 2016, second-year kicker Josh Lambo led the NFL in touchbacks (67) and rookie punter Drew Kaser ranked 10th in the NFL for average (46.3).

Aukerman broke into the NFL as a defensive assistant for the Denver Broncos in 2010 and then joined the Jacksonville Jaguars in the same capacity in 2011. In 2012, he was an assistant special teams coach with the Jaguars.

Aukerman has 10 years of coaching experience on the collegiate level. He spent time coaching at Kent State (2009), Miami (Ohio) (2005-08 & 2001-02), Western Kentucky (2003-04) and University of Findlay (Ohio) (2000).

He was a two-time NAIA All-American at the University of Findlay, where he played defensive back and wide receiver from 1995-98.

Aukerman and his wife, Summer, have two sons: Cayden and Bryce.

Craig Aukerman's Coaching Timeline:

2016-22: Special Teams, Tennessee Titans
2017: Assistant Special Teams, Tennessee Titans
2016: Special Teams Coordinator, San Diego Chargers
2013-15: Assistant Special Teams, San Diego Chargers
2012: Assistant Special Teams, Jacksonville Jaguars
2011: Defensive Assistant, Jacksonville Jaguars
2010: Defensive Assistant, Denver Broncos

2010: Defensive Assistant, Der **2009:** Linebackers, Kent State

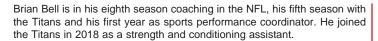
2005-08: Linebackers & Co-Special Teams Coordinator, Miami (Ohio)2003-04: Linebackers & Special Teams Coordinator, Western Kentucky

2001-02: Graduate Assistant, Miami (Ohio)

2000: Wide Receivers, University of Findlay (Ohio)

BRIAN **BELL**

SPORTS PERFORMANCE COORDINATOR



In 2021, Bell was part of a coaching staff that earned its third consecutive playoff appearance. The Titans won their second consecutive AFC South title, compiling a 12-5 record during a season in which they used an NFL-record 91 total players. In 2020, the Titans went 11-5 to win their division for the first time since 2008. The 2019 Titans advanced to the AFC Championship Game for the first time since 2002.

Prior to joining the Titans, Bell spent three seasons with the Houston Texans as assistant strength and conditioning coach. He was a member of back-to-back AFC South division championships in his first two campaigns in Houston.

Bell was an assistant strength and conditioning coach at Penn State from 2012-13.

Prior to accepting his position with the Texans, Bell was co-owner of The Athletic Factory, a sports performance center in Bowie, Md. From 2011-12, he served as the head football strength and conditioning coach at his high school alma mater, DeMatha Catholic, in Hyattsville, Md.

Bell was a tight end and fullback at Kent State from 2002-06. In 2007, Bell signed with the Washington Commanders as an undrafted free agent and served on the team's practice squad.



Bell and his wife, Crystal, have two daughters, Logan and Parker, and a son, Brian Jr.

Brian Bell's Coaching Timeline:

2022: Sports Performance Coordinator, Tennessee Titans
2018-21: Strength and Conditioning Assistant, Tennessee Titans
2015-17: Assistant Strength and Conditioning, Houston Texans
2012-13: Assistant Strength and Conditioning, Penn State
2011-12: Head Strength and Conditioning, DeMatha Catholic

High School

CHASE BLACKBURN ASSISTANT SPECIAL TEAMS

Chase Blackburn is in his first season with the Titans and his seventh campaign coaching in the NFL. He joined the Titans in 2022 after six seasons on the Carolina Panthers staff, including four years (2018-21) as special teams coordinator.

Under Blackburn in 2021, the Panthers ranked eighth in punt return coverage (7.4 yards per opponent return) and eighth in field goal percentage (89.7). The Panthers used three kickers over the course of the season and yet still connected on 26 of 29 of their attempts.

In 2020, Carolina posted the NFL's seventh-ranked kickoff return average (25.3) and placed seventh in kickoff coverage (20.6 yards per opponent return). The Panthers set a franchise record for the most punts inside the 20 (46.7 percent), finishing third in the NFL.

Panthers rookie kicker Joey Slye set a franchise record in 2019 by connecting on an NFL-best eight field goals of 50 yards or longer. Meanwhile, punter Michael Palardy placed 25 punts inside the 20 with only three touchbacks and the punt team converted two fakes for first downs.

In 2018, the Panthers ranked third in the NFL with a 77.9 percent touchback rate on kickoffs (60 of 78). Carolina ranked sixth in the league in field goal percentage as kickers Graham Gano and Chandler Catanzaro combined to go 19-of-21, including five field goals on six attempts from 50 yards or longer. Gano's 63-yard game-winning field goal against the Giants tied for the longest game-winning field goal in NFL history and second-longest all-time. Palardy helped the Panthers pin teams deep as Carolina ranked fifth in the NFL in average starting field position (27.1).



Gano earned his first Pro Bowl selection in 2017 after setting a franchise record with an NFL-leading 96.7 field goal percentage (29 of 30). He also led the NFL in touchback percentage at 85.4, sending 70 of his 83

kickoffs into the end zone for touchbacks. In the NFC Wild Card round at New Orleans, Gano converted a franchise playoff-record 58-yard field goal, tying the NFL postseason record.

Blackburn made his coaching debut in 2016 after serving as a coaching intern with the Panthers during the 2016 offseason. The 2016 Panthers led the NFL and tied a team record with three blocked field goals.

As a player, Blackburn played 10 NFL seasons (2005-14) for the New York Giants (2005-12) and Panthers (2013-14). He recorded 265 tackles, 4.5 sacks, four interceptions, 10 passes defensed and four forced fumbles in 132 games (45 starts). As a special teams player, he tallied 123 career tackles, two forced fumbles and three fumble recoveries.

Originally signed as an undrafted rookie free agent by the New York Giants in 2005, Blackburn played eight seasons with the Giants and led the team in special teams tackles for six consecutive years from 2005 to 2010. In 2008, he was named a Pro Bowl alternate as a cover specialist. He earned two Super Bowl rings with the Giants, contributing to their victories in Super Bowls XLII and XLVI. He then played his final two seasons with the Panthers.

A three-year starter at linebacker and defensive end for Akron, Blackburn played in 45 collegiate games with 34 starts and totaled 293 tackles, 38.5



tackles for loss, 11 sacks and three interceptions. He earned second-team All-Mid-American Conference honors as a junior in 2003 and played in the Gridiron Classic in 2004.

Blackburn attended Marysville (Ohio) High School and graduated from Akron with a degree in mathematics.

He and his wife, Megan, have three sons: Landyn, Bentley and Wyatt.

Chase Blackburn's Coaching Timeline:

Assistant Special Teams, Tennessee Titans 2022: 2018-21: Special Teams Coordinator, Carolina Panthers 2016-17: Special Teams Assistant, Carolina Panthers

SCOTT **Booker**



In 2021, Booker helped safety Kevin Byard earn first-team All-Pro and Pro Bowl honors. Byard became the franchise's first player to lead the team in tackles (88) and interceptions (five) in the same season since the team began tracking individual tackle statistics in 1974, and his 13 passes defensed led all NFL safeties. Meanwhile, Amani Hooker was a full-time starter for the first time in his career and totaled a career-best 62 tackles.

In 2020, Byard led the team and set a career high with 111 tackles, while Hooker emerged as a playmaker for the defense in his second season, tying for the team lead with four interceptions. As a unit, the Titans defense ranked seventh in the NFL with 15 interceptions, which was most by the Titans since 2012.

In 2019, Booker helped Byard and Kenny Vaccaro solidify themselves as one of the NFL's top safety duos. Each safety started all 16 games, a first for the team since 2010. Byard's five interceptions tied for the second-highest total among all NFL safeties, and only four teams had more interceptions from their safeties than the six combined from Byard and Vaccaro during the regular season. In the playoffs, Byard and Vaccaro each notched an interception in a divisional round win at Baltimore.

As a defensive assistant focused on the safeties in 2018, Booker helped Byard accumulate four interceptions and worked to acclimate Vaccaro to the Titans defense after the veteran was added during training camp. The Titans ranked sixth in the NFL in passing defense (216.9 yards per game), and they ranked eighth in the league with an opponent passer rating of

Prior to joining the Titans, Booker coached safeties and special teams for Nebraska in 2017.

Booker spent seven years at Notre Dame, first as an offensive intern from 2010-11 and then as tight ends and special teams coordinator from 2012-16. During his time in South Bend, the Fighting Irish participated in six bowl games, including the 2012 BCS National Championship Game and the 2015 Fiesta Bowl. In 2012, tight end Tyler Eifert won the John Mackey Award and was a consensus first team All-American. Eifert, along with tight ends Ben Koyack and Troy Niklas, were all drafted in the NFL after playing under Booker.

On special teams under Booker's watch, kicker Kyle Brindza set Notre Dame career records for field goals (57), field-goal attempts (81) and 50-yard field goals (four), while also establishing the top three single-

season point totals by a kicker in Irish history. From 2015-16, Booker's special teams units scored six touchdowns, including four in 2015, which was the most by a Notre Dame team since 2000. The previous year (2014), Notre Dame led the nation in blocked kicks.

Booker was the secondary coach at Western Kentucky in 2009 after playing and coaching under former Titans defensive coordinator Dean Pees at Kent State. After playing in the secondary for the Golden Flashes when Pees was the head coach, he joined the coaching staff as a graduate assistant from 2003-04 and then served as the secondary coach from 2005-08. In that time, he developed a pair of NFL Draft picks in Jack Williams and Usama Young and helped Kent State rank first or second in the MAC in pass efficiency defense, pass defense and interceptions in 2006.

The Pittsburgh, Pa., native was a four-year letter winner for the Golden Flashes from 1999 to 2002, and he was named to the MAC all-academic team in 2001. He earned his bachelor's in business administration from Kent State in 2003, and his master's in sport studies in 2006.

He and his wife, Jennifer, have one daughter, Morgan.

Scott Booker's Coaching Timeline:

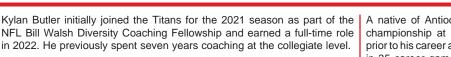
Safeties, Tennessee Titans 2020-22:

2018-19: Defensive Assistant, Tennessee Titans

2017: Safeties and Special Teams Coordinator, Nebraska 2012-16: Tight Ends and Special Teams Coordinator, Notre Dame

2010-11: Offensive Intern, Notre Dame 2009: Secondary, Western Kentucky 2005-08: Defensive Backs. Kent State 2003-04: Graduate Assistant, Kent State

KYLAN BUTLER OFFENSIVE ASSISTANT



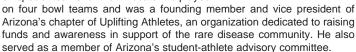
Prior to his arrival in Tennessee, Butler spent two seasons coaching wide receivers at Morehead State University. He also served as co-special teams coordinator in 2019 and was promoted to associate head coach for 2020-21.

After Morehead State's fall 2020 season was postponed due to the COVID-19 pandemic, the team played in the spring of 2021. Butler helped wide receiver BJ Byrd earn unanimous first-team All-Pioneer League honors as the senior finished as the conference's leader with eight touchdown receptions.

Butler spent two years at Glenville (W.Va.) State College, first as running backs coach in 2017 and then as offensive coordinator/wide receivers coach in 2018.

Butler began his coaching career at his alma mater, the University of Arizona, breaking in with Rich Rodriguez's staff in 2014 and spending three total seasons as an offensive graduate assistant. He worked with the receivers while assisting with all facets of the offense and recruiting as part of two bowl teams and one division championship team (2014).

A native of Antioch, Calif., he won a state championship at De La Salle High School prior to his career at Arizona. Butler appeared in 35 career games as a running back and on special teams for the Wildcats. He played



Butler earned his bachelor's degree in social behavior and human understanding in May 2013 and earned his master's in educational psychology in December 2016.

He and his girlfriend, Brianna Dahlquist, have a daughter, Morgan.

Kylan Butler's Coaching Timeline:

2021-22: Offensive Assistant, Tennessee Titans

2020: Associate Head Coach/Wide Receivers, Morehead State
 2019: Wide Receivers /Co-Special Teams Coordinator, Morehead State

2018: Offensive Coordinator/Wide Receivers, Glenville State

2017: Running Backs, Glenville State

2014-16: Offensive Graduate Assistant, University of Arizona

KEITH CARTER OFFENSIVE LINE

Keith Carter is in his fifth season as the Titans offensive line coach, his 10th season coaching in the NFL and his 17th total season in coaching.

In Carter's first four seasons coaching the offensive line, the Titans ranked second in the NFL in rushing offense, averaging 143.7 ground yards per game. No player had more rushing yards (5,563) or rushing touchdowns (55) than Tennessee's Derrick Henry during that period.

In 2021, injuries forced the Titans use seven different starting offensive line combinations, including five different starters at left tackle. However, the offense managed to finish fifth in rushing, averaging 141.4 rushing yards per game. Left guard Rodger Saffold III was named to his first career Pro Bowl.

In 2020, while using three different starting left tackles, the Titans had the NFL's second-ranked rushing offense (168.1 yards per game), and the unit's 25 sacks allowed was the sixth-best number in the league. Three of the team's regulars on the offensive line by the end of the season established new career highs in starts: right tackle Dennis Kelly (16), left tackle David Quessenberry (six) and right guard Nate Davis (16). The unit helped Henry (2,027 rushing yards) lead the NFL in rushing for the second consecutive year and record the fifth-highest single-season rushing total in NFL history.

In 2019, the Titans offense finished third in the NFL in rushing (138.9 yards per game) with Henry leading the league in rushing yards (1,540). The offensive line protected NFL Comeback Player of the Year Ryan Tannehill as the veteran quarterback led the NFL with a 117.5 passer rating. Davis,

a third-round rookie, started 15 consecutive games (including playoffs) at right guard.

In 2018, a season in which the offense implemented a new blocking scheme, the

Titans used five different starting offensive line combinations due to injuries. Nevertheless, the Titans had the seventh-ranked rushing offense in the NFL (126.4 yards per game), as Henry finished second in the AFC with 1,059 rushing yards and placed third in the NFL with 12 rushing touchdowns. Left tackle Taylor Lewan was named to the Pro Bowl following the 2018 campaign.

Carter joined the Titans after three campaigns with the Atlanta Falcons. He spent 2015 and 2016 as Atlanta's assistant offensive line coach and 2017 as the running backs coach. The 2017 Falcons tied for the NFL's seventh-best rushing average (4.30 yards per carry) and tied for the 11th-highest total of carries of at least 10 yards (50). Running backs Devonta Freeman and Tevin Coleman combined for 1,493 yards and 12 rushing touchdowns.

The offensive line for the 2016 NFC Champion Falcons protected NFL MVP quarterback Matt Ryan (4,944 passing yards and 38 touchdowns) and paved the way for the fifth-best rushing attack in the NFL (120.5 yards per game).

Prior to joining the Falcons, Carter was the offensive line/run game coach in 2014 at San Jose State, where the Spartans ran for 1,696 yards and 11 touchdowns while averaging 141.3 yards per game on the ground.



Carter tallied two seasons (2012-13) as the offensive quality control coach for the Seattle Seahawks, including Seattle's march to a Super Bowl XLVIII Championship at the end of the 2013 campaign.

Additionally, Carter had coaching stops at the University of San Diego (tight ends, 2009; offensive line, 2010-11), University of Redlands (offensive line, 2007-08), Wagner College (tight ends, 2006) and UCLA (undergraduate assistant, 2005). He played tight end, H-back and fullback at UCLA (2001-

A native of Downingtown, Pa., he is the grandson of Pro Football Hall of Fame defensive end Gino Marchetti, who spent 13 years with the Baltimore

He and his wife, Kristin, have two daughters: Kayla and Kamryn.

Keith Carter's Coaching Timeline:

Offensive Line, Tennessee Titans 2018-22: 2017: Running Backs, Atlanta Falcons 2015-16: Assistant Offensive Line, Atlanta Falcons

2014: Offensive Line/Run Game, San Jose State 2012-13: Offensive Quality Control, Seattle Seahawks 2010-11: Offensive Line, University of San Diego 2009: Tight Ends, University of San Diego 2007-08: Offensive Line, University of Redlands

Tight Ends, Wagner College 2006 2005: Undergraduate Assistant, UCLA

RYAN **Crow** OUTSIDE LINEBACKERS



In 2021, Titans outside linebackers accounted for 19 total sacks, including 12 sacks by Harold Landry III, who led the team, set a career high and ranked 10th in the NFL. Landry, who was named to his first career Pro Bowl, became the first Titans player to record double-digit sacks in a season since Brian Orakpo (10.5) in 2016 and the first Titans player with 12 sacks in a season since Jason Babin (12.5) in 2010. With 75 tackles. Landry joined Micah Parsons, Aaron Donald and Cameron Heyward as the only NFL players in 2021 to post at least 75 tackles and 10 sacks. Crow also worked with defensive end Denico Autry, who tied his career high and finished second on the team with nine sacks.

In 2020, Crow assisted with a special teams unit that was forced to use three punters, two kickers and two long snappers in games. Punter Brett Kern's 59.5 percent (22 of 37) of punts placed inside the 20 was the best of any player with at least 30 punts in a season since 1991. Stephen Gostkowski's seven 50-yard field goals established a new franchise record, and Gostkowski's 46 extra points ranked fourth in club annals.

With Crow working on the defensive side of the ball from 2018 through 2019, the Titans ranked fifth in the NFL in scoring defense (19.8 points per game). The 2018 unit finished sixth in the league in passing defense (216.9 yards per game), and the 2019 Titans were eighth in third-down defense (36.3 percent).

In 2017, Crow was a graduate assistant at Ohio State, where he primarily worked with linebackers.



Prior to his time in Columbus, Crow spent three seasons at Baldwin Wallace University. He worked with the offensive line in 2014 and was promoted to offensive coordinator/offensive line coach for the 2015 and 2016 campaigns.



He also logged three years of experience at Purdue, beginning in 2011 as the Boilermakers assistant strength coach and then as a graduate assistant working with the offensive line from 2012-13.

A native of Findlay, Ohio, Crow went from a walk-on to a scholarship linebacker at Bowling Green State University (2007-10). He graduated from BGSU with a degree in exercise science in 2011 and joined the University of Florida for one spring as a strength intern.

He and his wife, Holly, reside in Nashville.

Ryan Crow's Coaching Timeline:

2021-22: Outside Linebackers, Tennessee Titans 2020: Assistant Special Teams, Tennessee Titans 2018-19: Defensive Assistant, Tennessee Titans 2017: Graduate Assistant/Defense, Ohio State

2015-16: Offensive Coordinator/Offensive Line Coach, Baldwin Wallace

University

2014: Offensive Line Coach, Baldwin Wallace University 2012-13: Graduate Assistant/Offensive Line, Purdue 2011: Assistant Strength & Conditioning Coach, Purdue 2011:

Strength Intern, Florida

TONY **DEWS**RUNNING BACKS



Tony Dews is in his fifth season with the Titans as running backs coach after spending 20 years in the college coaching ranks. He has experience coaching every offensive and defensive position group other than quarterbacks during his career.

From 2018 through 2021, Dews' first four seasons with the Titans, no NFL player had more rushing attempts, yards or touchdowns than Tennessee's Derrick Henry, who carried the football 1,115 times for 5,563 yards with 55 scores in that period. As a team, the Titans ranked second in the NFL in rushing during those four seasons, averaging 143.7 ground yards per contest.

In 2021, the Titans were fifth in rushing offense, averaging 141.4 rushing yards per game. Henry ranked ninth in the NFL with 937 rushing yards despite missing nine games. With Henry out, D'Onta Foreman (566 rushing yards) and Dontrell Hilliard (350) each set career highs in rushing yards. From Week 12 to Week 18, Foreman ranked sixth in the NFL with 482 rushing yards.

The 2020 Titans fielded the NFL's second-ranked rushing offense (168.1 yards per game), while Henry became the first player since LaDainian Tomlinson (2006-07) to lead the NFL in rushing yards in consecutive years. Henry, who produced the eighth 2,000-yard rushing season in league history, ranked fifth on the league's all-time single-season leaderboard and set a franchise record with 2,027 rushing yards. His 17 rushing touchdowns set a career high and finished as the second-best total in franchise history behind Earl Campbell's 19 rushing touchdowns in 1979. Among a slew of accolades, Henry was named the Associated Press NFL Offensive Player of the Year.

In 2019, the Titans offense finished third in the NFL in rushing (138.9 yards per game). Henry was named to the Pro Bowl and added second-team Associated Press All-Pro honors after leading the NFL with 1,540 rushing yards, which also was the fourth-highest total in franchise history. With 16 rushing touchdowns, Henry tied for the NFL lead (Aaron Jones) and at the time ranked second in team history (19 by Campbell in 1979). Over the final six games of the regular season plus three playoff appearances, Henry registered seven 100-yard games. During a three-game stretch (Dec. 29 at Houston, Jan. 4 at New England and Jan. 11 at Baltimore), he became the first player in NFL history to rush for at least 180 yards in three consecutive regular season and/or postseason games.

In 2018, the Titans finished with the NFL's seventh-ranked rushing offense (126.4 yards per game) after Dews helped implement a new scheme. Henry ranked second in the AFC with 1,059 rushing yards and third in the NFL with 12 rushing touchdowns. Henry's 238 rushing yards against Jacksonville on Dec. 6 set a new franchise record and made up the highest single-game total in the NFL since 2012. In the same game, Henry became the second player in NFL history (Tony Dorsett) with a 99-yard touchdown run.

Additionally, Dion Lewis' 517 rushing yards in 2018 were the second most of his career, and his 59 receptions and 400 receiving yards set career highs. Lewis' 917 scrimmage yards made up the second-highest total of his career.

In 2017, Dews was the running backs coach at West Virginia University. Under his tutelage, Justin Crawford totaled 1,061 rushing yards (5.6 avg.) and seven touchdowns, while the Mountaineers rushed for 1,954 yards as an offense.

The 2017 campaign was Dews' third stint at West Virginia. He originally arrived in Morgantown as a graduate assistant in 1999 and worked with the offensive line and defensive backs through 2001. Then, in 2007, he returned to coach the wide receivers.

Dews spent five years (2012-16) at the University of Arizona coaching wide receivers. He was a part of four consecutive bowl teams from 2012-15, and in 2016, three of his receivers averaged more than 15 yards per reception, while four had at least 20 receptions.

Dews coached tight ends at the University of Pittsburgh in 2011, following a three-year stint at Michigan as wide receivers coach (2008-10). He also spent time as the linebackers coach at UNLV (2006); special teams coordinator/tight ends (2005) and tackles/tight ends coach (2004) at Central Michigan; defensive line coach at Holy Cross (2003); offensive line coach at California (Pa.) (2002); and defensive line coach at Millersville (1998).

A native of Reston, Va., Dews played tight end at Liberty University from 1992-95 and was the Flames' leading receiver among tight ends his final two years. He graduated from Liberty in 1997 and earned a master's degree from West Virginia in 2001.

He and his wife, Tamika, have four daughters: Savannah, Sierra, Sydney and Sienna.

Tony Dews' Coaching Timeline:

2018-22: Running Backs, Tennessee Titans 2017: Running Backs, West Virginia

2012-16: Wide Receivers, University of Arizona

2011: Tight Ends/Recruiting Coordinator, University of Pittsburgh2008-10: Wide Receivers/Punt Team Coordinator, Michigan

2007: Wide Receivers, West Virginia

2006: Vide Receivers, West Virginia
Linebackers/Special Teams, UNLV

2005: Special Teams Coordinator/Tight Ends, Central Michigan

2004: Tackles/Tight Ends, Central Michigan

2003: Defensive Line, Holy Cross2002: Offensive Line, California (Pa.)

1999-2001: Graduate Assistant/Offensive Line/Defensive Backs, West

Virginia

1998: Defensive Line, Millersville

FRIK FRAZIER OFFENSIVE SKILL ASSISTANT

Erik Frazier is in his second season with the Titans in 2022 after spending seven years coaching in the college ranks.

In 2021, Frazier contributed to an offense that ranked fifth in rushing (141.4 yards per game) eighth on third down (43.6 percent), fifth in the red zone (63.9 percent) and first in goal-to-go efficiency (87.5 percent).

Frazier has had three previous stints in the NFL as a participant in the Bill Walsh Diversity Coaching Fellowship program, including stops with the Kansas City Chiefs (2017), Minnesota Vikings (2018) and the New York Giants (2019).

From 2019 to 2020, Frazier was the wide receivers coach and passing game coordinator at Montana State. The 2019 Bobcats advanced to the FCS playoff semifinals and finished with a No. 4 national ranking, as wide receiver Kevin Kassis received third-team All-Conference recognition. Wide receiver Travis Jonsen was a first-team All-Big Sky All-Purpose selection prior to joining the Tampa Bay Buccaneers. The university's 2020 campaign was canceled due to the COVID-19 pandemic.

Frazier spent 2018 as the wide receivers coach at Western Illinois, where he helped construct a Leathernecks passing attack that produced three receivers with at least 600 receiving yards and three receivers with at least 40 catches. Senior Isaiah LeSure (615 receiving yards) was named second team All-Missouri Valley Football Conference, while junior receiver John Brunner (625 receiver yards) was named to the All-MVFC Newcomer Team.

Following a season as wide receivers coach at Dayton in 2016, Frazier worked as a graduate assistant at Northwestern University in 2017, helping the Wildcats finish second in the Big 10 West and ending the campaign as Music City Bowl champions.



From 2014 to 2015, he coached at Delaware Valley, initially as receivers coach in 2014 before adding quarterbacks to his responsibilities the following season. Under Frazier's watch in 2014, wide receiver

Rasheed Bailey earned first-team All-MAC, first-team All-America and Maxwell Award Tri-State Player of the Year honors prior to a professional career in the NFL and CFL. In 2015, Delaware Valley wide receiver Tyler Bing was a second-team All-MAC selection.

Frazier earned Division II All-America honors as a wide receiver and team captain at Kutztown University in 2011. During the same season he also won first-team All-Pennsylvania State Athletic Conference and third-team Don Hansen All-Region recognition, leading the team to its first PSAC championship in school history. In 2010, he was named second-team All-PSAC and second-team Daktronics All-Region.

He received his bachelor's degree in sports management from Kutztown in 2011, followed by a master's in policy studies from Delaware Valley in 2016.

Frazier is a native of Philadelphia, Pa., and married to Christina.

Erik Frazier's Coaching Timeline:

2021-22: Offensive Skill Assistant, Tennessee Titans

2019-20: Wide Receivers/Passing Game Coordinator, Montana State

2018: Wide Receivers, Western Illinois2017: Graduate Assistant, Northwestern

2016: Wide Receivers, Dayton

2015: Quarterbacks/Wide Receivers, Delaware Valley

2014: Wide Receivers, Delaware Valley

JASON HOUGHTALING OFFENSIVE LINE ASSISTANT

Jason Houghtaling (name pronounced "HO-tail-ing") is in his second season with the Titans in 2022 after 14 years of collegiate coaching experience, including five seasons as the head coach at Wagner. He arrived in Tennessee after spending 2020 as the offensive line coach at Colgate.

In 2021, injuries forced the Titans to use seven different starting offensive line combinations, including five different starters at left tackle. However, the offense managed to finish fifth in rushing, averaging 141.4 rushing yards per game. Left guard Rodger Saffold III was named to his first career Pro Bowl.

Houghtaling had three different stints at Wagner, gaining experience as a running backs coach (2006), offensive line coach (2007-09), offensive coordinator (2011-12) and associate head coach/offensive coordinator (2014) prior to his tenure as head coach from 2015 to 2019.

During his time as Wagner's head coach, he coached 28 All-Northeast Conference selections, including Greg Senat, who he helped develop into a sixth-round pick in the 2018 NFL Draft by the Baltimore Ravens, and Matt Diaz, who was signed by the Titans as a rookie free agent in 2018.



Houghtailing's teams also produced a twotime conference Defensive Player of the Year in Cam Gill and the nation's secondleading rusher in 2018 in Ryan Fulse.

egner's offensive coordinator, the

In Houghtaling's three total seasons as Wagner's offensive coordinator, the Seahawks amassed a 16-6 NEC record with a pair of league titles.

Known as "Hoss" to players and fellow coaches, Houghtaling was a Wagner assistant coach from 2006 to 2009, before becoming head coach at Hudson Valley Community College in 2010. Following one season as head coach of the Vikings, he returned to Wagner as offensive coordinator in 2011, where he spent two seasons, including the 2012 NEC Championship campaign. He spent 2013 as the offensive coordinator at Cornell before heading back to Wagner the next season.

During the 2013 campaign at Cornell, Houghtaling coached quarterback Jeff Mathews, who led the Ivy League in attempts, completions and passing yards, before signing a rookie free agent contract with the Atlanta Falcons.

In 2012, Houghtaling tutored Wagner's record-setting quarterback Nick

Doscher, who finished his career ranked first in school history and second in conference history with 8,404 yards of total offense. Doscher's 6,100 passing yards also established a team record. Additionally, the team's running back, Dominique Williams, would eventually enter the NFL.

A native of Windsor, N.Y., Houghtaling got his start in coaching at his high school alma mater, Windsor Central High School, where he spent two seasons working with the offensive line and linebackers. He then went to Milford Academy (Berlin, N.Y.) for two seasons as defensive coordinator, defensive line coach, and strength and conditioning coach.

A 2004 graduate of the University of Binghamton with a degree in history, Houghtaling earned a master's in education from Wagner in 2009. He originally attended Lafayette as a defensive lineman before injuries cut short his playing career and he transferred to Binghamton.

He and his wife, Mary, are the parents of two daughters: Abbie and Emma.

Jason Houghtaling's Coaching Timeline:

2021-22: Offensive Line Assistant, Tennessee Titans

2020: Offensive Line, Colgate **2015-19:** Head Coach, Wagner

2014: Associate Head Coach/Offensive Coordinator, Wagner

2013: Offensive Coordinator, Cornell
2011-12: Offensive Coordinator, Wagner
2010: Head Coach, Hudson Valley
2007-09: Offensive Line, Wagner
2006: Running Backs, Wagner

TIM KELY PASSING GAME COORDINATOR

Tim Kelly is in his first season with the Titans and his ninth season coaching in the NFL. He was hired in 2022 after spending eight seasons with the Houston Texans, including three campaigns as the team's offensive coordinator.

Kelly joined the Texans in 2014 as an offensive quality control coach and added assistant offensive line duties in 2016. He served as tight ends coach from 2017 to 2018, and in 2019, he was promoted to offensive coordinator, a title he held through 2021 while also coaching quarterbacks in 2020. During his time in Houston, the Texans won the AFC South title on four occasions (2015-16, 2018-19).

In 2021, third-round rookie quarterback Davis Mills appeared in 13 games with 11 starts for the Texans. He set a franchise rookie record with 2,664 passing yards, completing 263 of 394 attempts (66.8 pct.) for 16 touchdowns, 10 interceptions and a 88.8 passer rating. Mills led the NFL with a 116.8 passer rating in the red zone. Additionally, veteran wide receiver Brandin Cooks recorded a career-high 90 receptions for 1,037 yards and six touchdowns.

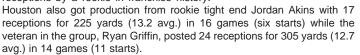
In 2020, the Texans offense led the NFL in yards per reception (12.6) and yards per play (6.4), while quarterback Deshaun Watson led the NFL and set the franchise's single-season record with 4,823 passing yards. Watson also ranked first in yards per attempt (8.9), second in passer rating (112.4) and third in completion percentage (70.2).

In Kelly's first season as offensive coordinator in 2019, the Texans put together a 10-6 regular season and captured the AFC South title. Houston added several pieces that Kelly worked into the offense, including tackle Laremy Tunsil, wide receiver Kenny Stills, and running backs Duke Johnson and Carlos Hyde. Tunsil was named to his first career Pro Bowl, while Hyde put together the first 1,000-yard season of his six-year career. The Texans had three Pro Bowl selections on offense: Tunsil, Watson and wide receiver DeAndre Hopkins. Houston finished the season with a 3,500-yard passer (Watson), a 1,000-yard rusher (Hyde) and a 1,000-yard receiver (Hopkins) for the first time since 2012. The Texans tied the team record for most overall touchdowns scored (46) in a single season and set franchise records for highest red-zone touchdown percentage (64.2) and fewest three-and-outs (24).

In 2018, the Texans captured an AFC South title with an 11-5 record, which marked the second-most wins in a season in franchise history and the first season with double-digit wins since 2012. Under Kelly, rookie tight end



Jordan Thomas posted 20 receptions for 215 yards (10.8 avg.) and four touchdowns in 16 games (10 starts), matching Andre Johnson for the second-most touchdown receptions by a rookie in franchise history.



In Kelly's first season overseeing tight ends in 2017, mainstays C.J. Fiedorowicz (five games) and Griffin (seven games) were limited to the fewest games of their respective careers after landing on injured reserve. In their stead, second-year tight end Stephen Anderson led the group with career highs of 25 receptions for 342 receiving yards (13.7 avg.) and a touchdown. The Texans tied for the fewest dropped passes in a single season in franchise history with only 14. The Texans scored 30 or more points six times, which tied the franchise record (2012). Houston also threw for the third-most passing touchdowns in a single season in franchise history (28) and the most 25-plus-yard completions in a single season in franchise history (38).

Kelly helped the Texans win back-to-back AFC South division championships in 2015-16 and post three straight winning seasons—both firsts in franchise history. In Kelly's first three years with the team, the Texans ranked third in the AFC and sixth in the NFL in rushing (119.8 yards per game).

In 2016, the offensive line paved the way for running back Lamar Miller to become just the fourth player in team history to eclipse 1,000 yards on the ground despite starting six different combinations along the offensive line and playing just one full game with both starting tackles. After finishing 9-7, the Texans won their Wild Card matchup with the Oakland Raiders and advanced to the Divisional Round for the third time in franchise history.

In 2015, Houston claimed its first AFC South division championship since 2012 and became the first NFL team since 1950 to earn a trip to the postseason with four different starting quarterbacks winning at least one regular season game.

The 2014 Texans ranked fifth in the NFL in rushing yards per game (135.1) and eighth in average time of possession (30:53). Ryan Fitzpatrick started 12 games and posted then-single-season career highs in passer rating (95.3) and completion percentage (63.1).

Prior to his NFL coaching career, Kelly was at Penn State, where he served as a graduate assistant after having held the same position at Ball State in 2011.

Before he went to Ball State, Kelly was the defensive coordinator, defensive line coach and recruiting coordinator at Minnesota State-Moorhead for the 2010 season.

Kelly spent the 2008-09 seasons at Illinois-Wesleyan, where he was the defensive line coach for the 2009 CCIW Championship team that ranked ninth among all defenses at the NCAA Division-III level. He also coached two first-team all-conference selections.

Kelly played defensive tackle at Eastern Illinois, starting all 48 games in his collegiate career and serving as the team's captain in 2007. He was named to the Capital One Academic All-District V Team in 2006 and 2007.

A native of Chicago Heights, Ill., Kelly starred at Marian Catholic High School, where he is a member of the East Suburban Catholic Conference Hall of Fame. He received his bachelor's degree in sports administration from Eastern Illinois in 2008 and his master's degree in sport management from Illinois State in 2010.

His brother, Dennis, is an NFL offensive lineman who spent five seasons with the Titans.

Kelly and his wife, Katie, have two daughters, Norah and Quinn.

Tim Kelly's Coaching Timeline:

2022: Passing Game Coordinator, Tennessee Titans2021: Offensive Coordinator, Houston Texans

2020: Offensive Coordinator/Quarterbacks. Houston Texans

2019: Offensive Coordinator, Houston Texans

2017-18: Tight Ends, Houston Texans

2016: Offensive Quality Control/Asst. Offensive Line, Houston Texans

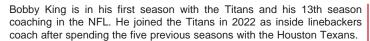
2014-15: Offensive Quality Control, Houston Texans

2012-13: Graduate Assistant, Penn State2011: Graduate Assistant, Ball State

2010: Defensive Coordinator/Defensive Line, Minnesota State-Moorhead

2008-09: Defensive Graduate Assistant, Illinois Wesleyan

BOBBY KING INSIDE LINEBACKERS



King totaled eight seasons with the Texans, originally from 2011 to 2013 before he rejoined the staff in 2017. During his second stint with the team, he coached linebackers in 2017, inside linebackers from 2018 to 2020 and finally the defensive line in 2021.

During King's final season in Houston, he helped second-year defensive lineman Jonathan Greenard post a team-high eight sacks. His rate of one sack for every 25.1 pass rushing downs he played was the fourth-highest rate in the league among players with at least 150 pass-rushing snaps.

In 2020, inside linebacker Zach Cunningham led the NFL with a career-high 163 total tackles under King. It was the second-highest total by a Texans player in a single season, and Cunningham became the first player in franchise history with at least 160 total tackles and five tackles for loss in a season. After Benardrick McKinney was injured in Week 4, Tyrell Adams stepped into the starting lineup and set single-season career highs in several categories, including tackles (121) and games started (12). From Weeks 5-17, Adams totaled the second-most tackles (119) in the NFL, trailing only Cunningham (120).

King's 2019 unit was headlined by a breakout season from Cunningham, whose 137 total tackles marked the seventh-most in the NFL, the fourth-highest single-season total in franchise history and most since DeMeco Ryans in 2006. Cunningham also set new career highs in tackles for loss (seven), quarterback hits (three) and sacks (two). McKinney (101 tackles) and Cunningham combined for the most tackles by a pair of Houston teammates since 2009.

Under King's tutelage in 2018, McKinney was named to his first career Pro Bowl. Cunningham established himself in his second NFL season by tying McKinney for the team lead with 105 total tackles and notching his first career interception, which he returned for a touchdown. King's unit helped the Texans defense lead the NFL in opponent average rushing yards per carry (3.44) and yield the third-fewest rushing yards (1,323) in the league.

Houston allowed just 19.8 points per game in 2018, including an NFL-best 17.3 points per game from Week 5-17.

In 2017, King guided rookie inside linebackers

Cunningham and Dylan Cole to standout campaigns. Cunningham played in all 16 games and notched 82 total tackles, good for second among all NFL rookies and fourth in franchise history among rookies. Cole posted two interceptions, including one returned for a touchdown, making him the only college free agent with a pick-six in 2017. Meanwhile, outside linebacker/ defensive end Jadeveon Clowney set single-season career highs in several categories, including sacks (9.5), while making his second straight Pro Bowl appearance. The defense's 85 total tackles for loss ranked fourth in franchise history.

King spent 2014 through 2016 as the assistant linebackers coach for the San Diego Chargers. In 2016, rookie inside linebacker Jatavis Brown led the Chargers with 76 total tackles to go along with 3.5 sacks. Second-year inside linebacker Denzel Perryman also set his single-season career high with 71 total tackles in addition to two sacks, one interception and eight tackles for loss. As a unit, Chargers linebackers forced the third-most fumbles in the NFL with 11 total in 2016.

In 2015, Chargers outside linebacker Melvin Ingram led the team and tied for 12th in the NFL with 10.5 sacks. Additionally, inside linebacker Manti Te'o led the team in total tackles with a single-season career-high 82 in 12 games. Chargers linebackers combined for 49 tackles for loss in 2015, second most in the NFL.

Before joining the Chargers, King had his first stint in Houston, including two years (2012-13) as the assistant linebackers coach. During the 2013 season, Texans inside linebacker Darryl Sharpton led the team and set a career high with 87 tackles. Additionally, outside linebacker Brooks Reed posted career highs in tackles (56) and tackles for loss (nine).

In 2012, despite numerous injuries, Texans linebackers were an integral part of the NFL's seventh-ranked defense. Inside linebacker Bradie James led the unit with 105 tackles, while veterans Tim Dobbins, Sharpton and



Barrett Ruud helped shore up the middle of the defense. On the outside, rookie Whitney Mercilus tied Brooks Reed's rookie record with six sacks, while Reed totaled 42 tackles and 2.5 sacks despite missing four games with a groin injury.

King started with the Texans in 2011 as a defensive assistant. That season, he was part of the third-largest defensive turnaround since the 1970 AFL-NFL merger as the Texans finished the year ranked second in the league in total defense, giving up 285.7 yards per game, after allowing 376.9 yards per game and ranking 30th in 2010.

King secured his first NFL job with Dallas in 2010 as the defensive quality control/assistant linebackers coach. He spent one season with the Cowboys working directly under Reggie Herring and Wade Phillips.

Prior to entering the NFL as a coach, King spent seven seasons in the college ranks. In 2005, he landed his first full-time job as a defensive line coach at West Texas A&M, where he was part of a team that captured the Lone Star Conference championship and earned the school's first-ever NCAA Division II playoff appearance. He then coached for two seasons at Baylor (2006-07), where he worked with the defensive line as a graduate assistant before returning to West Texas A&M as the defensive line coach for two seasons (2008-09). In 2009, the Buffaloes reached their first bowl game since 1967.

A native of Louisville, Ky., King was a three-year letter winner and a twoyear starter on the defensive line at the University of Texas-El Paso from 1998 to 2000. It's also where he made his start in coaching, serving as a student assistant working with the defensive line from 2002-03.

King and his wife, Elizabeth, have a son, Jackson Robert, and a daughter, Chloe Elizabeth.

Bobby King's Coaching Timeline:

2022: Inside Linebackers, Tennessee Titans
2021: Defensive Line, Houston Texans
2018-20: Inside Linebackers, Houston Texans

2017: Linebackers, Houston Texans

2014-16: Assistant Linebackers, San Diego Chargers
2012-13: Assistant Linebackers, Houston Texans
2011: Defensive Assistant, Houston Texans

2010: Defensive Quality Control/Assistant Linebackers, Dallas Cowboys

2008-09: Defensive Line, West Texas A&M

2006-07: Graduate Assistant (Defensive Line), Baylor

2005: Defensive Line, West Texas A&M2002-03: Student Assistant, Texas-El Paso

ZAK KUHR Inside linebackers assistant

Zak Kuhr (pronounced "COOR") is in his third season coaching in the NFL. He was hired in 2020 as a quality control coach to work with the Titans defense and became the inside linebackers assistant in 2021.

In 2021, the rotation at inside linebacker included Rashaan Evans, Jayon Brown, David Long Jr. and Zach Cunningham. The quartet accounted for 212 total tackles and five interceptions, including Long's career highs of 75 tackles and two interceptions. After being claimed off waivers from Houston late in the season, Cunningham started the final four games of the regular season and led the defense over that stretch with 25 tackles. In the team's divisional playoff contest, Cunningham led the defense with 10 tackles.

Prior to joining the Titans, Kuhr spent the 2019 season at the University of Texas with head coach Tom Herman. The Longhorns finished with an 8-5 record, including a win in the Valero Alamo Bowl. They were 25th in the final Associated Press Top 25 rankings.

Kuhr was with head coach Everett Withers for two years at Texas State (2017-18). In his first season with the Bobcats, during which time he was the co-offensive coordinator and running backs coach, Texas State's offense averaged over 389 yards of total offense and nearly 23 points during the final five games after netting just 304 yards and 13.4 points per contest in the first seven games. Kuhr also coached a trio of running backs (Anthony Taylor, Anthony Smith and Robert Brown, Jr.) who combined for over 1,200 yards and five touchdowns. He was promoted to assistant head coach/offensive coordinator/running backs coach for the 2018 season.

Before his time at Texas State, Kuhr had a one-year stop in 2016 at Rutgers, where he was the Scarlet Knights' running backs coach.

After spending 2013 as a graduate assistant at Old Dominion, where he worked with the running backs and special teams, Kuhr completed two campaigns (2014-15) on the coaching staff at James Madison. He served as the co-offensive coordinator and running backs coach for the Dukes in 2015 after being hired as running backs coach the previous year. In 2015,



James Madison finished with a 9-3 record, advanced to the second round of the FCS playoffs, leading the country in third-down efficiency (54 percent) while ranking second in scoring offense (44.3 points per game)

and third in total offense (528.8 yards per game).

He was an intern under Urban Meyer at Ohio State for two seasons (2011-12), working with running backs and special teams units. It was there that he first worked with current Titans head coach Mike Vrabel, who was an assistant for the Buckeyes at the time. Kuhr helped mentor running back Carlos Hyde, who went on to earn All-American honors.

A native of Jacksonville, Fla., Kuhr launched his coaching career in his hometown at a young age. He first worked as an assistant coach at Mandarin High School and Westside High School, where he served as offensive coordinator. He then spent two seasons (2009-10) as special teams coordinator at Edward Waters College.

Kuhr earned his bachelor's degree in sports management at Florida in 2013.

Zak Kuhr's Coaching Timeline:

2021-22: Inside Linebackers Assistant, Tennessee Titans

2020: Quality Control, Tennessee Titans

2019: Assistant Coach, Texas

2018: Assistant Head Coach/Offensive Coordinator/Running Backs,

Texas State

2017: Co-Offensive Coordinator/Running Backs, Texas State

2016: Running Backs, Rutgers

2015: Co-Offensive Coordinator/Running Backs, James Madison

2014: Running Backs, James Madison2013: Graduate Assistant, Old Dominion

2011-12: Intern, Ohio State

2009-10: Special Teams Coordinator, Edward Waters

CLINTON MCMILLAN DEFENSIVE LINE ASSISTANT



Clinton McMillan is in his second season with the Titans and his first year as defensive line assistant. He initially joined the Titans in 2021 as a defensive assistant as part of the NFL's Bill Walsh Coaching Fellowship.

In 2021, he primarily worked with the Titans outside linebackers. The group accounted for 19 total sacks, including 12 sacks by Harold Landry III, who led the team, set a career high and ranked 10th in the NFL. Landry was named to his first career Pro Bowl.

In 2020, McMillan spent his only season at Florida State as a senior analyst for a defense that featured nine first-time starters. Linebacker Stephen Dix Jr. earned Freshman All-America honors, while cornerback Asante Samuel Jr. was named first-team All-ACC before becoming a second-round NFL Draft pick by the Los Angeles Chargers. Defensive tackle Marvin Wilson was a second-team all-conference selection.

McMillan was defensive line coach at the University of Tennessee at Martin from 2017 to 2019 and also held defensive run game coordinator and co-special teams coordinator titles in his time with the Skyhawks. He coached four all-conference performers during his tenure: returner Terry Williams and linemen Julian Crutchfield, Jay Murphy and Austin Pickett.

In 2019, he helped UT Martin lead the Ohio Valley Conference with 25 sacks. The Skyhawks ranked among the national leaders in several categories, including blocked kicks (ninth), punt return defense (10th), blocked punts (11th) and defensive touchdowns (11th). Also in 2019, McMillan helped coach the only player in the country with multiple punt return touchdowns (Williams) and the FCS' individual leader in blocked kicks (Korbin Harmon).

During the 2018 season, UT Martin's defense ranked 17th nationally in tackles for loss (7.6 per game). In conference play, the unit ranked second in rushing defense (130.5 yards per game), passing defense (202.1) and total defense (332.4).

In 2017, the Skyhawks ranked in the top 10 nationally in several categories, including first in red-zone defense (60.6 percent), fourth in scoring defense (14.3 points per game), sixth in total defense (273.8 yards

per game) and sixth on third-down conversion (28.7 percent).

McMillan began his coaching career at Sanford Seminole High School and Winter Park High School before serving as a graduate assistant at Weber State from 2012-14. He then moved on to a graduate assistant role at Marshall from 2014-16, helping the Thundering Herd compile a 26-13 record with one conference championship and back-to-back bowl appearances. He was hired as defensive coordinator and secondary coach at Ohio Dominican before his role at UT Martin.

A native of Oviedo, Fla., McMillan played four seasons at the University of Florida, appearing in 48 career games at defensive tackle for the Gators. As a senior, he started in all 13 games and recorded 23 tackles. In 2006, he was a member of the BCS National Championship team under head coach Urban Meyer.

McMillan earned a Bachelor's degree in sociology from the University of Florida in 2007.

Clinton McMillan's Coaching Timeline:

2022: Defensive Line Assistant, Tennessee Titans
2021: Defensive Assistant, Tennessee Titans
2020: Senior Analyst (Defense), Florida State

2017-19: Defensive Run Game Coordinator/Defensive Line/Co-Special

Teams Coordinator, Tennessee-Martin

2017: Defensive Coordinator/Secondary, Ohio Dominican

2014-16: Defensive Graduate Assistant, Marshall

ANTHONY MIDGET SECONDARY

Anthony Midget is in his third year with the Titans as secondary coach and his ninth total season coaching in the NFL. He also has seven seasons of college coaching experience.

In 2021, Midget oversaw the secondary as it added new regular starters at cornerback (Kristian Fulton and Jackrabbit Jenkins), safety (Amani Hooker) and nickel back (Elijah Molden). The defense tied for 10th place in the NFL with 16 interceptions and tied for fourth place in the NFL with 83 passes defensed. Safety Kevin Byard was a first-team All-Pro and Pro Bowl selection with a team-high five interceptions, while Fulton tied for 11th place in the NFL with 14 passes defensed.

In 2020, Titans defense ranked seventh in the NFL with 15 interceptions. Cornerback Malcolm Butler's five combined interceptions in the regular season and postseason tied for fourth in the league. Meanwhile, Byard led the defense and set a career high with 111 tackles.

Prior to his arrival in Tennessee, Midget was Houston's secondary coach for two years (2018-19) following four seasons as the team's assistant



secondary coach (2014-17).

In 2019, Midget directed a defensive backfield that incorporated several new pieces, helping the Texans capture their

second consecutive AFC South title and their fourth in five years. They added safety Tashaun Gipson Sr. and cornerback Bradley Roby in free agency, while corners Vernon Hargreaves and Gareon Conley were acquired during the season. Meanwhile, safety Justin Reid continued to flourish in only his second NFL season.

In Midget's first season overseeing Houston's secondary in 2018, the Texans allowed 19.8 points per game, including an NFL-best 17.3 points per game from Weeks 5-17. Reid quickly blossomed into an impact player in his rookie season, appearing in all 16 games and becoming the first rookie to post a stat line of 81 total tackles, three interceptions (including one returned 101 yards for a touchdown), 10 passes defensed, one quarterback hit, two tackles for loss, one forced fumble, two fumble recoveries and seven special teams tackles since each stat became

officially tracked by the NFL. Midget also helped veteran Kareem Jackson record the best season of his nine-year career with a career-high 17 passes defensed and two interceptions.

In 2017, Houston tied with Cincinnati, Miami and Pittsburgh for the NFL lead with three different defensive backs posting at least one interception and at least one sack—Jackson, Marcus Gilchrist and Eddie Pleasant. Houston had seven different players record an interception.

The Texans won back-to-back AFC South championships in 2015-16 and put together three consecutive winning seasons (2014-16) for the first time in franchise history. Houston's 7-1 record at home and 5-1 record in the division in 2016 both tied franchise records. The team also advanced to the AFC Divisional Round for the first time since 2012.

The Texans finished the 2016 season with the NFL's top-ranked defense for the first time in franchise history, surrendering an average of only 301.3 total net yards per game. They also gave up the fewest first downs (17.0) and second-fewest net passing yards (201.6) per game. Houston was the only team in the NFL to not allow a 300-yard passer in 2016. Safety Quintin Demps led all NFL safeties with a career-high six interceptions, which also tied for the second-most in a single season in Texans history. Cornerback A.J. Bouye set single-season career highs with 62 total tackles and 16 passes defensed, and he became the first player in team history with a pick in back-to-back postseason games.

In 2015, the Texans defense finished third in the NFL in net yards (310.2) and net passing yards allowed per game (210.4), tied for third in passes defensed (90) and tied for seventh in points allowed per game (19.6). The Texans also allowed the fifth-lowest opponent completion percentage (59.0) in the league. They led the league on third down (28.5 percent), surrendering the lowest opponent third-down percentage by any NFL team since the 2003 Titans (27.7).

In 2014, the Texans secondary was involved in 22 of Houston's 34 takeaways and had seven players with either a forced fumble, fumble recovery or interception. The group accounted for nine forced fumbles, five fumble recoveries, 16 interceptions and three interceptions returned for touchdowns.

Prior to joining the Texans, Midget spent the 2013 season at Penn State, where he held the role of safeties coach for head coach Bill O'Brien. In his

lone year at the school, Penn State's pass defense efficiency ranked fifth in the Big Ten, and the Nittany Lions joined Ohio State as the only two teams to have three players rank in the top 20 of passes defensed in the conference.

From 2008 through 2012, Midget served as secondary coach and special teams coordinator (2008-11) before becoming defensive coordinator (2012) at Georgia State. During his tenure, he worked with kick returner Albert Wilson, who led the Colonial Athletic Association with a 25.9 kickoff return average en route to being selected CAA Co-Special Teams Player of the Year in 2012. Midget was also instrumental in the development of punter Lain Vance, who was a third team All-American in 2010.

Midget joined the collegiate coaching ranks as a graduate assistant at Virginia Tech, his alma mater, helping the Hokies win the 2007 Atlantic Coast Conference title. He began his coaching career at Lake Worth (Fla.) High School, where he served as an assistant coach for four seasons (2003-06).

As a player, Midget was a four-year letterman and a three-year starter at cornerback at Virginia Tech. As a senior in 1999, he earned third team All-American honors and first team All-Big East honors, helping the Hokies reach the BCS National Championship Game. He also was named to the Big East All-Academic team and the Athletic Director's Honor Roll. Midget was selected by the Atlanta Falcons in the fifth round (134th overall) of the 2000 NFL Draft.

Midget and his wife, Tresica, have two daughters, Anaiya and Kaylin, and one son, Jalen.

Anthony Midget's Coaching Timeline:

2020-22: Secondary, Tennessee Titans2018-19: Secondary, Houston Texans

2014-17: Assistant Secondary, Houston Texans

2013: Safeties, Penn State

2012: Defensive Coordinator, Georgia State

2008-11: Secondary/Special Teams Coordinator, Georgia State

2007: Graduate Assistant, Virginia Tech

2003-06: Assistant Coach, Lake Worth (Fla.) High School

ROB MOORE WIDE RECEIVERS

Rob Moore is in his fifth season with the Titans as wide receivers coach, his 21st NFL season as a player or coach, and his 14th total season in coaching.

Under Moore's tutelage from 2019 to 2021, wide receiver A.J. Brown led the Titans with 185 receptions, 2,995 receiving yards, a 16.2-yard receiving average and 24 touchdown catches. Since 1970, Brown was only the fourth NFL player to reach all of those numbers within his first three seasons, joining Randy Moss, Jerry Rice and John Jefferson. During those three seasons, Brown ranked seventh in the NFL in receiving average and tied for 10th in touchdown catches.

In 2021, Brown posted a team-best 63 receptions, 869 receiving yards and five touchdown catches, becoming the first player in franchise annals to begin his career with at least 50 receptions and five touchdown receptions in three consecutive seasons. Nick Westbrook-Ikhine set career highs with 38 receptions, 476 receiving yards and four touchdown catches, helping to make up for significant time lost in 2021 by the receiving corps due to injuries. Brown, Julio Jones, Marcus Johnson, Cameron Batson and Racey McMath all had at least one stint on injured reserve.



In 2020, Brown was selected to his first Pro Bowl after leading the team with 70 receptions, 1,075 receiving yards and 11 touchdown catches in 14 games (12 starts). He tied for fifth place in the NFL in

touchdown receptions and joined Drew Bennett (11 in 2004) as the only players in the team's "Titans era" (since 1999) with 10 or more touchdown receptions in a season. Additionally, wide receiver Corey Davis set career highs with 984 receiving yards and five touchdowns and tied his career high with 65 catches.

In 2019, the Titans offense ranked fourth in the NFL in yards per play (6.12) and first in red zone efficiency (75.6 percent). Along the way, Moore helped Brown, a second-round draft pick, put together one of the best seasons by a rookie in franchise annals. Brown led the 2019 NFL rookie class in receiving yards (1,051), tied for the rookie lead in touchdown receptions (eight), and ranked fifth among rookies in receptions (52). Among all rookies in franchise history, Brown ranked third in receiving yards and fifth in receptions, and he tied for the third-highest receiving touchdown total. Among all NFL players in 2019—rookies and veterans—Brown finished

second in receiving average (20.2), behind only the Los Angeles Chargers' Mike Williams (20.4).

Moore oversaw the development of a youthful group in 2018 that included Davis in his second year and and third-year veteran Tajaé Sharpe. Davis led the offense with 65 receptions, 891 receiving yards and four touchdowns, seeing dramatic increases from his rookie campaign (34 catches for 375 yards). His yardage total ranked ninth among all AFC wide receivers.

Prior to arriving in Tennessee, Moore spent three seasons (2015-17) as the Oakland Raiders wide receivers coach. In Oakland, he worked with Amari Cooper and Michael Crabtree, who combined for 435 receptions, 5,446 receiving yards, 43 touchdowns and 17 100-yard games during their three seasons together. With seven touchdowns by Cooper and eight from Crabtree in 2017, the two became the first Raiders teammates since Tim Brown and Rick Dudley from 1997-99 to have at least five touchdown receptions apiece in three consecutive seasons.

In 2016, Cooper (1,153 yards) and Crabtree (1,003) became the first pair of Raiders wide receivers to surpass 1,000 receiving yards in the same season since 2001. Cooper became only the third player in NFL history to surpass 1,000 receiving yards and 70 receptions in each of his first two seasons (2015-16) in the league, joining Odell Beckham Jr. and Marques Colston.

In his first season in Oakland, Moore was charged with overseeing the rookie development of Cooper, the team's first-round draft selection in 2015. Cooper set franchise rookie records for receptions (72), receiving yards (1,070) and 100-yard games (five), and his reception total was the highest by any NFL wide receiver 21 years old or younger. Additionally, first-year player and former undrafted wide receiver Seth Roberts accounted for five touchdown receptions.

After coaching five seasons at the collegiate level, Moore joined the Buffalo Bills in 2014 to help mentor a youthful wide receiving corps. Moore helped rookie Sammy Watkins, the team's fourth-overall pick in the 2014 NFL Draft, total 65 receptions for 982 yards and six touchdowns, setting the team's rookie records for receptions and yards. Second-year receiver Robert Woods set new personal bests with 65 catches for 699 yards and five touchdowns, while another young receiver, Chris Hogan, set career highs with 41 receptions, 426 yards and four touchdowns.

As wide receivers coach for four years at Syracuse (2010-13), Moore helped the Orange to three bowl victories. Under his tutelage, wide receiver Alec Lemon finished his career ranked first in the Orange record books for all-time receptions (201) and second in all-time receiving yards (1,780).

Moore got his start in coaching at Montclair (N.J.) High School from 2002-03, working with wide receivers, and in 2009, he became the wide receivers coach for Phoenix (Ariz.) Junior College. He also spent time working as a consultant for Protect Management and Athlete's Performance, training athletes for the NFL Draft, such as future draft picks Robert Meachem, Dwayne Bowe, Vernon Davis, Golden Tate and Arrelious Benn.

Moore played 12 years as a wide receiver in the NFL after being selected by the New York Jets in the first round of the 1990 Supplemental Draft. He spent five seasons with New York Jets (1990-94) and seven years with the Arizona Cardinals (1995-2001). His career totals included 153 games, 146 starts, 628 receptions, 9,368 receiving yards and 49 touchdowns. He was named to the Pro Bowl following the 1994 and 1997 campaigns, the latter of which he led the NFL with 1,584 receiving yards en route to being named All-Pro.

A native of Hempstead, N.Y., Moore played collegiately at Syracuse from 1987-89, starting all three seasons. He set team records for receiving yards per game (75.8) and career touchdown receptions (22) while going to three consecutive bowl games. He was on Syracuse's undefeated (11-0-1) team in 1987. In 1999, he was named to Syracuse's All-Century Team.

He is married to Candice and has five children: son Satchel and daughters Dakota, Savoy, Meadow and Charlie.

Rob Moore's Coaching Timeline:

2018-22: Wide Receivers, Tennessee Titans
2015-17: Wide Receivers, Oakland Raiders
2014: Wide Receivers, Buffalo Bills
2010-13: Wide Receivers, Syracuse
2009: Wide Receivers, Phoenix (Ariz.) JC

PAT O'HARA QUARTERBACKS

Pat O'Hara is in his fifth season with the Titans as quarterbacks coach after spending the previous three seasons (2015-17) with the Houston Texans.

O'Hara brings a deep and varied set of experiences to the Titans, with a playing career as a quarterback that spanned 16 years in the NFL, World League and the Arena Football League. Additionally, he spent 10 years coaching in the AFL, including multiple stints as a head coach.

Under O'Hara's guidance from 2019 to 2021, Ryan Tannehill became the franchise's first starting quarterback since Warren Moon (1987 to 1993) to direct his team to the playoffs in three consecutive seasons. Tannehill's 102.0 passer rating during those three seasons ranked seventh in the NFL among qualifiers, and his 13 total game-winning drives in the same span ranked second behind only Raiders quarterback Derek Carr (14).

In 2021, Tannehill placed third on the franchise's single-season passing charts in attempts (531), completions (357) and completion percentage (67.2), and he ranked fourth with 3,734 passing yards. He became the only quarterback other than Moon (1989–1991) to record multiple seasons with at least 3,500 passing yards with the franchise.



In 2020, Tannehill ranked fifth in the NFL with a 106.5 passer rating, which was second in franchise history behind his own 2019 record (117.5). Tannehill produced top-five numbers on several other franchise single-

season lists in 2020, including 40 total touchdowns (first), 3,819 passing yards (third), 33 touchdown passes (tied for second), 65.5 completion percentage (fourth) and 7.9 yards per attempt (tied for fifth).

In 2019, O'Hara was part of a staff that turned the season around from a 2-4 start to the team's first AFC Championship Game appearance in 17 seasons. The Titans traded for Tannehill during the 2019 offseason, and in Week 7 he recorded his first start for the club. Tannehill subsequently set single-season franchise records and led the NFL with a 117.5 passer rating and a passing average of 9.6 yards per attempt. His passer rating was the fourth-highest figure in NFL history among qualifiers. Additionally, he set a club record and placed third in the NFL with a 70.3 completion percentage. He capped the season by winning the Associated Press Comeback Player of the Year Award in addition to Pro Bowl honors.

In 2018, O'Hara helped guide quarterback Marcus Mariota to a single-



season franchise record with a 68.9 completion percentage (228 of 331), shattering the previous record of 65.6 percent by Cody Carlson in 1992. Mariota also finished 2018 with a career-best average of 7.64 yards per attempt, a career-best 357 rushing yards and a career-low eight interceptions. At Houston, he completed 22 of 23 passes to rank second in NFL history with a single-game completion rate of 95.7 percent.

In his time with the Texans, O'Hara was an offensive assistant and helped coach quarterbacks. In 2017, rookie quarterback Deshaun Watson completed 61.8 percent of his passes for 1,699 yards and 19 touchdowns in only seven games before suffering a season-ending injury. Watson set NFL records for most passing touchdowns (19) through a player's first seven career games in NFL history and most passing touchdowns (18 in Weeks 3-8) by a rookie over any five-game span in NFL history. Watson recorded three games with four-or-more passing touchdowns, joining Fran Tarkenton (1961) as the only rookies in NFL history to do so. He also became the fifth quarterback and first rookie in NFL history to have a five-game stretch of at least 225 passing yards and at least 20 rushing yards.

The Texans won the AFC South in 2015 and 2016 with back-to-back 9-7 records. In 2015, Houston became the first NFL team since 1950 to earn a trip to the postseason with four different starting quarterbacks winning at least one regular season game.

Before joining the Texans, O'Hara spent the 2014 AFL offseason as the director of player personnel for the Jacksonville Sharks, following 10 seasons coaching arena football. He was the head coach for the Los Angeles Avengers (2009), Tri-Cities Fever (AF2, 2009), Orlando Predators (2010-11) and New Orleans VooDoo (2012-14).

While still playing quarterback in the Arena League, O'Hara began his coaching career in 1996 as the quarterbacks coach at Point Loma High School in California. Two years later, he became the quarterbacks coach for New Smyrna Beach (Fla.) High School and was eventually named offensive coordinator at Olympia (Fla.) High School in 2001. O'Hara got his first AFL coaching job as the offensive coordinator of the Tampa Bay Storm in 2005 and held the unique position of a player-coach. Eventually, O'Hara retired as a player in 2007 and landed his first head coaching job with the Los Angeles Avengers (AFL) in 2009.

As a player, O'Hara spent six seasons in Orlando and helped lead the Predators to wins in ArenaBowls XII and XIV. He then joined the Toronto Phantoms in 2001 and the Tampa Bay Storm in 2003, helping lead the Storm to a win in ArenaBowl XVII.

O'Hara attended the University of Southern California, where he played quarterback for the Trojans under head coach Larry Smith. After Rodney Peete left in 1989, O'Hara was poised to take over as USC's starting quarterback until a knee injury ended his junior season just 10 days before the first game.

After graduating from USC with a degree in public administration, O'Hara was drafted by the Tampa Bay Buccaneers in the 10th round of the 1991 NFL Draft. Following the 1991 season, he was allocated to the World League of American Football's Ohio Glory. He then spent the 1992 and 1993 seasons with the San Diego Chargers before heading to training camp with the Washington Commanders in 1994.

O'Hara has done consulting work in the film industry, coordinating and choreographing football action scenes for movies such as "The Longest Yard," "Invincible," "We Are Marshall" and "The Game Plan." His work includes coaching actors Adam Sandler, Mark Wahlberg and Dwayne "The Rock" Johnson. He appeared on screen in "The Waterboy," "Any Given Sunday," and "The Game Plan."

O'Hara served as an analyst for CBS Sports Network on AFL broadcasts from 2014-18. Additionally, he has worked as a television football analyst for Spectrum Sports/Bright House Sports Network covering Florida High School football and served as the color analyst for the University of Central Florida IMG Radio Network.

A native of Santa Monica (Calif.), O'Hara and his wife, Billie, have two sons: Tyler and Trace.

Pat O'Hara's Coaching Timeline:

1996:

2018-22: Quarterbacks, Tennessee Titans

2017: Offensive Assistant/Quarterbacks, Houston Texans

2015-16: Offensive Assistant, Houston Texans

2014: Director of Player Personnel, Jacksonville Sharks (AFL)

2012-14: Head Coach, New Orleans VooDoo (AFL)
2010-11: Head Coach, Orlando Predators (AFL)
2009: Head Coach, Tri-Cities Fever (AF2)
2009: Head Coach, Los Angeles Avengers (AFL)
2007-08: Offensive Coordinator, Tampa Bay Storm (AFL)

2005: Offensive Coordinator, Tampa Bay Storm (AFL)
2001-03: Offensive Coordinator, Olympia (Fla.) High School
1998-00: Quarterbacks, New Smyrna Beach (Fla.) High School

Quarterbacks, Point Loma (Calif.) High School

33

FRANK **Piraino** DIRECTOR OF SPORTS PERFORMANCE





Frank Piraino is in his fourth season with the Titans and his first year as director of sports performance. He joined the Titans in 2019 as strength and conditioning coach after 16 years developing athletes in the collegiate

In 2021, Piraino was part of a coaching staff that earned its third consecutive playoff appearance. The Titans won the AFC South title for the second consecutive season and earned the conference's top playoff seed with a 12-5 record in the regular season.

In 2020, the Titans won their division with an 11-5 record in the regular season, claiming their best record and first division title since going 13-3 in 2008. It followed a 2019 campaign in which they advanced to the AFC Championship Game for the first time since 2002.

Piraino joined the Titans after serving as head strength and conditioning coach for football at Boston College, where he spent six total seasons (2013-18).

Piraino joined head coach Steve Addazio at Boston College after spending two seasons (2011-12) as his head strength and conditioning coach at Temple and one year as the head strength and conditioning coach for football at Marshall (2010).

He served on the strength and conditioning staff at the University of Florida for five years (2005-09), during a stretch when Florida won a pair of national championships (2006 and 2008) under head coach Urban Meyer.

Piraino also spent time at Notre Dame (2004), Michigan State (2003-04) and Walsh Jesuit (Cuyahoga Falls, Ohio) High School (2000-03), as well as an internship with the Cleveland Indians (2000-01).

A native of Cleveland, Ohio, Piraino earned his bachelor's degree at the University of Akron and later earned a master's degree from Michigan

Director of Sports Performance, Tennessee Titans

He and his wife, Evan, have one son, Milo.

Frank Piraino's Coaching Timeline:

2022.

2019-21: Strength and Conditioning, Tennessee Titans 2013-18: Head Strength and Conditioning, Boston College 2011-12: Head Strength and Conditioning, Temple 2010: Head Strength and Conditioning, Marshall 2005-09: Strength and Conditioning, Florida

2004: Strength and Conditioning, Notre Dame 2003-04: Graduate Assistant, Michigan State

2000-03: Assistant Coach, Walsh Jesuit (Cuyahoga Falls, Ohio) High

TYLER **Rouse**



Tyler Rouse is in his first season with the Titans as sports performance assistant. He joined the Titans in 2022 after five seasons coaching in the collegiate ranks.

In 2021, Rouse was on the staff at Colorado State University as assistant strength and conditioning coach. He spent the previous four seasons (2017-20) with the same title at his alma mater, Boston College.

During a four-year playing career as a running back at Boston College, Rouse appeared in 48 games and rushed for 852 yards and 12 touchdowns on 199 attempts. A three-year starter, he added 22 receptions for 284 yards and a score and also returned 24 punts for 313 yards.

As a senior in 2016, he was voted a team captain and won the Boston College Football Coaches Award. He averaged 13.0 yards per punt return to rank sixth in the nation and third in the ACC.

As a junior in 2015, he posted career highs with 426 rushing yards and seven touchdowns. Also that year, he won the school's Golden Eagle Leadership Award, which is given to student athletes who display outstanding leadership qualities and best represent the Boston College mottoes "Ever to Excel" and "Men and Women for Others."

Rouse received his bachelor's degree from Boston College in 2017 and added a master's in sport administration in 2019.

A native of Baldwinsville, N.Y., Rouse was named the New York Gatorade Player of the Year and the New York State Sportswriters Association Player of the Year in 2012 after rushing for 2,977 yards and 45 touchdowns at C.W. Baker High School.

Tyler Rouse's Coaching Timeline:

2022: Sports Performance Assistant, Tennessee Titans 2021: Assistant Strength and Conditioning, Colorado State 2017-20: Assistant Strength and Conditioning, Boston College

JIM SCHWARTZ SENIOR DEFENSIVE ASSISTANT

Jim Schwartz is in his 29th NFL season and his 12th campaign with the Titans. He rejoined the team in 2021 as senior defensive assistant after previously serving on the staff from 1999 to 2008, including eight years as defensive coordinator.

Schwartz brings to the Titans 14 total years of experience as an NFL defensive coordinator and an additional four years as the head coach of the Detroit Lions (2009-13).

In 2021, Schwartz helped the Titans finish second in rushing defense (84.6 yards allowed per game), 12th in total defense (329.8 per game), sixth on third down (36.7 percent) and sixth in scoring defense (20.8 points per game). The Titans ranked ninth in sacks (43), while outside linebacker Harold Landry III (12 sacks) and defensive linemen Denico Autry (nine sacks) and Jeffery Simmons (8.5) made up the NFL's only trio with at least eight sacks each. The Titans sent Landry, Simmons and safety Kevin Byard to the Pro Bowl, with Byard adding first-team All-Pro honors.

From 2016 to 2020, Schwartz was the defensive coordinator with the Philadelphia Eagles. During his five seasons in Philadelphia, the Eagles ranked third in third-down defense (35.9 percent), sixth in red-zone defense (52.7 percent), third in rushing defense (99.1 yards per game) and seventh in sacks (208).

In 2020, the Eagles defense ranked third in the NFL with 49 sacks, and in 2019, the team led the NFL in forcing three-and-out drives (27.5 percent). The defense featured a pair of Pro Bowl selections in defensive end Brandon Graham and defensive tackle Fletcher Cox.

In 2019, Philadelphia forced the highest percentage of opponent three-andout drives (27.5 pct.) in the NFL and ranked third in rushing defense (90.1 ypg), fourth in third-down defense (34.2 pct.) and 10th in yards allowed per game (331.7). Including playoffs, the Eagles allowed 17-or-fewer points in eight of the last 10 games of the season.

Philadelphia finished first in the league in red zone defense (44.6 pct.) and ranked sixth in third-down defense (35.3 pct.) and seventh in rushing defense (96.9 ypg) in 2018. Schwartz's defensive line, led by Cox, a first-team All-Pro with a career-high 10.5 sacks, produced more sacks (36.5) than any other defensive line in the NFL.

During the Super Bowl LII-winning campaign in 2017, the Eagles allowed the fewest rushing yards per game (79.2) in the NFL, ranked third in third-down defense (32.2 pct.) and produced the fourth-most takeaways (31). Philadelphia also allowed its fewest touchdowns (31) and rushing touchdowns (seven) since the 2008 campaign. In the playoffs, the defense played a pivotal role, surrendering only 10 points in the Divisional Round and seven points in the NFC Championship.

In 2016, Schwartz's first season with the Eagles, he guided the team's transition from a 3-4 to a 4-3 defensive and oversaw a unit that ranked third in the NFL in red zone defense (45.1 pct.). The defensive front featured two All-Pro honorees in Cox and Graham (led the NFL with 78 combined sacks, hurries and knockdowns) and Jordan Hicks led all NFL linebackers with five interceptions (career high).

In his lone season with the Buffalo Bills (2014), Schwartz directed a defense that notched a league-high 54.0 sacks and held opponents to a league-best 33.2 percent third-down conversion rate. The Bills ranked second in both scoring defense (16.9 ppg) and opponent quarterback rating (74.5). Schwartz also tutored a talented defensive line that saw Mario Williams (14.5), Marcell Dareus (10.0) and Jerry Hughes (10.0) set career highs in sacks, with Dareus, Williams and Kyle Williams collecting Pro Bowl honors at the end of the season.

Schwartz earned his first head coaching job in 2009, when he was hired by Detroit after the team went 0-16 in 2008. The Lions drafted Matthew Stafford in Schwartz's first offseason and the team saw steady

improvement under his direction over the next three seasons, including a 10-6 record in 2011 that resulted in the team's first postseason appearance since the 1999 campaign.

In 2013, Detroit's defense led the league in opponent third-down conversion rate (30.3 pct.) and boasted the NFL's second-best red zone defense (161 points allowed and 38.1 pct. touchdown efficiency).

Schwartz's 2011 Lions playoff team recorded 34 total takeaways, which was tied for the third-highest mark in the NFL, including a league-leading and franchise-record seven return touchdowns (five interceptions and two fumbles). That year's defensive unit also finished third in the NFL in third-down conversion rate (67.3 pct.). Led by defensive end Cliff Avril and defensive tackle Ndamukong Suh, Detroit's defensive line accounted for 35.0 sacks, the fourth-most by a defensive line that season.

Prior to his tenure in Detroit, Schwartz spent 10 seasons with the Titans and served as the team's defensive coordinator from 2001-08. In those 10 seasons, the Titans made an appearance in Super Bowl XXXIV, played in two AFC Championship Games, captured three division titles and earned six playoff berths.

In Schwartz's eight-year run as Tennessee's defensive coordinator, Titans defenses boasted a number of Pro Bowl selections, including Keith Bulluck, Kevin Carter, Cortland Finnegan, Albert Haynesworth, Chris Hope, Jevon Kearse and Kyle Vanden Bosch.

From 2007-08, the Titans accumulated a 23-9 record in the regular season, including a league-best 13-3 mark in 2008. In those two seasons combined, Tennessee's defense ranked fifth in sacks (84.0), third in interceptions (42) and fourth in forced fumbles (39). Also during that span, the Titans surrendered the second-fewest points in the NFL (531) and the fourth fewest total yards in the league (9,363).

Before taking over as defensive coordinator, Schwartz served as Tennessee's linebackers and third-down package coach in 2000. That season, the Titans boasted the league's top third-down defense, as the unit allowed just a 30.8 percent conversion rate.

Schwartz was originally hired by the Titans in 1999 as a defensive assistant after serving in the same capacity for the Baltimore Ravens during the 1996-98 seasons.

After coaching in the college ranks for four years from 1989-1992, Schwartz entered the NFL in 1993 as a college/pro scout for the Cleveland Browns. While in Cleveland, he worked with then-Browns head coach Bill Belichick and members of the Cleveland personnel department, including George Kokinis, Michael Lombardi, Ozzie Newsome, Scott Pioli and Phil Savage.

A native of Baltimore, Md., Schwartz attended Georgetown University, where he was a four-year letter winner at linebacker and earned his degree in economics. In 1988, Schwartz was named a team captain for the Hoyas and earned Division III CoSIDA/GTE Academic All-America and All-America honors.

Schwartz and his wife, Kathy, have three children: Christian, Alison and Maria.

Jim Schwartz's Coaching Timeline:

2021-22: Senior Defensive Assistant, Tennessee Titans2016-20: Defensive Coordinator, Philadelphia Eagles

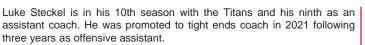
2014: Defensive Coordinator, Buffalo Bills 2009-13: Head Coach, Detroit Lions

2001-08: Defensive Coordinator, Tennessee Titans
 2000: Linebackers/Third Down, Tennessee Titans
 1999: Defensive Assistant, Tennessee Titans
 1996-98: Defensive Assistant, Baltimore Ravens
 1993-95: College/Pro Scout, Cleveland Browns

1992: Linebackers, Colgate

1991: Secondary, North Carolina Central
1990: Graduate Assistant, Minnesota
1989: Graduate Assistant, Maryland

LUKE STECKEL TIGHT ENDS



In 2021, Steckel worked with a core group of tight ends that included Geoff Swaim, MyCole Pruitt and Anthony Firkser. Swaim set career highs in starts (16), receptions (31) and touchdowns (three), while Pruitt established career bests in receptions (14), receiving yards (145) and touchdowns (three). Firkser totaled 34 catches for 291 yards and a career-best two touchdown receptions. Meanwhile, the tight ends helped the offense rank fifth in the league in rushing (141.4 yards per game).

In 2020, Steckel was part of an offensive staff that helped the Titans rank second overall (396.4 yards per game), second in rushing (168.1) and fourth in scoring (30.7 points per game). The Titans won their division for the first time since 2008, finishing 11-5 in the regular season.

In 2019, Steckel worked with the Titans wide receivers throughout the offseason and preseason. Second-round draft pick A.J. Brown would go on to lead the 2019 NFL rookie class in receiving yards (1,051), tie for the rookie lead in touchdown receptions (eight), rank fifth among rookies in receptions (52), and place second among all NFL players in receiving average (20.2).

During the 2019 regular season, Steckel's focus was on the quarterbacks. His work contributed to the success of the NFL's Comeback Player of the Year, Ryan Tannehill, who set single-season franchise records and led the NFL with a 117.5 passer rating and a passing average of 9.6 yards per attempt. The Titans offense ranked fourth in the NFL in yards per play (6.12) and first in red zone efficiency (75.6 percent).

In 2018, Steckel helped develop a youthful group of wide receivers. Second-year talent Corey Davis led the offense with 65 receptions, 891 receiving yards and four touchdowns, seeing dramatic increases from his rookie campaign (34 catches for 375 yards). His yardage total ranked ninth among all AFC wide receivers.



Steckel was initially hired by the Titans in 2013 as the assistant to the head coach and then began helping with the running backs the following year. In 2016, he worked with Arthur Smith and the tight ends, and in 2017, he served as assistant wide receivers coach.



Prior to joining the Titans, Steckel spent four seasons with the Cleveland Browns as the assistant to the head coach. In that capacity, he handled a variety of duties for the head coach and the coaching staff.

Steckel was a three-year letterman as a linebacker at Princeton (2004-06), where he earned a degree in political economy. As a senior, he served as team captain and led the Tigers to a 9-1 record and the Ivy League Championship.

Born in Boston, he is the son of former Titans offensive coordinator Les Steckel. Luke Steckel went to Brentwood (Tenn.) High School, where he helped the team to a 5A State Championship as team captain in his senior season.

He and his wife, Lindsay, reside in Nashville.

Luke Steckel's Coaching Timeline:

2021-22: Tight Ends, Tennessee Titans

2018-20: Offensive Assistant, Tennessee Titans
2017: Assistant Wide Receivers, Tennessee Titans
2014-16: Offensive Assistant, Tennessee Titans

2013: Assistant to the Head Coach, Tennessee Titans
2009-12: Assistant to the Head Coach, Cleveland Browns

Tennessee Titans 2022 Media Guide Coaching Staff

JOHN STREICHER FOOTBALL DEVELOPMENT COORDINATOR

John Streicher is in his fifth season with the Titans and his third season as football development coordinator. He joined the club in 2018 as the assistant to head coach Mike Vrabel.

In 2021, Streicher was part of a coaching staff that earned its third consecutive playoff appearance. Vrabel improved his total to 43 total wins from 2018 to 2021 to tie Jack Pardee for the most in franchise history over a head coach's first four seasons. The Titans won their second consecutive AFC South title in 2021 and claimed the AFC's top playoff seed with a 12-5 record during the regular season. Vrabel was named the 2021 Associated Press NFL Coach of the Year, becoming the first coach in franchise history to win the award.

With an 11-5 record in 2020, the Titans claimed their best record and first division title since going 13-3 in 2008. It came one year after the 2019 team advanced to the AFC Championship Game for the first time since 2002.

Prior to his arrival in Tennessee, Streicher spent two years (2016-17) as Texas State's director of football operations. There he managed the day-to-day operations of the program and oversaw recruiting under Bobcats head coach Everett Withers.

From 2014-15, Streicher served on James Madison's football staff. He was promoted to the director of football operations and player personnel in 2015 after originally joining JMU as special assistant to the head coach. Streicher went to James Madison after spending six seasons on the football staff at Ohio State. He worked the first four years as an equipment manager and his final two years as a student assistant with the defensive staff.

A native of Cincinnati, Ohio, Streicher earned his bachelor's degree in 2012 and his master's degrees in 2014 at Ohio State.

He and his wife, Caroline, reside in Nashville.



John Streicher's Coaching Timeline:

2020-22: Football Development Coordinator, Tennessee Titans

2018-19: Assistant to Head Coach, Tennessee Titans2016-17: Director of Football Operations, Texas State

2015: Director of Football Operations and Player Personnel, James

Madison

2014: Special Assistant to the Head Coach, James Madison

2012-13: Student Assistant/Defense, Ohio State

MKE SULLIVAN ASSISTANT OFFENSIVE LINE

Mike Sullivan is in his 20th year as an NFL coach and his ninth season with the Titans. He has worked with the Titans offensive line since joining the club in 2014. Having played the position for a number of years within the NFL, Sullivan brings experience and insight to his position.

In 2021, injuries forced the Titans use seven different starting offensive line combinations and five different starters at left tackle. However, the offense managed to finish fifth in rushing, averaging 141.4 rushing yards per game. Left guard Rodger Saffold III was named to his first career Pro Bowl.

In 2020, while using three different starting left tackles, the Titans had the NFL's second-ranked rushing offense (168.1 yards per game), and the unit's 25 sacks allowed was the sixth-best number in the league. Three of the team's regulars on the offensive line by the end of the season established new career highs in starts: right tackle Dennis Kelly (16), left tackle David Quessenberry (six) and right guard Nate Davis (16). The unit helped Derrick Henry lead the NFL in rushing (2,027 yards) for the second consecutive year and record the fifth-highest single-season rushing total in NFL history.

In 2019, the Titans offense finished third in the NFL in rushing (138.9 yards per game) with Henry leading the league in rushing (1,540 yards). The offensive line protected NFL Comeback Player of the Year Ryan Tannehill as the veteran quarterback led the NFL with a 117.5 passer rating. As a

third-round rookie, Nate Davis started 15 consecutive games (including playoffs) at right guard.

In 2018, Sullivan's efforts with the offensive

line contributed to the NFL's seventh-ranked rushing offense (126.4 yards per game), despite the team utilizing five different starting line combinations due to injuries. Henry finished second in the AFC with 1,059 rushing yards and placed third in the NFL with 12 rushing touchdowns. Left tackle Taylor Lewan was named to his third consecutive Pro Bowl following the 2018 campaign.

In 2016, the revamped Titans offensive line gained a reputation as one of the best lines in the NFL. Lewan earned his first Pro Bowl berth while rookie right tackle Jack Conklin earned first-team Associated Press All-Pro honors. The line paved the way for the AFC's leading rusher, DeMarco Murray (1,287 rushing yards), and allowed the seventh-lowest sack total in the NFL (28).

In his first two years (2014-15), the offensive line group dealt with a myriad of injuries, which forced a number of different starting combinations during his time working with the group. Despite some of the hardships, Lewan earned All-Rookie honors from the Pro Football Writers of America for his play in limited starts in 2014.



Tennessee Titans 2022 Media Guide Coaching Staff

In 2013, Sullivan coached two of the Cleveland Browns linemen to Pro Bowl selections – tackle Joe Thomas and center Alex Mack.

Sullivan's third stint with the Browns was preceded by four seasons as an offensive line coach for the San Diego Chargers. His coaching helped lead the Chargers offensive unit to average 1,640 rushing yards and 13 rushing touchdowns per season. He also guided guard Kris Dielman to three Pro Bowl selections (2009, 2010, 2011) and Louis Vasquez to PFW/PFWA All-Rookie team in 2009.

Prior to joining the Chargers, Sullivan coached for the Browns on two separate occasions: first from 2001-04 as an assistant offensive line coach and then from 2007-08 as offensive line coach. His second stint with the team helped produce two consecutive Pro Bowl selections for Thomas.

Sullivan also has three seasons of college coaching experience, first as a graduate assistant for his alma mater, the University of Miami (Fla.), in 2000 and then as the offensive line coach for Western Michigan from 2005-06. His coaching career began abroad in 1997, his first of five campaigns coaching in Germany, France and Spain for teams within the European Federation of American Football.

A four-year starter (48 games) for the Miami Hurricanes from 1987-90, Sullivan played both guard and tackle collegiately before being drafted in the sixth round of the 1991 NFL Draft by the Dallas Cowboys. He was a member of two National Title teams in 1987 and 1989 and was inducted into the University of Miami Sports Hall of Fame in 2009. Sullivan would go on to play a total of 48 NFL games, all for the Tampa Bay Buccaneers from 1992-95.

A Chicago native, he is a graduate and inductee of the St. Francis de Sales High School Hall of Fame. In April 2020, he was inducted into the Chicago Catholic League Hall of Fame.

He and his wife, Carole, have three children: daughter Teagan and sons Patrick and John.

Mike Sullivan's Coaching Timeline:

2019-22: Assistant Offensive Line, Tennessee Titans
2018: Offensive Assistant, Tennessee Titans
2014-17: Assistant Offensive Line, Tennessee Titans
2013: Offensive Line, Cleveland Browns
2009-12: Offensive Line, San Diego Chargers
2007-08: Offensive Line, Cleveland Browns
2005-06: Offensive Line, Western Michigan University

2001-04: Assistant Offensive Line, Cleveland Browns
2000: Graduate Assistant, University of Miami (Fla.)

TERRELL WILLIAMS DEFENSIVE LINE

Terrell Williams is in his fifth season with the Titans as defensive line coach. It is his 25th season in coaching and his 11th campaign in the NFL.

In 2021, Jeffery Simmons continued to emerge as one of the NFL's top young defensive talents and was named to his first career Pro Bowl after setting career highs in several categories, including sacks (8.5), tackles (54), quarterback pressures (58), tackles for loss (12) and passes defensed (six). Simmons, who also earned second-team Associated Press All-Pro honors, established a franchise single-game postseason record with three sacks in the divisional playoff contest against Cincinnati.

In 2020, Simmons ranked second on the team with 19 quarterback pressures and became the first player in the franchise's "Titans era" (since 1999) to post at least three fumble recoveries, three sacks and five passes defensed in the same season.

In 2019, Williams helped acclimate Simmons to the NFL as a first-round pick, while veteran Jurrell Casey earned his fifth consecutive Pro Bowl berth after posting five sacks and a team-high 30 quarterback pressures. The Titans rebounded from a 2-4 start to make the franchise's first AFC Championship Game in 17 years.

In Williams' first season with the Titans, Casey was named to the Pro Bowl after leading the defense with seven sacks. The Titans defense ranked eighth overall (333.4 yards per game), third in points allowed (18.9 per game), 10th on third down (36.6 percent) and second in the red zone (44.7 touchdown percentage).

Prior to his arrival in Tennessee, Williams' most recent stop was three years (2015-17) with the Miami Dolphins coaching the defensive line. During Williams' three seasons with the Dolphins, defensive end Cameron Wake tallied 29 sacks, which was the eighth-highest total by a player in



that period, while Ndamukong Suh totaled the eighth-highest number of sacks (15.5) among defensive tackles. Wake's nine forced fumbles tied for fifth in the NFL over the same span.

In 2016, Williams helped the Dolphins to their most successful season in eight years, winning 10 games and earning their first playoff berth since 2008. Both Suh and Wake earned Pro Bowl selections. Wake returned from an Achilles injury at 34 years old and had one of the most dominant seasons of his eight-year NFL career, finishing third in the AFC and tied for sixth in the NFL with 11.5 sacks. Miami won nine of its final 11 games, and in those 11 contests, Wake was second in the NFL with 10.5 sacks. Suh posted five sacks, and his 72 total tackles set a career high and ranked third among all interior defensive linemen in the league.

In 2015, Williams' first season with Miami, he helped the Dolphins defensive line become one of just four NFL teams to have three players with at least six sacks – seven by Wake, six by Suh and 7.5 by defensive end Olivier Vernon. Wake posted four sacks in a win at Tennessee (10/18), tied for the fifth-most sacks in a single game in club history. Vernon finished the 2015 campaign with 36 quarterback hits, the third-most in the NFL, and tied for fourth among all players with 18 tackles for loss. Among all defensive tackles, Suh was second with 11.5 tackles for loss. He also was tied for fourth among players at his position with 20 quarterback hits.

Williams spent three seasons as the defensive line coach for the Oakland Raiders (2012-14). In 2014, Williams' unit helped the defense rank eighth in the NFL in fewest rushing yards allowed per play (3.97) and finished second in the NFL in stuffs (tackles recorded at or behind the line of scrimmage) with 54.



Tennessee Titans 2022 Media Guide Coaching Staff

Prior to joining the Raiders, Williams spent two seasons (2010-11) as defensive line coach at Texas A&M. During his tenure, the Aggies advanced to a pair of bowl games, including a win over Northwestern in the Meineke Car Care Bowl of Texas in 2011. The Aggies led the nation with 51 sacks in 2011 and finished third nationally with an average of eight tackles for loss per game. In 2010, Williams helped lead the Aggies to a share of the program's first Big 12 South crown in more than a decade and a berth in the Cotton Bowl.

From 2006 through 2009, Williams was the defensive line coach at Purdue. During his time with the Boilermakers, he coached the entire line each year with the exception of 2008, when he focused solely on the defensive end position. Williams tutored future NFL lineman Anthony Spencer, who led the NCAA in tackles for loss and was a first team All-American before becoming a first-round pick of the Dallas Cowboys. He also coached future NFL players Cliff Avril, Alex McGee, Mike Neal, Ryan Kerrigan, Kawann Short and Ryan Baker.

Williams coached the defensive line at Akron from 2004 through 2005. During that period, the Zips won the Mid-American Conference Championship Game (2005) and played in the Motor City Bowl, both marking firsts in program history. Williams spent two years (2002-03) as the defensive line coach at Youngstown State and served on the coaching staff at North Carolina A&T from 1999-2001. He got his start in coaching working with the defensive line at Fort Scott Community College during the 1998 season. Williams had three summer internships in the NFL during his college coaching tenure. During the summer of 1999, he assisted the Jacksonville Jaguars with the defensive line, and he had a similar role with the Seattle Seahawks in 2007 and with the Dallas Cowboys in 2008.

A native of Los Angeles, Williams played nose guard at East Carolina and helped the Pirates to a Liberty Bowl victory over Stanford in 1995. He transferred to East Carolina from West Los Angeles College and earned a bachelor's degree in communications with a minor in history.

He and his wife, Tifini, have two sons: Tahj and Tyson, who passed away in 2012.

Terrell Williams' Coaching Timeline:

2004-05:

2018-22: Defensive Line, Tennessee Titans 2015-17: Defensive Line, Miami Dolphins 2012-14: Defensive Line, Oakland Raiders Defensive Line, Texas A&M 2010-11: 2006-09: Defensive Line. Purdue

Defensive Line, Akron Defensive Line, Youngstown State 2002-03: 1999-2001: Defensive Line, North Carolina A&T 1998: Defensive Line, Fort Scott CC



TENNESSEE TITANS VETERANSAND DRAFT PICKS

			TE	NNES	SEE TITAL	NS AI	LPHABETICAL RO	ISTER	
NO.	NAME	POS.	HT.	WT.	BIRTHDATE		COLLEGE	HOMETOWN	ACQUIRED
92	Adeniyi, Ola	OLB	6-1	248	9/12/97	5	Toledo	Fort Bend County, Texas	FA-'21
54	Anenih, David	OLB	6-2	245	8/15/99	R	Houston	Arlington, Texas	FA-'22
96	Autry, Denico	DL	6-5	285	7/15/90	9	Mississippi State	Albemarle, N.C.	UFA (IND)-'21
23d	Avery, Tre	CB	5-11	181	2/26/97	R	Rutgers	Baltimore, Md.	FA-'22
55	Brewer, Aaron	G/C	6-1	295	10/28/97	3	Texas State	Dallas, Texas	FA-'20
14	Bullock, Randy	K	5-9	210	12/16/89	11	Texas A&M	Klein, Texas	FA-'21
16	Burks, Treylon	WR	6-2	225	3/23/00	R	Arkansas	Warren, Ark.	D1-'22
31	Byard, Kevin	S	5-11	212	8/17/93	7	Middle Tennessee State	Lithonia, Ga.	D3-'16
45	Campbell, Chance	LB	6-2	232	10/8/99	R	Mississippi	Ellicott City, Md.	D6b-'22
	Cannon, Trenton	RB	5-11	185	7/23/94	5	Virginia State	Hampton, Va.	UFA (SF)-'21
	Carter, Shyheim	DB	5-10	194	12/15/97	1	Alabama	Kentwood, La.	FA-'22
44	Carter, Tory	FB	6-0	229	3/16/99	2	Louisiana State	Valdosta, Ga.	FA-'21
	Chestnut, Julius	RB	5-11	228	10/26/00	R	Sacred Heart	Bowie, Md.	FA-'22
47	Clemons, Rodney	S	6-0	205	12/28/96	1	Southern Methodist	Katy, Texas	FA-'22
53	Cole, Dylan	LB	6-0	237	5/19/94	6	Missouri State	Springfield, Mo.	FA-'21
46	Cox, Morgan	LS	6-4	233	4/26/86	13	Tennessee	Collierville, Tenn.	UFA (BAL)-'21
41	Cunningham, Zach	LB	6-3	238	12/12/94	6 4	Vanderbilt	Pinson, Ala.	W (HOU)-'21
64	Davis, Nate	G T	6-3	316	9/23/96		Charlotte	Ashburn, Va.	D3-'19
69 48	DiLauro, Christian Dupree, Bud	OLB	6-6 6-4	300 269	11/11/94 2/12/93	1 8	Illinois Kentucky	Uniontown, Ohio Irwinton, Ga.	FA-'21 UFA (PIT)-'21
3	Farley, Caleb	CB	6-2	197	11/2/98	2	Virginia Tech	Maiden, N.C.	D1-'21
10	Fitzpatrick, Dez	WR	6-2	208	12/17/97	2	Louisville	Farmington Hills, Mich.	D4a-'21
26	Fulton, Kristian	CB	5-11	197	9/3/98	3	Louisiana State	New Orleans, La.	D2-'20
79	Garrett, Haskell	DT	6-2	300	5/4/98	R	Ohio State	Las Vegas, Nev.	FA-'22
40d	•	СВ	6-0	194	3/14/97	R	Tennessee	Lafayette, La.	FA-'22
50	Gibbens, Jack	LB	6-3	242	11/24/98	R	Minnesota	Bulverde, Texas	FA-'22
66	Green, Carson	OL	6-6	320	5/4/99	1	Texas A&M	Southlake, Texas	W (HOU)-'22
80	Green, Juwan	WR	6-0	187	7/1/98	1	Albany	Martinsburg, W.Va.	FA-'22
32	Griffin II, Michael	S	5-11	213	6/23/98	R	South Dakota State	Cottage Grove, Minn.	FA-'22
94	Hand, Da'Shawn	DE	6-3	297	11/14/95	5	Alabama	Woodbridge, Va.	FA-'21
25	Haskins, Hassan	RB	6-2	228	11/26/99	R	Michigan	St. Louis, Mo.	D4a-'22
22	Henry, Derrick	RB	6-3	247	1/4/94	7	Alabama	Yulee, Fla.	D2c-'16
40o	Hilliard, Dontrell	RB	5-11	202	2/26/95	5	Tulane	Baton Rouge, La.	FA-'21
8	Hollister, Cody	WR	6-4	220	11/18/93	3	Arkansas	Bend, Ore.	FA-'19
37	Hooker, Amani	S	5-11	210	6/14/98	4	lowa	Minneapolis, Minn.	D4-'19
81	Hooper, Austin	TE	6-4	254	10/29/94	7	Stanford	San Mateo, Calif.	FA-'22
61	Howerton, Hayden	G	6-3	300	2/11/99	R	Southern Methodist	Katy, Texas	FA-'22
89	Hudson, Tommy	TE	6-3	255	2/22/97	2	Arizona State	San Jose, Calif.	FA-'20
35	Jackson, Chris	DB	5-10	193	4/13/98	3	Marshall	Tallahassee, Fla.	D7b-'20
29	Jackson, Theo	S	6-1	198	10/2/98	R	Tennessee	Nashville, Tenn.	D6a-'22
60	Jones, Ben	С	6-3	308	7/2/89	11	Georgia	Brent, Ala.	UFA (HOU)-'16
73	Jones, Jamarco	OL	6-4	293	6/4/96	5	Ohio State	Chicago, III.	UFA (SEA)-'21
42	Jones, Joe	LB	6-0	240	2/21/94	6	Northwestern	Plano, III.	FA-'21
90	Jones, Naquan	DT	6-3	313	2/5/98	2	Michigan State	Evanston, III.	FA-'21
6	Kern, Brett	Р	6-2	214	2/17/86	15	Toledo	Grand Island, N.Y. Demorest, Ga.	W (DEN)-'09
12	Kinsey, Mason Landry III, Harold	WR	5-10	202	8/29/98 6/5/96	1	Berry College	,	FA-'21 D2-'18
58 57	Lawler, Justin	OLB OLB	6-2 6-4	252 265	12/23/94	5 4	Boston College Southern Methodist	Spring Lake, N.C. Pottsboro, Texas	FA-'22
62	Levin, Corey	C/G	6-4	307	8/12/94	4	Chattanooga	Dacula, Ga.	FA-'21
77	Lewan, Taylor	T	6-7	309	7/22/91	9	Michigan	Cave Creek, Ariz.	D1-'14
84	Lewis, Brandon	WR	5-9	175	2/8/99	R	Air Force	San Diego, Calif.	FA-'22
51	Long Jr., David	LB	5-11	227	10/12/96	4	West Virginia	Cincinnati, Ohio	D6-'19
30	Mabin, Greg	СВ	6-2	200	6/25/94	6	lowa	Fort Lauderdale, Fla.	FA-'21
86	Malone, Josh	WR	6-3	205	3/21/96	3	Tennessee	Gallatin, Tenn.	FA-'22
21	McCreary, Roger	СВ	5-11	190	2/10/00	R	Auburn	Mobile, Ala.	D2-'22
71	McKenzie, Jalen	T	6-5	310	7/10/99	R	Southern California	Concord, Calif.	FA-'22
13	McMath, Racey	WR	6-3	217	6/14/99	2	Louisiana State	New Orleans, La.	D6a-'21
24	Molden, Elijah	СВ	5-10	192	1/30/99	2	Washington	West Linn, Ore.	D3b-'21
33	Moore Jr., A.J.	S	5-11	200	12/15/95	5	Mississippi	Bassfield, Miss.	UFA (HOU)-'22
82	Moore, Briley	TE	6-4	240	1/13/98	2	Kansas State	Blue Springs, Mo.	FA-'21

		TEN	INESS	ee tii	TANS ALF	PHAB	ETICAL ROSTER	(CONTINUED)	
52	Munyer, Daniel	С	6-1	305	3/4/92	5	Colorado	Harbor City, Calif.	FA-'19
91	Murchison, Larrell	DL	6-2	297	4/24/97	3	North Carolina State	Elizabethtown, N.C.	D5-'20
67	Newman, Xavier	C/G	6-2	297	8/4/99	R	Baylor	Desoto, Texas	FA-'22
35	Okonkwo, Chig	TE	6-3	238	9/8/99	R	Maryland	Powder Springs, Ga.	D4b-'22
8	Okuayinonu, Sam	DT	6-1	269	5/1/98	R	Maryland	Lowell, Mass.	FA-'22
'2	Peevy, Jayden	DE	6-5	308	9/3/99	R	Texas A&M	Bellaire, Texas	FA-'22
78	Petit-Frere, Nicholas	OL	6-5	316	9/15/99	R	Ohio State	Tampa, Fla.	D3a-'22
8	Philips, Kyle	WR	5-11	189	6/17/99	R	UCLA	San Marcos, Calif.	D5-'22
5	Radunz, Dillon	OL	6-6	301	3/28/98	2	North Dakota State	Becker, Minn.	D2-'21
6	Rice, Monty	LB	6-0	233	1/8/99	2	Georgia	Huntsville, Ala.	D3a-'21
8	Roberson Jr., Reggie	WR	5-11	193	10/14/98	R	Southern Methodist	Desoto, Texas	FA-'22
0	Roos, Jordan	G	6-3	302	7/6/93	3	Purdue	Celina, Texas	FA-'21
6'	Rupcich, Andrew	Т	6-6	318	4/1/99	R	Culver-Stockton	Wonder Lake, III.	FA-'22
1	Shudak, Caleb	K	5-7	177	11/19/97	R	lowa	Council Bluffs, Iowa	FA-'22
8	Simmons, Jeffery	DT	6-4	305	7/28/97	4	Mississippi State	Macon, Miss.	D1-'19
8	Skrine, Buster	СВ	5-9	187	4/26/89	12	Chattanooga	Woodstock, Ga.	FA-'21
	Stonehouse, Ryan	Р	5-10	193	5/11/99	R	Colorado State	La Verne, Calif.	FA-'22
7	Strong, Kevin	DE	6-4	295	8/5/96	4	Texas-San Antonio	Cleveland, Texas	FA-'21
7	Swaim, Geoff	TE	6-4	260	9/16/93	8	Texas	Chico, Calif.	FA-'20
0d	Swilling, Tre	СВ	6-1	196	3/26/99	R	Georgia Tech	New Orleans, La.	FA-'22
7	Tannehill, Ryan	QB	6-4	217	7/27/88	11	Texas A&M	Big Spring, Texas	T (MIA)-'19
3	Tart, Teair	DT	6-2	304	2/28/97	3	Florida International	Philadelphia, Pa.	FA-'20
5	Walker, DeMarcus	DL	6-4	280	9/30/94	6	Florida State	Jacksonville, Fla.	FA-'22
9	Weaver, Rashad	OLB	6-4	259	11/10/97	2	Pittsburgh	Fort Lauderdale, Fla.	D4b-'21
5	Westbrook-Ikhine, Nick	WR	6-2	211	3/21/97	3	Indiana	Lake Mary, Fla.	FA-'20
200	Wilkins, Jordan	RB	6-1	212	7/18/94	5	Mississippi	Cordova, Tenn.	FA-'21
9	Williamson, Chris	СВ	6-0	205	5/19/97	1	Minnesota	Atlanta, Ga.	FA-'22
	Willis, Malik	QB	6-1	219	5/25/99	R	Liberty	Atlanta, Ga.	D3b-'22
	Woods, Robert	WR	6-0	195	4/10/92	10	Southern California	Gardena, Calif.	T (LAR)-'22
,	Woodside, Logan	QB	6-1	213	1/27/95	3	Toledo	Frankfort, Ky.	FA-'19
IFL	. INTERNATIONAL ALI	LOCATI	ON (1):					•	
9	Odukoya, Thomas	TE	6-6	253	5/5/97	R	Eastern Michigan	Almere, Netherlands	FA-'22
	•						ŭ	:	

Active Roster Count: 90 As of July 22, 2022

			T	ENNE	SSEE T	ITANS	NUMERICAL RO	STER	
NO.	NAME	POS.	HT.	WT.	AGE	EXP.	COLLEGE	HOMETOWN	ACQUIRED
2	Robert Woods	WR	6-0	195	30	10	Southern California	Gardena, Calif.	T (LAR)-'22
3	Caleb Farley	СВ	6-2	197	23	2	Virginia Tech	Maiden, N.C.	D1-'21
4	Ryan Stonehouse	Р	5-10	193	23	R	Colorado State	La Verne, Calif.	FA-'22
5	Logan Woodside	QB	6-1	213	27	3	Toledo	Frankfort, Ky.	FA-'19
6	Brett Kern	Р	6-2	214	36	15	Toledo	Grand Island, N.Y.	W (DEN)-'09
7	Malik Willis	QB	6-1	219	23	R	Liberty	Atlanta, Ga.	D3b-'22
8	Cody Hollister	WR	6-4	220	28	3	Arkansas	Bend, Ore.	FA-'19
10	Dez Fitzpatrick	WR	6-2	208	24	2	Louisville	Farmington Hills, Mich.	D4a-'21
11	Caleb Shudak	K	5-7	177	24	R	Iowa	Council Bluffs, Iowa	FA-'22
12	Mason Kinsey	WR	5-10	202	23	1	Berry College	Demorest, Ga.	FA-'21
13	Racey McMath	WR	6-3	217	23	2	Louisiana State	New Orleans, La.	D6a-'21
14	Randy Bullock	K	5-9	210	32	11	Texas A&M	Klein, Texas	FA-'21
15	Nick Westbrook-Ikhine	WR	6-2	211	25	3	Indiana	Lake Mary, Fla.	FA-'20
16	Treylon Burks	WR	6-2	225	22	R	Arkansas	Warren, Ark.	D1-'22
17	Ryan Tannehill	QB	6-4	217	33	11	Texas A&M	Big Spring, Texas	T (MIA)-'19
18	Kyle Philips	WR	5-11	189	23	R	UCLA	San Marcos, Calif.	D5-'22
20d	Tre Swilling	CB	6-1	196	23	R	Georgia Tech	New Orleans, La.	FA-'22
20o	Jordan Wilkins	RB	6-1	212	28	5	Mississippi	Cordova, Tenn.	FA-'21
21	Roger McCreary	CB	5-11	190	22	R	Auburn	Mobile, Ala.	D2-'22
22	Derrick Henry	RB	6-3	247	28	7	Alabama	Yulee, Fla.	D2c-'16
23d	Tre Avery	СВ	5-11	181	25	R	Rutgers	Baltimore, Md.	FA-'22
230	Trenton Cannon	RB	5-11	185	27	5	Virginia State	Hampton, Va.	UFA (SF)-'21
24	Elijah Molden	СВ	5-10	192	23	2	Washington	West Linn, Ore.	D3b-'21
25	Hassan Haskins	RB	6-2	228	22	R	Michigan	St. Louis, Mo.	D4a-'22
26	Kristian Fulton	СВ	5-11	197	23	3	Louisiana State	New Orleans, La.	D2-'20

		T	ZANNES	SEE T	ITAN	S NUMER	ICAL ROSTER (C	DNTINUED)	
20	Theo Jackson	S	6-1	198	23	R			D6a-'22
29							Tennessee	Nashville, Tenn.	
30	Greg Mabin	CB	6-2	200	28	6	lowa	Fort Lauderdale, Fla.	FA-'21
31	Kevin Byard	S	5-11 5-11	212	28	7	Middle Tennessee State	Lithonia, Ga.	D3-'16
32	Michael Griffin II	S	5-11	213	24	R	South Dakota State	Cottage Grove, Minn.	FA-'22
33	A.J. Moore Jr.	S	5-11	200	26	5	Mississippi	Bassfield, Miss.	UFA (HOU)-'22
35	Chris Jackson	DB	5-10	193	24	3	Marshall	Tallahassee, Fla.	D7b-'20
36d	,	DB	5-10	194	24	1	Alabama	Kentwood, La.	FA-'22
360		RB	5-11	228	21	R	Sacred Heart	Bowie, Md.	FA-'22
37	Amani Hooker	S	5-11	210	24	4	lowa	Minneapolis, Minn.	D4-'19
38	Buster Skrine	СВ	5-9	187	33	12	Chattanooga	Woodstock, Ga.	FA-'21
39	Chris Williamson	СВ	6-0	205	25	1	Minnesota	Atlanta, Ga.	FA-'22
40d	O .	СВ	6-0	194	25	R	Tennessee	Lafayette, La.	FA-'22
400		RB	5-11	202	27	5	Tulane	Baton Rouge, La.	FA-'21
41	Zach Cunningham	LB	6-3	238	27	6	Vanderbilt	Pinson, Ala.	W (HOU)-'21
42	Joe Jones	LB	6-0	240	28	6	Northwestern	Plano, III.	FA-'21
44	Tory Carter	FB	6-0	229	23	2	Louisiana State	Valdosta, Ga.	FA-'21
45	Chance Campbell	LB	6-2	232	22	R	Mississippi	Ellicott City, Md.	D6b-'22
46	Morgan Cox	LS	6-4	233	36	13	Tennessee	Collierville, Tenn.	UFA (BAL)-'21
47	Rodney Clemons	S	6-0	205	25	1	Southern Methodist	Katy, Texas	FA-'22
48	Bud Dupree	OLB	6-4	269	29	8	Kentucky	Irwinton, Ga.	UFA (PIT)-'21
50	Jack Gibbens	LB	6-3	242	23	R	Minnesota	Bulverde, Texas	FA-'22
51	David Long Jr.	LB	5-11	227	25	4	West Virginia	Cincinnati, Ohio	D6-'19
52	Daniel Munyer	С	6-1	305	30	5	Colorado	Harbor City, Calif.	FA-'19
53	Dylan Cole	LB	6-0	237	28	6	Missouri State	Springfield, Mo.	FA-'21
54	David Anenih	OLB	6-2	245	22	R	Houston	Arlington, Texas	FA-'22
55	Aaron Brewer	G/C	6-1	295	24	3	Texas State	Dallas, Texas	FA-'20
56	Monty Rice	LB	6-0	233	23	2	Georgia	Huntsville, Ala.	D3a-'21
57	Justin Lawler	OLB	6-4	265	27	4	Southern Methodist	Pottsboro, Texas	FA-'22
58	Harold Landry III	OLB	6-2	252	26	5	Boston College	Spring Lake, N.C.	D2-'18
60	Ben Jones	С	6-3	308	33	11	Georgia	Brent, Ala.	UFA (HOU)-'16
61	Hayden Howerton	G	6-3	300	23	R	Southern Methodist	Katy, Texas	FA-'22
62	Corey Levin	C/G	6-4	307	27	4	Chattanooga	Dacula, Ga.	FA-'21
64	Nate Davis	G	6-3	316	25	4	Charlotte	Ashburn, Va.	D3-'19
66	Carson Green	OL	6-6	320	23	1	Texas A&M	Southlake, Texas	W (HOU)-'22
67	Xavier Newman	C/G	6-2	297	22	R	Baylor	Desoto, Texas	FA-'22
68	Sam Okuayinonu	DT	6-1	269	24	R	Maryland	Lowell, Mass.	FA-'22
69	Christian DiLauro	T	6-6	300	27	1	Illinois	Uniontown, Ohio	FA-'21
70	Jordan Roos	G	6-3	302	29	3	Purdue	Celina, Texas	FA-'21
71	Jalen McKenzie	Т	6-5	310	23	R	Southern California	Concord, Calif.	FA-'22
72	Jayden Peevy	DE	6-5	308	22	R	Texas A&M	Bellaire, Texas	FA-'22
73	Jamarco Jones	OL	6-4	293	26	5	Ohio State	Chicago, III.	UFA (SEA)-'21
75	Dillon Radunz	OL	6-6	301	24	2	North Dakota State	Becker, Minn.	D2-'21
76	Andrew Rupcich	Т	6-6	318	23	R	Culver-Stockton	Wonder Lake, III.	FA-'22
77	Taylor Lewan	Т	6-7	309	31	9	Michigan	Cave Creek, Ariz.	D1-'14
78	Nicholas Petit-Frere	OL	6-5	316	22	R	Ohio State	Tampa, Fla.	D3a-'22
79	Haskell Garrett	DT	6-2	300	24	R	Ohio State	Las Vegas, Nev.	FA-'22
80	Juwan Green	WR	6-0	187	24	1	Albany	Martinsburg, W.Va.	FA-'22
81	Austin Hooper	TE	6-4	254	27	7	Stanford	San Mateo, Calif.	FA-'22
82	Briley Moore	TE	6-4	240	24	2	Kansas State	Blue Springs, Mo.	FA-'21
84	Brandon Lewis	WR	5-9	175	23	R	Air Force	San Diego, Calif.	FA-'22
85	Chig Okonkwo	TE	6-3	238	22	R	Maryland	Powder Springs, Ga.	D4b-'22
86	Josh Malone	WR	6-3	205	26	3	Tennessee	Gallatin, Tenn.	FA-'22
87	Geoff Swaim	TE	6-4	260	28	8	Texas	Chico, Calif.	FA-'20
88	Reggie Roberson Jr.	WR	5-11	193	23	R	Southern Methodist	Desoto, Texas	FA-'22
89	Tommy Hudson	TE	6-3	255	25	2	Arizona State	San Jose, Calif.	FA-'20
90	Naquan Jones	DT	6-3	313	24	2	Michigan State	Evanston, III.	FA-'21
91	Larrell Murchison	DL	6-2	297	25	3	North Carolina State	Elizabethtown, N.C.	D5-'20
92	Ola Adeniyi	OLB	6-1	248	24	5	Toledo	Fort Bend County, Texas	FA-'21
93	Teair Tart	DT	6-2	304	25	3	Florida International	Philadelphia, Pa.	FA-'20
93	Da'Shawn Hand	DE	6-3	297	26 26	5 5	Alabama	Woodbridge, Va.	FA-'21
34	Da Shawii i idilu	DL	0-0	231	20	J	Alaballid	vvoodbiidge, va.	17-41

		T	ENNES	SEE T	ITANS	NUMER	RICAL ROSTER (CONTINUED)	
95	DeMarcus Walker	DL	6-4	280	27	6	Florida State	Jacksonville, Fla.	FA-'22
96	Denico Autry	DL	6-5	285	32	9	Mississippi State	Albemarle, N.C.	UFA (IND)-'21
97	Kevin Strong	DE	6-4	295	25	4	Texas-San Antonio	Cleveland, Texas	FA-'21
98	Jeffery Simmons	DT	6-4	305	24	4	Mississippi State	Macon, Miss.	D1-'19
99	Rashad Weaver	OLB	6-4	259	24	2	Pittsburgh	Fort Lauderdale, Fla.	D4b-'21
NFL	INTERNATIONAL AI	LLOCATI	ON (1):						
49	Thomas Odukoya	TE	6-6	253	25	R	Eastern Michigan	Almere, Netherlands	FA-'22

Active Roster Count: 90 As of July 22, 2022

HEAD COACH: MIKE VRABEL

ASSISTANT COACHES: SHANE BOWEN (defensive coordinator), TODD DOWNING (offensive coordinator), CRAIG AUKERMAN (special teams), BRIAN BELL (sports performance coordinator), CHASE BLACKBURN (assistant special teams), SCOTT BOOKER (safeties), KYLAN BUTLER (offensive assistant); KEITH CARTER (offensive line), RYAN CROW (outside linebackers), TONY DEWS (running backs), ERIK FRAZIER (offensive skill assistant), JASON HOUGHTALING (offensive line assistant), TIM KELLY (passing game coordinator), BOBBY KING (inside linebackers), ZAK KUHR (inside linebackers assistant), CLINTON McMILLAN (defensive line assistant); ANTHONY MIDGET (secondary), ROB MOORE (wide receivers), PAT O'HARA (quarterbacks), FRANK PIRAINO (director of sports performance), TYLER ROUSE (sports performance assistant), JIM SCHWARTZ (senior defensive assistant), LUKE STECKEL (tight ends), JOHN STREICHER (coordinator of football development), MIKE SULLIVAN (assistant offensive line), TERRELL WILLIAMS (defensive line)

HOW ACQUIRED KEY: FA (free agent), UFA (unrestricted free agent), RFA (restricted free agent), D (draft pick), W (waivers), T (trade)

PRONUNCIATION GUIDE

OLA ADENIYI (OH-la ah-DAY-nee); David ANENIH (ah-NIH-knee); Randy BULLOCK (BULL-luck); TREYLON Burks (TRAY-lin); Kevin BYARD (BY-urd); Joshua KALU (kuh-LOO); Taylor LEWAN (leh-WAHN); Thomas ODUKOYA (OH-due-COY-ah); Chig OKONKWO (oh-KAHN-kwoh); Sam OKUAYINONU (OH-koo-WAH-nuh-new); Nicholas PETIT-FRERE (puh-TEE FRAIR); Dillon RADUNZ (RAY-dinz); Reggie ROBERSON Jr. (RAH-ber-son); Andrew RUPCICH (RUP-sitch); Ryan TANNEHILL (TAN-uh-hill); TEAIR Tart (tee-AIR); Nick Westbrook-IKHINE (uh-KEEN-uh)




			TI	CANS	POSITIO	NAL	ROSTER - OFFE	NSE	
QUAI	RTERBACKS (3)								
17	Tannehill, Ryan	QB	6-4	217	7/27/88	11	Texas A&M	Big Spring, Texas	T (MIA)-'19
7	Willis, Malik	QB	6-1	219	5/25/99	R	Liberty	Atlanta, Ga.	D3b-'22
5	Woodside, Logan	QB	6-1	213	1/27/95	3	Toledo	Frankfort, Ky.	FA-'19
RUNI	NING BACKS (7)								
23	Cannon, Trenton	RB	5-11	185	7/23/94	5	Virginia State	Hampton, Va.	UFA (SF)-'21
44	Carter, Tory	FB	6-0	229	3/16/99	2	Louisiana State	Valdosta, Ga.	FA-'21
36	Chestnut, Julius	RB	5-11	228	10/26/00	R	Sacred Heart	Bowie, Md.	FA-'22
25	Haskins, Hassan	RB	6-2	228	11/26/99	R	Michigan	St. Louis, Mo.	D4a-'22
22	Henry, Derrick	RB	6-3	247	1/4/94	7	Alabama	Yulee, Fla.	D2c-'16
40	Hilliard, Dontrell	RB	5-11	202	2/26/95	5	Tulane	Baton Rouge, La.	FA-'21
20	Wilkins, Jordan	RB	6-1	212	7/18/94	5	Mississippi	Cordova, Tenn.	FA-'21
WIDE	RECEIVERS (12)								
16	Burks, Treylon	WR	6-2	225	3/23/00	R	Arkansas	Warren, Ark.	D1-'22
10	Fitzpatrick, Dez	WR	6-2	208	12/17/97	2	Louisville	Farmington Hills, Mich.	D4a-'21
80	Green, Juwan	WR	6-0	187	7/1/98	1	Albany	Martinsburg, W.Va.	FA-'22
8	Hollister, Cody	WR	6-4	220	11/18/93	3	Arkansas	Bend, Ore.	FA-'19
12	Kinsey, Mason	WR	5-10	202	8/29/98	1	Berry College	Demorest, Ga.	FA-'21
84	Lewis, Brandon	WR	5-9	175	2/8/99	R	Air Force	San Diego, Calif.	FA-'22
86	Malone, Josh	WR	6-3	205	3/21/96	3	Tennessee	Gallatin, Tenn.	FA-'22
13	McMath, Racey	WR	6-3	217	6/14/99	2	Louisiana State	New Orleans, La.	D6a-'21
18	Philips, Kyle	WR	5-11	189	6/17/99	R	UCLA	San Marcos, Calif.	D5-'22
88	Roberson Jr., Reggie	WR	5-11	193	10/14/98	R	Southern Methodist	Desoto, Texas	FA-'22
15	Westbrook-Ikhine, Nick	WR	6-2	211	3/21/97	3	Indiana	Lake Mary, Fla.	FA-'20
2	Woods, Robert	WR	6-0	195	4/10/92	10	Southern California	Gardena, Calif.	T (LAR)-'22
TIGH	T ENDS (5)								
81	Hooper, Austin	TE	6-4	254	10/29/94	7	Stanford	San Mateo, Calif.	FA-'22
89	Hudson, Tommy	TE	6-3	255	2/22/97	2	Arizona State	San Jose, Calif.	FA-'20
82	Moore, Briley	TE	6-4	240	1/13/98	2	Kansas State	Blue Springs, Mo.	FA-'21
85	Okonkwo, Chig	TE	6-3	238	9/8/99	R	Maryland	Powder Springs, Ga.	D4b-'22
87	Swaim, Geoff	TE	6-4	260	9/16/93	8	Texas	Chico, Calif.	FA-'20
CENT	ΓERS (4)								
60	Jones, Ben	С	6-3	308	7/2/89	11	Georgia	Brent, Ala.	UFA (HOU)-'16
62	Levin, Corey	C/G	6-4	307	8/12/94	4	Chattanooga	Dacula, Ga.	FA-'21
52	Munyer, Daniel	C	6-1	305	3/4/92	5	Colorado	Harbor City, Calif.	FA-'19
67	Newman, Xavier	C/G	6-2	297	8/4/99	R	Baylor	Desoto, Texas	FA-'22
	(-)								
	RDS (5)	0/0	0.4	205	40/00/07	0	Taura Otata	Dellas Taura	EA 200
55 64	Brewer, Aaron Davis, Nate	G/C	6-1 6-3	295 316	10/28/97 9/23/96	3 4	Texas State Charlotte	Dallas, Texas Ashburn, Va.	FA-'20 D3-'19
61	Howerton, Hayden	G G	6-3	300	2/11/99	R	Southern Methodist	Katy, Texas	FA-'22
73	Jones, Jamarco	OL	6-4	293	6/4/96	5	Ohio State	Chicago, III.	UFA (SEA)-'21
70	Roos, Jordan	G	6-3	302	7/6/93	3	Purdue	Celina, Texas	FA-'21
	. 1000, 0014411			002	.,,,,,			ooma, roxao	= .
	(LES (7)	_	• -	0.05	441447= -		ue .		EA 10.
69	DiLauro, Christian	T	6-6	300	11/11/94	1	Illinois	Uniontown, Ohio	FA-'21
66	Green, Carson	OL	6-6	320	5/4/99	1	Texas A&M	Southlake, Texas	W (HOU)-'22
77	Lewan, Taylor	T	6-7	309	7/22/91	9	Michigan	Cave Creek, Ariz.	D1-'14
71 70	McKenzie, Jalen	T	6-5	310	7/10/99	R	Southern California	Concord, Calif.	FA-'22
78 75	Petit-Frere, Nicholas	OL	6-5	316	9/15/99	R	Ohio State	Tampa, Fla.	D3a-'22
75 76	Radunz, Dillon Rupcich, Andrew	OL T	6-6 6-6	301 318	3/28/98 4/1/99	2 R	North Dakota State Culver-Stockton	Becker, Minn. Wonder Lake, III.	D2-'21 FA-'22
10	Rapololi, Allalew	'	0-0	310	-1 /1/33	11	Guiver-Glocklon	vvolluei Lake, III.	1 A- 22
	S SNAPPER (1)								
46	Cox, Morgan	LS	6-4	233	4/26/86	13	Tennessee	Collierville, Tenn.	UFA (BAL)-'21
PLAC	CEKICKERS (2)								
14	Bullock, Randy	K	5-9	210	12/16/89	11	Texas A&M	Klein, Texas	FA-'21
11	Shudak, Caleb	K	5-7	177	11/19/97	R	Iowa	Council Bluffs, Iowa	FA-'22

	TITANS POSITIONAL ROSTER - DEFENSE DEFENSIVE LINEMEN (11) 96 Autry, Denico DL 6-5 285 7/15/90 9 Mississippi State Albemarle, N.C. UFA (IND)-'21 79 Garrett, Haskell DT 6-2 300 5/4/98 R Ohio State Las Vegas, Nev. FA-'22													
DEFE	ENSIVE LINEMEN (11)													
96	Autry, Denico	DL	6-5	285	7/15/90	9	Mississippi State	Albemarle, N.C.	UFA (IND)-'21					
79	Garrett, Haskell	DT	6-2	300	5/4/98	R	Ohio State	Las Vegas, Nev.	FA-'22					
94	Hand, Da'Shawn	DE	6-3	297	11/14/95	5	Alabama	Woodbridge, Va.	FA-'21					
90	Jones, Naquan	DT	6-3	313	2/5/98	2	Michigan State	Evanston, III.	FA-'21					
91	Murchison, Larrell	DL	6-2	297	4/24/97	3	North Carolina State	Elizabethtown, N.C.	D5-'20					
68	Okuayinonu, Sam	DT	6-1	269	5/1/98	R	Maryland	Lowell, Mass.	FA-'22					
72	Peevy, Jayden	DE	6-5	308	9/3/99	R	Texas A&M	Bellaire, Texas	FA-'22					
98	Simmons, Jeffery	DL	6-4	305	7/28/97	4	Mississippi State	Macon, Miss.	D1-'19					
97	Strong, Kevin	DE	6-4	295	8/5/96	4	Texas-San Antonio	Cleveland, Texas	FA-'21					
93	Tart, Teair	DT	6-2	304	2/28/97	3	Florida International	Philadelphia, Pa.	FA-'20					
95	Walker, DeMarcus	DL	6-4	280	9/30/94	6	Florida State	Jacksonville, Fla.	FA-'22					
LINE	BACKERS (13)													
92	Adeniyi, Ola	OLB	LB 6-2 245 8/15/99 R Houston B 6-2 232 10/8/99 R Mississippi B 6-0 237 5/19/94 6 Missouri State B 6-3 238 12/12/94 6 Vanderbilt		Toledo	Fort Bend County, Texas	FA-'21							
54	Anenih, David	OLB						Arlington, Texas	FA-'22					
45	Campbell, Chance	LB						Ellicott City, Md.	D6b-'22					
53	Cole, Dylan	LB					• • • • • • • • • • • • • • • • • • • •	Springfield, Mo.	FA-'21					
41	Cunningham, Zach	LB				6	Vanderbilt	Pinson, Ala.	W (HOU)-'21					
48	Dupree, Bud	OLB	6-4	269	2/12/93	8	Kentucky	Irwinton, Ga.	UFA (PIT)-'21					
50	Gibbens, Jack	LB	6-3	242	11/24/98	R	Minnesota	Bulverde, Texas	FA-'22					
42	Jones, Joe	LB	6-0	240	2/21/94	6	Northwestern	Plano, III.	FA-'21					
58	Landry III, Harold	OLB	6-2	252	6/5/96	5	Boston College	Spring Lake, N.C.	D2-'18					
57	Lawler, Justin	OLB	6-4	265	12/23/94	4	Southern Methodist	Pottsboro, Texas	FA-'22					
51	Long Jr., David	LB	5-11	227	10/12/96	4	West Virginia	Cincinnati, Ohio	D6-'19					
56	Rice, Monty	LB	6-0	233	1/8/99	2	Georgia	Huntsville, Ala.	D3a-'21					
99	Weaver, Rashad	OLB	6-4	259	11/10/97	2	Pittsburgh	Fort Lauderdale, Fla.	D4b-'21					
COR	NERBACKS (12)													
23	Avery, Tre	СВ	5-11	181	2/26/97	R	Rutgers	Baltimore, Md.	FA-'22					
36	Carter, Shyheim	DB	5-10	194	12/15/97	1	Alabama	Kentwood, La.	FA-'22					
3	Farley, Caleb	СВ	6-2	197	11/2/98	2	Virginia Tech	Maiden, N.C.	D1-'21					
26	Fulton, Kristian	СВ	5-11	197	9/3/98	3	Louisiana State	New Orleans, La.	D2-'20					
40d	George Jr., Kenneth	СВ	6-0	194	3/14/97	R	Tennessee	Lafayette, La.	FA-'22					
35	Jackson, Chris	DB	5-10	193	4/13/98	3	Marshall	Tallahassee, Fla.	D7b-'20					
30	Mabin, Greg	СВ	6-2	200	6/25/94	6	Iowa	Fort Lauderdale, Fla.	FA-'21					
21	McCreary, Roger	СВ	5-11	190	2/10/00	R	Auburn	Mobile, Ala.	D2-'22					
24	Molden, Elijah	СВ	5-10	192	1/30/99	2	Washington	West Linn, Ore.	D3b-'21					
38	Skrine, Buster	СВ	5-9	187	4/26/89	12	Chattanooga	Woodstock, Ga.	FA-'21					
20	Swilling, Tre	СВ	6-1	196	3/26/99	R	Georgia Tech	New Orleans, La.	FA-'22					
39	Williamson, Chris	СВ	6-0	205	5/19/97	1	Minnesota	Atlanta, Ga.	FA-'22					
SAFE	ETIES (6)													
31	Byard, Kevin	S	5-11	212	8/17/93	7	Middle Tennessee State	Lithonia, Ga.	D3-'16					
47	Clemons, Rodney	S	6-0	205	12/28/96	1	Southern Methodist	Katy, Texas	FA-'22					
32	Griffin II, Michael	S	5-11	213	6/23/98	R	South Dakota State	Cottage Grove, Minn.	FA-'22					
37	Hooker, Amani	S	5-11	210	6/14/98	4	lowa	Minneapolis, Minn.	D4-'19					
29	Jackson, Theo	S	6-1	198	10/2/98	R	Tennessee	Nashville, Tenn.	D6a-'22					
33	Moore Jr., A.J.	S	5-11	198 10/2/98 R Tennessee 200 12/15/95 5 Mississippi			Bassfield, Miss.	UFA (HOU)-'22						
PUN	TERS (2)													
6	Kern, Brett	Р	6-2	214	2/17/86	/17/86 15 Toledo		Grand Island, N.Y.	W (DEN)-'09					
4	Stonehouse, Ryan	Р	5-10	193	5/11/99	R	Colorado State	La Verne, Calif.	FA-'22					
•	2.0110110430, 17,411	•	0 10	. 50	5/ 11/00		Colorado Oldio	voino, oam.						

As of July 22, 2022

				HE TITANS WERE BUI		
YEAR	WR Treylon Burks (1) CB Roger McCreary (2) OL Nicholas Petit-Frere (3a) QB Malik Willis (3b) RB Hassan Haskins (4a) TE Chig Okonkwo (4b) WR Kyle Philips (5) S Theo Jackson (6a) LB Chance Campbell (6b) CB Elijah Molden (3b) WR Dez Fitzpatrick (4a) OLB Rashad Weaver (4b) WR Racey McMath (6a) CB Chris Jackson (7b) DT Jeffery Simmons (1) G Nate Davis (3) S Amani Hooker (4) LB David Long Jr. (6) CB Harold Landry III (2)		FRE	EE AGENTS (57)	TRA	ADES/WAIVERS (6)
2022	CB OL QB RB TE WR S	Roger McCreary (2) Nicholas Petit-Frere (3a) Malik Willis (3b) Hassan Haskins (4a) Chig Okonkwo (4b) Kyle Philips (5) Theo Jackson (6a)	CB DB S WR OLB OL RB S TE OLB RDT LB S G WR T C/G DT DE WR T K P CB DL WR	Chris Williamson (FA) Shyheim Carter (FA) Rodney Clemons (FA) Josh Malone (FA) Justin Lawler (FA) Jamarco Jones (UFA-SEA) Trenton Cannon (UFA-SF) A.J. Moore Jr. (UFA-HOU) Austin Hooper (FA) David Anenih (FA) Tre Avery (FA) Julius Chestnut (FA) Haskell Garrett (FA) Jack Gibbens (FA) Michael Griffin II (FA) Hayden Howerton (FA) Brandon Lewis (FA) Jalen McKenzie (FA) Xavier Newman (FA) Sam Okuayinonu (FA) Jayden Peevy (FA) Reggie Roberson Jr. (FA) Andrew Rupcich (FA) Caleb Shudak (FA) Ryan Stonehouse (FA) Tre Swilling (FA) Kenneth George Jr. (FA) DeMarcus Walker (FA) Juwan Green (FA)	WR OL	Robert Woods (T-LAR) Carson Green (W-HOU)
2021	OL LB CB WR OLB	Dillon Radunz (2) Monty Rice (3a) Elijah Molden (3b) Dez Fitzpatrick (4a) Rashad Weaver (4b)	WR DL LS OLB FB DT TE T G K LB CB RB CB RB DE	Mason Kinsey (FA) Denico Autry (UFA-IND) Morgan Cox (UFA-BAL) Bud Dupree (UFA-PIT) Ola Adeniyi (FA) Tory Carter (FA) Naquan Jones (FA) Briley Moore (FA) Christian DiLauro (FA) Jordan Roos (FA) Randy Bullock (FA) Joe Jones (FA) Oylan Cole (FA) Greg Mabin (FA) Dontrell Hilliard (FA) Buster Skrine (FA) Kevin Strong (FA) Jordan Wilkins (FA) Da'Shawn Hand (FA)	C/G LB	Corey Levin (W-NYJ) Zach Cunningham (W-HOU)
2020	DL	Larrell Murchison (5)	G/C TE DT WR TE	Aaron Brewer (FA) Tommy Hudson (FA) Teair Tart (FA) Nick Westbrook-Ikhine (FA) Geoff Swaim (FA)		
2019	G S	Nate Davis (3) Amani Hooker (4)	QB WR C	Logan Woodside (FA) Cody Hollister (FA) Daniel Munyer (FA)	QB	Ryan Tannehill (T-MIA)
2018	OLB	Harold Landry III (2)				
2016	RB S	Derrick Henry (2c) Kevin Byard (3)	С	Ben Jones (UFA-HOU)		
2014	Т	Taylor Lewan (1)				

As of July 22, 2022



92 OLA ADENIYI

OUTSIDE LINEBACKER • 6'1" • 248 LBS • COLLEGE: TOLEDO

ACQUIRED: FREE AGENT - 2021 • NFL EXPERIENCE (NFL/TITANS): 5/2

HOMETOWN: FORT BEND COUNTY, TEXAS

GAMES PLAYED/GAMES STARTED: 48/1 (PLAYOFFS: 2/0)

PRO: Ola Adeniyi is an outside linebacker that has excelled on special teams coverage units during his NFL career. The 6-foot-1-inch, 248-pounder joined the Titans as a free agent in 2021 after spending his first three seasons with the Pittsburgh Steelers organization. The University of Toledo product made an immediate impact in his first season in Tennessee, registering career-highs with 2.5 sacks, 20 quarterback pressures and 10 special teams tackles. Adeniyi, a former rookie free agent, is a core member of the Titans' special teams units, and provides excellent experience and pass-rush ability from the edge.

CAREER HIGHLIGHTS:

- In 2021, Adeniyi posted career-bests with 2.5 sacks, 20 quarterback pressures and 10 special teams tackles in his first season with the Titans.
- In 2020, Adeniyi appeared in 15 games for the Steelers and tallied career-highs with 16 tackles and eight special teams stops.

TITANS TIDBITS:

- Adeniyi was born in Lagos, Nigeria. His mother wanted the best possible life for her family so she moved Ola and his brother, Olamide, to Dallas, Texas, when he was eight years old. He was raised in Fort Bend County, Texas.
- · His full name Olasunkanmi means "my wealth is coming."

CAREER TRANSACTIONS:

- The Lagos, Nigeria, native was originally signed by the Pittsburgh Steelers as a rookie free agent on April 28, 2018.
- Signed by the Titans as a free agent on March 23, 2021.
- Signed by the Titans as an unrestricted free agent on April 4, 2022.

SEASON RECAPS:

2021 (16/0, 1/0 - Tennessee): Played in 16 games as a reserve in his first season with the Titans and tied for third on the team with a career-best 10 special teams tackles. Ranked fourth on the squad with a career-high 20 quarterback pressures. Notched 11 tackles, a career-high 2.5 sacks and a pass defensed. Was inactive for one contest. Appeared as a reserve in the postseason contest. Led the team in sacks once in 2021 (vs. IND). Led the team in quarterback pressures once in 2021 (at JAX). Led or tied for the team lead in special teams tackles four times in 2021 (vs. ARI, at SEA, at NYJ, vs. BUF). Registered his first career sack at Seattle (9/19/21).

- Against Arizona (9/12), made his Titans debut and led the team with two special teams tackles.
- At Seattle (9/19), played as a reserve at outside linebacker and posted his first career sack with a quarterback pressure. Led the team with two special teams stops. Dropped Russell Wilson for a 12-yard sack at the Seattle one-yard line in overtime.
- Against Indianapolis (9/26), saw significant action as a reserve at outside linebacker and tallied career-highs with four tackles and a team-high 1.5 sacks to go along with three quarterback pressures. Dropped Carson Wentz for a six-yard sack late in the second quarter. Combined with Harold Landry III to sack Wentz for a 10-yard loss on third-and-10 late in the third quarter.
- At Jacksonville (10/10), saw action as a reserve at outside linebacker and on special teams. Compiled a career-high and team-best seven quarterback pressures and a special teams tackle on coverage units.
- Against Kansas City (10/24), saw action as a reserve at outside linebacker and collected three quarterback pressures.
- At Indianapolis (10/31), registered a special teams tackle on coverage units and a quarterback pressure on defense.

- At L.A. Rams (11/7), tallied a tackle on defense and a stop on special teams.
- Against New Orleans (11/14), played as a reserve at outside linebacker and collected two tackles, two quarterback pressures and a pass defensed.
 Batted down a pass intended for Mark Ingram late in the fourth quarter.
- Against Jacksonville (12/12), played as a reserve at outside linebacker and posted a tackle and two quarterback pressures in the shutout victory.

2020 (15/1, 1/0 - Pittsburgh): Saw action in 15 games with a start at outside linebacker. Posted a career-best 16 tackles on defense and a then career-high eight special teams tackles on coverage units. Was inactive for one game. Played in his first career postseason contest and registered a stop on defense.

- Against Cincinnati (11/15), forced a Bengals' fumble on Pittsburgh's opening punt of the game that was recovered by the Steelers at the Bengals 32-yard line, setting up a field goal for Chris Boswell.
- At Cleveland (1/3), made his first career start at outside linebacker and collected a tackle.

2019 (16/0 - Pittsburgh): Saw action as a reserve in all 16 games, playing mostly on special teams. Registered six tackles and forced two fumbles on special teams coverage units. Posted two stops on defense.

- Against Indianapolis (11/3), forced a fumble on special teams that was recovered by Johnny Holton.
- At Cincinnati (11/24), notched a forced fumble on special teams and two special teams tackles.

2018 (1/0 - Pittsburgh): Saw action as a reserve in one contest and registered one tackle as a rookie. Was placed on the injured reserve/ designated for return list on Sept. 3. Activated from injured reserve/ designated for return on Dec. 1. Was inactive for the final four regular season games.

 Against L.A. Chargers (12/2), made his NFL debut as a reserve outside linebacker and collected a tackle.

COLLEGE

- Saw action in 34 games with 25 starts at Toledo (2015-17) and totaled 118 tackles, 28 tackles for loss, 12.5 sacks, three forced fumbles, a fumble recovery and a pass defensed in his career.
- As a junior (2017), named second team All-MAC after leading the team and finishing third in MAC with 20 tackles for loss and registering a teamhigh 8.5 sacks. Finished the year with 66 tackles which tied for fourth on the team. Led the team in tackles in three games and had at least one tackle for loss in all but one game.
- As a sophomore (2016), started 12 games at "Leo" defensive end where he registered 49 tackles, second-most among team's down linemen. Ranked third on the squad with four sacks and tied for third on team with eight tackles for loss.
- As a redshirt freshman (2015), played in seven games as a reserve and recorded three tackles.
- As a freshman (2014), redshirted.
- Majored in marketing at Toledo.

PERSONAL:

- Attended George Bush (Fort Bend County, Texas) High School.
- As a senior (2013), played linebacker and recorded 76 tackles, 18 tackles for losss and five sacks.
- · Has a brother, Olamide.
- His full name is pronounced OH-la-suhn-KAHN-mee ah-DAY-nee.

- Follow Adeniyi on Twitter and Instagram at @Love_Ola_9.
- Born Olasunkanmi Adeniyi on Sept. 12, 1997 in Lagos, Nigeria.

									0	LA	A	D	ΞN	П	ΥI	'S	T	IT/	NS	GAI	ME	-B	Y -(G/	A IV	ΙE											
2021 Te																			Nov 28	@ NE	L	IA															
Date	Орр	W/L	P/S	Tot S	iolo /	Asst	Sk	- Yds	QBP	TFL	Int -	Yds -	TD	PD	FF I	FR - '	Yds S	SpT	Dec 12	Jax	W	р	1	1	0	0.0	0.0	2	0	0	0	0	0	0	0	0	0
Sept 12	Ari	L	р	0	0	0	0.0	0.0	0	0	0	0	0	0	0	0	0	2	Dec 19	@ Pit	L	p	0	0	0	0.0	0.0	0	0	0	0	0	0	0	0	0	0
Sept 19	@ Sea	W	р	1	1	0	1.0	12.0	1	1	0	0	0	0	0	0	0	2	Dec 23	SF	W	p	0	0	0	0.0	0.0	0	0	0	0	0	0	0	0	0	0
Sept 26	Ind	W	р	4	2	2	1.5	11.0	3	1	0	0	0	0	0	0	0	0	Jan 2	Mia	W	p.	0	0	0	0.0	0.0	0	0	0	0	0	0	0	0	0	0
Oct 3	@ NYJ	L	p	1	1	0	0.0	0.0	1	0	0	0	0	0	0	0	0	1	Jan 9	@ Hou	W	p	0	0	0	0.0	0.0	0	0	0	0	0	0	0	0	0	1
Oct 10	@ Jax	W	p	0	0	0	0.0	0.0	7	0	0	0	0	0	0	0	0	1	Totals		12-5	16/0	11	8	3	2.5	23.0	20	2	0	0	0	1	0	0	0	10
Oct 18	Buf	W	D	1	1	0	0.0	0.0	0	0	0	0	0	0	0	0	0	1	Playoffs					-	-				_	•	-	•	-	-	-	•	
Oct 24	KC	W	p	0	0	0	0.0	0.0	3	0	0	0	0	0	0	0	0	0	Jan 22	Cin	L	D	0	0	0	0.0	0.0	0	0	0	0	0	0	0	0	0	0
Oct 31	@ Ind	W	D.	0	0	0	0.0	0.0	1	0	0	0	0	0	0	0	0	1	Totals		0-1	1/0	0	0	0	0.0	0.0	0	0	0	0	0	0	0	0	0	0
Nov 7	@ LAR	W	D	1	1	0	0.0	0.0	0	0	0	0	0	0	0	0	0	1			٠.	.,,	٠	٠	٠	2.0	-10	٠	•	•	٠	•	•	•	•	•	•
Nov 14	NO	W	D	2	1	1	0.0	0.0	2	0	0	0	0	1	0	0	0	0																			
Nov 21	Hou	Ĺ	D	0	0	0	0.0	0.0	0	0	0	0	0	0	0	0	0	0																			
		_			•	•	,			-	•	•				-	•	-	l																		

					OL	A AL	EN	IYI'S	NF	L ST	ATIS	TIC	S						
REGU	LAR SEASON			TAC	KLES						INT	ERCE	PTIOI	NS		FUN	/BLE	S	
Year	Team	GP	GS	Tot	Solo	Asst	Sk	Yds	QBP	TFL	No	Yds	Lg	TD	PD	FF	FR	Yds	SpT
2018	Pittsburgh	1	0	1	0	1	0.0	0.0	0	0	0	0	0	0	0	0	0	0	0
2019	Pittsburgh	16	0	2	1	1	0.0	0.0	0	0	0	0	0	0	0	0	0	0	6
2020	Pittsburgh	15	1	16	11	5	0.0	0.0	0	1	0	0	0	0	0	0	0	0	8
2021	Tennessee	16	0	11	8	3	2.5	23.0	20	2	0	0	0	0	1	0	0	0	10
NFL T	otals	48	1	30	20	10	2.5	23.0	20	3	0	0	0	0	1	0	1	0	24
PLAY	OFFS			TAC	KLES						INT	ERCE	PTIOI	NS		FUN	/BLE	S	
Year	Team	GP	GS	Tot	Solo	Asst	Sk	Yds	QBP	TFL	No	Yds	Lg	TD	PD	FF	FR	Yds	SpT
2020	Pittsburgh	1	0	1	1	0	0.0	0.0	0	0	0	0	0	0	1	0	0	0	1
2021	Tennessee	1	0	0	0	0	0.0	0.0	0	0	0	0	0	0	0	0	0	0	0
NFL T	otals	2	0	1	1	0	0.0	0.0	0	0	0	0	0	0	1	0	0	0	1

Single-Game Highs

Tackles - 4 vs. Indianapolis (9/26/21)

Sacks - 1.5 vs. Indianapolis (9/26/21)

Quarterback Pressures - 7 at Jacksonville (10/10/21)

Tackles For Loss - 1 (Three times, last vs. Indianapolis

9/26/21)

Passes Defensed - 1 vs. New Orleans (11/14/21)

Playoff Single-Game Highs

Tackles - 1 vs. Cleveland (1/10/21)

Passes Defensed - 1 vs. Cleveland (1/10/21)

Special Teams Tackles - 1 vs. Cleveland (1/10/21)

Additional Statistics

Special Teams Forced Fumbles - 2 (2019), 1 (2020)



DENICO AUTRY

DEFENSIVE LINEMAN • 6'5" • 285 LBS • COLLEGE: MISSISSIPPI STATE ACQUIRED: UNRESTRICTED FREE AGENT (IND) - 2021 NFL EXPERIENCE (NFL/TITANS): 9/2 • HOMETOWN: ALBEMARLE, N.C.

GAMES PLAYED/GAMES STARTED: 113/67 (PLAYOFFS: 5/4)

PRO: Seeking a physical and disruptive defensive lineman, the Titans signed Denico Autry as an unrestricted free agent from the rival Indianapolis Colts early in the 2021 offseason. The 6-foot-5-inch, 285-pounder amassed 248 tackles, 39.5 sacks and 60 tackles for loss in his first eight NFL campaigns (2014-21) with the Oakland Raiders, Colts and Titans. In 2021, Autry made an immediate impact with Tennessee ranking second on the team with a career-high tying nine sacks and third on the squad with a career-best 44 quarterback pressures. Autry, a former rookie free agent, offers an impressive combination of size, athleticism and power on the defensive front and also excels on special teams where he has recorded nine career blocked kicks.

CAREER HIGHLIGHTS:

- In 2021, Autry enjoyed a stellar first season with the Titans, playing in all 17 games and ranking second on the team with a career-best tying nine sacks and third on the squad with a career-high 44 quarterback pressures.
- In 2020, Autry collected 7.5 sacks, nine tackles for loss and 10 quarterback hits in 14 games with the Colts.
- In his first campaign with the Colts in 2018, Autry led the squad with a career-best nine sacks to go along with 13 tackles for loss, two forced fumbles and a fumble recovery.
- In 2015, Autry led the NFL with three blocked kicks on special teams, posting the most blocks in a season by a single player since 2011. He has eight career blocked kicks (five extra point attempts, two field goals and one punt).

TITANS TIDBITS:

- Coming out of Albemarle (N.C.) High School, Autry did not have the collegiate opportunities he initially desired and attended East Mississippi Community College (EMCC). The football program has been featured in a popular Netflix documentary series titled, Last Chance U, which focuses on players' last chance to prove themselves to Division I programs. Autry played for EMCC from 2010-11 and helped the Lions to a 12-0 season and an NJCAA national championship title while being named an NJCAA Football All-America first-team selection his sophomore year. Following his career at EMCC, Autry signed with Mississippi State amid offers from Alabama, Auburn, Florida, Florida State, Ole Miss, Southern California and Texas among others.
- · Denico's brother, Lee, played defensive line at EMCC before transferring to Mississippi State as well. He signed with the Chicago Bears as a rookie free agent in 2020 and also spent time with the Los Angeles Chargers and Las Vegas Raiders during his rookie campaign.

CAREER TRANSACTIONS:

- The Albemarle, N.C., native was originally signed by the Oakland Raiders as a rookie free agent on May 20, 2014.
- Waived by the Raiders on Aug. 30, 2014 and signed to the team's practice squad two days later.
- · Signed by the Raiders to their active roster from the team's practice squad on Oct. 25, 2014.
- · Signed by the Indianapolis Colts as an unrestricted free agent on March
- Signed by the Titans as an unrestricted free agent on March 19, 2021.

SEASON RECAPS:

2021 (17/11, 1/1 - Tennessee): Played in all 17 games with 11 starts in his first season with the Titans. Ranked second on the team with a career-high tying nine sacks and third on the squad with a career-best 44 quarterback pressures. Notched 32 tackles, including 10 stops for loss, six passes defensed and a blocked field goal. Started the postseason contest and posted three tackles, including 1.5 sacks, five quarterback pressures and a pass defensed. Led or tied for the team lead in sacks six times in 2021 (at SEA, vs. KC, vs. JAX, at PIT, vs. SF, vs. MIA). Led or tied for the team lead in quarterback pressures four times in 2021 (vs. KC, at NE, vs. JAX, vs. CIN). Led or tied for the team lead in passes defensed four times in 2021 (vs. BUF, at LAR, vs. HOU, at HOU).

- At Seattle (9/19), played as a reserve at defensive end and posted three tackles, including 1.5 sacks and four quarterback pressures. Sacked Russell Wilson for a four-yard loss early in the second stanza. Halted a Seahawks' drive by combining with Jeffery Simmons for a seven-yard sack of Wilson on third-and-14 in the second quarter.
- · Against Indianapolis (9/26), started at defensive end and tallied four quarterback pressures.
- At N.Y. Jets (10/3), started on the defensive front in his 100th career game and notched three tackles, including two stops for loss. Stuffed Michael Carter for a two-yard loss on a rush off right tackle in the third quarter. Forced the Jets to settle for a field goal in overtime by stonewalling Zach Wilson for a three-yard loss on a bootleg run on third-and-goal from the one-yard line.
- Against Buffalo (10/18), started at defensive end and registered four quarterback pressures and a pass defensed. Disrupted a Josh Allen pass that was then intercepted by Kevin Byard in the second quarter.
- Against Kansas City (10/24), started at defensive end and collected three tackles, including a team-high two sacks and a team-best seven quarterback pressures. Dropped Patrick Mahomes for a 10-yard sack on third-and-11, forcing a 57-yard field goal that was no good late in the third quarter. Sacked Mahomes for an eight-yard loss on fourth-and-18 midway through the fourth quarter.
- At Indianapolis (10/31), started at defensive end and posted three tackles and four quarterback pressures.
- At L.A. Rams (11/7), started at defensive end and tallied three tackles, including 1.5 sacks, five quarterback pressures and two passes defensed. Dropped Matthew Stafford for a nine-yard sack in the opening quarter. Ended a Rams' drive by batting down a third-and-four pass intended for Robert Woods in the first quarter. Halted a Rams' drive by knocking down a pass intended for Woods on third-and-13 late in the second stanza. Teamed with Harold Landry III to sack Stafford for a six-yard loss on thirdand-six late in the third quarter.
- Against Jacksonville (12/12), started at defensive end and posted two tackles, including a sack and a team-best four quarterback pressures in the shutout victory. Dropped Trevor Lawrence for a nine-yard sack on the Jaguars' first play from scrimmage in the opening quarter.
- At Pittsburgh (12/19), played as a reserve on the defensive front and notched a sack and a quarterback pressure. Sacked Ben Roethlisberger for a one-yard loss midway through the fourth quarter.
- Against San Francisco (12/23), saw significant action as a reserve on the defensive line and tallied three tackles, including a sack and three quarterback pressures. Stuffed Jeff Wilson Jr. for no gain on a rush off right end in the opening quarter. Halted a 49ers' drive by dropping Jimmy Garoppolo for a seven-yard sack on third-and-10 in the second quarter. Recorded his third consecutive game with at least one sack, marking the third three-game streak of his career.
- Against Miami (1/2), played as a reserve at defensive end and notched three tackles, including a sack and a quarterback pressure. Ended the Dolphins' first drive by sacking Tua Tagovailoa for a six-yard loss on thirdand-10 in the first guarter. Recorded his fourth consecutive game with at least one sack, which is the longest such streak of his career. Partially blocked a Jason Sanders' 53-yard field goal attempt that was no good in

the third quarter, marking his ninth career blocked kick.

• Against Cincinnati (1/22), started at defensive end and posted three tackles, including 1.5 sacks, a team-high-tying five quarterback pressures and a pass defensed. Registered his third consecutive postseason game with at least one sack. Combined with Naquan Jones to drop Joe Burrow for a three-yard sack on the Bengals' first play from scrimmage. Sacked Burrow for a six-yard loss later in the opening stanza. Teamed with David Long Jr. to stuff Joe Mixon for a three-yard loss on a rush off right end in the second quarter. Batted down a pass intended for Tyler Boyd in the secopnd quarter.

2020 (14/13, 1/1 - Indianapolis): Appeared in 14 games with 13 starts and recorded 33 tackles, 7.5 sacks, nine tackles for loss and 10 quarterback hits. Spent two games on the reserve/COVID-19 list. Started the lone postseason contest and registered four tackles, including 1.5 sacks, two quarterback hits and a forced fumble.

- At Jacksonville (9/13), recorded two sacks of Gardner Minshew on opening day. It was his first multi-sack game since Week 2 of 2019 at Tennessee.
- At Detroit (11/1), tallied two sacks of Matthew Stafford in the victory.
- Against Baltimore (11/8), recorded two tackles including a sack of Lamar Jackson.
- At Tennessee (11/12), collected four tackles, including a 10-yard sack of Ryan Tannehill. It was his third consecutive game with a sack.
- Against Houston (12/20), accumulated four tackles, including 1.5 sacks.
- At Buffalo (1/9), started and tallied four tackles, 1.5 sacks and a forced fumble.

2019 (14/14 - Indianapolis): Started all 14 games he appeared in and tallied 32 tackles, 3.5 sacks, four tackles for loss, four passes defensed and a forced fumble. Was inactive for the final two games of the season.

- At Tennessee (9/15), posted four solo tackles, two sacks of Marcus Mariota and a forced fumble.
- Against Tennessee (12/1), collected a season-best six tackles with a sack and two quarterback hits.

2018 (12/11, 2/2 - Indianapolis): Played in 12 games with 11 starts and notched 37 tackles, a career-high and team-leading nine sacks, 13 tackles for loss, two forced fumbles, a fumble recovery, a pass defensed, a blocked extra point and a blocked field goal. Was inactive for four contests. Started two postseason games and had four tackles, a sack and two tackles for loss

- Against Houston (9/30), posted a season-best nine tackles with two sacks, two more tackles for loss and two quarterback hits.
- Against Tennessee (11/18), collected a seven-yard sack of Marcus Mariota late in the second quarter.
- At Jacksonville (12/2), registered seven tackles, including a career-best three sacks for losses of 18 yards, four quarterback hits and two forced fumbles.
- At Houston (12/9), notched four tackles, including two sacks in the victory.
- Against Dallas (12/16), recorded a sack in the third consecutive game by dropping Dak Prescott for a 10-yard loss late in the fourth quarter. Blocked a 48-yard field goal attempt by Brett Maher early in the first quarter.
- At Kansas City (1/12), posted four tackles, including a five-yard sack of Patrick Mahomes on fourth-and-five in the third quarter.

2017 (16/3 - Oakland): Played in all 16 games with three starts and totaled 35 tackles. Set then career-highs with five sacks and seven passes defensed.

- Against N.Y. Jets (9/17), contributed three tackles, a half sack and a pass defensed. Split a sack with Mario Edwards Jr., bringing down Josh McCown for a four-yard loss in the third quarter.
- Against Kansas City (10/19), tallied two tackles and a half sack in the victory. Teamed with Khalil Mack to take down Alex Smith late in the fourth quarter, forcing a punt and getting the ball back to the Raiders' offense to drive down the field for the game-winning score.
- Against Denver (11/26), posted one of the most productive games of his career, tallying three tackles and a career-high two sacks. Brought down Paxton Lynch for a nine-yard loss in the second quarter to force a punt. Dropped Lynch again in the third quarter for an eight-yard loss to force a punt.
- Against N.Y. Giants (12/3), tallied three tackles, a sack and a pass defensed in the victory. Brought down Geno Smith for a three-yard loss in the fourth quarter to force a field goal attempt.
- At Kansas City (12/10), made his first start of the season and tallied two

passes defensed.

- At Philadelphia (12/25), posted his fifth sack of the season, dropping Nick Foles for a 16-yard loss in the fourth quarter.
- At L.A. Chargers (12/31), blocked an extra point attempt by Nick Rose in the second quarter.

2016 (16/7, 1/0 - Oakland): Saw playing time in all 16 games for the first time in his career and totaled 37 tackles, while adding 2.5 sacks, three passes defensed and the first two fumble recoveries of his career.

- At Tennessee (9/25), teamed with Shilique Calhoun to take down Marcus Mariota for a two-yard sack.
- At Baltimore (10/2), tallied three assisted tackles and registered his first career fumble recovery following a Bruce Irvin sack-fumble of Joe Flacco in the fourth quarter.
- Against Carolina (11/27), tied a then career best with five tackles. Blocked a PAT attempt in the third quarter, his fourth career blocked kick.
- Against Buffalo (12/4), racked up two tackles and his first full sack of the season. His sack came during the fourth quarter on the Bills' last-chance drive.
- At Kansas City (12/8), notched two tackles and one fumble recovery in his fourth start of the year. Pounced on a loose ball after Khalil Mack's stripsack of Alex Smith.
- At San Diego (12/18), notched his second sack in three games by taking Philip Rivers down for an eight-yard loss.
- At Houston (1/7), played in his first career postseason contest, recording three tackles and a pass defensed.

2015 (14/8 - Oakland): Played in 14 games with eight starts, including starting the final seven games of the season. Totaled 29 tackles with three sacks and four passes defensed. Led the NFL with three blocked kicks on special teams, posting the most blocks in a season by a single player since 2011.

- At Cleveland (9/27), batted down a pass at the line of scrimmage on Cleveland's final drive of the game for his first career pass defensed.
- At Chicago (10/4), blocked a first quarter PAT attempt on special teams.
 Also posted three tackles.
- Against N.Y. Jets (11/1), posted a then career-high five tackles and recorded his first career sack.
- At Detroit (11/22), started at defensive end and notched his second sack of the season.
- At Tennessee (11/29), tipped a Marcus Mariota pass on the game's first play from scrimmage. Blocked his second PAT attempt of the season in the first quarter.
- Against Green Bay (12/20), credited with three tackles. Blocked his third kick of the season, deflecting a 49-yard field goal attempt by Mason Crosby in the fourth quarter.
- Against San Diego (12/24), recorded his first career safety with a sack of Philip Rivers. Also credited with three tackles and a pass defensed.

2014 (10/0 - Oakland): Saw action in 10 games as a rookie and notched 13 tackles, three tackles for loss and two special teams stops. Spent first six games on the practice squad before being signed to the active roster on Oct. 25.

- At Cleveland (10/26), made his NFL debut, seeing significant action on defense and notched two tackles.
- At Seattle (11/2), came free up the middle on a third-quarter punt, blocking a Jon Ryan effort that was recovered in the end zone by Brice Butler for a Raiders touchdown. Added a tackle on kickoff coverage.
- Against Denver (11/9), recorded a personal-best two solo tackles.

COLLEGE:

- Played in 26 games with 23 starts for Mississippi State and finished his two-year Bulldogs career with 73 total tackles, 16 tackles for loss, six sacks and three forced fumbles. Spent his first two collegiate seasons at East Mississippi Community College where he was an NJCAA All-American and national champion.
- As a senior (2013), started all 13 games for the Bulldogs. Finished second on the team with 6.5 tackles for loss. Collected 31 tackles, two sacks and eight quarterback hurries.
- As a junior (2012), signed with Mississippi State and played in all 13 games with 10 starts. Tallied 42 tackles, 9.5 tackles for loss, four sacks, two forced fumbles and an interception. Came on strong in the final four games of the season, totaling four tackles for loss, two sacks, two forced fumbles, three quarterback hurries, one interception and a pass breakup.
- Attended East Mississippi Community College during his first two

collegiate seasons (2010-2011) and collected 141 total tackles, 16.5 sacks | • Born Denico Autry on July 15, 1990 in Albemarle, N.C. and 24 tackles for loss.

• As a sophomore (2011), helped lead Lions to 12-0 record, state championship and NJCAA national title. Named 2011 NJCAA Football All-America first team after posting 81 tackles with 13 tackles for loss, 11 sacks and 41 quarterback hurries. Also credited with four pass breakups and a pair of forced fumbles.

PERSONAL:

- · Attended Albemarle (N.C.) High School, where he was a standout twoway player at defensive end and tight end.
- As a senior, led Albemarle to a 12-2 record and totaled 142 tackles, nine sacks, five forced fumbles and four fumble recoveries.
- Named the All-SNAP Defensive Player of the Year, as well as the Rocky River Conference Defensive Player of the Year. Played in the NCAA East-West All-Star game.

DENICO AUTRY'S	GAME-BY-GAME
2014 Oakland Raiders Date Opp W/L P/S Tot Solo Asst Sk - Yds QBP TFL Int - Yds -TD PD FF FR - Yds SpT	2017 Oakland Raiders
2015 Oakland Raiders	2018 Indianapolis Colts
Date Opp W/L P/S Tot Solo Asst Sk - Yds QBP TFL Int - Yds -TD PD FF FR - Yds SpT	Date Opp W/L P/S Tot Solo Asst Sk - Yds QBP TFL Int - Yds -TD PD FF FR - Yds SpT
Sept 13 Cin L p 1 0 1 0.0 0.0 <	Sept 9 Cin L S 1 1 0 0.0 0.0 0
Oct 25 @ SD W IA Nov 1 NYJ W p 5 3 2 1.0 3.0 2 2 0 0 0 0 0 0 0 0 Nov 8 @ Pit L S 0 0 0 0.0 0.0 0 0 0 0 0 0 0 0 0 0 Nov 15 Min L p 2 2 0 0.0 0.0 0 0 0 0 0 0 0 0 0 0 Nov 25 @ Det L S 3 3 0 1.0 8.0 1 1 0 0 0 0 0 0 0 0	Oct 14 @ NYJ L IA Oct 21 Buf W IA Oct 28 @ Oak W S 2 1 1 0.0 0.0 0 0 0 0 0 0 0 0 0 Nov 11 Jax W S 2 2 0 0.0 0.0 0 0 0 0 0 0 0 0 0 Nov 18 Ten W S 2 2 0 1.0 7.0 1 1 0 0 0 0 0 0 0
Nov 29 @ Ten W S 0 0 0 0 0.0 0.0 0 0 0 0 0 0 0 0 0 0 0	Nov 25 Mia W S 3 2 1 0.0 0.0 1 0 0 0 0 0 1 0 0 Dec 2 @ Jax L S 7 6 1 3.0 18.0 4 3 0 0 0 0 2 0 0 0 Dec 9 @ Hou W S 4 3 1 2.0 18.0 2 2 0 0 0 0 0 0 0 0 0 Dec 16 Dal W S 1 1 0 1.0 10.0 1 0 0 0 0 0 0 0 0 0
Dec 24 SD W S 3 2 1 1.0 6.0 1 1 0 0 0 1 0 0 0 0 Jan 3 @ KC L S 1 1 0 0.0 0.0 0 0 0 0 0 0 0 0 0 0	Dec 23 NYG W S 2 1 1 0.0 0.0 0 1 0 0 0 0 0 0 0 0 0 0 0 0
Totals 7-9 14/8 29 19 10 3.0 17.0 7 6 0 0 0 4 0 0 0 0	Totals 10-6 12/11 37 28 9 9.0 58.0 11 13 0 0 0 1 2 1 0 0
2016 Oakland Raiders Date Opp W/L P/S Tot Solo Asst Sk - Yds QBP TFL Int - Yds -TD PD FF FR - Yds SpT	Playoffs
Sept 11 @ NO W p 4 2 2 0.0 0.0 0 0 0 0 0 0 0 0 0	Jan 12 @ KC L S 4 2 2 1.0 5.0 3 2 0 <
Sept 18 Atl L p 1 0 1 0.0 0.0 <	2019 Indianapolis Colts
Oct 2 @ Bal W p 3 0 3 0.0 0.0 0 0 0 0 0 0 1 0 0	Date Opp W/L P/S Tot Solo Asst Sk - Yds QBP TFL Int - Yds -TD PD FF FR - Yds SpT
Oct 9 SD W p 0 0 0 0.0 0.0 0 0 0 0 0 0 0 0 0 0 0 0	Sept 8 @ LAC L S
Oct 23 @ Jax W p 1 1 0 0.0 0.0 0 0 0 0 0 1 0 0 0 0	Sept 15 @ Ten W S
Oct 30 @ TB W S 3 3 0 0.0 0.0 0 0 0 0 0 0 0 0 0	Sept 29 Oak L S 1 1 0 0.0 0.0 1 0 0 0 1 0 0 0
Nov 6 Den W S 4 3 1 0.0 0.0 1 0 0 0 1 0 0 0 0 0 0 0 0 0 0	Oct 6 @ KC W S 2 1 1 0.0 0.0 1 0 0 0 0 0 0 0 0 0 0 0 0 0
Nov 21 Hou W p 2 0 2 0.0 0.0 0 2 0 0 0 1 0 0 0 0 Nov 27 Car W p 5 2 3 0.0 0.0 0 0 0 0 0 0 0 0 0 0 0	Oct 20 Hou W S 1 0 1 0.0 0.0 1 0 0 0 1 0 0 0 0 0 0 0 0
Dec 4 Buf W S 2 2 0 0.0 0.0 1 0 0 0 0 0 0 0 0	Nov 3 @ Pit L S 0 0 0 0.0 0.0 0 0 0 0 0 0 0 0 0
Dec 8 @ KC L S 1 1 0 0.0 0.0 0 0 0 0 0 0 0 1 0 0 Dec 18 @ SD W S 1 1 0 1.0 8.0 1 2 0 0 0 0 0 0 0 0	Nov 10 Mia L S 1 0 1 0.0 0.0 1 0 0 0 0 2 0 0 0 0 Nov 17 Jax W S 0 0 0 0.0 0.0 1 0 0 0 0 0 0 0 0
Dec 24 Ind W S 0 0 0 0.0 0.0 0 0 0 0 0 0 0 0 0 0	Nov 17 Jax W S 0 0 0 0.0 0.0 1 0 0 0 0 0 0 0 0 0 Nov 21 @ Hou L S 3 1 2 0.0 0.0 0 1 0 0 0 0 0 0 0 0
Jan 1 @ Den L S 4 3 1 0.0 0.0 0 2 0 0 0 0 0 0 0	Dec1 Ten L S 6 4 2 1.0 5.5 2 0 0 0 0 0 0 0 0
Totals 12-4 16/7 37 22 15 2.5 9.0 4 6 0 0 0 3 0 2 0 0 Playoffs	Dec 8 @ TB L S 4 2 2 0.0 0.0 0 0 0 0 0 0 0 0 0 0 0 Dec 16 @ NO L S 1 1 0 0.0 0.0 0 1 0 0 0 0 0 0 0
Jan 7 @ Hou L p 3 2 1 0.0 0.0 0 2 0 0 0 1 0 0 0	Dec 22 Car W IA
Totals 0-1 1/0 3 2 1 0.0 0.0 0 2 0 0 1 0 0 0 0	Dec 29 @ Jax L IA
	Totals 7-9 14/14 32 20 12 3.5 28.5 11 4 0 0 0 4 1 0 0 0

									DE	N	IC	0	A	U1	d	8 Y	"S	G/	ME	-BY	-G	AN	ΛE	C	0	NT	
2020 Ind	lianapolis	s Colt	S																2021 T	ennessee	Titans	5					
Date	Opp	W/L	P/S	Tot S	Solo <i>i</i>	Asst	Sk	- Yds	QBP	TFL	Int -	Yds	-TD	PD	FF	FR-	Yds	SpT	Date	Орр	W/L	P/S	Tot S	Solo A	sst	Sk	- Y
Sept 13	@ Jax	L	S	2	2	0	2.0	9.0	2	2	0	0	0	0	0	0	0	0	Sept 12	2 Ari	L	p	1	1	0	0.0	(
Sept 20	Min	W	S	1	1	0	0.0	0.0	0	0	0	0	0	0	0	0	0	0	Sept 19	@ Sea	W	р	3	2	1	1.5	7
Sept 27	NYJ	W	S	5	4	1	0.0	0.0	1	0	0	0	0	0	0	0	0	0	Sept 26	Ind	W	S	0	0	0	0.0	(
Oct 4	@ Chi	W	S	0	0	0	0.0	0.0	0	0	0	0	0	0	0	0	0	0	Oct 3	@ NYJ	L	S	3	3	0	0.0	(
Oct 11	@ Cle	L	S	7	3	4	0.0	0.0	0	1	0	0	0	0	0	0	0	0	Oct 10	@ Jax	W	S	1	1	0	0.0	(
Oct 18	Cin	W	S	1	0	1	0.0	0.0	0	0	0	0	0	0	0	0	0	0	Oct 18	Buf	W	S	0	0	0	0.0	(
Nov 1	@ Det	W	S	2	2	0	2.0	14.0	2	2	0	0	0	0	0	0	0	0	Oct 24	KC	W	S	3	3	0	2.0	18
Nov 8	Bal	L	S	2	1	1	1.0	1.0	1	1	0	0	0	0	0	0	0	0	Oct 31	@ Ind	W	S	3	1	2	0.0	(
Nov 12	@ Ten	W	S	4	2	2	1.0	10.0	1	1	0	0	0	0	0	0	0	0	Nov 7	@ LAR	W	S	3	2	1	1.5	12
Nov 22	GB	W	R/C																Nov 14	NO	W	S	1	0	1	0.0	(
Nov 29	Ten	L	R/C																Nov 21	Hou	L	S	1	1	0	0.0	(
Dec 6	@ Hou	W	S	1	1	0	0.0	0.0	0	1	0	0	0	0	0	0	0	0	Nov 28	@ NE	L	S	0	0	0	0.0	(
Dec 13	@ LV	W	S	0	0	0	0.0	0.0	0	0	0	0	0	0	0	0	0	0	Dec 12	Jax	W	S	2	2	0	1.0	(
Dec 20	Hou	W	S	4	3	1	1.5	9.5	2	1	0	0	0	0	0	0	0	0	Dec 19	@ Pit	Ĺ	D	2	1	1	1.0	1
Dec 27	@ Pit	L	S	3	1	2	0.0	0.0	0	0	0	0	0	0	0	0	0	0	Dec 23	SF	W	p	3	2	1	1.0	7
Jan 3	Jax	W	S	1	0	1	0.0	0.0	1	0	0	0	0	0	0	0	0	0	Jan 2	Mia	W	D	3	3	0	1.0	6
Totals		11-5	14/13	33	20	13	7.5	43.5	10	9	0	0	0	0	0	0	0	0	Jan 9	@ Hou		n	3	3	0	0.0	(
Playoffs																			Totals	e nou		17/11	32	25	7	9.0	60
Jan 9	@ Buf	L	S	4	2	2	1.5	20.5	2	1	0	0	0	0	1	0	0	0	Playof	s	.20	,	32		'	5.0	00
Totals		0-1	1/1	4	2	2	1.5	20.5	2	1	0	0	0	0	1	0	0	0	Jan 22	Cin	1	S	3	1	2	1.5	7
		٠.	.,,		-	_		_0.0	_		•	•	٠	٠	•	٠	•	-	Totals	Oill	0-1	1/1	3	1	2	1.5	
																			· Juis		٠.	.,,	•		-		

2021 Ten	2021 Tennessee Titans																	
Date	Орр	W/L	P/S	Tot S	Solo A	sst	Sk	- Yds	QBP	TFL	Int -	Yds -	TD	PD	FF	FR-	Yds	SpT
Sept 12	Ari	L	p	1	1	0	0.0	0.0	0	0	0	0	0	0	0	0	0	0
Sept 19	@ Sea	W	p	3	2	1	1.5	7.5	4	1	0	0	0	0	0	0	0	0
Sept 26	Ind	W	S	0	0	0	0.0	0.0	4	0	0	0	0	0	0	0	0	0
Oct 3	@ NYJ	L	S	3	3	0	0.0	0.0	0	2	0	0	0	0	0	0	0	0
Oct 10	@ Jax	W	S	1	1	0	0.0	0.0	2	0	0	0	0	0	0	0	0	0
Oct 18	Buf	W	S	0	0	0	0.0	0.0	4	0	0	0	0	1	0	0	0	0
Oct 24	KC	W	S	3	3	0	2.0	18.0	7	2	0	0	0	0	0	0	0	0
Oct 31	@ Ind	W	S	3	1	2	0.0	0.0	4	0	0	0	0	0	0	0	0	0
Nov 7	@ LAR	W	S	3	2	1	1.5	12.0	5	1	0	0	0	2	0	0	0	0
Nov 14	NO	W	S	1	0	1	0.0	0.0	1	0	0	0	0	1	0	0	0	0
Nov 21	Hou	L	S	1	1	0	0.0	0.0	0	0	0	0	0	1	0	0	0	0
Nov 28	@ NE	L	S	0	0	0	0.0	0.0	2	0	0	0	0	0	0	0	0	0
Dec 12	Jax	W	S	2	2	0	1.0	9.0	4	1	0	0	0	0	0	0	0	0
Dec 19	@ Pit	L	р	2	1	1	1.0	1.0	1	1	0	0	0	0	0	0	0	0
Dec 23	SF	W	р	3	2	1	1.0	7.0	3	1	0	0	0	0	0	0	0	0
Jan 2	Mia	W	p	3	3	0	1.0	6.0	1	1	0	0	0	0	0	0	0	0
Jan 9	@ Hou	W	р	3	3	0	0.0	0.0	2	0	0	0	0	1	0	0	0	0
Totals		12-5	17/11	32	25	7	9.0	60.5	44	10	0	0	0	6	0	0	0	0
Playoffs																		
Jan 22	Cin	L	S	3	1	2	1.5	7.5	5	1	0	0	0	1	0	0	0	0
Totals		0-1	1/1	3	1	2	1.5	7.5	5	1	0	0	0	1	0	0	0	0

					DEN	IICO	AU	TRY'	S NI	FL S	TAT	STIC	CS						
REGU	LAR SEASON			TAC	KLES						INT	ERCE	PTIO	NS		FUN	/BLE	S	
Year	Team	GP	GS	Tot	Solo	Asst	Sk	Yds	QBP	TFL	No	Yds	Lg	TD	PD	FF	FR	Yds	SpT
2014	Oakland	10	0	13	8	5	0.0	0.0	1	3	0	0	0	0	0	0	0	0	2
2015	Oakland	14	8	29	19	10	3.0	17.0	7	6	0	0	0	0	4	0	0	0	0
2016	Oakland	16	7	37	22	15	2.5	9.0	4	6	0	0	0	0	3	0	2	0	0
2017	Oakland	16	3	35	25	10	5.0	43.5	9	9	0	0	0	0	7	0	0	0	0
2018	Indianapolis	12	11	37	28	9	9.0	58.0	11	13	0	0	0	0	1	2	1	0	0
2019	Indianapolis	14	14	32	20	12	3.5	28.5	11	4	0	0	0	0	4	1	0	0	0
2020	Indianapolis	14	13	33	20	13	7.5	43.5	10	9	0	0	0	0	0	0	0	0	0
2021	Tennessee	17	11	32	25	7	9.0	60.5	44	10	0	0	0	0	6	0	0	0	0
NFL T	otals	113	67	248	167	81	39.5	260.0	97	60	0	0	0	0	25	3	3	0	2
																	_		
PLAY	PLAYOFFS				KLES							ERCE		NS			/IBLE	_	
Voar	Taam	GP	GS	Tot	Solo	Acct	Sk	Vde	ORP	TEI	No	Vde	lα	TD	ΡD	FF	FR	Vde	SnT

PLAY	PLAYOFFS			IAC	VKF2)					IN I	ERCE	PHO	N2		FUN	IRFF	5	
Year	Team	GP	GS	Tot	Solo	Asst	Sk	Yds	QBP	TFL	No	Yds	Lg	TD	PD	FF	FR	Yds	SpT
2016	Oakland	1	0	3	2	1	0.0	0.0	0	2	0	0	0	0	1	0	0	0	0
2018	Indianapolis	2	2	4	2	2	1.0	5.0	3	2	0	0	0	0	0	0	0	0	0
2020	Indianapolis	1	1	4	2	2	1.5	20.5	2	1	0	0	0	0	0	1	0	0	0
2021	Tennessee	1	1	3	1	2	1.5	7.5	5	1	0	0	0	0	1	0	0	0	0
NFL 1	Γotals	5	4	14	7	7	4.0	33.0	10	6	0	0	0	0	2	1	0	0	0

Single-Game Highs

Tackles - 9 vs. Houston (9/30/18)

Sacks - 3 at Jacksonville (12/2/18)

Quarterback Pressures - 7 vs. Kansas City (10/24/21)

Forced Fumbles - 2 at Jacksonville (12/2/18)

Fumble Recovery - 1 (Three times, last vs. Miami, 11/25/18)

Pass Defensed - 2 (Three times, last at L.A. Rams, 11/7/21)

Tackles for Loss - 4 vs. Houston (9/30/18)

Additional Career Statistics

Safety - 1 vs. San Diego (12/24/15)

Blocked PAT - 2 (2015), 1 (2016), 1 (2017), 1 (2018)

Blocked Field Goal - 1 (2015), 1 (2018), 1 (2021)

Blocked Punt - 1 (2014)

Playoff Single-Game Highs

Tackles - 4 (Three times, last at Buffalo, 1/9/21)


Sacks - 1.5 (Twice, last vs. Cincinnati 1/22/22)

Quarterback Pressures - 5 vs. Cincinnati (1/22/22)

Forced Fumbles - 1 at Buffalo (1/9/21)

Passes Defensed - 1 (Twice, last vs. Cincinnati 1/22/22)

Tackles for Loss - 2 (Twice, last at Kansas City, 1/12/19)



55 AARON BREWER

GUARD/CENTER • 6'1" • 295 LBS • COLLEGE: TEXAS STATE

ACQUIRED: FREE AGENT - 2020 • NFL EXPERIENCE (NFL/TITANS): 3/3

HOMETOWN: DALLAS, TEXAS

GAMES PLAYED/GAMES STARTED: 24/6 (PLAYOFFS: 1/0)

PRO: The Titans signed Aaron Brewer as a rookie free agent following the 2020 NFL Draft. The 6-foot-1-inch, 295-pounder earned a roster spot as a rookie, providing depth at guard and center, and has appeared in 24 games with six starts at both left and right guard in his first two seasons. The Dallas, Texas, native appeared in 48 games with 47 consecutive starts over four seasons (2016-19) at Texas State, where he registered starts at all five offensive line positions.

CAREER HIGHLIGHTS:

• In 2021, Brewer started a career-best five games, including logging his first three career starts at right guard.

TITANS TIDBITS:

- As an extremely versatile athlete, Brewer has even taught himself to do backflips.
- In college, he registered at least one start at all five positions along the offensive line.

CAREER TRANSACTIONS:

• The Dallas, Texas, native was signed by the Titans as a rookie free agent on May 7, 2020.

SEASON RECAPS:

2021 (12/5, 1/0): Appeared in 12 games with five starts at guard. Placed on injured reserve on Oct. 8 and missed four games before being activated from injured reserve designated to return on Nov. 6. Dressed but did not play in one contest. Saw action as a reserve in the postseason contest.

- At Seattle (9/19), entered the game at left guard after Rodger Saffold left the game in the third quarter with an injury. Helped open holes for Derrick Henry to rush for 182 yards.
- At N.Y. Jets (10/3), played as a reserve at both center and left guard after starters left the contest with injuries.
- At L.A. Rams (11/7), returned to the lineup as a starter at right guard.
- Against New Orleans (11/14), played as a reserve as an extra tight end.
- At New England (11/28), started at right guard and opened holes for Titans ball carriers to amass 270 yards on the ground, including two 100yard rushers.
- Against Jacksonville (12/12), saw action as a reserve at left guard after Rodger Saffold III left the game with an injury.
- At Pittsburgh (12/19), started at left guard and helped block for Titans' ball carriers to amass 201 rushing yards.
- Against San Francisco (12/23), started at left guard. Helped the Titans convert a season-high nine third downs on 16 attempts in the game, while scoring on four of its five possessions in the second half.
- Against Miami (1/2), saw significant action as a reserve at tight end after MyCole Pruitt left the game in the second quarter with an injury.
- At Houston (1/9), played as a reserve as an extra tight end.
- Against Cincinnati (1/22), made his postseason debut and saw limited action as a reserve as an extra tight end and on special teams.

2020 (12/1, 0/0): Played in 12 games with one start at left guard during his rookie campaign. Was inactive for one contest and dressed but did not play in three games. Missed the postseason contest while on the reserve/ COVID-19 list. Made his NFL debut at Denver (9/14/20). Started his first career NFL contest at Baltimore (11/22/20).

- At Denver (9/14), saw action as a reserve in his first NFL contest.
- Against Buffalo (10/13), saw limited action as a reserve tight end in the jumbo package.
- Against Indianapolis (11/12), played as a reserve at center late in the

game and as an extra tight end.

- At Baltimore (11/22), made his first career NFL start at left guard and helped open holes for Titans' ball carriers to gain 173 yards on the ground.
- At Jacksonville (12/13), played as a reserve at left guard in the second half.
- At Green Bay (12/27), saw limited action at left guard late in the fourth quarter.
- At Houston (1/3), entered the game as a reserve at left guard in the third quarter after Rodger Saffold III left with an injury. Blocked for Derrick Henry to gain a franchise-record 250 rushing yards in the Titans' division-clinching victory and in the process become the eighth player in NFL history to eclipse 2,000 rushing yards in a season.
- Against Baltimore (1/10), missed the game while on reserve/COVID-19.

COLLEGE:

- In four seasons at Texas State (2016-19), appeared in 48 games with 47 consecutive starts along the offensive line. Brewer recorded starts at center, left guard, right guard, left tackle and right tackle.
- As a senior (2019), started all 12 games at right tackle. Earned All-Sun Belt second team recognition.
- As a junior (2018), started 12 games with six starts at center and six starts at left tackle. Named to the All-Sun Belt first team Offense by Pro Football Focus and earned honorable mention All-Sun Belt recognition by the league's coaches and media.
- As a sophomore (2017), started all 12 games on the offensive line. Made five starts at center, five games at right guard and two games at left tackle. Earned All-Sun Belt second team honors by Phil Steele and All-Sun Belt third team recognition by the league's coaches and media.
- At Arkansas State (11/18), caught one pass for seven yards.
- As a freshman (2016), played in 12 games and made 11 starts on the offensive line. Started seven games at left guard and four games at center. Earned All-Sun Belt third team honors by Phil Steele and All-Sun Belt honorable mention recognition by the league's coaches and media.
- Majored in general studies at Texas State.

PERSONAL:

- Attended Skyline (Texas) High School where he earned All-District 9-6A First-Team honors at guard.
- Rated a two-star recruit by Rivals.
- Also competed in track and field.
- Son of Thedra and Keith Brewer.
- Follow Brewer on Twitter and Instagram @bigtime_ab.
- Born Aaron Jamal Brewer on Oct. 28, 1997 in Dallas, Texas.

AARON BREWER'S NFL STATISTICS

REGI		

Year	Team	GP	GS	
2020	Tennessee	12	1	
2021	Tennessee	12	5	
NFL T	otals	24	6	

PLAYOFFS


Year	Team	GP	GS
2020	Tennessee	0	0
2021	Tennessee	1	0
NFL T	otals	1	0

Starts Breakdown:

2020 - LG 1; 2021 - RG 3, LG 2

Additional Career Statistics

Fumble Recoveries - 1 (2021)



14. RANDY BULLOCK

KICKER • 5'9" • 210 LBS • COLLEGE: TEXAS A&M

ACQUIRED: FREE AGENT - 2021

NFL EXPERIENCE (NFL/TITANS): 11/2 • HOMETOWN: KLEIN, TEXAS

GAMES PLAYED/GAMES STARTED: 123/0 (PLAYOFFS: 1/0)

PRO: The Titans signed Randy Bullock to the team's practice squad during Week 1 of the 2021 season, and he was quickly elevated to the 53-man roster the following week. He spent the remainder of the 2021 season as the team's kicker, connecting on 26 of 31 field goals and a career-best 42 extra points on 45 attempts in 16 games. He also handled all of the team's kickoff duties. Prior to arriving in Tennessee, the 5-foot-9-inch, 210-pounder appeared in 107 games over nine seasons with the Houston Texans (2012-15), N.Y. Jets (2015), N.Y. Giants (2016), Pittsburgh Steelers (2016) and Cincinnati Bengals (2016-20). The Texas A&M product spent the 2021 offseason with the Detroit Lions.

CAREER HIGHLIGHTS:

- Bullock completed his first season in Tennessee in 2021 and made 26 field goals on 31 attempts (83.9 percent) to go along with a career-high 42 extra points on 45 attempts (93.3 percent). His 120 points ranked ninth in franchise history and were the most by a Titans player since Ryan Succop scored 136 points in 2017. He totaled a career-high three game-winning field goals.
- In 2017, Bullock made good on a career-best 90 percent of his field goals in his first full season with the Bengals.
- In 2014, Bullock collected a career-high 130 points by nailing 30 of 35 field goals and all 40 extra points for the Texans.

TITANS TIDBITS:

- Bullock is an avid outdoorsman. He enjoys golfing, fishing and hunting during his down time in South Texas.
- Bullock retains many life lessons his father, Richard, taught him and his brother, Rhett. On Dec. 23, 2004, when Randy was 14, the two brothers and their mother, Sally, lost Richard to a heart attack.
- As a senior at Texas A&M, Bullock was received the Lou Groza Award, which is given annually to the nation's top placekicker.

CAREER TRANSACTIONS:

- The Klein, Texas, native was originally selected by the Houston Texans in the fifth round (161st overall) of the 2012 NFL Draft.
- · Waived by the Texans on Sept. 29, 2015.
- Signed by N.Y. Jets as free agent on Nov. 10, 2015.
- Signed by N.Y. Giants as an unrestricted free agent on Aug. 23, 2016.
- Released by the Giants on Sept. 13, 2016.
- Signed by the Pittsburgh Steelers as free agent on Dec. 3, 2016.
- · Released by the Steelers on Dec. 12, 2016.
- Claimed off waivers by the Cincinnati Bengals on Dec. 13, 2016.
- Signed by the Detroit Lions as an unrestricted free agent on March 22, 2021
- Released by the Lions on Aug. 31, 2021.
- Signed by the Titans to their practice squad on Sept. 11, 2021.
- Signed by the Titans to their active roster from the practice squad on Sept. 15, 2021.

SEASON RECAPS:

2021 (16/0, 1/0 - Tennessee): Appeared in 16 games in his first season with the Titans and registered 120 points, which was the second-highest total of his career. Connected on 26 of 31 field goals and a career-best 42 extra points on 45 attempts. Spent the season opener on the team's practice squad. Saw action in his first career postseason contest and made good on his lone field goal attempt and his lone extra point chance. Made three game-winning field goals in 2021 (at SEA, at IND, vs. SF) to improve

his career total to seven. Registered three games with at least three field goals (at SEA, at NYJ, vs. NO) to bring his career total to 25.

- At Seattle (9/19), made his Titans debut and nailed four of five field goals, including the game-winner in overtime. Made good on all three extra point chances. Evened the score at 3-3 with a 33-yard field goal in the first quarter. Gave the Titans a 6-3 advantage with a 30-yard field goal in the second stanza. Cut the Seahawks lead to 17-9 with a 24-yard field goal late in the second quarter. Ended the game with his fifth career game-winning field goal from 36 yards out with 4:45 remaining in overtime.
- At N.Y. Jets (10/3), made good on three of four field goals (44, 46, 36) and his lone extra point chance. Gave the Titans an early 3-0 lead with a 44-yard field goal in the first quarter. Extended the Titans lead to 6-0 with a 46-yard field goal early in the second quarter. Increased the Titans advantage to 9-0 with a 36-yard field goal in the second stanza.
- Against Buffalo (10/18), connected on both field goals (43, 38) and all four extra point chances. Cut the Bills lead to 13-10 with a 43-yard field goal in the second stanza. Made the score 31-27 in favor of Buffalo with a 38-yard field goal early in the fourth guarter.
- Against Kansas City (10/24), made good on both field goals (34, 51) and all three extra point chances. Booted all six of his kickoffs into the end zone for touchbacks. It was the third time in his career he had six or more kickoffs and had touchbacks on 100 percent of them. Extended the Titans' lead to 17-0 with a 34-yard field goal in the second quarter. Gave the Titans a 27-0 lead with a 51-yard field goal just before halftime.
- At Indianapolis (10/31), connected on both field goals (46, 44), including the game-winner in overtime. Made good on all four extra point chances. Tied the score at 24-24 with a 46-yard field goal early in the fourth quarter. Ended the game with his sixth career game-winning field goal from 44 yards out in overtime.
- Against New Orleans (11/14), connected on all three field goals (28, 36, 36) and both extra point opportunities. Gave the Titans a 3-0 lead with a 28-yard field goal late in the opening quarter. Evened the score at 6-6 with a 36-yard field goal in the second stanza. Increased the Titans' advantage to 23-12 with a 36-yard field goal early in the fourth quarter.
- Against Jacksonville (12/12), made both extra points and two of three field goal attempts (44, 29). Booted four touchbacks on five kickoffs. Extended the Titans' advantage to 10-0 with a 44-yard field goal in the second quarter. Nailed a 29-yard field goal to make the score 20-0 late in the fourth quarter.
- At Pittsburgh (12/19), made good on both field goals (26, 32) and his lone extra point attempt. Increased the Titans lead to 10-0 with a 26-yard field goal late in the opening quarter. Gave the Titans a 13-3 halftime lead with a 32-yard field goal with 21 seconds remaining in the second quarter.
- Against San Francisco (12/23), connected on both field goals (38, 44), including his seventh career game-winner, and both extra point tries.
 Nailed all five of his kickoffs for touchbacks. Reached the 100-point mark on the season for the fourth time in his career. Got the Titans on the scoreboard with a 38-yard field goal in the third quarter. Connected on the game-winning, 44-yard field goal with four seconds remaining in the contest.
- Against Miami (1/2), made good on both field goals (23, 44) and all four extra point opportunities despite cold, rainy conditions. Booted five of his seven kickoffs into the end zone for touchbacks. Gave the Titans a 10-0 lead with a 23-yard field goal early in the second quarter. Increased the Titans lead to 27-3 with a 44-yard field goal in the final stanza.
- Against Cincinnati (1/22), made his postseason debut and connected on his lone field goal attempt (34) and his lone extra point opportunity. Cut the Bengals' lead to 16-9 with a 34-yard field goal late in the third quarter.

2020 (12/0 - Cincinnati): Played in 12 games and went 21 of 26 on field goals (80.7 percent) and 24 of 25 on extra points (96 percent). Was a healthy inactive for the final four contests.

- At Cleveland (9/17), made all three field goal attempts (38, 43, 27).
- At Philadelphia (9/27), connected on all three field goals (48, 31, 25).
- Against Jacksonville (10/4), made a season-high four field goals (35, 40, 46, 30) on four attempts.
- At Indianapolis (10/18), hit a 55-yard field goal, tied for the secondlongest in team history.

2019 (16/0 - Cincinnati): Played in all 16 games and went 27 of 31 on field goals (87.1 percent) and 24 of 25 (96 percent) on extra points.

- At Cleveland (12/8), went four for four on field goals (34, 44, 28, 46).
- At Miami (12/22), his 57-yard field goal was the longest in Bengals history. Delivered a successful onside kick that yielded a game-tying touchdown drive that capped a 23-point fourth-quarter Bengals comeback. Became the first NFL kicker since 2015 to make a field goal of at least 55 yards and boot a successful onside kick in the same game (Nick Folk).

2018 (16/0 - Cincinnati): Played in all 16 games and converted 82.6 percent of his field goal attempts (19 of 23). Two of his four misses were blocked. Made good on 95.1 percent of extra points (39 of 41). Finished the season with a streak of 10 consecutive field goals made.

- Against Baltimore (9/13), made a 40-yarder in fourth quarter to seal a win.
- Against Miami (10/7), nailed a season-long 51-yarder in third quarter.
- Against Tampa Bay (10/28), converted a game-winning 44-yard field goal as time expired.

2017 (15/0 - Cincinnati): Played in 15 games in his first full season with the Bengals and converted a career-high 90.0 percent of his field goal attempts (18 of 20) and 31 of 33 extra point chances. Was inactive for one contest.

• Against Detroit (12/24), converted all four of his field goal attempts, including a season-long 51-yarder.

2016 (1/0 - N.Y. Giants; 1/0 - Pittsburgh; 3/0 - Cincinnati): Signed by the Giants during training camp and kicked for the team's season opener at Dallas going two for three on extra points. Released by the Giants on Sept. 13. Signed by the Steelers as a replacement for the injured Chris Boswell, and kicked for Steelers on Dec. 4, going three for three on field goals (44, 34, 38) and making his only extra point chance. Did not play in another contest for the Steelers before being waived on Dec. 12. Claimed off waivers by the Bengals on Dec. 13.

 Against Pittsburgh (12/18), made his Bengals debut and went two for two on field goals (23, 22) and connected on both extra points.

2015 (3/0 - Houston; 8/0 - N.Y. Jets): Opened the season with the Texans, kicking in the first three games and going five of six on field goals and three of five on extra points before being released on Sept. 29. Signed as free agent with N.Y. Jets on Nov. 10 and kicked in the final eight games, connecting on 14 of 17 on field goals and 19 of 20 extra points.

- At N.Y. Giants (12/6), made a 31-yard field goal in overtime for 23-20 win.
- At Dallas (12/19), nailed a 40-yard field goal with 36 seconds to play to secure a 19-16 win.

2014 (16/0 - Houston): Played in all 16 games and made good on 30 for 35 on field goals and 40 for 40 on extra points. Connected on four of five field goal tries of 50 or more yards.

- Against Buffalo (9/28), nailed all three field goals, including kicks of 50 and 55 yards.
- Against Baltimore (12/21); set franchise records for field goals (six) and points (19) in a game during the 25-13 victory.

2013 (16/0 - Houston): Played in all 16 games and connected on 26 of 35 field goals and all 26 extra points. Finished the season with 12 straight made field goals.

• At San Diego (9/9), made his NFL debut on Monday Night Football and his 41-yard field goal with 3:53 to play provided final points in 31-28 win.

2012 (0/0 - Houston): Spent his rookie season on injured reserve because of a leg injury suffered in the preseason.

COLLEGE:

- Played four seasons (2008-11) at Texas A&M, leaving with school career records for points (365), field goals (63) and extra points (176).
- As a senior (2011), named first-team All-American and won college football's Lou Groza Award (nation's top placekicker). His 142 point total was a school record, and he led the nation with an average of 2.33 field goals per game. Set a school single-season record with 29 field goals and 55 extra points.
- As a junior (2010), earned All-Big 12 honorable mention after connecting on 16 of 21 field goals and all 50 extra point attempts.
- As a sophomore (2009), took over the starting kicking job and made good on 12 of 19 field goals and 51 extra point tries.
- As a freshman (2008), kicked in the team's final seven games and score 38 points.
- Majored in petroleum engineering at Texas A&M, where he earned academic All-Big 12 honors.

PERSONAL:

- Attended Klein High School, where he earned first-team All-District honors after connecting on 11 of 14 field goal attempts and was a perfect on 39 extra points in 2007.
- Also earned All-Greater Houston and All-Texas accolades.
- Booted a 54-yard field goal, believed to be at the time the eighth-longest field goal in Texas high school football history.
- · Last name is pronounced BULL-luck.
- Follow Bullock on Twitter @randybullock28.
- Born Randy Bullock on Dec. 16, 1989 in Lafayette, La.

	RANDY	Y BULLOCK'S GA	ME-BY-GAME	
2013 Houston Texans				
PAT	FG 1-19	20-29 30-39 40-49	50+ Ma Att LG Pts Kick-bv-Kick	Kickoffs
Date Opp W/L Ma Att Sept 9 @ SD W 4 4 Sept 15 Ten W 2 2 Sept 22 @ Bal L 0 0 Sept 29 Sea L 2 2 Oct 6 @ SF L 0 0	Ma Att Pct Ma Att 1 2 50.0 0 0 0 3 0.0 0 0 3 3 100.0 0 0 2 2 100.0 0 0 1 2 50.0 0 0	Ma Att Ma Att Ma Att 0 0 0 0 1 1 0 0 0 0 0 1 2 2 0 0 1 1 1 1 0 0 1 1 0 0 0 0 1 2	Ma Att LG Pts Kick-by-Kick 0 1 41 7 51wl, 41 0 2 0 2 50wr, 50wr, 46lu 0 0 47 9 27, 29, 47 0 0 42 8 22, 42 0 0 41 3 43wl, 41	No InEZ TB PCtTB
Oct 13 Stl L 1 1 Oct 20 @ KC L 1 1 Nov 3 Ind L 3 3 Nov. 10 @ Ari L 3 3 Nov. 17 Oak L 2 2	2 2 100.0 0 0 3 3 100.0 0 0 1 4 25.0 0 0 1 2 50.0 0 0 3 3 100.0 0 0	1 1 1 1 0 0 1 1 0 0 2 2 0 0 0 0 1 3 0 0 0 0 1 2 1 1 1 1 0 0 1 1 0 0 1 1	0 0 35 7 20, 35 0 0 48 10 48, 21, 47 0 1 43 6 49wl, 43, 55wl 0 0 48 6 48, 40B 1 1 51 11 51, 26, 30	4 - 1 25.0 5 - 1 20.0 5 - 2 40.0 5 - 3 60.0 6 - 3 50.0
Nov 24 Jax L 0 0 Dec 1 NE L 4 4 Dec 5 @ Jax L 2 2 Dec 15 @ Ind L 0 0 Dec 22 Den L 1 1 Dec 29 @ Ten L 1 1	2 2 100.0 0 0 1 1 100.0 0 0 2 2 100.0 0 0 1 1 100.0 0 0 2 2 100.0 0 0 1 1 100.0 1 1	1 1 0 0 1 1 0 0 0 0 1 1 0 0 2 2 0 0 0 0 0 0 1 1 0 0 1 1 1 1 0 0 0 0 0 0	0 0 49 6 49, 20 0 0 43 7 43 0 0 34 8 34, 31 0 0 49 3 49 0 0 45 7 45, 35 0 0 19 4 19	3 - 2 66.7 6 - 0 0.0 5 - 3 60.0 2 - 1 50.0 4 - 0 0.0 3 - 1 33.3
Totals 2-14 26 26	26 35 74.3 1 1	7 7 5 5 12 17	1 5 51 104	67 - 29 43.3
2014 Houston Texans	FG 1-19	20-29 30-39 40-49	50+	Kickoffs
Date Opp W/L Ma Att	Ma Att Pct Ma Att	Ma Att Ma Att Ma Att	Ma Att LG Pts Kick-by-Kick	No InEZ TB PctTB
Sept 7 Was W 2 2 Sept 14 @ Oak W 3 3 Sept 21 @ NYG L 2 2	1 1 100.0 0 0 3 4 75.0 0 0 1 1 100.0 0 0	0 0 0 0 1 1 0 1 2 2 1 1 1 1 0 0 0 0 0	0 0 42 5 42 0 0 46 12 33, 39, 46, 27B 0 0 27 5 27	4 - 2 50.0 7 - 3 42.9 3 - 2 66.7
Sept 28 Buf W 2 2 Oct 5 @ Dal L 2 2 Oct 9 Ind L 4 4 Oct 20 @ Pit L 2 2	3 3 100.0 0 0 1 1 100.0 0 0 0 1 0.0 0 0 3 3 100.0 0 0	0 0 0 0 1 1 1 1 0 0 0 0 0 0 0 1 0 0 0 0 3 3 0 0	2 2 55 11 41, 55, 50 0 0 29 5 29 0 0 0 4 37wr 0 0 39 11 39, 38, 31	6 - 3 50.0 4 - 2 50.0 5 - 2 40.0 5 - 2 40.0
Oct 26 @ Ten W 3 3 Nov 2 Phi L 3 3 Nov 16 @ Cle W 2 2	3 3 100.0 0 0 0 1 0.0 0 0 3 4 75.0 0 0	1 1 1 1 1 1 1 0 0 0 0 0 0 1 1 1 1 1 1 1	0 0 49 12 30, 29, 49 0 0 0 3 39wl 1 2 50 11 52wr, 46, 37, 50	7 - 4 57.1 4 - 2 50.0 6 - 1 16.7
Nov 23 Cin L 1 1 Nov 30 Ten W 6 6 Dec 7 @ Jax W 3 3	2 2 100.0 0 0 1 2 50.0 0 0 2 2 100.0 0 0	1 1 1 1 0 0 0 0 1 1 0 1 0 0 0 0 2 2	0 0 36 7 26, 25 0 0 37 9 37, 43BL 0 0 44 9 44, 44	4 - 1 25.0 8 - 6 75.0 6 - 2 33.3
Dec 14 @ Ind L 1 1 Dec 21 Bal W 1 1 Dec 28 Jax W 3 3 Totals 9-7 40 40	1 1 100.0 0 0 6 6 100.0 0 0 0 0 0.0 0 0	0 0 0 0 0 0 0 2 2 4 4 0 0 0 0 0 0 0 0 0 6 7 13 15 7 8	1 1 53 4 53 0 0 39 19 35, 25, 30, 20, 39, 33 0 0 0 3 4 5 55 130	3 - 1 33.3 8 - 4 50.0 4 - 3 75.0 84 - 40 47.6
2015 Houston Texans				
PAT Date Opp W/L Ma Att	FG 1-19 Ma Att Pct Ma Att	20-29 30-39 40-49 Ma Att Ma Att Ma Att	50+ Ma Att LG Pts Kick-by-Kick	Kickoffs No InEZ TB PctTB
Sept 13 KC L 0 1	2 2 100.0 0 0	0 0 1 1 1 1	0 0 47 6 34, 47	4 - 3 75.0
Sept 20 @ Car L 2 2 Sept. 27 TB W 1 2	1 1 100.0 0 0 2 3 66.7 1 1	0 0 0 0 1 1 0 1	0 0 43 5 43 0 0 29 7 43lu, 39, 19	4 - 3 75.0 5 - 4 80.0
Totals 1-2 3 5	5 6 83.3 1 1	0 0 2 2 2 3	0 0 47 18	13 - 10 76.9
2015 New York Jets	FG 1-19	20-29 30-39 40-49	50+	Kickoffs
Date Opp W/L Ma Att	Ma Att Pct Ma Att	Ma Att Ma Att Ma Att	Ma Att LG Pts Kick-by-Kick	No InEZ TB PctTB
Nov. 12 Buf L 2 2 Nov. 22 @ Hou L 2 2	1 1 100.0 0 0 1 1 100.0 0 0	1 1 0 0 0 0 0 0 0 0 1 1	0 0 29 5 29 0 0 40 5 40	4 - 3 75.0 4 - 4 100.0
Nov. 22 @ Hou L 2 2 Nov. 29 Mia W 5 5	1 1 100.0 0 0	0 0 0 0 1 1	0 0 40 5 40	7 - 2 28.6
Dec. 6 @ NYG W 2 2	3 3 100.0 0 0	2 2 1 1 0 0	0 0 31 11 24, 24, 31	6 - 2 33.3
Dec. 13 Ten W 3 3 Dec. 19 @ Dal W 1 2	3 4 75.0 0 0 2 3 66.7 0 0	1 1 0 0 2 2 0 0 1 1 1 2	0 1 47 12 53wl, 47, 27, 42 0 0 40 7 36, 45wr, 40	7 - 4 57.1 5 - 0 0.0
Dec. 27 NE W 2 2	2 2 100.0 0 0	0 0 1 1 1 1	0 0 49 8 30, 49	5 - 3 60.0
Jan. 3. @ Buf L 2 2 Totals 5-3 19 20	1 2 50.0 0 0 14 17 82.4 0 0	0 0 1 1 0 1 4 4 4 4 6 8	0 0 39 5 40wr, 39 0 1 49 79	4 - 4 100.0 15 - 11 73.3
2016 New York Giants			'	<u>'</u>
PAT Date Opp W/L Ma Att	FG 1-19 Ma Att Pct Ma Att	20-29 30-39 40-49 Ma Att Ma Att Ma Att	50+ Ma Att LG Pts Kick-by-Kick	Kickoffs No InEZ TB PctTB
Sept. 11 @ Dal W 2 3	0 0 0.0 0 0	0 0 0 0 0 0 0	0 0 0 2	4 - 3 75.0
Totals 1-0 2 3	0 0 0.0 0 0	0 0 0 0 0 0 0	0 0 0 2	4 - 3 75.0

						R	2 A F	NDY	' B	ULI	LO	CK'	S (GAR	ЛE	-BY	-G	ΔM	E C	ONT.				
2016 Pit	404	Ctoolo					W-11							S/-11	-		GIZ	-111						
2016 Pit	tsburgn	Steele	ers PAT			FG		1-1	19	20	-29	30	-39	40	-49	5	0+					K	ickoffs	
Date	Орр	W/L	1	tt M		Att	Pct		Att	Ma	Att	Ma	Att	Ma	Att	Ma	Att	LG	Pts	Kick-by-Kick	No	InEZ	TB	PctTB
Dec. 4	NYG	W			3		100.0	0	0	0	0	2	2	1	1	0	0	44	10	44, 34, 38	6	-	3	50.0
Totals		1-0	1	1	3	3 1	100.0	0	0	0	0	2	2	1	1	0	0	44	10	,	6	-	3	50.0
2016 Cir	ncinnati	Benga														_	_							
Dete	•	14//	PAT			FG	D-4	1-1			-29		-39		-49		0+		Dr.	Kink has Kink	L		ickoffs	D. (TD
Date Dec 18	Opp Pit	W/L	Ma A	tt M	a <i>i</i> 2	Att 2 1	Pct 100.0		Att	Ma	Att 2	Ma	Att 0	Ma	Att	Ma	Att 0	LG 23	Pts	Kick-by-Kick	No 5	InEZ	TB 2	PctTB
Dec 16 Dec 24	@ Hou	L	1		1		50.0	0	0	2	0	0	0	0	0 2	0	0	43	8 4	23, 22 43, 43wr	2		2	40.0 100.0
Jan. 1	Bal	W	3		2		100.0	0	0	2	2	0	0	0	0	0	0	24	9	23, 24	6	-	4	66.7
Totals	Dui	1-2	6	-	5		83.3	0	0	4	4	0	0	1	2	0	0	43	21	20, 24	13		8	61.5
				- 1							-			-	_						1			****
2017 Cir	ncinnati	Benga																						
			PAT	1		FG		1-1			-29		-39		-49		0+				1		ickoffs	
Date	Орр	W/L		tt M		Att	Pct		Att	Ma	Att	Ma	Att	Ma	Att	Ma	Att	LG	Pts	Kick-by-Kick	No	InEZ	TB	PctTB
Sept 10	Bal	L	0	-	0	0	0	0	0	0	0	0	0	0	0	0	0	0	0	20, 20, 20	1	-	1	100.0
Sept 14 Sept 24	Hou @ GB	L L	0 3		3		100.0 50.0	0	0	1	1 0	2	2	0 1	0	0	0	39 46	9	29, 29, 30 48wr, 46	5	-	3	75.0 80.0
Oct 1	@ Cle	W	4	-	1	_	100.0	0	0	0	0	0	0	1	1	0	0	40	7	40wi, 40	6	-	1	16.7
Oct 8	Buf	W	2		2		100.0	0	0	1	1	1	1	0	0	0	0	30	8	30, 29	5	-	4	80.0
Oct 22	@ Pit	Ľ	2		0	0	0.00	0	0	0	0	0	0	0	0	0	0	0	2	00, 20	3		2	66.7
Oct 29	Ind	W	3		1		50.0	0	0	1	1	0	1	0	0	0	0	29	6	29, 34b	5	-	2	40.0
Nov. 5	@ Jax	L										In	active							., .				
Nov 12	@ Ten	L	2	3	0	0	0.0	0	0	0	0	0	0	0	0	0	0	0	2		4	-	1	25.0
Nov 19	@ Den	W	2	3	0	0	0.0	0	0	0	0	0	0	0	0	0	0	0	2		4	-	4	100.0
Nov 26	Cle	W	3		3		100.0	0	0	1	1	1	1	1	1	0	0	49	12	31, 49, 21	7	-	2	28.6
Dec 4	Pit	L	2		2		100.0	0	0	0	0	1	1	1	1	0	0	41	8	35, 41	5	-	3	60.0
Dec 10	Chi	L	1		0	0	0	0	0	0	0	0	0	0	0	0	0	0	1		2	-	0	0.0
Dec 17	@ Min	L	1		0	0	0	0	0	0	0	0	0	0	0	0	0	0	1	00 07 05 54	2	-	2	100.0
Dec 24 Dec 31	Det @ Bal	W	2 4	-	4 1		100.0 100.0	0	0	2	2	1	1	0	0	1	1 0	51 32	14 147	29, 27, 35, 51 32	6		1	16.7 0.0
Totals	₩ Dal	7-8					90.0	0	0	6	6	7	8	4	0 5	1	1	51	85	32	65		30	46.2
Totalo		, ,	01				30.0	٠	•	٠	v		۰	7	•		•	01	00		00		00	70.2
2018 Cir	ncinnati	Benga	ls																					
			PAT			FG		1-1	19	20	-29	30	-39	40	-49	5	0+					K	ickoffs	
Date	Орр	W/L		tt M		Att	Pct	Ma	Att	Ma	Att	Ma	Att	Ma	Att	Ma	Att	LG	Pts	Kick-by-Kick	No	InEZ	TB	PctTB
Sept 9	@ Ind	W	4		2		100.0	0	0	0	0	1	1	1	1	0	0	42	10	42, 39	7	-	5	71.4
Sept 13	Bal	W	4		2		100.0	0	0	1	1	0	0	1	1	0	0	40	10	28, 40	7	-	6	85.7
Sept 23	@ Car @ Atl	W	3 4	-	0	1 1	0.0	0	0	0	0	0 1	0	0	0	0	1 0	0 36	3 7	36	4	-	4	100.0 42.9
Sept 30 Oct 7	₩ Au Mia	W	3		2		66.7	0	0	1	1	0	1	0	0	1	1	50 51	9	37b, 51, 20	6	-	3	42.9 50.0
Oct 14	Pit	VV L	3	_	0	0	0.0	0	0	0	0	0	0	0	0	0	0	0	3	JID, JI, ZU	4	-	2	50.0
Oct 14	@ KC	L	1		1	-	100.0	0	0	0	0	1	1	0	0	0	0	33	4	33	3	-	2	66.7
Oct 28	TB	W	4		1		100.0	0	0	0	0	0	0	1	1	0	0	44	7	44	6	-	5	83.3
Nov 11	NO	L	2		0	0	0.0	0	0	0	0	0	0	0	0	0	0	0	2		4	-	4	100.0
Nov. 18	@ Bal	L	3		0	1	0.0	0	0	0	0	0	0	0	0	0	1	0	3	52wr	4	-	0	0.0
Nov 25	Cle	L	2	3	0	1	0.0	0	0	0	0	0	0	0	0	0	1	0	2	54b	4	-	1	25.0
Dec 2	Den	L	1		1		100.0	0	0	0	0	1	1	0	0	0	0	35	4	35	3	-	3	100.0
Dec 9	@ LAC		0		3		100.0	0	0	1	1	0	0	2	2	0	0	47	9	47, 23, 46	5	-	2	40.0
Dec 16	Oak	W	3		3		100.0	0	0	1	1	2	2	0	0	0	0	38	12	34, 38, 23	7	-	4	57.1
Dec 23	@ Cle	L	1		1		100.0	0	0	0	0	0 1	0	0	0	1	1	51 40	4	51	4	-	1	25.0
Dec 30 Totals	@ Pit	6-10	39 4		2 9		100.0 82.6	0 0	0 0	<u>0</u>	0 4	1	8	1 6	1 6	0 2	0 5	49 51	7 96	49, 32	78		1 46	25.0 58.9
iolais		U-1U	JJ 4	. 1	J	20	U£.U	U	U	*	4	'	0	U	U	-	J	JI	30		10		+0	50.5

	RANDY B	ULLOCK'S G	AME-BY-GA	ME CONT.	
2019 Cincinnati Bengals					
PAT Date Opp W/L Ma Att Ma	FG 1-19 Att Pct Ma Att	20-29 30-39 Ma Att Ma Att	40-49 50+ Ma Att Ma Att	LG Pts Kick-by-Kick	Kickoffs No InEZ TB PctTB
Date Opp W/L Ma Att Ma Sept 8 @ Sea L 2 2 2 2 2 1 Sept 15 SF L 2 2 1 1 2 2 1 1 2 2 1 1 1 1 1 1 1 1 1 1 1 1 1 1 1 1 1 1 2 2 1 3 0 1 1 1 1 1 1 1 1 2 2 2 1 1 0 0 1 1 0 0 1 1 0 0 1 1 0 0 1 1 0 0 1 1 0 0 1 0 0 1 0 0 1 0 0 1 1 1 1 1 1 1 1 1	Att Pct Ma Att 3 66.7 0 0 2 50.0 0 0 1 100.0 0 0 1 100.0 0 0 3 100.0 0 0 1 100.0 0 0 1 100.0 0 0 2 100.0 0 0 2 50.0 0 0 1 100.0 0 0 3 66.7 0 0 4 100.0 0 0 2 100.0 0 0	Ma Att Ma Att 1 1 1 1 0 0 0 0 1 1 0 0 1 1 0 0 2 2 0 0 1 1 0 0 0 0 1 1 1 1 0 0 0 0 0 0 1 1 0 0 1 1 0 0 1 1 1 1 0 0 1 1 1 0 0 1 1 1 0 0 0 0 0 1 1 0 0 1 1 1 1 0 0 1 1 1 1 1 1 0 0 1 1 </td <td>0 1 0 0 0 0 1 1 1 0 0 0 0 0 1 1 1 0 0 0 0 0 0 1 1 0 0 0 0 0 0 0 0 0 0 0 0 0 0 1 1 0 0 1 1 0 1 0 0 0 0 1 1 2 0 0 2 2 0 0</td> <td>LG Pts Kick-by-Kick 39 8 39, 45wl, 27 37 5 52wl, 37 43 5 43 28 3 28 48 11 23, 48, 23 22 5 22 38 5 38 28 4 28 42 7 42, 39 40 4 53wl, 40 27 4 27 47 8 24, 48wr, 47 46 13 34, 44, 28, 46 48 7 34, 48</td> <td>No InEZ TB PctTB 5 - 4 80.0 4 - 3 75.0 4 - 3 75.0 2 - 2 100.0 6 - 4 66.7 3 - 2 66.7 3 - 2 66.7 4 - 3 75.0 3 - 2 66.7 5 - 3 60.0 5 - 3 60.0 5 - 3 60.0 3 - 1 33.3</td>	0 1 0 0 0 0 1 1 1 0 0 0 0 0 1 1 1 0 0 0 0 0 0 1 1 0 0 0 0 0 0 0 0 0 0 0 0 0 0 1 1 0 0 1 1 0 1 0 0 0 0 1 1 2 0 0 2 2 0 0	LG Pts Kick-by-Kick 39 8 39, 45wl, 27 37 5 52wl, 37 43 5 43 28 3 28 48 11 23, 48, 23 22 5 22 38 5 38 28 4 28 42 7 42, 39 40 4 53wl, 40 27 4 27 47 8 24, 48wr, 47 46 13 34, 44, 28, 46 48 7 34, 48	No InEZ TB PctTB 5 - 4 80.0 4 - 3 75.0 4 - 3 75.0 2 - 2 100.0 6 - 4 66.7 3 - 2 66.7 3 - 2 66.7 4 - 3 75.0 3 - 2 66.7 5 - 3 60.0 5 - 3 60.0 5 - 3 60.0 3 - 1 33.3
Dec. 22 @ Mia L 1 1 2 Dec. 29 Cle W 3 4 2 Totals 2-14 24 25 27	2 100.0 0 0 2 100.0 0 0 31 87.1 0 0	1 1 0 0 0 0 0 0 10 10 6 6	2 2 0 0	57 7 20, 57 47 9 47, 46 57 105	6 - 4 66.7 7 - 4 57.1 66 - 46 69.6
2020 Cincinnati Bengals	· ···· / · · /			- '	
PAT	FG 1-19	20-29 30-39	40-49 50+		Kickoffs
Date Opp W/L Ma Att Ma Sept 13 LAC L 1 1 2 Sept 17 @ Cle L 3 3 3 Sept 27 @ Phi T 2 2 3 Oct 4 Jax W 3 3 4 Oct 11 @ Bal L 0 0 1 Oct 18 @ Ind L 3 3 2 Oct 25 Cle L 4 4 2 Nov 1 Ten W 4 4 1 Nov 15 @ Pit L 1 1 1 Nov 22 @ Was L 0 1 1 Nov 29 NYG L 2 2 1 Dec 13 Dal L 1 1 0 Dec 21 Pit W W L 2 2 1 Dec 21 </td <td>Att Pct Ma Att 3 66.7 0 0 3 100.0 0 0 3 100.0 0 0 4 100.0 0 0 1 100.0 0 0 2 100.0 0 0 1 100.0 0 0 1 100.0 0 0 1 100.0 0 0 1 0.0 0 0</td> <td>Ma Att Ma Att 0 0 1 1 1 1 1 1 1 0 0 2 2 2 0 0 1 1 1 0 0 0 0 0 1 1 1 1 1 1 1 1 1 1 1 0 0 0 1 1 1 0 0 0 1 1 1 0 1 nactive Inactive Inactive Inactive</td> <td>1 1 1 1 1 1 1 1 1 1 1 1 1 1 1 1 1 1 1</td> <td>LG Pts Kick-by-Kick 50 7 50, 43, 31wr 43 12 38, 43, 27 48 11 48, 31, 25 46 15 35, 40, 46, 30 38 3 38 55 9 47, 55, 48ru 37 10 37, 23 33 7 33 37 4 37 53 3 34ru, 53, 58ru 44 5 44 0 1 53wl</td> <td>No InEZ TB PctTB 4 - 3 75.0 6 - 6 100.0 6 - 5 83.3 7 - 7 100.0 2 - 1 50.0 6 - 5 83.3 7 - 5 71.4 6 - 4 66.7 3 - 0 0.0 3 - 2 66.7 4 - 2 50.0 2 - 2 100.0</td>	Att Pct Ma Att 3 66.7 0 0 3 100.0 0 0 3 100.0 0 0 4 100.0 0 0 1 100.0 0 0 2 100.0 0 0 1 100.0 0 0 1 100.0 0 0 1 100.0 0 0 1 0.0 0 0	Ma Att Ma Att 0 0 1 1 1 1 1 1 1 0 0 2 2 2 0 0 1 1 1 0 0 0 0 0 1 1 1 1 1 1 1 1 1 1 1 0 0 0 1 1 1 0 0 0 1 1 1 0 1 nactive Inactive Inactive Inactive	1 1 1 1 1 1 1 1 1 1 1 1 1 1 1 1 1 1 1	LG Pts Kick-by-Kick 50 7 50, 43, 31wr 43 12 38, 43, 27 48 11 48, 31, 25 46 15 35, 40, 46, 30 38 3 38 55 9 47, 55, 48ru 37 10 37, 23 33 7 33 37 4 37 53 3 34ru, 53, 58ru 44 5 44 0 1 53wl	No InEZ TB PctTB 4 - 3 75.0 6 - 6 100.0 6 - 5 83.3 7 - 7 100.0 2 - 1 50.0 6 - 5 83.3 7 - 5 71.4 6 - 4 66.7 3 - 0 0.0 3 - 2 66.7 4 - 2 50.0 2 - 2 100.0
Totals 2-9-1 24 25 21	26 80.8 0 0	3 3 8 10	7 8 3 5	55 87	56 - 42
2021 Tennessee Titans PAT	FG 1-19	20-29 30-39	40-49 50+		Kickoffs
Date Opp W/L Ma Att Ma	Att Pct Ma Att	Ma Att Ma Att	Ma Att Ma Att I	LG Pts Kick-by-Kick	No InEZ TB PctTB
Sept 12 Ari L Sept 19 @ Sea W 3 3 4 Sept 26 Ind W 2 2 1 Oct 3 @ NYJ L 1 1 3 Oct 10 @ Jax W 4 5 1 Oct 18 Buf W 4 4 2 Oct 24 KC W 3 3 2 Oct 31 @ Ind W 4 4 2 Nov 7 @ LAR W 4 4 0 Nov 14 NO W 2 2 2 Nov 21 Hou L 1 2 0 Nov 21 Hou L 1 2 0 Nov 28 @ NE L 1 2 0 Dec 12 Jax W 2 2 2 Dec 23 SF W 2 2 2	5 80.0 0 0 1 100.0 0 0 4 75.0 0 0 1 100.0 0 0 2 100.0 0 0 2 100.0 0 0 2 100.0 0 0 2 100.0 0 0 3 100.0 0 0 1 0.0 0 0 3 66.7 0 0 2 100.0 0 0 2 100.0 0 0 2 100.0 0 0 3 66.7 0 0 2 100.0 0 0 2 100.0 0 0 3 3 66.7 0 0 3 3 66.7 0 0 3 3 66.7 0 0 3 3 66.7 0 0 5 100.0 0 0 6 1 0.0 0 0 7 1 0.0 0 0 7 1 0.0 0 0 7 1 0.0 0 0 7 1 0.0 0 0 7 1 0.0 0 0 7 1 0.0 0 0 7 1 0.0 0 0	Practice Score	0 1 0 0 0 0 0 0 0 0 0 0 0 0 0 0 0 0 0 0	36	7 4 4 57.1 5 3 60.0 7 5 3 42.9 7 5 3 42.9 7 7 4 57.1 6 6 6 100.0 7 7 4 57.1 5 3 3 60.0 6 2 0 0.0 3 2 2 66.7 3 2 0 0.0 5 5 4 80.0 4 2 2 50.0 5 5 5 100.0 7 5 5 71.4 5 3 2 40.0 89 66 50 56.2
Jan 22 Cin L 1 1 1 Totals 0-1 1 1 1	1 100.0 0 0 1 100.0 0 0	0 0 1 1 0 0 1 1		34 4 34 34 4	4 1 1 25.0 4 1 1 25.0

	RANDY BULLOCK'S NFL STATISTICS																						
REGU	LAR SEASO	N	P	ΑT		FG		1-	19	20	-29	30-	-39	40-	-49	50	0+				Kick	offs	
Date	Team	GP	Ma	Att	Ma	Att	Pct	Ma	Att	Ma	Att	Ма	Att	Ма	Att	Ма	Att	LG	Pts	No	InEZ	TB	PctTB
2012	Houston	0	lr	njured	Rese	rve																	
2013	Houston	16	26	26	26	35	74.3	1	1	7	7	5	5	12	17	1	5	51	104	67	55	29	43.3
2014	Houston	16	40	40	30	35	85.7	0	0	6	7	13	15	7	8	4	5	55	130	84	73	40	47.6
2015	HOU/NYJ	11	22	25	19	23	82.6	1	1	4	4	6	6	8	11	0	1	49	79	55	54	30	54.5
2016	NYG/PIT/CI	N 5	9	10	8	9	88.9	0	0	4	4	2	2	2	3	0	0	44	33	23	16	14	60.9
2017	Cincinnati	15	31	33	18	20	90.0	0	0	6	6	7	8	4	5	1	1	51	85	65	39	30	46.2
2018	Cincinnati	16	39	41	19	23	82.6	0	0	4	4	7	8	6	6	2	5	51	96	78	61	45	57.7
2019	Cincinnati	16	24	25	27	31	87.1	0	0	10	10	6	6	10	12	1	3	57	105	66	55	46	69.7
2020	Cincinnati	12	24	25	21	26	80.8	0	0	3	3	8	10	7	8	3	5	55	87	56	46	42	75.0
2021	Tennessee	16	42	45	26	31	83.9	0	0	5	5	12	12	8	13	1	1	51	120	89	66	50	56.2
NFL T	otals	123	257	270	194	233	83.3	2	2	49	50	66	72	64	83	13	26	57	839	583	465	326	55.9
PLAYO	PLAYOFFS		P	AΤ		FG		1-	19	20	-29	30-	-39	40-	-49	50	0+				Kick	offs	
Date	Team	GP	Ma	Att	Ma	Att	Pct	Ма	Att	Ma	Att	Ma	Att	Ма	Att	Ma	Att		Pts	No	InEZ	TB	PctTB
2021	Tennessee	1	1	1	1	1	100.0	0	0	0	0	1	1	0	0	0	0	34	4	4	1	1	25.0
Playof	f Totals	1	1	1	1	1	100.0	0	0	0	0	1	1	0	0	0	0	34	4	4	1	1	25.0

Single-Game Highs

Field Goals Made - 6 vs. Baltimore (12/21/14)
Field Goal Attempts - 6 vs. Baltimore (12/21/14)
Longest Field Goal - 57 at Miami (12/22/19)
PATs Made - 6 vs. Tennessee (11/30/14)
PATs Attempted - 6 vs. Tennessee (11/30/14)

Points - 19 vs. Baltimore (12/21/14)

Special Teams Tackles - 1 (2013), 1 (2014), 1 (2016)


Playoff Single-Game Highs

Field Goals Made - 1 vs. Cincinnati (1/22/22)
Field Goal Attempts - 1 vs. Cincinnati (1/22/22)
Longest Field Goal - 34 vs. Cincinnati (1/22/22)
PATs Made - 1 vs. Cincinnati (1/22/22)
PATs Attempted - 1 vs. Cincinnati (1/22/22)
Points - 4 vs. Cincinnati (1/22/22)

Game-Winning Field Goals*

9/9/13 at San Diego (41 yards) 12/6/15 at N.Y. Giants (31 yards, OT) 12/19/15 at Dallas (40 yards) 10/28/18 vs. Tampa Bay (44 yards) 9/19/21 at Seattle (36 yards, OT) 10/31/21 at Indianapolis (44 yards, OT) 12/23/21 vs. San Francisco (44 yards)

^{*} A game-winning field goal is defined as one that was the final score of the game and gave the kicker's team the lead at any time in the fourth quarter or overtime.



16 TREYLON BURKS

WIDE RECEIVER • 6'2" • 225 LBS • COLLEGE: ARKANSAS

ACQUIRED: 1ST ROUND - 2022

NFL EXPERIENCE (NFL/TITANS): ROOKIE • HOMETOWN: WARREN, ARK.

GAMES PLAYED/GAMES STARTED: 0/0 (PLAYOFFS: 0/0)

PRO: The Titans selected Treylon Burks in the first round (18th overall) of the 2022 NFL Draft. The 6-foot-2-inch, 225-pounder brings a rare combination of size, speed and sure hands. The Arkansas product is a powerful runner with the ball in his hands, and he can be used all over the offensive formation as well as in the return game. In three college seasons (2019-21), he became the sixth all-time leading receiver in Razorbacks history (146 receptions for 2,399 yards) and tied for the fifthmost touchdown catches in school annals (18). He was drafted with the highest pick of any Arkansas player since Darren McFadden was taken fourth overall in 2008, and he was the first Arkansas wide receiver to be selected in the first round since Matt Jones was taken 21st overall by Jacksonville in 2006.

CAREER HIGHLIGHTS:

- As a junior at Arkansas in 2021, Burks was named first-team All-SEC after totaling 66 receptions (seventh in the SEC) for 1,104 yards (fourth) and 11 touchdowns (fourth). His 92.0 receiving yards per game ranked third in the SEC behind only Jameson Williams (104.8) and Wan'Dale Robinson (102.6).
- As a sophomore in 2020, he was named second-team All-SEC after contributing 51 receptions for 820 yards and seven touchdowns. His 91.1 receiving yards per game ranked third in the SEC behind only Elijah Moore (149.1) and DeVonta Smith (142.8).

TITANS TIDBITS:

- Burks is a hunting and fishing enthusiast. He is an experienced wild boar hunter, which involves hunting the animals with only his dogs and a knife.
- He lists "The Sandlot" and "Home Alone" among his favorite movies.
- Some of Burks' work ethic was developed on the farm of his greatgrandfather, Joe Burks, as he would do everything from bailing hay to working in the chicken house.
- Burks has two dogs, a pair of American bullies named Zara and Zazu.

CAREER TRANSACTIONS:

• The Warren, Ark., native was selected by the Titans in the first round (18th overall) of the 2022 NFL Draft.

COLLEGE:

- One of the most accomplished wide receivers in Arkansas history, Burks appeared in 32 career games with 30 starts in three seasons with the Razorbacks. He totaled 146 receptions for 2,399 yards and 18 touchdowns to go along with 32 rushing attempts for 222 yards and one score. He returned 13 punts for 134 yards (10.3-yard average) and returned 11 kickoff returns for 226 yards (20.5 avg.). At the conclusion of his collegiate career, he ranked sixth in Razorbacks history in career receptions and receiving yards, and his touchdown reception total tied for fifth all-time. He set an Arkansas record with 10 career 100-yard receiving games, including a school-record six 100-yard receiving performances in his final year. He earned All-SEC honors in each of his three seasons: in 2019, second-team All-SEC as a returner and All-Freshman as a receiver; second-team All-SEC in 2020; and first-team All-SEC in 2021.
- **AS A JUNIOR (2021),** started 12 games, totaling 66 catches for 1,104 yards and 11 touchdowns to earn first-team All-SEC honors. He became the fourth pass catcher in Arkansas history to post a 1,000-yard receiving season and the first since 2012.
- Against Georgia Southern (9/18), notched his first 100-yard game of the season with 127 yards on three catches, including a 91-yard touchdown.

- Against Texas A&M (9/25), posted his second straight 100-yard game in the Southwest Classic victory, catching six passes for 167 yards, including an 85-yard touchdown.
- At Ole Miss (10/9), posted seven catches for 136 yards and a score.
- Against Auburn (10/16), registered his fourth 100-yard game in a fivegame span with nine receptions for 109 yards and two touchdowns.
- Against Arkansas-Pine Bluff (10/23), established career highs with 56 rushing yards and one rushing touchdown, including a career-long 49-yard rushing score. He added 89 yards on four receptions.
- At Alabama (11/20), totaled a season-best 179 yards receiving on eight catches and matched a career-best with two touchdowns.
- Against Missouri (11/26), set a school record with his sixth 100-yard game of the season with 179 yards on seven catches in the Battle Line Rivalry win.
- AS A SOPHOMORE (2020), played and started in nine games. Earned second-team All-SEC honors and named to the 2020 Fall SEC Academic Honor Roll. Led the team with 51 catches, 820 yards (16.1 avg.) and seven touchdowns. Also returned one punt for four yards. Finished third in the SEC with an average of 91.1 receiving yards per game and ranked fifth in total receiving yards, despite missing one game. Was one of only two FBS receivers, joining Florida's Kadarius Toney, to log 800-plus receiving yards and 70-plus rushing yards. Accrued six games with at least 90 receiving yards and four games of 100-plus receiving yards. Became the first Arkansas receiver to record four 100-yard receiving games in the same season since Cobi Hamilton in 2012. Totaled four catches of 50-plus yards, which tied for sixth-most in FBS.
- Against Georgia (9/26), recorded seven receptions for 102 yards in the season opener, including a 49-yard touchdown reception that was the first scoring reception of his career.
- Against Ole Miss (10/17), returned from an injury to notch a career-high
 11 catches for 137 yards with a touchdown. Also rushed for a career-high
 46 yards in the win. Became the first Razorback receiver to have at least
 11 catches since Cobi Hamilton in 2012 against Texas A&M.
- At Texas A&M (10/31), recorded seven catches for 117 yards and two touchdowns, notching his second consecutive 100-yard game. Recorded the first two-touchdown game of his career and became the first Razorback to log back-to-back 100-yard receiving games since Keon Hatcher in 2016.
- Against Tennessee (11/7), caught a 57-yard touchdown pass to become the first Razorback to record a receiving touchdown in three straight games since Jonathan Nance in 2017.
- Against Louisiana State (11/21), hauled in five catches for 90 yards and a 65-yard touchdown.
- At Missouri (12/5), totaled 10 catches for 206 yards with a touchdown, while also rushing three times for 14 yards. Tallied the fifth-most single-game receiving yards in program history. Scored his seventh touchdown of the year on a 68-yard reception.
- AS A FRESHMAN (2019), played in 11 games with nine starts. Named second-team All-SEC as a returner and added SEC All-Freshman honors as a receiver. Hauled in 29 passes for a team-high 475 yards. Averaged 16.4 yards per catch and 43.2 yards per game, both ranking second among conference freshmen. As the team's main punt returner, fielded 12 punts for 130 yards, averaging 10.8 yards per return. Also returned 10 kickoffs for 226 yards. Finished second on the team in all-purpose yards with 866, averaging 78.7 per game.
- Against Portland State (8/31), began his collegiate career with three

catches for 52 yards and two punt returns for 16 yards.

- Against Colorado State (9/14), posted a season-high four catches and 92 receiving yards.
- Against Texas A&M (9/28), put up four receptions for 58 yards and a career-long 32-yard punt return.
- · Against Mississippi State (11/2), posted career highs with five kickoff returns and 134 kickoff return yards, including a career-long 42-yard kickoff return.
- At Louisiana State (11/23), totaled 80 yards on three catches, including receptions of 31 and 38 vards.
- · Majored in communications at Arkansas.

PERSONAL:

- · Engaged to Shelby Pearlman.
- · Attended Warren (Ark.) High School, where he closed his high school career with 151 receptions for 3,403 yards and 43 touchdowns for the Lumberjacks. Rated a four-star prospect by Rivals, 247Sports and ESPN, and billed as the top player in the state of Arkansas by 247Sports. Slotted as the No. 11 wide receiver in the nation by ESPN.

- · Also lettered in basketball, baseball and track.
- · As a high school senior, hauled in eight catches for 244 yards, scoring four times before a season-ending injury. Also passed for three touchdowns. Played on both sides of the ball, tallying 17 tackles with one sack, two forced fumbles and a fumble recovery.
- As a high school junior, totaled 1,090 receiving yards and 12 touchdowns on 45 catches in 2017. Also rushed for 936 yards on 114 carries, scoring 27 touchdowns and helping the team to a 13-2 mark and a berth in the Arkansas 4A state championship game.
- · Son of Shafreda Strickland and has one brother and two sisters.
- Follow Burks on Twitter at @TreylonBurks.
- Follow Burks on Instagram at @treylon_burks13.
- Born Treylon Burks on March 23, 2000 in Flint, Mich.

	TREYLON BURKS' COLLEGE STATISTICS													
					REC	EIVING				RUSH	ING			
Year	Team	GP	GS	No	Yds	Avg	Lg	TD	Att	Yds	Avg	Lg	TD	
2019	Arkansas	11	9	29	475	16.4	38	0	9	35	3.9	11	0	
2020	Arkansas	9	9	51	820	16.1	68t	7	15	75	5.0	18	0	
2021	Arkansas	12	12	66	1,104	16.7	91t	11	14	112	8.0	49t	1	
Colleg	je Totals	32	30	146	2,399	16.4	91t	18	32	222	5.8	49t	1	
PUNT RETURNS									KI	CKOFF F	RETURNS			
Year	Team	No	Yds	A۱	/g	Lg	TD	No	Yds	Avg	Lg	T	D	
2019	Arkansas	12	130	10	.8	32	0	10	226	22.6	42		0	
2020	Arkansas	1	4	4	.0	4	0	0	0	-	-		0	

Single-Game Highs

2021 Arkansas

College Totals

Receptions - 11 vs. Mississippi (10/17/20)

Receiving Yards - 206 vs. Missouri (12/5/20)

Long Reception - 91 vs. Georgia Southern (9/18/21)

13

134

10.3

Receiving Touchdowns - 2 (Four times, last at Alabama

Rushing Attempts - 4 (Twice, last vs. Mississippi 10/17/20)

Rushing Yards - 56 vs. Arkansas-Pine Bluff (10/23/21)

Rushing Touchdowns - 1 vs. Arkansas-Pine Bluff (10/23/21)

Long Rush - 49 vs. Arkansas-Pine Bluff (10/23/21)

Punt Returns - 3 vs. Colorado State (9/14/19)

Punt Return Yards - 35 vs. Texas A&M (9/28/19)

Long Punt Return - 32 vs. Texas A&M (9/28/19)

Kickoff Returns - 5 vs. Mississippi State (11/2/19)

Kickoff Return Yards - 134 vs. Mississippi State (11/2/19)

0.0

42

20.5

Long Kickoff Return - 42 vs. Mississippi State (11/2/19)



31 KEVIN BYARD

SAFETY • 5'11" • 212 LBS • COLLEGE: MIDDLE TENNESSEE STATE
ACQUIRED: 3RD ROUND - 2016

NFL EXPERIENCE (NFL/TITANS): 7/7 • HOMETOWN: LITHONIA, GA. GAMES PLAYED/GAMES STARTED: 97/88 (PLAYOFFS: 7/7)



Captain: 2019, 2020, 2021



Pro Bowl: 2017, 2021



Community Man of the Year: 2020

PRO: Since the Titans selected Kevin Byard with the first pick of the third round in the 2016 NFL Draft, he has established himself as one of the premier safeties in the NFL and one of the best at his position in franchise history. During his first six seasons, he contributed to six consecutive winning seasons and did not miss a single game. He finished the 2021 campaign as a three-time team captain, two-time Pro Bowl selection and a two-time Associated Press first-team All-Pro. His interception total was 11th on the franchise's all-time list and sixth among all Titans/Oilers safeties. From 2017 through 2021, Byard led all NFL safeties and ranked third among all players with 23 interceptions. The 5-foot-11-inch, 212-pound defender is a product of Middle Tennessee State University, where he earned a reputation as a sideline-to-sideline, ball-hawking safety who plays with tremendous intelligence and effort.

CAREER HIGHLIGHTS:

- In 2021, Byard was announced as a starter to his second career Pro Bowl and earned first-team Associated Press All-Pro honors for the second time in his career. He joined Bruce Matthews (1999–2000) and Albert Haynesworth (2007–2008) as the franchise's only players in its "Titans era" (since 1999) to earn multiple first-team AP All-Pro honors.
- At the conclusion of 2021, Byard's 88 consecutive starts in the regular season was the leading current streak among all Titans players, ranked first in the NFL among defenders, and was the sixth-longest active streak among all players.
- Byard led the Titans in 2021 with five interceptions and 88 tackles, becoming the franchise's first player to lead the team in tackles and interceptions in the same season since the team began tracking individual tackle statistics in 1974. It was his second consecutive season to lead the club in tackles and the fourth time in his career he was the interceptions leader. Additionally, his 13 passes defensed made up the highest total among NFL safeties.
- He scored his first two career touchdowns in 2021—one on a fumble return and one on an interception return—to become the first Titans player with two defensive touchdowns in the same season since linebacker Zach Brown in 2012.
- In 2020, Byard was named the team's Walter Payton Man of the Year for his work in the community.
- Byard led the team and set a career-high in 2020 with 111 tackles.
- From 2017 through 2019, Byard led the NFL with 17 interceptions.
- In 2019, Byard led the team in interceptions (five) for the third consecutive season, while starting every contest for the third consecutive season.
- In 2018, Byard led the team with four interceptions and ranked third on the team with 96 tackles and 10 passes defensed.
- In 2017, Byard was named to the Pro Bowl and earned first-team Associated Press All-Pro honors after tying Detroit's Darius Slay for the NFL lead with eight interceptions. He added a pair of fumble recoveries to pace the league with 10 total takeaways.
- His eight interceptions in 2017 tied for seventh in franchise history and made up the highest total by any franchise player since Oilers cornerback Richard Johnson picked off eight passes in 1990.
- In 2016, Byard saw action in all 16 games with seven starts and compiled 63 tackles, a sack, five tackles for loss, three quarterback pressures, four passes defensed and 10 special teams tackles. His seven starts were the most by a Titans rookie safety since Michael Griffin (10) in 2007.

TITANS TIDBITS:

 In May 2022, Martin Luther King Jr. High School in Lithonia, Ga., renamed its updated athletic facilities in Byard's honor. Byard graduated from the school in 2011.

- Along with his wife, Clarke, Byard has made a profound impact in the Nashville community through the Byard Family Legacy Fund. With the mission to "provide ALL families and individuals in our community with hope, making sure everyone who needs it gets a second chance," the organization annually holds a back-to-school program, Thanksgiving dinner, Christmas fundraiser and football camp. It also changes lives through the "Grace Grant," which provides funds to individuals or organizations who need a second chance.
- In 2021, the Byard Family Legacy Fund used its "Grace Grant" to renovate the Davidson County Department of Children's Services' Safe Room. The room is designed to help reduce trauma for children who come into custody for child abuse and/or child neglect.
- In April 2022, Byard served as the honorary chair for the Rally Foundation for Childhood Cancer Research's annual event called "Rally On the Runway," which helped raise more than \$556,000 to fund research and aid families with children fighting cancer.
- In July 2020, Byard was named the official spokesperson for the United Way of Greater Nashville. His first order of business was to participate in the organization's virtual Stuff the Bus school supply drive.
- In August 2020, Byard assisted his wife, Clarke, in the unintentional home birth of their son, Kevin Leon Byard IV. After realizing they were not going to be able to make it to the hospital and their doula needing 30 minutes to get to their home, Byard sprung into action with instructions from the doula. The first: "Let's try and get her in the bathtub." But by this time, his son's head was already visible. The doula told him, "Tell her to start pushing. The baby is coming." Byard recalled: "His face was pointing upward, so I could see his face was real purple. I was nervous about that, so she told me to support his head." In less than 15 minutes, he was holding Kevin IV in his arms. "Once he got his head out, his shoulders and everything just kind of slipped out, and I kind of caught him in my arms. He waited about five seconds, coughed about two or three times, and started crying."
- Byard credits his mother, the late Artina Stanley, for much of his success. Following a divorce when Byard was in ninth grade, his mother moved with the children from Philadelphia to Atlanta. Although it was a financial struggle, Stanley worked long hours to make sure her children received what they needed. Byard claims he and his older brother "had to grow up really fast" as they helped their mother with taking care of the younger kids in the family. In May 2020, Byard was able to accomplish a goal of helping to purchase his mother a new home. She passed away in June 2022.
- The Titans had an inside track in their scouting of Byard. Titans general manager Jon Robinson received glowing reports on Byard from his friend and MTSU recruiting coordinator Steve Ellis. When Robinson was a linebackers coach at Nicholls State, Ellis was one of his pupils, and the two remained close through the years. Additionally, Patrick Callaway, college scout for the Titans, was Byard's high school teammate.
- Byard says his football role models are Ed Reed, Brian Dawkins and Troy Polamalu.
- Byard has aspirations to travel the world, and his bucket list includes setting foot on every continent.

CAREER TRANSACTIONS:

 The Lithonia, Ga., native was selected by the Titans in the third round (64th overall) of the 2016 NFL Draft.

SEASON RECAPS:

2021 (17/17, 1/1): Named Associated Press first-team All-Pro and selected to his second career Pro Bowl. Started all 17 games at safety and tied for fourth in the NFL with a team-leading five interceptions. Led the team with 88 tackles and ranked second on the squad 13 passes defensed. Notched

a sack, two quarterback pressures, two forced fumbles and a fumble returned for a touchdown. Started the postseason contest and registered three tackles. Ranks third in the NFL with 23 regular season interceptions since the beginning of the 2017 season. Named AFC Defensive Player of the Month for October after registering 27 tackles, three interceptions, including one returned for a touchdown, a fumble recovery for a touchdown, a forced fumble and seven passes defensed. Led or tied for the team lead in passes defensed five times (vs. IND, at NYJ, at JAX, vs. BUF, at IND). Led the team in tackles once (at NE). Led the team in sacks once (at NE). Tied for the team lead in quarterback pressures once (at NE). Recorded his first career touchdown on a fumble return at Jacksonville (10/10/21). Posted his first career pick six at L.A. Rams (11/7/21).

- · Against Arizona (9/12), started at safety and collected two tackles and an interception. Intercepted a Kyler Murray pass intended for Demetrius Harris and returned it 12 yards on third-and-three early in the third quarter.
- Against Indianapolis (9/26), tallied five tackles and a team-best two passes defensed. Defended a pass intended for Zach Pascal at the goalline in the third quarter. Broke up a pass intended for Pascal over the middle late in the fourth quarter.
- At Jacksonville (10/10), compiled 11 tackles, an interception, another pass defensed and a fumble return for a touchdown. Became the ninth player in Titans/Oilers history with a fumble return for a touchdown and an interception in the same game. Gave the Titans an early 7-0 lead by recovering a Dan Arnold fumble that was forced by Elijah Molden and returning 30 yards for a touchdown early in the first quarter. Broke up a pass intended for Marvin Jones Jr. in the end zone in the fourth quarter. Ended the game with an interception of Trevor Lawrence in the end zone. With his 20th career interception, he moved past Keith Bulluck (19) and Miller Farr (19) for sole possession of 15th place on the franchise's career interception list.
- Against Buffalo (10/18), registered two tackles and an interception. Intercepted a Josh Allen pass that was deflected by Denico Autry and returned it to the Bills' 11-yard line in the second quarter. With an interception in back-to-back games, it marked the fourth time in his career he intercepted at least one pass in consecutive contests.
- Against Kansas City (10/24), collected four tackles with a forced fumble. Forced a Patrick Mahomes fumble that was recovered by Matthias Farley at the Titans' 48-yard line late in the second quarter.
- At Indianapolis (10/31), posted four tackles and three passes defensed, including an interception. Batted down a pass intended for Michael Pittman Jr. in the end zone in the first quarter. Broke up a pass intended for Mo Alie-Cox in the third quarter. Set up the Titans' game-winning field goal in overtime by intercepting a Carson Wentz pass intended for Pittman Jr. and returning it 14 yards to the Colts' 32-yard line.
- At L.A. Rams (11/7), tallied three tackles and an interception return for a touchdown. Increased the Titans lead to 14-3 by intercepting a Matthew Stafford pass intended for Robert Woods and returning 24 yards for a touchdown for his first career pick six. Logged his fifth consecutive game with either an interception, forced fumble or fumble recovery.
- Against New Orleans (11/14), collected five tackles with a pass defensed. Ended a Saints' drive by breaking up a third-and-seven pass intended for Kevin White late in the third quarter.
- Against Houston (11/21), totaled seven tackles. Registered his 500th career tackle.
- At New England (11/28), led the team with 12 tackles, including his first sack of the season. Teamed with Monty Rice to stuff Damien Harris for no gain on a rush up the middle in the first quarter. Halted a Patriots' drive by sacking Mac Jones for an 11-yard loss on third-and-eight in the third quarter.
- · Against Jacksonville (12/12), posted five tackles and a pass defensed in the shutout victory. Broke up a deep pass intended for James O'Shaughnessy on a trick play in the third quarter.
- Against San Francisco (12/23), tallied six tackles with a forced fumble while helping limit All-Pro tight end George Kittle to just two receptions for 21 yards. Forced a JaMycal Hasty fumble that went out of bounds in the fourth quarter.
- · Against Cincinnati (1/22), started his seventh career postseason contest and posted three tackles.

2020 (16/16, 1/1): Started all 16 games at safety and led the team with a career-high 111 tackles. Posted an interception, two quarterback pressures, a stop for loss, seven passes defensed and a forced fumble. Started the postseason contest and collected five tackles and a pass defensed. Led or tied for the team lead in tackles four times in 2020 (at DEN, vs. IND, at JAX, at GB). Led or tied for the team lead in passes special teams tackle on coverage units.

defensed three times in 2020 (at DEN, at CIN, vs. DET). Tied for the team lead in quarterback pressures once in 2020 (at CIN).

- At Denver (9/14), started at safety and led the team with nine tackles. Also posted his first career forced fumble and a pass defensed. Gave the Titans offense great field position by forcing a Melvin Gordon III fumble that was recovered by Jeffery Simmons at the Broncos' 23-yard line early in the second guarter. Stuffed Gordon III for no gain on a rush off left end in the final stanza. Broke up a pass intended for Noah Fant late in the fourth quarter.
- At Minnesota (9/27), started at safety and registered four tackles and a pass defensed. Sealed the victory by popping loose a deep pass intended for Adam Thielen that was then intercepted by Amani Hooker late in the fourth quarter.
- Against Houston (10/18), started at safety and produced eight tackles. Stopped Brandin Cooks for no gain on a short pass near the goalline in the third quarter. Teamed with Jayon Brown to stonewall David Johnson for a two-yard loss on a rush off right tackle in the third stanza.
- Against Indianapolis (11/12), started at safety and led the team with 10 tackles. Teamed with Kenny Vaccaro to stuff Jonathan Taylor for no gain on a rush off left guard in the third guarter.
- At Baltimore (11/22), started at safety and totaled seven tackles and a pass defensed. Broke up a pass intended for Mark Andrews in the end zone in the first quarter.
- At Jacksonville (12/13), started at safety and led the team with 11 tackles.
- · Against Detroit (12/20), started at safety and produced 11 tackles, including his first interception of the season, a stop for loss and another pass defensed. Teamed with David Long Jr. to stuff Adrian Peterson for a one-yard loss on a rush off left guard in the first quarter. Broke up a pass intended for T.J. Hockenson late in the first quarter. Intercepted a Chase Daniel pass intended for Danny Amendola late in the fourth quarter.
- At Green Bay (12/27), started at safety and tied for the team lead with nine tackles.
- Against Baltimore (1/10) in the Wild Card game, started at safety and posted five tackles, a pass defensed and a quarterback pressure. Ended a Ravens' drive by breaking up a third-and-five pass intended for Mark Andrews in the first quarter.

2019 (16/16, 3/3): Started all 16 games for the third consecutive season and led the team and tied for fourth in the NFL with five interceptions. Tied for second on the squad with 10 passes defensed. Also posted 91 tackles, including two stops for loss, a quarterback pressure and five special teams tackles. Also caught one pass for 11 yards in 2019. Started all three postseason contests and registered 20 tackles, an interception and a special teams tackle. Led or tied for the team lead in passes defensed four times (at ATL, vs. BUF, at IND, at HOU).

- At Cleveland (9/8), collected seven tackles and an interception. Intercepted a Baker Mayfield pass intended for Odell Beckham Jr. and returned it 28 yards early in the fourth quarter.
- At Atlanta (9/29), registered eight tackles and a team-best two passes defensed. Broke up a pass intended for Austin Hooper late in the third
- Against Buffalo (10/6), notched seven tackles and two passes defensed, including an interception. Set up the Titans' touchdown by intercepting a Josh Allen third-and-five pass in the third quarter. Halted a Bills' drive by knocking down a third-and-six pass intended for Dawson Knox late in the third quarter.
- At Denver (10/13), recorded three tackles and an interception. Notched a special teams tackle on coverage units. Halted a Broncos' drive by intercepting Joe Flacco's deep pass intended for Noah Fant and returning it 25 yards in the third quarter.
- Against L.A. Chargers (10/20), posted eight tackles and a pass defensed. Posted his first career reception on a fake punt. Halted the Chargers' opening drive by breaking up a fourth-and-two pass intended for Hunter Henry. Extended the Titans' opening scoring drive with an 11-yard reception from Brett Kern on the fake punt on fourth-and-eight in the opening stanza.
- Against Jacksonville (11/24), notched a season-high 11 tackles and a special teams tackle on coverage units.
- At Indianapolis (12/1), posted four tackles, an interception and a quarterback pressure. Intercepted a Jacoby Brissett pass and returned it 21 yards to the Colts' 14-yard line setting up a Titans' field goal in the third quarter.
- At Houston (12/29), recorded six tackles and an interception. Intercepted an A.J. McCarron pass intended for Jordan Akins late in the fourth quarter.
- At New England (1/4), posted five tackles. Tied for the team lead with a

- At Baltimore (1/11), recorded 11 tackles and an interception. Intercepted
 a Lamar Jackson pass intended for Mark Andrews and returned it 31
 yards setting up the Titans' opening touchdown in the first quarter. Stuffed
 Andrews for no gain on a short pass in the right flat early in the fourth
 quarter.
- At Kansas City (1/19), registered four tackles.

2018 (16/16): Started all 16 games for the second consecutive season and led the team with four interceptions. Ranked third on the team with 96 tackles and 10 passes defensed. Collected two sacks, four quarterback pressures and six special teams tackles. Also posted a 66-yard touchdown pass on a fake punt. Led the team in tackles once (vs. WAS). Tied for the team lead in passes defensed six times (at MIA, vs. PHI, at DAL, vs. NE, at NYG, vs. WAS). Tied for the team lead in quarterback pressures once (vs. NYJ). Tied for the team lead in sacks once (at NYG). Set a career-high with 16 tackles against Washington (12/22/18).

- Against Houston (9/16), tallied four tackles. Gave the Titans a 7-0 lead with a 66-yard touchdown pass to Dane Cruikshank on a fake punt early in the first quarter. It was the longest touchdown pass by a defensive player in the Super Bowl era. Byard became the first primarily defensive player in franchise history to record a touchdown pass. Posted a special teams stop on coverage units.
- Against Philadelphia (9/30), tied a then career-high with 10 tackles, and added a quarterback pressure and a pass defensed.
- Against Baltimore (10/14), amassed five tackles, an interception and two quarterback pressures. Registered two special teams stops on coverage units. Teamed with Jayon Brown to stop Hayden Hurst for no gain on a jet sweep in the first quarter. Collected his first interception of the season on a Joe Flacco pass that was deflected by Logan Ryan late in the second quarter.
- At Dallas (11/5), posted five tackles with an interception. Stuffed Ezekiel Elliott for a one-yard loss on a rush off right end early in the first quarter.
 Halted a potential Cowboys' scoring drive by intercepting a pass intended for Amari Cooper in the back of the end zone in the first quarter.
- Against New England (11/11), notched five tackles and two passes defensed. Halted a Patriots' drive by knocking down a third-and-four pass intended for Jacob Hollister in the third quarter.
- Against Jacksonville (12/6), amassed three tackles, including a sack and a quarterback pressure. Ended a Jaguars' drive by sacking Cody Kessler for an eight-yard loss on third-and-nine in the first quarter.
- At N.Y. Giants (12/16), posted three tackles, including a sack, an interception and another pass defensed in the Titans' first shutout win since 2000. Collected a special teams tackle on coverage units. Ended the first half by sacking Eli Manning for a 10-yard loss on third-and-10. Halted a potential Giants' scoring drive by intercepting an Eli Manning pass intended for Russell Shepard on third-and-20 in the third quarter. Sealed the shutout by breaking up a fourth-and-goal pass intended for Evan Engram late in the fourth quarter.
- Against Washington (12/22), led the team with a career-best 16 tackles, an interception and another pass defensed. Broke up a deep pass over the middle intended for Michael Floyd in the third quarter. Intercepted a Josh Johnson third-and-three pass intended for Josh Doctson late in the fourth quarter.

2017 (16/16, 2/2): Selected first-team Associated Press All-Pro at safety and named to his first career Pro Bowl. Started all 16 games and tied for the NFL lead with eight interceptions. Ranked second on the team with 18 passes defensed and third on the squad with a career-high 87 tackles. Notched three quarterback pressures, four tackles for loss and two fumble recoveries. Started both postseason contests and led the team with 16 tackles. Named AFC Defensive Player of the Week after tallying eight tackles and two interceptions against Jacksonville (12/31/17). Named AFC Defensive Player of the Week after tying a single-game franchise record with three interceptions at Cleveland (10/22/17). His eight interceptions in 2017 were the most by any franchise player since Oilers cornerback Richard Johnson picked off eight passes in 1990. Collected his first career NFL interception at Houston (10/1/17). Tied a career-high with 10 tackles at Houston (10/1/17). Led or tied for the team lead in passes defensed six times (at JAX, at HOU, at CLE, vs. CIN, at PIT, vs. JAX).

- At Jacksonville (9/17), collected nine tackles and a pass defensed. Combined with Derrick Morgan to stonewall Leonard Fournette for no gain on a rush off left end in the second quarter. Halted a Jaguars' drive by batting down a pass intended for Marcedes Lews on third-and-14 in the third quarter.
- At Houston (10/1), tied a career-high with 10 tackles while posting a team-

best two passes defensed, including his first career interception. Broke up a pass intended for DeAndre Hopkins in the second quarter. Halted a potential Texans' scoring drive by intercepting a Deshaun Watson pass intended for DeAndre Hopkins just before halftime.

- At Miami (10/8), totaled four tackles, including two stops for loss and a fumble recovery. Stuffed Jarvis Landry for no gain on a short pass in the first quarter. Recovered a Jay Ajayi fumble that was forced by Adoree' Jackson and returned it six yards in the second quarter. Stuffed Ajayi for a one-yard loss on a rush off right guard in the final stanza.
- At Cleveland (10/22), named AFC Defensive Player of the Week after posting two tackles, including a stop for loss and a career-high three interceptions. Tied a single-game franchise record with three interceptions and the feat had only happened nine previous times in team annals. Stonewalled Duke Johnson for a three-yard loss on a short pass in the second quarter. Halted a potential Browns' scoring drive by intercepting a DeShone Kizer pass intended for Rashard Higgins late in the second quarter. Intercepted Kizer for a second time by jumping in front of a pass intended for Bryce Treggs early in the third quarter. Collected his third interception of the afternoon by picking off a Cody Kessler pass intended for David Njoku on third-and-13 in the fourth quarter.
- Against Baltimore (11/5), collected six tackles, two interceptions and another pass defensed. With three interceptions at Cleveland and two interceptions against the Ravens, became the first player in franchise history to record five interceptions in a two-game span. Intercepted a Joe Flacco pass intended for Breshad Perriman after Logan Ryan deflected the ball in the first quarter. Hauled in his second interception of the afternoon by picking off a deep pass intended for Benjamin Watson early in the third quarter. Batted down a deep pass intended for Mike Wallace in the end zone late in the fourth quarter.
- At Indianapolis (11/26), registered four tackles and a fumble recovery. Set up the Titans' first touchdown by pouncing on a Marlon Mack fumble on the Colts' four-yard line in the third quarter.
- Against Jacksonville (12/31), named AFC Defensive Player of the Week after tallying eight tackles and two interceptions. Picked off a Blake Bortles pass intended for Allen Hurns on third-and-nine early in the fourth quarter. Sealed the victory by intercepting a Bortles pass intended for James O'Shaughnessy with 10 seconds left in the game.
- At Kansas City (1/6), started at safety and recorded six tackles in his first career postseason game. Stuffed Kareem Hunt for no gain on a short pass in the left flat in the second quarter.
- At New England (1/13), started at safety and finished second on the team with 10 tackles. Teamed with Avery Williamson to stop James White for no gain on a rush up the middle early in the second quarter.

2016 (16/7): Played in all 16 games with seven starts as a rookie and finished fifth on the team with 63 tackles. Ranked second on the squad with 10 special teams tackles. Collected a sack, five tackles for loss, three quarterback pressures and four passes defensed. Led or tied for the team lead in tackles twice in 2016 (at SD, vs. GB). Tied for the team lead in passes defensed twice in 2016 (vs. IND, at SD). Led or tied for the team lead in special teams tackles seven times in 2016 (vs. MIN, at DET, at MIA, vs. JAX, at SD, at CHI, vs. DEN). Appeared in his first career NFL game against Minnesota (9/11/16). Made his first NFL start at safety against Green Bay (11/13/16).

- Against Minnesota (9/11), made his NFL debut as a reserve safety and collected four tackles, including a stop for loss. Notched a special teams tackle on coverage units. Burst through the line and stuffed Adrian Peterson for a five-yard loss on a rush off right tackle at the end of the third quarter.
- Against Jacksonville (10/27), played significant snaps as a reserve at safety and posted five tackles, including two stops for loss. Tied for the team lead with a special teams tackle. Pounced on Chris Ivory for no gain after the running back recovered his own fumble late in the first quarter.
 Stuffed Blake Bortles for a one-yard loss on a rush off left end in the final quarter.
- At San Diego (11/6), saw significant action as a reserve at safety and tied for the team lead with a career-best 10 tackles, including a stop for loss and a pass defensed. Tied for the team lead with a special teams tackle on coverage units. Ended a Chargers' drive by breaking up a third-and-two pass intended for Antonio Gates late in the second quarter. Stuffed Melvin Gordon for a two-yard loss on a rush off left guard late in the second quarter.
- Against Green Bay (11/13), made his first career NFL start at safety and notched a team-leading nine tackles, including a sack. Ended a Packers' drive by registering his first career sack when he dropped Aaron Rodgers for an eight-yard loss on third-and-eight in the opening stanza.

- At Chicago (11/27), started at safety and registered seven tackles. Led the team with two special teams tackles on coverage units. Defended a deep pass intended for Cameron Meredith in the fourth quarter.
- Against Denver (12/11), started at safety and collected five tackles, two quarterback pressures and a pass defensed. Tied for the team lead with a special teams stop.
- Against Houston (1/1), started at safety and registered five tackles, including a stop for loss and a pass defensed. Broke up a pass intended for Alfred Blue in the first quarter. Stuffed Jonathan Grimes for no gain on a rush off left tackle on the final play of the first quarter. Stuffed Alfred Blue for no gain on a third-and-goal rush off right tackle in the fourth quarter.

COLLEGE:

- During a four-year career at Middle Tennessee State, he appeared in 49 games and notched 46 starts at safety. He set school records with 19 career interceptions, 377 interception return yards and four interception returns for touchdowns. He finished sixth in MTSU history with 312 career tackles. In 49 career games, he had a hand in 25 turnovers (19 interceptions, five forced fumbles and one fumble recovery). Had 17 additional career passes defensed and five tackles for loss. He was twice named first-team All-Conference USA.
- As a senior (2015), appeared in 12 games with nine starts as a permanent team captain. Ranked fourth on the team with 66 tackles and led the squad with four interceptions and six additional pass breakups. Ranked second among safeties with 718 snaps played. Named first-team All-Conference USA for the second consecutive season. Against North Texas on Nov. 21, 2015, he set the Middle Tennessee State record with his 18th career interception. He picked off another pass the following week to finish his career with 19 interceptions.
- As a junior (2014), played and started all 12 games and led the team with six interceptions. Ranked fourth on the team with 66 tackles, including three tackles for loss, and added four pass breakups, two forced fumbles and a blocked kick. Ranked seventh nationally and first in Conference USA in interceptions. Played a team-high 980 snaps. Named first-team All-Conference USA.
- As a sophomore (2013), played and started all 13 games. Registered a
 career-best 106 tackles to finish second on the team. Led the team with
 five interceptions. Also finished with an additional five pass breakups, a
 forced fumble and a fumble recovery. Equaled his own school mark with
 two interceptions returned for touchdowns. Led the team with 996 snaps
 played. Voted honorable mention All-Conference USA.
- As a redshirt freshman (2012), started all 12 games and led the team with four interceptions. Tied for third on the team with 74 tackles and added two pass breakups, two forced fumbles and a hurry. Equaled the school record with two interception returns for touchdowns and set the single-season record for interception return yards with 167. Led the entire team with 925 total snaps played and had 80 or more snaps four times. Named FWAA Freshman All-American, second-team All-SBC. Against Troy (11/24), forced three turnovers in win with two interceptions and a forced fumble to go with a pass breakup and six tackles. Second pick went for 77 yards and game-winning score late in fourth quarter. Named the SBC Defensive Player of the Week and the College Performance Awards National Defensive Back of the Week.
- · As a freshman (2011), redshirted.
- Graduated in May 2015 with a degree in liberal studies.

PERSONAL:

- He splits time between Nashville and Lithonia, Ga., with his wife, Clarke, their daughter, Eliana, and their son, Kevin Leon Byard IV.
- Attended M.L. King (Lithonia, Ga.), where as a senior he totaled 94 tackles, two interceptions, two blocked punts, and two fumble recoveries on defense. On offense, he recorded 35 receptions for 723 yards and six touchdowns, as well as 245 rushing yards and two rushing touchdowns. Also returned 12 kickoffs for 350 yards and a touchdown.
- Voted Class AAAAA first-team all-state by the Atlanta Journal Constitution and the Associated Press. Earned all-region honors on offense and defense, while also garnering all-area and all-county accolades.
- · Also lettered in track as a high school athlete.
- Byard has three brothers and three sisters and is the second oldest of the group.
- List of favorites: (TV show) "Martin"; (movie) "Wolf of Wall Street" and "Paid in Full"; (musician or band) Future; (food) Philadelphia cheesesteaks and hot wings; (childhood sports teams) Philadelphia 76ers; (athlete as a child) Allen Iverson; and (guilty pleasure) late-night snacks.
- Follow Byard on Twitter at @KevinByard.
- Follow Byard on Instagram at @kb31_savage.
- Born Kevin Leon Byard Jr. on Aug. 17, 1993 in Philadelphia, Pa.

KEVIN BYARD'S	GAME-BY-GAME
2016 Tennessee Titans	2019 Tennessee Titans
Date Opp W/L P/S Tot Solo Asst Sk - Yds QBP TFL Int - Yds - TD PD FF FR - Yds SpT	Date
Sept 10 Oak L S 9 7 2 0.0 0.0 1 0 0 0 0 0 0 0 0 0 0	Jan 11 @ Bal W S 11 8 3 0.0 0.0 0 0 1 31 0 1 0 0 0 0 Jan 19 @ KC L S 4 3 1 0.0 0.0 0 0 0 0 0 0 0 0 0 0
Sept 17 @ Jax W S 9 8 1 0.0 0.0 0 0 0 0 1 0 0 0	Totals 2-1 3/3 20 15 5 0.0 0.0 0 0 1 31 0 1 0 0 0 1
Sept 24 Sea	2020 Tennessee Titans Date Opp W/L P/S Tot Solo Asst Sk - Yds QBP TFL Int- Yds -TD PD FF FR- Yds SpT
2018 Tennessee Titans	Playoffs
Date Opp W/L P/S Tot Solo Asst Sk - Yds QBP TFL Int-Yds -TD PD FF FR-Yds SpT Sept 9 @ Mia L S 5 4 1 0.0 0.0 0 <td> Jan 10 Bal L S 5 2 3 0.0 0.0 1 0 0 0 1 0 0 0 0 </td>	Jan 10 Bal L S 5 2 3 0.0 0.0 1 0 0 0 1 0 0 0 0
Sept 16 Hou W S 4 3 1 0.0 0.0 0 0 0 0 0 0 0 0 1	101815 0-1 1/1 3 2 3 0.0 0.0 1 0 0 0 1 0 0 0 0
Sept 23	Date Opp W/L P/S Tot Solo Asst Sk - Yds QBP TFL Int - Yds - TD PD FF FR - Yds SpT

					ME	AIIA	BYA	KD.) NL	L 31	AIR	9110	.						
REGULAR SEASON TA					TACKLES								PTIO	NS	FUN				
Year	Team	GP	GS	Tot	Solo	Asst	Sk	Yds	QBP	TFL	No	Yds	Lg	TD	PD	FF	FR	Yds	SpT
2016	Tennessee	16	7	63	42	21	1.0	8.0	3	5	0	0	0	0	4	0	0	0	10
2017	Tennessee	16	16	87	64	23	0.0	0.0	3	4	8	130	33	0	18	0	2	6	0
2018	Tennessee	16	16	96	64	32	2.0	18.0	4	0	4	1	1	0	10	0	0	0	6
2019	Tennessee	16	16	91	57	34	0.0	0.0	1	2	5	79	28	0	10	0	0	0	5
2020	Tennessee	16	16	111	79	32	0.0	0.0	2	1	1	0	0	0	7	1	0	0	0
2021	Tennessee	17	17	88	57	31	1.0	11.0	2	1	5	66	24t	1	13	2	1	30t	0
NFL T	otals	97	88	536	363	173	4.0	37.0	15	13	23	276	33	1	62	3	3	36	21

PLAY			TAC	KLES						INT	ERCE	PTIO	NS						
Year	Team	GP	GS	Tot	Solo	Asst	Sk	Yds	QBP	TFL	No	Yds	Lg	TD	PD	FF	FR	Yds	SpT
2017	Tennessee	2	2	16	14	2	0.0	0.0	0	0	0	0	0	0	0	0	0	0	0
2019	Tennessee	3	3	20	15	5	0.0	0.0	0	0	1	31	31	0	1	0	0	0	1
2020	Tennessee	1	1	5	2	3	0.0	0.0	1	0	0	0	0	0	1	0	0	0	0
2021	Tennessee	1	1	3	3	0	0.0	0.0	0	0	0	0	0	0	0	0	0	0	0
NFL Totals		7	7	44	34	10	0.0	0.0	1	0	1	31	31	0	2	0	0	0	1

Single-Game Highs

Tackles - 16 vs. Washington (12/22/18) Interceptions - 3 at Cleveland (10/22/17)

Sacks - 1 (Four times, last at New England 11/28/21)

Tackles for Loss - 2 (Twice, last at Miami 10/8/17)

Quarterback Pressures - 2 (Twice, last at New England 12/11/16)

Forced Fumble - 1 (Three times, last vs. San Francisco 12/23/21) Fumble Recovery - 1 (Three times, last at Jacksonville 10/10/21)

Passes Defensed - 3 (Four times, last at Indianapolis 10/31/21) Special Teams Tackles - 2 (Three times, last vs. Baltimore 10/14/18)

Playoff Single-Game Highs

Tackles - 11 at Baltimore (1/11/20) Interceptions - 1 at Baltimore (1/11/20)


Passes Defensed - 1 (Twice, last vs. Baltimore 1/10/21) Special Teams Tackles - 1 at New England (1/4/20)

Additional Statistics

Pass Attempts - 1 for 66 yards and a touchdown vs. Houston (9/16/18)

Receptions - 1 for 11 yards vs. L.A. Chargers (10/20/19) Touchdowns - 2 (30-yard fumble return at Jacksonville,

10/10/21; 24-yard interception return at L.A. Rams, 11/7/21)



45 CHANCE CAMPBELL

LINEBACKER • 6'2" • 232 LBS • COLLEGE: MISSISSIPPI

ACQUIRED: 6TH ROUND - 2022 • NFL EXPERIENCE (NFL/TITANS): ROOKIE

HOMETOWN: ELLICOTT CITY, MD.

GAMES PLAYED/GAMES STARTED: 0/0 (PLAYOFFS: 0/0)

PRO: The Titans selected Chance Campbell in the sixth round (219th overall) of the 2022 NFL Draft. The 6-foot-2-inch, 232-pound defender possesses the aggressive instincts required to compete at the NFL level. The Ellicott City, Md., native played one season at Ole Miss (2021) where he started all 13 games and led the team with 109 tackles. He added six sacks, 11 quarterback pressures, 12.5 tackles for loss, two passes defensed, three forced fumbles and led the SEC with three fumble recoveries while with the Rebels. Campbell transferred to Ole Miss from Maryland where he played three seasons (2018-20) and amassed 107 tackles, 1.5 sacks, 10 tackles for loss, one interception, four passes defensed, one forced fumble and one fumble recovery in 25 games.

CAREER HIGHLIGHTS:

 In 2021, Campbell led Mississippi with 109 tackles on the season, led the SEC and ranked third nationally with three fumble recoveries, and ranked second in the SEC with three forced fumbles.

TITANS TIDBITS:

- Prior to transferring to Mississippi, Campbell played three seasons at Maryland and was teammates with fellow 2022 draft pick Chig Okonkwo.
- Participated in Uplifting Athletes and Reps for Rare Diseases at the Combine, raising over \$9,000 on the broad jump (10 feet, 7 inches). It was the most money raised of any participating player.
- During COVID, Campbell tried to learn how to play the guitar, but is "awful at it."
- Despite only being in Mississippi for six months, Campbell said the transfer was "fantastic" for him to get familiarized with uprooting and moving somewhere new. "I lived in Maryland my entire life, so going away to a new town and living off by yourself and being around new people and having to kind of re-establish yourself, those are all things that I'm going to have to do at the next level. I got a pretty good test run at it and I think that set me up pretty well."
- Campbell excelled at lacrosse in high school and initially visited Maryland for lacrosse prior to committing to football. He even entertained being a dual-sport athlete at Maryland.
- His younger brother, Trace, joined Mississippi as a preferred walk-on in 2021.
- He is close friends with former Maryland teammate and current Los Angeles Rams running back Jake Funk.

CAREER TRANSACTIONS:

 The Ellicott City, Md., native was selected by the Titans in the sixth round (219th overall) of the 2022 NFL Draft.

COLLEGE

• In one season at Mississippi (2021), Campbell started all 13 games and led the team with 109 tackles. He added six sacks, 11 quarterback pressures, 12.5 tackles for loss, two passes defensed, three forced fumbles and led the SEC with three fumble recoveries while with the Rebels. Transferred to Mississippi from Maryland where he played three seasons (2018-20) and amassed 107 tackles, 1.5 sacks, 10 tackles for loss, one interception, four passes defensed, one forced fumble and one fumble recovery in 25 games.

AS A SENIOR (2021), started all 13 games in his first season with the Rebels. Led the team with 109 tackles, and also posted six sacks, 11 quarterback pressures, 12.5 tackles for loss, two passes defensed, led the

SEC and ranked third nationally with three fumble recoveries, and ranked second in the SEC with three forced fumbles. Transferred to Mississippi from Maryland.

- At Alabama (10/2), notched 10 tackles, one sack and 1.5 tackles for loss.
- At Mississippi State (11/25), tallied a season-high 12 tackles.

AS A JUNIOR (2020), saw action in five games and made four starts. Led the squad with 43 tackles and added 1.5 sacks, 5.5 tackles for loss and one fumble recovery returned for a touchdown. Earned All-Big Ten honorable mention recognition.

 At Northwestern (10/24), led the team with a career-best 15 tackles and 1.5 tackles for loss.

AS A SOPHOMORE (2019), played in 10 games and made two starts. Amassed 54 tackles, 4.5 tackles for loss, one interception, four passes defensed and one forced fumble.

AS A FRESHMAN (2018), saw action in 11 games and registered 10 tackles.

 Graduated from Maryland in 2021 with a degree in finance and pursued a master's degree in higher education at Mississippi.

PERSONAL:

- Attended Calvery Hall (Md.) High School where he was a consensus three-start recruit.
- Was a first-team All-MIAA A conference selection as a junior.
- Rated the 20th overall player in the state of Maryland by Rivals.
- Also played lacrosse and helped lead his team to a MIAA conference title as a junior.
- Son of Rick and Kati Campbell.
- Has two brothers and one sister.
- Follow Campball on Twitter and Instagram @ccam42.
- Born Chance Dixon Campbell on Oct. 8, 1999 in Ellicott City, Md.

	CHANCE CAMPBELL'S COLLEGE STATISTICS																			
SEASO	ON			TAC	KLES						INT	ERCE	PTIO	NS		FUMBLES				
Year	Team	GP	GS	Tot	Solo	Asst	Sk	Yds	QBP	TFL	No	Yds	Lg	TD	PD	FF	FR	Yds		
2018	Maryland	11	0	10	5	5	0.0	0.0	0	0	0	0	-	0	0	0	0	0		
2019	Maryland	10	2	54	37	17	0.0	0.0	0	4.5	1	0	0	0	4	1	0	0		
2020	Maryland	5	4	43	22	21	1.5	16	0	5.5	0	0	0	0	0	0	1	34t		
2021	Mississippi	13	13	109	48	61	6.0	36	11	12.5	0	0	-	0	2	3	3	0		
Totals		39	19	216	112	104	7.5	52	11	22.5	1	0	0	0	6	4	4	34t		

Single-Game Highs


Tackles - 12 at Mississippi State (11/25/21)

Sacks - 2 vs. Liberty (11/6/21)

Tackle For Loss - 2.5 vs. Liberty (11/6/21)

Passes Defensed - 1 (Twice, last at Mississippi State 11/25/21) Forced Fumbles - 1 (Three times, last at Auburn 10/30/21)

Fumble Recoveries - 1 (Three times, last at Auburn 10/30/21)



23 TRENTON CANNON

RUNNING BACK • 5'11" • 185 LBS • COLLEGE: VIRGINIA STATE ACQUIRED: UNRESTRICTED FREE AGENT (SF) - 2022
NFL EXPERIENCE (NFL/TITANS): 5/1 • HOMETOWN: HAMPTON, VA. GAMES PLAYED/GAMES STARTED: 46/0 (PLAYOFFS: 1/0)

PRO: The Titans signed Trenton Cannon during the 2022 offseason to add depth and special teams experience to the running back corps. The Virginia State product was originally a 2018 sixth-round selection of the N.Y. Jets. The 5-foot-11-inch, 185-pounder is a versatile back that also excels on special teams units. Cannon led the Jets with 16 special teams tackles as a rookie and ranked second on the San Francisco 49ers with 10 special teams stops in 2021. He has also spent time with the Carolina Panthers and Baltimore Ravens during his NFL career.

CAREER HIGHLIGHTS:

- In 2021, Cannon saw action in just 11 games with the 49ers, but finished second on the squad with 10 special teams tackles.
- In 2018, Cannon led the Jets with 16 special teams tackles, becoming the first rookie to lead the Jets in special teams tackles since 2011. He finished tied for second among all NFL running backs in special teams tackles.

TITANS TIDBITS:

• Cannon was selected in the sixth round of the 2018 NFL Draft, becoming the first player from Virginia State drafted in over 20 years.

CAREER TRANSACTIONS:

- The Hampton, Va., native was originally selected by the N.Y. Jets in the sixth round (204th overall) of the 2018 NFL Draft.
- Waived by the Jets on Aug. 3, 2020.
- Claimed off waivers by the Carolina Panthers on Aug. 4, 2020.
- Waived by the Panthers on Sept. 2, 2021.
- Signed by the Baltimore Ravens as a free agent on Sept. 8, 2021.
- Waived by the Ravens on Sept. 14, 2021.
- Claimed off waivers by the San Francisco 49ers on Sept. 15, 2021.
- Signed by the Titans as an unrestricted free agent on March 16, 2022.

SEASON RECAPS:

2021 (1/0 - Baltimore; 11/0, 1/0 - San Francisco): Saw action in the Ravens' regular season opener and rushed twice for five yards, while collecting a special teams tackle. Released by the Ravens and claimed off waivers by the 49ers. Played in 11 games as a reserve with the 49ers and ranked second on the squad with 10 special teams stops. Placed on injured reserve on Dec. 11 and missed the final five regular season contests and the first two playoff games before playing in his first career postseason contest in the NFC Championship Game.

2020 (14/0 - Carolina): Played in 14 games as a reserve primarily on special teams. Registered 10 kickoff returns for an average of 29.8 yards per return and posted six special teams tackles. Collected 28 rushing yards and 16 receiving yards. Was inactive for two contests.

- Against Chicago (10/18), rushed three times for 12 yards and caught two passes for 15 yards.
- Against Tampa Bay (11/15), returned three kickoffs for 151 yards, including a career-long 98-yard return.

2019 (4/0 - N.Y. Jets): Saw action in four games as a reserve and posted five special teams tackles. Returned five kickoffs for 96 yards. Was inactive for three games before being placed on injured reserve on Nov. 1.

2018 (16/0 - N.Y. Jets): Played in all 16 games as a rookie and rushed 38 times for 113 yards, while catching 17 passes for 144 yards. Added a team-leading 16 special teams tackles, the most special teams tackles by a Jets running back since 2000 and the second most tackles among NFL

running backs.

- Against Minnesota (10/21), posted career-highs with four catches and 69 receiving yards with a career-long 35-yard reception.
- At Buffalo (12/9), recorded his first career NFL touchdown on a four-yard run.

COLLEGE:

- Appeared in 32 games over three seasons at Virginia State after transferring from Shephard University following his freshman year. Totaled 4,035 rushing yards and 44 touchdowns during his career at Virginia State, topping the school's record books in both categories. Added 48 receptions for 610 yards and seven touchdowns.
- As a senior (2017), appeared in 11 games, breaking Virginia State's single-season rushing record for the third consecutive season after totaling 1,638 yards and 17 touchdowns while also hauling in 21 receptions for 225 yards and three scores. Also returned kickoffs, averaging 32.8 yards per return.
- Led his team to a CIAA Championship and earned All-CIAA honors for the second time as a senior. Received the Lanier Award, given to the top Division II/Division III player in the state of Virginia.
- As a junior (2016), played in 11 games, earning All-CIAA Honors after totaling 1,214 rushing yards and a career-high 18 rushing touchdowns. Posted 203 receiving yards and two receiving touchdowns.
- As a sophomore (2015), broke Virginia State's record for single-season rushing yards (he would later break the record in 2016 and 2017), posting 1,183 yards and nine touchdowns on the ground and nine catches for 182 yards and two receiving touchdowns.
- As a true freshman (2014), appeared in six games at Shephard University (W.Va.) and recorded 216 rushing yards and two touchdowns rushing and three receptions for 28 yards.
- Majored in criminal justice at Virginia State.

PERSONAL:

- Attended Kecoughtan (Hampton, Va.) High School.
- Follow Cannon on Twitter and Instagram at @cannnon25.
- Born Trenton Cannon on July 23, 1994 in Hampton, Va.

	TRENTON CANNON'S NFL STATISTICS EGULAR SEASON RUSHING RECEIVING														
REGUI	LAR SEASON				RUSI	HING				RECE	IVING				
Year	Team	GP	GS	Att	Yds	Avg	Lg	TD	No	Yds	Avg	Lg	TD		
2018	N.Y. Jets	16	0	38	113	3.0	21	1	17	144	8.5	35	0		
2019	N.Y. Jets	4	0	0	0	-	0	0	0	0	-	0	0		
2020	Carolina	14	0	10	33	3.3	13	0	3	16	5.3	19	0		
2021	BAL/SF	12	0	3	4	1.3	3	0	0	0	-	0	0		
NFL To	otals	46	0	51	150	2.9	21	1	20	160	8.0	35	0		
REGUI	LAR SEASON		Pι	JNT RET	URNS			KIC	KOFF RE	TURNS					
~ -	EGULAR SEASON PUNT RETURNS KICKOFF RETURNS														
Year	Team	No	FC	Yds	Avg	Lg	TD	No	Yds	Avg	Lg	TD			
<u>Year</u> 2018	N.Y. Jets	NO	1	Yas 0	Avg -	Lg 0	0	NO	20	20.0	20	0			
			1 0					1 5							
2018	N.Y. Jets	0	1	0	-	0	0	1	20	20.0	20	0			
2018 2019	N.Y. Jets N.Y. Jets	0	1	0 0	-	0	0	1 5	20 96	20.0 19.2	20 28	0			
2018 2019 2020	N.Y. Jets N.Y. Jets Carolina BAL/SF	0 0 0	1 0 0	0 0 0		0 0 0	0 0 0	1 5 10	20 96 298	20.0 19.2 29.8	20 28 98	0 0 0			
2018 2019 2020 2021	N.Y. Jets N.Y. Jets Carolina BAL/SF	0 0 0 0	1 0 0 0	0 0 0 0	- - -	0 0 0 0	0 0 0	1 5 10 16	20 96 298 328	20.0 19.2 29.8 20.5	20 28 98 68	0 0 0 0		_	
2018 2019 2020 2021	N.Y. Jets N.Y. Jets Carolina BAL/SF	0 0 0 0	1 0 0 0	0 0 0 0	- - -	0 0 0 0	0 0 0	1 5 10 16	20 96 298 328	20.0 19.2 29.8 20.5	20 28 98 68 98	0 0 0 0		_	
2018 2019 2020 2021 NFL To	N.Y. Jets N.Y. Jets Carolina BAL/SF	0 0 0 0	1 0 0 0	0 0 0 0	- - - -	0 0 0 0	0 0 0	1 5 10 16	20 96 298 328	20.0 19.2 29.8 20.5 23.2	20 28 98 68 98	0 0 0 0	TD	_	
2018 2019 2020 2021 NFL To	N.Y. Jets N.Y. Jets Carolina BAL/SF otals	0 0 0 0 0	1 0 0 0 1	0 0 0 0	- - - - - RUSI	0 0 0 0 0	0 0 0 0	1 5 10 16 32	20 96 298 328 742	20.0 19.2 29.8 20.5 23.2	20 28 98 68 98	0 0 0 0	TD 0	_	

Single-Game Highs

Rushes - 7 vs. Houston (12/15/18) Rushing Yards - 30 vs. Buffalo (11/11/18) Long Rush - 21 vs. Buffalo (11/11/18)

Rushing Touchdowns - 1 at Buffalo (12/9/18)

Receptions - 4 vs. Minnesota (10/21/18)

Receiving Yards - 69 vs. Minnesota (10/21/18)

Long Reception - 35 vs. Minnesota (10/21/18)

Kickoff Returns - 3 (Six times, last vs. Indianapolis 10/24/21) Kickoff Return Yards - 151 vs. Tampa Bay (11/15/20) Kickoff Return Long - 98 vs. Tampa Bay (11/15/20)

Additional Career Statistics

Special Teams Tackles - 16 (2018), 5 (2019), 6 (2020), 11 (2021)

Special Teams Fumble Recoveries - 1 (2019)



36 SHYHEIM CARTER

DEFENSIVE BACK • 5'10" • 194 LBS • COLLEGE: ALABAMA ACQUIRED: FREE AGENT - 2022 • NFL EXPERIENCE (NFL/TITANS): 1/

HOMETOWN: KENTWOOD, LA.

GAMES PLAYED/GAMES STARTED: 0/0 (PLAYOFFS: 0/0)

PRO: The Titans signed Shyheim Carter (sha-HEEM) during the 2022 offseason after a brief stint on the team's practice squad during 2021. The 5-foot-10-inch, 194-pounder originally signed with the New York Jets as a rookie free agent following the 2020 NFL Draft, and he spent a portion of the 2020 season on the Atlanta Falcons practice squad. The Kentwood, La., native spent time on the Houston Texans practice squad in 2021 prior to being signed by the Titans. In four seasons at Alabama (2016-19), Carter saw action in 50 games with 23 starts and tallied 101 tackles, three interceptions with two returned for touchdowns, 21 passes defensed and two forced fumbles over his career.

TITANS TIDBITS:

- Prior to being signed by the Houston Texans in 2021, Carter spent the spring working as a graduate assistant at Alabama, his alma mater, under his former head coach, Nick Saban. "I think Shyheim Carter would fit in probably one of the top two or three players on the team from a knowledge standpoint," Saban said prior to Carter's last season at Alabama. "He can answer every question in a meeting about every position...I think that's what creates a lot of diversity for him as a player, to be able to play multiple positions because he's very smart and it means something to him."
- Nicknamed "Christmas" by his grandfather who knew Carter was going to be special when he first saw him. Carter also goes by "Nook," a version of the nickname "Nuck-Nuck" that was given to him by his mother as a baby, and shortened by former Alabama teammate DeVonta Smith.

CAREER TRANSACTIONS:

- The Kentwood, La., native was originally signed by the New York Jets as an undrafted free agent on May 6, 2020.
- · Waived by the Jets on Sept. 5, 2020.
- Signed by the Atlanta Falcons to the team's practice squad on Oct. 20, 2020.
- Waived by the Falcons on Dec. 8, 2020.
- Signed by the Houston Texans as a free agent on May 17, 2021.
- Waived by the Texans on Aug. 31, 2021 and signed to the team's practice squad a day later.
- Waived by the Texans on Oct. 12, 2021.
- Signed by the Titans to the team's practice squad on Dec. 30, 2021.
- · Waived by the Titans on Jan. 4, 2022.
- Signed by the Titans as a free agent on Jan. 25, 2022.

SEASON RECAPS:

2021 (0/0 - Houston; 0/0 - Tennessee): Spent a portion of the season on the practice squads of the Houston Texans and Tennessee Titans.


2020 (0/0 - Atlanta): Spent time on the Atlanta Falcons' practice squad after being waived by the New York Jets during roster cuts.

COLLEGE

- In four seasons at Alabama, Carter appeared in 50 games with 23 starts and tallied 101 tackles, six tackles for loss, three interceptions with two returned for touchdowns, 21 passes defensed and two forced fumbles.
- As a senior (2019), saw action in 13 games and totaled 43 tackles, 2.5 tackles for loss, one interception, eight passes defensed and one forced fumble.
- As a junior (2018), appeared in 14 games and posted a career-best 44 tackles, 3.5 tackles for loss, two pick-sixes, a career-high 12 passes defensed and one forced fumble. One of 11 players nationally with two interception return touchdowns, and one of just two SEC players to record the feat joining Chauncey Gardner-Johnson.
- As a sophomore (2017), played in all 14 games and amassed seven tackles and one pass defensed.
- As a freshman (2016), saw action in nine games and recorded seven tackles.
- · Graduated from Alabama in 2019.

- Attended Kentwood (La.) High School where he played both quarterback and cornerback and was named class 1A Offensive MVP by the Louisiana Sports Writers Association and the Louisiana Football Coaches Association in 2014 and 2015.
- As a senior, recorded 57 tackles and five interceptions, while adding 2,443 passing yards, 1,648 rushing yards and 30 total touchdowns on offense.
- Follow Carter on Twitter and Instagram @Christmas__5.
- Born Shyheim Carter on Dec. 15, 1997 in Kentwood, La.

				SH	ΙΥΗ	EIM	CAI	RTEF	?'S 1	NFL S	STA	TIST	ICS						
REGU	REGULAR SEASON TACKLES INTERCEPTIONS FUMBLES																		
Year																SpT			
2020	Atlanta					Р	ractic	e Squa	ad										
2021	HOU/TEN					Р	ractic	e Squa	ad										
NFL T	otals	0	0	0	0	0	0.0	0.0	0	0	0	0	0	0	0	0	0	0	0



44 TORY CARTER

FULLBACK • 6'0" • 229 LBS • COLLEGE: LOUISIANA STATE

ACQUIRED: FREE AGENT - 2021

NFL EXPERIENCE (NFL/TITANS): 2/2 • HOMETOWN: VALDOSTA, GA.

GAMES PLAYED/GAMES STARTED: 8/2 (PLAYOFFS: 1/0)

PRO: The Titans signed Tory Carter as a rookie free agent following the 2021 NFL Draft. As a rookie, he played in eight games with two starts. The 6-foot, 229-pounder played in 42 games as a tight end/fullback at Louisiana State and helped the Tigers win a national championship in 2019.

CAREER HIGHLIGHTS:

 As a rookie in 2021, Carter recorded two special teams tackles and one fumble recovery on special teams.

TITANS TIDBITS:

- Carter's father, James, played fullback and linebacker at Georgia Southern.
- In July 2022, Carter hosted his first annual youth football camp in his hometown of Leesburg, Ga.
- · One of Carter's hobbies is hunting wild hogs.

CAREER TRANSACTIONS:

- The Valdosta, Ga., native was signed by the Titans as an undrafted free agent on May 14, 2021.
- Waived by the Titans on Aug. 31, 2021 and signed to the team's practice squad a day later.
- Activated from the practice squad to the active roster standard elevation on Sept. 25, 2021.
- Activated from the practice squad to the active roster standard elevation on Oct. 3, 2021.
- Activated from the practice squad to the active roster COVID-19 replacement on Oct. 18, 2021.
- Signed by the Titans to their active roster from the practice squad on Oct. 30, 2021.

SEASON RECAPS:

2021 (8/2, 0/0): Saw action in eight games with two starts at fullback as a rookie. Collected two special teams tackles and a fumble recovery on coverage units. Spent four weeks on the practice squad. Was inactive for one contest. Placed on injured reserve on Dec. 18 and missed the final four regular season games and the playoff contest. Tied for the team lead in special teams tackles once in 2021 (vs. HOU). Made his NFL debut against Indianapolis (9/26/21). Made his first career NFL start against Houston (11/21/21).

- Against Indianapolis (9/26), saw action in his first NFL contest as a reserve on special teams and at fullback.
- At N.Y. Jets (10/3), saw limited action as a reserve at fullback and on special teams.
- Against Buffalo (10/18), played as a reserve on special teams and saw limited action at fullback.
- At Indianapolis (10/31), saw action as a reserve at fullback and on special teams. Posted a special teams tackle on coverage units.
- At L.A. Rams (11/7), was inactive.
- Against New Orleans (11/14), played as a reserve at fullback and on special teams. Set up the Titans' offense with great field position by recovering a Deonte Harris fumble at the Saints' 19-yard line that was forced by Dylan Cole on the opening kickoff of the second half. The Titans scored a touchdown five plays later to increase their lead to 20-6.
- Against Houston (11/21), made his first career NFL start as a fullback.
 Registered a tackle on special teams coverage units.
- At New England (11/28), started at fullback and helped open holes for Titans ball carriers to amass 270 yards on the ground, including two 100yard rushers.

 Against Jacksonville (12/12), saw action as a reserve at fullback before leaving the game in the second quarter with an injury.

COLLEGE

- Appeared in 42 games with six starts at fullback/tight end over four seasons at Louisiana State (2017-20) and caught 16 passes for 157 yards and two touchdowns, while adding two carries for four yards.
- As a senior (2020), saw action in seven games with one start at fullback and caught four passes for 42 yards including a long of 15 yards.
- As a junior (2019), appeared in 11 games and caught two passes for 15 yards while helping the Tigers to a National Championship.
- As a sophomore (2018), played in 12 games with four starts at fullback. Made four catches for 39 yards and one touchdown and added two carries for four yards.
- As a freshman (2017), saw action in 12 games with one start and tallied six catches for 61 yards and a score.
- · Graduated from Louisiana State with a degree in interdisciplinary studies.

- Attended Lee County (Leesburg, Ga.) High School where he earned allarea recognition and was a consensus three-star prospect. Tabbed the No. 1 fullback by Scout and No. 3 by 247Sports.
- Also played defensive end where he recorded 52 tackles and nine sacks as a senior.
- Son of Robin and James Carter.
- Follow Carter on Instagram at @t.money_44 and on Twitter at @tory44carter.
- Born Tory Carter on March 16, 1999 in Valdosta, Ga.

Veterans and Draft Picks Tennessee Titans 2022 Media Guide

									TO	R	Y C	AR'	TE	R'S	GAM	E	-BY	/-G /	AMI	Ξ									
2021 Te	enne	ssee Ti	tans			RUS	SHING				R	ECEIVII	NG		Nov 28	@	NE	L	S	0	0	-	0	0	0	0		0	0
Date		Орр	W/L	P/S	Att	Yds	Avg	Lg	TD	No	Yds	Avg	Lg	TD	Dec 12		Jax	W	р	0	0	-	0	0	0	0	-	0	0
Sept 12		Ari	L	PS											Dec 19	@	Pit	L	IR										
Sept 19	@	Sea	W	PS											Dec 23		SF	W	IR										
Sept 26		Ind	W	р	0	0	-	0	0	0	0	-	0	0	Jan 2		Mia	W	IR										
Oct 3	@	NYJ	L	р	0	0	-	0	0	0	0	-	0	0	Jan 9	@	Hou	W	IR										
Oct 10	@	Jax	W	PS											Totals			12-5	8/2	0	0	-	0	0	0	0	-	0	0
Oct 18		Buf	W	р	0	0	-	0	0	0	0	-	0	0	Playoffs														
Oct 24		KC	W	PS											Jan 22		Cin	L	IR										
Oct 31	@	Ind	W	р	0	0	-	0	0	0	0	-	0	0	Totals			0-1	0/0	0	0	-	0	0	0	0	-	0	0
Nov 7	@	LAR	W	IA																									
Nov 14		NO	W	р	0	0	-	0	0	0	0	-	0	0															
Nov 21		Hou	L	S	0	0	-	0	0	0	0	-	0	0															
															<u>'</u>														

REGU	LAR SEASON			TOF			S NFL	. STATI	STICS		IVING				
Year															
2021															
NFL T	otals	8	2	0	0	-	0	0	0	0	-	0	0		
Additi	onal Statistics			•											

Special Teams Tackles - 2 (2021) Special Teams Fumble Recovery - 1 vs. New Orleans (11/14/21)



47 RODNEY CLEMONS

SAFETY • 6'0" • 205 LBS • COLLEGE: SOUTHERN METHODIST ACQUIRED: FREE AGENT - 2022 • NFL EXPERIENCE (NFL/TITANS): 1/1

HOMETOWN: KATY, TEXAS

GAMES PLAYED/GAMES STARTED: 0/0 (PLAYOFFS: 0/0)

PRO: The Titans signed Rodney Clemons during the 2022 offseason after a brief stint on the team's practice squad during 2021. The 6-foot, 205-pounder originally signed with the Kansas City Chiefs as a rookie free agent following the 2020 NFL Draft and spent the entire season on the team's practice squad. In 2021, Clemons spent Weeks 14-18 on the Titans practice squad. The Katy, Texas, native played collegiately at Southern Methodist and finished his career as the program's all-time leader in total games played (54), with career totals including 275 tackles, seven interceptions, 34 passes defensed and three forced fumbles.

CAREER TRANSACTIONS:

- The Katy, Texas, native was originally signed by the Kansas City Chiefs as an undrafted free agent on April 26, 2020.
- Waived by the Chiefs on Sept. 5, 2020 and signed to the team's practice squad a day later.
- Waived by the Chiefs on Jan. 16, 2021.
- Signed by the Chiefs on Feb. 6, 2021.
- Waived by the Chiefs on Aug. 31, 2021.
- Signed by the Titans to the team's practice squad on Dec. 8, 2021.
- · Waived by the Titans on Jan. 4, 2022.
- · Signed by the Titans as a free agent on Jan. 25, 2022.

SEASON RECAPS:

2021 (0/0 - Tennessee): Spent a portion of the season on the Titans' practice squad.

2020 (0/0 - Kansas City): Spent the entire regular season on the Chiefs' practice squad.


COLLEGE:

- In five seasons at Southern Methodist (2015-19), Clemons finished his career as the program's all-time leader with 54 total games played. He started 50 games and tallied 275 tackles, 11.5 tackles for loss, two sacks, seven interceptions, 34 passes defensed, three forced fumbles, two fumble recoveries and two blocked kicks.
- As a senior (2019), started all 13 games and ranked third on the team with 78 tackles. Registered three tackles for loss, a team-high four interceptions, 13 passes defensed, one forced fumble, one fumble recovery and one blocked kick. Earned All-AAC second-team recognition.

- As a junior (2018), started all 12 games and amassed 72 tackles, 2.5 tackles for loss, one interception, five passes defensed, one forced fumble and blocked one field goal and returned it for a touchdown.
- As a sophomore (2017), started all 13 games and tallied 68 tackles, four tackles for loss, one sack, one interception, 11 passes defensed and one fumble recovery.
- As a redshirt freshman (2016), started all 12 games and finished fourth on the team with 56 tackles. Added two tackles for loss, one sack, one interception, five passes defensed and one forced fumble.
- As a true freshman (2015), saw action in four games before suffering an injury and receiving a medical redshirt. Posted one tackle.
- Graduated from Southern Methodist in 2019.

- Attended Taylor (Texas) High School where he was named first team alldistrict and second team all-state as a senior after recording 115 tackles, five interceptions and six passes defensed.
- Also named first team All-Greater Houston by the Houston Chronicle.
- Lettered in basketball and track.
- Follow Clemons on Instagram @rodneyclemons and on Twitter @rodneyclemons_8.
- Born Rodney Clemons on Dec. 28, 1996 in Katy, Texas.

				R	ODI	NEY (CLE	10M	IS' N	IFL S	STA	TIST	ICS						
REGU	EGULAR SEASON TACKLES INTERCEPTIONS FUMBLES																		
Year																SpT			
2020	Kansas City					F	ractic	e Squ	ad										
2021	Tennessee					F	ractic	e Squa	ad										
NFL T	otals	0	0	0	0	0	0.0	0.0	0	0	0	0	0	0	0	0	0	0	0



53 DYLAN COLE

LINEBACKER • 6'0" • 237 LBS • COLLEGE: MISSOURI STATE

ACQUIRED: FREE AGENT - 2021 • NFL EXPERIENCE (NFL/TITANS): 6/2

HOMETOWN: SPRINGFIELD, MO.

GAMES PLAYED/GAMES STARTED: 46/1 (PLAYOFFS: 2/0)

PRO: The Titans originally signed free agent Dylan Cole to the practice squad on Oct. 13, 2021. The 6-foot, 237-pounder appeared in nine games in his first season with the Titans in 2021 and tied for third on the squad with 10 special teams tackles to go with one forced fumble on coverage units. Prior to arriving in Tennessee, Cole saw action in 37 regular season games with one start for the Houston Texans (2017-20) and recorded 67 tackles, one sack, two interceptions, one touchdown, five tackles for loss and one fumble recovery. Cole originally entered the NFL after signing with the Texans as an undrafted college free agent in 2017.

CAREER HIGHLIGHTS:

- In 2021, Cole tallied a career-best 10 special teams tackles in his first season with the Titans, which also ranked third on the team.
- In 2017, Cole became the first rookie in NFL history to record at least five total tackles, a sack and an interception returned for a touchdown during a single game against Tennessee (10/1/17).

TITANS TIDBITS:

 Cole once ran 21 miles per hour that was clocked by a street speed limit sign.

CAREER TRANSACTIONS:

- The Springfield, Mo., native was originally signed by the Houston Texans as an undrafted college free agent on May 12, 2017.
- Re-signed with the Texans as a restricted free agent on March 18, 2020.
- Signed by the Titans to their practice squad on Oct. 13, 2021.
- Released by the Titans from their practice squad on Oct. 26, 2021.
- Signed by the Titans to their practice squad on Nov. 6, 2021.
- Activated from the practice squad to the active roster standard elevation on Nov. 6, 2021.
- Activated from the practice squad to the active roster standard elevation on Nov. 13, 2021.
- Signed by the Titans to their active roster from the practice squad on Nov. 16, 2021.

SEASON RECAPS:

2021 (9/0, 1/0 - Tennessee): Saw action in nine games and tied for third on the team with 10 special teams tackles to go along with a forced fumble on coverage units. Notched six tackles, a quarterback pressure, a tackle for loss and a pass defensed on defense. Spent two weeks on the practice squad and one week off the roster after being signed by the Titans on Oct. 13. Played as a reserve in the postseason contest. Tied for the team lead in passes defensed once in 2021 (at NE). Led or tied for the team lead in special teams tackles five times in 2021 (vs. HOU, at NE, at PIT, vs. SF, vs. MIA).

- At L.A. Rams (11/7), made his Titans debut as a reserve on special teams.
- Against New Orleans (11/14), collected two special teams tackles and a forced fumble on coverage units. Set up the Titans' offense with great field position by forcing a Deonte Harris fumble that was recovered by Tory Carter at the Saints' 19-yard line on the opening kickoff of the second half. The Titans scored a touchdown five plays later to increase their lead to 20.6
- Against Houston (11/21), saw action as a reserve at linebacker and totaled four tackles, including a stop for loss and a quarterback pressure.
 Registered a special teams tackle on coverage units. Combined with Harold Landry III to stop Rex Burkhead for no gain on a rush off left tackle late in the fourth quarter.
- At New England (11/28), played as a reserve at linebacker and recorded

two tackles with a pass defensed. Tied for the team lead with two special teams stops. Knocked down a pass intended for Jonnu Smith in the third quarter.

- At Pittsburgh (12/19), led the team with two special teams tackles on coverage units.
- Against San Francisco (12/23), led the team with a special teams stop on coverage units.
- Against Miami (1/2), tied for the team lead with a special teams stop on coverage units.

2020 (6/0 - Houston): Appeared in six games and recorded two tackles on defense and four stops on special teams coverage units. Was inactive for the regular season opener. Missed the final nine games after being placed on injured reserve/non football injury (COVID-19) on Nov. 5, 2020.

2019 (11/0 Houston): Played in 11 games before being placed on injured reserve on Nov. 23. Finished the season with eight tackles, a pass defensed and a fumble recovery. Ranked third on the team with eight special teams tackles.

- Against Jacksonville (11/3), tallied two tackles on defense, one special teams tackle and notched his first career fumble recovery on the last play of the game in London.
- At Baltimore (11/17), registered two tackles.

2018 (8/0, 1/0 - Houston): Saw action in eight regular season games and compiled 13 tackles, a tackle for loss and three passes defensed. Placed on injured reserve and missed eight games. Also appeared as a reserve in the postseason contest.

- At New England (9/9), tallied a season-high five tackles and one pass defensed
- Against Jacksonville (12/30), compiled one tackle, one tackle for loss and one pass defensed.
- Against Indianapolis (1/5), made his postseason debut and recorded four tackles.

2017 (12/1 - Houston): Appeared in 12 games with one start and tallied 25 tackles, four tackles for loss, three passes defensed, two interceptions, one touchdown, two quarterback hits and a sack. Registered seven special teams stops. Became the first rookie to record an interception for a touchdown in franchise history.

- Against Jacksonville (9/10), made his NFL debut and recorded one quarterback hit.
- At Cincinnati (9/14), notched his first five career tackles.
- Against Tennessee (10/1), became the first rookie in NFL history to record at least five total tackles, one sack and one interception returned for a touchdown. Intercepted a Matt Cassel pass intended for Delanie Walker and returned it 25 yards for a touchdown in the fourth quarter. He was the only college free agent in the NFL with a pick-six in 2017.
- Against Kansas City (10/8), started his first career game and matched his career high with five tackles.
- Against Cleveland (10/15), registered one tackle for loss and recorded his second interception of the season.

COLLEGE:

• Played four seasons (2013-16) at Missouri State after redshirting the 2012 campaign. He finished his Bears career with 46 starts and recorded 457 tackles (third-most in MSU history), 40.5 tackles for loss, 21 passes defensed, five sacks, five interceptions, three forced fumbles and two fumble recoveries. Posted 22 double-figure tackle games, including 15 in

a row to end his career.

- As a senior (2016), appeared in 11 games and was credited with 142 total tackles, eight tackles for loss, six passes defensed, three forced fumbles and two interceptions. Earned NCAA Division I FCS Consensus All-America honors as one of the nation's top linebackers his senior year.
- As a junior (2015), started all 11 games and tallied 152 tackles, four pass defensed and one fumble recovery. Earned All-MVFC first-team honors and led the club in total tackles in every game.
- As a sophomore (2014), started all 12 games and recorded 92 tackles,
 14.5 tackles for loss, 2.5 sacks, two interceptions, eight pass defensed and one fumble recovery.
- As a freshmen (2013), started all 12 games and collected 71 tackles, six tackles for loss, one interception and three pass defensed.
- Earned a bachelor's degree in sales management from Missouri State.

PERSONAL

 Attended Logan-Rogersville (Mo.) High School and was a Missouri Class 3 consensus all-state running back after compiling 2,002 rushing yards on 225 carries for 33 touchdowns for the state champions in 2011.

- Registered 102 total tackles, seven stops for loss and a pair of interceptions as a senior at linebacker.
- Son of Tacoma Bailey and Traci Cole of Rogersville, Mo.
- Has three siblings: Devon, Daelyn and Danae.
- Follow Cole on Twitter at @dylancole31.
- Born Dylan McKalob Cole on May 19, 1994 in Springfield, Mo.

DYLAN COLE'S	GAME-BY-GAME
2017 Houston Texans	2019 Houston Texans
Date Opp W/L P/S Tot Solo Asst Sk - Yds QBP TFL Int - Yds -TD PD FF FR - Yds SpT	Date Opp W/L P/S Tot Solo Asst Sk - Yds QBP TFL Int - Yds -TD PD FF FR - Yds SpT
Sept. 10 Jax L p 0 0 0 0.0 0.0 1 0 0 0 0 0 0 0 0	Sept. 9 @ No L p 1 0 1 0.0 0.0 0 0 0 0 0 0 0 0 1
Sept. 14 @ Cin W p 5 1 4 0.0 0.0 0	Sept.15 Jax W p 0 0 0 0.0 0.0 0 0 0 0 0 0 0 0 0 1 Sept.22 @ Lac W p 0 0 0 0.0 0.0 0 0 0 0 0 0 0 0 1
Oct. 1 Ten W p 5 3 2 1.0 1.0 1 1 25 1 1 0 0 0 0	Sept. 22 @ Lac VV p
Oct. 8 KC L LB 5 2 3 0.0 0.0 0 1 0 0 0 0 0 0 1	Oct. 6 Atl W p 0 0 0 0.0 0.0 0 0 0 0 0 0 0 0
Oct. 15 Cle W p 2 2 0 0.0 0.0 0 1 1 3 0 1 0 0 0 1	Oct. 13 @ KC W p 1 1 0 0.0 0.0 0 0 0 0 0 0 0 2
Oct. 29 @ Sea L IA	Oct. 20 @ Ind L p 0 0 0 0.0 0.0 0 0 0 0 0 0 0 0 0
Nov. 5 Ind L IA Nov. 12 @ Lar L IA	Oct. 27 Oak W p 0 0 0 0.0 0.0 0 0 0 0 0 1 0 0 0 1 Nov. 3 @ Jax W p 2 2 0 0.0 0.0 0 0 0 0 0 0 0 1 27 1
Nov. 19 Ari W IA	Nov. 17 @ Bal L p 2 2 0 0.0 0.0 0 0 0 0 0 0 0 0 0 0
Nov. 27 @ Bal L p 2 2 0 0.0 0.0 0 0 0 0 0 0 0 0 1	Nov. 21 Ind W p 0 0 0 0.0 0.0 0 0 0 0 0 0 0 0 0
Dec. 3 @ Ten L p 0 0 0 0.0 0.0 0 0 0 0 0 0 0 0 0	Dec. 1 NE W IR
Dec. 10 SF L p 1 1 0 0.0 0.0 0 0 0 0 0 0 0 0 1	Dec. 8 Den L IR
Dec. 17 @ Jax L p 2 2 0 0.0 0.0 0 0 0 0 0 0 0 0 0 1 Dec. 25 Pit L p 5 1 4 0.0 0.0 0 0 0 0 0 1 0 0 0 0	Dec. 15 @ Ten W IR Dec. 21 @ TB W IR
Dec. 31 @ Ind L p 3 1 2 0.0 0.0 0 1 0 0 0 0 0 0 0 0	Dec. 29 Ten L IR
Totals 3-9 12/1 31 15 16 1.0 1.0 2 4 1 25 1 3 0 0 0 7	Totals 7-4 0/11 8 6 2 0.0 0.0 0 0 0 0 1 1 1 27 8
2018 Houston Texans	2020 Houston Texans
Date Opp W/L P/S Tot Solo Asst Sk - Yds QBP TFL Int - Yds -TD PD FF FR - Yds SpT	Date Opp W/L P/S Tot Solo Asst Sk - Yds QBP TFL Int - Yds -TD PD FF FR - Yds SpT
Sept. 9 @ NE L p 5 5 0 0.0 0.0 0 0 0 0 1 0 0 0 0	Sept. 10 @ KC L IA
Sept. 16 @ Ten L p 3 3 0 0.0 0.0 0 0 0 0 0 0 0 0 0	Sept. 20 Bal L p 0 0 0 0.0 0.0 0 0 0 0 0 0 0 0 0
Sept. 23 NYG L p 1 1 0 0.0 0.0 0 0 0 0 0 0 0 0 0 0 Sept. 30 @ Ind W IR	Sept. 27 @ Pit L p 3 0 3 0.0 0.0 0 0 0 0 0 0 0 0 0 1 Oct. 4 Min L p 0 0 0 0.0 0.0 0 0 0 0 0 0 0 0 0 0
Oct 7 Dal W IR	Oct. 11 Jax W p 0 0 0 0.0 0.0 0 0 0 0 0 0 0 0 0
Oct. 14 Buf W IR	Oct. 18 @ Ten L p 2 2 0 0.0 0.0 0 0 0 0 0 0 0 0 2
Oct. 21 @ Jax W IR	Oct. 25 GB L p 1 1 0 0.0 0.0 0 0 0 0 0 0 0 0 1
Oct. 25 Mia W IR	Nov. 8 @ Jax Placed on injured reserve on Nov. 5, 2020
Nov. 4 @ Den W IR Nov. 18 @ Was W IR	Totals 1-5 0/11 6 3 3 0.0 0.0 0 0 0 0 0 0 0 4
Nov. 26 Ten W IR	2021 Tennessee Titans
Dec. 2 Cle W p 1 1 0 0.0 0.0 0 0 0 0 0 0 0 0 0	Date Opp W/L P/S Tot Solo Asst Sk - Yds QBP TFL Int - Yds -TD PD FF FR - Yds SpT
Dec. 9 Ind L p 0 0 0 0.0 0.0 0 0 0 0 0 0 0 0 0	Nov 7 @ LAR W p 0 0 0 0.0 0.0 0 0 0 0 0 0 0 0 0
Dec. 15 @ NYJ W p 2 2 0 0.0 0.0 0 0 0 0 0 0 0 0 0 0 Dec. 23 @ Phi L p 0 0 0 0.0 0.0 0 0 0 0 0 1 0 0 0	Nov 14 NO W p 0 0 0 0.0 0.0 0 0 0 0 0 0 0 0 0 2 Nov 21 Hou L p 4 2 2 0.0 0.0 1 1 0 0 0 0 0 0 0 1
Dec. 23 @ Phi L p 0 0 0 0.0 0.0 0 0 0 0 0 1 0 0 0 0 Dec. 30 Jax W p 1 1 0 0.0 0.0 0 1 0 0 0 1 0 0 0 0	Nov 21 Hou L p 4 2 2 0.0 0.0 1 1 0 0 0 0 0 0 0 1 Nov 28 @ NE L p 2 0 2 0.0 0.0 0 0 0 0 0 1 0 0 0 2
Jan. 5 Ind L p 4 2 2 0.0 0.0 0 0 0 0 0 0 0 0 0	Dec 12 Jax W p 0 0 0 0.0 0.0 0 0 0 0 0 0 0 0 0
Totals 3-6 0/9 17 15 2 0.0 0.0 0 1 0 0 3 0 0 0 0	Dec 19 @ Pit L p 0 0 0 0.0 0.0 0 0 0 0 0 0 0 2
Playoffs	Dec 23 SF W p 0 0 0 0.0 0.0 0 0 0 0 0 0 0 1
Jan 5 Ind L p 4 2 2 0.0 0.0 0 0 0 0 0 0 0 0 0 0 0 0 0 0	Jan 2 Mia W p 0 0 0 0.0 0.0 0 0 0 0 0 0 0 0 0 1 Jan 9 @ Hou W p 0 0 0 0.0 0.0 0 0 0 0 0 0 0 0 1
10tais 0-1 1/0 4 2 2 0.0 0.0 0 0 0 0 0 0 0 0 0	Jan 9 @ Hou W p 0 0 0 0.0 0.0 0 0 0 0 0 0 0 0 0 1 Totals 6-3 9/0 6 2 4 0.0 0.0 1 1 0 0 0 1 0 0 0 10
	Playoffs
	Jan 22 Cin L p 0 0 0 0.0 0.0 0 0 0 0 0 0 0 0 0
	Totals 0-1 1/0 0 0 0 0.0 0.0 0 0 0 0 0 0 0 0 0

					DY	LAN	CO	LE'S	NFL	. ST/	ATIS	TICS	5						
REGU	LAR SEASON	ı		TAC	KLES			INT	ERCE	PTIO	NS		FUN	/BLE	S				
Year	Team	GP	GS	Tot	Solo	Asst	Sk	Yds	QBP	TFL	No	Yds	Lg	TD	PD	FF	FR	Yds	SpT
2017	Houston	12	1	32	16	16	1.0	1.0	2	4	2	28	25	1	3	0	0	0	7
2018	Houston	8	0	13	13	0	0.0	0.0	0	1	0	0	0	0	3	0	0	0	0
2019	Houston	11	0	16	13	3	0.0	0.0	0	0	0	0	0	0	1	0	1	27	8
2020	Houston	6	0	6	3	3	0.0	0.0	0	0	0	0	0	0	0	0	0	0	4
2021	Tennessee	9	0	6	2	4	0.0	0.0	1	1	0	0	0	0	1	0	0	0	10
NFL T	otals	46	1	73	47	26	1.0	1.0	3	6	2	28	25	1	8	0	1	27	29
PLAYO	OFFS			TAC	KLES						INT	ERCE	PTIO	NS		FUN	/IBLE	S	
Year	Team	GP	GS	Tot	Solo	Asst	Sk	Yds	QBP	TFL	No	Yds	Lg	TD	PD	FF	FR	Yds	SpT

0.0

0.0

0.0

Single-Game Highs

Houston

Tennessee

NFL Totals

Tackles - 5 (Three times, last at New England, 9/9/18)

2 0.0

0.0

2 0.0

Sacks - 1 vs. Tennessee (10/1/17)

Interceptions - 1 (Twice, last vs.Cleveland, 10/10/17)


Additional Statistics

Special Teams Forced Fumble - 1 vs. New Orleans (11/14/21)

Playoff Single-Game Highs

Tackles - 4 vs. Indianapolis (1/5/19)

0 0



46 MORGAN COX

LONG SNAPPER • 6'4" • 235 LBS • COLLEGE: TENNESSEE
ACQUIRED: UNRESTRICTED FREE AGENT (BAL) - 2021
NFL EXPERIENCE (NFL/TITANS): 13/2 • HOMETOWN: COLLIERVILLE, TENN
GAMES PLAYED/GAMES STARTED: 182/0 (PLAYOFFS: 11/0)





Pro Bowl: 2015, 2016, 2019, 2020

PRO: The Titans signed unrestricted free agent Morgan Cox during the 2021 offseason to add a veteran presence and experience to the long snapping position. In his first 12 NFL seasons, the 6-foot-4-inch, 235-pounder appeared in 182 regular season games, including all 17 games with the Titans in 2021 and was selected to four Pro Bowls as a member of the Baltimore Ravens. The Collierville, Tenn., native was originally signed as a rookie free agent by the Ravens following the 2010 NFL Draft.

CAREER HIGHLIGHTS:

- Cox, a four-time Pro Bowler, spent his first 11 NFL seasons (2010-20) with the Baltimore Ravens and appeared in 165 games and 10 postseason contests with the club.
- In 2011, Cox earned the team's Ed Block Courage Award after returning from a significant injury suffered in 2010.

TITANS TIDBITS:

- March 7, 2013 was proclaimed "Morgan Cox Day" in his hometown of Collierville. Tenn.
- Cox played an integral part in the Baltimore Ravens' social justice initiatives. In 2018, he participated in the announcement of the HVAC donation from the Players' Social Justice Fund at Lakewood Elementary in Baltimore. In 2017, Cox took part in a police ride along with law enforcement officials in West Baltimore to meet with local youth and discuss topics surrounding social justice.
- Cox's wife, Lauren, is an actress and has appeared in Baltimore filmed TV shows "House of Cards" and "Veep" and on the drama "To-Do."
- Cox served as his high school's newspaper sports editor his final two years at Evangelical Christian High School in Memphis.

CAREER TRANSACTIONS:

- The Collierville, Tenn., native was originally signed by the Baltimore Ravens as a rookie free agent on May 6, 2010.
- Signed by the Titans as an unrestricted free agent on March 19, 2021.

SEASON RECAPS:

2021 (17/0, 1/0 - Tennessee): Saw action in all 17 games at long snapper in his first season with the Titans. Registered a special teams tackle. Played as a reserve in the postseason contest.

- Against Arizona (9/12), made his Titans debut handling snapping duties.
- At Seattle (9/19), served as the team's long snapper and produced the snap for Randy Bullock's game-winning 36-yard field goal in overtime.
- At Indianapolis (10/31), saw action as the team's long snapper and executed the snap for Randy Bullock's game-winning 44-yard field goal in overtime.
- Against New Orleans (11/14), saw action as a reserve at long snapper in his 175th career regular season contest.
- At New England (11/28), saw action at long snapper and collected a special teams tackle on coverage units.
- Against San Francisco (12/23), saw action as the team's long snapper and executed the snap for Randy Bullock's game-winning 44-yard field goal.
- Against Miami (1/2), served as the team's long snapper and executed the snaps for Randy Bullock's two field goals and four extra point makes.
- Against Cincinnati (1/22), played as a reserve at long snapper in his 11th career postseason contest.

2020 (15/0, 2/0 - Baltimore): Earned his fourth career Pro Bowl selection, helped Justin Tucker record his fifth consecutive season with at least 130

points, tying the NFL record of consecutive seasons with 130-plus points. Tucker connected on 26 of 29 field goals (89.7 percent) and was 52 of 53 on extra points (98.1 percent). Also snapped on all 51 of Sam Koch's 51 punts, who produced a 44.5 gross average and 42.5 net average. Koch was the NFL's only punter to place at least 20 punts (22) inside in the 20-yard line and have no more than one touchback.

- At Cleveland (12/14), snapped to holder Sam Koch on Justin Tucker's 55-yard game-winning field goal with two seconds remaining to give Baltimore a 45-42 lead in the victory.
- At Tennessee (1/10), snapped for Justin Tucker who drilled two of three field goals, including a 51-yarder to give Baltimore a 20-13 lead in the fourth quarter.

2019 (16/0, 1/0 - Baltimore): Selected to his third career Pro Bowl. Saw action in all 16 games and helped Justin Tucker record his fourth consecutive season scoring 141 points, connecting on 28 of 29 field goal attempts and 57 of 59 extra points. The Ravens produced the NFL's No. 1 scoring offense (33.2 ppg) and set a franchise record for points (531).

- Against Arizona (9/15), snapped for Justin Tucker to connect on all three field goal attempts, hitting from 33, 28 and 51 yards in the 23-17 win.
- At Pittsburgh (10/6), snapped for Justin Tucker, who kicked a 46-yard field goal in overtime to seal the Ravens' victory in the 26-23 win.
- Against Cincinnati (10/13), snapped for Justin Tucker, who booted a 40-yard field goal to become the fastest kicker in NFL history (118 games) to score 1,000 career points in the 23-17 victory.
- Against San Francisco (12/1), snapped for Justin Tucker, who nailed a 49-yard boot that marked his second game-winning field goal of the season.

2018 (16/0, 1/0 - Baltimore): Played in all 16 games and snapped on 65 punts, 36 extra points and 39 field goal attempts, helping the Ravens once again produce one of the NFL's top kicking units with Sam Koch and Justin Tucker. Also posted a special teams tackle.

- Against Buffalo (9/9), snapped on two made field goals from Justin Tucker and helped Sam Koch register five punts for 257 yards (51.4 gross avg.), including three punts inside the 20, in the 47-3 season-opening win.
- Against Denver (9/23), snapped on each of Justin Tucker's two 52-yard field goals in the 27-14 win. Tucker now has six-career games with multiple 50-plus-yard field goals, the most in NFL history.
- At L.A. Chargers (12/22), snapped on three made field goals, including a season-long-tying 56-yarder from Justin Tucker. Recorded a special teams tackle in the victory.

2017 (16/0 - Baltimore): Appeared in all 16 games. Snapped on punts and kicks, helping Sam Koch place a franchise-record and NFL-best 40 punts inside the 20-yard line and Justin Tucker make 34 of 37 field goals (91.9 percent), tying his franchise record of 141 points.

- At Cincinnati (9/10), snapped on two made field goals from Justin Tucker and helped Sam Koch register six punts for 250 yards (41.3 gross avg), including two punts inside the 20-yard line, in the 20-0 season-opening victory.
- Against Chicago (10/15), handled snapping duties, helping Justin Tucker connect on three field goals and Sam Koch boot seven punts for 386 yards (55.0 avg.).
- At Minnesota (10/22), snapped on three made field goals, including a season-long 57-yarder from Justin Tucker. Added a special teams tackle on coverage.
- At Green Bay (11/19), served as the long snapper and helped Sam Koch place five of seven punts inside the 20, in a shutout victory.

 At Cleveland (12/17), handled snapping duties, helping Sam Koch place four punts inside the 20-yard line, including three punts inside the five-yard line.

2016 (16/0 - Baltimore): Earned his second straight Pro Bowl nod after handling all snapping duties and helping Justin Tucker score a franchise record 141 points by connecting on 37 of 38 field goal attempts (lone miss was a block), including 10 of 10 from 50-plus yards. Helped Tucker earn a second Pro Bowl invitation and become a unanimous first-team All-Pro selection.

- Against Cincinnati (11/27), snapped on four made field goals from Justin Tucker, who became the first kicker in NFL history to make three field goals of 50-plus yards in the first half of a game.
- Against Philadelphia (12/18), appeared in his 100th career game.

2015 (16/0 - Baltimore): Named to his first career Pro Bowl after snapping on 74 punts, 29 extra points and 40 field goal attempts. Helped Sam Koch earn first career Pro Bowl invite with 46.7 gross and 42.9 net averages.

 At Miami (12/6), snapped on two field goals and an extra point from Justin Tucker, who became the fastest kicker in NFL history to reach the 500point milestone (60 games).

2014 (7/0 - Baltimore): Saw action in the first seven games of the season, snapping on 21 punts, extra points and 18 field goal attempts, before being placed on injured reserve on Oct. 20.

• Against Atlanta (10/19), snapped on punts, field goal attempts and extra points before leaving the game with a knee injury in the 29-7 victory.

2013 (16/0 - Baltimore): Played in all 16 games for the third consecutive season and snapped on 91 punts, 41 field goal attempts and 26 extra points. Tied a career high with two special teams stops.

 At Detroit (12/16), snapped on a franchise-record six made field goals, including a franchise record 61-yard game-winner by Justin Tucker, in the 18-16 victory.

2012 (16/0, 4/0 - Baltimore): Saw action in all 16 games at long snapper and tied a career-high with two special teams tackles while snapping on 83 punts, 42 extra points and 33 field goal attempts. Played in all four postseason games, snapping on 16 extra points, 22 punts and four field goal attempts in the Ravens' Super Bowl XLVII title run.

 Against Oakland (11/11), snapped on a franchise-record extra points, punts and field goal attempts, and was a part of the successful fake field goal attempt that Sam Koch ran in for a touchdown in the 55-20 win.

2011 (16/0, 2/0 - Baltimore): Saw action in all 16 games for the first time in his career and snapped on 73 punts, 40 extra point attempts and 39 field goal attempts. Appeared as a reserve in both postseason contests.

 Against Pittsburgh (9/11), snapped on punts, field goal attempts and extra points, including a fake punt Sam Koch ran in for a two-point conversion.

2010 (15/0 - Baltimore): Saw action in 15 games and posted two special teams tackles before being placed on injured reserve on Dec. 29 missing the final regular season game.

- At N.Y. Jets (9/13), snapped on six punts and a field goal attempt in his NFL debut.
- At Cleveland (12/26), snapped on three punts, both extra point attempts and two field goal attempts after significantly injuring his knee in the second quarter.

COLLEGE:

- Played 38 games in three seasons as the primary long snapper at Tennessee
- As a senior (2009), handled deep snapper duties on punts, extra points and field goals, the third consecutive year in which he served that role.
 Often led the charge down field on punts and finished the season with three tackles.
- As a junior (2008), saw action in 12 games. Served as Tennessee's deep snapper for all punts and placements for the second year in a row. Contributed four tackles on special teams, tying for seventh in that category.
- As a sophomore (2007), saw action as the deep snapper in all 14 games and helped placekicker Daniel Lincoln to All-America status and consensus Freshman All-SEC honors.
- In 2006, was a squad member.
- As a true freshman (2005), redshirted.

• Graduated with a degree in accounting from Tennessee.

PERSONAL:

- Attended Evangelical Christian (Memphis, Tenn.) High School, helping guide the Eagles to a state championship appearance as a senior and the semifinal game as a junior.
- As a senior, played center and long snapper earning All-State honorable mention and the Memphis Commercial Appeal Best of Preps Award.
- Began his role as the deep snapper during his junior season of high school
- Played on the defensive and offensive lines as freshman and sophomore.
- Follow Cox on Twitter and Instagram at @morgancox46.
- Born Morgan Cox on April 26, 1986 in Collierville, Tenn.

MORGAN COX'S NFL STATISTICS

REGU	LAR SEASON				
				SpT	
<u>Year</u>	Team	GP	GS	Tackles	
2010	Baltimore	15	0	1	
2011	Baltimore	16	0	0	
2012	Baltimore	16	0	2	
2013	Baltimore	16	0	2	
2014	Baltimore	7	0	0	
2015	Baltimore	16	0	0	
2016	Baltimore	16	0	2	
2017	Baltimore	16	0	1	
2018	Baltimore	16	0	1	
2019	Baltimore	16	0	0	
2020	Baltimore	15	0	2	
2021	Tennessee	17	0	1	
NFL T	otals	182	0	12	

PLAYOFFS

				Opi	
Year	Team	GP	GS	Tackles	
2011	Baltimore	2	0	0	
2012	Baltimore	4	0	0	
2018	Baltimore	1	0	0	
2019	Baltimore	1	0	0	
2020	Baltimore	2	0	0	
2021	Tennessee	1	0	0	
NFL T	otals	11	0	0	

SnT

Additional Statistics

Fumble Recovery - 1 (2013)



ZACH CUNNINGHAM

LINEBACKER • 6'3" • 238 LBS • COLLEGE: VANDERBILT ACQUIRED: WAIVERS (HOU) - 2021 • NFL EXPERIENCE (NFL/TITANS): 6/2

HOMETOWN: PINSON, ALA.

GAMES PLAYED/GAMES STARTED: 76/70 (PLAYOFFS: 4/4)

PRO: The Titans claimed Zach Cunningham off waivers in early December 2021 to provide experience and depth in the linebacker corps. The 6-foot-3-inch, 238-pound defender possesses tremendous instincts and speed for the position and led the NFL in tackles in 2020. The Vanderbilt product entered the NFL as a second-round pick of the Houston Texans and spent his first four and a half seasons with the club. He was coached by Titans head coach Mike Vrabel and Titans defensive coordinator Shane Bowen as a rookie in 2017, and was also coached by Titans inside linebackers coach Bobby King from 2017-20.

CAREER HIGHLIGHTS:

- In 2021, Cunningham saw action in 14 combined games with the Texans and Titans and registered 92 tackles, seven stops for loss, three passes defensed and a forced fumble.
- In 2020, Cunningham led the NFL with 163 total tackles. He tied Ray Lewis (2003) and Darius Leonard (2018) for the 10th-most tackles in a single season since 2000.
- In 2019, Cunningham led the AFC with 137 total tackles, including seven tackles for loss, two sacks, three quarterback hits, two passes defensed and two fumble recoveries.
- In 2017, Cunningham finished tied for second among all NFL rookies with 87 total tackles.

TITANS TIDBITS:

 Cunningham became Vanderbilt's first unanimous All-American with a stellar junior campaign in 2016.

CAREER TRANSACTIONS:

- The Pinson, Ala., native was selected by the Houston Texans in the second round (57th overall) of the 2017 NFL Draft.
- Waived by the Texans on Dec. 8, 2021.
- Claimed by the Titans off waivers from the Texans on Dec. 9, 2021.

SEASON RECAPS:

2021 (10/7 - Houston; 4/4, 1/1 - Tennessee): Claimed off waivers from the Texans on Dec. 9. Started four games at inside linebacker for the Titans and registered 25 tackles, three stops for loss and a special teams stop. Was inactive for one contest with the Titans. Started the postseason contest and led the team with 10 tackles, including a stop for loss. Led or tied for the Titans team lead in tackles four times in 2021 (at PIT, vs. MIA, at HOU, vs. CIN). Played in 10 games with seven starts for the Texans and compiled 67 tackles, including four stops for loss, three passes defensed and a forced fumble. Was inactive for one contest and missed another game on the reserve/COVID-19 list while with the Texans.

- Against Carolina (9/23), registered a team-best 14 tackles for the Texans.
- At Tennessee (11/21), posted 11 tackles, including a stop for loss, a forced fumble and a pass defensed.
- At Pittsburgh (12/19), made his Titans debut as a starter at linebacker and led the team with six tackles. Stuffed Najee Harris for no gain on a rush off right tackle in the second quarter.
- Against Miami (1/2), started at linebacker and tied for the team lead with six tackles. Combined with Harold Landry III to stuff Phillip Lindsay for no gain on a rush up the middle in the first stanza.
- At Houston (1/9), started at linebacker and led the team with nine tackles, including two stops for loss. Posted a special teams stop on coverage units. Teamed with David Long Jr. to drop Rex Burkhead for a one-yard loss on a rush up the middle in the second stanza. Stonewalled David Johnson for a five-yard loss on a short pass in the third quarter.

• Against Cincinnati (1/22), led the team and set a career postseason high with 10 tackles, including a stop for loss. Dropped Joe Mixon for no gain on a rush up the middle in the second quarter. Combined with Kyle Peko to drop Mixon for a one-yard loss on a rush off left guard in the final stanza.

2020 (16/16 - Houston): Started all 16 games and led the NFL with 163 total tackles, while also notching a single-season career high with three sacks.

- Against Baltimore (9/20), recorded a team-high 15 total tackles and logged a sack, a tackle for loss and a quarterback hit. Became the fourth player in franchise history with at least 15 total tackles and a sack in a game.
- Against Minnesota (10/4), tied for the team lead with 10 total tackles, recording consecutive games with at least 10 total tackles for the seventh time in his career.
- Against Jacksonville (10/11), posted 10 total tackles, two tackles for loss, a sack and a quarterback hit. Became just the sixth player in the NFL since 2010 with at least 50 total tackles and two sacks in the first five games of a season.
- At Jacksonville (11/8), tallied seven total tackles, a pass defensed and a sack, which set a single season career high (three).
- Against New England (11/22), tied for the team lead with nine total tackles and a quarterback hit, becoming the fourth player in franchise history with at least 100 total tackles in three consecutive seasons.
- Against Tennessee (1/3), joined J.J. Watt (Week 15 of 2012) as the only players in Texans history with at least 10 total tackles, a tackle for loss and a forced fumble in a single game. Snuffed out the screen pass and stopped Jeff Wilson Jr. for a two-yard loss in the second quarter.

2019 (16/16, 2/2 - Houston): Started in all 16 regular season games and finished the season with 137 total tackles, including seven tackles for loss, two sacks, three quarterback hits, two passes defensed, two fumble recoveries and five special teams tackles. His 137 tackles led the AFC and ranked seventh in the NFL. Was the only player in the NFL in 2019 to record over 100 tackles on defense and at least five tackles on special teams. Started both postseason contests and tallied 16 tackles, including two stops for loss and two passes defensed.

- Against Jacksonville (9/15), led the team with 10 total tackles. Sacked Gardner Minshew II for a loss of eight yards.
- Against Carolina (9/29), led the team with 14 total tackles and added a tackle for loss. His 14 tackles were the most by a Texan since Benardrick McKinney recorded 15 in Week 3 of 2016.
- Against Indianapolis (11/21), led the team with a single-game career-high 16 total tackles, which ties for the fourth-most total tackles recorded in a game in Texans history.
- Against New England (12/1), tied for the team lead with seven tackles and added a half sack and a quarterback hit.
- Against Denver (12/8), led the team with 16 total tackles and added two tackles for loss and a special teams tackle.
- At Tennessee (12/15), led the team with 14 total tackles, including a half sack and a quarterback hit. Registered his fourth game with at least 14 tackles in 2019, which set a single-season franchise record and tied DeMeco Ryans (four) for the most such games in a career in franchise history.
- Against Buffalo (1/4), finished second on the team with nine total tackles, a tackle for loss and a pass defensed in the wild card round win. Became the third player in Texans history to record at least five total tackles, a tackle for loss and a pass defensed in a postseason game, joining Johnathan Joseph (2011) and J.J. Watt (2012).

 At Kansas City (1/12), led the team with seven total tackles and had a . Majored in economics at Vanderbilt. quarterback hit, a tackle for loss and a pass defensed in the divisional

2018 (14/14, 1/1 - Houston): Started 14 games at linebacker and tied for the team lead with a then career-high 105 total tackles. Added five passes defensed, an interception returned for a touchdown, three tackles for loss, two forced fumbles and a fumble recovery. Was inactive for two contests. Started his first career postseason contest and registered seven tackles with a pass defensed.

- At New England (9/9), finished tied for second on the team with seven total tackles and a pass defensed.
- At Indianapolis (9/30), recorded seven total tackles, a stop for loss and two passes defensed. Passed Dunta Robinson (105) for the fourth-most total tackles by a player through his first 20 career games in franchise
- Against Buffalo (10/14), tallied a then career-high 13 total tackles. Ranked fifth in franchise history for the most total tackles (50) through a player's first six games of a season.
- At Jacksonville (10/21), led the team with 10 total tackles and a forced fumble. Became the first Texans player to record three consecutive games with at least 10 total tackles since DeMeco Ryans and Bernard Pollard in 2010 season.
- · Against Cleveland (12/2), notched two total tackles and his first career interception that he returned 38 yards for a touchdown.
- At Philadelphia (12/23), recorded 12 total tackles and a forced fumble. Joined Kiko Alonso and Bobby Wagner as the only players in the NFL to record multiple games with at least 10 total tackles and a forced fumble in
- Against Indianapolis (1/5), posted seven total tackles, a quarterback hit, a pass defensed and a special teams tackle in his postseason debut in the wild card round.

2017 (16/13 - Houston): Saw action in all 16 games with 13 starts as a rookie and finished second on the team with 82 total tackles, to go along with six passes defensed, five tackles for loss, two quarterback hits, 1.5 sacks and a forced fumble. Finished tied for second among all NFL rookies in total tackles and fourth in franchise history among rookies. Became the first player in franchise history to record 80 total tackles and eight special teams tackles in a single season.

- · Against Jacksonville (9/10), recorded four defensive tackles, a pass defensed and a special teams stop in his NFL debut.
- At Cincinnati (9/14), made his first career start at linebacker and recorded four solo stops.
- Against Kansas City (10/8), made nine combined tackles and added his first career forced fumble.
- At Tennessee (12/3), notched four total tackles while producing his first career quarterback hit, first two tackles for loss and first career sack.
- Against San Francisco (12/10), posted nine tackles, including a stop for loss and a sack in consecutive weeks for the first time in his career.
- · Against Pittsburgh (12/25), notched 10 total tackles, while recording a career-high three passes defensed.

COLLEGE:

- Played three seasons (2014-16) at Vanderbilt after redshirting the 2013 campaign. Finished his Commodores career ranked third in program history with 39.5 tackles for loss and notched 295 career tackles.
- Earned coaches first-team All-SEC honors (2015-16) and was named an Associated Press First-Team All-SEC selection (2015-16).
- · As a junior (2016), swept first-team All-America honors from every prestigious outlet, including Associated Press, Football Writers of America (FWAA), Walter Camp Foundation, American Football Coaches Association (AFCA), ESPN, Sports Illustrated, CBS Sports, The Sporting News and USA Today. Became just the third player in Vanderbilt history to earn first-team All-America honors from the Walter Camp Foundation. Finished the regular season leading the SEC with 125 total tackles (9.6 per game), ranking sixth nationally in 2016.
- As a sophomore (2015), played in all 12 games and earned nine starts at inside linebacker and ranked among the league leaders in numerous statistical categories, including tackles for loss, solo tackles, total tackles, forced fumbles and fumble recoveries.
- As a redshirt freshman (2014), compiled 67 total tackles, 1.5 sacks, 6.5 tackles for loss and a forced fumble.
- · As a true freshman (2013), redshirted participating as a scout team linebacker.

- Attended Pinson (Ala.) Valley High School where he was a senior captain and three-year starter at linebacker for the Indians. Amassed 448 total tackles during his three-year varsity career.
- Concluded his prep career by receiving Alabama 5A Lineman of the Year and Birmingham News' Lineman of the Year honors after 2012 campaign.
- As a senior (2012), earned first-team all-state honors after leading PVHS to an 8-4 record and the second round of the 5A playoffs. Contributed 194 total tackles, including 41 tackles for loss and 12 sacks along with four blocked punts during the season.
- Participated in postseason Semper Fidelis All-American Bowl.
- As junior (2011), earned all-state recognition after registering 152 tackles.
- · Son of Fred and Sophie Cunningham. Has four brothers: Frederick, Ethan, Nathan and Zapheth; and two sisters, Gabriel and Danica.
- Enjoys playing the guitar.
- Follow Cunningham on Twitter and Instagram at @ZCunningham_LB.
- Born Zachary Daniel Cunningham on Dec. 12, 1994 in Pinson, Ala.

ZACH CUNNINGHAI	M'S GAME-BY-GAME
2017 Houston Texans	2020 Houston Texans
Date Opp W/L P/S Tot Solo Asst Sk - Yds QBP TFL Int-Yds -TD PD FF FR-Yds SpT Sept 10 Jax L p 4 0 4 0.0 0	Date Opp W/L P/S Tot Solo Asst Sk - Yds QBP TFL Int - Yds -TD PD FF FR - Yds SpT Sent 10 @ KC
Sept 14 @ Cin W S 4 4 0 0.0 0.0 0 0 0 0 0 0 0 0 2	Sept 10 @ KC L S 7 5 2 0.0 0.0 0 0 0 0 0 0 0 0 0 0 Sept 20 Bal L S 15 11 4 1.0 8.0 1 1 0 0 0 0 0 0 0 0
Sept 24 @ NE L S 7 3 4 0.0 0.0 0 0 0 0 0 0 0 0 0 0	Sept 27 @ Pit L S 11 8 3 0.0 0.0 0 0 0 0 0 0 0 0 0
Oct 1 Ten W S 3 2 1 0.0 0.0 0 0 0 0 0 0 0 0 0 0 0 0 0 0 0	Oct 4 Min L S 10 7 3 0.0 0.0 0 0 0 0 0 0 0 0 0 0 0 0 0 0 0
Oct 15 Cle W S 1 1 0 0.0 0.0 0 0 0 0 0 0 0 0 0	Oct 18 @ Ten L S 7 2 5 0.0 0.0 0 0 0 0 0 0 0 0 0
Oct 29 @ Sea L S	Oct 25 GB L S 11 4 7 0.0 0.0 0 0 0 0 0 0 0 0 0 0 0 0 0 0 0
Nov 12 @ LAR L S 1 0 1 0.0 0.0 0 0 0 0 0 1 0 0 0 1	Nov 8 @ Jax W S
Nov 19 Ari W S 4 2 2 0.0 0.0 0 0 0 0 0 0 0 0 1	Nov 22 NE W S 9 7 2 0.0 0.0 1 0 0 0 0 0 0 0 0
Nov 27 @ Bal L p 4 3 1 0.0 0.0 0 0 0 0 0 0 0 0 0 0 0 0 0 0 0	Nov 26 @ Det W S 9 6 3 0.0 0.0 0 0 0 0 0 0 0 0 0 0 0 0 0 0 0
Dec 10 SF L S 9 6 3 0.5 4.5 1 2 0 0 0 0 0 0 0	Dec 13 @ Chi L S 8 4 4 0.0 0.0 0 1 0 0 0 1 0 0 0
Dec 17 @ Jax L S	Dec 20 @ Ind L S 10 9 1 0.0 0.0 0 1 0 0 0 0 0 0 0 0 0 0 0 0 0
Dec 31 @ Ind L S 11 4 7 0.0 0.0 0 1 0 0 0 0 0 0 1	Jan 3 Ten L S 13 8 5 0.0 0.0 0 1 0 0 0 1 0 0 0
Totals 4-12 16/13 82 45 37 1.5 7.5 2 5 0 0 0 6 1 0 0 8	Totals 4-12 16/16 163 105 58 3.0 16.0 4 7 0 0 0 2 1 0 0 1
2018 Houston Texans	2021 Houston Texans
Date Opp W/L P/S Tot Solo Asst Sk - Yds QBP TFL Int-Yds -TD PD FF FR-Yds SpT Sept 9 @ NE L S 7 3 4 0.0 0.0 0 <th>Date Opp W/L P/S Tot Solo Asst Sk - Yds QBP TFL Int - Yds - TD PD FF FR - Yds SpT Sept 12 Jax W S 7 3 4 0.0 0.0 0 0 0 0 1 0 0 0</th>	Date Opp W/L P/S Tot Solo Asst Sk - Yds QBP TFL Int - Yds - TD PD FF FR - Yds SpT Sept 12 Jax W S 7 3 4 0.0 0.0 0 0 0 0 1 0 0 0
Sept 16 @ Ten L S 7 6 1 0.0 0.0 0 0 0 0 0 0 0 0 1	Sept 19 @ Cle L p 7 2 5 0.0 0.0 0 0 0 0 0 0 0 0 0 0
Sept 23 NYG L S 6 5 1 0.0 0.0 0 1 0 0 0 0 0 0 0 Sept 30 @ Ind W S 7 6 1 0.0 0.0 0 1 0 0 0 2 0 0 0 0	Sept 23 Car L S 14 6 8 0.0 0.0 0 0 0 0 0 0 0 0 0
Sept 30 @ Ind W S 7 6 1 0.0 0.0 0 1 0 0 0 2 0 0 0 0 Oct 7 Dal W S 10 7 3 0.0 0.0 1 0 0 0 0 0 0 0 0 0	Oct 3
Oct 14 Buf W S 13 9 4 0.0 0.0 0 0 0 0 0 0 0 0 0 0	Oct 17 @ Ind L p 4 3 1 0.0 0.0 0 0 0 0 0 0 0 0 0
Oct 21 @ Jax W S 10 8 2 0.0 0.0 1 0 0 0 0 1 0 0 0 O O O O O O O O O O	Oct 24 @ Ari L S
Nov 4 @ Den W IA	Nov 7 @ Mia L S 8 2 6 0.0 0.0 1 0 0 0 0 0 0 0
Nov 18 @ Was W IA Nov 26 Ten W S 7 5 2 0.0 0.0 0 1 0 0 0 0 0 0 0	Nov 21 @ Ten W S 11 6 5 0.0 0.0 0 1 0 0 0 1 1 0 0 0
Dec 2 Cle W S 2 1 1 0.0 0.0 0 0 1 38 1 2 0 0 0 0	Nov 28 NYJ L S 8 6 2 0.0 0.0 0 2 0 0 0 0 0 0 0 0 Dec5 Ind L IA
Dec 9 Ind L S 9 7 2 0.0 0.0 0 0 0 0 0 0 0 0 1	Totals 2-10 10/7 67 32 35 0.0 0.0 1 4 0 0 0 3 1 0 0 0
Dec 15 @ NYJ W S	2021 Tennessee Titans
Dec 30 Jax W S 6 5 1 0.0 0.0 0 0 0 0 0 0 1 0 0	Date Opp W/L P/S Tot Solo Asst Sk - Yds QBP TFL Int - Yds -TD PD FF FR - Yds SpT
Totals 11-5 14/14 105 73 32 0.0 0.0 2 5 1 38 1 5 2 1 0 2 Playoffs	Dec 12 Jax W IA Dec 19 @ Pit L S 6 4 2 0.0 0.0 0 0 0 0 0 0 0 0 0
Jan 19 @ KC L S 5 5 0 0.0 0.0 0 0 0 0 1 0 0 0 0	Dec 23 SF W S 4 4 0 0.0 0.0 0 1 0 0 0 0 0 0 0
Totals 2-1 2/2 8 8 0 0.0 0.0 0 0 0 0 1 0 0 0	Jan 2 Mia W S 6 4 2 0.0 0.0 0 0 0 0 0 0 0 0 0 0 Jan 9 @ Hou W S 9 6 3 0.0 0.0 0 2 0 0 0 0 0 0 1
2019 Houston Texans	Totals 4-1 4/4 25 18 7 0.0 0.0 0 3 0 0 0 0 0 0 1
Date Opp W/L P/S Tot Solo Asst Sk - Yds QBP TFL Int-Yds -TD PD FF FR-Yds SpT Sept 9 @ NO L S 5 3 2 0.0 0.0 0 1 0 <th>Playoffs Jan 22 Cin L S 10 8 2 0.0 0.0 0 1 0</th>	Playoffs Jan 22 Cin L S 10 8 2 0.0 0.0 0 1 0
Sept 15 Jax W S 10 9 1 1.0 8.0 1 1 0 0 0 0 0 0 1	Totals 0-1 1/1 10 8 2 0.0 0.0 0 1 0 0 0 0 0 0 0 0
Sept 22 @ LAC W S 4 4 0 0.0 0.0 0 1 0 0 0 0 0 1 0	
Oct 6 Atl W S 6 1 5 0.0 0.0 0 0 0 0 0 0 0 0 0 0	
Oct 13 @ KC W S 5 3 2 0.0 0.0 0 0 0 0 0 0 0 0 0 0 0 0 0 0 0	
Oct 20 @ Ind L S 7 6 1 0.0 0.0 0 0 0 0 0 0 0 0 0 0 0 0 O O O O	
Nov 3 @ Jax W S 7 7 0 0.0 0.0 0 0 0 0 0 0 1 24 1	
Nov 17 @ Bal L S 10 7 3 0.0 0.0 0 0 0 0 0 0 0 0 0 1 Nov 21 Ind W S 16 13 3 0.0 0.0 0 0 0 0 0 0 0 0 0 0	
Dec 1 NE W S 7 3 4 0.5 2.0 1 0 0 0 0 0 0 0 0 0	
Dec 8 Den L S 16 11 5 0.0 0.0 0 2 0 0 0 0 0 0 1	
Dec 15 @ Ten W S 14 10 4 0.5 1.0 1 0 0 0 0 0 0 0 0 0 Dec 21 @ TB W S 6 6 0 0.0 0.0 0 0 0 0 0 0 1 0 0 0 0	
Dec 29 Ten L S 3 0 3 0.0 0.0 0 0 0 0 0 0 0 0 0 0	
Totals 10-6 16/16 137 95 42 2.0 11.0 3 7 0 0 0 2 0 2 24 5 Playoffs	
Jan 6 @ KC W p 3 2 1 0.0 0.0 0 0 0 0 0 0 0 0	
Jan 13 @ NE L p 2 2 0 0.0 0.0 0 0 0 0 0 1 0 0 0 0 0 0 0 0 0	
1-1 20 5 7 1 0.0 0.0 0 0 0 0 1 0 0 0 0	

				ZA	/CH	CUN	NIN	GHA	M'S	NFL	. ST	ATIS	TIC	S					
REGU	LAR SEASOI	N		TAC	KLES						INT	ERCE	PTIO	NS		FUN	/IBLES	S	
Year	Team	TFL	No	Yds	Lg	TD	PD	FF	FR	Yds	SpT								
2017	Houston	16	13	82	45	37	1.5	7.5	2	5	0	0	0	0	6	1	0	0	8
2018	Houston	14	14	105	73	32	0.0	0.0	2	3	1	38	38t	1	5	2	1	0	2
2019	Houston	16	16	137	95	42	2.0	11.0	3	7	0	0	0	0	2	0	2	24	5
2020	Houston	16	16	163	105	58	3.0	16.0	4	7	0	0	0	0	2	1	0	0	1
2021	HST/TEN	14	11	92	50	42	0.0	0.0	1	7	0	0	0	0	3	1	0	0	1
NFL T	otals	76	70	579	368	211	6.5	34.5	12	29	1	38	38t	1	18	5	3	24	17

PLAY	OFFS			TAC	KLES						INT	ERCE	PTIO	NS		FUN	/IBLE	S	
Year	Team	GP	GS	Tot	Solo	Asst	Sk	Yds	QBP	TFL	No	Yds	Lg	TD	PD	FF	FR	Yds	SpT
2018	Houston	1	1	7	5	2	0.0	0.0	1	0	0	0	0	0	1	0	0	0	1
2019	Houston	2	2	16	10	6	0.0	0.0	1	2	0	0	0	0	2	0	0	0	0
2021	Tennessee	1	1	10	8	2	0.0	0.0	0	1	0	0	0	0	0	0	0	0	0
NFL T	otals	4	4	33	23	10	0.0	0.0	2	3	0	0	0	0	3	0	0	0	1

Single-Game Highs

Tackles - 16 (Twice, last vs. Denver 12/8/19)

Sacks - 1 (Five times, last at Jacksonville 11/8/20)

Interceptions - 1 vs. Cleveland (12/2/18)

Passes Defensed - 3 vs. Pittsburgh (12/25/17)

Forced Fumble - 1 (Five times, last at Tennessee 11/21/21)

Fumble Recovery - 1 (Three times, last at Jacksonville 11/3/19)

Special Teams Tackles - 2 at Cincinnati (9/14/17)

Playoff Single-Game Highs

Tackles - 10 vs. Cincinnati (1/22/22)

Tackles For Loss - 1 vs. Cincinnati (1/22/22)

Passes Defensed - 1 (Three times, last at Kansas City 1/12/20)

Special Teams Tackles - 1 vs. Indianapolis (1/5/19)

Additional Statistics

Touchdowns - 1 (38-yard interception return vs. Cleveland, 12/2/18)



64 NATE DAVIS

OFFENSIVE LINEMAN • 6'3" • 316 LBS • COLLEGE: CHARLOTTE ACOUIRED: 3RD ROUND - 2019

NFL EXPERIENCE (NFL/TITANS): 4/4 • HOMETOWN: ASHBURN, VA.

GAMES PLAYED/GAMES STARTED: 43/42 (PLAYOFFS: 5/5)

PRO: The Titans selected Nate Davis in the third round (82nd overall) of the 2019 NFL Draft. The 6-foot-3-inch, 316-pounder brings quick feet and physicality to the trenches of the offensive line. The Ashburn, Va., native started 42 games during his first three NFL seasons with an additional five playoff starts. The Titans finished in the NFL's top five in rushing in each of those three campaigns.

CAREER HIGHLIGHTS:

- In 2020, Davis started all 16 games at right guard as part of an offense that tied for the second-overall ranking in the NFL (396.4 yards per game), finished second in rushing (168.1), and allowed the sixth-fewest sacks (25). Davis helped pave the way for Derrick Henry to produce the NFL's eighth all-time 2,000-yard rushing season (2,027).
- As a rookie in 2019, Davis appeared in 13 games with 12 starts at right guard, assuming starting duties in Week 5. Davis also started all three playoff games.

TITANS TIDBITS:

- Growing up, Davis was 'always a pretty big kid.' He played on the offensive or defensive line during Pop Warner, and estimates that in the fourth grade he weighed around 200 pounds.
- Davis was invited to the 2019 Senior Bowl, which he credits for helping him during the draft process. He went head-to-head with defensive linemen from larger conferences, and as an athlete from a smaller conference, he credits his performance at the Senior Bowl for helping put his name into the conversation ahead of the draft.
- Davis' father purchased him a fishing rod as a child and would take him to the pond near their home in Ashburn, Va., to fish and relax.
- Davis is a car enthusiast who has a knack for identifying the year, make and model of a car. He lists his dream car as a Rolls-Royce.

CAREER TRANSACTIONS:

• The Ashburn, Va., native was selected by the Titans in the third round (82nd overall) of the 2019 NFL Draft.

SEASON RECAPS:

2021 (14/14, 1/1): Started 14 games at right guard and blocked for the NFL's fifth-ranked rushing attack. Was inactive for three contests. Started the postseason contest at right guard.

- At Seattle (9/19), started at right guard and helped open holes for Derrick Henry to rush for 182 yards.
- Against Indianapolis (9/26), started at right guard and blocked for Titans' rushers to gain 180 yards on the ground.
- At Jacksonville (10/10), started at right guard and helped block for Derrick Henry to amass 130 yards on the ground with three rushing touchdowns.
- Against Buffalo (10/18), started at right guard and was a part of an offensive front that did not allow a sack on 29 pass attempts. Helped open holes for Derrick Henry to amass 143 rushing yards and three scores on 23 carries.
- Against Kansas City (10/24), started at right guard and helped block for an offense that registered 369 total yards while only allowing one sack on 28 pass attempts.
- At Indianapolis (10/31), started at right guard and helped the offense amass 340 total yards in the victory. Left the game late in the third quarter with an injury.
- At Pittsburgh (12/19), started at right guard and helped block for Titans' ball carriers to amass 201 rushing yards.
- Against San Francisco (12/23), started at right guard. Helped the Titans

convert a season-high nine third downs on 16 attempts in the game, while scoring on four of its five possessions in the second half.

- Against Miami (1/2), started at right guard and helped open holes for Titans' ball carriers to gain 198 yards on the ground with two rushing scores.
- At Houston (1/9), started at right guard and helped block for an offense that registered 405 total yards while only allowing one sack on 32 pass attempts.
- Against Cincinnati (1/22), started at right guard and helped open holes for Titans' rushers to amass 140 yards on the ground on 27 carries.

2020 (16/16, 1/1): Started all 16 games at right guard and helped Derrick Henry become the eighth player in NFL history to eclipse 2,000 rushing yards in a season. Started the postseason contest at right guard.

- At Denver (9/14), started at right guard and was a part of an offensive front that allowed the Titans to amass 377 total yards. Member of a line that allowed just one sack on 43 pass attempts.
- Against Buffalo (10/13), started at right guard and was a part of an offensive line that blocked for Titans' rushers to gain 139 yards on the ground while not allowing a sack on 28 pass attempts.
- Against Houston (10/18), started at right guard and helped the offense become the first unit in NFL history to have a passer reach 350 yards (364 by Ryan Tannehill) and a rusher reach 200 yards (212 by Derrick Henry) in a game.
- At Cincinnati (11/1), started at right guard and blocked for Titans' rushers to gain 218 yards on 29 carries.
- At Indianapolis (11/29), started at right guard and blocked for Titans' rushers to gain 229 yards on 45 carries. Member of an offensive front that allowed just one sack on 22 pass attempts.
- At Jacksonville (12/13), started at right guard and helped open holes for Titans' rushers to gain 249 yards on the ground, including a 215-yard performace by Derrick Henry.
- Against Detroit (12/20), started at right guard and helped block for Titans' ball carriers to gain 195 yards and score three touchdowns on the ground.
- At Houston (1/3), started at right guard and blocked for Derrick Henry to gain a franchise-record 250 rushing yards in the Titans' division-clinching victory and in the process become the eighth player in NFL history to eclipse 2,000 rushing yards in a season.
- Against Baltimore (1/10), started at right guard.

2019 (13/12, 3/3): Played in 13 games with 12 starts at right guard and helped Derrick Henry lead the NFL with 1,540 rushing yards. Was inactive for the first three regular season contests. Started all three postseason contests at right guard. Appeared in his first career NFL contest at Atlanta (9/29/19). Made his first career NFL start against Buffalo (10/6/19).

- At Atlanta (9/29), made his NFL debut as a reserve at right guard. Was a part of an offensive front that did not allow a sack on 27 pass attempts, while opening holes for Titans' ball carriers to gain 138 yards on the ground.
- Against Buffalo (10/6), started his first career NFL contest at right guard.
- Against Kansas City (11/10), started at right guard and helped open holes for Titans' rushers to gain 225 yards on the ground.
- Against Jacksonville (11/24), started at right guard and blocked for Titans' ball carriers to gain 219 rushing yards.
- At Indianapolis (12/1), started at right guard and helped open holes for Derrick Henry to collect 149 rushing yards on 26 carries.
- At Oakland (12/8), started at right guard and was a part of an offensive front that blocked for Titans' ball carriers to gain 161 yards on the ground, while also not allowing a sack on 27 pass attempts.
- Against Houston (12/15), started at right guard and was a member of an

offensive line that opened holes for Titans' rushers to gain 163 yards on the ground.

- Against New Orleans (12/22), started at right guard and helped the Titans amass 149 rushing yards on 26 carries.
- At Houston (12/29), started at right guard and was a part of an offensive front that blocked for Derrick Henry to amass 211 yards on the ground and become the NFL's leading rusher in 2019.
- At New England (1/4), started at right guard in his first career postseason game and was a member of an offensive front that opened holes for Derrick Henry to collect 182 yards on the ground.
- At Baltimore (1/11), started at right guard and was a part of an offensive line that blocked for Derrick Henry to collect a franchise postseason record 195 rushing yards.

COLLEGE:

- In four seasons at Charlotte (2015-18), Davis appeared in 41 career games with 37 starts. A four-year starter on the offensive line, Davis started at guard from 2015-17 before switching to right tackle for his senior season in 2018.
- As a senior (2018), appeared in eight games with seven starts at tackle.
 Blocked for the league's fifth-best rushing attack which averaged 159.9 yards per game. Helped create lanes for running back Benny LeMay to record a 1,000-yard season. Earned First Team All-C-USA recognition by Phil Steele and Second Team All-C-USA recognition by the league's coaches. Named Charlotte's Best Offensive Player for 2018 by SB Nation.
- As a junior (2017), started all 12 games at right guard. Helped the 49ers rushing offense rank eighth in C-USA, averaging 166.2 yards per game.
 Was part of an offensive line that ranked fifth in sacks allowed with 22.
 Earned Honorable Mention All-C-USA honors.
- As a sophomore (2016), saw action in nine games with eight starts at right guard and helped the 49ers run game rank sixth in C-USA averaging 176.2 yards per game. Earned Honorable Mention All-C-USA honors.
- As a freshman (2015), appeared in all 12 games with 10 starts at right guard.
- Redshirted in 2014.
- Majored in Africana studies and minored in American studies at Charlotte.

PERSONAL

- Attended Stone Bridge (Va.) High School and was a first team all-state and 5A North All-Region First Team lineman. Davis was a four-year letterman in high school.
- Helped lead the Bulldogs to a Liberty District Championship as a senior in 2014.
- In 2013, he was named team MVP, captain, and first team All-Liberty conference en route to helping the Bulldogs win the Virginia AAA Div. 5 Championship.
- Has one older sister, Kimberley.
- · Son of Ken and Natalie Davis.
- Follow Davis on Twitter at @Nate_Davis73.
- Follow Davis on Instagram at @Nate.Davis64.
- List of favorites: (TV show) "Black-ish"; (movie) "The Dark Knight"; (musician) Drake; (food) chicken wings; and (dessert) ice cream.
- Born Nathaniel Matthew Eugene Davis on Sept. 23, 1996 in York, Maine.

NATE DAVIS' NFL STATISTICS

REGU	LAR SEASON			
Year	Team	GP	GS	
2019	Tennessee	13	12	
2020	Tennessee	16	16	
2021	Tennessee	14	14	
NFL T	otals	43	42	

PLAYOFFS

Year	Team	GP	GS	
2019	Tennessee	3	3	
2020	Tennessee	1	1	
2021	Tennessee	1	1	
NEL T	otale	5	5	

Starts Breakdown:

2019 - RG 12 (Playoffs - RG 3); 2020 - RG 16 (Playoffs - RG 1); 2021 - RG 14 (Playoffs - RG 1)

Additional Career Statistics

Misc. Tackles - 3 (2019), 1 (2021)



69 CHRISTIAN DILAURO

TACKLE • 6'6" • 300 LBS • COLLEGE: ILLINOIS

ACQUIRED: FREE AGENT - 2021 • NFL EXPERIENCE (NFL/TITANS): 1/1

HOMETOWN: UNIONTOWN, OHIO

GAMES PLAYED/GAMES STARTED: 1/0 (PLAYOFFS: 0/0)

PRO: The Titans signed tackle Christian DiLauro to the roster during the 2021 offseason to provide depth and competition along the offensive line. In his first season with the Titans in 2021, DiLauro made his NFL debut and appeared in one game as a reserve on special teams. He spent majority of the season on the practice squad. The 6-foot-6-inch, 300-pounder originally signed with the Cleveland Browns as an undrafted free agent following the 2018 NFL Draft and then spent most of his rookie campaign on the San Francisco 49ers' practice squad. In 2019, he spent most of the season with the Pittsburgh Steelers after a stint with the Houston Texans, and he remained with the Steelers through training camp in 2020. The Uniontown, Ohio, native played in 48 games with 38 starts during his career at the University of Illinois.

TITANS TIDBITS:

- His father, Matt, and his uncle, Joe, both played collegiate football at Toledo.
- The Wounded Warrior Project has special meaning to him due to his grandfather being a veteran.
- He lists "How I Met Your Mother" as his favorite TV show.

CAREER TRANSACTIONS:

- The Uniontown, Ohio, native originally signed with the Cleveland Browns as a rookie free agent on May 4, 2018.
- Waived by the Browns on Sept. 1, 2018 and signed to the Browns' practice squad the following day.
- Released by the Browns on Sept. 4, 2018.
- Signed by the San Francisco 49ers to the team's practice squad on Sept. 26. 2018.
- Re-signed by the 49ers on Dec. 31, 2018.
- Waived by the 49ers on 49ers on Aug. 21, 2019.
- Signed by the Houston Texans on Aug. 25, 2019.
- Waived by the Texans on Aug. 31, 2019.
- Signed to the Texans' practice squad on Sept. 25, 2019.
- Released by the Texans on Oct. 1, 2019.
- Signed by the Pittsburgh Steelers to the team's practice squad on Oct. 15, 2019.
- Re-signed by the Steelers on Dec. 30, 2019.
- · Waived by the Steelers on Sept. 5, 2020.
- Signed by the Titans as a free agent on May 26, 2021.
- Waived by the Titans on Aug. 31, 2021 and signed to the team's practice squad a day later.
- Released by the Titans from the practice squad on Sept. 10, 2021 and re-signed to the practice squad three days later.
- Released by the Titans from the practice squad on Sept. 17, 2021 and re-signed to the practice squad three days later.
- Activated from the practice squad to the active roster standard elevation on Dec. 23, 2021.

SEASON RECAPS:

2021 (1/0 - Tennessee): Saw action as a reserve in one contest. Was on and off the Titans' practice squad for the first two weeks of the season before spending the remaining 14 weeks on the practice squad. Made his NFL debut against San Francisco (12/23/21).

 Against San Francisco (12/23), made his NFL debut as a reserve on special teams.

2019 (0/0 - Houston; 0/0 - Pittsburgh): Spent time on the practice squads of the Houston Texans and Pittsburgh Steelers.

2018 (0/0 - San Francisco): Spent the final 13 games of the season on the 49ers' practice squad.

COLLEGE:


- Started 38 of 48 games played at Illinois, seeing action at both the guard and tackle positions. Started 31 straight games from 2014 to 2017.
- Played in all 12 games with seven starts as a senior in 2017.
- Started all 12 games at tackle as a junior in 2016. Named to Athlon Sports preseason All-Big Ten third team.
- Started all 12 games at right tackle as a sophomore in 2015.
- Named to ESPN.com's Big Ten All-Freshman team and named an Academic All-Big Ten honoree in 2014. Saw action in 12 games, including starts at right tackle in the final seven contests.
- Redshirted the 2013 season after enrolling early to participate in 2013 spring practices.
- · Earned his degree in agricultural accounting from Illinois.

PERSONAL:

- Attended Green (Ohio) High School, where he earned first team All-Suburban League honors as a junior and second team as a senior.
 Awarded honorable mention All-Northeast Ohio as a senior. Played tight end and defensive line.
- As a senior, recorded 21 receptions for 198 yards and one touchdown, along with 27 tackles, one interception and two pass breakups.
- As a junior, logged 19 receptions for 290 yards and one score with 37 tackles and two sacks.
- Also was first team All-Suburban League in track and field as a junior in shot put and discus.
- Son of Matt and Shawna DiLauro.
- Enjoys golfing, baseball and playing Fortnite.
- Follow DiLauro on Twitter and Instagram at @cjdilauro67.
- Born Christian Joseph DiLauro on Nov. 11, 1994.

CHRISTIAN DILAURO'S NFL STATISTICS

REGULAR SEASON GP GS Year **Team** PS PS 2018 CLE/SF PS PS 2019 HOU/PIT 2021 Tennessee 0 **NFL Totals**



48 BUD DUPREE

OUTSIDE LINEBACKER • 6'4" • 269 LBS • COLLEGE: KENTUCKY ACQUIRED: UNRESTRICTED FREE AGENT (PIT) - 2021
NFL EXPERIENCE (NFL/TITANS): 8/2 • HOMETOWN: IRWINTON, GA. GAMES PLAYED/GAMES STARTED: 92/72 (PLAYOFFS: 7/6)

PRO: The Titans entered the 2021 NFL free agency period looking to add pass rushing talent and an edge presence from the outside linebacker spot in their 3-4 defensive alignment. The club found just that when they signed veteran Bud Dupree as an unrestricted free agent on March 19, 2021. The 6-foot-4-inch, 269-pounder returned from a season-ending injury with the Pittsburgh Steelers in 2020 to play in 11 games with six starts and totaled 17 tackles, three sacks, 15 quarterback pressures and one forced fumble during his first season in Tennessee. Prior to joining the Titans, Dupree registered 39.5 career sacks and 64 quarterback hits in six seasons (2015-20) with the Steelers. The University of Kentucky product was originally drafted by the Steelers in the first round (22nd overall) of the 2015 NFL Draft.

CAREER HIGHLIGHTS:

- In 2021, Dupree posted a single-game postseason career-best with one sack.
- In 2019, Dupree set a single-season career-high and ranked tied for ninth in the NFL with 11.5 sacks. He also set a single-season career-high and ranked tied for fourth in the NFL with 16 tackles for loss.
- In 2018, Dupree collected 42 tackles, 5.5 sacks, 13 quarterback hits, three passes defensed, a forced fumble and an interception returned for a touchdown
- Dupree finished his Steelers career with 39.5 sacks, which is the 10th most in franchise history.

TITANS TIDBITS:

- During the offseason, Dupree hosts an annual charity weekend in his home state of Georgia with the aim of raising money to alleviate families of financial burdens when a child is facing medical issues. Events include a celebrity basketball game, which has included members of the Harlem Globetrotters, as well as 'Riding for a Cause,' which in one year alone raised \$30,000 for Macon Children's Hostpital and single-mother homes. The weekend began in his home county, Wilkinson County, but as participated grew, Dupree relocated the weekend to Macon, Ga.
- Dupree has a street named after him, Bud Dupree Drive, in his hometown of Toomsboro, Ga.
- Dupree wore uniform No. 2 at the University of Kentucky because: "I'm trying to be No. 1, but I am working like I am No. 2."

CAREER TRANSACTIONS:

- The Irwinton, Ga., native was selected by the Pittsburgh Steelers in the first round (22nd overall) of the 2015 NFL Draft.
- Signed by the Steelers as the franchise tag player on April 23, 2020.
- Signed by the Titans as an unrestricted free agent on March 19, 2021.

SEASON RECAPS:

2021 (11/6, 1/0 - Tennessee): Played in 11 games with six starts at outside linebacker in his first season with the Titans. Ranked fourth on the team with three sacks and fifth on the squad with 15 quarterback pressures. Notched 17 tackles, including two stops for loss, a pass defensed and a forced fumble. Was inactive for two games and did not play in another contest. Placed on injured reserve on Nov. 20 and missed three games before being activated from injured reserve designated to return on Dec. 18. Saw action as a reserve in the postseason contest and registered two tackles, including a sack and two quarterback pressures. Tied for the team lead in sacks twice in 2021 (at PIT, vs. SF). Tied for the team lead in passes defensed once in 2021 (vs. BUF).

Against Arizona (9/12), made his Titans debut as a starter at outside

linebacker. Collected a solo tackle and a quarterback pressure.

- Against Buffalo (10/18), saw significant action as a reserve at outside linebacker and registered two tackles, a quarterback pressure and a pass defensed. Batted back a pass intended for Cole Beasley in the fourth quarter.
- Against Kansas City (10/24), played as a reserve at outside linebacker and collected a sack, a forced fumble and two quarterback pressures.
 Ended the Chiefs' first possession by dropping Patrick Mahomes for a seven-yard sack and forcing a fumble that was recovered by Kansas City on third-and-seven in the first quarter.
- At Indianapolis (10/31), saw significant action as a reserve at outside linebacker and posted two tackles and a quarterback pressure. Pressured Carson Wentz causing him to throw a pick-six to Elijah Molden late in the fourth quarter.
- At L.A. Rams (11/7), played as a reserve at outside linebacker and tallied a quarterback pressure. Ended a Rams' drive by pressuring Matthew Stafford and causing an errant throw on fourth-and-one in the fourth quarter.
- At Pittsburgh (12/19), started at outside linebacker against his former team and notched two tackles, including a sack and two quarterback pressures. Dropped Ben Roethlisberger for a nine-yard sack early in the third quarter.
- Against San Francisco (12/23), started at outside linebacker and tallied four tackles, including a sack and two quarterback pressures. Stonewalled Jeff Wilson Jr. for no gain on a rush off right end in the second stanza. Dropped Jimmy Garoppolo for a nine-yard sack early in the fourth quarter.
- At Houston (1/9), started at outside linebacker and compiled three tackles and two quarterback pressures. Combined with Larrell Murchison to stop David Johnson for no gain on a rush off left guard in the first quarter.
- Against Cincinnati (1/22), saw significant action as a reserve at outside linebacker and posted two tackles, including a sack and two quarterback pressures. Ended a Bengals' drive by dropping Joe Burrow for a 16-yard sack on third-and-three in the fourth quarter.

2020 (11/11, 0/0 - Pittsburgh): Started 11 games before an injury ended his season. Posted 31 tackles and ranked second on the team in forced fumbles (two), third in sacks (eight), fourth in tackles for loss (eight) and fourth in quarterback hits (15). Placed on injured reserve on Dec. 3.

- At N.Y. Giants (9/14), finished the game with four tackles, two tackles for loss, a quarterback hit and a pass defensed. Deflected a pass from Daniel Jones that was picked off in the end zone by Cameron Heyward.
- Against Denver (9/20), registered two tackles, three quarterback hits and strip-sacked Drew Lock in the first quarter, which resulted in a Steelers' takeaway and led to a touchdown for Pittsburgh on the ensuing drive.
- Against Houston (9/27), recorded two tackles, 1.5 sacks and two quarterback hits. Collected his fourth multi-sack game of his career.
- Against Philadelphia (10/11), registered two tackles, two quarterback hits and split a sack of Carson Wentz with Stephon Tuitt.
- Against Cleveland (10/18), registered the fifth multi-sack game of his career, taking down Baker Mayfield twice. Surpassed Kevin Greene and Lawrence Timmons to take over 10th-place on the Steelers' all-time sacks list.
- At Baltimore (11/1), registered four solo tackles and strip-sacked Lamar Jackson in the first quarter at the Steelers' 13-yard line.
- Against Cincinnati (11/15), notched three tackles, two quarterback hits, a tackle for loss and a sack. Sacked Joe Burrow for a seven-yard loss in the fourth quarter on third down.
- At Jacksonville (11/22), posted three tackles, two quarterback hits, a tackle for loss and a nine-yard sack of Jake Luton.

 Against Baltimore (12/2), recorded five solo tackles and two tackles for losss. Left the game in the fourth quarter with an injury and did not return.

2019 (16/16 - Pittsburgh): Started all 16 games for the first time in his career and recorded career-highs in tackles (68), solo tackles (49), sacks (11.5 - marking his first career double-digit sack season), quarterback hits (17), tackles for loss (16), passes defensed (three - tied in 2018), forced fumbles (four) and fumble recoveries (two). Ranked either first or second on the team in sacks (second), tackles for loss (first) and forced fumbles (second). His 11.5 sacks ranked ninth in the NFL in 2019. His 16 tackles for loss ranked fourth in the NFL in 2019. T.J. Watt (14.5) and Dupree (11.5) were one of three duos in the NFL with at least 11.5 sacks apiece in 2019. Watt and Dupree along with Aaron Donald and Dante Fowler were the only two sets of teammates in the NFL with at least 11.5 sacks, 16 quarterback hits and 14 tackles for loss apiece in 2019. Watt and Dupree became the sixth Steelers tandem in franchise history with 10 or more sacks in a single season and first since James Harrison (10.5) and LaMarr Woodley (10.0) in 2010.

- At New England (9/8), registered a seven-yard sack of Tom Brady in the third quarter and registered four solo tackles, including two tackles for loss.
- Against Cincinnati (9/30), posted six tackles and recorded a strip-sack of Andy Dalton that was recovered by T.J. Watt in the second quarter.
- Against Baltimore (10/6), produced five tackles and recorded a sack for the second week in a row, taking down Lamar Jackson in overtime to set up third-and-long for the Ravens.
- Against Miami (10/28), tallied five tackles and sacked Ryan Fitzpatrick in the second quarter.
- Against Indianapolis (11/3), recorded three solo tackles, three quarterback hits, two sacks, two tackles for loss, a forced fumble and a fumble recovery.
 Became the fourth player in the NFL this season to have at least two sacks, a forced fumble, a fumble recovery and three quarterback hits in the same game (joining Chandler Jones, Arizona; Nick Bosa, San Francisco; and teammate T.J. Watt). Recorded the second multiple sack game of his career (had 2.5 sacks at Buffalo on Dec. 11, 2016).
- At Cleveland (11/14), recorded four tackles, including two tackles for loss.
- At Cincinnati (11/24), posted two solo tackles, a tackle for loss and stripsacked Ryan Finley, recovering his own forced fumble, within three minutes of the end of the game to seal the Steelers' win.
- Against Cleveland (12/1), registered six tackles, 1.5 sacks, two quarterback hits, a pass defensed and a forced fumble.
- At Arizona (12/8), posted five tackles, three tackles for loss and a fouryard sack of Kyler Murray.
- At N.Y. Jets (12/22), tallied seven tackles, with two tackles for loss and added a one-yard sack of Sam Darnold, registering the first double-digit sack season of his NFL career.
- At Baltimore (12/29), registered four solo tackles with a tackle for loss, two quarterback hits and a sack of Robert Griffin III.
- **2018 (16/15 Pittsburgh):** Played in all 16 games with 15 starts and recorded a then career-high 42 tackles. Added 5.5 sacks, 13 quarterback hits, three passes defensed, a forced fumble and an interception, which he returned for a touchdown.
- At Cleveland (9/9), registered a sack and forced fumble on Tyrod Taylor on the final play of the first half.
- At Tampa Bay (9/24), picked off Ryan Fitzpatrick in the second quarter and returned the first interception of his NFL career 10 yards for a touchdown. Added a four-yard sack in the third quarter.
- Against Baltimore (9/30), sacked Joe Flacco in the second quarter for a six-yard loss.
- At Baltimore (11/4), split a sack with Vince Williams of Joe Flacco in the third quarter.
- Against Carolina (11/8), brought down Cam Newton for an 11-yard sack in the third quarter.
- At Oakland (12/9), recorded five tackles and brought down Derek Carr for a seven-yard sack, the 20th of his NFL career.
- 2017 (15/15, 1/1 Pittsburgh): Started 15 games at outside linebacker and recorded 40 tackles and a then career-high six sacks. Added seven quarterback hits, a pass defensed and a fumble recovery. Was inactive for the regular season opener. Started the postseason contest and tallied four tackles.
- Against Minnesota (9/17), made his season debut and recorded a sack of Case Keenum for a loss of 11 yards.
- Against Cincinnati (10/22), posted his third sack of the season, bringing down Andy Dalton for a loss of 13 yards in the fourth quarter.

- At Indianapolis (11/12), totaled four tackles, a 13-yard sack of Jacoby Brissett and three tackles for loss.
- At Cincinnati (12/4), established a single-season career high with his fifth sack, bringing down Andy Dalton in the fourth quarter.
- At Houston (12/25), made six tackles and recovered a fumble forced by Cameron Heyward in the second quarter, the first defensive fumble recovery of his NFL career.

2016 (7/4, 3/3 - Pittsburgh): Saw action in seven games with four starts and posted 24 tackles, 4.5 sacks, six quarterback hits, a forced fumble and a pass defensed. Was activated from the team's reserve/injured; designated for return list on Nov. 19. Led all AFC linebackers with 4.5 sacks in December/January. Started all three postseason contests and recorded 15 tackles, a half sack and a pass defensed.

- At Buffalo (12/11), made his first start of the season and recorded his first career multi-sack game (2.5), taking down Tyrod Taylor.
- Against Baltimore (12/25), collected four tackles, including a six-yard sack of Joe Flacco.
- Against Cleveland (1/1), recorded a sack and forced fumble on Robert Griffin III.
- Against Miami (1/8), split a sack with James Harrison in the AFC Wild Card game.

2015 (16/5, 2/2 - Pittsburgh): Played in all 16 games with five starts as a rookie and registered 26 tackles, four sacks, six quarterback hits and a pass defensed. His four sacks tied for fifth among NFL rookies. Became the first rookie since 2013 to record at least one sack in each of his first two NFL games. Started both postseason contests and collected six tackles. Earned the Joe Greene Great Performance Award given annually to the Steelers' top rookie. Named to Gil Brandt's 2015 NFL All-Rookie Team and was selected to the PFWA's All-AFC Team.

- At New England (9/10), made his NFL debut, recording his first career sack on Tom Brady in the first quarter.
- Against San Francisco (9/20), recorded his second sack of the season becoming the first Steelers rookie to have sacks in back-to-back games since 2007 (LaMarr Woodley).
- At San Diego (10/12), collected two tackles and sacked Philip Rivers for a four-vard loss.
- Against Cincinnati (11/1), brought down Andy Dalton for a sack, tying LaMarr Woodley for the third-most sacks by a Steelers rookie since sacks became an official statistic in 1982.
- At Seattle (11/29), made his first career NFL start at outside linebacker and posted a tackle.

COLLEGE:

- Played in 47 games with 38 starts at Kentucky (2011-14) and finished with 247 tackles, 23.5 sacks, 38.0 tackles for loss and four forced fumbles.
- Ranked second in Wildcat history at the time he left school with 23.5 career sacks.
- Earned All-SEC honorable mention each of his final three seasons (2012-14), playing both defensive end and linebacker throughout his Kentucky career. Finished in the top-10 in the SEC in quarterback sacks three straight years (2012-14).
- As a senior (2014), was voted team captain and started all 12 games. Notched 74 tackles, 12.5 tackles for loss, eight sacks and his first career interception which he returned for a game-winning touchdown.
- As a junior (2013), started all 11 games he played and finished second on the team with 61 tackles, adding a team-best 9.5 tackles for loss and seven sacks. Also forced two fumbles, had three quarterback hurries and a pass breakup. Had a tackle for loss or a sack in eight of the 11 games and finished the season sixth in the SEC in sacks.
- As a sophomore (2012), started all 12 games and totaled 91 tackles, which ranked 10th in the SEC. Posted 12.5 tackles for loss and 6.5 quarterback sacks, ranking seventh in the league in both categories.
- As a freshman (2011), played in all 12 games, starting the last three and recorded 21 tackles, 14 of which came in his three starting assignments. Collected 2.5 quarterback sacks, two pass breakups and a fumble recovery.
- Graduated with a degree in community and leadership development from Kentucky in 2015.

- Attended Wilkinson County (Irwinton, Ga.) High School and was a fouryear starter at tight end and three-year starter at defensive end.
- As a senior, was named first team All-State as chosen by the Georgia

Sports Writers Association and the Atlanta Journal-Constitution. Totaled • Is a member of the Future Business Leaders of America. more than 1,000 receiving yards with 10 touchdowns, to go along with 62 tackles and 10.0 quarterback sacks.

- His team went 11-3 his senior year and 10-4 as a sophomore, advancing to the Class-A state semifinals each season.
- Was also a basketball standout in high school, helping lead Wilkinson County to the Class-A state championship his senior year.
- Follow Dupree on Twitter and Instagram at @Bud_Dupree.
- Born Alvin "Bud" Dupree, Jr. on Feb. 12, 1993 in Macon, Ga.

										:	3U	D	DĮ	JP	R	3 3	'S	GAI	ΛE-I	ВΥ	-G	A۱	1E												
2015 Pittsbu	urgh St	eelers																Oct 28	Cle	W	S	4	1	3	0.0	0.0	2	0	0	0	0	0 0	0	0	0
Date Op					olo As			- Yds	QBP		Int - Y						-	Nov 4	@ Bal	W	S	1	0	1	0.5	3.5	1	0	0	0	0	0 0	0	0	0
	NE	L	•	2	2	0	1.0	0.0	1	0	0	0	0 0	0	0	0	0	Nov 8	Car	W	S	2	2	0	1.0	11.0	1	2	0	0	0	0 0	0	0	0
Sept 20 SF		W	-	4	3	1	1.0	3.0	1	1	0	0	0 0	0	0	0	0	Nov 18	@ Jax	W	S	3	3	0	0.0	0.0	0	1	0	0	0	0 0	0	0	0
Sept 27 @ Oct 1 Ba	StL	W p	-	2	0 2	2	0.0	0.0	0	0	0	0	0 0	0	0	0	0	Nov 25	@ Den	L	S S	0	0	0	0.0	0.0	0	0	0	0	U	0 0	0	0	0
	SD	W		2	2	0	1.0	4.0	1	1	0	n	0 0	0	0	0	0	Dec 2 Dec 9	LAC @ Oak	L	S	4	3 2	2	0.0 1.0	0.0 7.0	0	0	0	0	0	0 0	0	0	0
Oct 18 Ari		W	-	1	0	1	0.0	0.0	0	0	0	0	0 0	0	0	0	0	Dec 3	NE	W	S	0	0	0	0.0	0.0	0	0	0	0	0	0 0	0	0	0
	KC	L	•	1	1	0	0.0	0.0	0	1	0	0	0 1	0	0	0	0	Dec 10	@ NO	L	р	2	2	0	0.0	0.0	1	0	0	0	0	0 0	0	0	0
Nov 1 Cir	in	L)	1	1	0	1.0	0.0	1	0	0	0	0 0	0	0	0	0	Dec 30	Cin	W	Ś	3	3	0	0.0	0.0	1	0	0	0	0	0 0	0	0	0
Nov 8 Oa	ak	W)	0	0	0	0.0	0.0	0	0	0	0	0 0	0	0	0	0	Totals		9-6-1	16/15	42	30	12	5.5	39.5	13	8	1	10	1	3 1	0	0	0
Nov 15 Cle		W	-	3	2	1	0.0	0.0	1	0	0	0	0 0	0	0	0	0	1																	
	Sea	L S		1	1	0	0.0	0.0	0	1	0	0	0 0	0	0	0	0		tsburgh																
Dec 6 Inc		W S		1	1 0	0	0.0	0.0	0	0	0	0	0 0	0	0	0	0	Date	Opp		P/S	Tot S	iolo As			- Yds	QBP	TFL	Int - \			D FF	FR-	Yds S	_
Dec 13 @ Dec 20 De		W I		1	0	1	0.0	0.0	0	0	0	0	0 0	0	0	0	0	Sept 8	@ NE	L	S S	4	2	0	1.0	7.0 0.0	1 2	2	0	0	0	0 0	0	0	0
	Bal	L	-	1	0	1	0.0	0.0	0	0	0	0	0 0	0	0	0	0	Sept 15 Sept 22	Sea @ SF	L	S	3	3	0	0.0	0.0	1	1	0	0	0	1 0	0	0	0
		w s		2	2	0	0.0	0.0	0	0	0	0	0 0	0	0	0	0	Sept 30	Cin	W	S	6	5	1	1.0	11.0	1	0	0	0	0	0 1	0	0	0
Totals		10-6 10			17	9	4.0	7.0	6	4	0	0	0 1	0	0	0	0	Oct 6	Bal	Ľ.	S	5	4	1	1.0	4.0	1	1	0	0	0	1 0	0	0	0
Playoffs																		Oct 13	@ LAC	W	S	2	1	1	0.0	0.0	0	1	0	0	0	0 0	0	0	0
		W S		3	2	1	0.0	0.0	0	1	0	0	0 0		0	0	0	Oct 28	Mia	W	S	5	3	2	1.0	0.0	1	1	0	0	0	0 0	0	0	0
		L S		3	2	1	0.0	0.0	0	1	0	0	0 0		0	0	0	Nov 3	Ind	W	S	3	3	0	2.0	15.0	3	2	0	0	0	0 1	1	0	0
Totals		1-1 2	2/2	6	4	2	0.0	0.0	0	2	0	0	0 0	0	0	0	0	Nov 10	LAR	W	S	4	3	1	0.0	0.0	0	0	0	0	0	0 0	0	0	0
2046 P!#-!	und C	l																Nov 14	@ Cle	L	S	6	4	2	0.0	0.0	0	2	0	0	0	0 0	0	0	0
2016 Pittsbu Date On	-	eelers W/L F)/9 7	Tot C	olo As	ee+	Ç۲	_ Vde	QBP	TEI	Int - V	de -T	חם ח.	FC	ED - Y	A4c c	nΤ	Nov 24	@ Cin	W	S	2	2	0	1.0	8.0	1	0	0	0	0	0 1	1	0	0
Date Op	ΗH	*¥/∟ ľ							ignated					гГ	LK.	rus 3	μı	Dec 1 Dec 8	Cle ⊚ ∆ri	W	S S	6 5	4	2	1.5	7.0	2	0	0	0	0	1 1	0	0	0
Nov 20 @	Cle	W		0	0	0	0.0	0.0	ngnateu 0	0	0	0	0 0	0	0	0	0	Dec 8 Dec 15	@ Ari Buf	L VV	S	3	1	2	1.0	4.0 0.0	0	0	U	0	0	0 0	Ŋ	0	0
	Ind	W		2	2	0	0.0	0.0	1	0	0	0	0 0	0	0	0	0	Dec 22	@ NYJ	_	S	6	2	4	1.0	1.0	1	2	0	0	0	0 0	0	0	0
	YG	W)	2	2	0	0.0	0.0	0	0	0	0	0 0	0	0	0	0	Dec 29	@ Bal	Ĺ	S	4	4	0	1.0	0.0	2	1	0	0	0	0 0	0	0	0
Dec 11 @	Buf	W S	3	6	5	1	2.5	11.0	3	3	0	0	0 0	0	0	0	0	Totals	0 24	8-8		68	49	_	11.5	57.0	17	16	0	0	0	3 4	2	0	0
	Cin	W 5		3	2	1	0.0	0.0	0	1	0	0	0 0	0	0	0	0	1																	
Dec 25 Ba		W S		4	3	1	1.0	6.0	1	1	0	0	0 1	0	0	0	0	2020 Pi	tsburgh	Steele	ers														
Jan 1 Cle		W 5		7	5	2	1.0	7.0	1	0	0	0	0 0	1	0	0	0_	Date	Орр		P/S	Tot S	iolo As	st			QBP	TFL	Int - \			D FF	FR-	Yds S	_
Totals		7-0	7/4	24	19	5	4.5	24.0	6	5	0	0	0 1	1	0	0	0	Sept 14			S	4	3	1	0.0	0.0	1	2	0	0	0	1 0	0	0	0
Playoffs Jan 8 Mia	ia	w s	2	6	3	3	0.5	3.0	2	0	0	0	0 0	0	0	0	0	Sept 20	Den	W	S	2	1	1	1.0	8.0	3	0	U	0	0	0 1	0	0	0
		W S		о 4	3 4	0	0.0	0.0	1	0	0	0	0 1	0	0	0	0	Sept 27 Oct 11	Hou Phi	W	S S	3	1 0	2	1.5 0.5	3.0 5.0	2	0	0	0	0	0 0	0	0	0
	NE	LS		5	3	2	0.0	0.0	0	1	0	0	0 0		0	0	0	Oct 11	Cle	W	S	4	4	0	2.0	13.0	2	2	0	0	0	0 0	Ŋ	0	0
Totals					10	5	0.5	3.0	3	1	0	0	0 1		0	0	0	Oct 15	@ Ten	W	S	0	Ó	0	0.0	0.0	0	0	0	0	0	0 0	0	0	0
																		Nov 1	@ Bal	W	S	4	4	0	1.0	1.0	0	0	0	0	0	0 1	0	0	0
2017 Pittsbu	-																	Nov 8	@ Dal	W	S	1	1	0	0.0	0.0	1	0	0	0	0	0 0	0	0	0
Date Op				Tot S	olo As	sst	Sk	- Yds	QBP	TFL	Int - Y	ds -T	D PD	FF	FR-	Yds S	pΤ	Nov 15	Cin	W	S	3	2	1	1.0	7.0	2	1	0	0	0	0 0	0	0	0
		W IA			4	,	4.0	44.0			0	^	, ,	^	^	^	٥	Nov 22	@ Jax	W	S	3	2	1	1.0	9.0	2	1	0	0	0	1 0	0	0	0
Sept 17 Min		W S		2	1	1 0	1.0	11.0	1	1	0	0	0 1	0	0	0	0	Dec 2	Bal	W	S	5	5	0	0.0	0.0	0	2	0	0	0	U O	0	0	0
	Chi Bal	W S		4	4	0	0.0 1.0	9.0	1	2	0	U U	0 0	0	n	0	0	Dec 7 Totals	Was	11 0	11/11	31	23	8 8	aced (on injur 46.0	ed reser 15	ve on 8	Dec. 3	3, 202 0		2 2	0	0	0
Oct 8 Jax		L		1	0	1	0.0	0.0	0	0	0	0	0 0	0	0	0	0	iolais		11-0	11/11	31	23	U	0.0	40.0	10	0	U	U	U		U	U	v
		W S		1	1	0	0.0	0.0	0	0	0	0	0 0	0	0	0	0	2021 Te	nnessee	Titans	S														
Oct 22 Cir	in	W 5	3	3	1	2	1.0	13.0	1	1	0	0	0 0	0	0	0	0	Date	Орр			Tot S	olo As	st	Sk	- Yds	QBP	TFL	Int - \	/ds -T	TD P	D FF	FR-	Yds S	рТ
		W S		4	3	1	0.0	0.0	0	0	0	0	0 0	0	0	0	0	Sept 12		L	S	1	1	0	0.0	0.0	1	0	0	0	0	0 0	0	0	0
	Ind	W S		4	4	0	1.0	13.0	1	3	0	0	0 0	0	0	0	0	Sept 19	@ Sea		S	1	1	0	0.0	0.0	2	0	0	0	0	0 0	0	0	0
Nov 16 Te		W S		2	1	1	0.0	0.0	0	0	0	0	0 0	0	0	0	0	Sept 26			DNP														
Nov 26 GE		W S		4	3	1	0.0	0.0	0	0	0	0	0 0	0	0	0	0	Oct 3	@ NYJ		IA														
Dec 4 @ Dec 10 Ba		W S		2	1	1	1.0	3.0	1	0	0	0	0 0		0	0	0	Oct 10	@ Jax	W	IA	^	0	٥	0.0	0.0	,	^	^	۸	٥	4 ^	٥	۸	0
Dec 10 Ba		L S		2	2	0	1.0	7.0	1	2	0	0	0 0		0	0	0	Oct 18	Buf KC	W	p n	2	2	0	0.0 1.0	0.0 5.0	1 2	U	U N	U N	U	1 U	U	0	0
		W S		6	5	1	0.0	0.0	0	0	0	0	0 0		1	0	0	Oct 24 Oct 31	@ Ind	W	p p	2	1	1	0.0	0.0	1	0	U	0	0	0 0	Ŋ	0	0
Dec 31 Cle		W		0	0	0	0.0	0.0	0	0	0	0	0 0		0	0	0	Nov 7	@ LAR		p	0	0	0	0.0	0.0	1	0	0	0	-	0 0	0	0	0
Totals		13-3 1			31		6.0	56.0	7	12	0	0	0 1		1	0	0	Nov 14	NO	W	р	0	0	0	0.0	0.0	0	0	0	0		0 0	0	0	0
Playoffs																		Nov 21	Hou	L	IR	-	-		-		-	,	-	-		-	-	-	
Jan 14 Jax		L S		4		1	0.0	0.0	0	0	0		0 0		0	0	0	Nov 28	@ NE	L	IR														
Totals		0-1	1/1	4	3	1	0.0	0.0	0	0	0	0	0 0	0	0	0	0	Dec 12	Jax	W	IR														
0040 Birr I																		Dec 19	@ Pit	L	S	2	1	1	1.0	9.0	2	1	0	0	0	0 0	0	0	0
2018 Pittsbu)/C =	Tot C	olo A-	4	Gr.	- Vda	OPB	TEI	Int V	de T	מם ח	FF	ED '	۸۹۰ c	nТ	Dec 23	SF	W	S	4	3	1	1.0	9.0	2	1	0	0	-	0 0	0	0	0
		T S		5 5	010 AS	3 3[1.0	8.0	QBP 2	1 1'L	0 0		0 PU		0	tas s	0	Jan 2	Mia	W	S	1	1	0	0.0	0.0	1	0	0	0		0 0		0	0
Sept 9 @		LS		2	2	0	0.0	0.0	0	0	0	0	0 0		0	0	0	Jan 9 Totals	@ Hou		S 11/6	3 17	2 13	4	0.0 3.0	0.0 23.0	2 15	0 2	0			0 0 1 1		0 0	<u>0</u>
		WS		3	2	1	1.0	4.0	3	1		10	1 1	0	0	0	0	Playoffs	i	14-3	11/0	17	10	7	5.0	23.0	13	4	U	U	U	1 1	U	U	٠
Sept 30 Ba		L		1	1	0	1.0	6.0	1	1	0	0	0 0		0	0	0	Jan 22		L	р	2	2	0	1.0	16.0	2	1	0	0	0	0 0	0	0	0
Oct 7 Atl		W S		6	3	3	0.0	0.0	0	1	0	0	0 0		0	0	0	Totals		0-1		2	2	0		16.0	2	1	0				0	0	0
Oct 14 @	Cin	W S	3	2	2	0	0.0	0.0	0	0	0	0	0 0	0	0	0	0	1																	
																		•																	

					BU	D D	UPR	{E={	5 NF	L ST	ATIS	STIC	5						
REG	ULAR SEASON	l		TAC	KLES						INT	ERCE	PTIO	NS		FUN	/IBLE	S	
Year	Team	GP	GS	Tot	Solo	Asst	Sk	Yds	QBP	TFL	No	Yds	Lg	TD	PD	FF	FR	Yds	SpT
2015	5 Pittsburgh	16	5	26	17	9	4.0	7.0	6	4	0	0	0	0	1	0	0	0	0
2016	6 Pittsburgh	7	4	24	19	5	4.5	24.0	6	5	0	0	0	0	1	1	0	0	0
2017	' Pittsburgh	15	15	40	31	9	6.0	56.0	7	12	0	0	0	0	1	0	1	0	0
2018	B Pittsburgh	16	15	42	30	12	5.5	39.5	13	8	1	10	10t	1	3	1	0	0	0
2019	Pittsburgh	16	16	68	49	19	11.5	57.0	17	16	0	0	0	0	3	4	2	0	0
2020) Pittsburgh	11	11	31	23	8	8.0	46.0	15	8	0	0	0	0	2	2	0	0	0
2021	Tennessee	11	6	17	13	4	3.0	23.0	15	2	0	0	0	0	1	1	0	0	0
NFL	Totals	92	72	248	182	66	42.5	252.5	79	55	1	10	10t	1	12	9	3	0	0
											•					•			

PLAYO	DFFS			TAC	KLES						INT	ERCE	PTIOI	NS		FUN	IBLE:	S	
Year	Team	GP	GS	Tot	Solo	Asst	Sk	Yds	QBP	TFL	No	Yds	Lg	TD	PD	FF	FR	Yds	SpT
2015	Pittsburgh	2	2	6	4	2	0.0	0.0	0	2	0	0	Ō	0	0	0	0	0	0
2016	Pittsburgh	3	3	15	10	5	0.5	3.0	3	1	0	0	0	0	1	0	0	0	0
2017	Pittsburgh	1	1	4	3	1	0.0	0.0	0	0	0	0	0	0	0	0	0	0	0
2021	Tennessee	1	0	2	2	0	1.0	16.0	2	1	0	0	0	0	0	0	0	0	0
NFL To	otals	7	6	27	19	8	1.5	19.0	5	4	0	0	0	0	1	0	0	0	0

Single-Game Highs

Tackles - 7 vs. Cleveland (1/1/17) Sacks - 2.5 at Buffalo (12/11/16)

Interceptions - 1 at Tampa Bay (9/24/18)

Forced Fumbles - 1 (Nine times, last vs. Kansas City 10/24/21)

Fumble Recovery - 1 (Three times, last at Cincinnati 11/24/19)

Passes Defensed - 2 at Cleveland (9/9/18)


Playoff Single-Game Highs

Tackles - 6 vs. Miami (1/8/17) Sacks - 1 vs. Cincinnati (1/22/22)

Passes Defensed - 1 at Kansas City (1/15/17)

Additional Statistics

Touchdown - 1 (10-yard interception return at Tampa Bay, 9/24/18)



3 CALEB FARLEY

CORNERBACK • 6'2" • 197 LBS • COLLEGE: VIRGINIA TECH ACQUIRED: 1ST ROUND - 2021 • NFL EXPERIENCE (NFL/TITANS): 2/2

HOMETOWN: MAIDEN, N.C.

GAMES PLAYED/GAMES STARTED: 3/1 (PLAYOFFS: 0/0)

PRO: The Titans selected Caleb Farley with the 22nd overall pick in the first round of the 2021 NFL Draft. The 6-foot-2 inch, 197-pound defender possesses a rare combination of size and speed for an athlete at his position. The Maiden, N.C., native appeared in three contests with one start during his rookie campaign, totaling four tackles and one pass defensed before suffering a season-ending injury.

CAREER HIGHLIGHTS:

- As a rookie in 2021, Farley saw action in three contests and made his first career start. He totaled four tackles and one pass defensed before suffering a season-ending injury.
- In 2019, Farley's final season at Virginia Tech, he was named first team All-ACC after he led the conference with 16 passes defensed. His four interceptions tied for second place in the conference.
- Farley intercepted two passes in his first collegiate game—and his first game ever playing cornerback—at Florida State on Sept. 3, 2018.

TITANS TIDBITS:

- Farley credits his late mother, Robin Farley, for instilling in him the faith that has carried him through hard times. Robin lost her life to breast cancer on Jan. 2, 2018, but not before providing him lessons that continue to instruct his life. "She filled my heart with the love of God," Caleb says, "and that's why I am where I am today."
- Farley only began playing cornerback as a redshirt freshman at Virginia Tech after switching from wide receiver. He took to his new position quickly, intercepting six passes in 24 games with the Hokies.
- Growing up he was a big fan of boxer Floyd Mayweather and made it a point to watch all of Mayweather's fights.
- Farley was the third Virginia Tech cornerback selected in the first round in the NFL's "common draft" era (since 1967), joining DeAngelo Hall (2004) and Kyle Fuller (2014). At the age of nine, he met Hall at a youth track-andfield event and got Hall to sign one of the medals he won. He still has the memento.
- Farley is a movie buff. His favorites include "Braveheart," "Troy" and "The Count of Monte Cristo."
- In 2021, Farley made a "childhood dream" come true when he surprised his grandmother by gifting her a new car.

CAREER TRANSACTIONS:

• The Maiden, N.C., native was selected by the Titans in the first round (22nd overall) of the 2021 NFL Draft.

SEASON RECAPS:

2021 (3/1): Played in three games with a start at cornerback during his rookie campaign and collected four tackles and a pass defensed. Was inactive for three contests. Placed on injured reserve on Oct. 19 and missed the final 11 regular season games and the postseason contest. Made his NFL debut against Arizona (9/12/21). Made his first career start against Buffalo (10/18/21).

- Against Arizona (9/12), saw action in his first NFL contest as a reserve at cornerback and on special teams.
- At Jacksonville (10/10), saw significant action as a reserve at cornerback and compiled two tackles and a pass defensed. Broke up a pass intended for Laviska Shenault Jr. late in the fourth quarter.
- Against Buffalo (10/18), made his first career start at cornerback and registered two tackles before leaving the game in the second quarter with an injury.

COLLEGE:

- During two seasons at Virginia Tech, Farley appeared in 24 games with 23 starts, seeing action in his redshirt sophomore and redshirt junior campaigns. His career totals included six interceptions, 25 passes defensed, 56 tackles, one sack, two quarterback hits and seven kickoff returns for 152 yards (21.7 avg.). He was a medical redshirt as a true freshman and opted out of the 2020 campaign due to COVID-19 concerns.
- As a redshirt junior (2020), opted out of the season during the COVID-19 pandemic.
- As a redshirt sophomore (2019), started all 11 games in which he appeared. Named first team All-ACC after leading the conference with 16 passes defensed and tying for second in the conference with four interceptions. Also totaled 20 tackles and a quarterback hit.
- As a redshirt freshman (2018), appeared in 13 games with 12 starts. Earned honorable mention for the Mayo Clinic Comeback Player of the Year Award. Registered 36 tackles, one tackle for loss, one sack, two interceptions, nine passes defensed and one quarterback hit. Also added seven kickoff returns for 152 total yards (21.7 avg.).
- As a true freshman (2017), redshirted.
- Majored in communication studies at Virginia Tech.

- Attended Maiden (N.C.) High School, where he played quarterback for the Blue Devils. His 124 career touchdowns ranked sixth in the state's record book at the time of his graduation.
- As a senior in 2016, he was named the Southern District 7 Player of the Year. Earned second team All-State honors and set a Maiden school record for rushing in a single season with 2,574 yards. Rushed for 37 touchdowns in addition to his 1,776 passing yards and 21 passing touchdowns. His 58 total touchdowns in a single season ranked third in North Carolina history. Set the state record for touchdowns in a game twice, in back-to-back games, with eight in each contest.
- As a junior, passed for 1,831 yards and 20 touchdowns and rushed for 1,534 yards and 18 touchdowns.
- Also participated in track and field (100, 200, 4x100, long jump) and basketball (point guard).
- Follow Farley on Twitter at @lamCalebFarley and on Instagram at @cr farley.
- Son of Robert and the late Robin Farley.
- Has a dog, a Presa Canario named Legend.
- Has one brother, Joshua, who competed in track and field at Appalachian State.
- Born Caleb Ray Farley on Nov. 2, 1998 in Maiden, N.C.

CALEB FARLEY'S GAME-BY-GAME 2021 Tennessee Titans Nov 28 @ NE Date Opp W/L P/S Tot Solo Asst Sk - Yds QBP TFL Int- Yds -TD PD FF FR- Yds SpT Sept 12 Ari L p 0</td Dec 12 Jax Dec 19 @ Pit Dec 23 SF Sept 26 Ind W IA Jan 2 Mia Oct 3 @ NYJ L IA Jan 9 @ Hou Oct 10 @ Jax W p Totals 4-2 3/1 4 4 0 0.0 0.0 0 0 0 0 1 0 0 0 Oct 18 Buf W S Oct 24 KC Placed on injured reserve on Oct. 19 Oct 31 @ Ind Nov 7 @ LAR Nov 14 NO Nov 21 Hou

					CAL	EB F	ARI	LEY'	S NI	FL S	TATI	STIC	S						
REGU	LAR SEASON	I		TACK	LES						INT	ERCE	PTIOI	NS		FUN	/IBLE	S	
Year	Team	GP	GS	Tot S	Solo	Asst	Sk	Yds	QBP	TFL	No	Yds	Lg	TD	PD	FF	FR	Yds	SpT
2021	Tennessee	3	1	4	4	0	0.0	0.0	0	0	0	0	0	0	1	0	0	0	0
NFL T	otals	3	1	4	4	0	0.0	0.0	0	0	0	0	0	0	1	0	0	0	0
Tackle	e-Game Highs es - 2 (Twice, la s Defensed - 1	ast vs.			,	1)													



DEZ FITZPATRICK

WIDE RECEIVER • 6'2" • 203 LBS • COLLEGE: LOUISVILLE

ACQUIRED: 4TH ROUND - 2021 • NFL EXPERIENCE (NFL/TITANS): 2/2

HOMETOWN: FARMINGTON HILLS, MICH.

GAMES PLAYED/GAMES STARTED: 4/0 (PLAYOFFS: 0/0)

PRO: The Titans selected Dez Fitzpatrick in the fourth round (109th overall) of the 2021 NFL Draft. As a rookie, he appeared in four total games. The 6-foot-2-inch, 203-pounder brings a complete skill set to the wide receiver corps, excelling in route-running, stretching the defense in the vertical pass game, blocking in the run game and gaining yards after the catch. The Louisville product has also shown a knack for finding the end zone having posted 21 receiving touchdowns in his four seasons with the Cardinals.

CAREER HIGHLIGHTS:

- As a rookie in 2021, the fourth-round pick contributed five receptions for 49 yards and one touchdown.
- Fitzpatrick finished his Louisville career in the Top 10 in all-time Cardinals history with 154 receptions (ninth), 2,589 receiving yards (sixth) and 21 receiving touchdowns (fifth).
- As a senior at Louisville in 2020, Fitzpatrick collected a career-best 833 receiving yards on 43 receptions with three touchdowns.

TITANS TIDBITS:

- Fitzpatrick's father, Greg, was a former CFL defensive back and played collegiately at Central State University.
- His younger brother, Christian, plays wide receiver at Michigan State.
- Fitzpatrick is a skilled juggler. He has mastered the technique of juggling one-handed off a wall.
- Growing up in Michigan, Fitzpatrick likes to ski and snowboard when he is away from the gridiron.
- Fitzpatrick is a childhood friend of and grew up playing football with L.A. Rams wide receiver Trishton Jackson.

CAREER TRANSACTIONS:

- The Farmington Hills, Mich., native was selected by the Titans in the fourth round (109th overall) of the 2021 NFL Draft.
- Waived by the Titans on Aug. 31, 2021 and signed to the team's practice squad a day later.
- Signed by the Titans to their active roster from the practice squad on Nov. 13, 2021.

SEASON RECAPS:

2021 (4/0, 0/0): Saw action as a reserve in four games as a rookie and registered five catches for 49 yards with a touchdown. Spent the first nine weeks of the season on the team's practice squad before being signed to the active roster on Nov. 13. Spent two weeks on the reserve/COVID-19 list. Was inactive for two regular season games and the postseason contest. Made his NFL debut against New Orleans (11/14/21). Recorded his first touchdown reception against Houston (11/21/21).

- Against New Orleans (11/14), saw action in his first NFL contest as a reserve at wide receiver and posted his first career reception.
- Against Houston (11/21), played as a reserve at wide receiver and caught three passes for 35 yards with his first career touchdown. Hauled in his first career touchdown on an 18-yard strike from Ryan Tannehill late in the third quarter. Extended the Titans' final scoring drive with a five-yard catch on third-and-four in the fourth quarter.
- At New England (11/28), saw action as a reserve at wide receiver and snared one reception for 14 yards.
- At Pittsburgh (12/19), missed the game on the reserve/COVID-19 list.
- Against San Francisco (12/23), missed the game on the reserve/COVID-19 list.

COLLEGE:

- Played four seasons at Louisville (2017-20) and recorded 154 receptions for 2,589 yards with 21 touchdowns during his career. His 154 receptions ranked ninth in Louisville annals and his 2,589 receiving yards ranked sixth in Cardinals history. He tied for fifth in program history with 21 career touchdown catches and tied for 10th in team annals with eight 100-yard receiving games. Fitzpatrick averaged 16.8 yards per reception for his career.
- As a senior (2020), appeared in 11 games with nine starts and finished the season with 43 catches for 833 yards and three touchdowns. At Boston College (11/28), he had his best career output with 182 yards and a score on eight catches.
- As a junior (2019), played in 13 games with 12 starts and finished second on the team with 35 receptions for 635 yards and six touchdowns.
- As a sophomore (2018), played in 12 games with six starts and finished second on the team with 31 receptions for 422 yards and three touchdowns.
- As a redshirt freshman (2017), saw action in all 13 games with seven starts and finished second on the team with 45 catches for 699 yards and a team-best nine touchdown catches which tied a Louisville freshman record. Played alongside Heisman trophy finalist Lamar Jackson. Named All-ACC honorable mention.
- · As a freshman (2016), redshirted.
- Graduated in the summer of 2021 with a degree in communications from Louisville.

- Attended Waterford Mott (Mich.) High School after transferring from Farmington (Mich.) High School.
- As a senior, recorded 60 receptions for 1,317 yards and 23 touchdowns at wide receiver. The 23 receiving touchdowns ranked him second all-time in the state of Michigan three shy of the Michigan High School Athletic Association record. Totaled seven interceptions from his cornerback spot, returning two for touchdowns. Credited with 50 tackles and broke up 12 passes in his final high school campaign.
- Led Mott to only its fifth playoff appearance in the 48-year history of the program. Eclipsed 100 yards receiving in every game and averaged more than two touchdowns per game.
- Was one of five finalists for the Michigan High School Football Player of the Year honor and was named the 2015 MLive Detroit Overall Player of the Year
- Also ran track as a freshman.
- Dez's younger brother, Christian, was a wide receiver at Louisville and for the first time in their football careers the brothers were teammates during the 2020 Cardinals campaign. Christian later transferred to Michigan State.
- · Follow Fitzpatrick on Twitter at @dezfitz8.
- Follow Fitzpatrick on Instagram at @dezz2x.
- Born Desmond Emil Fitzpatrick on Dec. 17, 1997 in Pontiac, Mich.

						DEZ	FITZI	PATI	RICK	'S GA	M	E-BY	-GA	ME					
2021 Ten	nesse	e Titans			RE	CEIVING				Nov 28	@	NE	L	р	1	14	14.0	14	0
Date		Opp.	W/L	P/S	No	Yds	Avg	Lg	TD	Dec 12		Jax	W	IA					
Sept 12		Ari	L	PS			_	_		Dec 19	@	Pit	L	R/C					
Sept 19	@	Sea	W	PS						Dec 23		SF	W	R/C					
Sept 26		Ind	W	PS						Jan 2		Mia	W	р	0	0	0.0	0	0
Oct 3	@	NYJ	L	PS						Jan 9	@	Hou	W	IA					
Oct 10	@	Jax	W	PS						Totals			12-5	4/0	5	49	9.8	18t	1
Oct 18		Buf	W	PS						Playoffs									
Oct 24		KC	W	PS						Jan 22		Cin	L	IA					
Oct 31	@	Ind	W	PS						Totals			0-1	0/0	0	0	-	0	0
Nov 7	@	LAR	W	PS															
Nov 14		NO	W	р	1	0	0.0	0	0										
Nov 21		Hou	L	p	3	35	11.7	18t	1										


				DEZ I	FITZP/	ATRIC	K'S N	FL STA	TISTIC	S				
REGU	LAR SEASON				RECI	EIVING				RUSH	IING			
Year	Team	GP	GS	No	Yds	Avg	Lg	TD	Att	Yds	Avg	Lg	TD	
2021	Tennessee	4	0	5	49	9.8	18t	1	0	0	-	0	0	
NFL T	otals	4	0	5	49	9.8	18t	1	0	0	-	0	0	
PLAY	OFFS				RECI	EIVING				RUSH	IING			
Year	Team	GP	GS	No	Yds	Avg	Lg	TD	Att	Yds	Avg	Lg	TD	
2021	Tennessee	0	0	0	0	-	0	0	0	0	-	0	0	
NFL T	otals	0	0	0	0	-	0	0	0	0	-	0	0	
				•					•					

<u>Single-Game Highs</u> Receptions - 3 vs. Houston (11/21/21)

Receiving Yards - 35 vs. Houston (11/21/21) Long Reception - 18t vs. Houston (11/21/21) Receiving Touchdown - 1 vs. Houston (11/21/21)

Additional Statistics

Misc Tackles - 1 (2021)



26 KRISTIAN FULTON

CORNERBACK • 5'11" • 197 LBS • COLLEGE: LOUISIANA STATE ACQUIRED: 2ND ROUND - 2020 • NFL EXPERIENCE (NFL/TITANS): 3/3 HOMETOWN: NEW ORLEANS, LA.

GAMES PLAYED/GAMES STARTED: 19/15 (PLAYOFFS: 2/1)

PRO: The Titans selected Kristian Fulton with the 61st overall pick in the second round of the 2020 NFL Draft. The 5-foot-11 inch, 197-pound defender displays excellent speed when defending vertical routes and has the versatility to play both outside and in the slot. In his first two NFL seasons, Fulton appeared in 19 games with 15 starts and tallied 56 tackles, one sack, three interceptions and 15 passes defensed. The New Orleans, La., native helped guide Louisiana State to a CFP National Championship title as a senior in 2019.

CAREER HIGHLIGHTS:

• In 2021, Fulton recorded career-highs in games played (13), games started (13), tackles (40), interceptions (2), and led the team in passes defensed (14), which also tied for 11th place in the NFL.

TITANS TIDBITS:

- Fulton and his older brother, Keith, opened an urban-wear boutique in Nashville called "The Trenches," in March 2021. The store, which is located on Buchanan Street, features a unique blend of fashion, footwear and art. None of the clothing brands in The Trenches are mainstream names. Instead, the store features rising designers from New Orleans and other cities across the country. A large variety of sneakers make up another part of the boutique's unique formula.
- Fulton's older brother, Keith, played wide receiver at Louisiana State. Kristian and Keith were teammates in 2018.
- Fulton wears jersey No. 26 to fuel his competitive fire. "It just reminds
 me every day that I had eight corners selected before me," Fulton told the
 Official Titans Podcast. Two plus six equals eight, "So, if you add it up, it's
 a reminder for me every day."
- His grandfather, Louis Fulton, passed away from coronavirus complications on April 6, 2020, just 18 days before Fulton was drafted.
- Fulton was college roommates with current Titans wide receiver Racey McMath while they were at Louisiana State.

CAREER TRANSACTIONS:

 The New Orleans, La., native was selected by the Titans in the second round (61st overall) of the 2020 NFL Draft.

SEASON RECAPS:

2021 (13/13, 1/1): Started 13 games at cornerback and led the team with 14 passes defensed. Registered 40 tackles and two interceptions. Placed on injured reserve on Oct. 18 and missed four games before being activated from injured reserve designated to return on Nov. 10. Started the postseason contest and posted six tackles. Led or tied for the team lead in passes defensed eight times in 2021 (vs. ARI, at SEA, at NYJ, vs. NO, at NE, vs. JAX, vs. SF, vs. MIA).

- Against Arizona (9/12), started at cornerback and collected three tackles and a team-high two passes defensed. Defended a pass intended for A.J. Green in the end zone midway through the first quarter. Broke up a pass intended for Green in the third stanza.
- At Seattle (9/19), started at cornerback and posted a tackle and a pass defensed. Ended a Seahawks' drive by breaking up a deep pass intended for D.K. Metcalf on third-and-two in the fourth quarter.
- Against Indianapolis (9/26), started at cornerback and tallied four tackles and a pass defensed. Halted a Colts' drive by breaking up a pass intended for Michael Pittman Jr. in the first quarter.
- At N.Y. Jets (10/3), started at cornerback and notched three tackles and an interception. Intercepted a Zach Wilson pass intended for Corey Davis in the second quarter.

- At Jacksonville (10/10), started at cornerback and compiled five tackles and a pass defensed before leaving the game in the fourth quarter with an injury. Defended a third-and-eight pass intended for Jamal Agnew late in the second quarter.
- Against New Orleans (11/14), returned to the lineup as a starter at cornerback and collected two tackles and a team-best two passes defensed. Broke up a pass intended for Taysom Hill early in the third quarter. Defended a pass intended for Tre'Quan Smith in the final quarter.
- At New England (11/28), recorded four tackles with a pass defensed. Broke up a pass intended for Jakobi Meyers in the third stanza.
- Against Jacksonville (12/12), posted four tackles, an interception and another pass defensed in the shutout victory. Intercepted a Trevor Lawrence deep pass intended for Jaydon Mickens on third-and-eight in the fourth quarter. Broke up a pass intended for Laquon Treadwell in the final stanza.
- Against Miami (1/2), notched three tackles and a team-best two passes defensed. Broke up a pass intended for DeVante Parker in the first quarter. Knocked loose a pass intended for Mike Gesicki in the second quarter.
- Against Cincinnati (1/22), made his first career postseason start at cornerback and posted six tackles.

2020 (6/2, 1/0): Played in six games with two starts at cornerback as a rookie and registered 16 tackles, an interception and a sack. Was inactive for three games. Placed on injured reserve on Oct. 31 and missed seven games. Activated from injured reserve designated to return on Dec. 15. Saw action as a reserve in the postseason contest. Made his NFL debut at Denver (9/14/20). Collected his first career interception against Jacksonville (9/20/20). Made his first career start against Houston (10/18/20). Tied for the team lead in sacks once in 2020 (at MIN).

- At Denver (9/14), played as a reserve at cornerback in his first NFL contest and collected four tackles.
- Against Jacksonville (9/20), saw action as a reserve at cornerback and posted three tackles and his first career NFL interception. Registered his first career interception off a deflected Gardner Minshew II pass and raced 44 yards to the Jaguars' 30-yard line setting up the Titans second touchdown.
- At Minnesota (9/27), played as a reserve at cornerback and registered two tackles, a sack and a quarterback pressure. Posted his first career sack by dropping Kirk Cousins for a seven-yard loss in the final quarter.
- Against Houston (10/18), made his first career start at cornerback and produced three tackles.
- Against Pittsburgh (10/25), started at cornerback and registered three tackles before leaving the game late in the second quarter with an injury.
- At Houston (1/3), returned to the lineup as a reserve at cornerback and notched a tackle in the Titans' division-clinching victory.
- Against Baltimore (1/10), played as a reserve at cornerback in his postseason debut.

COLLEGE:

- During a three-year career at Louisiana State, played in 28 games with 25 starts and totaled 65 tackles, two tackles for loss, 25 passes defensed, two interceptions and one forced fumble.
- As a senior (2019), started all 15 games and posted 38 tackles, one tackle for loss, 15 passes defensed and one interception. Earned second team All-SEC by the Associated Press. Helped LSU secure a National Championship victory over Clemson with a career-high six tackles and one pass defensed.
- As a junior (2018), started 10 games and tallied 25 tackles, one tackle for loss, 10 passes defensed, one interception and one forced fumble.

- As a sophomore (2017), did not see game action.
- As a freshman (2016), appeared in three games and totaled two tackles.
- Graduated from Louisiana State in December 2019 with a degree in sports administration.

PERSONAL:

- Attended Archbishop Rummel (Metairie, La.) High School where he was a five-star prospect by 247Sports and a four-star prospect by Rivals, Scouts and ESPN
- Listed as the No. 1 overall prospect in Louisiana by Rivals and 247 Sports, and the No. 3 corner in the nation by ESPN and Scout.
- Earned Defensive Player of the Year honors on the New Orleans Times Picayune All-Metro list as a senior.
- Named the New Orleans Advocate's Defensive Player of the Year as a junior after tallying 11 interceptions.
- Also played basketball and ran track (hurdles, long jump and triple jump).
- List of favorites: (TV show) "Snowfall," "Power," "Ozark," and "Martin"; (movies) "Harlem Nights," "Maze Runner," and "Harry Potter"; (musicians) Meek Mill and Kodak Black.
- Follow Fulton on Twitter and Instagram at @Kriss1_.

- Son of Michelle and Keith Fulton.
- Has two brothers and one sister.
- Born Kristian Michael Shaw Fulton on Sept. 3, 1998 in New Orleans, La.

									K	R	IS	T	A	N	F	UL	T	ON	'S G	AM	E-	BY	-G	Al	MI	Ξ											
2020 Ten	nessee	Titans																	2021 Ter	nessee 1	Γitans	6															
Date	Орр	W/L	P/S	Tot S	Solo A	Asst	Sk	- Yds	QBP	TFL	Int -	Yds -	TD I	PD	FF I	FR - Y	/ds S	SpT	Date	Opp	W/L	P/S	Tot S	Solo A	sst	Sk	- Yds	QBP	TFL	Int -	Yds	-TD	PD I	FF F	R - Yo	ls S	Τq
Sept 14	@ Den	W	р	4	3	1	0.0	0.0	0	0	0	0	0	0	0	0	0	0	Sept 12	Ari	L	S	3	3	0	0.0	0.0	0	0	0	0	0	2	0	0	0	0
Sept 20	Jax	W	р	3	3	0	0.0	0.0	0	0	1	44	0	1	0	0	0	0	Sept 19	@ Sea	W	S	1	1	0	0.0	0.0	0	0	0	0	0	1	0	0	0	0
Sept 27	@ Min	W	р	2	2	0	1.0	7.0	1	1	0	0	0	0	0	0	0	0	Sept 26	Ind	W	S	4	2	2	0.0	0.0	0	0	0	0	0	1	0	0	0	0
Oct 13	Buf	W	R/C																Oct 3	@ NYJ	L	S	3	3	0	0.0	0.0	0	0	1	13	0	1	0	0	0	0
Oct 18	Hou	W	S	3	3	0	0.0	0.0	0	0	0	0	0	0	0	0	0	0	Oct 10	@ Jax	W	S	5	4	1	0.0	0.0	0	0	0	0	0	1	0	0	0	0
Oct 25	Pit	L	S	3	2	1	0.0	0.0	0	0	0	0	0	0	0	0	0	0	Oct 18	Buf	W	IR															
Nov 1	@ Cin	L	IR																Oct 24	KC	W	IR															
Nov 8	Chi	W	IR																Oct 31	@ Ind	W	IR															
Nov 12	Ind	L	IR																Nov 7	@ LAR	W	IR															
Nov 22	@ Bal	W	IR																Nov 14	NO	W	S	2	1	1	0.0	0.0	0	0	0	0	0	2	0	0	0	0
Nov 29	@ Ind	W	IR																Nov 21	Hou	L	S	3	1	2	0.0	0.0	0	0	0	0	0	0	0	0	0	0
Dec 6	Cle	L	IR																Nov 28	@ NE	L	S	4	3	1	0.0	0.0	0	0	0	0	0	1	0	0	0	0
Dec 13	@ Jax	W	IR																Dec 12	Jax	W	S	4	3	1	0.0	0.0	0	0	1	0	0	2	0	0	0	0
Dec 20	Det	W	IA																Dec 19	@ Pit	L	S	3	3	0	0.0	0.0	0	0	0	0	0	0	0	0	0	0
Dec 27	@ GB	L	IA																Dec 23	SF	W	S	2	1	1	0.0	0.0	0	0	0	0	0	1	0	0	0	0
Jan 3	@ Hou	W	р	1	1	0	0.0	0.0	0	0	0	0	0	0	0	0	0	0	Jan 2	Mia	W	S	3	3	0	0.0	0.0	0	0	0	0	0	2	0	0	0	0
Totals		11-5	6/2	16	14	2	1.0	7.0	1	1	1	44	0	1	0	0	0	0	Jan 9	@ Hou	W	S	3	2	1	0.0	0.0	0	0	0	0	0	0	0	0	0	0
Playoffs																			Totals		12-5	13/13	40	30	10	0.0	0.0	0	0	2	13	0	14	0	0	0	0
Jan 10	Bal	L	р	0	0	0	0.0	0.0	0	0	0	0	0	0	0	0	0	0	Playoffs																		
Totals		0-1	1/0	0	0	0	0.0	0.0	0	0	0	0	0	0	0	0	0	0	Jan 22	Cin	L	S	6	4	2	0.0	0.0	0	0	0	0	0	0	0	0	0	0
																			Totals		0-1	1/1	6	4	2	0.0	0.0	0	0	0	0	0	0	0	0	0	0
																			I																		

				K	(RIS	TIAN	l FU	LTO	N'S I	NFL	STA	TIST	ICS						
REGU	LAR SEASON			TAC	KLES						INT	ERCE	PTIO	NS		FUN	/IBLE	S	
Year	Team	GP	GS	Tot	Solo	Asst	Sk	Yds	QBP	TFL	No	Yds	Lg	TD	PD	FF	FR	Yds	SpT
2020	Tennessee	6	2	16	14	2	1.0	7.0	1	1	1	44	44	0	1	0	0	0	0
2021	Tennessee	13	13	40	30	10	0.0	0.0	0	0	2	13	13	0	14	0	0	0	0
NFL T	otals	19	15	56	44	12	1.0	7.0	1	1	3	57	44	0	15	0	0	0	0
PLAY	OFFS			TAC	KLES						INT	ERCE	PTIO	NS		FUN	/IBLE	S	
Year	Team	GP	GS	Tot	Solo	Asst	Sk	Yds	QBP	TFL	No	Yds	Lg	TD	PD	FF	FR	Yds	SpT
2020	Tennessee	1	0	0	0	0	0.0	0.0	0	0	0	0	0	0	0	0	0	0	0
2021	Tennessee	1	1	6	4	2	0.0	0.0	0	0	0	0	0	0	0	0	0	0	0
NFL T	otals	2	1	6	4	2	0.0	0.0	0	0	n	n	0	0	0	0	0	0	0

Single-Game Highs

Tackles - 5 at Jacksonville (10/10/21)

Interceptions - 1 (Three times, last vs. Jacksonville 12/12/21)

Interception Long - 44 vs. Jacksonville (9/20/20)

Passes Defensed - 2 (Four times, last vs. Miami 1/2/22)

Sacks - 1 at Minnesota (9/27/20)

Playoff Single-Game Highs

Tackles - 6 vs. Cincinnati (1/22/22)



66 CARSON GREEN

OFFENSIVE LINEMAN • 6'6" • 320 LBS • COLLEGE: TEXAS A&M ACOUIRED: WAIVERS (HOU) - 2022

NFL EXPERIENCE (NFL/TITANS): 1/1 • HOMETOWN: SOUTHLAKE, TEXAS GAMES PLAYED/GAMES STARTED: 0/0 (PLAYOFFS: 0/0)

PRO: The Titans claimed Carson Green off waivers from the Houston Texans during the 2022 offseason to add depth along the offensive line. The 6-foot-6-inch, 320-pounder originally entered the NFL as a rookie free agent with the Texans in 2021 and spent time on Houston's practice squad as a rookie. The Texas A&M product played 48 games with 40 starts for the Aggies, earning second-team All-SEC honors as a right tackle as a senior.

Attitude and Offensive Strength awards from the team. Helped the Aggies tally over 600 yards of offense in the win over Lamar (9/14).

- In 2018, started all 13 games in his sophomore season and helped the Aggies gain 5,590 total yards.
- In 2017, appeared in 12 games as a true freshman, making four starts. Made his first career start against Auburn (11/4) before recording starts in the final three games of the season.

CAREER TRANSACTIONS:

- A native of Southlake, Texas, Green was originally signed by the Houston Texans as a rookie free agent on May 14, 2021.
- Waived by the Texans on Aug. 31, 2021 and signed to the Texans practice squad the following day.
- Released from the Texans practice squad on Nov. 10, 2021.
- Re-signed by the Texans to the practice squad on Nov. 17, 2021.
- Waived by the Texans on June 3, 2022.
- · Acquired off waivers by the Titans on June 6, 2022.

SEASON RECAPS:

2021 (0/0 - Houston): Spent the majority of the season on the Texans practice squad. He spent one game (Dec. 26 vs. L.A. Chargers) as a COVID-19 replacement but was inactive.

COLLEGE:

- Played four seasons (2017-20) at Texas A&M University, where he saw action in 48 career games with 40 starts along the offensive line, predominantly at right tackle.
- In 2020, named second-team All-SEC as a senior after starting all 10 games at right tackle. Contributed to one of the SEC's best offensive lines in the nation as the unit led the conference in sacks allowed per game (0.7), tackles for loss allowed per game (3.8) and yards per carry (5.45). He was part of an offensive line that was named a finalist for the Joe Moore Award.
- In 2019, started all 13 games as a junior and earned the Offensive

PERSONAL:

- Attended Southlake (Texas) Carroll High School, where he was named a first-team Class 6A All-State selection by the Associated Press in 2016 after producing 81 knockdowns and no quarterback sacks allowed.
- Named a three-star prospect by PrepStar, Rivals, ESPN and 247Sports.
- Follow Green on Twitter at @carsonjohngreen.
- Follow Green on Instagram at @c_greeny54.
- Born May 4, 1999.


CARSON GREEN'S NFL STATISTICS

REGULAR SEASON

 Year
 Team
 GP
 GS

 2021
 Houston
 Practice Squad

 NFL Totals
 0
 0



80 JUWAN GREEN

WIDE RECEIVER • 6'0" • 187 LBS • COLLEGE: ALBANY

ACQUIRED: FREE AGENT - 2022 • NFL EXPERIENCE (NFL/TITANS): 1/1

HOMETOWN: MARTINSBURG, W.VA.

GAMES PLAYED/GAMES STARTED: 0/0 (PLAYOFFS: 0/0)

PRO: The Titans signed Juwan Green as a free agent during the 2022 offseason to add depth to the wide receiver corps. The 6-foot, 187-pounder originally entered the NFL in 2020 as a rookie free agent with the Atlanta Falcons. He spent all of his rookie campaign and much of the 2021 season on the Falcons practice squad before joining the Detroit Lions practice squad near the end of the 2021 campaign. Prior to the NFL, he spent two seasons at Albany after transferring from Lackawanna College.

TITANS TIDBITS:

• Green did not play high school football until his senior year at Martinsburg (W.Va.) High School.

CAREER TRANSACTIONS:

- The Martinsburg, W.Va., native was originally signed by the Atlanta Falcons as a rookie free agent on April 26, 2020.
- Released by the Falcons on Sept. 5, 2020.
- Signed to the Falcons practice squad on Sept. 6, 2020.
- Re-signed by the Falcons on May 6, 2021.
- Waived by the Falcons on Aug. 31, 2021 and added to the practice squad the following day.
- Released by the Falcons on Sept. 14, 2021 and re-signed to the practice squad on Sept. 20, 2021.
- Released by the Falcons on Nov. 5, 2021.
- Signed by the Detroit Lions to the practice squad on Dec. 28, 2021.
- Released by the Lions on Jan. 8, 2022.
- Signed by the Titans as a free agent on June 2, 2022.

SEASON RECAPS:

2021 (0/0 - Atlanta; 0/0 - Detroit): Began the season on the practice squad with the Falcons. Elevated to the gameday roster for two games but did not play on either occasion (Sept. 26 at N.Y. Giants and Oct. 10 vs. N.Y. Jets). Also had a stint on the Detroit Lions practice squad.


2020 (0/0 - Atlanta): Spent the entire season with the Falcons on the team's practice squad.

COLLEGE:

- Played two seasons at the University at Albany, where he appeared in 23 games with five starts for the Great Danes. He caught 106 passes for 1,815 yards and 21 touchdowns and also returned seven kickoffs for 163 yards.
- As a senior (2019), earned numerous honors, including first-team AP All-America, All-CAA first-team offense, Phil Steele first-team FCS All-America and All-ECAC first-team offense. Appeared in all 14 games at wide receiver and had a program-record 83 catches for 1,386 yards and an FCS-leading 17 touchdown catches. Registered seven total games of 100-plus yards and five games with multiple touchdowns.
- Set a program record with 15 catches at Monmouth (9/14).
- As a junior (2018), appeared in nine games with five starts after becoming eligible. Caught 23 passes for 429 yards and four touchdowns, averaging 18.7 yards per catch. Also returned seven kickoffs for 163 yards. Recorded two games of 100-plus yards receiving.
- Before transferring to UAlbany, he played two seasons at Lackawanna (Pa.) College, where he recorded 11 all-purpose touchdowns as a wide receiver and kick returner. Totaled 38 receptions for 743 yards in his second year. Earned NEFC first-team All-Conference honors in 2016 and was named Team MVP in 2017.
- · Majored in communications at Albany.

- Attended Martinsburg (W.Va.) High School, where he played four seasons of basketball and ran track before joining the football team as a senior. Played cornerback and wide receiver, recording 19 touchdowns. Named second-team All-State at wide receiver.
- Son of Dean Green and Toni Stevenson. He has one sister, Ahry.
- Follow Green on Instagram at @juwan_green4.
- Born July 1, 1998 in Martinsburg, W.Va.

				JUW	/AN GI	REEN'	S NFI	L STAT	ISTICS	;			
REGU	LAR SEASON				RUSI	HING				RECE	IVING		
Year	Team	GP	GS	No	Yds	Avg	Lg	TD	Att	Yds	Avg	Lg	TD
2020	Atlanta	0	0		Pr	actice Sc	uad					Ū	
2021	Atlanta/Detroit	0	0		Pr	actice Sc	uad						
NFL T	otals	0	0	0	0	-	-	0	0	0	-	-	0



94 Da'SHAWN HAND

DEFENSIVE END • 6'3" • 297 LBS • COLLEGE: ALABAMA

ACQUIRED: FREE AGENT - 2021 • NFL EXPERIENCE (NFL/TITANS): 5/2

HOMETOWN: WOODBRIDGE, VA.

GAMES PLAYED/GAMES STARTED: 30/11 (PLAYOFFS: 0/0)

PRO: The Titans signed Da'Shawn Hand to their practice squad prior to the final week of the 2021 regular season to add depth and experience to the defensive front. The 6-foot-3-inch, 297-pounder came to the Titans having collected 54 tackles, three sacks, three forced fumbles and one fumble recovery during four seasons (2018-21) with the Detroit Lions. The University of Alabama product has also spent time on the Indianapolis Colts' practice squad. Hand originally entered the NFL as a fourth-round pick (114th overall) of the Detroit Lions in the 2018 NFL Draft.

CAREER HIGHLIGHTS:

- Hand tallied a career-high six tackles in his second career game at San Francisco in 2018.
- Hand recorded all three of his career sacks during his rookie campaign in 2018 becoming the first Lions rookie to record at least three sacks in a season since 2013.

TITANS TIDBITS:

• Hand bought his mother a brand new 2019 CLA 250 Mercedes-Benz for her birthday in April of 2019.

CAREER TRANSACTIONS:

- The Woodbridge, Va., native was originally selected by the Detroit Lions in the fourth round (114th overall) of the 2018 NFL Draft.
- Waived by the Lions with an injury settlement on Nov. 30, 2021.
- Signed by the Indianapolis Colts to their practice squad on Dec. 21, 2021.
- Waived by the Colts from their practice squad on Dec. 31, 2021.
- Signed by the Titans to their practice squad on Jan. 5, 2022.
- Activated from the practice squad to the active roster standard elevation on Jan. 8, 2022.

SEASON RECAPS:

2021 (3/0 - Detroit; 1/0, 0/0 - Tennessee): Saw action as a reserve in one contest with the Titans after being signed as a free agent on Jan. 5. Was a member of the Titans' practice squad for the postseason contest. Appeared in three games with the Lions and tallied two tackles. Placed on injured reserve by the Lions on Sept. 2. Activated from injured reserve designated to return by the Lions on Oct. 30. Placed on season-ending injured reserve by the Lions on Nov. 23. Released by the Lions with an injury settlement on Nov. 30.

- At Pittsburgh (11/14), saw action as a reserve on the defensive front and posted two tackles.
- At Houston (1/9), made his Titans debut as a reserve on the defensive front.

2020 (10/1 - Detroit): Played in 10 games with one start and totaled 19 tackles, one tackle for loss and one forced fumble. Was inactive for three games. Placed on injured reserve on Dec. 19.

- At Green Bay (9/20), made his lone start of the season and picked up two tackles.
- At Arizona (9/27), tallied three tackles.
- At Atlanta (10/25), recorded a season-high four tackles and one forced fumble.
- Against Indianapolis (11/1), registered a season high with four tackles, including a stop for loss.
- Against Green Bay (12/13), posted three tackles.

2019 (3/2 - Detroit): Appeared in three games with two starts and collected six tackles and one tackle for loss. Was inactive for 10 contests. Placed on injured reserve on Dec. 12.

• Against N.Y. Giants (10/27), posted four tackles and one pass defensed.

2018 (13/8 - Detroit): Appeared in 13 games with eight starts and recorded career highs in tackles (27), sacks (three), tackles for loss (four) and forced fumbles (two) during his rookie campaign. Was inactive for one contest. Placed on injured reserve on Dec. 18.

- Against the N.Y. Jets (9/10), made his NFL debut and totaled four tackles.
- At San Francisco (9/16), made his first career NFL start and totaled a career-high six tackles to go along with one tackle for loss.
- At Dallas (9/30), recorded his first career sack and added three tackles and a forced fumble.
- Against Green Bay (10/7), tallied four tackles, one sack, one forced fumble and one fumble recovery.
- At Chicago (11/11), recorded one sack making him the first Lions rookie to record at least three sacks in a season since 2013.

COLLEGE:

- Appeared in 50 games at the University of Alabama (2015-17) and recorded 64 career tackles, eight sacks, 13.5 tackles for loss, one forced fumble and one fumble recovery.
- As a senior (2017), saw action in 11 games with nine starts and collected 27 tackles with 3.5 tackles for loss, three sacks and recovered a fumble.
 Earned second-team All-SEC honors from the conference coaches.
- As a junior (2016), appeared in 15 games and totaled 21 tackles with two sacks, five quarterback hurries and one forced fumble. Was selected to the Lombardi Award Preseason Watch List, given annually to the nation's top lineman.
- As a sophomore (2015), saw action in 15 games and collected 16 tackles, three sacks, 6.5 tackles for loss and two quarterback hurries. Was named one of the team's coaching staff's defensive players of the week for his efforts against ULM.
- As a true freshman (2014), played in nine games and finished with seven tackles and two sacks.

- Attended Woodbridge High School and earned Virginia all-state selections as a junior and senior while amassing 56 sacks during his four-year high school career.
- Was ranked the number one player in the Rivals100 and earned first-team USA Today All-American honors in 2012 and 2013. Was a unanimous five-star prospect and rated the number one strong-side defensive end by Rivals.com and top player in the state of Virginia.
- A duel-sport athlete in high school, he was also a Virginia state champion wrestler.
- Follow Hand on Twitter at @TheHand54 and on Instagram at @dhand_9.
- Born Da'Shawn Hand on Nov. 14, 1995 in Philadelphia, Pa.

0040 F																	1																
2018 De			D/0	T			V.L	000		1.7	v 1.				. ./		_	etroit Lior					_										
Date	Opp	W/L			olo Ass		· Yds		1 FL	Int-	Yas -	∪		F F	K - Y(Орр	W/L		Tot S	olo Asst		- Yds	_			Yds -1	TD F	D F	F FF	R - Yds	
Sept 10	@ SF	L	p S	4 6	5	0.0		0	0	0	0	0	0	•	0	•	0 Sept 1		L	p	1	1 0	0.0		0	0	0	0	0	0	0 (0 0	
Sept 16		L \\/		-	-	0.0		-	1	•	0	0	-	•	•	-	0 Sept 2		L	р	2	1 1	0.0		0	0	0	0	0	0	0 (0 0	
Sept 23	NE D-I	W	S	2	0 :	-		0	0	0	0	0	0	0	0	-	0 Sept 2		W	p	3	2 1	0.0		0	0	0	0	0	0	0 (0 0	-
Sept 30	@ Dal	L	S	-	3 (0	2	0	0	0	0	1	0	-	0 Oct 4	NO	L	p	1	0 1	0.0		0	0	0	0	0	0	0 (0 (0
Oct 7	GB	W	S	4	4 (1.0		1	0	0	0	0	0	1	1	•	0 Oct 18	@ Jax	W	S	0	0 0	0.0		0	0	0	0	0	0	0 (0 (0
Oct 21	@ Mia	W	S	1	1 (0.		0	0	•	0	0	0	0	0	•	0 Oct 25	@ Atl	W	S	4	3 1	0.0		0	0	0	0	0	0	1 (0 0	
Oct 28	Sea	L	S	2	1	0.0		0	0	0	0	0	0	0	0	•	0 Nov. 1	Ind	L	р	4	2 2	0.0		0	1	0	0	0	0	0 (0 (
Nov. 4	@ Min	L	S	1	1 (1.0		0	0	0	0	0	0	•	0	•	0 Nov 8	@ Min	L	р	1	0 1	0.0		0	0	0	0	0	0	0 (
Nov 11	@ Chi	L	р	1	1 (0.0		1	1	U	U	U	U	0	U	•	0 Nov 1	Was	W	р	0	0 0	0.0	0.0	0	0	0	0	0	0	0 (0 0	0
Nov 18	Car	W	p	1	1 (•		0	0	0	0	0	0	•	0	•	0 Nov 22	@ Car	L	IA													
Nov 22	Chi	L	р	0	0 (•		0	0	0	0	0	0	•	-	-	0 Nov 20	Hou	L	IA													
Dec 2	LAR	L	р	2	2 (0	0	0	0	0	0	•	0	-	0 Dec 6	@ Chi	W	IA													
Dec 9	@ Ari	W	S	0	0 (0.	0.0	0	0	0	0	0	0	0	0	0	0 Dec 13		L	p	3	3 0	0.0		0	0	0	0	-	0	0 (0 0	0
Dec 16	@ Buf	L	IA							_							Dec 20	@ Ten						d on inju				19, 20)20				
Dec 23	Min					Place	d on inju	red rese	rve or		18, 2			_			Totals		5-8	10/1	19	12 7	0.0	0.0	0	1	0	0	0	0	1 (0 0	0
Totals		5-9	13/8	27	22	3.	14.0	2	4	0	0	0	0	2	1	0	0																
			13/8	27	22	3.	14.0	2	4	0	0	0	0	2	1	0	2021 [etroit Lior															
2019 De		s							·	•			•	_			2021 I Date	Орр			Tot S	olo Asst	SI	- Yds	QBP	TFL	Int-	Yds -1	TD F	PD F	F FF	R - Yds	SpT
2019 De	Орр	s W/L	P/S				14.0 c - Yds		·	•			•	_			2021 I Date DT Sept 1	Opp SF	W/L	IR	Tot S	olo Asst	SI	· Yds	QBP	TFL	Int-	Yds -1	TD F	PD F	F FF	R - Yds	SpT
2019 De Date Sept 8	Opp @ Ari	s W/L	P/S						·	•			•	_			2021 I Date Sept 1 Sept 2	Opp SF @ GB	W/L L L	IR IR	Tot S	olo Asst	SI	· Yds	QBP	TFL	Int-	Yds -1	TD F	PD F	F FF	R - Yds	SpT
2019 De Date Sept 8 Sept 15	Opp @ Ari LAC	s W/L T W	P/S IA IA						·	•			•	_			2021 I Date Sept 1 Sept 2 Sept 2	Opp SF @ GB Bal	W/L L L	IR IR IR	Tot S	olo Asst	SI	· Yds	QBP	TFL	Int-	Yds -1	TD F	PD F	F FF	R - Yds	SpT
2019 De Date Sept 8 Sept 15 Sept 22	Opp @ Ari LAC @ Phi	s W/L T W	P/S IA IA IA						·	•			•	_			2021 I Date Sept 1 Sept 2 Sept 2 Oct 3	Opp SF @ GB Bal @ Chi	W/L L L L	IR IR IR IR	Tot S	olo Asst	SI	· Yds	QBP	TFL	Int-	Yds -1	ΓD F	PD F	F FF	R - Yds	SpT
2019 De Date Sept 8 Sept 15 Sept 22 Sept 29	Opp @ Ari LAC @ Phi KC	s W/L T W W	P/S IA IA IA IA						·	•			•	_			2021 I Date Sept 1 Sept 2 Sept 2 Oct 3 Oct 10	Opp SF @ GB Bal @ Chi @ Min	W/L L L	IR IR IR IR IR	Tot S	olo Asst	SI	· Yds	QBP	TFL	Int-	Yds -1	TD F	PD F	F FF	R - Yds	SpT
2019 De Date Sept 8 Sept 15 Sept 22 Sept 29 Oct 14	Opp @ Ari LAC @ Phi KC @ GB	s W/L T W W L L	P/S IA IA IA IA						·	•			•	_			2021 I Date Sept 1 Sept 2 Sept 2 Oct 3 Oct 10 Oct. 1	Opp SF @ GB Bal @ Chi @ Min Cin	W/L L L L L	IR IR IR IR IR IR	Tot S	olo Assi	SI	· Yds	QBP	TFL	Int-	Yds -1	TD F	PD F	F FF	R - Yds	SpT
2019 De Date Sept 8 Sept 15 Sept 22 Sept 29 Oct 14 Oct 20	Opp @ Ari LAC @ Phi KC @ GB Min	s W/L T W W L L	P/S IA IA IA IA IA IA	Tot S	olo Ass	: Si	c - Yds	QBP	·	Int-		-TD	•	FF	R - Yo	ds Sp	2021 II Date Sept 1 Sept 2 Sept 2 Oct 3 Oct 10 Oct. 1' Oct. 2	Opp SF @ GB Bal @ Chi @ Min Cin @ LAR	W/L L L L L	IR IR IR IR IR	Tot S					TFL	Int-	Yds -1	TD F	PD F	F FF	R - Yds	•
2019 Der Date Sept 8 Sept 15 Sept 22 Sept 29 Oct 14 Oct 20 Oct 27	Opp @ Ari LAC @ Phi KC @ GB Min NYG	s W/L T W W L L	P/S IA IA IA IA IA IA		olo Ass	: Si	• - Yds	QBP 0	TFL 1	Int-	Yds -	- TD	PD F	F F	R - Y 0	ds Sp	2021 I Date Sept 1 Sept 2 Sept 2 Oct 3 Oct 10 Oct. 1 Oct. 2 Oct 31	Opp SF GGB Bal GChi GMin Cin GLAR Phi	W/L L L L L	IR IR IR IR IR IR	Tot S	olo Assi	0.0		QBP 0	TFL 0	Int- '	Yds -1	0 O	PD F	0 (R - Yds	SpT 0
2019 Dev Date Sept 8 Sept 15 Sept 22 Sept 29 Oct 14 Oct 20 Oct 27 Nov 3	Opp @ Ari LAC @ Phi KC @ GB Min NYG @ Oak	s W/L T W W L L L	P/S IA IA IA IA IA S	Tot S	olo Ass	: Si	• - Yds	QBP	·	Int-		-TD	PD F	F F	R - Y 0	ds Sp	2021 I Date Sept 1 Sept 2 Sept 2 Oct 3 Oct 10 Oct. 1 Oct. 2 Oct 31 Oct 20 Oct 31 Oct 31 Oct 30 Oct 31 Oct 31	Opp SF GGB Bal GChi Min Cin GLAR Phi GPit	W/L L L L L L	IR IR IR IR IR IR	0 2	0 0	0.0) 0.0) 0.0	0 0	0 0	0 0	0 0	0 0	1 0	0 (0 C	0 0
2019 Der Date Sept 8 Sept 15 Sept 22 Sept 29 Oct 14 Oct 20 Oct 27 Nov 3 Nov 10	@ Ari LAC @ Phi KC @ GB Min NYG @ Oak @ Chi	s W/L T W W L L L	P/S IA	Tot S	olo Ass	: Si	• - Yds	QBP 0	TFL 1	Int-	Yds -	- TD	PD F	F F	R - Y 0	ds Sp	DT 2021 I Date Sept 1 Sept 2 Sept 2 Oct 3 Oct 10 Oct. 1 Oct. 2 Oct 3 Oct 10 Nov. 1 Nov. 2	Opp SF GBBal GChi GMin Cin GLAR Phi GPIt GCIC	W/L L L L L L	IR IR IR IR IR IR IR	0	0 0 1 1 0 0	0.0) 0.0) 0.0) 0.0	0 0 0	0 0 0	0 0 0	0 0 0	0 0 0	1 0	0 (0 0	0 0
2019 Dec Date Sept 8 Sept 15 Sept 22 Sept 29 Oct 14 Oct 20 Oct 27 Nov 3 Nov 10 Nov 17	@ Ari LAC @ Phi KC @ GB Min NYG @ Oak @ Chi Dal	s W/L T W W L L L L	P/S IA	Tot S	olo Ass	: Si	• - Yds	QBP 0	TFL 1	Int-	Yds -	- TD	PD F	F F	R - Y 0	ds Sp	2021 I Date Sept 1 Sept 2 Sept 2 Oct 3 Oct 10 Oct. 1 Oct. 2 Oct 31 Oct 20 Oct 31 Oct 31 Oct 30 Oct 31 Oct 31	Opp SF GBBal GChi GMin Cin GLAR Phi GPIt GCIC	W/L L L L L L	IR IR IR IR IR IR P	0 2	0 0 1 1 0 0	0.0) 0.0) 0.0	0 0 0	0 0 0	0 0 0	0 0 0	0 0 0	1 0	0 (0 C	0 0
2019 Dec Date Sept 8 Sept 15 Sept 22 Sept 29 Oct 14 Oct 20 Oct 27 Nov 3 Nov 10 Nov 17 Nov 24	Opp @ Ari LAC @ Phi KC @ GB Min NYG @ Oak @ Chi Dal @ Was	s W/L T W W L L W L L	P/S IA	Tot S	olo Ass	: S I	• - Yds	QBP 0 0	1 0	0 0	Yds -	0 0	PD F	0 0	0 0	0 0	2021 II Date Sept 1 Sept 2 Oct 33 Oct 11 Oct. 2 Oct 34 0 Nov. 1 Nov. 2 Nov. 2 Totals	Opp SF GBBal GChi GMin Cin GLAR Phi GPIt GCIC	W/L L L L L L L L	IR IR IR IR IR IR P	0 2	0 0 1 1 0 0	0.0 0.0 0.0 Place) 0.0) 0.0) 0.0 d on inju	0 0 0	0 0 0	0 0 0	0 0 0	0 0 0	1 0 0	0 (0 (0 (0 C	0 0 0
2019 Der Date Sept 8 Sept 15 Sept 22 Sept 29 Oct 14 Oct 20 Oct 27 Nov 3 Nov 10 Nov 17 Nov 24 Nov 28	Opp @ Ari LAC @ Phi KC @ GB Min NYG @ Oak @ Chi Dal @ Was Chi	s W/L W W L L W L L	P/S IA	Tot S	olo Ass	: SI	• - Yds	QBP 0	TFL 1	Int-	Yds -	- TD	PD F	0 0	0 0	0 0	2021 II Date Sept 1 Sept 2 Sept 2 Oct 3 Oct 11 Oct. 1 Oct. 2 Oct 31 Nov. 1 Nov. 2 Nov. 2 Totals	Opp SF @ GB Bal @ Chi @ Min Cin @ LAR Phi @ Pit @ Cle	W/L L L L L L L L L O-9-1	IR IR IR IR IR IR P P	0 2 0	0 0 1 1 0 0	0.0 0.0 0.0 Place) 0.0) 0.0) 0.0 d on inju	0 0 0 red rese	0 0 0 rve on	0 0 0 1 Nov.	0 0 0 23, 20	0 0 0	1 0 0	0 (0 (0 (0 (0 (0 (0 0 0
2019 Der Date Sept 8 Sept 15 Sept 22 Sept 29 Oct 14 Oct 20 Oct 27 Nov 3 Nov 10 Nov 17 Nov 24 Nov 28 Dec 8	@ Ari LAC @ Phi KC @ GB Min NYG @ Oak @ Chi Dal @ Was Chi @ Min	s W/L T W W L L W L L	P/S IA	Tot S	olo Ass	0.4 0.4	0 0.0 0 0.0 0 0.0	QBP 0 0	1 0 0	0 0	9 0 0 0	0 0	PD F	0 0	0 0	0 0	2021 II Date Sept 1 Sept 2 Sept 2 Oct 3 Oct 11 Oct. 1 Oct. 2 Oct 31 Nov. 1 Nov. 2 Nov. 2 Totals	Opp SF GBBal GChi GMin Cin GLAR Phi GPIt GCIC	W/L L L L L L T T Titans	IR IR IR IR IR IR P P P 3/0	0 2 0	0 0 1 1 0 0	0.0 0.0 0.0 Place 0.0	0.0 0.0 0.0 0.0 d on inju	0 0 0 red rese 0	0 0 0 rve on	0 0 0 Nov.	0 0 0 23, 20 0	0 0 0 0 0 0 21	1 0 0	0 (0 (0 (0 (0 (0 (0 (0 (0 (0 (0 (0 (0 (0	0 (0 0 (0 0 (0	0 0 0
2019 Der Date Sept 8 Sept 15 Sept 22 Sept 29 Oct 14 Oct 20 Nov 3 Nov 10 Nov 17 Nov 24 Nov 28 Dec 8 Dec 15	Opp @ Ari LAC @ Phi KC @ GB Min NYG @ Oak @ Chi Dal @ Was Chi	s W/L T W W L L L L L	P/S IA	Tot S	4 (0 ·	: Si 0.0	0.00 0.00 0.00	QBP 0 0	1 0 0	0 0	9 0 0 0	0 0	1 0 0	0 0 0	0 0 0	0 0	2021 II Date Sept 1 Sept 2 Sept 2 Oct 3 Oct 11 Oct. 1 Oct. 2 Oct 31 Nov. 1 Nov. 2 Nov. 2 Totals	Opp SF @ GB Bal @ Chi @ Min Cin @ LAR Phi @ Pit @ Cle	W/L L L L L L T T Titans	IR IR IR IR IR IR P P P 3/0	0 2 0	0 0 1 1 0 0	0.0 0.0 0.0 Place 0.0	0.0 0.0 0.0 0.0 d on inju	0 0 0 red rese 0	0 0 0 rve on	0 0 0 Nov.	0 0 0 23, 20 0	0 0 0 0 0 0 21	1 0 0	0 (0 (0 (0 (0 (0 (0 (0 (0 (0 (0 (0 (0 (0	0 (0 0 (0 0 (0	0 0 0
2019 Der Date Sept 8 Sept 15 Sept 22 Sept 29 Oct 14 Oct 20 Oct 27 Nov 3 Nov 10 Nov 17 Nov 24 Nov 28 Dec 8	@ Ari LAC @ Phi KC @ GB Min NYG @ Oak @ Chi Dal @ Was Chi @ Min	s W/L T W W L L L L L	P/S IA	Tot S	olo Ass	: Si 0.0	0 0.0 0 0.0 0 0.0 0 0.0	QBP 0 0	1 0 0	0 0	9 0 0 0	0 0	1 0 0	0 0 0	0 0 0	0 0	2021 I Date Sept 1 Sept 2 Sept 2 Oct 3 Oct 10 Oct. 1 Oct. 2 Oct 31 Nov. 1 Nov. 2 Nov. 2 Totals 0 2021 I	Opp SF @ GB Bal @ Chi @ Min Cin @ LAR Phi @ Pit @ Cle Chi	W/L L L L L L T T Titan: W/L	IR IR IR IR IR IR P P P 3/0	0 2 0	0 0 1 1 0 0	0.0 0.0 0.0 Place 0.0	0.0 0.0 0.0 0.0 d on inju 0.0	0 0 0 red rese 0	0 0 0 rve on	0 0 0 Nov.	0 0 0 23, 20 0	0 0 0 0 0 021	1 0 0	0 (0 (0 (0 (0 0 (0 0 (0	0 0 0 0 0 C SpT
2019 Der Date Sept 8 Sept 15 Sept 22 Sept 29 Oct 14 Oct 20 Nov 3 Nov 10 Nov 17 Nov 24 Nov 28 Dec 8 Dec 15	@ Ari LAC @ Phi KC @ GB Min NYG @ Oak @ Chi Dal @ Was Chi @ Min	s W/L T W W L L L L L	P/S IA	Tot S	4 (0 ·	: Si 0.0	0.00 0.00 0.00	QBP 0 0 0 red rese	1 0 0	0 0 0 0 Dec.	0 0 0	0 0 0	1 0 0	0 0 0	0 0 0	0 0	2021 I Date Sept 1 Sept 2 Sept 2 Oct 3 Oct 10 Oct. 1' Oct. 2: Oct 31 0 Nov. 1 Nov. 2 Nov. 2 Totals 0 2021 I Date	Opp SF SF G G GB G GB G Chi G Min Cin G LAR Phi G Cle G Chi G Che Chi Chy	W/L L L L L L T Titan: W/L W	IR IR IR IR IR IR P P 7 3/0	0 2 0 2	0 0 1 1 0 0 1 1	0.0 0.0 0.0 Place 0.1	0.0 0.0 0.0 0 0.0 d on inju 0 0.0	0 0 0 red rese 0	0 0 0 vrve on 0	0 0 0 Nov. 0	0 0 0 23, 20 0	0 0 0 021 0	1 0 0 1	0 (0 (0 (0 (0 (0 (0 0 0 0 0 0 SpT

Da'SHAWN HAND'S NFL STATISTICS																			
REGULAR SEASON				TACKLES							INT	ERCE	PTIOI	NS		FUMBLES			
Year	Team	GP	GS	Tot	Solo	Asst	Sk	Yds	QBP	TFL	No	Yds	Lg	TD	PD	FF	FR	Yds	SpT
2018	Detroit	13	8	27	22	5	3.0	14.0	2	4	0	0	0	0	0	2	1	0	0
2019	Detroit	3	2	6	4	2	0.0	0.0	0	1	0	0	0	0	1	0	0	0	0
2020	Detroit	10	1	19	12	7	0.0	0.0	0	1	0	0	0	0	0	1	0	0	0
2021	DET/TEN	4	0	2	1	1	0.0	0.0	0	0	0	0	0	0	1	0	0	0	0
NFL Totals 30		30	11	54	39	15	3.0	14.0	2	6	0	0	0	0	2	3	1	0	0

Single-Game Highs

Tackles - 6 at San Francisco (9/16/18)

Sacks - 1 (Three times, last at Chicago 9/11/18)

Pass Defensed - 1 (Twice, last vs. Philadelphia 10/31/21)

Forced Fumbles - 1 (Three times, last at Atlanta 10/25/20)

Fumble Recoveries - 1 vs. Green Bay (10/7/18)



25 HASSAN HASKINS

RUNNING BACK • 6'2" • 228 LBS • COLLEGE: MICHIGAN ACQUIRED: 4TH ROUND - 2022 • NFL EXPERIENCE: ROOKIE

HOMETOWN: ST.LOUIS, MO.

GAMES PLAYED/GAMES STARTED: 0/0 (PLAYOFFS: 0/0)



PRO: The Titans selected Hassan Haskins in the fourth round (131st overall) of the 2022 NFL Draft. The 6-foot-2-inch, 228-pounder is a stout running back that has a physical, grinding approach to his carries that wears down opposing defenses. The St. Louis, Mo., native gets the most out of his rushes as evidence by only having six negative rushing yards during his senior campaign. He is also a reliable ball carrier with no fumbles during his collegiate career. Haskins recorded 2,324 rushing yards and 30 scores in his four seasons in Ann Arbor.

CAREER HIGHLIGHTS:

- In 2021, Haskins was named first-team All Big Ten after rushing 270 times for 1,327 yards with a school-record 20 rushing touchdowns.
- As a senior, Haskins enjoyed quite the final game against rival Ohio State, posting a career-best 169 rushing yards while tying a Michigan record with five rushing touchdowns. His five rushing scores against the Buckeyes are the most for any opponent ever against Ohio State.
- Haskins had only 26 negative rushing yards his entire career and did not fumble in 452 rushing attempts.

TITANS TIDBITS:

- Hassan's brother, Maurice Alexander, was a fourth-round pick by the Rams in 2014 and has also played for the Seahawks and Bills.
- Haskins was also a defensive standout in high school. He registered 21 sacks in his final two prep seasons and actually practiced at linebacker during part of his freshman season at Michigan.
- Haskins' hidden talent is that he can do a standing backflip.

CAREER TRANSACTIONS:

• The St. Louis, Mo., native was selected by the Titans in the fourth round (131st overall) of the 2022 NFL Draft.

COLLEGE:

• During four seasons at Michigan, Haskins appeared in 36 career games with 22 starts at running back and carried the ball 452 times for 2,324 yards and scored 30 rushing touchdowns. Named 2021 first-team All-Big Ten and earned honorable mention all-conference in 2019 and 2020. Registered 10 career 100-yard rushing games. Became the 24th running back in school history to surpass 2,000 rushing yards. Had only 26 negative rushing yards his entire career and did not fumble in 452 rushing attempts.

AS A SENIOR (2021), started all 14 games at running back and carried the ball 270 times for 1,327 yards and scored a school-record 20 rushing touchdowns. Added 18 receptions for 131 yards. Posted four 150-yard rushing efforts and six overall games with more than 100 rushing yards. Had only six negative rushing yards all season. Selected All-Big Ten first team by the coaches and media and Associated Press All-American third team. Received Michigan's Offensive Player of the Year award and was voted by his teammates as the Toughest Player Award winner. Credited with 96 runs resulting in a first down (No. 1 in FBS) and forced 50 missed tackles. Ranked fourth in the NCAA in rushing touchdowns (20) and broke former Wolverine Ron Johnson's school record of 19 which was set in 1968.

- Against Washington (9/11), racked up a then career-high 155 rushing yards on 27 carries with a touchdown.
- At Nebraska (10/9), totaled 123 rushing yards on 21 carries with two touchdowns.
- Against Northwestern (10/23), led the team with 23 carries for 110 yards and two touchdowns.
- Against Indiana (11/6), produced then career high numbers with 27

carries for 168 yards and a touchdown, while adding a 20-yard catch.

- At Penn State (11/13), gained over 200 all-purpose yards, rushing a career-high 31 times for 156 yards while adding 45 yards receiving.
- Against Ohio State (11/27), posted a career-best 169 rushing yards on 28 carries and tied a Michigan record with five rushing touchdowns. His five rushing scores against the Buckeyes are the most for any opponent ever against Ohio State. Was named the Big Ten Offensive Player of the Week for his performance against the Buckeyes.
- Against Iowa (12/4), rushed 17 times for 56 yards and two touchdowns in the Big Ten Championship Game victory. Added three receptions for 22 yards against the Hawkeyes.

AS A JUNIOR (2020), saw action in six games with two starts and received All-Big Ten honorable mention from the coaches and media. Was the team's leading rusher with 375 yards on 61 carries and a team-high six rushing scores. Produced back-to-back 100-yard rushing efforts to conclude the abbreviated campaign.

- At Minnesota (10/24), led the team with two touchdowns and 82 rushing yards on six carries with a career-long 66-yard run.
- Against Michigan State (10/31), posted eight carries for 56 yards with one rushing score.
- At Rutgers (11/21), handled 25 carries and produced 109 yards with one touchdown in his first starting assignment of the season.
- Against Penn State (11/28), started in the backfield, gaining 101 yards on 17 carries with a pair of two-yard rushing touchdowns.

AS A SOPHOMORE (2019), played in 13 games and started six contests at tailback. Named the Most Improved Player on offense and received All-Big Ten honorable mention from the coaches and media. Was the team's second-leading rusher with 121 carries for 622 yards with four touchdowns. Caught six passes for 40 yards out of the backfield.

- At Illinois (10/12), rushed for 125 yards on 12 carries and scored his first career touchdown on a 29-yard run to open the scoring against the Illini. Amassed three 20-yard-plus runs in the contest (29, 28 and 24).
- Against Notre Dame (10/26), made his first career start and racked up 149 yards on 20 carries, including a long run of 49 yards.
- At Maryland (11/2), started and produced 60 yards and one score on 13 carries
- Against Ohio State (11/30), gained 78 yards on 12 carries with a touchdown, while adding a nine-yard catch.

AS A TRUE FRESHMAN (2018), earned first varsity letter after playing in three contests. Spent time working with both the running backs and linebackers during the season.

• Majored in American culture at Michigan.

- Attended Eureka Senior (St. Louis, Mo.) High School and helped lead the team to the 2017 6A State semifinals.
- Selected the 2017 Missouri Football Coaches Association Class 6A Offensive Player of the Year as well as USA Today's Missouri Offensive Player of the Year. Named 2017 Class 6A first-team all-state running back by the Missouri Football Coaches Association and Missouri Media.
- Was a two-time Suburban West American Offensive Player of the Year (2016-17). Selected to the 2017 St. Louis Dispatch All-Metro first team as a senior and earned second-team honors at running back as a junior.
- As a senior (2017), rushed 255 times for 2,197 yards and 31 touchdowns, averaging 8.6 yards per carry. Rushed for 100 yards or more in 12 of 13 contests, including five games with 200 or more rushing yards. Also caught

12 passes for 165 yards and two touchdowns and returned a punt 50 yards for a touchdown. Added 25 tackles with nine sacks and two fumble recoveries on defense.

- As a junior (2016), rushed 242 times for 1,509 yards and 19 touchdowns.
 Posted nine 100-yard rushing efforts during the season, including seven straight games. Caught 36 passes for 294 yards and two touchdowns.
 Also registered 34 tackles and 12 sacks.
- Also played basketball and track in high school, finishing second in the high jump in the state championships.
- Follow Haskins on Twitter at @h2_3125 and on Instagram at @h2_2535.
- · Son of Hassan Haskins and Lynette McAlpine.
- · His nickname is H2.
- Born Hassan Askiali Haskins Jr. on Nov. 26, 1999 in St. Louis, Mo.

HASSAN HASKINS' COLLEGE STATISTICS														
					RUSI	HING	RECEIVING							
Year	Team	GP	GS	Att	Yds	Avg	Lg	TD	No	Yds	Avg	Lg	TD	
2018	Michigan	3	0	0	0	-	0	0	0	0	-	0	0	
2019	Michigan	13	6	121	622	5.1	49	4	6	40	6.7	19	0	
2020	Michigan	6	2	61	375	6.1	66	6	0	0	-	0	0	
2021	Michigan	14	14	270	1,327	4.9	62	20	18	131	7.3	20	0	
Colleg	ge Totals	36	22	452	2,324	5.1	66	30	24	171	7.1	20	0	

Single-Game Highs

Rushes - 33 at Penn State (11/13/21)

Rushing Yards - 169 vs. Ohio State (11/27/21)

Long Rush - 66 at Minnesota (10/24/20)

Rushing Touchdowns - 5 vs. Ohio State (11/27/21)

Receptions - 5 at Penn State (11/13/21)

Receiving Yards - 45 at Penn State (11/13/21)

Long Reception - 20 vs. Indiana (11/6/21)

Additional Statistics

Special Teams Tackles - 2 (2019), 1 (2020), 2 (2021)

Misc. Tackles - 3 (2019), 1 (2020), 2 (2021)



22 DERRICK HENRY

RUNNING BACK • 6'3" • 247 LBS • COLLEGE: ALABAMA

ACQUIRED: 2ND ROUND - 2016 • NFL EXPERIENCE (NFL/TITANS): 7/7

HOMETOWN: YULEE, FLA.

GAMES PLAYED/GAMES STARTED: 86/55 (PLAYOFFS: 7/7)



Pro Bowl: 2019, 2020



Captain: 2020, 2021



Community Man of the Year: 2021

PRO: The Titans selected Heisman Trophy winner Derrick Henry in the second round of the 2016 NFL Draft out of the University of Alabama. The 6-foot-3-inch, 247-pounder is a powerful, downhill runner who displays tremendous speed and balance. The Yulee, Fla., native led the NFL from 2017 to 2021 in rushing yards (6,307), rushing touchdowns (60), rushing yards per game (88.8) and rushing attempts of 10-plus yards (160). In 2021, he led the NFL with 937 rushing yards and 10 rushing touchdowns in the first eight weeks of the season before missing the final nine games of the regular season. In 2020, Henry secured the NFL's rushing title for the second consecutive year after recording 2,027 rushing yards and 17 rushing touchdowns, becoming the eighth player in NFL history to eclipse 2,000 rushing yards in a season. In 2019, Henry was the NFL's leading rusher with 1,540 yards and 16 rushing scores. He racked up 5,860 rushing yards and scored 55 rushing touchdowns during his first five NFL seasons, including consecutive 1,000-yard seasons each year from 2018-20. At Alabama, the Heisman Trophy winner set numerous school and SEC records while leading his team to a National Championship in 2015.

CAREER HIGHLIGHTS:

- In 2021, Henry led the NFL with 937 rushing yards and 10 rushing touchdowns in the first eight weeks of the season before missing the final nine games of the regular season with a foot injury. He returned to start in the team's divisional playoff contest and rushed for 62 yards and one score.
- From 2017-2021, Henry led the NFL in rushing yards (6,307), rushing touchdowns (60), rushing yards per game (88.8) and rushing attempts of 10-plus yards (160).
- Entering 2022, his 6,797 career rushing yards ranked fourth in franchise annals behind Eddie George (10,009), Earl Campbell (8,574) and Chris Johnson (7,965). Henry's career rushing touchdowns (65) ranked second behind only Campbell (73).
- Entering 2022, Henry ranked second in franchise postseason history for career rushing attempts (156), rushing yards (732), and tied for third in rushing touchdowns (four).
- In 2020, Henry was named the NFL Offensive Player of the Year, Associated Press first-team All-Pro, and FedEx Ground Player of the Year for the second consecutive season after leading the NFL with a franchise-record 2,027 rushing yards, becoming the eighth player in NFL history to eclipse 2,000 rushing yards in a season. His 2,027 rushing yards gave him the fifth-highest total in NFL history behind Eric Dickerson's 2,105 (1984), Adrian Peterson's 2,097 (2012), Jamal Lewis' 2,066 (2003) and Barry Sanders' 2,053 (1997). Henry broke Chris Johnson's franchise mark of 2,006 rushing yards in 2009.
- Additionally, in 2020 he earned first-team All-Pro honors from Pro Football Focus, Pro Football Writers of America and Sporting News and was the 101 Awards AFC Offensive Player of the Year.
- Henry became the first player to lead the NFL in rushing yards in consecutive seasons (2019-20) since LaDainian Tomlinson (2006-07).
- In 2020, Henry became the fifth all-time NFL player to lead the NFL in rushing yards, attempts and rushing touchdowns in consecutive seasons. The last to do so prior to Henry was Cleveland's Leroy Kelly from 1967 to 1968. The only other players to achieve it are Jim Brown (1958-59), Steve Van Buren (1947-49) and Bill Paschal (1943-44).
- In 2020, Henry recorded three 200-yard rushing games in a season, becoming the fifth player in NFL history to do so, joining Earl Campbell (four in 1980), O.J. Simpson (1973), Tiki Barber (2005) and Jay Ajayi (2016). He became the first player in NFL history with five career games with at least 200 rushing yards and two rushing touchdowns.
- In the 2020 regular season finale at Houston (1/3/21), set the franchise

record with 250 rushing yards, breaking his own club record of 238 rushing yards (12/6/18 vs. Jacksonville). Henry's 250 rushing yards tied for the 13th-best single-game total in the NFL since 1948.

- Henry set a career high with 17 rushing touchdowns in 2020, finishing with the second-best total in franchise history behind Earl Campbell's 19 rushing touchdowns in 1979.
- In 2020, Henry totaled 1,221 rushing yards in road games, the most by any NFL running back since 1948. The previous high was held by Eric Dickerson (1,087 in 1984). Dating back to 2019, he had a streak of nine consecutive road games with at least 100 rushing yards, passing Chris Johnson (eight games from 2009-10) for the second-longest such streak in NFL history behind only Barry Sanders' 10-game road streak (from 1996-97).
- Henry totaled 2,141 scrimmage yards (2,027 rushing and 114 receiving) in 2020 to finish second in franchise history behind Chris Johnson's 2,509 scrimmage yards in 2009.
- Recorded 10 total 100-yard rushing games in 2020 to tie Earl Campbell (1980) for the third-most in franchise history. Only Campbell in 1979 (11) and Chris Johnson in 2009 (12) had more.
- Henry became the NFL's first player to rush for at least 175 and two touchdowns four times in a season in 2020.
- In 2020, Henry joined Terrell Davis (1997-98), Shaun Alexander (2004-05) and Larry Johnson (2005-06) as the only players in NFL history to rush for 1,500 yards and 15 touchdowns in two consecutive seasons.
- From 2019-20, Henry established a streak of 20 consecutive games in the regular season and playoffs with at least 18 rushing attempts, the second-longest streak of its kind in the NFL since 1948. The only player with more consecutive 18-carry games in the regular season and postseason was Emmitt Smith, whose streak was 23 games with the Dallas Cowboys from 1995 to 1996.
- In 2020, he became the first player in NFL history to produce more than one overtime touchdown run in a season. He joined LaDainian Tomlinson as the NFL's only players with multiple career touchdown runs in overtime. Tomlinson had three during his career.
- In 2020, Henry joined Bo Jackson, Ahman Green, Chris Johnson and Lamar Miller as the only NFL players to record two career rushing touchdowns of at least 90 yards. Henry joined Miller (two 97-yard touchdown runs) as the only players to ever record multiple touchdown runs of at least 94 yards.
- In 2019, Henry was the NFL's leading rusher with a then career-best 1,540 rushing yards on a career-high 303 carries for a career-high 16 rushing touchdowns.
- In 2019, Henry received numerous awards and recognition, including the NFL's FedEx Ground Player of the Year, second-team All-Pro by the Associated Press and his first career Pro Bowl selection.
- In 2019, led the AFC, ranked third in the NFL, and led the team with a career-high 18 total touchdowns.
- Ranked second in the AFC and fourth in the NFL with a career-high 1,746 yards from scrimmage in 2019.
- In 2019, Henry recorded eight 100-yard rushing performances including the postseason.
- In 2019, moved into fifth place on the franchise's all-time rushing touchdowns list after passing Lorenzo White (29) against Kansas City (11/10/19). In the same game, Henry also became the ninth player in franchise history to reach 3,000 career rushing yards.
- In Week 17 of the 2019 season, he was named AFC Offensive Player of the Week after his performance at Houston (12/29/19), where he rushed a

season-high 32 times for a season-best 211 yards with three touchdowns | with 14 consecutive rushes to run out the clock. to secure the NFL's rushing title.

- In 2019, became the sixth player in franchise history with at least 12 touchdowns in two or more consecutive seasons.
- In 2019, joined Napoleon Kaufman (1997-99) and Robert Smith (1997-2000) as the only players in NFL history to record a rushing touchdown of at least 70 yards in three consecutive seasons.
- Passed Steve McNair (3,439 career rushing yards) for sixth place on the team's all-time rushing list, and later passed Hoyle Granger (3,514) for fifth place on the team's all-time rushing list in 2019.
- In 2019, Henry started all three of the team's playoff games and finished the postseason with 83 carries for a league-best 446 yards and two touchdowns, all of which set career-highs. His 446 rushing yards in the postseason ranked second in franchise playoff history behind Eddie George's 449 rushing yards during the 1999 playoffs.
- In 2019, during Wild Card Weekend at New England (1/4/20), Henry set a then-franchise playoff record with 182 rushing yards on 34 carries and a touchdown, which marked the second-most yards on the road in an NFL playoff game since 1950. The following week during the Divisional Round at Baltimore (1/11/20), set a franchise playoff record with 195 rushing yards on 30 carries.
- In 2018, Henry was named to the PFWA All-AFC team after setting then single-season career highs in carries (215), rushing yards (1,059), rushing long (99t), and touchdowns (12).
- 2018 marked Henry's first career 1,000-yard season. He finished sixth in the NFL in rushing yards.
- In 2018, named AFC Offensive Player of the Week for Week 13 after collecting a franchise-best 238 rushing yards with a franchise-tying four rushing touchdowns against Jacksonville on Thursday Night Football (12/6). In the same game, he scored four rushing touchdowns to tie the franchise's single-game record (Earl Campbell, Lorenzo White).
- In Week 13 of the 2018 season, recorded the second 99-yard touchdown run in NFL history (Tony Dorsett). The run also set the mark for the longest touchdown run in franchise history and tied for the longest scrimmage play in NFL history. He also became the second player in NFL history with a rushing touchdown of at least 90 yards and a rushing touchdown of at least 50 yards in the same game (Chris Johnson).
- In 2018, named AFC Offensive Player of the Month for December after registering 97 carries for 625 yards and eight touchdowns.
- In 2018, became the seventh NFL player since the 1970 AFL-NFL merger with at least four rushing touchdowns and at least 200 rushing yards in a game (Clinton Portis, Barry Sanders, Doug Martin, Jonas Gray, Mike Anderson and Corey Dillon). Henry became the first to accomplish the feat in fewer than 20 carries (17).
- In 2017, Henry led the Titans with 744 rushing yards on 176 carries, and he rushed for five touchdowns for the second consecutive season.
- In the team's Wild Card playoff victory at Kansas City on Jan. 6, 2018, Henry recorded a franchise postseason record of 191 scrimmage yards (156 rushing, 35 receiving), breaking a 57-year-old postseason record set on Jan. 1, 1961, when Billy Cannon had 178 scrimmage yards against the Los Angeles Chargers. Henry's 156 rushing yards ranked second in franchise postseason history (162 by Eddie George on Jan. 16, 2000).
- In 2016, Henry rushed for 490 yards and five touchdowns to become the third rookie for the franchise in the "Titans era" to score at least five touchdowns in a season, joining Vince Young (seven rushing touchdowns in 2006) and Chris Johnson (nine rushing and one receiving in 2008).
- · Despite playing just three seasons and not seeing extensive action in his first campaign at Alabama, Henry finished his career as the school's all-time rushing leader with 3,591 yards.
- As a senior in 2015, Henry claimed the Heisman Trophy and led his team to the College Football Playoff National Championship. He also won the Doak Walker and Maxwell Award and was selected as the Walter Camp Player of the Year after rushing for an Alabama and Southeastern Conference record 2,219 yards.

TITANS TIDBITS:

- In high school, Henry broke the 51-year-old national high school rushing record with 12,124 yards after compiling 4,261 rushing yards as a senior.
- Henry sealed an Iron Bowl victory with an epic, career-best 271 rushing yards against the Tigers in 2015. He put the Crimson Tide on his back by carrying the ball a school-record 46 times. His 271 rushing yards were 11 more yards than Auburn had in total offense (260). He ended the game

- · His late grandmother, Gladys Henry, helped raise him and played a key inspirational role in his development. In 2018, he fulfilled a promise to her and graduated from Alabama with his bachelor's degree. He has a portrait tattoo of her on his chest.
- Gladys Henry nicknamed him "Shocka" as a baby because he "shocked the whole family" when he was born.
- Henry has been growing out his hair since he was in elementary school.
- In 2021, Henry was named the Titans nominee for the Walter Payton Man of the Year. Henry is the founder of the Two All Foundation, which exists to level the playing field for today's youth by giving back to both the Nashville community and Henry's hometown of Yulee, Fla.

CAREER TRANSACTIONS:

 The Yulee, Fla., native was selected by the Titans in the second round (45th overall) the 2016 NFL Draft.

SEASON RECAPS:

2021 (8/8, 1/1): Honored as the team's Walter Payton Man of the Year nominee. Started the first eight games of the season and led the NFL with 937 rushing yards, 1,091 yards from scrimmage, 10 touchdowns and 56 total first downs before being placed on injured reserve on Nov. 1. Hauled in 18 receptions for 154 yards. Missed the final nine regular season games before returning as a starter for the postseason contest and rushing for 62 yards on 20 carries with a touchdown. Has 28 career 100-yard rushing performances (including the playoffs), including five in 2021 (at SEA, vs. IND, at NYJ, at JAX, vs. BUF). Henry joined Eddie George (10,009), Earl Campbell (8,574) and Chris Johnson (7,965) as the only players in franchise history to reach 6,000 career rushing yards. Led the team in rushing yards eight times in 2021 (vs. ARI, at SEA, vs. IND, at NYJ, at JAX, vs. BUF, vs. KC, at IND). Tied for the team lead in receptions once in 2021 (at SEA). Ranks second in franchise history with 65 career rushing touchdowns.

- Against Arizona (9/12), carried the ball 17 times for 58 yards and hauled in three passes for 19 yards.
- At Seattle (9/19), named AFC Offensive Player of the Week after leading the team with 182 rushing yards on a career-high 35 carries with three touchdowns. Snared a career-best six receptions for 55 yards. Kept the Titans' first touchdown drive alive with a four-yard run on third-and-one in the third quarter. Became the fourth player in NFL history with 10 career games with at least 150 rushing yards and two rushing touchdowns, joining Jim Brown (13), LaDainian Tomlinson (12) and Barry Sanders (10). Cut the Seahawks' lead to 24-16 with a nine-yard touchdown run in the third stanza. On his first touchdown of the day, he passed Chris Johnson (58) for third place on the team's all-time touchdowns list. Rumbled for a 60-yard touchdown run down the left sideline early in the fourth quarter. Converted a key third-and-one late in the fourth quarter with a four-yard run down to the Seahawks' one-yard line. Tied the score at 30-30 with a oneyard touchdown plunge with 29 seconds remaining in regulation. Rushed four times for 21 yards during the game-winning scoring drive in overtime.
- Against Indianapolis (9/26), led the team with 113 rushing yards on 28 carries. Snared three receptions for 31 yards. Extended the Titans' second touchdown drive with an eight-yard run on third-and-one in the second quarter. Made it a two-possession game at 22-13 with a two-point conversion run in the fourth quarter.
- At N.Y. Jets (10/3), led the team with 157 rushing yards on 33 carries with a score. Became the third player in NFL history with at least 150 rushing yards in three consecutive road games, joining Earl Campbell and O.J. Simpson. Hauled in two passes for 20 yards out of the backfield. Rushed four times for 50 yards during the Titans' initial touchdown drive. Gave the Titans a 17-10 lead with a one-yard touchdown plunge early in the fourth quarter.
- At Jacksonville (10/10), led the team with 130 rushing yards on 29 carries with three rushing scores. Increased the Titans' lead to 14-6 with a oneyard touchdown plunge on the first play of the second quarter. Made the score 31-13 with a nine-yard touchdown run in the third stanza. Sealed the victory with a 10-yard touchdown jaunt late in the fourth quarter. With his first rushing touchdown of the day, he became the third player in franchise history to reach 60 rushing touchdowns, joining Earl Campbell (73) and Eddie George (64).
- Against Buffalo (10/18), named AFC Offensive Player of the Week for the second time in 2021. Carried the ball 20 times for a team-best 143 rushing yards with three rushing scores, while setting a career-best with his fifth consecutive 100-yard rushing performance. Joined Eric Dickerson as

the NFL's only players since 1960 with 750 rushing yards and 10 rushing touchdowns in the first six games of a season. Hauled in two passes for 13 yards. Gave the Titans a 7-6 lead with a 76-yard touchdown run up the middle in the second quarter. It was the third-longest touchdown run of his career. The run was his fourth career rushing touchdown of at least 75 yards and his fifth overall touchdown of at least 75 yards (one receiving). Helped the Titans re-gain the lead with a three-yard touchdown rumble off left tackle in the third quarter. Scored the eventual game-winning touchdown on a 13-yard blast off left tackle in the fourth quarter. Passed Eddie George (64) for second place on the franchise rushing touchdowns list.

- Against Kansas City (10/24), led the team with 86 rushing yards on 29 carries. Threw his first career regular season touchdown pass. Hauled in two receptions for 16 yards. Gave the Titans an early 7-0 lead with a five-yard touchdown pass to MyCole Pruitt in the first quarter. Extended the Titans' final scoring drive with a four-yard run on third-and-one late in the second quarter.
- At Indianapolis (10/31), led the team with 68 rushing yards on 28 carries.
 Of all players in NFL history with a 2,000-yard rushing season, his 937 rushing yards in 2021 are the most of any player in their first eight games in the season after hitting the 2,000-yard mark. Kept a Titans' fourth-quarter scoring drive alive with a three-yard run on third-and-one early in the final quarter.
- Against Cincinnati (1/22), returned to the lineup for the first time since
 Oct. 31 and rushed 20 times for 62 yards with a touchdown. Ranks second
 in franchise postseason history with 732 career rushing yards. Evened
 the score at 6-6 by taking a direct snap and rumbling for a three-yard
 touchdown run in the second quarter.

2020 (16/16, 1/1): Named NFL Offensive Player of the Year, selected Associated Press first-team All-Pro and named to his second career Pro Bowl. Name NFL's FedEx Ground Player of the Year for the second consecutive season. Started all 16 games and led the NFL with a franchise-record 2,027 rushing yards becoming the eighth player in NFL history to eclipse 2,000 rushing yards in a season. Became the first player since LaDainian Tomlinson (2006-07) to lead the NFL in rushing yards in consecutive seasons. Became the fifth all-time NFL player to lead the NFL in rushing yards, attempts and rushing touchdowns in consecutive seasons and the first since 1967-68. Led the NFL with 2,141 yards from scrimmage which ranks second in franchise history. Led the NFL with a career-high 17 rushing touchdowns. Started the postseason contest and rushed 18 times for 40 yards with three receptions for 11 yards. Led the team in rushing vards 17 times in 2020 (at DEN, vs. JAX, at MIN, vs. BUF, vs. HOU, vs. PIT, at CIN, vs. CHI, vs. IND, at BAL, at IND, vs. CLE, at JAX, vs. DET, at GB, at HOU, vs. BAL). Named AFC Offensive Player of the Month for October after averaging a league-high 114.7 rushing yards per game, totaling an AFC-high 344 yards on 61 attempts and scoring an NFL-best five rushing touchdowns. Became the third player in franchise history to rush for 1,200 yards and 10 touchdowns in at least two consecutive seasons. Passed Lorenzo White (4,079 career rushing yards) for fourth place on the franchise's all-time rushing list at Minnesota (9/27/20). Became the fourth player in franchise history to hit 40 career rushing touchdowns at Minnesota (9/27/20). Registered his 50th career touchdown (rushing and receiving) at Baltimore (11/22/20), becoming the fifth player in franchise history to score at least 50 career touchdowns of any kind. Became the first player in NFL history with multiple game-winning overtime touchdowns in a single season (vs. HOU, at BAL). Went over the 5,000-yard career rushing mark and became the fourth player in franchise history to reach the plateau at Indianapolis (11/29/20). Logged his fourth career game with at least 200 rushing yards and two touchdowns at Jacksonville (12/13/20), becoming the NFL's first player to record four such performances, breaking Jim Brown's NFL record of three games that was later matched by Barry Sanders and LaDainian Tomlinson. Became the NFL's fifth player to rush for at least 175 and two touchdowns three times in a season, joining Baltimore's Jamal Lewis (2003), the New York Giants' Joe Morris (1986), San Diego's LaDainian Tomlinson (2006) and Miami's Ricky Williams (2002).

- At Denver (9/14), led the team with 116 rushing yards on 31 carries.
 Caught three passes for 15 yards out of the backfield. Became the third player in franchise history to record 10 consecutive regular season games with at least 80 scrimmage yards. Extended the Titans' initial scoring drive with an 11-yard rush on third-and-one in the second quarter.
- Against Jacksonville (9/20), rushed 25 times for 84 yards. Became the second player in franchise history to record 11 consecutive regular season games with at least 80 scrimmage yards. Extended the Titans' third

touchdown drive with a seven-yard run on third-and-three in the second quarter.

- At Minnesota (9/27), rushed 26 times for 119 yards with two touchdowns. Snared two passes for 11 yards. Extended the Titans' scoring drive in the second quarter with a one-yard rush on fourth-and-one. Cut the Vikings' lead to 24-19 with a one-yard touchdown plunge in the third quarter. Gave the Titans a 25-24 lead with a one-yard touchdown rumble late in the third stanza.
- Against Buffalo (10/13), started at running back and carried the ball 19 times for 57 yards with two touchdowns. It was his 10th career game with at least two rushing touchdowns. Caught one pass for six yards. Gave the Titans a 14-7 advantage with a one-yard touchdown plunge on the third play of the second quarter. Increased the Titans lead to 35-16 with a nine-yard touchdown jaunt off right end in the final quarter.
- Against Houston (10/18), named AFC Offensive Player of the Week after recording 22 carries for a team-best 212 yards and two touchdowns, recording his third career 200-yard rushing game. His 212 rushing yards rank fifth in franchise history, and he now owns three of the top six single-game rushing performances in team annals. Kickstarted the Titans' second touchdown drive with a 34-yard run up the middle in the first quarter. Extended the Titans' second touchdown drive with a two-yard rumble on third-and-one in the opening quarter. Allowed the Titans to regain the lead with a 94-yard touchdown run in the fourth quarter. Became the fifth NFL player to record two career rushing touchdowns of 90 or more yards. Kickstarted the Titans' game-winnng drive with a 53-yard catch-and-run down the right sideline in overtime. Sealed the 42-36 victory with a game-winning five-yard touchdown run out the Wildcat formation in overtime.
- Against Pittsburgh (10/25), started at running back and rushed 20 times for 75 yards with a score. Caught two passes out of the backfield. Cut the Steelers lead to 27-24 with a one-yard touchdown plunge in the fourth quarter.
- At Cincinnati (11/1), led the team with 112 rushing yards on 18 carries with a score. Rushed seven times for 46 yards during the Titans' initial scoring drive in the second quarter. Extended the Titans initial touchdown drive with a four-yard run on third-and-one. Cut the Bengals' lead to 10-7 with a three-yard touchdown jaunt off right guard in the second quarter. Kept the Titans' second touchdown drive alive with a seven-yard run on third-and-one in the fourth quarter.
- Against Chicago (11/8), rushed 21 times for a team-high 68 yards. Extended the Titans' first touchdown drive with a two-yard run on third-and-two in the second quarter. Kickstarted the Titans' final touchdown drive with a 26-yard jaunt off right end in the fourth quarter.
- Against Indianapolis (11/12), led the team with 103 rushing yards on 19 carries. Hauled in one pass for six yards.
- At Baltimore (11/22), carried the ball 28 times for 133 yards with the gamewinning score, his 50th career touchdown. Extended a Titans' scoring drive with a three-yard run on third-and-one late in the second quarter. Ran for a 24-yard gain in the fourth quarter, which put him over the 1,000-yard rushing mark for the third consecutive season. Gave the Titans a 30-24 victory with a 29-yard game-winning, walkoff touchdown run in overtime.
- At Indianapolis (11/29), led the team with 178 rushing yards on 27 carries with three rushing scores. Extended his streak to eight consecutive regular season road games with at least 100 rushing yards. Registered his third career game with at least three rushing touchdowns. Caught two passes for seven yards. Gave the Titans an early 7-0 lead by taking a sweep lateral and sprinting 12 yards for the opening touchdown. Increased the Titans lead to 21-14 with a one-yard touchdown run off right end in the second quarter. On his second touchdown of the day, he passed Charlie Hennigan (51) for fourth place on the franchise's all-time touchdowns list. Kickstarted the Titans' fourth touchdown drive with a 31-yard jaunt off right tackle in the second stanza. Slashed his way to an 11-yard touchdown run and a 28-14 lead with less than two minutes remaining in the first half.
- At Jacksonville (12/13), carried the ball 26 times for 215 yards (8.3 avg.) with two touchdowns. Logged his fourth career game with at least 200 rushing yards and two touchdowns, becoming the NFL's first player to record four such performances, breaking Jim Brown's NFL record of three games that was later matched by Barry Sanders and LaDainian Tomlinson. Registered his ninth consecutive road game with at least 100 rushing yards. Caught two passes for seven yards out of the backfield. Increased the Titans lead to 14-3 with a 36-yard touchdown run up the middle late in the second quarter. Set up the Titans third touchdown of the day with a 47-yard scamper down to the Jaguars' five-yard line early in the third stanza. Gave the Titans a commanding 31-3 advantage with a one-yard touchdown plunge in the third quarter.
- Against Detroit (12/20), rushed 24 times for 147 yards with a touchdown.

Caught two passes for five yards. Gave the Titans an early 7-0 lead with a three-yard score off left end for his 15th rushing touchdown of the season. With the touchdown, he joined Terrell Davis (1997-98), Shaun Alexander (2004-05) and Larry Johnson (2005-06) as the only players in NFL history to rush for 1,500 yards and 15 touchdowns in two consecutive seasons. Set up a Titans' touchdown with a 33-yard run down to the Lions' three-yard line on third-and-one on the first play of the fourth quarter. Increased the Titans' lead to 32-18 with a two-point conversion plunge early in the fourth quarter.

- At Green Bay (12/27), rushed 23 times for 98 yards.
- At Houston (1/3), named AFC Offensive Player of the Week after carrying the ball 34 times for a franchise-record 250 rushing yards with two touchdowns in the Titans' division-clinching victory and in the process became the eighth player in NFL history to eclipse 2,000 rushing yards in a season. Became the first player in NFL history with five career games with at least 200 rushing yards and two rushing touchdowns. Gave the Titans a 10-3 lead with a 52-yard touchdown jaunt off right tackle on the first play of the second quarter. Set up the Titans' second touchdown of the afternoon with a 28-yard run to the Texans' one-yard line in the second stanza. Extended the Titans' lead to 24-9 with a six-yard touchdown run off left end in the third quarter. Set up a Titans' touchdown in the third quarter with a 45-yard rumble down the right sideline to the Houston five-yard line in the third quarter.
- Against Baltimore (1/10) in the Wild Card game, rushed 18 times for 40 yards and caught three passes for 11 yards.

2019 (15/15, 3/3): Named the NFL's FedEx Ground Player of the Year. Named second-team All-Pro by the Associated Press. Selected to his first career Pro Bowl. Started 15 games at running back and led the NFL with a career-best 1,540 rushing yards. Led the AFC, ranked third in NFL and led the squad with a career-high 18 total touchdowns. Hauled in 18 receptions for 206 yards with two receiving touchdowns. Ranked second in the AFC and fourth in the NFL with a career-best 1,746 yards from scrimmage. Has posted 24 rushing touchdowns in his past 20 regular season games, which leads the NFL in that time period. Finished with the fourth-best rushing yardage total in franchise history and second in franchise history with 16 rushing touchdowns. Was inactive for one contest. Started all three playoff contests and finished the postseason with 83 rushing attempts for a league-best 446 yards and two touchdowns. His rushing yardage total ranked second in franchise postseason history behind Eddie George's 449 rushing yards during the 1999 playoffs. Hauled in five passes for 21 yards and threw a three-yard touchdown pass. Led the team in rushing yards 17 times in 2019 (at CLE, vs. IND, at ATL, vs. BUF, at DEN, vs. LAC, vs. TB, at CAR, vs. KC, vs. JAX, at IND, at OAK, vs. HOU, at HOU, at NE, at BAL, at KC). Tied for the team lead in receptions once in 2019 (at BAL). With two rushing touchdowns against Kansas City (11/10/19), passed Lorenzo White (29) for fifth place on the franchise's all-time rushing touchdowns list. Became the sixth player in franchise history with at least 12 touchdowns in two or more consecutive seasons. With his 74-yard touchdown run against Jacksonville (11/24/19), he joined Napoleon Kaufman (1997-1999) and Robert Smith (1997-2000) as the only players in NFL history to record a rushing touchdown of at least 70 yards in three consecutive seasons. Passed Steve McNair (3,439 career rushing yards) for sixth place on the team's all-time rushing list and later passed Hoyle Granger (3,514) for fifth place on the team's all-time rushing list at Oakland (12/8/19). Set a franchise playoff record with 182 rushing yards at New England (1/4/20) and then reset it with 195 rushing yards at Baltimore (1/11/20).

- At Cleveland (9/8), started at running back and rushed a game-high 19 times for a team-best 84 yards with a touchdown. Snared one reception for a career-best 75-yard touchdown. It was his first career performance with a rushing touchdown and receiving touchdown in a game. Gave the Titans a 10-6 lead with a one-yard touchdown plunge in the second quarter. Answered a Browns touchdown with a 75-yard touchdown reception on a screen to give the Titans a 22-13 lead late in the third quarter.
- Against Indianapolis (9/15), started at running back and led the team with 82 rushing yards on 15 carries with a touchdown. Caught two passes for 12 yards. Gave the Titans a 14-13 lead with a one-yard touchdown plunge in the third stanza.
- At Atlanta (9/29), started at running back and led the team with 100 rushing yards on 27 carries. Hauled in one reception for eight yards out of the backfield.
- Against Buffalo (10/6), started at running back and led the team with 78 rushing yards on 20 carries with a touchdown. Rumbled for 24 yards on a rush off right end late in the first quarter. Evened the score at 7-7 with a one-yard touchdown plunge on third-and-one in the third quarter.

- Against L.A. Chargers (10/20), started at running back and led the team with 90 rushing yards on 22 rushes with a touchdown. Snagged one reception for 18 yards. Extended the Titans' lead to 23-13 with an 11-yard touchdown rumble off left end in the fourth quarter. On an eight-yard run in the fourth quarter, he passed Ronnie Coleman (2,769 career rushing yards) for ninth place on the franchise's all-time rushing list.
- At Carolina (11/3), started at running back and carried the ball 13 times for 63 yards with a touchdown. Snared three passes for 36 yards with a receiving score. During the Titans' initial touchdown drive in the third quarter, rushed seven times for 47 yards and finished the march with an eight-yard touchdown run up the middle. Cut the Panthers' lead to 24-14 with a 23-yard touchdown reception on a screen early in the final quarter.
- Against Kansas City (11/10), started at running back and rushed 23 times for a then-season-best 188 rushing yards with two touchdowns. Caught two passes for three yards. Gave the Titans a 20-19 with a 68-yard touchdown run up the middle in the third quarter. On his 68-yard touchdown, became the ninth player in franchise history to reach 3,000 career rushing yards. Cut the Chiefs' lead to 29-27 with a one-yard touchdown plunge midway through the fourth quarter.
- Against Jacksonville (11/24), started at running back and rushed 19 times for 159 yards with two touchdowns. Caught one pass for 16 yards. Set up the Titans' second touchdown with a pass to Jonnu Smith which drew a 16-yard pass interference penalty in the end zone in the third quarter. Broke the game open with a 74-yard touchdown run down the left sideline in the third quarter. Less than 30 seconds later after a Titans' fumble recovery on the ensuing kickoff, gave the team a commnading 28-3 lead with a seven-yard touchdown plunge.
- At Indianapolis (12/1), started at running back and carried the ball 26 times for 149 yards with a touchdown. Tied for the team lead with three receptions for 17 yards. Posted his third consecutive 100-yard+ rushing performance. Kept the Titans' opening touchdown drive alive with a three-yard run on third-and-one in the first quarter. Kickstarted the Titans' second touchdown march with a 34-yard run off right end in the third stanza. Cut the Colts lead to 17-14 with a 13-yard touchdown jaunt on fourth-and-one in the third guarter.
- At Oakland (12/8), started at running back and posted his fourth consecutive 100-yard rushing performance with a team-best 103 yards on the ground on 18 carries with two rushing scores. Caught one pass for six yards. Extended the Titans' first touchdown drive with a 12-yard rumble on third-and-one in the opening quarter. Evened the score at 7-7 with a 12-yard touchdown run off left end in the opening quarter. Gave the Titans a 28-21 lead with a 10-yard touchdown jaunt up the middle in the third stanza.
- At Houston (12/29), named AFC Offensive Player of the Week. Rushed a season-high 32 times for a season-best 211 yards with three touchdowns to become the NFL's leading rusher in 2019. Carried the ball seven times for 46 yards during the Titans' touchdown march to start the second half. Increased the Titans lead to 21-7 with a three-yard touchdown plunge in the third quarter. Gave the Titans a 28-14 advantage with a one-yard touchdown run early in the final stanza. Sealed the victory and captured the 2019 NFL rushing title with a 53-yard touchdown jaunt late in the fourth quarter.
- At New England (1/4), started at running back and led the team with a then franchise playoff record 182 rushing yards on 34 carries with a touchdown. Snared a 22-yard reception out of the backfield. Rushed for the second-most yards on the road in an NFL playoff game since 1950. Fueled the Titans' opening touchdown march with seven carries for 49 yards. Kickstarted the Titans' second touchdown drive with a 29-yard jaunt off right tackle in the second quarter. Set up the Titans' second touchdown with a 22-yard catch on a screen down to the Patriots' one-yard line late in the second quarter. Gave the Titans a 14-13 lead with a one-yard touchdown plunge late in the second stanza. Accounted for all 75 yards during the Titans' second touchdown drive.
- At Baltimore (1/11), started at running back. Collected a franchise postseason record 195 rushing yards on 30 carries and threw his first career touchdown pass. Tied for the team lead with two catches for seven yards. Set up the Titans' third touchdown of the afternoon with a 66-yard jaunt up the middle to the Ravens' six-yard line in the third quarter. Extended the Titans lead to 21-6 with a three-yard touchdown pass to Corey Davis out of the wildcat formation midway through the third stanza.
- At Kansas City (1/19), started at running back and rushed 19 times for 69 yards with a touchdown. Hauled in two passes for minus-eight yards. Gave the Titans a 10-0 lead with a four-yard touchdown run on a direct snap in the first quarter. Extended the Titans' second touchdown drive with a three-yard run on third-and-one in the second stanza.

2018 (16/12): Named to the PFWA's All-AFC team. Played in all 16 games with 12 starts at running back. Led the team and tied for the AFC lead with a then career-best 12 rushing touchdowns. Led the team and ranked second in the AFC with a then career-high 1,059 rushing yards on 215 carries. Hauled in 15 receptions for 99 yards. Completed two of three passes for 14 yards. Set a franchise record with 238 rushing yards and tied a franchise mark with four rushing touchdowns, including an NFL-recordtying 99-yard rushing score against Jacksonville (12/6/18). Led the team in rushing yards eight times in 2018 (vs. HOU, at JAX, at BUF, vs. NE, at IND, vs. JAX, at NYG, vs. WAS). Named AFC Offensive Player of the Week after collecting a franchise-best 238 rushing yards with a franchisetying four rushing touchdowns against Jacksonville (12/6/18). Named AFC Offensive Player of the Month for December 2018 after registering 97 carries for 625 yards and eight touchdowns. Henry authored one of only four calendar months for the franchise since 1970 in which a player rushed for at least 600 yards.

- Against Houston (9/16), started at running back and led the team with 18 carries and 56 rushing yards. Posted his first career completion with a toss to Taywan Taylor for eight yards on a play out of the Wildcat formation. Extended the Titans' second scoring drive with a five-yard jaunt out of the Wildcat on third-and-one in the first quarter.
- At Los Angeles Chargers in London (10/21), started at running back and carried the ball 12 times for 33 yards with a touchdown. Snared two receptions for 32 yards out of the backfield. Ignited the Titans' second scoring drive with a 21-yard catch in the second stanza. Cut the Chargers' lead to 17-13 with a one-yard touchdown plunge with 9:43 left to play in the third quarter. Kept the Titans' final touchdown drive alive with a three-yard run on third-and-one in the fourth quarter.
- Against New England (11/11), started at running back and led the team with 58 rushing yards on 11 carries with a then career-high-tying two rushing scores. Extended the Titans lead to 24-10 with a one-yard touchdown plunge late in the second quarter. Sealed the Titans' victory with a 10-yard touchdown run out of the Wildcat to make the score 34-10 in the fourth quarter.
- · Against Jacksonville (12/6), named AFC Offensive Player of the Week after rushing 17 times for a franchise-best 238 rushing yards with a franchise-tying four rushing touchdowns. His 238 rushing yards set a new franchise record, breaking Chris Johnson's mark of 228 yards against the Jaguars on Nov. 1, 2009. Became the seventh NFL player since the 1970 AFL-NFL merger with at least four rushing touchdowns and at least 200 rushing yards in a game. Matched Johnson as the only players in NFL history with a rushing touchdown of at least 90 yards and a rushing touchdown of at least 50 yards in the same game. Gave the Titans an early 7-0 lead with a three-yard touchdown plunge in the first quarter. Gave the Titans a commading 13-2 lead with an NFL record-tying long 99-yard touchdown jaunt that featured multiple stiff arms in the second quarter. Notched his third rushing touchdown of the evening with a 16-yard rumble up the middle in the third quarter. Tied the franchise record with his fourth rushing score on a 54-yard sprint down the right sideline in the third stanza. With his four touchdowns in the game, he set a new career high with nine rushing touchdowns on the season.
- At N.Y. Giants (12/16), started at running back and posted a career-high 33 rushes for 170 yards and two touchdowns. Grabbed one reception out of the backfield. Recorded a team-best 10 first downs. Gave the Titans an early 7-0 lead with a one-yard touchdown plunge on fourth-and-goal in the first stanza. On a 22-yard run in the second quarter, surpassed 2,000 career rushing yards. Increased the Titans lead to 14-0 with his second one-yard touchdown run of the afternoon with 2:20 left to play in the third quarter.
- Against Washington (12/22), started at running back and rushed 21 times for 84 yards with a touchdown. Caught one pass for eight yards. Gave the Titans an early 6-3 lead with a one-yard touchdown plunge in the first quarter. Set up the Titans' game-winning touchdown with an 18-yard rumble down to the Redskins' two-yard line in the final stanza.
- Against Indianapolis (12/30), started at running back and led the team with 93 rushing yards on 16 carries. Hauled in one reception for 13 yards. Set up a Titans' touchdown by rumbling 33 yards to the Colts' 22-yard line late in the third quarter.

2017 (16/2, 2/2): Saw action in all 16 games with two starts at running back and led the team with a career-best 744 rushing yards on 176 carries. Tied for second on the squad with five rushing touchdowns. Caught 11 passes for 136 yards with a touchdown. Started his first two career postseason contests and led the squad with 184 rushing yards on 35 carries with a

touchdown. Recorded five catches for 56 yards. Led the team in rushing yards eight times in 2017 (at JAX, vs. IND, vs. BAL, vs. CIN, at PIT, at IND, vs. HOU, at KC). Had three 100-yard rushing performances (including the playoffs) in 2017 (vs. IND, vs. HOU, at KC). Collected a career-best 131 rushing yards against Indianapolis (10/16/17). Set a new single-game postseason franchise record with 191 scrimmage yards at Kansas City (1/6/18), breaking a 57-year-old record.

- At Jacksonville (9/17), saw action as a reserve at running back and led the team with a then career-best 92 rushing yards on 14 carries with a touchdown. Posted 87 of his rushing yards in the second half. Kept the Titans' second scoring drive alive with a two-yard run on third-and-one in the second quarter. Gave the Titans a 16-3 lead with a punishing 17-yard touchdown run up the middle with 6:36 left to play in the third quarter. Extended the Titans' final touchdown drive with a three-yard plunge on third-and-one in the final quarter.
- Against Indianapolis (10/16), saw action as a reserve at running back and led the team with a career-best 131 rushing yards on a career-high 19 rushes with a touchdown. Caught one pass for 14 yards out of the backfield. Sealed the Titans' win with a 72-yard touchdown rumble down the left sideline on third-and-five with 47 second left to play in the game.
- Against Baltimore (11/5), played as a reserve at running back and led the team with 26 rushing yards on eight carries including a touchdown. Caught two passes for 10 yards. Increased the Titans lead to 16-6 with a one-yard touchdown run on third-and-one in the second quarter. Extended the Titans' game-winning touchdown drive with a six-yard catch on thirdand-three in the fourth quarter.
- At Indianapolis (11/26), saw action as a reserve at running back and led the team with 79 rushing yards on 13 carries. Hauled in one reception for 10 yards out of the backfield. During the team's game-winning drive in the fourth quarter, posted five carries for 42 yards and one reception for 10 yards. Helped seal the game with a 16-yard run on the first play after the two-minute warning.
- Against Houston (12/3), played as a reserve at running back and led the team with 109 rushing yards on 11 carries with a score. Set up the Titans' first touchdown with a 24-yard rumble down to the Texans' nine-yard line. Extended the Titans' second touchdown drive with a three-yard run on fourth-and-one late in the third quarter. Clinched the victory with a 75-yard touchdown run on third-and-five late in the fourth quarter.
- At Arizona (12/10), started at running back as the team opened in a two-back set and rushed eight times for 20 yards with a touchdown. Gave the Titans a 7-0 lead with a six-yard touchdown run off left end with 7:16 remaining in the first half.
- Against Jacksonville (12/31), started at running back and carried the ball a career-high 28 times for 51 yards. Led the team with 66 receiving yards and a touchdown. Gave the Titans a 6-0 lead with a 66-yard touchdown catch on a screen pass early in the second quarter.
- At Kansas City (1/6), started at running back and led the team with 156 rushing yards on 23 carries with a touchdown in his first career postseason game. Caught two passes for 35 yards out of the backfield. His 191 scrimmage yards set a new single-game postseason record for the franchise, breaking a 57-year-old record. Cut the Chiefs' lead to 21-16 with a 35-yard touchdown jaunt with 14:08 left to play in the game. Sealed the victory with a 22-yard rumble for a first down on third-and-10 with 1:53 remaining in the game.

2016 (15/2): Played in 15 games with two starts at running back as a rookie and ranked second on the team with 490 rushing yards on 110 carries with five touchdowns. Became the third rookie for the franchise in the "Titans era" to score at least five touchdowns in a season. Hauled in 13 receptions for 137 yards. Did not play in one contest after suffering an injury in pregame warmups. Led the team in rushing yards twice (at CHI, vs. HOU). Tied for the team lead in receptions once (vs. JAX). Appeared in his first career NFL game and started at running back against Minnesota (9/11/16). Posted his first career touchdown against Jacksonville (10/27/16).

- Against Minnesota (9/11), made his NFL debut and started in a tworunning back set. Carried the ball five times for three yards and caught two passes for 41 yards. Set up the Titans' opening field goal by hauling in his first career catch and reversing field for a 29-yard gain in the first quarter.
- At Detroit (9/18), played as a reserve at running back and rushed nine times for 40 yards. Caught one pass for nine yards. Extended the Titans' first scoring drive with a five-yard jaunt on third-and-one late in the opening stanza.
- At Miami (10/9), started at running back as the team opened the game in a two-running back set. Rushed seven times for 54 yards with a long rush of 22 yards. Set up the Titans' second touchdown with a 22-yard dash up

the middle in the second quarter.

- Against Jacksonville (10/27), played significant snaps as a reserve at running back and rushed 16 times for 60 yards with his first career touchdown. Tied for the team lead with four receptions for 37 yards. Increased the Titans lead to 17-0 with his first career rushing touchdown on a six-yard run off right end in the second quarter. Kept the Titans' final scoring drive alive with a two-yard rumble on third-and-one on the first play of the fourth quarter.
- At San Diego (11/6), did not play after being injured in pregame warmups.
- At Chicago (11/27), played as a reserve at running back and led the team with 60 rushing yards on eight carries with a touchdown. Evened the score at 7-7 with an 11-yard touchdown run off left tackle with four seconds left to play in the first quarter.
- At Kansas City (12/18), played as a reserve at running back and carried the ball nine times for 58 yards with two touchdowns. Carried the ball five times for 41 yards during the Titans' initial touchdown drive that was punctuated by his four-yard touchdown run with 11:58 left to play in the second quarter. Cut the Chiefs' lead to 17-16 with his second touchdown of the afternoon, a one-yard jaunt, with 3:12 left to play in the fourth quarter.
- Against Houston (1/1), played as a reserve at running back and led the team with a career-best 65 rushing yards on 15 carries with a touchdown. Caught one pass for three yards. Kept the Titans' final touchdown drive alive with a 14-yard run on third-and-one in the third quarter. Gave the Titans a 21-7 advantage with a two-yard touchdown jaunt with 4:44 left to play in the third stanza.

COLLEGE:

- In three seasons at Alabama (2013-15), Henry played in 39 games and totaled 602 carries for a school-record 3,591 yards and 42 rushing touchdowns and added 285 yards on 17 career receptions with three receiving scores. Henry won numerous awards including the Heisman Trophy, the Doak Walker Award, Walter Camp Award, and Maxwell Award. During Alabama's victory over Clemson in the 2016 College Football Playoff National Championship, he broke Shaun Alexander's record for most career rushing yards in Alabama history.
- · As a junior (2015), claimed the Crimson Tide's second Heisman Trophy and led his team to the College Football Playoff National Championship. Also won the Doak Walker and Maxwell Award and was selected as the Walter Camp Player of the Year. Named a unanimous first team All-American and first team All-SEC by the league's coaches and the Associated Press. Selected as the SEC Offensive Player of the Year by both outlets. Rushed for a school- and Southeastern Conference record 2,219 yards, which led the nation and was the fifth most in a single-season by an FBS player in college football history. Averaged 147.9 yards per game, which was second in the country. His 28 rushing touchdowns were a national best and an SEC record, snapping Tim Tebow and Tre Mason's old mark of 23. Led the SEC in rushing in conference games with a 179.2 yards per game average, including 13 touchdowns. Had multiple rushing touchdowns in nine games and set the Alabama single-season record with 10 100-yard rushing games and four 200-yard games, which broke Bobby Humphrey's school record (3) set in 1986. Only the third running back in SEC history (Herschel Walker and Bo Jackson) to have four 200yard games in a single season. Set the school record with 11 consecutive games with a rushing touchdown and finished his career 20 straight, which was the most in the SEC history. Caught 11 passes for 91 yards. Accounted for a team-high 109 first down rushes on a school-record 395 carries. Was a five-time SEC Offensive Player of the Week (Wisconsin, Georgia, Texas A&M, Mississippi State and Auburn).
- At Auburn (11/28/15), produced a Heisman-worthy performance as he rushed his way past the Tigers on the Plains to the tune of a careerhigh 271 yards on the ground on a school-record 46 carries. Scored a touchdown on his 46th and final carry on a 25-yard jaunt that capped 14 straight rushes to end the game. Earned Walter Camp National Player of the Week honors and SEC Player of the Week accolades.
- Against Clemson (1/11/16), rushed for 158 yards and three touchdowns

- as the Crimson Tide claimed a 45-40 victory to win the national championship. Carried 36 times, including a 50-yard touchdown scamper in the first quarter and then sealed the win with a one-yard plunge with 1:07 remaining in the game.
- As a sophomore (2014), finished the year with 990 rushing yards on 172 carries with 11 rushing touchdowns. Had five receptions for 133 yards and two receiving touchdowns. Played in all 14 games with two starts and had 21 explosive rushes of 12 yards or more while converting 47 first downs, including four on third down. Three of his five receptions were explosive, taking screen passes 29, 41 and 52 yards.
- As a freshman (2013), as a true freshman saw action in 12 games and totaled 382 rushing yards on 35 carries for a 10.9 yards per carry average. Rushed 10 times (28.6 percent) for 12 yards or more while converting 17 first downs. Took his one pass reception to the end zone for a 61-yard catch and run in the Sugar Bowl. Contributed three tackles on special teams. Registered two 100-yard game (111 vs. Arkansas and 100 vs. Oklahoma).
- Graduated from Alabama in May 2018 with a degree in communications.

PERSONAL

- Attended Yulee (Fla.) High School, where he was five-star prospect that was listed as the nation's No. 1 athlete and No. 4 running back prospect.
- Was a member of the 2012 All-USA Football Team, chosen by USA Today and also was named the 2012 Maxwell Football Club National High School Player of the Year.
- Broke Ken Hall's 51-year-old national high school rushing record with 12,124 yards after rushing for 4,261 yards as a senior in 2012. Was a Parade Magazine All-American and the publication's National Player of the Year.
- Played for the East squad in the U.S. Army All-American Bowl, rushing for 53 yards with a touchdown and a two-point conversion.
- Named MaxPreps National Player of the Year and first-team All-American after finishing his high school career with 153 rushing touchdowns, which ranks fifth all time, including 55 scores in 2012.
- Set the Florida high school record with a 510-yard performance against Jacksonville Jackson and averaged 9.2 yards per carry and 327.8 yards per game as a senior.
- Named 2012 first-team All-State selection by the Associated Press and was the Player of the Year on the All-First Coast team.
- Named the 2012 Columbus (Ohio) Touchdown Club National High School Player of the Year as a senior.
- As a junior (2011), rushed for 2,610 yards and 34 scores to earn first-team All-Coast honors from the Florida Times-Union.
- As a sophomore (2010) was named first-team All-Coast running back after rushing for 2,788 yards and 38 touchdowns while averaging 8.9 yards per attempt.
- As a freshman (2009), rushed for 2,465 yards and 26 scores.
- Also played basketball and ran track (100, 400, 4x100, 4x400) in high school
- As a standout track & field athlete, he competed as a sprinter and posted a personal-best time of 11.11 seconds in the 100-meter dash at the 2011 FHSAA 2A District 3 Championships, where he placed seventh.
- List of favorites: (movie) "Remember the Titans"; (musician) Kevin Gates; (place to get away) anywhere with his family; (food) wings; (athletes as a child) LaDainian Tomlinson and Eddie George; (sports teams as a child) New York Yankees, Los Angeles Lakers.
- Follow Henry on Twitter at @kinghenry_2.
- Follow Henry on Instagram at @last_king_2.
- Born Derrick Lamar Henry, Jr. on Jan. 4, 1994 in Yulee, Fla.

									E	RR	ICK	H	ΕN	RY	S GA	M	E-	BY-	GA	ME									
2016 Ter	nes	see Tit	ans			RU	SHING				R	ECEIVI	NG		2019 Te	nnes	see Ti	tans			RUS	SHING				R	ECEIVI	NG	
Date		Opp	W/L	P/S	Att	Yds	Avg	Lg	TD	No	Yds	Avg	Lg	TD	Date	@	Opp	W/L	P/S	Att	Yds	Avg	Lg	TD	No	Yds	Avg		TD_
Sept 11 Sept 18		Min Det	L W	S p	5 9	3 40	0.6 4.4	5 9	0	2	41 9	20.5 9.0	29 9	0	Sept 8 Sept 15	@	Cle Ind	W L	S S	19 15	84 82	4.4 5.5	18 18	1	1 2	75 12	75.0 6.0	75t 9	1 0
Sept 25		Oak	L	p	10	45	4.5	13	0	0	0	-	0	0	Sept 19	@	Jax	Ĺ	S	17	44	2.6	11	1	1	2	2.0	2	0
Oct 2		Hou	L	p	3	9	3.0	6	0	0	0	-	0	0	Sept 29	@	Atl	W	S	27	100	3.7	16	0	1	8	8.0	8	0
Oct 9	@	Mia	W	S	7	54 7	7.7	22	0	0	0	-	0	0	Oct 6	@	Buf	L	S S	20	78	3.9	24	1	0	0 5	- F 0	0 5	0
Oct 16 Oct 23		Cle Ind	W L	p p	2	3	3.5 3.0	4	0	2 0	20 0	10.0	12 0	0	Oct 13 Oct 20	@	Den LAC	L W	S	15 22	28 90	1.9 4.1	6 12	1	1	ວ 18	5.0 18.0	ว 18	0
Oct 27		Jax	W	p	16	60	3.8	15	1	4	37	9.3	15	0	Oct 27		TB	W	S	16	75	4.7	34	0	1	8	8.0	8	0
Nov 6	@	SD		ONP											Nov 3	@	Car	L	S	13	63	4.8	12	1	3	36	12.0	23t	1
Nov 13 Nov 20	@	GB Ind	W L	p	9	31	3.4	19 0	0	0	0	-	0	0	Nov 10 Nov 24		KC Jax	W	S S	23 19	188 159	8.2 8.4	68t 74t	2	2	3 16	1.5 16.0	6 16	0
Nov 20		Chi	W	p p	8	60	7.5	17	1	0	0	-	0	0	Dec 1	@	Ind	W	S	26	149	5.7	34	1	3	17	5.7	9	0
Dec 11		Den	W	p	12	42	3.5	6	0	1	5	5.0	5	0	Dec 8	@	Oak	W	S	18	103	5.7	24	2	1	6	6.0	6	0
Dec 18		KC	W	p	9	58	6.4	15	2	0	0	-	0	0	Dec 15		Hou	L	S	21	86	4.1	23	0	0	0	-	0	0
Dec 24 Jan 1	@	Jax Hou	L W	p p	4 15	13 65	3.3 4.3	10 14	0	2	22	11.0	11	0	Dec 22 Dec 29	@	NO Hou	L W	IA S	32	211	6.6	53t	3	0	0		0	0
Totals		Tiou	9-7	15/2	110	490	4.5	22	5	13	137	10.5	29	0	Totals	<u> </u>	Hou	9-7	15/15	303	1,540	5.1	74t	16	18	206	11.4	75t	2
										1	_				Playoffs										١.				
2017 Ter Date		see Tit Opp	ans W/L	P/S	Att	RU: Yds	SHING Avg	Lq	TD	No	R Yds	ECEIVII Avg	NG Lg	TD	Jan 4 Jan 11	@	NE Bal	W	S S	34 30	182 195	5.4 6.5	29 66	1	1 2	22 7	22.0	22 8	0
Sept 10		Oak	L L	Р/3	6	25	4.2	Lg 8	0	0	0	Avy	Lg	0	Jan 19	@	KC	L	S	19	69	3.6	13	1	2	-8	3.5 -4.0	-2	0
Sept 17	@	Jax	W	p	14	92	6.6	17t	1	0	0	-	0	0	Totals			2-1	3/3	83	446	5.4	66	2	5	21	4.2	22	0
Sept 24	@	Sea	W	p	13	54	4.2	25	0	1	10	10.0	10	0	2020 T-	nnc	T	toro			DIV	CUINO					ECEN#	NC.	
Oct 1 Oct 8		Hou Mia	L L	p p	6 4	7 9	1.2 2.3	3 11	0	0	0	-	0	0	2020 Te Date	ines	see II Opp	tans W/L	P/S	Att	Yds	SHING Ava	Lg	TD	No	Yds	ECEIVII Avg	NG Lg	TD
Oct 16		Ind	W	p	19	131	6.9	72t	1	1	14	14.0	14	0	Sept 14	@	Den	W	S	31	116	3.7	13	0	3	15	5.0	6	0
Oct 22	@	Cle	W	p	13	13	1.0	9	0	2	11	5.5	8	0	Sept 20		Jax	W	S	25	84	3.4	14	0	0	0	-	0	0
Nov 5		Bal Cin	W	р	8	26	3.3	10	1	2	10 0	5.0	6	0	Sept 27	@	Min	W	S S	26	119	4.6	16	2	2	11	5.5	6	0
Nov 12 Nov 16	@	Pit	L VV	p p	11 7	52 32	4.7 4.6	23 16	0	0	0	-	0	0	Oct 13 Oct 18		Buf Hou	W	S	19 22	57 212	3.0 9.6	12 94t	2	2	6 52	6.0 26.0	6 53	0
Nov 26	_	Ind	W	p	13	79	6.1	16	0	1	10	10.0	10	0	Oct 25		Pit	Ĺ	S	20	75	3.8	17	1	2	-3	-1.5	-1	0
Dec 3		Hou	W	p	11	109	9.9	75t	1	0	0	-	0	0	Nov 1	@	Cin	L	S	18	112	6.2	21	1	0	0	-	0	0
Dec 10	_	Ari SF	L	S	8 7	20 19	2.5 2.7	9 10	1	0	0 9	4.5	0 8	0	Nov 8 Nov 12		Chi	W L	S S	21 19	68 103	3.2 5.4	26 20	0	0	0 6	6.0	0 6	0
Dec 17 Dec 24		LAR	L	p p	8	25	3.1	10	0	1	6	6.0	6	0	Nov 12	@	Ind Bal	W	S	28	133	4.8	20 29t	1		-1	-1.0	-1	0
Dec 31		Jax	W	S	28	51	1.8	13	0	1	66	66.0	66t	1	Nov 29	@	Ind	W	S	27	178	6.6	31	3	2	7	3.5	4	0
Totals			9-7	16/2	176	744	4.2	75t	5	11	136	12.4	66t	1	Dec 6	_	Cle	L	S	15	60	4.0	10	0	1	9	9.0	9	0
Playoffs Jan 6		KC	W	S	23	156	6.8	35t	1	2	35	17.5	29	0	Dec 13 Dec 20	@	Jax Det	W	S S	26 24	215 147	8.3 6.1	47 33	2	2 2	7 5	3.5 2.5	6 6	0
Jan 13		NE	L	S	12	28	2.3	4	0	3	21	7.0	14	0	Dec 27	@	GB	L	S	23	98	4.3	10	0	0	0	-	0	0
Totals			1-1	2/2	35	184	5.3	35t	1	5	56	11.2	29	0	Jan 3	@	Hou	W	S	34	250	7.4	52t	2	0	0	-	0	0
2018 Ter	nes	see Tit	ans			RUS	SHING				R	ECEIVI	NG		Totals Playoffs			11-5	16/16	378	2,027	5.4	94t	17	19	114	6.0	53	0
Date		Орр	W/L	P/S	Att	Yds	Avg	Lg	TD	No	Yds	Avg	Lg	TD	Jan 10		Bal	L	S	18	40	2.2	8	0	3	11	3.7	7	0
Sept 9		Mia	L	S	10	26	2.6	5	0	1	5	5.0	5	0	Totals			0-1	1/1	18	40	2.2	8	0	3	11	3.7	7	0
Sept 16 Sept 23		Hou Jax	W	S S	18 18	56 57	3.1 3.2	9 14	0	0	0	-	0	0	2021 Te	nnes	see Ti	tans			RUS	SHING				R	ECEIVII	NG	
Sept 30		Phi	W	S	8	24	3.0	14	0	2	7	3.5	13	0	Date		Орр	W/L	P/S	Att	Yds		Lg	TD	No	Yds	Avg		TD
Oct 7	@	Buf	L	S	11	56	5.1	14	0	0	0	-	0	0	Sept 12	_	Ari	L	S	17	58	3.4	19	0	3	19	6.3	8	0
Oct 14 Oct 21	@	Bal LAC	L L	S S	7 12	21 33	3.0 2.8	6 7	0 1	1 2	5 32	5.0 16.0	5 21	0	Sept 19 Sept 26	@	Sea Ind	W	S S	35 28	182 113	5.2 4.0	60t 19	3 0	6 3	55 31	9.2 10.3	15 14	0
Nov 5		Dal	W	S	6	27	4.5	13	1	2	5	2.5	3	0	Oct 3	@	NYJ	Ľ	S	33	157	4.8	22	1	2	20	10.0	16	0
Nov 11		NE	W	S	11	58	5.3	14	2	0	0	-	0	0	Oct 10	@	Jax	W	S	29	130	4.5	15	3	0	0	-	0	0
Nov 18		Ind	L	p	9	46	5.1	16	0	0	0	-	0	0	Oct 18		Buf	W	S	20	143	7.2	76t	3	2	13	6.5	9	0
Nov 26 Dec 2		Hou NYJ	L W	p p	8 10	30 40	3.8 4.0	8 12	0	2 2	19 5	9.5 2.5	11 4	0	Oct 24 Oct 31	@	KC Ind	W	S S	29 28	86 68	3.0 2.4	11 9	0	2 0	16 0	8.0	13 0	0
Dec 6		Jax	W	p	17	238	14.0	99t	4	0	0	-	0	0	Nov 7		LAR	W	IR	20	00	2.7	J	U		U		U	Ü
Dec 16		NYG	W	S	33	170	5.2	22	2	1	0	0.0	0	0	Nov 14		NO	W	IR										
Dec 22 Dec 30		Was Ind	W	S S	21 16	84 93	4.0 5.8	18 33	1	1 1	8 13	8.0 13.0	8 13	0	Nov 21 Nov 28	@	Hou NE	L L	IR IR										
Totals		IIIu	9-7	16/12		1,059	4.9	99t	0 12	15	99	6.6	21	0	Dec 12	w	Jax	W	IR										
						,									Dec 19	@	Pit	L	IR										
															Dec 23		SF	W	IR										
															Jan 2 Jan 9	0	Mia Hou	W	IR IR										
															Totals	٣	iiou	12-5	8/8	219	937	4.3	76t	10	18	154	8.6	16	0
															Playoffs		C:							,					
															Jan 22 Totals		Cin	0-1	S 1/1	20 20	62 62	3.1 3.1	9 9	1	0	0 0	•	0 0	
															. 0.010			٠,	., 1	-0	72	V.1	•		, ,	•		•	Ĭ

				DEK	RICK I	TENK	(2 NI	rL SIA		5				
REGU	ILAR SEASON				RUSI	HING				RECE	IVING			
Year	Team	GP	GS	Att	Yds	Avg	Lg	TD	No	Yds	Avg	Lg	TD	
2016	Tennessee	15	2	110	490	4.5	22	5	13	137	10.5	29	0	
2017	Tennessee	16	2	176	744	4.2	75t	5	11	136	12.4	66t	1	
2018	Tennessee	16	12	215	1,059	4.9	99t	12	15	99	6.6	21	0	
2019	Tennessee	15	15	303	1,540	5.1	74t	16	18	206	11.4	75t	2	
2020	Tennessee	16	16	378	2,027	5.4	94t	17	19	114	6.0	53	0	
2021	Tennessee	8	8	219	937	4.3	76t	10	18	154	8.6	16	0	
NFI T	otals	86	55	1 401	6 797	49	99t	65	94	846	9.0	75t	3	

PLAY	OFFS			_	RUSI	HING				RECE	IVING			
Year	Team	GP	GS	Att	Yds	Avg	Lg	TD	No	Yds	Avg	Lg	TD	
2017	Tennessee	2	2	35	184	5.3	35t	1	5	56	11.2	29	0	
2019	Tennessee	3	3	83	446	5.4	66	2	5	21	4.2	22	0	
2020	Tennessee	1	1	18	40	2.2	8	0	3	11	3.7	7	0	
2021	Tennessee	1	1	20	62	3.1	9	1	0	0	-	0	0	
NFL T	otals	7	7	156	732	4.7	66	4	13	88	6.8	29	0	

Single-Game Highs

Rushes - 35 at Seattle (9/19/21)

Rushing Yards - 250 at Houston (1/3/21)

Long Rush - 99t vs. Jacksonville (12/6/18)

Touchdowns - 4 vs. Jacksonville (12/6/18)

Receptions - 6 at Seattle (9/19/21)

Receiving Yards - 75 at Cleveland (9/8/19)

Long Reception - 75t at Cleveland (9/8/19)

Touchdowns - 1 (Three times, last at Carolina 11/3/19)

Additional Statistics

Pass Attempts - 2 for 3 for 14 yards (2018); 1 for 1 for 5-yard touchdown (2021)

Tackles - 4 (2018), 1 (2019)

Two-Point Conversions - 1 run (2020), 1 run (2021)

Fumble Recoveries - 1 (2020), 1 (2021)

Playoff Single-Game Highs

Rushes - 34 at New England (1/4/20)

Rushing Yards - 195 at Baltimore (1/11/20)

Long Rush - 66 at Baltimore (1/11/20)

Touchdowns - 1 (Four times, last vs. Cincinnati 1/22/22)

Receptions - 3 (Twice, last vs. Baltimore 1/10/21)


Receiving Yards - 35 at Kansas City (1/6/18)

Long Reception - 29 at Kansas City (1/6/18)

Additional Playoff Statistics

Pass Attempts - 1 for 1 for 3-yard touchdown at Baltimore (1/11/20)

Fumble Recoveries - 1 (2019)



40 DONTRELL HILLIARD

RUNNING BACK • 5'11" • 202 LBS • COLLEGE: TULANE

ACQUIRED: FREE AGENT - 2021

NFL EXPERIENCE (NFL/TITANS): 5/2 • HOMETOWN: BATON ROUGE, LA

GAMES PLAYED/GAMES STARTED: 40/5 (PLAYOFFS: 1/0)

PRO: Running back Dontrell Hilliard initially joined the Titans as a practice squad player on Oct. 27, 2021. He went on to play in eight games with five starts during his first campaign in Tennessee, establishing or tying career highs in rushing attempts (56), rushing yards (350) and touchdowns (two), as well as receptions (19). The 5-foot-11-inch, 202 pounder was originally signed as an undrafted college free agent by the Cleveland Browns in 2018. Prior to arriving in Tennessee, the Tulane product appeared in 32 total games with Cleveland (2018-20) and Houston (2020), gaining experience as a reserve running back as well as a punt returner and kickoff returner.

CAREER HIGHLIGHTS:

- During his first season in Tennessee in 2021, Hilliard set career highs with 56 rushing attempts and 350 rushing yards and tied a career high with a pair of rushing touchdowns. He added 87 yards on a career-high 19 receptions and added eight kickoff returns for 177 yards (22.1 avg.).
- In his first career rushing attempt, Hilliard scored a four-yard touchdown against the Titans on Sept. 8, 2019.

TITANS TIDBITS:

- Hilliard became a vegan in 2021 and says the switch has made a significant difference in his general health and in his career.
- Hilliard has several business interests, including residential and commercial real estate. He also is in the process of opening his own American Bully kennel.
- At Tulane, Hilliard competed in outdoor track and field. His 4x100-relay team placed third in the American Athletic Conference.
- Hilliard is active in supporting and promoting Fuel Up to Play 60, the leading in-school health and wellness program that empowers students and educators to work together to build healthier schools and create healthy, high achieving students. He also supports gun violence prevention. Hilliard has represented both causes during My Cause, My Cleats.

CAREER TRANSACTIONS:

- The Baton Rouge, La., native was originally signed by the Cleveland Browns as an undrafted college free agent on May, 5, 2018.
- Waived by the Browns on Sept. 1, 2018 and signed to the team's practice squad a day later.
- Signed by the Browns to the team's active roster off the practice squad on Oct. 9, 2018.
- Waived by the Browns on Sept. 5, 2020 and signed to the team's practice squad a day later.
- Signed by the Browns to the team's active roster off the practice squad on Sept. 30, 2020.
- Waived by the Browns on Dec. 13, 2020.
- Claimed off waivers by the Houston Texans on Dec. 15, 2020.
- Waived by the Texans on Aug. 19, 2021.
- Signed by the Titans to their practice squad on Oct. 27, 2021.
- Activated from the practice squad to the active roster standard elevation on Oct. 30, 2021.
- Activated from the practice squad to the active roster standard elevation on Nov. 20, 2021.
- Signed by the Titans to the team's active roster off the practice squad on Nov. 23, 2021.

SEASON RECAPS:

2021 (8/5, 1/0 - Tennessee): Saw action in eight games with five starts at running back in his first season with the Titans after being signed as a

signed free agent on Oct. 27. Ranked third on the team with a careerhigh 350 rushing yards on 56 carries with two touchdowns. Hauled in 19 receptions for 87 yards. Spent two games on the team's practice squad. Saw action as a reserve in the postseason contest and grabbed three receptions for 13 yards. Led the team in rushing yards once (at NE). Led or tied for the team lead in receptions three times (vs. HOU, at PIT, vs. MIA). Made his first career NFL start at New England (11/28/21).

- At Indianapolis (10/31), made his Titans debut as a reserve on special teams. Served as the kickoff returner, but didn't record any returns.
- Against Houston (11/21), played as a reserve at running back and led the team with a career-best eight receptions for a career-high 47 yards. Carried the ball a career-best seven times for a career-high 35 yards. Set a career high and ranked second on the team with 82 scrimmage yards. Returned three kickoffs for 65 yards. Kept the Titans' touchdown drive alive in the third guarter with a five-yard reception on fourth-and-three.
- At New England (11/28), made his first career NFL start at running back and rushed a career-high 12 times for a career-best 131 yards with a touchdown. Combined with D'Onta Foreman (109 rushing yards) to become the franchise's first duo with at least 100 rushing yards each in the same game since Chris Johnson and LenDale White in 2008. Caught one pass for two yards. Added two kickoff returns for 42 yards. Made it a one-score game after sprinting for a career-long 68-yard touchdown run on third-and-three late in the second quarter.
- At Pittsburgh (12/19), started at running back and rushed nine times for 49 yards. Tied for the team lead with four receptions for 10 yards.
- Against Miami (1/2), started at running back and rushed eight times for 45 yards with a score. Tied for the team lead with three receptions for 33 yards. Returned one kickoff for 24 yards. Concluded the scoring with a 39-yard touchdown run on third-and-11 late in the fourth quarter.
- At Houston (1/9), played as a reserve at running back and carried the ball nine times for 57 yards. Snared one reception out of the backfield. Returned two kickoffs for 46 yards. Helped run the clock out in the fourth quarter with a two-yard run on third-and-two. Sealed the victory with an 11-yard rush for a first down late in the final stanza.
- Against Cincinnati (1/22), made his postseason debut as a reserve at running back and on special teams. Caught three passes for 13 yards out of the backfield and returned one kickoff for 26 yards. Extended the Titans' first touchdown drive with a three-yard catch on third-and-three in the second stanza.

2020 (5/0 - Cleveland; 2/0 - Houston): Saw action as a reserve in seven total games and rushed nine times for 48 yards while with the Browns and the Texans.

 At Pittsburgh (10/18), rushed for a then-career-high 29 yards on four carries.

2019 (14/0 - Cleveland): Saw action in a career-best 14 games and recorded 13 carries for 49 yards and two touchdowns while also hauling in 12 receptions for 95 yards. Served as Browns' primary returner in 2019 and recorded a 24.8-yard kickoff return average and 7.1-yard punt return average. Registered career-high 10 special teams tackles

- Against Tennessee (9/8), became first Browns player to score a rushing touchdown on his first career carry since Isaiah Crowell on Sept. 7, 2014.
- At Baltimore (9/29), tallied a then-career-high six rushes for 27 yards with a touchdown.
- Against Seattle (10/13), recorded a career-long 74-yard kickoff return, the longest kickoff return by a Brown since 2013.

2018 (11/0 - Cleveland): Appeared in 11 games during his rookie season

and recorded nine catches for 105 yards. He also returned 11 kickoffs for 264 yards.

- Against Los Angeles Chargers (10/14), he made is NFL debut and returned a kickoff for a season-high 31 yards.
- At Houston (12/2), set then-career highs with four receptions and 40 receiving yards.

COLLEGE:

- Played in 47 career games with 33 starts at Tulane and rushed 557 times for 2,948 yards and 30 touchdowns while also collecting 70 receptions for 740 yards and four scores. Also returned 18 kickoffs for 278 yards in his four-year career.
- As a senior (2017), started all 12 games, rushing 210 times for 1,091 yards and 12 touchdowns. Also caught eight passes for 115 yards and a pair of touchdowns. Earned American Athletic Conference second-team honors.
- As a junior (2016), started all 11 games, leading the team in both rushing yards (759) and rushing touchdowns (nine) on 135 rushing attempts.
- As a sophomore (2015), saw action in 12 games with two starts and led the team in rushing attempts (115), rushing yards (646) and rushing touchdowns (six).
- As a freshman (2014), played in 12 games with two starts, logging 97 rushes for 452 yards and three touchdowns.
- Majored in digital design at Tulane.

PERSONAL

- Attended Scotlandville (La.) High School and lettered in all four years while helping lead his team to a 26-13 overall record with three trips to the state playoffs.
- Received all-district honors all four years and was first team as a sophomore, junior and senior.
- Named honorable mention all-state as a senior after running for 978 yards for 16 touchdowns.
- Hilliard would be an engineer if he wasn't playing football.
- Follow Hilliard on Twitter at @D_Hilliard26 and on Instagram at @d_ hilliard26
- Born Dontrell Donmond Hilliard on Feb. 26, 1995 in Baton Rouge, La.

2018 Cle	vela	nd Bro	wns			RUSI					ECEIVI				D'S (HING				R	ECEIVII	NG	
Date		qqO	W/L	P/S	Att		Avg	Lq	TD	1	Yds	Avq	La	TD	Date		aaO	W/L	P/S	Att	Yds	Avq	Lq	TD	l No	Yds	Avg		TD
Sept 9		Pit	Т	PS									-5		Oct. 4	@	Dal	W	D	5	19	3.8	10	0	1	2	2.0	2	0
Sept 16	@	NO	L	PS											Oct. 11	_	Ind	W	p	0	0	-	0	0	0	0	-	0	0
Sept 23		NYJ	W	PS											Oct. 18	@	Pit	L	p	4	29	7.3	19	0	0	0	-	0	0
Sept 30	@	Oak	L	PS											Oct 25	@	Cin	W	p	0	0	-	0	0	0	0	-	0	0
Oct 7		Bal	W	PS											Nov. 1		LV	L	p	0	0	-	0	0	0	0	-	0	0
Oct 14		LAC	L	р	0	0	-	0	0	0	0	-	0	0	Totals			3-2	5/0	9	48	5.3	19	0	1	2	2.0	2	0
Oct 21	@	TB	L	p	0	0	-	0	0	0	0	-	0	0															
Oct. 28	@	Pit	L	p p	0	0	-	0	0	1	24	24.0	24	0	2020 Ho	usto	n Texa	ns			F	RUSHII	NG			R	ECEIVII	NG	
Nov 4		KC	L	p	0	0	-	0	0	0	0	-	0	0	Date		Opp	W/L	P/S	Att	Yds	Avg	Lg	TD	No	Yds	Avg	Lg	TD
Nov 11		Atl	W	p	0	0	-	0	0	1	6	6.0	6	0	Dec. 27		Cin	L	р	0	0	-	0	0	0	0	-	0	0
Nov 25	@	Cin	W	p	0	0	-	0	0	0	0	-	0	0	Jan 3		Ten	L	p	0	0	-	0	0	0	0	-	0	0
Dec 2	@	Hou	L	p	0	0	-	0	0	4	40	10.0	23	0	Totals			0-2	2/0	0	0		0	0	0	0		0	0
Dec 9		Car	W	p p	0	0	-	0	0	2	20	10.0	12	0															
Dec 15	@	Den	W	p	0	0	-	0	0	0	0	-	0	0	2021 Ter	nnes	see Tit	ans			RUS	SHING				R	ECEIVII	NG	
Dec 23		Cin	W	p	0	0	-	0	0	1	15	15.0	15	0	Date		Орр	W/L	P/S	Att	Yds	Avg	Lg	TD	No	Yds	Avg	Lg	TD
Dec 30	@	Bal	L	р	0	0	-	0	0	0	0	-	0	0	Oct 31	@	Ind	W	р	0	0	-	0	0	0	0	-	0	0
Totals			5-6	11/0	0	0	-	0	0	9	105	11.7	24	0	Nov 7	@	LAR	W	PS										
															Nov 14		NO	W	PS										
2019 Cle	vela	nd Bro	wns			RUS	SHING					ECEIVI	NG		Nov 21		Hou	L	p	7	35	5.0	16	0	8	47	5.9	10	0
Date		Орр	W/L	P/S	Att	Yds	Avg	Lg	TD	No	Yds	Avg	Lg	TD	Nov 28	@	NE	L	S	12	131	10.9	68t	1	1	2	2.0	2	0
Sept 8		Ten	L	p	1	4	4.0	4t	1	1	14	14.0	14	0	Dec 12		Jax	W	S	6	13	2.2	4	0	0	0	-	0	0
Sept 16	@	NYJ	W	IA											Dec 19	@	Pit	L	S	9	49	5.4	15	0	4	10	2.5	5	0
Sept 22		LAR	L	p	0	0	-	0	0	0	0	-	0	0	Dec 23		SF	W	S	5	20	4.0	9	0	2	-6	-3.0	2	0
Sept 29	@	Bal	W	р	6	27	4.5	11	1	2	27	13.5	19	0	Jan 2		Mia	W	S	8	45	5.6	39t	1	3	33	11.0	28	0
Oct 7	@	SF	L	р	0	0	-	0	0	0	0	-	0	0	Jan 9	@	Hou	W	р	9	57	6.3	16	0	1	1	1.0	1	0
Oct 13	_	Sea	L	р	0	0	-	0	0	2	17	8.5	14	0	Totals			7-3	8/5	56	350	6.3	68t	2	19	87	4.6	28	0
Oct 27	@	NE	L	р	1	10	10.0	10	0	4	24	6.0	14	0	Playoffs		0.											_	
Nov 3	@	Den	L	р	5	8	1.6	4	0	2	6	3.0	4	0	Jan 22		Cin	L	p	0	0	-	0	0	3	13	4.3	5	0
Nov 10		Buf	W	р	0	0	-	0	0	0	0	-	0	0	Totals			0-1	1/0	0	0	-	0	0	3	13	4.3	5	0
Nov. 14		Pit	W	р	0	0	-	0	0	0	0	-	0	0															
Nov 24	_	Mia	W	р	0	0	-	0	0	0	0	-	0	0															
Dec 1	@	Pit	L	р	0	0	-	0	0	0	0	-	0	0															
Dec 8	_	Cin	W	р	0	0	-	0	0	0	0	-	0	0															
Dec 15	@	Ari	L	р	0	0	-	0	0	0	0	-	0	0															
D 00		Bal Cin	L	р	0	0	-	0	0	1	4	4.0	4	0															
Dec 22			- 1	IR																									
Dec 22 Dec 29 Totals	@	CIII		14/0	13	49	3.8	11	2	12	92	7.7	19	0															

			D	ONTR	ELL H	ILLIA	RD'S	NFL ST	ATIST	ICS				
REGUI	LAR SEASON				RUSI	HING				RECE	IVING			
Year	Team	GP	GS	Att	Yds	Avg	Lg	TD	No	Yds	Avg	Lg	TD	
2018	Cleveland	11	0	0	0	Ō	Ō	0	9	105	11.7	24	0	
2019	Cleveland	14	0	13	49	3.8	11	2	12	92	7.7	19	0	
2020	CLE/HOU	7	0	9	48	5.3	19	0	1	2	2.0	2	0	
2021	Tennessee	8	5	56	350	6.3	68t	2	19	87	4.6	28	0	
NFL To	otals	40	5	78	447	5.7	68t	4	41	286	7.0	28	0	
REGUI	LAR SEASON		Pl	JNT RET	URNS			KIC	KOFF RE	TURNS				
<u>Year</u>	Team	No	FC	Yds	Avg	Lg	TD	No	Yds	Avg	Lg	TD		_ [
2018	Cleveland	0	0	0	-	0	0	11	264	24.0	31	0		
2019	Cleveland	15	6	107	7.1	18	0	17	421	24.8	74	0		
2021	CLE/HOU	0	0	0	-	0	0	7	125	17.9	23	0		
2021	Tennessee	0	0	0	-	0	0	8	177	22.1	26	0		_
NFL To	otals	15	6	107	7.1	18	0	43	987	23.0	74	0		
PLAYO)EES				DECI	EIVING				RUSH	IING			
Year	Team	GP	GS	No	Yds	Avq	Lg	TD	Att	Yds	Ava	Lg	TD	
2021	Tennessee	1	0	0	0		<u></u> 0	0	3	13	4.3	g 5	0	_
NFL To		1	0	0	0		0	0	3	13	4.3	5	0	_
	Juis	•	Ū	U	Ū		Ū	U	•	10	4.0	•	· ·	
PLAYO	OFFS		Pι	JNT RET	URNS			KIC	KOFF RE	TURNS				
Year	Team	No	FC	Yds	Avg	Lg	TD	No	Yds	Avg	Lg	TD		
2021	Tennessee	0	0	0	-	0	0	1	26	26.0	26	0		
NFL To	otals	0	0	0	-	0	0	1	26	26.0	26	0		_

Single-Game Highs

Rushes - 12 at New England (11/28/21)

Rushing Yards - 131 at New England (11/28/21)

Long Rush - 68t at New England (11/28/21)

Touchdowns - 1 (Four times, last vs. Miami 1/2/22)

Receptions - 8 vs. Houston (11/21/21)

Receiving Yards - 47 vs. Houston (11/21/21)

Long Reception - 28 vs. Miami (1/2/22)

Kickoff Returns - 4 at Arizona (12/15/19)

Kickoff Return Yards - 102 vs. Seattle (10/13/19)

Kickoff Return Long - 74 vs. Seattle (10/13/19)

Punt Returns - 2 (Five times, last vs. Cincinnati 12/8/19)

Punt Return Yards - 20 at Denver (11/3/19)

Punt Return Long - 18 vs. Tennessee (9/8/19)

Additional Career Statistics

Misc. Tackles - 3 (2021)

Fumble Recoveries - 1 (2021)

Playoff Single-Game Highs

Receptions - 3 vs. Cincinnati (1/22/22)

Receiving Yards - 13 vs. Cincinnati (1/22/22)

Long Reception - 5 vs. Cincinnati (1/22/22)

Kickoff Returns - 1 vs. Cincinnati (1/22/22)

Kickoff Return Yards - 26 vs. Cincinnati (1/22/22)

Kickoff Return Long - 26 vs. Cincinnati (1/22/22)



CODY HOLLISTER

WIDE RECEIVER • 6'4" • 220 LBS • COLLEGE: ARKANSAS

ACQUIRED: FREE AGENT - 2019

NFL EXPERIENCE (NFL/TITANS): 3/2 • HOMETOWN: BEND, ORE.

GAMES PLAYED/GAMES STARTED: 10/1 (PLAYOFFS: 0/0)

PRO: The Titans signed Cody Hollister as a free agent following a tryout during 2019 rookie minicamp. He spent the entire 2019 and 2020 campaigns and much of 2021 with the team on either the 53-man roster, the practice squad or practice squad/reserve list, appearing in a total of 10 contests with one start. The 6-foot-4-inch, 220-pounder is known as a good route-runner and has a large catch radius. A product of the University of Arkansas, Hollister spent his first two NFL seasons a member of the New England Patriots—the first campaign on the practice squad and the second on injured reserve.

CAREER HIGHLIGHTS:

- In 2021, he set career highs with one start, four receptions and 33 receiving yards with the Titans.
- In 2019, he saw action for the first time in his career, posting two catches for 13 yards in five games with the Titans.

TITANS TIDBITS:

- Hollister's twin brother, Jacob, was a tight end at Wyoming and was also signed by the New England Patriots along with Cody as rookie free agents in 2017. The two brothers were teammates with the Patriots for the 2017 and 2018 campaigns. Jacob also has spent time with the Seattle Seahawks, Buffalo Bills, Jacksonville Jaguars and Las Vegas Raiders.
- Hollister is a talented singer/songwriter and has used social media to post several song performances. In 2020, he wrote a song called "Frontlines" to honor front line workers during the COVID-19 pandemic
- He is interested in adventure travel and has hiked to an active volcano in Costa Rica. He has also backpacked in Ireland and Italy.
- Hollister's underdog journey to the NFL began as a high school player in Oregon, followed by stops at the University of Nevada, Arizona Western Community College and the University of Arkansas.

CAREER TRANSACTIONS:

- The Bend, Ore., native was signed by the New England Patriots as an undrafted free agent on May 5, 2017.
- Waived by the Patriots on Sept. 2, 2017 and signed to the team's practice squad a day later.
- Waived by the Patriots on July 24, 2018 with a non-football injury and moved to injured reserve non-football injury on Sept. 1, 2018.
- Signed by the Titans as a free agent on May 13, 2019.
- Waived by the Titans on Aug. 31, 2019 and signed to the team's practice squad a day later.
- Signed by the Titans to their active roster from the practice squad on Nov.
 9, 2019.
- Waived by the Titans on Sept. 15, 2020 and signed to the team's practice squad two days later.
- Activated from the practice squad to the active roster COVID-19 replacement on Oct. 13, 2020.
- Re-signed by the Titans on Jan. 11, 2021.
- Waived by the Titans from injured reserve with an injury settlement on Aug. 17, 2021.
- Signed by the Titans to their practice squad on Nov. 16, 2021.
- Activated from the practice squad to the active roster COVID-19 replacement on Nov. 27, 2021.
- Activated from the practice squad to the active roster standard elevation on Dec. 11, 2021.
- Activated from the practice squad to the active roster standard elevation on Dec. 18, 2021.

SEASON RECAPS:

2021 (3/1 - Tennessee): Saw action in three games with a start at wide receiver and posted a career-high four receptions for a career-best 33 receiving yards. Spent four regular season games and the postseason contest on the team's practice squad. Tied for the team lead in receptions once in 2021 (at NE). Made his first career NFL start at New England (11/28/21).

- At New England (11/28), made his first career NFL start at wide receiver and tied for the team lead with two receptions for a career-best 22 yards.
- Against Jacksonville (12/12), saw significant action as a reserve at wide receiver and caught one pass for six yards.
- At Pittsburgh (12/19), saw significant action as a reserve at wide receiver and caught one pass for five yards. Extended the Titans' final scoring drive with a five-yard reception on third-and-four in the second stanza.

2020 (2/0, 0/0 - Tennessee): Appeared in two games and caught one pass for 12 yards. Spent 14 weeks on the team's practice squad, including two games on the practice squad reserve/COVID-19 list. Was elevated to the active roster from the practice squad on gameday once. Was on the practice squad for the postseason contest.

- At Denver (9/14), played as a reserve on special teams.
- Against Buffalo (10/13), saw action as a reserve at wide receiver and snared one reception for 12 yards. Converted a third-and-four with a 12-yard catch during the Titans' initial fourth quarter touchdown drive.

2019 (5/0, 0/0 - Tennessee): Saw action as a reserve in five games and caught two passes for 13 yards. Registered two special teams tackles. Was inactive for two games. Spent nine weeks on the Titans' practice squad. Was inactive for all three postseason contests. Tied for the team lead in special teams tackles once (at OAK). Appeared in his first career NFL contest against Kansas City (11/10/19).

- Against Kansas City (11/10), made his NFL debut as a reserve on special teams.
- At Indianapolis (12/1), saw action as a reserve at wide receiver and caught two passes for 13 yards.
- At Oakland (12/8), played as a reserve at wide receiver and on special teams. Tied for the team lead with a special teams tackle on coverage units
- Against New Orleans (12/22), played as a reserve on special teams and registered a tackle on coverage units.

2018 (0/0, 0/0 - New England): Spent the entire season on injured reserve with a non-football injury.

2017 (0/0, 0/0 - New England): Was released prior to the start of the regular season and spent the entire 2017 season on the Patriots' practice squad.

COLLEGE:

- Played in 29 games with 12 starts at Arkansas and caught 27 passes for 342 yards and a touchdown. Also rushed twice for 48 yards and one score. Caught at least one pass in 13 games and 16 of his catches converted first downs.
- As a senior (2016), appeared in 11 games and collected 10 receptions for 140 yards, while rushing twice for 48 yards and a touchdown. Shared the team's Special Teams MVP award with punter Toby Baker after tallying eight tackles on the punt and kickoff teams. Seven of 10 receptions resulted in a first down.

- As a junior (2015), missed a majority of the season due to a broken foot.
 Played in five games and recorded four receptions for 65 yards.
- As a sophomore (2014), attended Arkansas and appeared in all 13 games with seven starts at wide receiver. Registered 13 receptions for 137 yards and one touchdown.
- As a redshirt freshman (2013), attended Arizona Western Community College and was a first team all-conference selection after leading the team with 69 receptions for 934 yards and five touchdowns.
- As a freshman (2012), redshirted at Nevada.
- Earned a marketing degree in May 2016 from Arkansas and was a twotime Fall SEC Academic Honor Roll honoree (2014-15).

PERSONAL:

 Attended Mountain View (Ore.) High School helped lead the team to the 5A state championship.

- Was named first team All-State in his senior season and finished the 2011 season with 64 receptions for 1,038 yards and 15 touchdowns. Caught 12 passes for 146 yards in the state championship game, giving the city of Bend its first state title since 1940.
- As a junior, he caught 72 passes for 1,270 yards and 15 touchdowns while helping Mountain View advance to the semifinal round of the state playoffs.
- Also played basketball and baseball.
- Follow Hollister on Twitter at @C_hollister81.
- Follow Hollister on Instagram at @codyhollister.
- Born Cody Hollister on Nov. 18, 1993 in Bend, Ore.

2019 Ten	nesse	e Titans			RE	CEIVING				Sept 27	@	Min	W	PS					
Date		Орр.	W/L	P/S	No	Yds	Avq	Lq	TD	Oct 13		Buf	W	р	1	12	12.0	12	0
Sept 8	@	Cle	W	PS	-					Oct 18		Hou	W	PS					
Sept 15		Ind	L	PS						Oct 25		Pit	L	PS					
Sept 19	@	Jax	L	PS						Nov 1	@	Cin	L	PS					
Sept 29	@	Atl	W	PS						Nov 8		Chi	W	PS					
Oct 6		Buf	L	PS						Nov 12		Ind	L	PS					
Oct 13	@	Den	L	PS						Nov 22	@	Bal	W	PS					
Oct 20		LAC	W	PS						Nov 29	@	Ind	W	PS					
Oct 27		TB	W	PS						Dec 6		Cle	L	PS					
Nov 3	@	Car	L	PS						Dec 13	@	Jax	W	PS					
Nov 10		KC	W	р	0	0	0.0	-	0	Dec 20		Det	W	R/PSC					
Nov 24		Jax	W	ΙÄ						Dec 27	@	GB	L	R/PSC					
Dec 1	@	Ind	W	р	2	13	6.5	11	0	Jan 3	@	Hou	W	PS					
Dec 8	@	Oak	W	p	0	0	0.0	-	0	Totals			11-5	2/0	1	12	12.0	12	(
Dec 15		Hou	L	p	0	0	0.0	-	0										
Dec 22		NO	L	р	0	0	0.0	-	0	2021 Ten	nesse	e Titans			RE	CEIVING			
Dec 29	@	Hou	W	IA						Date		Орр.	W/L	P/S	No	Yds	Avg	Lg	TE
Totals			9-7	5/0	2	13	6.5	11	0	Nov 21		Hou	L	PS					
Playoffs										Nov 28	@	NE	L	S	2	22	11.0	14	(
Jan 4	@	NE	W	IA						Dec 12		Jax	W	р	1	6	6.0	6	(
Jan 11	@	Bal	W	IA						Dec 19	@	Pit	L	р	1	5	5.0	5	(
Jan 19	@	KC	L	IA						Dec 23		SF	W	PS					
Totals			2-1	0/0	0	0	0.0	0	0	Jan 2		Mia	W	PS					
										Jan 9	@	Hou	W	PS					
2020 Ten	nesse					CEIVING				Totals			5-3	3/1	4	33	8.3	14	(
Date		Орр.	W/L	P/S	No	Yds	Avg	Lg	TD										
Sept 14	@	Den	W	р	0	0	0.0	-	0										
Sept 20		Jax	W	PS						I									

				CODY	Y HOL	LISTE	R'S N	FL STA	TISTIC	S				
REGU	LAR SEASON				RECI	EIVING				RUSH	IING			
Year	Team	GP	GS	No	Yds	Avg	Lg	TD	Att	Yds	Avg	Lg	TD	
2017	New England	0	0			Pra	actice So	quad						
2018	New England	0	0	0	0	-	0	0	0	0	-	0	0	
2019	Tennessee	5	0	2	13	6.5	11	0	0	0	-	0	0	
2020	Tennessee	2	0	1	12	12.0	12	0	0	0	-	0	0	
2021	Tennessee	3	1	4	33	8.3	14	0	0	0	-	0	0	
NFL T	otals	10	1	7	58	8.3	14	0	0	0	-	0	0	
PLAY	OFFS				RECI	EIVING				RUSH	IING			
Year	Team	GP	GS	No	Yds	Avg	Lg	TD	Att	Yds	Avg	Lg	TD	
2019	Tennessee	0	0	0	0	-	0	0	0	0	-	Ō	0	
NFL T	otals	0	0	0	0	-	0	0	0	0	-	0	0	


Single-Game Highs

Receptions - 2 (Twice, last at New England 11/28/21) Receiving Yards - 22 at New England (11/28/21)

Long Reception - 14 at New England (11/28/21)

Additional Statistics

Special Teams Tackles - 2 (2019)



37 AMANI HOOKER

DEFENSIVE BACK • 5'11" • 210 LBS • COLLEGE: IOWA

ACQUIRED: 4TH ROUND - 2019 • NFL EXPERIENCE (NFL/TITANS): 4/4

HOMETOWN: MINNEAPOLIS, MINN.

GAMES PLAYED/GAMES STARTED: 44/15 (PLAYOFFS: 5/1)

PRO: The Titans traded up to select Amani Hooker with the 116th overall pick in the fourth round of the 2019 NFL Draft. The 5-foot-11-inch, 210-pound defender was coveted for his versatility, having played safety, and a hybrid linebacker/cornerback position at Iowa. Hooker made a huge impact for the Titans secondary in his second pro campaign in 2020, appearing in all 16 games and tying for the team lead with four interceptions. In hid third pro season, he ranked fourth on the team with a career-high 62 tackles. As a rookie in 2019, he played in all 16 games and collected 13 tackles, while ranking third on the team with eight special teams tackles.

CAREER HIGHLIGHTS:

- In 2021, Hooker collected a career-best 62 tackles.
- In 2020, Hooker tied for the team lead with four interceptions while posting 44 tackles and eight passes defensed.
- In 2019, Hooker played as a reserve safety in all 16 games as a rookie and collected 13 tackles while ranking third on the team with eight special teams tackles.
- As a junior in 2018, Hooker received the Tatum-Woodson award given to the best defensive back in the Big Ten.

TITANS TIDBITS:

- Hooker was named a finalist for Minnesota's Mr. Football in 2015. Yet he
 had just two FBS scholarship offers. When the in-state university showed
 hesitancy after multiple workouts, Hooker knew he belonged at lowa
 saving. "love who loves me."
- In February 2019, Hooker helped crowdfund about \$1,200 for the Park Center high school football program through a Pledge-It campaign raising a dollar amount for every inch of his vertical jump at the NFL Scouting Combine. His 37-inch jump ranked fifth among safeties and equaled money for better equipment at his alma mater.
- Amani's brother, Quinton, played basketball for North Dakota and helped take the team to the NCAA tournament his senior year. Quinton was Minnesota's Mr. Basketball in high school and currently plays basketball professionally in France.

CAREER TRANSACTIONS:

• The Minneapolis, Minn., native was selected by the Titans in the fourth round (116th overall) of the 2019 NFL Draft.

SEASON RECAPS:

2021 (12/12, 1/1): Started 12 games at safety and ranked fourth on the team with a career-best 62 tackles. Posted an interception, four passes defensed, a stop for loss and a forced fumble. Placed on injured reserve on Sept. 15 and missed four games before being activated from injured reserve designated to return on Oct. 18. Was inactive for one contest. Started the postseason contest and registered seven tackles, an interception, another pass defensed and a special teams stop. Led or tied for the team lead in tackles twice in 2021 (at LAR, vs. MIA). Led or tied for the team lead in passes defensed twice in 2021 (vs. SF, vs. CIN). Tied for the team lead in special teams tackles once in 2021 (vs. CIN).

- Against Arizona (9/12), started at safety and collected six tackles before leving the game late in the second quarter with an injury. Hauled in a six-yard pass from Matthias Farley on a fake punt late in the first quarter.
- Against Buffalo (10/18), returned to the lineup as a starter at safety and registered nine tackles with a forced fumble. Forced a Zack Moss fumble that landed out of bounds in the opening quarter.
- At Indianapolis (10/31), started at safety and posted four tackles with a pass defensed. Defended a deep pass intended for Mo Alie-Cox late in the

second quarter.

- At L.A. Rams (11/7), started at safety and led the team with a career-best 12 tackles. Stopped Darrell Henderson Jr. short of the first down with a diving tackle on a short third-and-three pass in the fourth quarter.
- Against Jacksonville (12/12), started at safety and posted two tackles with a pass defensed. Broke up a pass intended for James O'Shaughnessy late in the third quarter.
- Against San Francisco (12/23), started at safety and tallied six tackles
 with an interception while helping limit All-Pro tight end George Kittle to
 just two receptions for 21 yards. Set up the Titans first touchdown of
 the evening by intercepting a Jimmy Garoppolo pass intended for Deebo
 Samuel and returning it 21 yards to the San Francisco 18-yard line in the
 third quarter.
- Against Miami (1/2), started at safety and tied for the team lead with six tackles to go along with a pass defensed. Stopped Jaylen Waddle for no gain on a short pass in the first quarter. Defended a pass intended for DeVante Parker in the fourth quarter.
- Against Cincinnati (1/22), made his first career postseason start at safety and registered seven tackles, an interception, another pass defensed and a special teams stop. Halted a Bengals' drive by breaking up a third-andfive pass intended for Tee Higgins in the third quarter. Made a diving interception of a Joe Burrow tipped pass that set up the Titans' tyingtouchdown late in the third quarter.

2020 (16/3, 1/0): Played in all 16 games with three starts at safety and tied for the team lead with four interceptions. Collected 44 tackles, a stop for loss and eight passes defensed. Ranked fourth on the team with seven special teams tackles. Played as a reserve in the postseason contest. Tied for the team lead in passes defensed twice at 2020 (at BAL, at HOU). Tied for the team lead in special teams tackles once in 2020 (at HOU). Collected his first career interception at Minnesota (9/27/20). Made his first career NFL start at Baltimore (11/22/20).

- Against Jacksonville (9/20), played as a reserve at safety and posted two tackles and a pass defensed. Broke up a deep pass intended for Collin Johnson in the end zone late in the second quarter.
- At Minnesota (9/27), saw action as a reserve at safety and registered a tackle and his first career interception. Sealed the victory by intercepting a deep pass intended for Adam Thielen that was originally deflected by Kevin Byard late in the fourth quarter.
- Against Pittsburgh (10/25), played as a reserve at safety and registered three tackles and two passes defensed, including an interception. Notched a special teams tackle on coverage units. Broke up a pass intended for James Conner in the second quarter. Intercepted a Ben Roethlisberger pass in the end zone that was initially deflected by Jayon Brown late in the final quarter.
- Against Chicago (11/8), played as a reserve at safety and tallied a career-high seven tackles. Registered two special teams tackles on coverage units. Sealed the victory by recovering an onside kick late in the fourth quarter.
- At Baltimore (11/22), made his first career start at safety and totaled six tackles with an interception and another pass defensed. Defended a deep pass intended for Marquise Brown in the end zone in the second quarter. Intercepted Lamar Jackson's deep pass intended for Devin Duvernay late in the third quarter.
- At Jacksonville (12/13), started at safety and notched seven tackles, including a stop for loss. Rushed for a first down on a four-yard carry on a fake punt. Stuffed James Robinson for a one-yard loss on a rush up the middle early in the first quarter.
- At Houston (1/3), saw action as a reserve at safety and notched two

tackles and an interception in the Titans' division-clinching victory. Collected a special teams tackle on coverage units. Intercepted a Deshaun Watson pass intended for Brandin Cooks in the first quarter.

2019 (16/0, 3/0): Played as a reserve safety in all 16 games as a rookie and collected 13 tackles. Ranked third on the team with eight special teams tackles. Saw action as a reserve in all three postseason contests and notched three tackles on defense and a special teams stop on coverage units. Caught one pass for 28 yards on a fake punt. Tied for the team lead in special teams tackles five times in 2019 (at JAX, vs. BUF, vs. TB, at IND, at HOU). Appeared in his first career NFL contest at Cleveland (9/8/19).

- At Cleveland (9/8), made his NFL debut as a reserve at safety and on special teams. Notched a stop on special teams coverage units.
- At Jacksonville (9/19), saw action as a reserve at safety and on special teams. Tied for the team lead with a special teams stop.
- At Atlanta (9/29), played as a reserve at safety and registered four tackles.
- Against Tampa Bay (10/27), saw action as a reserve at safety and tallied a tackle. Notched a special teams tackle on coverage units.
- Against Kansas City (11/10), saw action as a reserve at safety and registered two tackles.
- Against Jacksonville (11/24), played as a reserve at safety and on special teams. Notched two tackles on special teams coverage units.
- At Indianapolis (12/1), saw action as a reserve at safety and posted two tackles. Tied for the team lead with a special teams tackle on coverage units
- At Oakland (12/8), saw significant action as a reserve at safety and amassed three tackles.
- Against Houston (12/15), played as a reserve at safety and on special teams.
- At Houston (12/29), played as a reserve at safety and on special teams.
 Tied for the team lead with a special teams stop on coverage units.
- At New England (1/4), saw action as a reserve safety in his postseason debut and posted two tackles.
- At Kansas City (1/19), saw action as a reserve at safety and on special teams. Posted a special teams tackle on coverage units and hauled in his first career reception on a fake punt. Extended the Titans' final touchdown drive with a 28-yard reception from Brett Kern on a fake punt in the fourth quarter.

COLLEGE:

- During a three-year career at Iowa, played in 36 games with 19 starts and totaled 125 tackles, six interceptions, a sack, 3.5 tackles for loss and nine passes defensed. Declared for the NFL Draft following his junior campaign.
- As a junior (2018), named Tatum-Woodson Defensive Back of the Year in the Big Ten. Selected second team All-America by The Associated Press and USA Today and All-Big Ten by league coaches and media. Selected as Roy Carver Most Valuable Player for the Iowa defense. Started all 13 games and shared the team lead with four interceptions and seven pass break-ups, while ranking second with 65 tackles.
- As a sophomore (2017), saw action in 10 games with six starts and recorded 56 tackles, two interceptions with a touchdown return, and two

passes defensed. Named to Associated Press All-Bowl team following his performance in Pinstripe Bowl win over Boston College.

- As a freshman (2016), saw action in all 13 games, primarily on special teams, recording three solo tackles and one assist.
- Majored in sports and recreation management with a minor in entrepreneurship at lowa.

PERSONAL:

- Attended Parker Center (Brooklyn Park, Minn.), High School where he played primarily safety and wide receiver, but also lined up as cornerback, running back, guarterback and linebacker.
- As a senior, was selected Conference MVP, named first team All-State and was a finalist for "Mr. Football."
- In his final high school campaign, the team captain set the school record for interceptions in a season (11) and helped team post a 9-3 record, while reaching state playoffs.
- Named second team All-State as a junior and third-team All-State as a sophomore and was selected first team All-Conference for three straight seasons.
- · Also played basketball.
- List of favorites: (TV show) "Naruto"; (movies) "Transformers" series; (musician) Drake; (meal) My mom's chicken and rice; (dessert) My mom's brownies or her scotcheroos; (childhood sports team) Miami Heat because of Dwyane Wade and LeBron James; and (hidden talent) Fortnite.
- Follow Hooker on Twitter at @amaniball.
- Follow Hooker on Instagram at @amanihooker27.
- Born Amani Corvelle Hooker on June 14, 1998 in Minneapolis, Minn.

AMANI HOOKER'	S GAME-BY-GAME
2019 Tennessee Titans	Nov 29 @ Ind W p 0 0 0 0.0 0.0 0 0 0 0 1 0 0 0
Date Opp W/L P/S Tot Solo Asst Sk - Yds QBP TFL Int - Yds -TD PD FF FR - Yds SpT	Dec 6 Cle L p 2 1 1 0.0 0.0 0 0 0 0 0 0 0 0 0 0
Sept 8 @ Cle W p 0 0 0 0.0 0.0 0 0 0 0 0 0 0 0 1	Dec 13 @ Jax W S 7 5 2 0.0 0.0 0 1 0 0 0 0 0 0 0
Sept 15 Ind L p 0 0 0 0.0 0.0 0 0 0 0 0 0 0 0 0	Dec 20 Det W S 7 5 2 0.0 0.0 0 0 0 0 0 0 0 0 0
Sept 19 @ Jax L p 0 0 0 0.0 0.0 0 0 0 0 0 0 0 1	Dec 27 @ GB L p 2 1 1 0.0 0.0 0 0 0 0 0 0 0 0 0
Sept 29 @ Atl W p 4 3 1 0.0 0.0 0 0 0 0 0 0 0 0 0	Jan 3 @ Hou W p 2 1 1 0.0 0.0 0 0 1 2 0 1 0 0 0 1
Oct 6 Buf L p 0 0 0 0.0 0.0 0 0 0 0 0 0 0 0 1	Totals 11-5 16/3 44 30 14 0.0 0.0 0 1 4 11 0 8 0 0 7
Oct 13 @ Den L p 0 0 0.0 0.0 0 0 0 0 0 0 0 0 0	Playoffs
Oct 20 LAC W p 1 1 0 0.0 0.0 0 0 0 0 0 0 0 0 0	Jan 10 Bal L p 0 0 0 0.0 0.0 0 0 0 0 0 0 0 0
Oct 27 TB W p 1 0 1 0.0 0.0 0 0 0 0 0 0 0 0 1	Totals 0-1 1/0 0 0 0 0.0 0.0 0 0 0 0 0 0 0 0 0
Nov 3 @ Car L p 0 0 0.0 0.0 0 0 0 0 0 0 0 0 0	
Nov 10 KC W p 2 1 1 0.0 0.0 0 0 0 0 0 0 0 0 0	2021 Tennessee Titans
Nov 24 Jax W p 0 0 0 0.0 0.0 0 0 0 0 0 0 0 2	Date Opp W/L P/S Tot Solo Asst Sk - Yds QBP TFL Int - Yds -TD PD FF FR - Yds SpT
Dec1 @ Ind W p 2 2 0 0.0 0.0 0 0 0 0 0 0 0 0 1	Sept 12 Ari L S 6 6 0 0.0 0.0 0 0 0 0 0 0 0 0 0
Dec 8 @ Oak W p 3 1 2 0.0 0.0 0 0 0 0 0 0 0 0 0	Sept 19 @ Sea W IR
Dec 15 Hou L p 0 0 0 0.0 0.0 0 0 0 0 0 0 0 0 0	Sept 26 Ind W IR
Dec 22 NO L p 0 0 0.0 0.0 0 0 0 0 0 0 0 0 0	Oct 3 @ NYJ L IR
Dec 29 @ Hou W p 0 0 0 0.0 0.0 0 0 0 0 0 0 0 0 1	Oct 10 @ Jax W IR
Totals 9-7 16/0 13 8 5 0.0 0.0 0 0 0 0 0 0 0 0 8	Oct 18 Buf W S 9 6 3 0.0 0.0 0 0 0 0 0 1 0 0 0
Playoffs	Oct 24 KC W IA
Jan 4 @ NE W p 2 0 2 0.0 0.0 0 0 0 0 0 0 0 0 0	Oct 31 @ Ind W S 4 2 2 0.0 0.0 0 0 0 0 1 0 0 0
Jan 11 @ Bal W p 1 0 1 0.0 0.0 0 0 0 0 0 0 0 0 0	Nov 7 @ LAR W S 12 8 4 0.0 0.0 0 0 0 0 0 0 0 0 0
Jan 19 @ KC L p 0 0 0 0.0 0.0 0 0 0 0 0 0 0 0 1	Nov 14 NO W S 4 2 2 0.0 0.0 0 0 0 0 0 0 0 0 0
Totals 2-1 3/0 3 0 3 0.0 0.0 0 0 0 0 0 0 0 0 1	Nov 21 Hou L S 4 1 3 0.0 0.0 0 0 0 0 0 0 0 0 0
	Nov 28 @ NE L S 5 3 2 0.0 0.0 0 0 0 0 0 0 0 0 0
2020 Tennessee Titans	Dec 12 Jax W S 2 2 0 0.0 0.0 0 0 0 0 1 0 0 0
Date Opp W/L P/S Tot Solo Asst Sk - Yds QBP TFL Int - Yds -TD PD FF FR - Yds SpT	Dec 19 @ Pit L S 2 1 1 0.0 0.0 0 0 0 0 0 0 0 0 0
Sept 14 @ Den W p 0 0 0 0.0 0.0 0 0 0 0 0 0 0 0 1	Dec 23 SF W S 6 2 4 0.0 0.0 0 0 1 21 0 1 0 0 0
Sept 20 Jax W p 2 2 0 0.0 0.0 0 0 0 0 1 0 0 0 0	Jan 2 Mia W S 6 3 3 0.0 0.0 0 0 0 0 1 0 0 0
Sept 27 @ Min W p 1 1 0 0.0 0.0 0 0 1 3 0 1 0 0 0	Jan 9 @ Hou W S 2 2 0 0.0 0.0 0 1 0 0 0 0 0 0 0
Oct 13 Buf W p 2 2 0 0.0 0.0 0 0 0 0 0 0 0 0 1	Totals 12-5 12/12 62 38 24 0.0 0.0 0 1 1 21 0 4 1 0 0 0
Oct 18 Hou W p 1 1 0 0.0 0.0 0 0 0 0 0 0 0 0 0	Playoffs
Oct 25 Pit L p 3 2 1 0.0 0.0 0 0 1 0 0 2 0 0 0 1	Jan 22 Cin L S 7 4 3 0.0 0.0 0 0 1 15 0 2 0 0 0 1
Nov1 @ Cin L p 1 0 1 0.0 0.0 0 0 0 0 0 0 0 0 1	Totals 0-1 1/1 7 4 3 0.0 0.0 0 0 1 15 0 2 0 0 0 1
Nov 8 Chi W p 7 5 2 0.0 0.0 0 0 0 0 0 0 0 0 2	
Nov 12 Ind L p 1 1 0 0.0 0.0 0 0 0 0 0 0 0 0 0 0	
Nov 22 @ Bal W S 6 3 3 0.0 0.0 0 0 1 6 0 2 0 0 0 0	l e e e e e e e e e e e e e e e e e e e

					AM <i>A</i>	ANI H	100	KER	'S N	FL S	TAT	ISTI	CS						
REGU	LAR SEASON			TAC	KLES						INT	ERCE	PTIO	NS		FUN	/BLE	S	
Year	Team	GP	GS	Tot	Solo	Asst	Sk	Yds	QBP	TFL	No	Yds	Lg	TD	PD	FF	FR	Yds	SpT
2019	Tennessee	16	0	13	8	5	0.0	0.0	0	0	0	0	0	0	0	0	0	0	8
2020	Tennessee	16	3	44	30	14	0.0	0.0	0	1	4	11	6	0	8	0	0	0	7
2021	Tennessee	12	12	62	38	24	0.0	0.0	0	1	1	21	21	0	4	1	0	0	0
NFL T	otals	44	15	119	76	43	0.0	0.0	0	2	5	32	21	0	12	1	0	0	15
PLAY	OFFS			TAC	CKLES						INT	ERCE	PTIO	NS		FUN	/BLE	S	
PLAY(<u>Year</u>	OFFS Team	GP	GS	TAC Tot	_	Asst	Sk	Yds	QBP	TFL	INT No	ERCE Yds	PTIOI Lg	NS TD	PD	FUN FF	/IBLE:	S Yds	SpT
		GP	GS		_		Sk	Yds 0.0	QBP 0	TFL					PD 0			_	SpT 1
Year	Team			Tot	Solo	Asst					No	Yds	Lg	TD			FR	Yds	SpT 1 0
Year 2019	Team Tennessee		0	Tot 3	Solo 0	Asst 3	0.0	0.0	0	0	No	Yds 0	Lg	TD	0		FR 0	Yds 0	1
<u>Year</u> 2019 2020	Team Tennessee Tennessee Tennessee		0	Tot 3	Solo 0 0	3 0	0.0	0.0	0	0	No	Yds 0 0	Lg 0 0	TD 0 0	0		FR 0	Yds 0 0	1

Single-Game Highs

Tackles - 12 at L.A. Rams (11/7/21)

Interceptions - 1 (Five times, last vs. San Francisco 12/23/21)

Passes Defensed - 2 (Twice, last at Baltimore 11/22/20)

Forced Fumble - 1 vs. Buffalo (10/18/21)

Special Teams Tackles - 2 (Twice, last vs. Chicago 11/8/20)

Additional Statistics

Rushes - 1 for 4 yards at Jacksonville (12/13/20) Receptions - 1 for 6 yards vs. Arizona (9/12/21)

Playoff Single-Game Highs

Tackles - 7 vs. Cincinnati (1/22/22)

Interceptions - 1 vs. Cincinnati (1/22/22)

Passes Defensed - 2 vs. Cincinnati (1/22/22)

Special Teams Tackles - 1 (Twice, last vs. Cincinnati (1/22/22)

Additional Playoff Statistics

Receptions - 1 for 28 yards at Kansas City (1/19/20); 1 for 6 yards vs. Arizona (9/12/21)



R1 AUSTIN HOOPER

TIGHT END • 6'4" • 254 LBS • COLLEGE: STANFORD

ACQUIRED: FREE AGENT - 2022 • NFL EXPERIENCE (NFL/TITANS): 7/1

HOMETOWN: SAN MATEO, CALIF.

GAMES PLAYED/GAMES STARTED: 88/57 (PLAYOFFS: 7/5)



Pro Bowl: 2018, 2019

PRO: The Titans signed Austin Hooper as a free agent during the 2022 offseason to add experience and leadership to the tight end room. Prior to his arrvial in Tennessee, the 6-foot-4-inch, 254-pounder amassed 298 receptions for 3,024 yards with 23 touchdowns. The two-time Pro Bowl selection was originally selected by the Atlanta Falcons in the third round (81st overall) of the 2016 NFL Draft and spent his first four NFL seasons with the club. The San Mateo, Calif., native spent the last two campaigns with the Cleveland Browns after signing as an unrestricted free agent in 2020.

CAREER HIGHLIGHTS:

- Hooper has recorded at least three touchdown receptions in each of his five NFL seasons, including a career-high six with Atlanta in 2019.
- In 2019, Hooper enjoyed the most productive season of his career with career-bests of 75 receptions and 787 receiving yards for the Falcons.
- In 2018, Hooper snared 71 receptions for 660 yards with four receiving scores.
- Hooper caught a 19-yard touchdown pass in Super Bowl LI against New England on Feb. 5, 2017.
- Hooper recorded the longest reception by a tight end in a season-opening game in NFL history after an 88-yard touchdown at Chicago on Sept. 10, 2017.

TITANS TIDBITS:

- Hooper established the Austin Hooper Foundation, which helps foster care children with an emphasis on those aging out of the system.
- His father, Michael, played football at San Diego State while his uncle also played at Stanford.
- His brother, Justin, played baseball at UCLA and was selected by the Kansas City Royals in the 14th round of the 2019 MLB Draft.

CAREER TRANSACTIONS:

- The San Mateo, Calif., native was selected by the Atlanta Falcons in the third round (81st overall) of the 2016 NFL Draft.
- Signed by the Cleveland Browns as an unrestricted free agent on March 18, 2020.
- Released by the Browns on March 16, 2022.
- Signed by the Titans as a free agent on March 21, 2022.

SEASON RECAPS:

2021 (16/16 - Cleveland): Started a career-high 16 games and collected 38 receptions for 345 yards with three touchdowns. Spent one contest on the reserve/COVID-19 list.

- Against Houston (9/19), snared five receptions for 40 yards.
- At New England (11/14), notched four catches for 25 yards with a twoyard touchdown catch in the first quarter.
- Against Baltimore (12/12), collected five receptions for 30 yards with a one-yard scoring grab.

2020 (13/13, 2/2 - Cleveland): Started 13 games and hauled in 46 passes for 435 yards with four touchdowns in his first season with the Browns. Was inactive for three contests. Started both postseason contests and registered nine receptions for 62 yards with a score.

- At Dallas (10/4), registered five catches for 34 yards with a one-yard touchdown grab.
- At N.Y. Giants (12/20), notched five receptions for 41 yards with a twoyard scoring catch.
- At N.Y. Jets (12/27), snared a season-high seven passes for a season-

best 71 yards.

2019 (13/10 - Atlanta): Saw action in 13 games with 10 starts and caught a career-best 75 passes for a career-high 787 yards with a career-best six touchdowns. Was inactive for three games.

- At Indianapolis (9/22), snared six receptions for 66 yards with a pair of touchdowns. Scored from 13 yards and two yards out in the second half.
- Against Tennessee (9/29), posted his first career 100-yard receiving performance of his career with nine catches for a career-best 130 receiving yards.
- At Arizona (10/13), recorded eight catches for 117 yards with a six-yard scoring grab in the fourth quarter.
- Against Seattle (10/27), posted six receptions for 65 yards with a oneyard touchdown catch.

2018 (16/7 - Atlanta): Played in all 16 games for the second consecutive season and posted 71 receptions for 660 yards with four touchdown grabs.

- Against Carolina (9/16), hauled in five passes for 58 yards with an eightyard scoring grab late in the second quarter.
- At Pittsburgh (10/7), snared nine receptions for 77 yards.
- Against Tampa Bay (10/14), grabbed nine passes for 71 yards with a nine-yard touchdown.
- At Cleveland (11/11), set a career-high with 10 catches for 56 yards with a three-yard touchdown in the fourth quarter.

2017 (16/8, 2/2 - Atlanta): Played in all 16 games with eight starts and amassed 49 receptions for 526 yards with three touchdowns. Started both postseason contests and recorded four catches for 18 yards.

- At Chicago (9/10), posted two receptions for 128 yards with an 88-yard touchdown catch.
- At N.Y. Jets (10/29), notched four catches for 47 yards with a one-yard touchdown reception.
- Against Dallas (11/12), collected six receptions for 49 yards with a oneyard scoring grab.

2016 (14/3, 3/1 - Atlanta): Saw action in 14 games with three starts at tight end as a rookie and hauled in 19 receptions for 271 yards with three touchdowns. Was inactive for the final two regular season contests. Saw action in all three postseason contests with a start and registered six catches for 65 yards with a touchdown.

- Against Tampa Bay (9/11), made his NFL debut against Tampa Bay and caught one pass for 14 yards.
- At Oakland (9/18), snared three passes for 84 yards, including a 44-yard grab. Combined with Jacob Tamme (75 yards) to become the first set of tight ends in franchise history to have 75+ receiving yards in the same game.
- Against Carolina (10/2), posted his first career touchdown on a 42-yard deep ball from Matt Ryan.
- Against Green Bay (10/30), registered a season-high five catches for 41 vards.
- At Tampa Bay (11/3), posted three receptions for a season-best 46 yards with a two-yard touchdown reception.

COLLEGE:

- Played in 27 games in his two seasons at Stanford and caught 74 passes for 937 yards and eight touchdowns during his career.
- As a sophomore (2015), was a Mackey Award finalist and was selected to the All-Pac-12 first team after recording 34 catches for 438 yards and six

receiving touchdowns during his final year at Stanford. Also earned third-team All America honors from the Associated Press.

- As a freshman (2014), earned freshman All-American and secondteam All-Pac-12 honors after posting 40 catches for 499 yards and two touchdowns.
- Redshirted in 2013.
- Majored in psychology at Stanford.

PERSONAL:

- Attended De La Salle (Calif.) High School and was a 2012 Tacoma News Tribune Western 100 and a two-time San Francisco Chronicle All-Metro selection.
- Led De La Salle to CIF Open Division state titles in 2010, 2011 and 2012.
 De La Salle went 15-0 and ranked No. 1 nationally by ESPN and MaxPreps in 2012.
- As a senior (2012), caught 11 passes for 293 yardsand three touchdowns.
 Posted 39 tackles and eight sacks on defense.
- As a junior (2011), posted nine catches for 182 yards and two touchdowns with 46 tackles and 10.5 sacks on defense.
- Lettered in track and field and was all-league in the shot put with a 57-8 personal best.
- Born Austin Manuel Hooper on Oct. 29, 1994 in San Mateo, Calif.

						AUS	TIN H	100	PER'	S GA	ME	-BY	-GA	ME					
2016 Atla	anta F	alcons			RI	ECEIVING				2019 Atla	nta F	alcons			RE	CEIVING			
Date		Орр.	W/L	P/S	No	Yds	Avg	Lg	TD	Date		Орр.	W/L	P/S	No	Yds	Avg	Lg	TD
Sept 11		TB	L	р	1	14	14.0	14	0	Sept 8	@	Min	L	S	9	77	8.6	16	0
Sept 18	@ @	Oak	W	p	3	84	28.0	44	0	Sept 15	@	Phi	W	p S	4 6	34 66	8.5	14 20	0 2
Sept 26 Oct 2	w	NO Car	W	p p	0 1	0 42	42.0	0 42t	0	Sept 22 Sept 29	w	Ind Ten	L	S	9	130	11.0 14.4	28	0
Oct 9	@	Den	W	р	1	14	14.0	14	0	Oct 6	@	Hou	Ĺ	S	6	56	9.3	18	0
Oct 16	@	Sea	L	р	0	0	-	0	0	Oct 13	@	Ari	L	S	8	117	14.6	30	1
Oct 23		SD	L	p	0	0	-	0	0	Oct 20		LAR	L	S	4	46	11.5	19	1
Oct 30	_	GB	W	S	5	41	8.2	17	0	Oct 27	_	Sea	L	S	6	65	10.8	35	1
Nov 3	@ @	TB Phi	W L	p	3 1	46 8	15.3	28 8	1 0	Nov 10 Nov 17	@	NO Car	W	S IA	4	17	4.3	9	1
Nov 13 Nov 27	w	Ari	W	p p	2	8	8.0 4.0	o 5	0	Nov 24	w	TB	L	IA					
Dec 4		KC	Ľ	S	0	0	-	0	0	Nov 28		NO	Ĺ	IA					
Dec 11	@	LAR	W	S	1	5	5.0	5	0	Dec 8		Car	W	р	2	32	16.0	18	0
Dec 18	_	SF	W	р	1	9	9.0	9t	1	Dec 15	@	SF	W	р	3	20	6.7	9	0
Dec 24	@	Car	W	IA						Dec 22	@	Jax	W	S	7	82	11.7	31	0
Jan 1 Totals		NO	W 11-5	14/3	19	271	14.3	44	3	Dec 29 Totals	@	TB	7-9	13/10	7 75	45 787	6.4 10.5	12 35	0 6
Playoffs				1 1/0					·				. •					•	ď
Jan 14		Sea	W	p	1	10	10.0	10	0	2020 Cle	veland	Browns				ECEIVING			
Jan 22		GB	W	S	2	23	11.5	15	0	Date Cont 12	@	Opp.	W/L	P/S	No	Yds	Avg	Lg	TD_
Feb 5 Totals		NE	2-1	р 3/1	3 6	32 65	10.7 10.8	19t 19t	1	Sept 13 Sept 17	@	Bal Cin	L W	S S	2	15 22	7.5 11.0	9 11	0 0
Iotais			4-1	J/ I	U	UJ	10.0	131	ı	Sept 17		Was	W	S	3	25	8.3	10	0
2017 Atla	anta F	alcons			RI	ECEIVING				Oct 4	@	Dal	W	S	5	34	6.8	12	1
Date		Орр.	W/L	P/S	No	Yds	Avg	Lg	TD	Oct 11		Ind	W	р	5	57	11.4	18	0
Sept 10	@	Chi	W	S	2	128	64.0	88t	1	Oct 18	@	Pit	L	р	5	52	10.4	36	0
Sept 17	@	GB	W	S	2 1	7	3.5	4	0	Oct 25	@	Cin LV	W	IA IA					
Sept 24 Oct 1	@	Det Buf	W	p p	5	9 50	9.0 10.0	9 18	0	Nov 1 Nov 15		Hou	W	S	1	11	11.0	11	0
Oct 15		Mia	Ĺ	S	7	48	6.9	11	0	Nov 22		Phi	W	S	3	33	11.0	21	0
Oct 22	@	NE	L	р	1	6	6.0	6	0	Nov 29	@	Jax	W	S	2	13	6.5	9t	1
Oct 29	@	NYJ	W	Š	4	47	11.8	21	1	Dec 6	@	Ten	W	S	2	24	12.0	16	0
Nov 5	@	Car	L	S	3	36	12.0	16	0	Dec 14	_	Bal	L	IA	_				
Nov 12 Nov 20	@	Dal Sea	W	S S	6 2	49 -1	8.2 -0.5	14 1	1 0	Dec 20 Dec 27	@	NYG NYJ	W	S S	5 7	41 71	8.2 10.1	17 28	1 0
Nov 26	w	TB	W	S	3	38	-0.5 12.7	20	0	Jan 3	w	Pit	W	S	4	37	9.3	13	1
Dec 3		Min	Ľ	р	3	21	7.0	8	0	Totals		- 1 10	11-5	13/13	46	435	9.5	36	4
Dec 7		NO	W	p p	2	23	11.5	12	0	Playoffs									
Dec 18	@	TB	W	S	2	12	6.0	7	0	Jan 10	@	Pit	W	S	7	46	6.6	8	1
Dec 24	@	NO	L	p	3	18	6.0	10	0	Jan 17	@	KC	1-1	S 2/2	2 9	16 62	8.0	11 11	<u> </u>
Dec 31 Totals		Car	W 10-6	S 16/8	3 49	35 526	11.7 10.7	24 88t	0	Totals			1-1	2/2	9	02	6.9	11	'
Playoffs				10/0	.0	020	1011	001	ŭ	2021 Cle	veland	Browns			RE	ECEIVING			
Jan 6	@	LAR	W	S	3	15	5.0	5	0	Date		Орр.	W/L	P/S	No	Yds	Avg	Lg	TD
Jan 13	@	Phi	L	S	1 4	3	3.0	3 5	0	Sept 12	@	KC	L	S	3	27	9.0	14	0
Totals			1-1	2/2	4	18	4.5	J	0	Sept 19 Sept 26		Hou Chi	W	S S	5 2	40 19	8.0 9.5	13 13t	0 1
2018 Atla	anta F	alcons			RI	ECEIVING				Oct 3	@	Min	W	S	1	11	11.0	11	0
Date		Орр.	W/L	P/S	No	Yds	Avg	Lg	TD	Oct 10	@	LAC	L	S	0	0	-	0	0
Sept 6	@	Phi	L	р	3	24	8.0	15	0	Oct 17		Ari	L	S	1	4	4.0	4	0
Sept 16 Sept 23		Car NO	W L	p p	5 3	59 23	11.8 7.7	30 12	1 0	Oct 21 Oct 31		Den Pit	W L	S S	2 4	42 26	21.0 6.5	34 8	0
Sept 30		Cin	L	р	1	19	19.0	19	0	Nov 7	@	Cin	W	S	2	14	7.0	11	0
Oct 7	@	Pit	Ĺ	S	9	77	8.6	23	0	Nov 14	@	NE	L	S	4	25	6.3	11	1
Oct 14		TB	W	р	9	71	7.9	14	1	Nov 21		Det	W	S	4	53	13.3	20	0
Oct 22		NYG	W	S	3	48	16.0	36	0	Nov 28	@	Bal	L	S	0	0	-	0	0
Nov 4	@	Was	W	p S	3	41 56	13.7	23	0 1	Dec 12 Dec 20		Bal LV	W	S IA	5	30	6.0	9	1
Nov 11 Nov 18	@	Cle Dal	L L	S S	10 4	56 27	5.6 6.8	10 9	0	Dec 20 Dec 25	@	GB	L	S	3	26	8.7	11	0
Nov 18	@	NO	L	р	5	31	6.2	12	0	Jan 3	@	Pit	Ĺ	S	2	28	14.0	21	0
Dec 2	-	Bal	Ĺ	Š	5	44	8.8	17	1	Jan 9		Cin	W	S	0	0	-	0	0
Dec 9	@	GB	L	S	4	37	9.3	11	0	Totals			8-9	16/16	38	345	9.1	34	3
Dec 16	@	Ari	W	р	0	0	10.0	0	0										
Dec 23 Dec 30	@ @	Car TB	W	p S	2 5	36 67	18.0 13.4	32 20	0										
Totals	ঙ	טו	7-9	16/7	71	660	9.3	36	4										
										I									

				AUS	IIN HC	JUPER	(2 N	L SIA		•				
REGU	LAR SEASON				REC	EIVING				RUSH	IING			
Year	Team	GP	GS	No	Yds	Avg	Lg	TD	Att	Yds	Avg	Lg	TD	
2016	Atlanta	14	3	19	271	14.3	44	3	0	0	-	0	0	
2017	Atlanta	16	8	49	526	10.7	88t	3	0	0	-	0	0	
2018	Atlanta	16	7	71	660	9.3	36	4	0	0	-	0	0	
2019	Atlanta	13	10	75	787	10.5	35	6	0	0	-	0	0	
2020	Cleveland	13	13	46	435	9.5	36	4	0	0	-	0	0	
2021	Cleveland	16	16	38	345	9.1	34	3	0	0	-	0	0	
NFL T	otals	88	57	298	3,024	10.1	88t	23	0	0	-	0	0	

PLAY	OFFS				RECI	EIVING				RUSH	IING			
Year	Team	GP	GS	No	Yds	Avg	Lg	TD	Att	Yds	Avg	Lg	TD	
2016	Atlanta	3	1	6	65	10.8	19t	1	0	0	-	0	0	
2017	Atlanta	2	2	4	18	4.5	5	0	0	0	-	0	0	
2020	Cleveland	2	2	9	62	6.9	11	1	0	0	-	0	0	
NFL T				19	145	7.6	19t	2	0	0	-	0	0	

Single-Game Highs

Receptions - 10 at Cleveland (11/11/18) Receiving Yards - 130 vs. Tennessee (9/29/19) Long Reception - 88t at Chicago (9/10/17) Touchdowns - 2 at Indianapolis (9/22/19)

Additional Statistics

Special Teams Tackles - 1 (2016) Misc Tackles - 2 (2017), 2 (2019), 3 (2020), 2 (2021)

Playoff Single-Game Highs

Receptions - 7 at Pittsburgh (1/10/21)
Receiving Yards - 46 at Pittsburgh (1/10/21)
Long Reception - 19t vs. New England (2/5/17)
Touchdowns - 1 (Twice, last at Pittsburgh, 1/10/21)



89 TOMMY HUDSON

TIGHT END • 6'3" • 262 LBS • COLLEGE: ARIZONA STATE

ACQUIRED: FREE AGENT - 2020

NFL EXPERIENCE (NFL/TITANS): 2/2 • HOMETOWN: SAN JOSE, CALIF.

GAMES PLAYED/GAMES STARTED: 5/0 (PLAYOFFS: 0/0)

PRO: The Titans signed Tommy Hudson as a rookie free agent following the 2020 NFL Draft. After spending his rookie season on the practice squad, he appeared in five games during the 2021 campaign. The 6-foot-3-inch, 262-pounder appeared in 40 games with 26 starts over four seasons at Arizona State (2016-19). The San Jose, Calif., native played primarily as a blocking tight end and also added 25 receptions for 205 yards.

TITANS TIDBITS:

• Late in the 2021 season, Hudson spent two days volunteering in the town of Mayfield, Ky., helping many in need after a deadly tornado devastated much of the town on December 10.

CAREER TRANSACTIONS:

- The San Jose, Calif., native was signed by the Titans as a rookie free agent on May 7, 2020.
- Waived by the Titans on Sept. 5, 2020 and signed to the practice squad a day later.
- Waived by the Titans on Sept. 13, 2021 and signed to the practice squad two days later.
- Activated from the practice squad to the active roster standard elevation on Sept. 18, 2021.
- Signed by the Titans to their active roster from the practice squad on Sept. 24, 2021.

SEASON RECAPS:

2021 (5/0, 0/0): Saw action as a reserve in five games and snared three receptions for 31 yards. Was inactive for one contest. Placed on injured reserve on Oct. 8 and missed six games before being activated from injured reserve designated to return on Nov. 20. Placed on season-ending injured reserve on Dec. 11 and missed the final five regular season games and the postseason contest. Made his NFL debut at Seattle (9/19/21).

- Against Arizona (9/12), was inactive.
- At Seattle (9/19), saw action in his first NFL contest as a reserve at tight end and hauled in his first career reception for 14 yards. Kept the Titans' initial scoring drive alive with a 14-yard catch on third-and-three in the opening quarter.
- Against Indianapolis (9/26), played as a reserve at tight end and caught one pass for three yards.
- At N.Y. Jets (10/3), saw action as a reserve at tight end and snared one pass for 14 yards.
- Against Houston (11/21), returned to the lineup as a reserve at tight end and on special teams.

 At New England (11/28), played as a reserve at tight end and on special teams.

2020 (0/0): Spent the entire season on the Titans practice squad.

COLLEGE:

- In four seasons at Arizona State (2016-19), Hudson totaled 25 receptions for 205 yards and played primarily as a blocking tight end.
- As a senior (2019), appeared in 13 games with 11 starts and caught 10 passes for a career-high 112 yards.
- As a junior (2018), saw action in 13 games with 10 starts and tallied 13 catches for 66 yards.
- As a sophomore (2017), appeared in 13 games with five starts and caught two passes for 27 yards.
- As a redshirt freshman (2016), saw action in one contest.
- Redshirted in 2015.
- · Majored in business economics at Arizona State.


PERSONAL:

- Attended Archbishop Mitty (Calif.) High School where he was ranked as the No. 18 tight end in the country by ESPN, the No. 24 by Rivals, No. 25 by 247Sports and No. 34 by Scout.
- Son of Christine and Donald Hudson.
- Follow Hudson on Twitter @TommyHudson15 and on Instagram @t_Hud87
- Born Thomas Eugene Hudson on Feb. 22, 1997 in San Jose, Calif.

2021 Ten	nesse	e Titans			RE	CEIVING				Nov 28	@	NE	L	р	0	0	-	0	0
Date		Орр.	W/L	P/S	No	Yds	Avg	Lg	TD	Dec 12		Jax		Place	d on injured	reserve on D	Dec. 11, 202	1	
Sept 12		Ari	L	IA			_	_		Dec 19	@	Pit							
Sept 19	@	Sea	W	р	1	14	14.0	14	0	Dec 23		SF							
Sept 26		Ind	W	p p	1	3	3.0	3	0	Jan 2		Mia							
Oct 3	@	NYJ	L	p p	1	14	14.0	14	0	Jan 9	@	Hou							
Oct 10	@	Jax	W	ΙŔ						Totals			8-4	5/0	3	31	10.3	14	0
Oct 18		Buf	W	IR															
Oct 24		KC	W	IR															
Oct 31	@	Ind	W	IR															
Nov 7	@	LAR	W	IR															
Nov 14		NO	W	IR															
Nov 21		Hou	L	р	0	0	-	0	0										

				TOM	MY HU	IDSON	ı's Ni	L STAT	IISTIC	S				
REGU	LAR SEASON				REC	EIVING				RUSH	ING			
Year	Team	GP	GS	No	Yds	Avg	Lg	TD	Att	Yds	Avg	Lg	TD	
2020	Tennessee	0	0		Pr	actice So	quad							
2021	Tennessee	5	0	3	31	10.3	14	0	0	0	-	0	0	
NFL T	otals	5	0	3	31	10.3	14	0	0	0	-	0	0	

Single-Game Highs
Receptions - 1 (Three times, last at N.Y. Jets 10/3/21)
Receiving Yards - 14 (Twice, last at N.Y. Jets 10/3/21) Long Reception - 14 (Twice, last at N.Y. Jets 10/3/21)



35 CHRIS JACKSON

DEFENSIVE BACK • 5'10" • 193 LBS • COLLEGE: MARSHALL

ACQUIRED: 7TH ROUND - 2020

NFL EXPERIENCE (NFL/TITANS): 3/3 • HOMETOWN: TALLAHASSEE, FLA.

GAMES PLAYED/GAMES STARTED: 23/6 (PLAYOFFS: 1/0)

PRO: The Titans selected Chris Jackson with the 243rd overall pick in the seventh round of the 2020 NFL Draft. During his first two seasons, his totals included 54 tackles and five passes defensed in 23 games (six starts). The Tallahassee, Fla., native was a four-year starter at Marshall, where his 45 passes defensed ranked first in program history. The 5-foot-10 inch, 193-pounder was coveted for his versatility with experience at both corner and safety, as well as for his speed and ball disruption skills.

CAREER HIGHLIGHTS:

- In 2021, Jackson participated in 12 games with three starts. He finished with 33 tackles, two quarterback pressures, one tackle for loss, four passes defensed and one stop on special teams.
- As a rookie in 2020, Jackson registered three starts, including the season opener at Denver. He became the franchise's first rookie drafted in the seventh round or later to start a Week 1 game since Sept. 10, 1989, when Oilers ninth-round rookie tight end Bob Mrosko started at Minnesota. Among all seventh-round picks from the beginning of the seven-round draft era in 1994 through 2020, Jackson was only the third rookie defensive back to start a season opener (Marlon McCree and Jimmy Moreland).
- Jackson earned all-conference recognition each year of his collegiate career: named to the Conference USA first team after recording a teamhigh 11 passes defensed as a senior in 2019, earned second team all-conference honors at defensive back as a junior in 2018, garnered allconference team honorable mention recognition as a sophomore in 2017, and he was named to the Conference USA All-Freshman team in 2016.

TITANS TIDBITS:

- A two-time state track champion in high school, Jackson runs a 4.47 second 40-yard dash. 'I still work out like a track athlete when I can,' Jackson said. 'I watch it a lot and keep up with it.'
- After his mother was killed by a home invader when he was 10 years old, Jackson lived with and was primarily raised by paternal grandmother Delores Madison, aunts Jessica and Caprice Overstreet, and maternal grandmother Renee Jones-Johnson.
- He has a love of cars that he attributes to his father and uncle, the latter of which does competitive drag racing. Jackson lists his top three cars as a 1969 Camaro, a 1984 Buick Grand National and a Ferrari F40.
- Jackson is a fishing enthusiast. He has spent more time fishing on the Ochlockonee River outside of Tallahassee than anywhere else.

CAREER TRANSACTIONS:

• The Tallahassee, Fla., native was selected by the Titans in the seventh round (243rd overall) of the 2020 NFL Draft.

SEASON RECAPS:

2021 (12/3, 1/0): Saw action in 12 games with three starts at cornerback and registered 33 tackles, including a stop for loss, two quarterback pressures, four passes defensed and a special teams stop. Placed on injured reserve on Nov. 23 and missed three games before being activated from injured reserve designated to return on Dec. 23. Was inactive two games. Saw action as a reserve in the postseason contest and notched a tackle on defense and a special teams stop on coverage units. Tied for the team lead in passes defensed once (vs. BUF). Tied for the team lead in special teams tackles twice (vs. MIA, vs. CIN).

- At Seattle (9/19), saw significant action as a reserve at cornerback and tied a career-high with six tackles.
- Against Indianapolis (9/26), started at nickelback and tallied two tackles.
- At Jacksonville (10/10), saw action as a reserve at cornerback and

compiled a tackle for loss, a quarterback pressure and a pass defensed. Broke up a deep pass intended for Marvin Jones Jr. late in the third quarter. Stuffed Carlos Hyde for a three-yard loss on a fourth-and-goal rush from the one-yard line in the fourth quarter.

- Against Buffalo (10/18), played significant snaps as a reserve at cornerback and registered five tackles and a pass defensed before leaving the game in the fourth quarter with an injury. Broke up a deep pass intended for Emmanuel Sanders in the third quarter.
- At Indianapolis (10/31), played as a reserve at cornerback and posted three tackles with a pass defensed and a quarterback pressure. Combined with Dane Cruikshank to stuff Michael Pittman Jr. for a two-yard loss on a short pass in the fourth quarter. Halted a Colts' drive by defending a deep pass intended for Zach Pascal on third-and-six in overtime.
- At L.A. Rams (11/7), started at cornerback and tallied a career-high seven tackles with a pass defensed. Broke up a deep pass intended for Cooper Kupp in the first quarter. Stuffed Darrell Henderson Jr. for no gain on a short pass late in the opening quarter. Combined with Jeffery Simmons to stop Sony Michel for no gain on a rush off left tackle late in the third quarter.
- Against Houston (11/21), started at cornerback and totaled three tackles.
- Against Cincinnati (1/22), made his postseason debut and collected a tackle on defense and a special teams stop on coverage units.

2020 (11/3): Played in 11 games with three starts at cornerback as a rookie and posted 21 tackles, including a stop for loss, a pass defensed and three special teams stops. Was inactive for three games and spent two contests on the reserve/COVID-19 list. Was inactive for the postseason contest. Made his NFL debut and his first career NFL start at Denver (9/14/20). Led the team in special teams tackles once in 2020 (at CIN).

- At Denver (9/14), started at cornerback in his first career NFL contest and collected a tackle. Became the franchise's first rookie drafted in the seventh round or later to start a Week 1 game since Sept. 10, 1989, when Oilers ninth-round rookie tight end Bob Mrosko started at Minnesota.
- Against Jacksonville (9/20), played as a reserve at cornerback and posted six tackles.
- Against Buffalo (10/13), started at cornerback and tallied four tackles and a pass defensed. Combined with Larrell Murchison to stuff Devin Singletary for a three-yard loss on a rush up the middle in the first quarter. Ended a Bills' drive by deflecting a third-and-nine pass intended for Stefon Diggs in the second stanza.
- Against Pittsburgh (10/25), played as a reserve at cornerback and registered three tackles.
- At Cincinnati (11/1), started at cornerback and posted four tackles, including a stop for loss. Led the team with two special teams tackles on coverage units. Stuffed Giovani Bernard for a three-yard loss on a rush off left tackle in the second stanza.
- At Baltimore (11/22), posted a special teams tackle on coverage units.
- Against Detroit (12/20), played as a reserve at cornerback and produced three tackles.

COLLEGE:

- During a four-year career at Marshall, started 48 games and posted 189 tackles, 6.5 tackles for loss, 2.0 sacks, seven interceptions with one returned for a touchdown, 45 passes defensed and two fumble recoveries with one returned for a score on kickoff coverage for the Thundering Herd. Jackson's 45 passes defensed ranked first in Marshall history and his 48 career starts ranked 14th in program history. He earned all-conference recognition in all four of his collegiate seasons.
- · As a senior (2019), started 11 games and recorded 25 tackles, one

interception and a team-high 11 passes defensed. Earned first team all-conference recognition.

- As a junior (2018), started all 13 games and posted 61 tackles, one interception, 15 passes defensed and one fumble recovery. Earned second team all-conference honors at defensive back.
- As a sophomore (2017), started 12 games and tallied 62 tackles, 2.5 tackles for loss, one half sack, a team-high three interceptions for 108 yards and one touchdown, a team-high 10 passes defensed and recovered one fumble on kickoff coverage that he returned for a score. Named allconference honorable mention.
- As a freshman (2016), started all 12 games as a true freshman and tallied 41 tackles, four tackles for loss, 1.5 sacks, two interceptions and nine passes defensed. Named to the Conference USA All-Freshman team.
- Graduated from Marshall in December 2019 with a degree in criminal justice.

PERSONAL .

- Attended FAMU Developmental Research (Tallahassee, Fla.) School where he was rated as a two-star prospect by Rivals.
- Named a Florida 2A All-State wide receiver as a senior in 2015. Also played safety.
- Jackson was a two-time Florida state high school track champion in the 110-meter hurdles and was a runner up in the 300-meter hurdles.
- Also played basketball.
- List of favorites: (TV show) "Spongebob Squarepants"; (movies) "Shrek," and "Coming to America"; (musician) Kanye West.
- Follow Jackson on Twitter @C3Jack and on Instagram @_3cjack.
- Son of D'Wayne Jackson and Tanesha Overstreet.
- · Has two brothers and two sisters.
- Born Christopher D'Wayne Jackson on April 13, 1998 in Minneapolis, Minn.

		Titans																	2021 Te	nnessee	Titans	S														
Date	Орр	W/L	P/S	Tot S	Solo A	sst	Sk	- Yds	QBP	TFL	Int -	Yds -	TD	PD	FF	FR-	Yds S	βpT	Date	Opp	W/L	P/S	Tot S	olo A	sst	Sk	- Yds	QBP	TFL	Int - '	Yds -	TD I	PD F	FF F	R - Yd	s S
Sept 14	@ Den	W	S	1	0	1	0.0	0.0	0	0	0	0	0	0	0	0	0	0	Sept 12	Ari	L	IA														
Sept 20	Jax	W	p	6	3	3	0.0	0.0	0	0	0	0	0	0	0	0	0	0	Sept 19	@ Sea	W	р	6	5	1	0.0	0.0	0	0	0	0	0	0	0	0	0
Sept 27	@ Min	W	IA																Sept 26	Ind	W	S	2	2	0	0.0	0.0	0	0	0	0	0	0	0	0	0
Oct 13	Buf	W	S	4	3	1	0.0	0.0	0	0	0	0	0	1	0	0	0	0	Oct 3	@ NYJ	L	p	2	2	0	0.0	0.0	0	0	0	0	0	0	0	0	0
Oct 18	Hou	W	IA																Oct 10	@ Jax	W	p	1	1	0	0.0	0.0	1	1	0	0	0	1	0	0	0
Oct 25	Pit	L	p	3	2	1	0.0	0.0	0	0	0	0	0	0	0	0	0	0	Oct 18	Buf	W	p	5	5	0	0.0	0.0	0	0	0	0	0	1	0	0	0
lov 1	@ Cin	L	S	4	2	2	0.0	0.0	0	1	0	0	0	0	0	0	0	2	Oct 24	KC	W	IA														
Nov 8	Chi	W	p	0	0	0	0.0	0.0	0	0	0	0	0	0	0	0	0	0	Oct 31	@ Ind	W	p	3	2	1	0.0	0.0	1	0	0	0	0	1	0	0	0
lov 12	Ind	L	p	0	0	0	0.0	0.0	0	0	0	0	0	0	0	0	0	0	Nov 7	@ LAR	W	S	7	5	2	0.0	0.0	0	0	0	0	0	1	0	0	0
lov 22	@ Bal	W	p	0	0	0	0.0	0.0	0	0	0	0	0	0	0	0	0	1	Nov 14	NO	W	p	2	2	0	0.0	0.0	0	0	0	0	0	0	0	0	0
lov 29	@ Ind	W	R/C																Nov 21	Hou	L	S	3	3	0	0.0	0.0	0	0	0	0	0	0	0	0	0
Dec 6	Cle	L	R/C										_	_	_	_			Nov 28	@ NE	L	IR														
Dec 13	@ Jax	W	p	0	0	0	0.0	0.0	0	0	0	0	0	0	0	0	0	0	Dec 12	Jax	W	IR														
Dec 20	Det	W	р	3	2	1	0.0	0.0	0	0	0	0	0	0	0	0	0	0	Dec 19	@ Pit	L	IR														
Dec 27	@ GB	L	р	0	0	0	0.0	0.0	0	0	0	U	0	0	0	0	0	0	Dec 23	SF	W	р	0	0	0	0.0	0.0	0	0	0	0	0	0	0	0	0
an 3	@ Hou			04	40	•	0.0	0.0	0	- 4	^	^	٥	4	^	n	•		Jan 2	Mia	W	p	0	0	0	0.0	0.0	0	0	0	0	0	0	0	0	0
otals		11-5	11/3	21	12	9	0.0	0.0	U	1	U	U	U	1	U	U	0	3	Jan 9	@ Hou	W	p	2	1	1	0.0	0.0	0	0	0	0_	0	0	0	0	U
Playoffs Ian 10	Bal		IA																Totals		12-5	12/3	33	28	5	0.0	0.0	2	1	0	0	0	4	0	0	0
otals	Dal	0-1	0/0	0	0	0	0.0	0.0	0	0	0	۸	0	٥	۸	Λ	0	0	Playoffs					,	^					•		^	^	^	^	^
UlaiS		0-1	0/0	U	U	U	0.0	0.0	U	U	U	U	U	U	U	U	U	U	Jan 22 Totals	Cin	0-1	р 1/0	1 4	1 4	0	0.0	0.0	0	0	0		0	0		0 n	U

					CHR	IS J	ACK	SON	ľS N	FL S	TAT	ISTI	CS						
REGU	LAR SEASON			TAC	KLES						INT	ERCE	PTIOI	NS		FUN	/BLE	S	
Year	Team	GP	GS	Tot	Solo	Asst	Sk	Yds	QBP	TFL	No	Yds	Lg	TD	PD	FF	FR	Yds	SpT
2020	Tennessee	11	3	21	12	9	0.0	0.0	0	1	0	0	0	0	1	0	0	0	3
2021	Tennessee	12	3	33	28	5	0.0	0.0	2	1	0	0	0	0	4	0	0	0	1
NFL T	otals	23	6	54	40	14	0.0	0.0	2	2	0	0	0	0	5	0	0	0	4
PLAY	OFFS			TAC	KLES						INT	ERCE	PTIOI	NS		FUN	/IBLE	S	
Year	Team	GP	GS	Tot	Solo	Asst	Sk	Yds	QBP	TFL	No	Yds	Lg	TD	PD	FF	FR	Yds	SpT
2020			0	0	0	0	0.0	0.0	0	0	0	0	0	0	0	0	0	0	0
2021	Tennessee	1	0	1	1	0	0.0	0.0	0	0	0	0	0	0	0	0	0	0	1
NFL T																			

Single-Game Highs

Tackles - 7 at L.A. Rams (11/7/21)

Tackle For Loss - 1 (Twice, last at Jacksonville 10/10/21)

Passes Defensed - 1 (Five times, last at L.A. Rams 11/7/21)

Special Teams Tackles - 2 at Cincinnati (11/1/20)

Playoff Single-Game Highs

Tackles - 1 vs. Cincinnati (1/22/22)

Special Teams Tackles - 1 vs. Cincinnati (1/22/22)



29 THEO JACKSON

SAFETY • 6'1" • 198 LBS • COLLEGE: TENNESSEE

ACQUIRED: 6TH ROUND - 2022 • NFL EXPERIENCE (NFL/TITANS): ROOKIE

HOMETOWN: NASHVILLE, TENN.

GAMES PLAYED/GAMES STARTED: 0/0 (PLAYOFFS: 0/0)

PRO: The Titans selected Nashville native and Tennessee Volunteer Theo Jackson in the sixth round (204th overall) of the 2022 NFL Draft. The 6-foot-1-inch, 198-pounder possesses intelligence and versatility, seeing playing time at STAR, safety, nickel and corner while at Tennessee. The Nashville, Tenn., native attended Overton High School and went on to play five seasons for the Vols (2017-21). He tallied 190 tackles, 1.5 sacks, 12 tackles for loss, 20 quarterback hits, three interceptions with one returned for a touchdown, 20 passes defensed, one forced fumble and one fumble recovery in 56 games with 24 starts.

CAREER HIGHLIGHTS:

• In 2021, Jackson earned second-team All-SEC honors after setting career-high marks in tackles (78), sacks (1.5), tackles for loss (nine), quarterback hits (12), passes defensed (12), and notching his first career pick-six for 55 yards. His 20 passes defensed ranked second in the SEC and tied for 14th in the FBS, and his nine tackles for loss tied for the SEC lead among defensive backs.

TITANS TIDBITS:

- A Nashville native, Jackson went to a lot of Titans games when he was growing up. His uncle, S.L. Lampkin, has suite tickets at Nissan Stadium and 'is the biggest Titans fan there is.' Jackson was at his uncle's house when he was drafted by the Titans, and said that 'the whole bottom floor of his (uncle's) house is all Titans blue, red and white everything. You should see the celebration that's going on right now (upon Jackson being drafted).'
- Jackson enjoys bowling and goes frequently 'because it helps me clear my head.' His high game in bowling is 280.
- His father, Nate, played defensive back at Western Kentucky.
- Jackson's pregame ritual includes walking around on the field and eating one bag of Skittles, his favorite candy.

CAREER TRANSACTIONS:

• The Nashville, Tenn., native was selected by the Titans in the sixth round (204th overall) of the 2022 NFL Draft.

COLLEGE:

• In five seasons at Tennessee (2017-21), Jackson appeared in 56 games with 24 starts and amassed 190 tackles, 1.5 sacks, 12 tackles for loss, 20 quarterback hits, three interceptions with one returned for a touchdown, 20 passes defensed, one forced fumble and one fumble recovery.

AS A REDSHIRT SENIOR (2021), started 12 games at the STAR position and recorded career-high marks in tackles (78), sacks (1.5), tackles for loss (nine), quarterback hits (12), notched his first career pick-six for 55 yards, and passes defensed (12). Earned second-team All-SEC recognition. His 20 passes defensed ranked second in the SEC and tied for 14th in the FBS, and his nine tackles for loss tied for the SEC lead among defensive backs. Added two punt returns for 14 yards.

- Against Pittsburgh (9/11), posted a career-high 11 tackles, two tackles for loss, one sack, one quarterback hit and one pass defensed.
- Against Vanderbilt (11/27), totaled four tackles, one half tackle for loss, two quarterback hits, one 55-yard pick six and one pass defensed.

AS A SENIOR (2020), played in all 10 games and made six starts at the STAR position. Totaled 31 tackles, one tackle for loss, three quarterback hits, one 36-yard interception, three passes defensed and one fumble recovery.

 Against Missouri (10/3), tallied three tackles, one interception in the fourth quarter and one pass defensed.

AS A JUNIOR (2019), saw action in 12 games with five starts at safety. Posted 53 tackles, one tackle for loss, three quarterback hits, one interception and three passes defensed.

• At Florida (9/21), recorded six tackles and his first career interception.

AS A SOPHOMORE (2018), played in 11 games and made one start. Amassed 20 tackles, one tackle for loss, two quarterback hits, two passes defensed and one forced fumble.

AS A FRESHMAN (2017), saw action in 11 games as a reserve safety and on special teams. Finished the season with eight tackles.

• Graduated from Tennessee in December 2021 with a degree in communications.

PERSONAL:

- Attended Overton (Tenn.) High School where he led the team with five interceptions as a senior and helped lead the Bobcats to the second round of the 2016 Class 6A state playoffs.
- Earned region 6A defensive MVP honors as a senior.
- Named to TSWA Class 6A all state team as a senior.
- Named to the Tennessean's 2016 Dandy Dozen.
- Also competed in basketball and baseball.
- Son of Nate and Tanissa Foster.
- Has two older sisters, one older brother and one younger brother.
- Follow Jackson on Twitter @theo_jackson05 and on Instagram @theojackson26.
- Born Thedarrius S.L. Jackson on Oct. 2, 1998 in Nashville, Tenn.

				TH	EO J	ACK	102	l'S (OLL	.EGE	ST	ATIS	TIC	S					
SEASO	ON			TAC	KLES						INT	ERCE	PTIOI	NS		FUN	/BLE	S	
Year	Team	GP	GS	Tot	Solo	Asst	Sk	Yds	QBP	TFL	No	Yds	Lg	TD	PD	FF	FR	Yds	
2017	Tennessee	11	0	8	6	2	0.0	0.0	0	0	0	0	-	0	0	0	0	0	
2018	Tennessee	11	1	20	16	4	0.0	0.0	2	1	0	0	-	0	2	1	0	0	
2019	Tennessee	12	5	53	29	24	0.0	0.0	3	1	1	0	0	0	3	0	0	0	
2020	Tennessee	10	6	31	19	12	0.0	0.0	3	1	1	36	36	0	3	0	1	0	
2021	Tennessee	12	12	78	37	41	1.5	5.0	12	9	1	55	55t	1	12	0	0	0	
Totals		56	24	190	107	83	1.5	5.0	20	12	3	91	55t	1	20	1	1	0	

<u>Single-Game Highs</u> Tackles - 11 (Three times, last at Kentucky 11/6/21)

Sacks - 1 vs. Pittsburgh (9/11/21)


Tackle For Loss - 2.5 vs. Bowling Green (9/2/21)

Interceptions - 1 (Three times, last vs. Vanderbilt 11/27/21)

Passes Defensed - 3 (Twice, last at Kentucky 11/6/21)

Forced Fumbles - 1 vs. West Virginia (9/1/18)

Fumble Recoveries - 1 vs. Alabama (10/24/20)



60 BEN JONES

CENTER • 6'3" • 308 LBS • COLLEGE: GEORGIA
ACQUIRED: UNRESTRICTED FREE AGENT (HOU) - 2016
NFL EXPERIENCE (NFL/TITANS): 11/7 • HOMETOWN: BRENT, ALA.
GAMES PLAYED/GAMES STARTED: 160/139 (PLAYOFFS: 10/10)



Captain: 2019



Community Man of the Year: 2019

PRO: The Titans signed Ben Jones early in the 2016 free agency period to bring veteran leadership and experience to the center position. Since then he has been one of the steadiest and most dependable players on the team. The 6-foot-3-inch, 308-pounder was originally selected by the Houston Texans in the fourth round (99th overall) of the 2012 NFL Draft. From 2012 through 2021, Jones appeared in 160 of 161 possible regular season games, including starts in all but one game during his first six seasons in Tennessee. From 2016 through 2021, the Titans averaged 137.7 rushing yards per game, posting the second-highest average in the NFL behind only the Baltimore Ravens (150.6). The University of Georgia product is a versatile player, having started contests at center and both guard spots in his first four seasons with the Texans.

CAREER HIGHLIGHTS:

- Jones has started games at center, left guard and right guard during his NFL career and has opened holes for an 1,000-yard rusher in six different seasons.
- From 2016 through 2021, Jones was one of only eight offensive linemen to start at least 96 of a possible 97 games.
- Jones started all 17 games in 2021 and helped the Titans finish fifth in
 the NFL in rushing (141.4 rushing yards per game), marking the fifth time
 in his first six seasons in Tennessee that he helped the offense rank in the
 top five in rushing. The Titans joined the Dallas Cowboys and Indianapolis
 Colts as the only teams in those six seasons to produce four individual
 1,000-yard rushing seasons—three by Derrick Henry and one by DeMarco
 Murray.
- In 2020, Jones started every game at center and was a part of an offense that tied for the second-overall ranking in the NFL (396.4 yards per game), finished second in rushing (168.1), and allowed the sixth-fewest sacks (25). He helped pave the way for Derrick Henry to produce the NFL's eighth all-time 2,000-yard rushing season (2,027).
- In 2019, Jones started 15 games at center and helped Derrick Henry lead the NFL with 1,540 rushing yards.
- In Week 9 of the 2019 season, Jones missed the first game of his eightyear NFL career when he was inactive due to injury. It ended his streak of 120 consecutive games played and 88 consecutive starts. At the time, Jones' consecutive games streak tied Kansas City's Mitchell Schwartz for the longest active streak in the NFL among offensive linemen, and his starting streak ranked first in the NFL among all centers.
- Jones made a career-high three postseason starts in 2019.
- In 2018, Jones started all 16 games at center, registering five consecutive seasons with a start in every contest (2014-15 with Houston).
- Jones appeared in his 100th career game in Week 4 of the 2018 season.
- In 2016, Jones centered all 16 games in his first campaign with the Titans and was a part of an offensive front that blocked for the NFL's third-ranked rushing attack which averaged 136.7 rush yards per game.
- In 2015, Jones transitioned to his natural position of center and started all 16 games and the playoff contest for the Texans.
- In 2014, Jones started all 16 contests at left guard.
- As a rookie in 2012, Jones started the final 10 games of the season at right guard and was named the Texans Rookie of the Year.

TITANS TIDBITS:

- Jones switched from jersey #61 to #60 prior to his senior season at Georgia, to honor his father, Steve, a former collegiate star, who was killed in a helicopter crash when he was 10 years old.
- · Jones' pregame ritual consists of walking barefoot on the field "to get a

feel for the turf." The routine began before one game with his brother in high school and after enjoying success that night, it has continued ever since.

- When he was 10 years old, Jones suffered a blow to the head with a baseball bat. The impact caused a blood clot to develop on his brain and fractured his skull. The injury kept him out of all athletic activity for a year, proving to be a challenging time for an active and athletic boy. Although it was a tough period in his life, Ben says this time turned him into the man he is today. As soon as he was cleared for activities, Jones threw himself into being the best athlete he could be.
- In 2017, Jones established The Jones Mission Fund at The Community Foundation to provide at-risk youth with opportunities they might otherwise not have through grants, additional resources and educational opportunities.
- During the offseason, Jones and his wife host the annual Ben Jones Celebrity Clay Shoot. The event has raised more than \$400,000 benefitting The Jones Mission Fund.
- Jones hosts a free Friday Night Lights youth football camp in his native Alabama every June.
- Jones sponsors a trip to a Titans game each fall for the seniors of his high school's football team in Alabama. The experience includes round trip transportation from his hometown, tickets, a private tailgate, swag bags, and a meet-and-greet with a tour of the Titans practice facility after the game with Jones.
- Jones' brother, Clay, played baseball for the University of Alabama and then was drafted by the Detroit Tigers.

CAREER TRANSACTIONS:

- A native of Brent, Ala., Jones was originally selected by the Houston Texans in the fourth round (99th overall) of the 2012 NFL Draft.
- Signed by the Titans as an unrestricted free agent on March 10, 2016.

SEASON RECAPS:

2021 (17/17, 1/1 - Tennessee): Started all 17 games at center and blocked for the NFL's fifth-ranked rushing attack. Started the postseason contest at center

- At Seattle (9/19), started at center and helped open holes for Derrick Henry to rush for 182 yards.
- Against Indianapolis (9/26), started at center and blocked for Titans' rushers to gain 180 yards on the ground.
- At Jacksonville (10/10), started at center and helped block for Derrick Henry to amass 130 yards on the ground with three rushing touchdowns.
- Against Buffalo (10/18), started at center and was a part of an offensive front that did not allow a sack on 29 pass attempts. Helped open holes for Derrick Henry to amass 143 rushing yards and three scores on 23 carries.
- Against Kansas City (10/24), started at center in his 150th career regular season game. Helped block for an offense that registered 369 total yards while only allowing one sack on 28 pass attempts.
- At New England (11/28), started at center and opened holes for Titans ball carriers to amass 270 yards on the ground, including two 100-yard rushers.
- Against Miami (1/2), started at center and helped open holes for Titans' ball carriers to gain 198 yards on the ground with two rushing scores.
- At Houston (1/9), started at center and helped block for an offense that registered 405 total yards while only allowing one sack on 32 pass attempts.
- Against Cincinnati (1/22), started at center in his 10th career postseason contest and helped open holes for Titans' rushers to amass 140 yards on the ground on 27 carries.

2020 (16/16, 1/1 - Tennessee): Started all 16 games at center and helped Derrick Henry become the eighth player in NFL history to eclipse 2,000 rushing yards in a season. Started the postseason contest at center.

- At Denver (9/14), started at center and was a part of an offensive front that allowed the Titans to amass 377 total yards. Member of a line that allowed just one sack on 43 pass attempts.
- Against Jacksonville (9/20), started at center and helped the offense post 354 total yards.
- Against Buffalo (10/13), started at center and was a part of an offensive line that blocked for Titans' rushers to gain 139 yards on the ground while not allowing a sack on 28 pass attempts.
- Against Houston (10/18), started at center and helped the offense become the first unit in NFL history to have a passer reach 350 yards (364 by Ryan Tannehill) and a rusher reach 200 yards (212 by Derrick Henry) in a game.
- At Indianapolis (11/29), started at center and blocked for Titans' rushers to gain 229 yards on 45 carries. Member of an offensive front that allowed just one sack on 22 pass attempts.
- At Jacksonville (12/13), started at center and helped open holes for Titans' rushers to gain 249 yards on the ground, including a 215-yard performace by Derrick Henry.
- Against Detroit (12/20), started at center and helped block for Titans' ball carriers to gain 195 yards and score three touchdowns on the ground.
- At Houston (1/3), started at center and blocked for Derrick Henry to gain a franchise-record 250 rushing yards in the Titans' division-clinching victory and in the process become the eighth player in NFL history to eclipse 2,000 rushing yards in a season.

2019 (15/15, 3/3 - Tennessee): Started 15 games at center and helped Derrick Henry lead the NFL with 1,540 rushing yards. Was inactive for one game ending his streak of 120 consecutive games played and 88 consecutive starts. Started all three postseason contests at center.

- At Atlanta (9/29), started at center and was a part of an offensive front that did not allow a sack on 27 pass attempts, while opening holes for Titans' ball carriers to gain 138 yards on the ground.
- Against L.A. Chargers (10/20), started at center and helped the offense amass 403 total yards.
- At Carolina (11/3), was inactive, ending his streak of 120 consecutive games played and 88 consecutive starts.
- Against Kansas City (11/10), started his 100th career game at center and helped open holes for Titans' rushers to gain 225 yards on the ground.
- Against Jacksonville (11/24), started at center and blocked for Titans' ball carriers to gain 219 rushing yards.
- At Oakland (12/8), started at center and was a part of an offensive front that blocked for Titans' ball carriers to gain 161 yards on the ground, while also not allowing a sack on 27 pass attempts.
- At Houston (12/29), started at center and was a part of an offensive front that blocked for Derrick Henry to amass 211 yards on the ground and become the NFL's leading rusher in 2019.
- At New England (1/4), started at center and was a member of an offensive front that opened holes for Derrick Henry to collect 182 yards on the ground.
- At Baltimore (1/11), started at center and was a part of an offensive line that blocked for Derrick Henry to collect a franchise postseason record 195 rushing yards.

2018 (16/16 - Tennessee): Started all 16 games at center for the third consecutive season with the Titans. Played in his 100th consecutive career NFL contest against Philadelphia (9/30/18).

- At Miami (9/9), started at center and was a member of an offensive front that did not allow a sack on 38 pass attempts.
- Against Philadelphia (9/30), started at center in his 100th consecutive contest and was a part of an offensive line that helped amass 397 total yards.
- At Los Angeles Chargers in London (10/21), started at center and helped block for Titans' ball carriers to gain 164 yards on the ground.
- At Dallas (11/5), started at center and helped the Titans' offense accumulate 340 total vards.
- Against N.Y. Jets (12/2), started at center and switched to left guard at the start of the third quarter.
- Against Jacksonville (12/6), started at center and helped open holes for Titans' ball carriers to gain 264 yards on the ground, including a franchise-best 238 rushing yards by Derrick Henry. Part of an offensive front that allowed just one sack for zero yards on 24 pass attempts.
- At N.Y. Giants (12/16), started at center and helped block for Titans' rushers to amass 215 yards, including a 170-yard performance by Derrick Texans.

Henry.

• Against Indianapolis (12/30), started at center and was a member of an offensive front that did not allow a sack on 29 pass attempts.

2017 (16/16, 2/2 - Tennessee): Started all 16 games and both postseason contests at center in his second campaign with the Titans. Among NFL offensive linemen presently listed as centers, ranks second in the NFL with 64 consecutive games started.

- Against Oakland (9/10), started at center and was a part of an offensive line that helped produce 350 total yards and allow just one sack on 41 pass attempts.
- At Jacksonville (9/17), started at center, his 50th consecutive start, and opened holes for a rushing attack that amassed 179 yards on 36 carries (5.0 avg.). Member of a unit that allowed just one sack on 27 pass attempts.
- Against Seattle (9/24), started at center and helped block for Titans' ball carriers to collect 195 rushing yards on 35 carries (5.6 avg.). Member of an offensive front that did not allow a sack on 32 pass attempts.
- Against Indianapolis (10/16), started at center and was a member of an offensive front that helped produce 473 total yards and allow just one sack for one yard on 32 pass attempts.
- Against Cincinnati (11/12), started at center and helped open holes for Titans' rushers to gain 180 yards on the ground.
- At Indianapolis (11/26), started at center and was a part of an offensive front that did not allow a sack on 25 pass attempts.
- Against Houston (12/3), started at center and helped open holes for Titans' ball carriers to gain 198 yards on 25 carries with two scores on the ground.
- At Kansas City (1/6), started at center and helped open holes for Titans' ball carriers to gain 202 rushing yards on 31 carries (6.5 avg.) in the Wild Card matchup.

2016 (16/16 - Tennessee): Started all 16 games at center in his first season with the Titans and was a part of an offensive front that blocked for the NFL's third-ranked rushing attack which averaged 136.7 rush yards per game.

- Against Minnesota (9/11), made his Titans debut as the starting center.
- At Detroit (9/18), started at center and blocked for an offense that amassed 363 total yards in a 16-15 comeback win.
- Against Oakland (9/25), started at center and was a part of an offensive line that helped produce 393 total yards and allow just one sack on 33 pass attempts.
- At Miami (10/9), started at center and was a member of an offensive front that opened holes for Titans' rushers to gain 235 yards on the ground and did not allow a sack on 29 pass attempts.
- Against Cleveland (10/16), started at center and blocked for an offense that compiled a season-high 407 total yards, including 137 rushing yards.
- Against Jacksonville (10/27), started at center and opened holes for Titans' ball carriers to accumulate 214 yards on the ground. Was a part of an offensive front that did not allow a sack in 23 pass attempts.
- At San Diego (11/6), started at center and was a part of an offensive line that did not allow a sack on 43 pass attempts.
- Against Green Bay (11/13), started at center and blocked for an offense that amassed 446 total yards and six touchdowns in a 47-25 victory against the Packers.
- At Chicago (11/27), started at center and was a member of an offensive front that did not allow a sack on 23 pass attempts. Blocked for Titans' ball carriers to gain 149 yards on the ground.
- Against Denver (12/11), started at center and was a part of an offensive line that opened holes for Titans' rushers to amass 180 rushing yards on 42 carries in a 13-10 victory over the Broncos.
- At Kansas City (12/18), started at center and helped pave the way for Titans' ball carriers to gain 148 yards on the ground. Member of an offensive front that allowed just one sack for zero yards on 33 pass attempts.

2015 (16/16, 1/1 - Houston): Started all 16 games at center and in Wild Card Game against Kansas City (1/9). Extended his streak of consecutive regular season games played to 64, which is the second-longest active streak among NFL centers.

2014 (16/16 - Houston): Started all 16 games at left guard in his third season with the Texans.

2013 (16/1 - Houston): Played in all 16 games with one start for the Texans.

• At San Francisco (10/6), started at right guard and blocked for a ground game that produced 131 yards.

2012 (16/10, 2/2 - Houston): Appeared in all 16 games with 10 starts as a rookie. Was originally drafted as a center, but worked his way into a starting role at right guard. Was a part of seven 100-yard rushing performances by Arian Foster for the NFL's seventh-ranked offense.

- Against Miami (9/9), made his Texans and NFL debut on special teams in the season opener.
- At Jacksonville (9/17), saw action at right guard and was part of an offensive line that cleared the way for Texans running backs to rush for 216 yards and three touchdowns while not allowing Matt Schaub to be sacked.
- At Denver (9/23), helped provide protection for Matt Schaub, enabling him to tie a career-high with four touchdown passes.
- At N.Y. Jets (10/8), helped Arian Foster rush for a season-high 157 yards and a touchdown.

COLLEGE:

- Finished his collegiate career ranked third in Georgia history with 49 starts.
- Was a two-time All-SEC selection by the league's coaches and four-time SEC Offensive Lineman of the Week during his career. Was named to Georgia's Team of the Decade.
- As a senior (2011), earned All-SEC first-team honors and was rated the nation's second-best center in the draft by The NFL Draft Report. Named second-team All-SEC honoree by the Associated Press, Phil Steele and the league's coaches for his senior season.
- In his final collegiate season, served as a team captain and started all 14 games at center.
- As a junior (2010), appeared in 13 games making 12 starts. Earned All-SEC second-team honors from The NFL Draft Report.
- As a sophomore (2009), started all 13 games and was named All-SEC second team by the league's coaches.
- As a freshman (2008), appeared in 13 games making 10 starts at center and was selected a Freshman All-American and Freshman All-SEC.
 Named Freshman All-American first team by College Football News, adding second-team honors from The Sporting News and Phil Steele.
- Member of the fall 2009 Georgia Athletic Director's Honor Roll.
- Majored in Health & Physical Education at Georgia.

PERSONAL:

- Attended Bibb County High School in Centreville, Ala., where he earned Super Prep All-Dixie Team, Prep Star All-Southeast Region and Alabama Sports Writers Association Class 5A first-team All-State honors as a senior.
- Was a standout first baseman and pitcher on Bibb County's baseball team, where in 2007 he was selected to the Tuscaloosa News West Alabama Baseball All-Star squad. Had a .345 career batting average and collected a school-record 48 RBI in 2007.
- Follow Jones on Instagram at @jones60ben.
- Born Benjamin Jones on July 2, 1989 in Birmingham, Ala.

BEN JONES' NFL STATISTICS

KEGU	LAK SEASON			
Year	Team	GP	GS	
2012	Houston	16	10	
2013	Houston	16	1	
2014	Houston	16	16	
2015	Houston	16	16	
2016	Tennessee	16	16	
2017	Tennessee	16	16	
2018	Tennessee	16	16	
2019	Tennessee	15	15	
2020	Tennessee	16	16	
2021	Tennessee	17	17	
NFI T	otals	160	139	

PLAYOFFS

REGIII AR SEASON

Year	Team	GP	GS	
2012	Houston	2	2	
2015	Houston	1	1	
2017	Tennessee	2	2	
2019	Tennessee	3	3	
2020	Tennessee	1	1	
2021	Tennessee	1	1	
NFL To	otals	10	10	

Starts Breakdown:

2012 - RG 10 (Playoffs - RG 2); 2013 - RG 1; 2014 - LG 16; 2015 - C 16 (Playoffs - C 1); 2016 - C 16; 2017 - C 16 (Playoffs - C 2); 2018 - C 16; 2019 - C 15 (Playoffs - C 3); 2020 - C 16 (Playoffs - C 1); 2021 - C 17 (Playoffs - C 1)

Additional Career Statistics

Tackles - 2 (2014), 1 (2015), 1 (2020) Fumble Recoveries - 1 (2013), 1 (2021)

Additional Career Playoff Statistics

Misc. Tackles - 2 (2015), 1 (2019)



73 JAMARCO JONES

OFFENSIVE LINE • 6'4" • 293 LBS • COLLEGE: OHIO STATE ACQUIRED: UNRESTRICTED FREE AGENT (SEA) - 2022 NFL EXPERIENCE (NFL/TITANS): 5/1 • HOMETOWN: CHICAGO, ILL. GAMES PLAYED/GAMES STARTED: 36/7 (PLAYOFFS: 2/2)

PRO: The Titans signed Jamarco Jones during the 2022 offseason to add experience and versatility to the offensive line. The 6-foot-4-inch, 293-pounder was originally selected by the Seattle Seahawks in the fifth round of the 2018 NFL Draft. Jones appeared in 36 games with seven starts over three seasons with the Seahawks (2019-21) after missing his entire rookie campaign while on injured reserve. The Chicago, Ill., native has started at four positions during his career: right guard (3), right tackle (2), left guard (1) and left tackle (1).

TITANS TIDBITS:

- Jones was a part of Ohio State's national championship squad as a freshman in 2014.
- Jones was recruited to Ohio State by Titans head coach Mike Vrabel when he was an assistant on the Buckeyes staff.

CAREER TRANSACTIONS:

- The Chicago, Ill., native was selected by the Seattle Seahawks in the fifth round (168th overall) of the 2018 NFL Draft.
- Signed by the Titans as an unrestricted free agent on March 17, 2022.

SEASON RECAPS:

2021 (10/2 - Seattle): Saw action in 10 games with two starts (one at right tackle, one at left guard). Placed on injured reserve on Nov. 29 and missed five games before being activated from injured reserve designated to return on Jan. 1. Was inactive for two contests.

2020 (11/2 - Seattle): Played in 11 games with two starts (one at right guard, one at right tackle). Was inactive for two contests. Placed on injured reserve on Dec. 19 and missed the final three regular season games.

2019 (15/3, 2/2 - Seattle): Played in 15 games with three starts, starting contests at both right guard (two games) and left tackle (one game). Dressed but did not see action in another contest. Started both postseason games at left guard.

2018 (0/0 - Seattle): Spent his entire rookie season on injured reserve after suffering an injury in the preseason.

COLLEGE:

- Was a two-year starter at Ohio State who played in 50 games and started 27 consecutive contests at left tackle. Was an all-conference honoree twice without the benefit of a redshirt season, including a first-team All-Big Ten selection in 2017 by both the coaches and the media polls. Helped Ohio State win six championships during his career: a CFP national championship in 2014, a 2014 Sugar Bowl title, a 2015 Fiesta Bowl title, a 2017 Cotton Bowl title and Big Ten Conference championships in 2014 and 2017. His play also helped the Buckeyes rank among the Top 20 rushing teams in the nation four consecutive years, including 11th in 2016, 11th in 2015, ninth in 2014 and 17th in 2017.
- As a senior (2017), named first-team All-Big Ten Conference by the coaches and the media after starting all 14 games at left tackle. Helped lead the team to a 12-2 record, and a 2017 Cotton Bowl victory over Southern Cal. Part of an offensive line that paved the way for 3,405 rushing yards on the season with 34 rushing touchdowns, and an average of 243.2 rushing yards per game.
- As a junior (2016), started all 13 games at left tackle and was named second-team All-Big Ten Conference by the coaches and the media.
 Started all 13 games. Helped lead the team to the Playstation Fiesta Bowl

College Football Playoff Semifinal, where the Buckeyes lost to eventual National Champion Clemson. Helped guide the team to an 11-2 record, rushing for 3,188 yards (245.2 avg. per game) and 33 rushing touchdowns.

- As a sophomore (2015), saw action along the offensive line in a reserve role as the team finished the season with a 12-1 record.
- As a freshman (2014), played in 10 games along the offensive line in a reserve role. Team finished the season 14-1, winning the B1G Championship game over Wisconsin, in addition to winning the College Football Playoff National Championship over Oregon.
- Graduated early from Ohio State with a degree in family resource management in December of 2017.

PERSONAL:

- Attended De La Salle Institute (Chicago, Ill.) where he was a consensus four-star prospect and a Top 100 player nationally overall by Scout. He was
- Rated among the 10 best offensive tackle prospects nationally, with No. 6 rankings by both Scout and ESPN.
- Missed the first half of his senior season with a shoulder injury, but still earned Illinois Coaches Association first-team Class 6A all-state honors and Champaign News-Gazette all-state accolades.
- · Son of Urica Jones.
- Follow Jones on Twitter and Instagram at @jjones_74
- Born Jamarco Jones on June 4, 1996 in Chicago, III.


JAMARCO JONES' NFL STATISTICS

REGULAR SEASON Year **Team GP** GS 2018 Seattle 0 0 2019 Seattle 15 3 2020 Seattle 11 2 2021 Seattle 10 36 **NFL Totals**

PLAYOFFS Year Team GP GS 2019 Seattle 2 2 NFL Totals 2 2

Starts Breakdown:

2019 - RG 2, LT 1; 2020 - RG 1, RT 1; 2021 - LG 1, RT 1



42 JOE JONES

LINEBACKER • 6'0" • 240 LBS • COLLEGE: NORTHWESTERN
ACQUIRED: FREE AGENT - 2021 • NFL EXPERIENCE (NFL/TITANS): 6/2

HOMETOWN: PLANO, ILL.

GAMES PLAYED/GAMES STARTED: 58/0 (PLAYOFFS: 0/0)

PRO: The Titans signed free agent Joe Jones to the practice squad during Week 2 of the 2021 season. The 6-foot, 240-pounder appeared in nine games in his first season with the Titans and totaled five special teams tackles in addition to posting one tackle and two quarterback pressures in limited snaps on defense. Prior to arriving in Tennesse, Jones posted 26 career special teams stops, four defensive tackles and one blocked punt in 49 games over four seasons with the Denver Broncos (2017-20). The Plano, Ill., native originally signed with the Dallas Cowboys as a rookie free agent following the 2017 NFL Draft, and has also spent time with the Los Angeles Chargers, Seattle Seahawks and Tampa Bay Buccaneers. Jones tallied 70 tackles, three sacks, two passes defensed and one fumble recovery in 27 games at Northwestern (2013-16).

TITANS TIDBITS:

· Jones' father, Joseph, was a hurdler at Penn State.

CAREER TRANSACTIONS:

- The Plano, Ill., native originally signed with the Dallas Cowboys as a rookie free agent on May 12, 2017.
- Waived by the Cowboys on Sept. 2, 2017.
- Signed by the Los Angeles Chargers to the team's practice squad on Sept. 4, 2017.
- · Waived by the Chargers on Sept. 6, 2017.
- Signed by the Seattle Seahawks to the team's practice squad on Sept. 19, 2017.
- Signed by the Denver Broncos to the team's active roster off of the Seahawks practice squad on Nov. 7, 2017.
- Signed by the Tampa Bay Buccaneers as a free agent on May 5, 2021.
- Waived by the Buccaneers on Aug. 30, 2021.
- Signed by the Titans to the team's practice squad on Sept. 13, 2021.
- Signed by the Titans to the team's active roster off of the practice squad on Oct. 8, 2021.

SEASON RECAPS:

2021 (9/0, 0/0 - Tennessee): Played as a reserve in nine games in his first season with the Titans and registered five special teams tackles. Notched a tackle and two quarterback pressures on defense. Spent four games on the team's practice squad. Was inactive for two contests and spent one game on the reserve/COVID-19 list. Was on the practice squad for the postseason contest. Led the team in special teams tackles once in 2021 (at JAX).

- At Jacksonville (10/10), made his Titans debut as a reserve on special teams in his 50th career game and led the team with three special teams tackles. Registered a quarterback pressure late in the game on defense.
- At Indianapolis (10/31), posted two special teams tackles on coverage units.
- Against New Orleans (11/14), saw action as a reserve on special teams and limited snaps at outside linebacker. Collected a quarterback pressure.
 Against Miami (1/2), played as a reserve at linebacker in the fourth
- Against Miami (1/2), played as a reserve at linebacker in the fourth quarter and notched a tackle.

2020 (14/0 - Denver): Saw action in 14 games for the Broncos and posted one tackle and two special teams stops.

• Against Buffalo (12/19), posted one tackle and one special teams stop.

2019 (12/0 - Denver): Appeared in 12 games and tallied eight special teams tackles.

Against Kansas City (10/17), recorded two special teams stops.

2018 (16/0 - Denver): Played in all 16 games for the first time in his career and tallied a season-high four tackles and led the team with a career-best 12 special teams stops.

- Against Seattle (9/9), notched two special teams tackles.
- At Baltimore (9/23), amassed two special teams stops.
- At N.Y. Jets (10/7), posted two special teams tackles.
- At Cincinnati (12/2), recorded a career-best four tackles.

2017 (7/0 - Denver): Spent training camp with the Dallas Cowboys before being waived during roster cuts. Spent time on the practice squads of the Los Angeles Chargers and Seattle Seahawks before being signed to the Denver Broncos active roster off of the Seahawks practice squad during Week 10. Appeared in seven games for Denver as a rookie and posted four special teams tackles.

- Against Cincinnati (11/19), made his NFL debut.
- Against Kansas City (12/31), posted a season-high two special teams tackles.

COLLEGE:

- During a four-year career at Penn State (2013-16), played in 37 games with five starts and totaled 70 tackles, three sacks, two passes defensed and one fumble recovery.
- As a senior (2016), appeared in all 13 games with five starts and posted 46 tackles, two sacks, two passes defensed and one fumble recovery.
- As a junior (2015), saw action in 13 games and posted 18 tackles and one sack.
- As a sophomore (2014), played in six contests and tallied five tackles.
- As a redshirt freshman (2013), appeared in five games and posted one tackle.
- As a freshman (2012), redshirted.
- Double-majored in communication studies and economics at Northwestern.

PERSONAL:


- Attended Plano (III.) High School where he was an all-conference running back, rushing for 710 yards and eight touchdowns while hauling in 11 passes for 328 yards and five scores in eight games as a senior.
- Also competed in track and was the state champion in the 200-meter hurdles and finished sixth in the 100-meter dash.
- Four-year letterwinner in football and track, and a three-year letterman in basketball.
- Son of Joseph Jones and Shawn-Daria and Daniel Dowd.
- Follow Jones on Twitter and on Instagram @FamilyMan_Joe43.
- Born Joseph Jones on Feb. 21, 1994, in Plano, III.

Veterans and Draft Picks Tennessee Titans 2022 Media Guide

									ļ	JO	E J	JO	N	Ę	5'	Τ	П	AN	S G/	AMI	Ē-	BY-	G/	A IV	1E												
2021 Te Date	_		s P/S	Tot S	olo /	\ oot	Ch.	- Yds	OPP	TEI	Int \	/do '	ו חד	ם חם		ED 1	/do (enT.	Dec 12	Jax	W	р	0	0	0	0.0	0.0	0	0	0	0	0	0	0 0	0	0	
Sept 19	@ Sea	W	PS	101.3	010 4	1551	JK.	- Tus	QDF	IFL	IIIL- 1	ius -	ו עו	י עי	т г	- N	ius	op i	Dec 19 Dec 23	@ Pit SF		IA IA															
Sept 26 Oct 3	Ind @ NYJ	W L	PS PS																Jan 2 Jan 9	Mia @ Hou	W	p PS	1	0	1	0.0	0.0	0	0	0	0	0	0	0 0	0	0	
Oct 10 Oct 18	@ Jax Buf	W	p p	0	0	0	0.0	0.0	1	0	0	0	0	0	0	0	0	3 0	Totals Playoffs		11-4	9/0	1	0	1	0.0	0.0	2	0	0	0	0	0	0 0	0	5	
Oct 24 Oct 31	KC @ Ind	W	p p	0	0	0	0.0	0.0	0	0	0	0	0	0	0	0	0	0	Jan 22 Totals	Cin	L 0-1	PS 0/0	0	0	0	0.0	0.0	0	0	0	0	0	0	0 0	0	٥	-
Nov 7	@ LAR NO		p	0	0	0	0.0	0.0	0	0	0	0	0	0	0	0	0	0	Totals		V-1	0/0	v	U	U	0.0	0.0	U	U	U	Ü	Ü	U	0 0	U	U	
Nov 14 Nov 21	Hou	L	p p	0	0	0	0.0	0.0	0	0	0	0	0	0	0	0	0	0																			
Nov 28	@ NE	L	R/C																																		

					J	OE J	ONE	es' n	IFL S	STAT	ISTI	CS							
REGU	LAR SEASON			TAC	KLES						INT	ERCE	PTIOI	NS		FUN	/IBLES	S	
Year	Team	GP	GS	Tot	Solo	Asst	Sk	Yds	QBP	TFL	No	Yds	Lg	TD	PD	FF	FR	Yds	SpT
2017	Denver	7	0	0	0	0	0.0	0.0	0	0	0	0	Ō	0	0	0	0	0	4
2018	Denver	16	0	4	4	0	0.0	0.0	0	0	0	0	0	0	0	0	0	0	12
2019	Denver	12	0	0	0	0	0.0	0.0	0	0	0	0	0	0	0	0	0	0	8
2020	Denver	14	0	1	0	1	0.0	0.0	0	0	0	0	0	0	0	0	0	0	2
2021	Tennessee	9	0	1	0	1	0.0	0.0	2	0	0	0	0	0	0	0	0	0	5
NFL T	otals	58	0	6	4	2	0.0	0.0	2	0	0	0	0	0	0	0	0	0	31

Single-Game Highs
Tackles - 4 at Cincinnati (12/2/18)
Special Teams Tackles - 3 at Jacksonville (10/10/21)



90 NAQUAN JONES

DEFENSIVE TACKLE • 6'3" • 313 LBS • COLLEGE: MICHIGAN STATE ACQUIRED: FREE AGENT - 2021 • NFL EXPERIENCE (NFL/TITANS): 2/2

HOMETOWN: EVANSTON, ILL.

GAMES PLAYED/GAMES STARTED: 13/5 (PLAYOFFS: 1/1)

PRO: The Titans signed Naquan Jones as a rookie free agent following the 2021 NFL Draft. The 6-foot-3-inch, 313-pounder saw action in 13 games with five starts during his rookie campaign and collected 29 tackles, including 2.5 sacks, four stops for loss, four quarterback pressures and two passes defensed. The Evanston, Ill., native appeared in 46 games over four seasons at Michigan State (2017-20) and posted 78 tackles, 12.5 tackles for loss and three sacks during his collegiate career.

TITANS TIDBITS:

• In June 2019, Jones' mother, Germaine Thomas, died unexpectedly at the age of 37 after a lengthy battle with depression and alcoholism. At the time, Jones was a rising junior at Michigan State and just 21 years old himself. Jones wears a special necklace to honor his family with a picture of his grandmother and younger sisters on one side of a pendant and an image of his late mother on the other side.

CAREER TRANSACTIONS:

- The Evanston, III., native was signed by the Titans as an undrafted free agent on May 14, 2021.
- Waived by the Titans on Aug. 31 and signed to the team's practice squad a day later.
- Signed by the Titans to their active roster from the practice squad on Sept. 22, 2021.

SEASON RECAPS:

2021 (13/5, 1/1): Played in 13 games with five starts during his rookie campaign and collected 29 tackles, including 2.5 sacks, four stops for loss, four quarterback pressures and two passes defensed. Spent the first two weeks of the season on the Titans' practice squad before being signed to the team's active roster on Sept. 22. Was inactive for two games. Started the postseason contest and registered two tackles, including a half sack and two quarterback pressures. Tied for the team lead in sacks once in 2021 (at PIT). Tied for the team lead in passes defensed once in 2021 (vs. SF). Made his NFL debut at N.Y. Jets (10/3/21). Made his first career start and registered his first career sack against New Orleans (11/14/21).

- At N.Y. Jets (10/3), saw action in his first NFL contest as a reserve on the defensive front.
- Against Buffalo (10/18), saw action as a reserve on the defensive front and registered three tackles. Teamed with Harold Landry III to stuff Josh Allen for no gain on a rush up the middle in the third guarter.
- Against Kansas City (10/24), played as a reserve on the defensive front and collected three tackles.
- At Indianapolis (10/31), saw action as a reserve on the defensive front and posted three tackles.
- At L.A. Rams (11/7), played as a reserve on the defensive line and tallied two tackles. Stuffed Darrell Henderson Jr. for no gain on a rush up the middle in the third quarter.
- Against New Orleans (11/14), made his first career NFL start at defensive tackle and collected his first career sack to go along with a quarterback pressure. Dropped Trevor Siemian for a seven-yard loss in the first quarter for his first career NFL sack.
- Against Houston (11/21), saw action as a reserve on the defensive front and totaled three tackles, including a stop for loss. Stonewalled David Johnson for a one-yard loss on a rush up the middle in the third quarter.
- At New England (11/28), played as a reserve on the defensive front and recorded a half sack. Combined with Derick Roberson to sack Mac Jones for a 10-yard loss in the final stanza.
- At Pittsburgh (12/19), started at nose tackle and notched four tackles, including a sack, another stop for loss and a quarterback pressure.

Dropped Ben Roethlisberger for a five-yard sack in the opening stanza. Stuffed Najee Harris for a three-yard loss on a rush up the middle in the fourth quarter.

- Against San Francisco (12/23), started at nose tackle and tallied five tackles with a pass defensed and a quarterback pressure. Deflected a pass intended for Deebo Samuel in the second stanza. Combined with Harold Landry III to stuff Jeff Wilson Jr. for no gain on a rush up the middle in the third quarter.
- Against Miami (1/2), started at nose tackle and notched two tackles with a pass defensed. Batted down a pass intended for Isaiah Ford in the third quarter.
- Against Cincinnati (1/22), started at nose tackle in his postseason debut and registered two tackles, including a half sack and two quarterback pressures. Combined with Denico Autry to drop Joe Burrow for a threeyard sack on the Bengals' first play from scrimmage.

COLLEGE:

- Appeared in 46 games with five starts on the defensive line over four seasons at Michigan State (2017-20) and totaled 78 tackles, 12.5 tackles for loss, three sacks, three passes defensed, one forced fumble and one fumble recovery over his career.
- As a senior (2020), saw action in all seven games and made four starts.
 Recorded 24 tackles, a career-high five stops for loss, one pass defensed and one fumble recovery.
- As a junior (2019), played in all 13 games and made one start. Tallied 15 tackles, one tackle for loss and and one sack.
- As a sophomore (2018), appeared in 13 games and notched a careerbest 26 tackles, 4.5 tackles for loss, two sacks, one pass defensed and one forced fumble
- As a redshirt freshman (2017), saw action in all 13 games and posted 13 tackles, two tackles for loss and one pass defensed.
- · As a freshman (2016), redshirted.
- Graduated from Michigan State with a degree in advertising management.

PERSONAL:

- Attended Evanston Township (III.) High School where he was named to USA Today's All-USA Illinois first team and selected to the Pioneer Press all-area second team in 2015.
- Rated as the No. 22 defensive tackle by Scout, No. 23 by 247Sports, No. 24 by Rivals and No. 31 by ESPN.
- · Also lettered in basketball.
- Son of Emil Jones and the late Germaine Thomas and has two sisters, Skye and Lauryn.
- Follow Jones on Twitter @thealmightynay and on Instagram @ almighty93__.
- Born Naquan Jones on Feb. 5, 1998 in Evanston, III.

											N	A(QL	JA	N	J	0	N	ES'	GAI	ME-	B,	Y-G	A	M	Ξ												
2021 7	ennessee																			Nov 28	@ NE	L	р	1	0	1	0.5	5.0	1	0	0	0	0	0	0	0	0	0
Date	Орр	W/L	. P/S	Tot	Solo	Ass	t	Sk -	- Yds	QBP	TFL	Int - \	∕ds -	TD I	PD F	FF	R - ۱	ds S	βpT	Dec 12	Jax	W	S	2	0	2	0.0	0.0	0	0	0	0	0	0	0	0	0	0
Sept 1			PS																	Dec 19	@ Pit	L	S	4	3	1	1.0	5.0	1	2	0	0	0	0	0	0	0	0
Sept 1	@ Sea	W	PS																	Dec 23	SF	W	S	5	3	2	0.0	0.0	1	0	0	0	0	1	0	0	0	0
Sept 2	Ind	W	IA																	Jan 2	Mia	W	S	2	2	0	0.0	0.0	0	0	0	0	0	1	0	0	0	0
Oct 3	@ NYJ	L	р	0	0) (0	0.0	0.0	0	0	0	0	0	0	0	0	0	0	Jan 9	@ Hou	W	IA															
Oct 10	@ Jax	W	р	0	0) (0	0.0	0.0	0	0	0	0	0	0	0	0	0	0	Totals		12-5	13/5	29	18	11	2.5	17.0	4	4	0	0	0	2	0	0	0	0
Oct 18	Buf	W	р	3	3	(0	0.0	0.0	0	0	0	0	0	0	0	0	0	0	Playoffs																		
Oct 24	KC	W	р	3	0) ;	3	0.0	0.0	0	0	0	0	0	0	0	0	0	0	Jan 22	Cin	L	S	2	0	2	0.5	1.5	2	0	0	0	0	0	0	0	0	0
Oct 31	@ Ind	W	р	3	3	. (0	0.0	0.0	0	0	0	0	0	0	0	0	0	0	Totals		0-1	1/1	2	0	2	0.5	1.5	2	0	0	0	0	0	0	0	0	0
Nov 7	@ LAR	W	p	2	1		1	0.0	0.0	0	0	0	0	0	0	0	0	0	0																			
Nov 14	NO	W	S	1	1	(0	1.0	7.0	1	1	0	0	0	0	0	0	0	0																			
Nov 21	Hou	L	р	3	2		1	0.0	0.0	0	1	0	0	0	0	0	0	0	0																			

					NA	QUAI	0L <i>N</i>	NES	' NF	L SI	ATI	STIC	S						
REGU	LAR SEASON	l		TAC	KLES						INT	ERCE	PTIO	NS		FUN	/IBLE	S	
Year	Team	GP	GS	Tot	Solo	Asst	Sk	Yds	QBP	TFL	No	Yds	Lg	TD	PD	FF	FR	Yds	SpT
2021	Tennessee	13	5	29	18	11	2.5	17.0	4	4	0	0	0	0	2	0	0	0	0
NFL T	otals	13	5	29	18	11	2.5	17.0	4	4	0	0	0	0	2	0	0	0	0
PLAY	OFFS			TAC	KLES	;					INT	ERCE	PTIO	NS		FUN	/BLE	S	
Year	Team	GP	GS	Tot	Solo	Asst	Sk	Yds	QBP	TFL	No	Yds	Lg	TD	PD	FF	FR	Yds	SpT
2021	Tennessee	1	1	2	0	2	0.5	1.5	2	0	0	0	0	0	0	0	0	0	0

Single-Game Highs

Tackles - 5 vs. San Francsico (12/23/21)

Sacks - 1 (Twice, last at Pittsburgh 12/19/21)

Tackles For Loss - 2 at Pittsburgh (12/19/21)

Quarterback Pressures - 1 (Four times, last at vs. San

Francisco 12/23/21)

Passes Defensed - 1 (Twice, last vs. Miami 1/2/22)

Playoff Single-Game Highs

Tackles - 2 vs. Cincinnati (1/22/22)

Sacks - 0.5 vs. Cincinnati (1/22/22)

Quarterback Pressures - 2 vs. Cincinnati (1/22/22)



28 JOSHUA KALU

DEFENSIVE BACK • 6'0" • 203 LBS • COLLEGE: NEBRASKA

ACQUIRED: FREE AGENT - 2022

NFL EXPERIENCE (NFL/TITANS): 4/3 • HOMETOWN: HOUSTON, TEXAS

GAMES PLAYED/GAMES STARTED: 28/0 (PLAYOFFS: 4/0)

PRO: The Titans originally signed Joshua Kalu as a rookie free agent following the 2018 NFL Draft. The 6-foot, 203-pounder is a versatile defensive back that can line up at safety or cornerback in the secondary. The University of Nebraska product spent the first 12 weeks of the 2018 season on the Titans' practice squad before being signed to the active roster on Dec. 1, 2018. He began 2019 on injured reserve before being activated and appearing in the final eight games and all three postseason contests as a reserve and on special teams. In 2020, Kalu appeared in a career-high 15 games and collected a career-best eight special teams tackles. He signed as a free agent with the N.Y. Giants in 2021, but missed the entire campaign after being placed on injured reserve.

CAREER HIGHLIGHTS:

- In Week 10 of 2019 against Kansas City, Kalu secured the victory by coming off the edge and blocking Harrison Butker's potential game-tying 52-yard field goal as time expired.
- In 2018, made his NFL debut and appeared in five games during his rookie season.

TITANS TIDBITS:

- In the 2019 offseason during the COVID-19 pandemic, Kalu spent time giving back to his hometown of Houston, Texas. He partnered with local restaurants and hand-delivered free meals to healthcare workers fighting the pandemic
- Kalu was heavily involved in the Lincoln community while at Nebraska.
 He was named to the Brook Berringer Citizenship Team and the Tom Osborne Citizenship Team as a sophomore, junior and senior.

CAREER TRANSACTIONS:

- The Houston, Texas, native was signed by the Titans as an undrafted free agent on May 11, 2018.
- Waived by the Titans on Aug. 12, 2018.
- Signed by the Titans as a free agent on Aug. 20, 2018.
- Waived by the Titans on Sept. 1, 2018 and signed to the team's practice squad a day later.
- Signed by the Titans to their active roster from the practice squad on Dec. 1, 2018.
- Signed by the N.Y. Giants as an unrestricted free agent on March 31,
- Signed by the Titans as a free agent on July 23, 2022.

SEASON RECAPS:

2021 (0/0 - N.Y. Giants): Missed the entire season after being placed on injured reserve on Aug. 16.

2020 (15/0, 1/0 - Tennessee): Played in 15 games as a reserve and tied for second on the team with eight special teams tackles. Registered eight tackles and a forced fumble as a safety. Was inactive for one contest. Saw action as a reserve in the postseason contest. Led or tied for the team lead in special teams tackles four times in 2020 (at MIN, vs. CHI, vs. IND, vs. DET).

- At Denver (9/14), played as a reserve on special teams and saw limited snaps in the secondary where he collected a tackle and a forced fumble.
 On the final play of the first half, forced a Jerry Jeudy fumble that went out of bounds.
- Against Jacksonville (9/20), saw action as a reserve on special teams and pounced on a squib kick late in the second quarter allowing the Titans to get into field goal range to convert a 51-yard field goal as time expired

in the first half.

- At Minnesota (9/27), tied for the team lead with a special teams tackle on coverage units.
- Against Buffalo (10/13), registered a special teams tackle on coverage units
- Against Chicago (11/8), led the team with a career-high three special teams tackles on coverage units.
- Against Indianapolis (11/12), collected a special teams tackle on coverage units.
- At Baltimore (11/22), saw significant action as a reserve at safety and totaled a career-high four tackles.
- At Jacksonville (12/13), played significant snaps as a reserve at safety and notched a tackle.
- Against Detroit (12/20), saw significant action as a reserve at safety and produced two tackles. Led the team with two special teams tackles on coverage units.

2019 (8/0, 3/0 - Tennessee): Saw action in eight games as a reserve and posted two tackles, three special teams stops and a blocked field goal. Placed on injured reserve on Sept. 2, 2019 where he spent the first eight weeks of the season. Activated from injured reserve/designated to return on Nov. 2, 2019. Played in all three postseason contests and collected a special teams fumble recovery. Tied for the team lead in passes defensed once in 2019 (at HOU). Tied for the team lead in special teams tackles once in 2019 (at OAK).

- At Carolina (11/3), made his season debut as a reserve on special teams and collected a tackle on coverage units.
- Against Kansas City (11/10), played as a reserve on special teams. Secured the victory by coming off the edge and blocking Harrison Butker's potential game-tying 52-yard field goal as time expired.
- Against Jacksonville (11/24), saw action as a reserve at cornerback in the fourth quarter and notched two tackles.
- At Oakland (12/8), saw action as a reserve on special teams and tied for the team lead with a special teams tackle on coverage units.
- Against New Orleans (12/22), saw action as a reserve on special teams and registered a tackle on coverage units.
- At Houston (12/29), played as a reserve on special teams and limited snaps late in the game at safety. Broke up a pass intended for Steven Mitchell Jr. late in the fourth quarter.
- At New England (1/4), made his postseason debut as a reserve on special teams and sealed the victory with a special teams fumble recovery on the Patriots' last-ditch kickoff return to end the game.

2018 (5/0 - Tennessee): Played in five contests as a rookie and collected four special teams tackles on coverage units. Spent the first 11 games of the season on the team's practice squad before being elevated to the active roster. Tied for the team lead in special teams tackles once in 2018 (vs. IND). Saw action in his first career NFL game against N.Y. Jets (12/2/18).

- Against N.Y. Jets (12/2), made his NFL debut as a reserve on special teams
- Against Jacksonville (12/6), played as a reserve on special teams and notched a tackle on coverage units.
- At N.Y. Giants (12/16), saw action as a reserve on special teams and collected two tackles on coverage units.
- Against Indianapolis (12/30), saw action as a reserve on special teams and tied for the team lead with a tackle on coverage units.

COLLEGE:

• Played in 48 games with 37 starts at cornerback and safety over four

seasons at Nebraska. Totaled 215 tackles, two sacks, 27 passes defensed, seven interceptions for 78 yards and a score, three forced fumbles and one fumble recovery. His 27 passes defensed rank tied for seventh in Cornhusker history and his 215 career tackles rank fifth all-time among Nebraska defensive backs and among the top 30 overall tacklers in Cornhusker history.

- As a senior (2017), started nine games at safety while missing three contests due to injury. Finished with 47 tackles which was fifth-best on the team and also recorded two interceptions for 32 yards, six passes defensed and one forced fumble. Named to the Academic All-Big Ten list.
- As a junior (2016), started all 13 games at cornerback and totaled 66 tackles, three tackles for loss, a sack, a team-leading 11 passes defensed and one interception.
- As a sophomore (2015), started all 13 games at cornerback and nickel back and tallied 75 tackles, five tackles for loss, a sack, a team-leading seven passes defensed and added three interceptions for 41 yards and a touchdown. Earned Honorable-Mention All-Big Ten accolades by the conference's coaches.
- As a freshman (2014), appeared in all 13 games with two starts and posted 27 tackles, three passes defensed, one interception and two forced fumbles.

 Graduated from Nebraska with a degree in child, youth and family studies in 2017.

PERSONAL:

- Attended Alief Taylor (Texas) High School and earned Houston Chronicle All-Greater Houston first-team honors as a senior. Helped Alief Taylor to the second round of the Class 5A Division 1 state playoffs in 2013.
- · Also participated in track and basketball.
- Son of Elekwachi and Prisca Kalu.
- Follow Kalu on Twitter and Instagram at @BluesKalus.
- Born Joshua Elekwachi Kalu on Aug. 28, 1995 in Houston, Texas.

									JO	SH	U	4	K	\L	U	'S		E	FE	NSI	/E (GA	M	E-E	3Y	-G	A	ME										
2018 T	ennesse	e Tita	15																	Dec 22	NO	L	р	0	0	0	0.0	0.0	0	0	0	0	0	0	0	0	0	1
Date	Орр	W/	L P	/S T	ot S	olo A	sst	Sk	- Yds	QBP	TFL	Int-	Yds -	TD	PD	FF	FR - Y	/ds	SpT	Dec 29	@ Hou		D	0	0	0	0.0	0.0	0	0	0	0	-	1	0	0	0	0
Sept 9	@ Mi	a L	PS																•	Totals	0	9-7	8/0	2	2	0	0.0	0.0	0	0	0	0	0	1	0	0	0	3
Sept 16	Hou	W	PS																	Playoffs		• •		_	_	•	•••	•••			-	•	•		-	•	•	
Sept 23	@ Ja	x W	PS																	Jan 4	@ NE	W	р	0	0	0	0.0	0.0	0	0	0	0	0	0	0	0	0	0
Sept 30	Phi	W	PS																	Jan 11	@ Bal	W	p	0	0	0	0.0	0.0	0	0	0	0	0	0	0	0	0	0
Oct 7	@ Bu	f L	PS																	Jan 19	@ KC	L	p	0	0	0	0.0	0.0	0	0	0	0	0	0	0	0	0	0
Oct 14	Bal	L	PS																	Totals		2-1	3/0	0	0	0	0.0	0.0	0	0	0	0	0	0	0	0	0	0
Oct 21	@ LA	C L	PS																																			
Nov 5	@ Da	ıl W	PS																	2020 Te	nnessee	Titan	s															
Nov 11	NE		PS																	Date	Орр	W/L	P/S	Tot S	olo A	sst	Sk	- Yds	QBP	TFL	Int -	Yds	-TD	PD	FF	FR - Y	ds S	рT
Nov 18	@ Ind		PS																	Sept 14	@ Der	W	р	1	1	0	0.0	0.0	0	0	0	0	0	0	1	0	0	0
Nov 26	@ Hc	u L	PS																	Sept 20	Jax	W	p	0	0	0	0.0	0.0	0	0	0	0	0	0	0	0	0	0
Dec 2	NYJ	W	р		0	0	0	0.0	0.0	0	0	0	0	0	0	0	0	0	0	Sept 27	@ Min	W	p	0	0	0	0.0	0.0	0	0	0	0	0	0	0	0	0	1
Dec 6	Jax	W	р		0	0	0	0.0	0.0	0	0	0	0	0	0	0	0	0	1	Oct 13	Buf	W	p	0	0	0	0.0	0.0	0	0	0	0	0	0	0	0	0	1
Dec 16	@ N\	'G W	р		0	0	0	0.0	0.0	0	0	0	0	0	0	0	0	0	2	Oct 18	Hou	W	p	0	0	0	0.0	0.0	0	0	0	0	0	0	0	0	0	0
Dec 22	Was	W	р		0	0	0	0.0	0.0	0	0	0	0	0	0	0	0	0	0	Oct 25	Pit	L	IA															
Dec 30	Ind	L			0	0	0	0.0	0.0	0	0	0	0	0	0	0	0	0	1_	Nov 1	@ Cin	L	р	0	0	0	0.0	0.0	0	0	0	0	0	0	0	0	0	0
Totals		9-	7 5	/0	0	0	0	0.0	0.0	0	0	0	0	0	0	0	0	0	4	Nov 8	Chi	W	р	0	0	0	0.0	0.0	0	0	0	0	0	0	0	0	0	3
																				Nov 12	Ind	L	р	0	0	0	0.0	0.0	0	0	0	0	0	0	0	0	0	1
2019 T																				Nov 22	@ Bal	W	р	4	3	1	0.0	0.0	0	0	0	0	0	0	0	0	0	0
Date	Орр		L P		ot S	olo A	sst	Sk	- Yds	QBP	TFL	Int -	Yds -	TD	PD	FF	FR - ۱	/ds	SpT	Nov 29	@ Ind	W	р	0	0	0	0.0	0.0	0	0	0	0	0	0	0	0	0	0
Sept 8	@ Cl		IR																	Dec 6	Cle	L	р	0	0	0	0.0	0.0	0	0	0	0	0	0	0	0	0	0
Sept 15		L																		Dec 13	@ Jax	W	р	1	1	0	0.0	0.0	0	0	0	0	0	0	0	0	0	0
Sept 19																				Dec 20	Det	W	р	2	2	0	0.0	0.0	0	0	0	0	0	0	0	0	0	2
Sept 29																				Dec 27	@ GB	L	р	0	0	0	0.0	0.0	0	0	0	0	0	0	0	0	0	0
Oct 6	Buf	L																		Jan 3	@ Hou		р	0	0	0	0.0	0.0	0	0	0	0	0	0	0	0	0	0
Oct 13	@ De		IR																	Totals		11-5	15/0	8	7	1	0.0	0.0	0	0	0	0	0	0	1	0	0	8
Oct 20	LAC		IR																	Playoffs																		
Oct 27	TB	W	IR																	Jan 10	Bal	L	р	0	0	0	0.0	0.0	0	0	0	0	0	0	0	0	0	0_
Nov 3	@ Ca		р		0	0	0	0.0	0.0	0	0	0	0	0	0	0	0	0	1	Totals		0-1	1/0	0	0	0	0.0	0.0	0	0	0	0	0	0	0	0	0	0
Nov 10	KC	W			0	0	0	0.0	0.0	0	0	0	0	0	0	0	0	0	0																			
Nov 24	Jax	, W			2	2	0	0.0	0.0	0	0	0	0	0	0	0	0	0	0	1																		
Dec 1	@ Inc		. '		0	0	0	0.0	0.0	0	0	0	0	0	0	0	0	0	0	1																		
Dec 8	@ 0a	ak W			0	0	0	0.0	0.0	0	U	U	0	U	U	0	0	0	1																			
Dec 15	Hou	L	р		0	0	0	0.0	0.0	0	0	U	0	0	0	0	0	0	0																			
																				-																		

JOSHUA KALU'S NFL STATISTICS																			
REGUI	TACKLES									INT	ERCE	PTIOI	NS		FUMBLES				
Year	Team	GP	GS	Tot	Solo	Asst	Sk	Yds	QBP	TFL	No	Yds	Lg	TD	PD	FF	FR	Yds	SpT
2018	Tennessee	5	0	0	0	0	0.0	0.0	0	0	0	0	0	0	0	0	0	0	4
2019	Tennessee	8	0	2	2	0	0.0	0.0	0	0	0	0	0	0	1	0	0	0	3
2020	Tennessee	15	0	8	7	1	0.0	0.0	0	0	0	0	0	0	0	1	0	0	8
2021 N.Y. Giants 0 0				Ir	njured	Reserv	/e												
NFL Totals		28	0	10	9	1	0.0	0.0	0	0	0	0	0	0	1	1	0	0	15
PLAYOFFS		TACKLES							INTERCEPTIONS						FUMBLES				
Year	Team	GP	GS	Tot	Solo	Asst	Sk	Yds	QBP	TFL	No	Yds	Lg	TD	PD	FF	FR	Yds	SpT
2019	Tennessee	3	0	0	0	0	0.0	0.0	0	0	0	0	0	0	0	0	0	0	0
2020	Tennessee	1	0	0	0	0	0.0	0.0	0	0	0	0	0	0	0	0	0	0	0
NFL Totals		4	0	0	0	0	0.0	0.0	0	0	0	0	0	0	0	0	0	0	0

Single-Game Highs

Tackles - 4 at Baltimore (11/22/20)

Passes Defensed - 1 at Houston (12/29/19)

Forced Fumble - 1 at Denver (9/14/20)


Special Teams Tackles - 3 vs. Chicago (11/8/20)

Additional Statistics

Blocked Field Goal - 1 vs. Kansas City (11/10/19) Kickoff Returns - 1 for 2 yards vs. Jacksonville (9/20/20)

Additional Playoff Statistics

Special Teams Fumble Recovery - 1 at New England (1/4/20)



G Brett **Kern**

PUNTER • 6'2" • 214 LBS • COLLEGE: TOLEDO

ACQUIRED: WAIVERS - 2009 (DEN) • NFL EXPERIENCE (NFL/TITANS): 15/14

HOMETOWN: GRAND ISLAND, N.Y.

GAMES PLAYED/GAMES STARTED: 219/0 (PLAYOFFS: 7/0)



Pro Bowl: 2017, 2018, 2019



Captain: 2020, 2021

PRO: Since joining the Titans in 2009, Brett Kern has placed his name at the very top of most of the franchise's leaderboards at his position. He passed Craig Hentrich (861 punts) in 2020 as the organization's all-time leading punter. He concluded 2021 as the team's all-time career leader in gross punting average (45.9 yards), net punting average (40.8) and punts placed inside the 20 (373). Kern owns the top nine net punting seasons in franchise history and six of the team's top eight gross punting seasons. With 197 career games with the Titans through 2021, Kern ranked third in franchise history behind Bruce Matthews (296) and Elvin Bethea (210). Kern's total is the most for any player during the franchise's "Titans era" (since 1999). When Kern was placed on injured reserve during the 2020 season, it ended his consecutive games played streak ended at 199 games, including his career with the Titans and Denver Broncos. His streak with the Titans ended at 177 consecutive games played, finishing as the secondlongest streak in franchise history behind Bruce Matthews' 232 consecutive games from 1987 to 2001. Kern was named to three consecutive Pro Bowls from 2017 to 2019 and earned first team Associated Press All-Pro honors for the first time in 2019. Kern also has served as the team's holder on field goal and extra point attempts for his entire tenure. The University of Toledo product was acquired by the Titans during the 2009 season when he was claimed off waivers from the Denver Broncos.

CAREER HIGHLIGHTS:

- In 2021, Kern saw action in 14 games and totaled 47 punts for 2,105 yards (44.8 avg.) with 18 kicks placed inside the 20-yard line.
- In 2020, Kern punted 37 times for a 45.8 gross average and a 41.5-yard net average with 22 punts placed inside the 20. Since the 1991 season, his 59.5 percent of punts placed inside the 20 in 2020 was the best of any player with at least 30 punts in a season.
- In 2019, Kern was named to the Pro Bowl for the third consecutive season, and he earned first-team Associated Press All-Pro honors for the first time in his career. His 37 punts inside the 20 led the NFL, and his 43.1-yard net average ranked second in team history.
- In 2018, Kern was named to the Pro Bowl for the second consecutive season. His 39 punts inside the 20-yard line on 74 attempts established a franchise record and a career high. He finished the season with a careerlong streak of 16 consecutive punts placed inside the 20, including every punt in the final three games of the season.
- In 2017, Kern's gross punting average (49.7) ranked eighth in NFL history and was the highest of any player since 2012. His net punting average (44.6) ranked second in NFL history. He was named to his first career Pro Bowl and was selected second-team Associated Press All-Pro after leading the NFL with a career-high and franchise-best 49.7 gross average and a career-best and franchise-high 44.6 net average.
- In 2016, Kern placed 41.6 percent of his punts inside the opponent's 20-yard line (32 of 77), which at the time ranked second in his career (42.2 in 2009).
- In 2015, Kern launched a career-high tying 88 punts to become the second-leading punter (career punts) in franchise history. He placed a then-career-high 34 punts inside the 20 with only one touchback (career low). He also accomplished a first-of-its-kind feat, becoming the first punter in NFL history to record 80 or more punts, a net average of 40 yards, and one or zero touchbacks in a single season.
- In 2014, Kern booted 88 total punts for a gross average of 46.8 yards and a net average of 40.8 yards, which broke his own single-season team record (40.4-yard net average in 2012).
- In 2013, Kern established then-career benchmarks with 32 punts inside the 20-yard line and only two touchbacks.
- · Kern arguably had his most productive season in 2012 when he ranked

fifth in the AFC with what at the time was a franchise record and career-best 47.6 gross punt average. He also finished ninth in the AFC with a then-franchise record 40.4 net punting average.

- In 2009, Kern's combined average of 45.5 yards per punt with the Titans and Broncos ranked eighth in the NFL.
- In 2008, Kern ranked fifth in the league with a 46.7-yard punting average and was named to the All-Rookie team by Pro Football Weekly/PFWA and the Sporting News.

TITANS TIDBITS:

- Kern's father, Cal, is a former professional soccer goalie.
- Kern is an avid golfer that sports a +1 handicap. He picked the game up late in his high school years and caddied for three summers at Inverness Golf Club while in college. The course is located in Toledo, Ohio, and has hosted PGA and NCAA Championships. In 2011, Kern competed in The Vinny, a local golf fundraising tournament hosted by singers Vince Gill and Amy Grant, and finished fourth in the event.

CAREER TRANSACTIONS:

- The Grand Island, N.Y., native was originally signed by the Denver Broncos as a rookie free agent on April 28, 2008.
- Claimed by the Titans off waivers from the Broncos on Oct. 27, 2009.

SEASON RECAPS:

2021 (14/0, 1/0 - Tennessee): Appeared in 14 games and punted 47 times for 2,105 yards (44.8 avg.) with 18 kicks placed inside the 20-yard line. Was inactive for two games and spent one contest on the reserve/COVID-19 list. Saw action in the postseason contest and punted four times for 166 yards with three kicks placed inside the 20-yard line. Ranks as the franchise's all-time leader with 923 punts. Has appeared in 197 regular season games with the Titans, which ranks third on the team's all-time career games played list. His first game of 2021 marked the beginning of his 13th season with the Titans, putting him in a tie with Brad Hopkins (13) for third place in franchise history for most seasons played behind only Bruce Matthews (19) and Elvin Bethea (16). Registered 13 punts of 50 or more yards in 2021. Appeared in his 195th career game with the Titans against San Francisco (12/23/21), which passed Brad Hopkins for third on the franchise's all-time games played list.

- Against Arizona (9/12), punted three times for 151 yards (50.3 avg.) with a long punt of 59 yards.
- At Seattle (9/19), punted twice for 94 yards (47.0 avg.) with one kick placed inside the 20-yard line. Pinned the Seahawks deep in their own territory with a 53-yard punt to the Seattle 13-yard line in overtime.
- Against Kansas City (10/24), returned to the lineup and punted twice for 94 yards (47.0 avg.) with both kicks placed inside the five-yard line. Pinned the Chiefs deep in their own territory with a 46-yard punt that went out of bounds at the three-yard line early in the fourth quarter. Nailed a 49-yard punt that checked up and was downed at the Chiefs' three-yard line in the final quarter.
- At Indianapolis (10/31), punted four times for 188 yards (47.0 avg.), including two kicks placed inside the 20-yard line. Pinned the Colts' deep in their own territory and allowed the Titans' defense to score on the next play from scrimmage with a 37-yard punt that was fair caught at the Indianapolis eight-yard line in the fourth quarter.
- At L.A. Rams (11/7), punted five times for 217 yards (43.4 avg.) with three kicks placed inside the 20-yard line. Pinned the Rams' deep in their own territory with a 57-yard punt that was downed at the four-yard line. Four plays later the Titans defense forced an interception resulting in a Titans' touchdown. Placed a 35-yard punt that was fair caught at the Rams'

- 12-yard line in the third quarter.
- Against Houston (11/21), punted twice for 80 yards (40.0 avg.) with one kick placed inside the 20-yard line. Became the first player in franchise history to reach 900 career punts with the team.
- Against San Francisco (12/23), appeared in his 195th career game with the Titans, which put him ahead of Brad Hopkins for third on the franchise's all-time games played list. Punted five times for 230 yards (46.0 avg.) with two kicks inside the 20-yard line. Placed a 33-yard punt that was fair caught at the 49ers' 10-yard line late in the second quarter. Pinned the 49ers deep in their own territory with a 59-yard punt that was downed at the San Francisco five-yard line in the final stanza.
- Against Miami (1/2), punted four times for 177 yards (44.3 avg.) with three kicks placed inside the 20-yard line. Placed a 46-yard punt that was downed at the Miami two-yard line in the third quarter. Pinned the Dolphins deep in their own territory with a 37-yard punt that was downed at the Miami seven-yard line in the fourth quarter.
- Against Cincinnati (1/22), appeared in his seventh career postseason contest and punted four times for 166 yards (41.5 avg.) with three kicks placed inside the 20-yard line. Placed a 27-yard punt that was fair caught at the Bengals' 12-yard line in the opening quarter. Pinned the Bengals deep in their own territory with a 41-yard punt to the Cincinnati 12-yard line in the second stanza.

2020 (13/0, 1/0 - Tennessee): Played in 13 games and notched 37 punts for 1,685 yards (45.8 avg.) with 22 kicks placed inside the 20-yard line. Placed on injured reserve on Nov. 7 and missed three games. Activated from injured reserve designated to return on Nov. 28. Played as a reserve in the postseason contest and punted five times for 228 yards (45.6 avg.) with four kicks placed inside the 20-yard line. Became the seventh player in franchise history to play in 12 seasons with the organization. Registered 13 punts of 50 or more yards in 2020. Passed Craig Hentrich (177 games) for fourth place on the franchise's career games played list at Indianapolis (11/29/20). Set a franchise record and a career-high with a 60.5-yard gross average against Pittsburgh (10/25/20). Appeared in his 200th NFL regular season game and became the franchise's all-time leader in punts at Indianapolis (11/29/20).

- At Denver (9/14), punted four times for 204 yards (51.0 avg.) with a long punt of 66 yards. Flipped field position by booming a 66-yard punt to the Denver three-yard line early in the second quarter.
- Against Jacksonville (9/20), punted three times for 122 yards (40.7 avg.) with all three kicks placed inside the 15-yard line. Pinned the Jaguars deep in their own territory with a 34-yard punt that was downed by Chris Milton at the Jacksonville six-yard line early in the second quarter. Boomed a 56-yard punt to the Jaguars' 15-yard line in the final quarter. Placed a 31-yard punt that was fair caught at the 11-yard line in the final stanza.
- Against Buffalo (10/13), punted three times for 128 yards (42.7 avg.) with all three punts placed inside the 10-yard line. Boomed a 55-yard punt to the Bills 10-yard line in the opening quarter. Placed a 32-yard punt that was fair caught at the Bills' nine-yard line in the second stanza. Pinned the Bills deep in their own territory with a 41-yard punt that was downed by Chris Milton at the Buffalo three-yard line in the third quarter.
- Against Houston (10/18), punted once for 54 yards, his fewest punts in a game since he punted once at Dallas (11/5/18).
- Against Pittsburgh (10/25), recorded four punts for 242 yards, establishing a franchise record and career-high 60.5 gross avg. with one kick placed inside the 20-yard line. His 60.5-yard gross average ranked third in the NFL since 1970.
- At Indianapolis (11/29), returned to the lineup for his 200th career regular season contest and punted four times for 160 yards (40.0 avg.) with all four kicks placed inside the 20-yard line. Passed Craig Hentrich (861 punts) for the most punts in franchise history. Nailed a 47-yard punt that went out of bounds at the Colts' 12-yard line in the second quarter. Boomed a 48-yard punt that went out of bounds at the Colts' eight-yard line in the third stanza. Placed a 32-yard punt that was fair caught at the Indianapolis' 13-yard line in the third quarter. Pinned the Colts deep in their own territory with a 33-yard punt to the Indianapolis' six-yard line in the fourth quarter.
- At Jacksonville (12/13), punted four times for 165 yards (41.3 avg.) with four kicks placed inside the 20-yard line. Pinned the Jaguars deep in their own territory with a 37-yard punt to the Jacksonville 13-yard line late in the first quarter. Boomed a 50-yard punt to the Jaguars' 12-yard line on the first play of the fourth quarter.
- At Green Bay (12/27), punted four times for 174 yards (43.5 avg.) with one kicked placed inside the 20-yard line. Boomed a 60-yard punt to the Green Bay 14-yard line late in the fourth quarter.
- Against Baltimore (1/10), punted five times for 228 yards (45.6 avg.) with

four kicks placed inside the 20-yard line. His 45.6 net average established a new franchise single-game postseason record. His four punts inside the 20 tied the franchise postseason record. Boomed a 51-yard punt to the Ravens' 18-yard line in the opening quarter. Nailed a 53-yard punt to the Ravens' 18-yard line in the second stanza. Placed a 49-yard punt to the Baltimore seven-yard line in the third quarter.

2019 (16/0, 3/0 - Tennessee): Named first-team All-Pro by the Associated Press. Selected to his third career Pro Bowl. Led the NFL with 37 kicks placed inside the 20-yard line. Led the AFC with a 47.1 gross avg. and ranked third in the AFC with a 43.1 net avg. Saw action in all 16 games for the 12th consecutive season and punted 78 times for 3,672 yards (47.1 avg.). Completed one of two passes for 11 yards and rushed once for no gain. Played in all three postseason contests and punted 15 times for 729 yards (48.6 avg.). Completed his only postseason pass for 28 yards. Registered 39 punts of 50 or more yards in 2019. Tied the NFL record with eight punts placed inside the 20 at Denver (10/13/19). Became the second player in franchise history to reach 800 career punts with the team at Denver (10/13/19).

- At Cleveland (9/8), punted six times for 277 yards (46.2 avg.) with three kicks placed inside the 20-yard line. Pinned the Browns deep in their own territory with a 46-yard punt that was downed at the Cleveland seven-yard line late in the opening stanza. Flipped field position with a massive 70-yard punt that was downed at the Browns' three-yard line and led to Cameron Wake's safety of Baker Mayfield two plays later.
- At Atlanta (9/29), punted five times for 225 yards (45.0 avg.) with all five kicks placed inside the 20-yard line. It was the seventh time in his career he placed at least five punts inside the 20 in a game. Boomed a 53-yard punt that went out of bounds at the Falcons' 10-yard line early in the second quarter. Pinned Atlanta deep in their own territory with a 50-yard punt that went out of bounds at the Falcons' five-yard line in the third stanza. Placed a 39-yard punt that went out of bounds at the Atlanta 10-yard line late in the third quarter. Pinned the Falcons' at their two-yard line with a 33-yard punt that was downed by Beau Brinkley late in the final quarter.
- At Denver (10/13), punted nine times for 424 yards (47.1 avg.) with a career-best eight kicks placed inside the 20-yard line. Tied the NFL record with eight punts placed inside the 20 in a game. Flipped field position with a 61-yard punt to the Broncos' seven-yard line in the first quarter. Pinned the Broncos deep in their own territory with a 40-yard punt to the Denver 10-yard line in the third quarter. Nailed a 57-yard punt out of bounds at the Denver 15-yard line in the third stanza. Placed a 38-yard punt that was downed by LeShaun Sims at the Broncos' three-yard line in the final quarter.
- Against L.A. Chargers (10/20), punted twice for 84 yards with both kicks being placed inside the 20-yard line. Extended the Titans' opening scoring drive with an 11-yard pass to Kevin Byard on the fake punt on fourth-and-eight in the opening stanza.
- Against Tampa Bay (10/27), punted five times for 248 yards (49.6 avg.) with one kick placed inside the 20-yard line. Had one rush for zero yards on a fake field goal. Flipped field position with a 61-yard punt to the Tampa Bay 15-yard line in the third stanza.
- Against Kansas City (11/10), punted four times for 204 yards (51.0 avg.) with two kicks inside the 20-yard line. His 49.8-yard net average was the second-highest net average of his career and tied for the second-highest net average in franchise history. Pinned the Chiefs deep in their own territory with a 41-yard punt that was fair caught at the Kansas City eight-yard line late in the opening stanza. Boomed a 56-yard punt to the Chiefs' four-yard line late in the second quarter. Flipped field position with a 65-yard punt to the Kansas City 18-yard line early in the third quarter.
- At Indianapolis (12/1), punted five times for 244 yards (48.8 avg.) with four kicks placed inside the 20-yard line. Pinned the Colts deep in their own territory with a 31-yard punt that was fair caught at the 10-yard line in the second quarter. Boomed a 48-yard punt that downed at the Indianapolis six-yard line late in the second stanza. Flipped field position by blasting a 63-yard punt late in the third quarter. Placed a 37-yard punt that was fair caught at the Colts' 10-yard line in the final quarter.
- At New England (1/4), punted six times for 275 yards (45.8 avg.) with four kicks placed inside the 20-yard line. Pinned the Patriots deep in their own territory with a 44-yard punt to the New England 13-yard line in the third quarter. Placed a 36-yard punt that was downed at the Patriots' seven-yard line in the third quarter. Boomed a 58-yard punt that rolled dead at the New England one-yard line late in the fourth quarter.
- At Baltimore (1/11), punted six times for 315 yards (52.5 avg.) with a touchback. Placed a 32-yard punt to the Ravens' 12-yard line early in the fourth guarter.

• At Kansas City (1/19), punted three times for 139 yards (46.3 avg.) with one kick placed inside the 20-yard line. Flipped field position with a 53-yard punt to the Kansas City 12-yard line in the fourth quarter. Extended the Titans' final touchdown drive with a 28-yard pass to Amani Hooker on a fake punt in the fourth quarter.

- 2018 (16/0 Tennessee): Named to his second consecutive Pro Bowl. Named to the PFWA's All-AFC team. Ranked second in the AFC with a 47.1 gross avg. Ranked second in the AFC with a 41.7 net avg. Set a career-high with 39 punts placed inside the 20-yard line, including a career-best 16 consecutive punts inside the 20 to conclude the season. Punted 74 times for 3,483 yards and collected a special teams tackle. Registered 34 punts of 50 or more yards.
- At Miami (9/9), punted four times for 179 yards (44.8 avg.) with four kicks placed inside the 20-yard line. Flipped field position with a 55-yard punt to the Dolphins' 18-yard line in the second stanza.
- Against Houston (9/16), punted five times for 261 yards (52.2 avg.) with one kick placed inside the 20-yard line. Flipped field position by booming a season-long 62-yard punt to the Texans' seven-yard line early in the third quarter.
- Against Philadelphia (9/30), punted five times for 254 yards (50.8 avg.) with two kicks placed inside the 10-yard line. Registered his first career tackle with a key stop along the sideline in the fourth quarter. Pinned the Eagles deep in their own territory twice in the second quarter with a 48-yard kick that was downed at the Philadelphia five-yard line and a 49-yarder that rolled out of bounds at the Philadelphia three-yard line.
- At Los Angeles Chargers in London (10/21), punted twice for 103 yards (51.5 avg.) with a long of 54 yards. Appeared in his 145th consecutive game with the Titans, the fourth longest streak in franchise history.
- Against New England (11/11), punted five times for 241 yards (48.2 avg.) with two kicks placed inside the 20-yard line. Pinned the Patriots deep in their own territory with a 36-yard punt that was fair caught at the New England nine-yard line in the second quarter. With his 147th consecutive game in a Titans uniform, he passed Craig Hentrich (146) and tied Robert Brazile for third place on the franchise's all-time consecutive games played list
- At Indianapolis (11/18), punted six times for 296 yards (49.3 avg.) with three kicks placed inside the 20-yard line. Moved into second place on the team's consecutive games played list (148) trailing only Bruce Matthews (232)
- Against Jacksonville (12/6), punted twice for 118 yards (59.0 avg.) with one kick placed inside the 20-yard line. Flipped field position and tied his season long with a 63-yard punt to the Jaguars' 25-yard line in the second quarter. Pinned the Jaguars deep in their own territory with a 56-yard punt to the Jacksonville five-yard line early in the fourth quarter.
- At N.Y. Giants (12/16), punted five times for 220 yards (44.0 avg.) with all five kicks placed inside the 20-yard line on a rainy and windy day.
- Against Washington (12/22), punted four times for 169 yards (42.3 avg.) with all four kicks placed inside the 20-yard line. With his 152nd game in a Titans uniform, passed Benji Olson (152) for ninth place on the team's all-time games played list. Pinned Washington' deep in its own territory with a 40-yard punt to the Washington seven-yard line late in the first quarter. Placed a 49-yard punt that was downed at the' seven-yard line early in the third quarter. Launched a 50-yard punt that went out of bounds at the' 15-yard line with less than 20 seconds to play in the fourth quarter.
- Against Indianapolis (12/30), punted six times for 272 yards (45.3 avg.) with all six kicks placed inside the 20-yard line. Finished the season with 16 consecutive kicks placed inside the 20-yard line. Pinned the Colts deep in their own territory with a booming 58-yard punt that went out of bounds at the Indianapolis 10-yard line in the opening stanza. Set up the Titans' defensive touchdown by plaing a 56-yard punt that was downed at the Colts' six-yard line in the second quarter. Nailed a 54-yard punt to the Indianapolis seven-yard line in the third stanza.

2017 (16/0, 2/0 - Tennessee): Named to his first career Pro Bowl and was selected second-team Associated Press All-Pro. Led the NFL with a career-high and franchise-best 49.7 gross average and a career-best and franchise-high 44.6 net average. His gross punting average ranked eighth in NFL history and was the highest of any player since 2012. His net punting average ranked second in NFL history. Registered 42 punts of 50 or more yards in 2017. Posted a career-best 56.8 gross punt average against Seattle (9/24/17). Notched a career-high 50.2 net punt average at Miami (10/8/17). Played in his 150th career game against Indianapolis (10/16/17). Played in his 136th consecutive game with the Titans at San Francisco (12/17/17) and in doing so, passed former linebacker Keith

Bulluck (135) and former defensive end Elvin Bethea (135) for fifth place in franchise history for consecutive games played.

- Against Seattle (9/24), punted six times for 341 yards for a career-best 56.8 gross punt average. Boomed three punts of 60 or more yards and placed two kicks inside the 20-yard line. Flipped field position by nailing a 62-yard punt to the Seattle two-yard line in the first quarter.
- At Houston (10/1), punted five times for 246 yards (49.2 avg.) with one kick placed inside the 20-yard line. Flipped field position with a 54-yard punt to the Texans' 14-yard line in the third stanza.
- At Miami (10/8), tied a career-high with 10 punts for a career-best 549 yards (54.9 avg.) while setting a single-game career mark with a 50.2 net avg. Placed four punts inside the 20-yard line. Flipped field position with a 60-yard punt to the Dolphins' 10-yard line in the first quarter. Pinned the Dolphins deep in their own territory with a 48-yard punt that was downed at the Miami three-yard line in the opening stanza. Nailed a 58-yard punt that was fair caught at the Dolphins' 13-yard line in the second stanza. Boomed a season-long 71-yard punt from deep in his own end zone in the third quarter.
- At Cleveland (10/22), punted four times for 208 yards (52.0 avg.) with two kicks placed inside the 20-yard line. Flipped field position with a 55-yard punt to the Browns' 12-yard line in the first quarter. Pinned the Browns deep in their own territory with a 58-yard punt to the Cleveland nine-yard line late in the fourth quarter.
- Against Baltimore (11/5), punted five times for 256 yards (51.2 avg.) with three kicks placed inside the 20-yard line. Pinned the Ravens deep in their own territory with a 56-yard punt that was downed at the Baltimore six-yard line. Placed a 41-yard punt that was fair caught at the Ravens' nine-yard line in the third quarter.
- Against Cincinnati (11/12), punted six times for 339 yards (56.5 avg.) with a season-long kick of 74 yards, the second-longest kick of his career. Flipped field position with a pair of punts (74, 66) in the final stanza.
- At Arizona (12/10), punted six times for 313 yards (52.2 avg.) with two kicks placed inside the 20-yard line. Flipped field position by nailing a 54-yard punt that went out of bounds at the Arizona 12-yard line early in the second quarter.
- At San Francisco (12/17), punted twice for 111 yards (55.5 avg.) with one kick placed inside the 20-yard line. Played in his 136th consecutive game with the Titans. In doing so, he passed former linebacker Keith Bulluck (135) and former defensive end Elvin Bethea (135) for fifth place in franchise history for consecutive games played. Flipped field position with a 59-yard punt that was downed at the San Francisco 13-yard line in the fourth quarter.
- Against Jacksonville (12/31), punted nine times for 383 yards (42.6 avg.) with four kicks placed inside the 20-yard line. Flipped field position with a 70-yard punt to the Jaguars' two-yard line in the third quarter.
- At Kansas City (1/6), punted three times for 131 yards (43.7 avg.) with two kicks placed inside the 20-yard line in his first career postseason game. Flipped field position by booming a 57-yard punt in the first stanza.
- **2016 (16/0 Tennessee):** Punted 77 times for 3,402 yards (44.2 avg.) with 32 kicks placed inside the 20-yard line. Registered 19 punts of 50 or more yards.
- At Detroit (9/18), punted three times for 142 yards (47.3 avg.) with one kick placed inside the 20-yard line. Pinned the Lions deep in their own territory with a 37-yard punt that was downed by Cody Riggs at the Lions' one-yard line in the second stanza.
- Against Oakland (9/25), punted six times for 311 yards (51.8 avg.) with three kicks placed inside the 20-yard line. Pinned the Raiders deep in their own territory with a 53-yard punt that was fair caught at the Oakland seven-yard line. Boomed a 40-yard punt that was fair caught at the Raiders' nine-yard line in the second quarter. Pinned the Raiders deep in their own territory with a booming 62-yard punt that went out of bounds at the Oakland 10-yard line in the third quarter.
- Against Cleveland (10/16), punted five times for 225 yards (45.0 avg.) with three kicks placed inside the 20-yard line. Pinned the Browns deep in their own territory with a 29-yard punt that was fair caught at the Cleveland eight-yard line in the second quarter. Launched a 52-yard punt that was downed at the Browns' 11-yard line in the second stanza. Flipped field position with a 46-yard punt that was fair caught at the Browns' six-yard line in the third quarter.
- Against Indianapolis (10/23), punted four times for 188 yards (47.0 avg.) with three kicks placed inside the 20-yard line. Pinned the Colts deep in their own territory with a 29-yard punt that was downed at the Indianapolis seven-yard line in the second quarter. Boomed a 48-yard punt that was downed at the Colts' seven-yard line in the second quarter. Flipped field

position with a 62-yard punt in the third quarter.

- Against Green Bay (11/13), punted four times for 166 yards (41.5 avg.).
 Forced a Trevor Davis muffed punt that was recovered by LeShaun Sims in the second quarter.
- At Chicago (11/27), punted four times for 177 yards (44.3 avg.) with two kicks placed inside the 20-yard line. Pinned the Bears deep in their own territory with a 44-yard punt that was fair caught at the Chicago 11-yard line
- Against Denver (12/11), punted a season-high seven times for 308 yards (44.0 avg.) with three kicks placed inside the 20-yard line. Nailed a 43-yard punt that was fair caught at the Denver six-yard line late in the first stanza.
 Pinned the Broncos deep in their own territory late in the fourth quarter with a 47-yard punt that was downed by Tre McBride at the Denver two-yard line.
- At Kansas City (12/18), punted four times for 142 yards (35.5 avg.) and limited Tyreek Hill to just three return yards on three punt returns.
- Against Houston (1/1), punted five times for 211 yards (42.2 avg.) with a season-high five punts placed inside the 20-yard line. Boomed a 48-yard punt that went out of bounds at the Houston 10-yard line in the second quarter.

2015 (16/0 - Tennessee): Totaled 88 punts (tied for fifth place in franchise history), a 47.4-yard gross average (second in franchise history), a 40.3 net average (third in franchise history), a career-high 34 punts inside the 20 (third in franchise history) and only one touchback (career low). Accomplished a first-of-its-kind feat, becoming the first punter in NFL history to record 80 or more punts, a net average of 40 yards, and one or zero touchbacks in a single season. Boomed 42 punts of 50 or more yards in 2015. Placed a career-high seven punts inside the 20-yard line against Houston (12/27/15), which also qualified as the most ever recorded for the franchise (statistic tracked since 1976) and the most by any NFL punter in 2015. The seven punts inside the 20 also tied for the third-highest total in any NFL game since 1976. On his third punt of the day against Houston (12/27/15), passed Jim Norton (522) for second place on the franchise's all-time career punting list. Registered four punts at Tampa Bay (9/13/15) and became the third player in franchise history to reach 450 punts in a Titans/Oilers uniform.

- At Tampa Bay (9/13), punted four times for 189 yards (47.3 avg.) with one kick placed inisde the 20-yard line. Boomed a 57-yard punt in the second quarter. Pinned the Browns deep in their territory with a 38-yard punt that was downed at the two-yard line in the third quarter.
- Against Atlanta (10/25), punted seven times for 305 yards (43.6 avg.) with five kicks placed inside the 20-yard line. Pinned Atlanta deep in their own territory with a 36-yard punt that was fair caught at the Falcons' 12-yard line. Boomed a 54-yard punt that was fair caught at the Falcons' 15-yard line. Placed a 39-yard punt that was fair caught at the Atlanta 11-yard line in the second quarter. Pinned the Falcons deep in their own territory with a 38-yard punt that went out of bounds at the Atlanta 12-yard line.
- At Houston (11/1), posted seven punts for 349 yards (49.9 avg.) with three kicks placed inside the 20-yard line and a 45.9 net avg. Six of his seven punts went at least 50 yards or pinned the Texans inside the 20. Pinned the Texans deep in their territory with a 39-yard punt that was fair caught at the Houston 10-yard line in the second quarter. Boomed a 55-yard punt that went out of bounds at the Texans' seven-yard line.
- At Jacksonville (11/19), appeared in his 100th game with the Titans and punted five times for 226 yards (45.2 avg.) with two kicks placed inside the 20-yard line.
- At New England (12/20), punted five times for 272 yards (54.4 avg.) with one kick placed inside the 20-yard line. Boomed a 61-yard punt that Danny Amendola later fumbled setting up the Titans' first scoring drive. Boomed a 56-yard punt that went out of bounds at the Patriots' six-yard line in the third quarter.
- Against Houston (12/27), punted a season-high nine punts for 427 yards (47.4 avg.) with a career-high seven kicks placed inside the 20-yard line. Boomed a 58-yard punt to the Texans' six-yard line in the first quarter. Pinned the Texans deep in their own territory with a 31-yard punt that went out of bounds at the Houston five-yard line. Blasted a 59-yard punt to the Texans' six-yard line in the fourth quarter. On his third punt of the day, passed Jim Norton (522) for second place on the franchise's all-time career punting list.
- At Indianapolis (1/3), punted six times for 300 yards (50.0 avg.) with two kicks placed inside the 20-yard line. Pinned the Colts deep in their own territory with a 51-yard punt to the Indianapolis nine-yard line in the opening stanza. Boomed a 52-yard punt that was fair caught at the Colts' eight-yard line in the third quarter.

2014 (16/0 - Tennessee): Appeared in all 16 games and set a franchise record with a 40.8 net punt average. Punted career-high 88 times for career-best 4,118 yards (46.8 avg.) with 28 kicks placed inside the opponents' 20-yard line. His 46.8 gross average was the third-highest of his career. Boomed 37 punts of 50 or more yards in 2014. Notched a 48.8-yard net average at Baltimore (11/9/14), the third best of his career and the fourth best in team history. Notched a career-long and franchise-tying long 79-yard punt against Indianapolis (12/28/14).

- At Kansas City (9/7), punted six times for 304 yards with three kicks placed inside the 20-yard line. Boomed a 63-yard punt in the first quarter and nailed a 56-yard punt that forced the returner out of bounds at the Chiefs' two-yard line in the second quarter. His 50.7 gross average was his highest since Dec. 30, 2012 (51.0 against Jacksonville), and his 63-yard punt was his longest since a 63-yarder on Sept. 22, 2013 against the Chargers.
- At Indianapolis (9/28), saw action in his 100th career regular season game and punted six times for 265 yards (44.2 avg.) with two kicks placed inside the 20-yard line. Pinned the Colts deep in their own territory with a 35-yard punt that was fair caught at the Indianapolis nine-yard line in the third guarter.
- Against Jacksonville (10/12), punted five times for 249 yards (49.8 avg.) with three kicks placed inside the 20-yard line. Flipped field position by booming a 69-yard punt in the fourth quarter. It was the third-longest punt of his career and his longest since Dec. 2, 2012 against the Houston Texans (70 yards).
- Against Houston (10/26), totaled six punts for a 51.7-yard gross average and a 48.7 net average with two punts placed inside the 20. His net average at the time was the third best of his career and the fourth best in team history (minimum four punts). In the third quarter, he booted a punt that went 62 yards and pinned the Texans on their own two-yard line. His six punts gave him 400 total punts in a Titans uniform. He became the fourth player in franchise history to reach 400 punts, joining Craig Hentrich (861), Jim Norton (519) and Cliff Parsley (429).
- At Baltimore (11/9), punted eight times for 414 yards (51.8 avg.) with a 48.8 net avg. His 48.8-yard net average was the third best of his career and the fourth best in team history. Boomed a 58-yard punt to the Ravens' 18-yard line in the fourth quarter.
- Against N.Y. Giants (12/7), punted six times for 284 yards (47.3 avg.). In the third quarter, recorded the 500th punt of his seven-year NFL career. He also moved past Cliff Parsley (431 career punts) for third place on the team's all-time career punts list.
- Against N.Y. Jets (12/14), punted six times for 295 yards (49.2 avg.) with three kicks placed inside the 20-yard line. Pinned the Jets deep in their own territory with a 49-yard punt that was fair caught at the New York sevenyard line in the second quarter. Placed a 38-yard punt that was fair caught at the Jets' 10-yard line in the second stanza. On his third punt of the game, which marked his 432nd punt as a member of the Titans, he moved past Cliff Parsley (431 career punts) for third place on the team's all-time punting list.
- Against Indianapolis (12/28), punted seven times for 383 yards (54.7 avg.) with a career-long punt of 79 yards. Three of his kicks were placed inside the 20-yard line. His 79-yarder broke his previous career long of 71 yards (at Miami on Nov. 11, 2012) and tied the franchise record. Jim Norton set the record against Kansas City on Nov. 22, 1964, and it never was equaled until Kern's attempt. Kern punted seven times against the Colts for a gross average of 54.7 yards per punt, a net average of 46.1 yards per punt and three punts inside the 20. His gross average was the third-highest of his career.
- **2013 (16/0 Tennessee):** Appeared in all 16 games and punted 78 times for 3,386 yards (43.4 avg.). Placed a career-best 32 punts inside the 20-yard line with a career-low two kicks as touchbacks. Set a career-high and a franchise record by placing six punts inside the 20-yard line against Houston (12/29/13). Boomed 24 punts of 50 or more yards in 2013.
- Against San Diego (9/22), punted three times for 140 yards (46.7 avg.) with two kicks placed inside the 20-yard line and a long of 63 yards. Flipped field position with a 63-yard punt that was downed at the Chargers' 17-yard line in the first quarter. Was credited with one rush for zero yards after fumbling a snap in the second quarter. Pinned the Chargers deep in their own territory with a 35-yard punt that was downed at the San Diego 11-yard line in the fourth quarter.
- Against N.Y. Jets (9/29), punted seven times for 293 yards (41.9 avg.) and tied a career-best with four kicks inside the 20-yard line. Boomed a 53-yard punt to the Jets' 15-yard line in the second quarter. Nailed a

50-yard punt to the Jets' 12-yard line early in the third quarter. Pinned the Jets deep in their territory with a 34-yard punt that was downed by Tommie Campbell at the New York one-yard line in the third quarter. Boomed a 54-yard punt to the Jets' 24-yard line in the third stanza.

- Against Arizona (12/15), punted three times for 145 yards (48.3 avg.) with two kicks placed inside the 20-yard line. Pinned the Cardinals deep in their own territory with a 51-yard punt that was downed at the Arizona three-yard line in the second quarter.
- Against Houston (12/29), punted six times for 253 yards (42.2 avg.) and set a franchise record with all six kicks being placed inside the 20-yard line. Pinned the Texans at their own five-yard line with a 38-yard punt late in the third quarter. Boomed a 53-yard punt that was fair caught at the Houston 10-yard line. Nailed a 56-yard punt that went out of bounds at the Texans' nine-yard line.

2012 (16/0 – Tennessee): Appeared in all 16 games and ranked fifth in the AFC with a franchise record 47.6 gross punt average. Ranked ninth in the AFC with a franchise record 40.4 net punting average. Posted career-highs with 10 punts and 391 punt yards against N.Y. Jets (12/17/12). Ranked third in franchise history with a career-best 49.0 net punting average at Jacksonville (11/25/12). Boomed a career-long 71-yard punt at Miami (11/11/12). Boomed 34 punts of 50 or more yards in 2012.

- Against New England (9/9), punted four times for 209 yards (52.3 avg.) and placed two punts inside the 20-yard line. Flipped field position by booming a 56-yard punt in the opening quarter. Nailed a 54-yard punt to the Patriots' eight-yard line late in the second quarter. Lined up in the back of the end zone and booted a 55-yard punt in the third quarter.
- At San Diego (9/16), punted seven times for a then career-best 361 yards (51.6 avg.). Notched the third-best net punt average in franchise history with a then career-high 48.6 net punt average. Boomed a 63-yard punt to the Chargers' 25-yard line in the second quarter. Nailed a 54-yard punt that was marked out of bounds at the Chargers' 16-yard line in the third quarter.
- At Houston (9/30), punted seven times for 326 yards (46.6 avg.) and placed two kicks inside the 20-yard line. Boomed a 50-yard punt to the Texans' 14-yard line in the first quarter. Pinned the Texans deep in their own territory with a 52-yard punt to the Houston 12-yard line in the second stanza. Placed a 33-yard punt that was downed at the Houston seven-yard line. Blasted a 60-yard punt to the Texans' 14-yard line late in the third quarter.
- Against Pittsburgh (10/11), punted five times for 261 yards (52.2 avg.) with two kicks placed inside the 20-yard line. Boomed a 61-yard punt to the Steelers' 15-yard line in the second quarter. Flipped field position by nailing a 58-yard punt late in the second quarter.
- At Miami (11/11), punted four times for 208 yards (52.0 avg.) with a net avg. of 48.0 yards. Placed three kicks inside the 20-yard line. Boomed a career-long 71-yard punt that rolled out of bounds at the Dolphins' 15-yard line in the first quarter. Nailed a 50-yard punt to the Dolphins' 14-yard line in the second quarter. Placed a 36-yard punt that was downed at the Miami eight-yard line in the fourth quarter.
- At Jacksonville (11/25), punted four times for 201 yards (50.3 avg.) and posted a career-best 49.0 net punting average. The net punting average ranked third in Titans' franchise history.
- Against Houston (12/2), punted six times for 303 yards (50.5 avg.) with two kicks inside the 20-yard line. Boomed a 70-yard punt to flip field position in the first quarter. Pinned the Texans deep in their own territory with a 40-yard punt that was downed at the Houston one-yard line in the second quarter. Registered a special teams tackle on coverage units.
- Against N.Y. Jets (12/17), punted a career-best 10 times for a career-high 391 yards with four kicks placed inside the 20-yard line. Pinned the Jets deep in their territory with a 44-yard punt that was fair-caught at the New York seven-yard line in the second quarter. Flipped field position with a 43-yard punt that fair-caught at the Jets' eight-yard line in the fourth quarter.

2011 (16/0 – Tennessee): Appeared in all 16 games and set a new franchise record with his 39.4-yard net average, topping Craig Hentrich's previous franchise high of 39.2 yards, set in 1998. Registered a careerhigh 86 punts for 3,747 yards (43.6 avg.). Set a career-high with 31 punts placed inside the 20-yard line in 2011. Ranked seventh in the AFC with a 39.4-yard net punt avg. Boomed 22 punts of 50 or more yards in 2011.

- Against Baltimore (9/18), punted three times for 119 yards with two punts placed inside the 20-yard line. Nailed a 55-yard punt in the first quarter. Pinned the Ravens deep in their own territory with a 33-yard punt that was downed by Gerald McRath at the Baltimore four-yard line in the opening stanza.
- Against Denver (9/25), punted four times for 176 yards (44.0 avg.).

Boomed a 62-yard punt in the first quarter. Nailed a 51-yard punt later in the opening stanza. Kept a Titans' scoring drive alive by scooping up an errant snap and racing 21 yards down the right sideline in the second quarter.

- Against Houston (10/23), punted seven times for 319 yards (45.6 avg.) with two kicks inside the 20-yard line. Tallied a 44-yard punt that was downed at the Texans' eight-yard line in the first quarter. Boomed a 54-yard punt in the second quarter that went out of bounds at the Texans' six-yard line. Launched a 53-yard punt early in the third quarter.
- Against Indianapolis (10/30), tied a career-high with eight punts for 330 yards (41.3 avg.). Placed a 30-yard punt that was fair caught at the Colts' 13-yard line late in the first stanza. Boomed a 55-yard punt in the third quarter and a 54-yard punt in the final stanza.
- Against Jacksonville (12/24), punted four times for 172 yards (43.0 avg.) with three kicks placed inside the 20-yard line. Nailed a 47-yard punt that was downed at the Jaguars' three-yard line in the first quarter. Placed a 30-yard punt that was downed at the Jaguars' eight-yard line in the second stanza. Boomed a 51-yard punt that was fair caught at the Jaguars' 16-yard line in the third quarter.
- At Houston (1/1), punted six times for 286 yards (47.7 avg.) and tied a season-best with four kicks placed inside the 20-yard line and a 45.8 net avg. Placed a 35-yard punt that was downed at the Texans' 10-yard line in the first quarter. Nailed a 47-yard punt that was downed at the Texans' three-yard line in the second stanza. Boomed a 58-yard punt in the third quarter. Booted a 52-yard punt that went out of bounds at the Texans' five-yard line in the fourth quarter.

2010 (16/0 – Tennessee): Appeared in all 16 games and finished fifth in the AFC with a 39.1-yard net avg. Registered career-highs with 77 punts, 3,302 yards and 39.1 net avg. Tied a career high with four punts inside the 20-yard line at San Diego (10/31/10). Set new career-high with 352 punt yards at Kansas City (12/26/10). Boomed a career-best 68-yard punt against Philadelphia (10/24/10).

- Against Oakland (912), punted four times for 200 yards (50.0 avg.) with two kicks placed inside the 20-yard line. Booted a 37-yard punt that was downed at the Raiders' nine-yard line in the second quarter. Boomed a 59-yard punt in the fourth quarter.
- At N.Y. Giants (9/26), punted five times for 214 yards (42.8 avg.). Placed a 37-yard punt that was downed by Michael Griffin at the Giants' one-yard line, which led to a Titans' safety in the third quarter. Boomed a 55-yard punt in the third quarter.
- At San Diego (10/31), punted six times for 279 yards (46.5 avg.) and tied a career high by placing four punts inside the Chargers' 20-yard line. Placed a 35-yard punt that was downed at the San Diego nine-yard line. Boomed a 63-yard punt late in the third quarter. Nailed a 48-yard punt that was downed at the Chargers' three-yard line.
- At Houston (11/28), punted seven times for 328 yards (46.9 avg.) with two kicks placed inside the 20-yard line. Boomed a 56-yard punt to the Houston nine-yard line in the first quarter. Nailed a 50-yard punt later in the opening stanza. Booted a 56-yard punt to the Houston 15-yard line in the third quarter.

2009 (6/0 - Denver; 10/0 - Tennessee): In 10 games with Titans, punted 37 times for 1,665 yards with 18 punts placed inside the 20-yard line and ranked fourth in the AFC with a 45.5 gross avg. Appeared in the first six games with the Denver Broncos and punted 27 times for 1,245 yards (46.1 avg.) while placing nine punts inside the 20-yard line.

- Against Dallas (10/4), boomed six punts for 305 yards (50.8 avg.) with two kicks downed inside the 20-yard line. Nailed four punts for a 55.3 average from Denver territory.
- Against Jacksonville (11/1), made his Titans debut and punted four times for 193 yards (48.3 avg.) with three punts placed inside the 20-yard line in the Titans' 30-13 victory. Boomed a 55-yard punt that sailed out of bounds at the Jaguars' seven-yard line in the second quarter. Nailed a 51-yard punt that was downed at the Jaguars' seven-yard line during the final stanza. Perfectly placed a 37-yard punt that was downed at the Jaguars' three-yard line late in the fourth quarter.
- Against Arizona (11/29), punted four times for 184 yards (46.0 avg.) with two kicks placed inside the 20-yard line in the Titans' 20-17 come-frombehind victory. Placed a 38-yard punt that was downed at the Cardinals' 10-yard line in the fourth quarter.
- At Seattle (1/3), punted four times for 214 yards (53.5 avg.), including a career-best 46.5 net avg. and a career-long 67-yard punt in the Titans' season-ending 17-13 victory. Nailed a 56-yard punt to the Seahawks' 19-yard line in the second quarter. Booted a career-best 67-yard punt in

the second stanza.

2008 (16/0 - Denver): Appeared in all 16 games and ranked fifth in the league with a 46.7-yard gross punting average that marked the third-best season total by a Bronco in club history (min. 45 punts). Received all-rookie honors from Pro Football Weekly/PFWA and The Sporting News. Punted 46 times for 2,150 yards (46.7 gross / 37.8 net) with 13 punts placed inside the 20-yard line. Tied for the third-fewest touchbacks in the NFL with four, marking the fewest in a season by a Bronco with at least 45 punts since 1997 (Tom Rouen, 4).

- Against San Diego (9/14), punted three times for 161 yards (53.7 avg.)
- Against Tampa Bay (10/5), posted five punts for 248 yards (49.6 avg.) with two kicks placed inside the 20-yard line.
- At N.Y. Jets (11/30), nailed five punts for 214 yards (42.8 avg.) with four kicks inside the 20-yard line.

COLLEGE:

- Played 47 career games at the University of Toledo, punting 189 times for 7,994 yards (42.3 avg.) with 59 punts placed inside the 20-yard line.
- Ranked second in the nation in gross punting average (46.1 yds., 52 punts for 2,399 yards) and was a finalist for the Ray Guy Award (nation's best punter) as a senior.
- Earned third team All-America honors as a senior as the only player from the Mid-American Conference to receive Associated Press All-America honors.
- Named Mid-American Conference's Special Teams Player of the Year as a senior.
- Earned a bachelor's degree in geography from Toledo and posted a 3.38 grade point average while earning CoSIDA second-team academic all-district recognition as a senior.

PERSONAL:

- Married to Tiffany Kern and the couple has a son, Bryce Jeremiah, and two daughters, Anelle Naomi and Quinn Eliana.
- Was a two-time first-team all-state selection at Grand Island High School in Grand Island, N.Y., and averaged 39 yards per punt as a senior and 42.5 yards per punt as a junior.
- Also played basketball and was a long jumper and high hurdler on the track team in high school.
- List of favorites: (movie) "Shooter"; (TV show) "Gold Rush"; (music artist)
 LeCrae, Thousand Foot Krutch, KB, tobyMac; (school subject) geography;

(car) 1969 Dodge Charger; (video game) "FIFA," "Tiger Woods PGA Golf"; (food) spaghetti; and (book) the Bible.

- Follow Kern on Twitter and on Instagram at @brettkern6.
- Born Brett Alan Kern on Feb. 17, 1986, in Grand Island, N.Y.

							BRI	311	(ER	N'S	GAM	E-B	Y-G/	AME							
2008 Der	over Bronco	os									2012 Ten	nessee Tit	ans								
Date	Opp	W/L	No	Yds	Avg	Net	TB	In 20	Lg	Blk	Date	Орр	W/L	No	Yds	Avg	Net	TB	In 20	Lg	Blk
Sept 8 Sept 14	@ Oak SD	W	2	80 161	40.0 53.7	38.5 42.0	0 1	1	42 64	0	Sept 9 Sept 16	NE @ SD	L L	4 7	209 361	52.3 51.6	45.5 48.6	0 1	2	56 63	0
Sept 21	NO	W	2	105	52.5	37.5	0	0	56	0	Sept 23	Det	W	1	41	41.0	41.0	0	0	41	0
Sept 28	@ KC	L	2	77	38.5	38.0	0	0	51	0	Sept 30	@ Hou	L	7	326	46.6	41.7	0	2	60	0
Oct 5 Oct 12	TB Jax	W L	5 4	248 192	49.6 48.0	45.8 39.5	0	2	63 52	0	Oct 7 Oct 11	@ Min Pit	L W	6 5	256 261	42.7 52.2	42.8 44.8	0 1	3 2	53 61	0
Oct 20	@ NE	Ĺ	5	243	48.6	32.0	1	1	62	0	Oct 21	@ Buf	W	3	124	41.3	34.7	1	2	57	0
Nov 2	Mia	L	4	185	46.3	45.0	0	3	61	0	Oct 28	Ind	L	3	130	43.3	39.0	0	1	61	0
Nov 6	@ Cle @ Atl	W	1	29 127	29.0	24.0	0	0 1	29 52	0	Nov 4	Chi	L	6	299	49.8	30.0	1	1	59	1
Nov 16 Nov 23	@ All Oak	L VV	2	112	42.3 56.0	39.3 11.5	0	0	52 60	0	Nov 11 Nov 25	@ Mia @ Jax	W L	4 4	208 201	52.0 50.3	48.0 49.0	0	3 1	71 57	0
Nov 30	@ NYJ	W	5	214	42.8	41.4	0	4	52	0	Dec 2	Hou	Ĺ	6	303	50.5	39.3	0	2	70	0
Dec 7	KC	W	1	52	52.0	20.0	0	0	52	0	Dec 9	@ Ind	L	3	165	55.0	47.0	0	1	57	0
Dec 14 Dec 21	@ Car Buf	L	5 0	241 0	48.2 0.0	39.8 0.0	1	0	57 0	0	Dec 17 Dec 23	NYJ @ GB	W L	10 8	391 376	39.1 47.0	36.4 34.4	1	4 2	55 54	0
Dec 28	@ SD	Ĺ	2	84	42.0	34.0	0	0	46	0	Dec 23 Dec 30	Jax	W	4	204	51.0	35.8	0	1	55	1
Totals		8-8	46	2,150	46.7	37.8	4	13	64	0	Totals		6-10	81	3,855	47.6	40.4	5	30	71	2
2009 Der	ver Bronce	os/Tenne	ssee Titans	3							2013 Ten	nessee Tit	ans								
Date Sont 12	Opp @ Cin	W/L	No °	Yds	Avg	Net	TB	In 20	Lg	Blk	Date	Opp	W/L	No	Yds	Avg	Net	ТВ	In 20	Lg	Blk
Sept 13 Sept 20	@ Cin Cle	W	8 2	340 109	42.5 54.5	36.4 42.5	0	3 1	56 57	0	Sept 8 Sept 15	@ Pit @ Hou	W L	5 8	208 382	41.6 47.8	41.4 46.6	0	4 1	55 54	0
Sept 27	@ Oak	W	2	81	40.5	27.0	1	0	48	0	Sept 13	SD SD	W	3	140	46.7	44.3	0	2	63	0
Oct 4	Dal	W	6	305	50.8	41.7	2	2	62	0	Sept 29	NYJ	W	7	293	41.9	40.9	0	4	54	0
Oct 11 Oct 19	NE @ SD	W	5 4	231 179	46.2 44.8	37.8 15.5	1 2	2 1	64 50	0	Oct 6	KC	L L	6 4	272 140	45.3 35.0	38.8	0	2 1	56 46	0
Nov 1	⊌ SD Jax	W	4	193	48.3	43.3	1	3	50 55	0	Oct 13 Oct 20	@ Sea SF	L	4 6	140 263	35.0 43.8	31.3 43.8	0	3	46 55	0
Nov 8	@ SF	W	5	217	43.4	44.0	0	2	57	0	Nov 3	@ StL	W	5	228	45.6	35.0	1	1	55	0
Nov 15	Buf	W	3	119	39.7	31.3	0	2	58	0	Nov 10	Jax	L	5	219	43.8	42.6	0	1	53	0
Nov 23 Nov 29	@ Hou Ari	W	4	176 184	44.0 46.0	41.5 41.3	0 1	2	51 56	0	Nov 14 Nov 24	Ind @ Oak	L W	3 4	117 163	39.0 40.8	34.0 29.0	0	0	48 49	0
Dec 6	@ Ind	Ľ	2	78	39.0	39.0	0	1	46	0	Dec 1	@ Ind	Ľ	6	222	37.0	32.2	0	4	35	0
Dec 13	StL	W	3	115	38.3	36.3	0	1	54	0	Dec 8	@ Den	L	4	201	50.3	43.5	0	0	62	0
Dec 20 Dec 25	Mia SD	W	5 3	244 125	48.8 41.7	44.0 39.7	1	2	59 46	0	Dec 15	Ari	L	3	145	48.3	48.3	0 1	2	51	0
Jan 3	@ Sea	W	4	214	53.5	46.5	1	1	67	0	Dec 22 Dec 29	@ Jax Hou	W	3 6	140 253	46.7 42.2	38.7 42.2	0	0 6	50 56	0
Totals		14-2	64	2,910	45.5	38.5	10	27	67	0	Totals		7-9	78	3,386	43.4	39.7	2	32	63	1
^ FIRST SIX	x games wi	tn Denve	er; final 10 (games wit	n renness	see					2014 Ten	nessee Tit	ans								
	nessee Tita										Date	Орр	W/L	No	Yds	Avg	Net	TB	In 20	Lg	Blk
Date Sept 12	Opp Oak	W/L W	No 4	Yds 200	Avg 50.0	Net 44.5	TB 0	In 20 2	Lg 60	Blk 0	Sept 7	@ KC	W	6	304	50.7	42.8	0	3	63	0
Sept 12 Sept 19	Pit	L	5	244	48.8	42.2	0	1	57	0	Sept 14 Sept 21	Dal @ Cin	L L	5 4	225 141	45.0 35.3	38.0 25.3	1 2	1	54 45	0
Sept 26	@ NYG	W	5	214	42.8	36.6	1	1	55	0	Sept 28	@ Ind	Ĺ	6	265	44.2	41.8	0	2	55	0
Oct 3	Den D-I	L	6	245	40.8	31.5	1	0	60	0	Oct 5	Cle	L	4	188	47.0	34.8	0	1	54	1
Oct 10 Oct 18	@ Dal @ Jax	W	5 2	174 98	34.8 49.0	34.6 50.0	0	2 1	45 51	0	Oct 12 Oct 19	Jax @ Was	W L	5 5	249 196	49.8 39.2	39.8 39.0	2	3 2	69 44	0
Oct 24	Phi	W	4	192	48.0	44.0	0	0	68	0	Oct 19	Hou	Ĺ	6	310	51.7	48.7	0	2	62	0
Oct 31	@ SD	L	6	279	46.5	44.2	0	4	63	0	Nov 9	@ Bal	L	8	414	51.8	48.8	0	0	58	0
Nov 14 Nov 21	@ Mia Was	L L	5 5	209 169	41.8 33.8	37.8 31.4	1 0	2	52 51	0	Nov 17	Pit @ Phi	L	4 6	141	35.3	31.8	0	2 2	51	0
Nov 28	@ Hou	Ĺ	7	328	46.9	43.6	0	2	56	0	Nov 23 Nov 30	@ Hou	L L	5	294 226	49.0 45.2	40.7 41.2	0	2	57 58	0
Dec 5	Jax	L	2	72	36.0	36.0	0	0	40	0	Dec 7	NYG	Ĺ	6	284	47.3	39.2	0	1	55	0
Dec 9	Ind	L	4	165	41.3	41.3	0	0	46	0	Dec 14	NYJ	L	6	295	49.2	45.3	0	3	56	0
Dec 19 Dec 26	Hou @ KC	W L	4 8	150 352	37.5 44.0	34.5 37.0	0 1	2	46 58	0	Dec 18 Dec 28	@ Jax Ind	L	5 7	203 383	40.6 54.7	34.4 46.1	1	1 3	51 79	0
Jan 2	@ Ind	L	5	211	42.2	42.2	0	2	48	0	Totals	u	2-14	88	4,118	46.8	40.8	7	28	79	1
Totals		6-10	77	3,302	42.9	39.1	4	24	68	0	2015 Ten	nessee Tit	ans								
	nessee Tita										Date	Орр	W/L	No	Yds	Avg	Net	TB	In 20	Lg	Blk
Date Sept 11	Opp @ Jax	W/L L	No 7	Yds 291	Avg 41.6	Net 34.3	TB	In 20 2	Lg 48	Blk 0	Sept 13	@ TB	W	4	189	47.3	43.0	0	1	57	0
Sept 11 Sept 18	⊚ Jax Bal	W	3	119	39.7	38.3	0	2	46 55	0	Sept 20 Sept 27	@ Cle Ind	L L	6 5	298 212	49.7 42.4	24.0 42.4	0	1 2	55 49	0
Sept 25	Den	W	4	176	44.0	32.3	0	0	62	0	Oct 11	Buf	Ĺ	6	251	41.8	31.8	1	3	58	0
Oct 2	@ Cle	W	6	237	39.5	36.5	0	2	64	0	Oct 18	Mia	Ļ	3	125	41.7	39.7	0	2	61	0
Oct 9 Oct 23	@ Pit Hou	L L	4 7	169 319	42.3 45.6	42.3 42.7	0 1	1 2	44 54	0	Oct 25 Nov 1	Atl	L L	7 7	305 349	43.6 49.9	41.9 45.9	0	5 3	54 60	0
Oct 30	Ind	W	8	330	41.3	34.1	2	2	55	0	Nov 8	@ NO	W	5	253	49.9 50.6	45.9 46.4	0	3 2	56	0
Nov 6	Cin	L	7	320	45.7	41.6	1	1	54	0	Nov 15	Car	Ĺ	5	259	51.8	39.6	0	0	56	0
Nov 13	@ Car	W	5	221	44.2	38.2	1	1	48	0	Nov 19	@ Jax	L	5	226	45.2	30.0	0	2	56	0
Nov 20 Nov 27	@ Atl TB	L W	5 3	225 88	45.0 29.3	39.6 29.3	0	0	57 41	0	Nov 29 Dec 6	Oak Jax	L W	6 3	287 133	47.8 44.3	39.7 38.3	0	1	60 51	0
Dec 4	@ Buf	W	5	239	47.8	45.8	0	4	57	0	Dec 6 Dec 13	@ NYJ	L VV	3 6	289	44.3 48.2	38.3 42.8	0	1	51 55	0
Dec 11	NO	L	5	226	45.2	37.6	1	1	52	0	Dec 20	@ NE	Ĺ	5	272	54.4	47.2	0	1	61	0
Dec 18	@ Ind	L	7	329	47.0	45.0	0	3	58	0	Dec 27	Hou	L	9	427	47.4	43.3	0	7	60	0
Dec 24 Jan 1	Jax @ Hou	W	4 6	172 286	43.0 47.7	41.8 45.8	0	3 4	51 58	0 0	Jan 3 Totals	@ Ind	3-13	6 88	300 4,175	50.0 47.4	47.0 40.3	0 1	2 34	52 61	0 0
Totals	J.100	9-7	86	3,747	43.6	39.4	7	31	64	0	ισιαίδ		U-13	UU	7,113	71.7	70.0	'	J#	VI	٧
											1										

						BRI	ШE	KER	N'S	GAI	ME-B	Y-G	AMI	E CC	DNT.						
2016 Ten	nessee Tita	ans									2019 Ten	nessee Tit	ans								
Date	Орр	W/L	No	Yds	Avg	Net	TB	In 20	Lg	Blk	Date	Орр	W/L	No	Yds	Avg	Net	ТВ	In 20	Lg	Blk
Sept 11 Sept 18	Min @ Det	L W	5 3	231 142	46.2 47.3	38.4 39.7	1 0	1 1	64 54	0	Sept 8	@ Cle Ind	W L	6 6	277 288	46.2 48.0	43.2 41.0	0	3 2	70 61	0
Sept 25	Oak	Ľ	6	311	51.8	45.5	0	3	62	0	Sept 15 Sept 19	@ Jax	Ĺ	8	372	46.5	40.1	2	4	63	0
Oct 2	@ Hou	L	5	257	51.4	30.6	1	1	71	0	Sept 29	@ Atl	W	5	225	45.0	44.6	0	5	53	0
Oct 9	@ Mia	W	5	175	35.0	17.8	0	3	51	0	Oct 6	Buf	L	6	300	50.0	49.7	0	1	56	0
Oct 16 Oct 23	Cle Ind	W	5 4	225 188	45.0 47.0	43.8 42.5	0	3	52 62	0	Oct 13	@ Den	L W	9 2	424	47.1	41.8	0	8	61	0
Oct 27	Jax	W	4	155	38.8	38.8	0	2	44	0	Oct 20 Oct 27	LAC TB	W	5	84 248	42.0 49.6	42.0 40.6	0	2 1	50 61	0
Nov 6	@ SD	L	4	182	45.5	44.8	0	1	55	0	Nov 3	@ Car	L	3	139	46.3	42.7	0	0	53	0
Nov 13	GB	W	4	166	41.5	38.0	0	0	46	0	Nov 10	KC	W	4	204	51.0	49.8	0	2	65	0
Nov 20 Nov 27	@ Ind @ Chi	L W	5 4	219 177	43.8 44.3	37.4 43.3	1 0	1 2	57 47	0	Nov 24 Dec 1	Jax @ Ind	W	3 5	132 244	44.0 48.8	45.7 42.4	0	1 4	49 65	0
Dec 11	Den	W	7	308	44.0	38.1	1	3	61	0	Dec 8	@ Oak	W	2	102	51.0	45.0	0	0	55	0
Dec 18	@ KC	W	4	142	35.5	34.8	0	0	38	0	Dec 15	Hou	L	3	145	48.3	48.3	0	1	52	0
Dec 24	@ Jax	L	7	313	44.7	43.3	0	3 5	54	0	Dec 22	NO NO	L	7	299	42.7	39.7	0	1	55	0
Jan 1 Totals	Hou	W 9-7	5 77	211 3,402	42.2 44.2	41.0 38.6	0	32	48 71	0	Dec 29 Totals	@ Hou	W 9-7	78	189 3,672	47.3 47.1	41.0 43.1	0 2	2 37	58 70	0 0
		• .		0,102		00.0			• • •	·	Playoffs		3-1	10	3,072	47.1	40.1	2	31	70	Ů
	nessee Tita				_						Jan 4	@ NE	W	6	275	45.8	42.0	0	4	58	0
Date Sont 10	Opp	W/L	No	Yds	Avg	Net	TB	In 20	Lg	Blk	Jan 11	@ Bal	W	6	315	52.5	39.2	4	1	63	0
Sept 10 Sept 17	Oak @ Jax	L W	4	188 125	47.0 41.7	40.8 40.3	1 0	2	53 42	0	Jan 19 Totals	@ KC	2-1	3 15	139 729	46.3 48.6	44.0 41.3	0 4	1 6	53 63	<u>0</u>
Sept 24	Sea	W	6	341	56.8	48.2	1	2	66	0	Iotais		4-1	13	143	₩0.0	71.3	*	U	UJ	J
Oct 1	@ Hou	L	5	246	49.2	48.4	0	1	54	0		nessee Tit									
Oct 8	@ Mia	L W	10 1	549	54.9	50.2	0	4 1	71	0	Date Cont 1.4	Opp	W/L	No	Yds	Avg	Net	TB	In 20	Lg	Blk_
Oct 16 Oct 22	Ind Cle	W	4	44 208	44.0 52.0	44.0 43.8	1	2	44 58	0	Sept 14 Sept 20	@ Den Jax	W	4	204 122	51.0 40.7	47.0 40.7	0	2	66 57	0
Nov 5	Bal	W	5	256	51.2	46.8	0	3	56	0	Sept 20	@ Min	W	3	143	47.7	41.0	1	1	59	0
Nov 12	Cin	W	6	339	56.5	42.2	2	1	74	0	Oct 13	Buf	W	3	128	42.7	43.0	0	3	55	0
Nov 16	@ Pit	L	3	142	47.3	39.7	0	0	54	0	Oct 18	Hou	W	1	54	54.0	54.0	0	0	54	0
Nov 26 Dec 3	@ Ind Hou	W	3	139 199	46.3 49.8	46.3 42.5	0	1 2	58 59	0	Oct 25 Nov 1	Pit @ Cin	L L	4 2	242 72	60.5 36.0	39.8 26.0	0 1	1 1	63 36	0
Dec 10	@ Ari	Ľ	6	313	52.2	46.7	0	2	58	0	Nov 8	Chi	W	IR	12	30.0	20.0	- 1	1	30	U
Dec 17	@ SF	L	2	111	55.5	49.5	0	1	59	0	Nov 12	Ind	Ĺ	IR							
Dec 24	LAR	L	4	145	36.3	35.5	0	2	62	0	Nov 22	@ Bal	W	IR							_
Dec 31 Totals	Jax	W 9-7	9 75	383 3,728	42.6 49.7	41.1 44.6	0 5	28	70 74	0	Nov 29	@ Ind Cle	W L	4	160 138	40.0	40.0 45.7	0	4 0	48 54	0
Playoffs		31	10	0,120	40.1	44.0	J	20	14	٠	Dec 6 Dec 13	@ Jax	W	4	165	46.0 41.3	41.3	0	4	50	0
Jan 6	@ KC	W	3	131	43.7	41.0	0	2	57	0	Dec 20	Det	W	1	47	47.0	48.0	0	1	47	0
Jan 13	@ NE	L	7	316	45.1	41.3	0	2	62	00	Dec 27	@ GB	L	4	174	43.5	38.5	1	1	60	0
Totals		1-1	10	447	44.7	41.2	0	4	62	0	Jan 3 Totals	@ Hou	W 11-5	37	46 1,695	46.0 45.8	44.0 41.5	0 3	22	46 66	<u>0</u>
2018 Ten	nessee Tita	ans									Playoffs		11-0	31	1,033	43.0	41.5	,	22	00	Ů
Date	Орр	W/L	No	Yds	Avg	Net	TB	In 20	Lg	Blk	Jan 10	Bal	L	5	228	45.6	45.6	0	4	53	0_
Sept 9 Sept 16	@ Mia Hou	L W	4 5	179 261	44.8 52.2	44.5 47.2	0	4 1	55 62	0	Totals		0-1	5	228	45.6	45.6	0	4	53	0
Sept 10	@ Jax	W	6	280	46.7	41.5	1	3	54	0	2021 Ten	nessee Tit	ans								
Sept 30	Phi	W	5	254	50.8	38.4	1	2	58	0	Date	Орр	W/L	No	Yds	Avg	Net	TB	In 20	Lg	Blk
Oct 7	@ Buf	L	2	106	53.0	49.0	0	1	61	0	Sept 12	Ari	L	3	151	50.3	42.3	0	0	59	0
Oct 14 Oct 21	Bal @ LAC	L	9 2	375 103	41.7 51.5	36.1 44.5	0	3 0	52 54	0	Sept 19	@ Sea Ind	W	2 1	94 42	47.0 42.0	47.0 42.0	0	1 0	53 42	0
Nov 5	@ Dal	W	1	45	45.0	38.0	0	1	45	0	Sept 26 Oct 3	@ NYJ	L VV	IA	42	42.0	42.0	U	U	42	U
Nov 11	NE	W	5	241	48.2	42.2	0	2	55	0	Oct 10	@ Jax	W	IA							
Nov 18	@ Ind	L	6	296	49.3	38.5	0	3	58	0	Oct 18	Buf	W	R/C				_	-		
Nov 26 Dec 2	@ Hou NYJ	L W	6 6	298 266	49.7 44.3	43.5 34.6	0 1	2 1	59 53	0 1	Oct 24 Oct 31	KC @ Ind	W	2 4	94 188	47.0 47.0	47.0 40.3	0	2 2	49 52	0
Dec 2	Jax	W	2	118	59.0	59.0	0	1	62	0	Nov 7	@ LAR	W	5	217	43.4	42.0	0	3	5Z 57	0
Dec 16	@ NYG	W	5	220	44.0	43.6	0	5	57	0	Nov 14	NO	W	5	205	41.0	40.2	0	1	46	0
Dec 22	Was	W	4	169	42.3	42.3	0	4	50	0	Nov 21	Hou	L	2	80	40.0	35.0	0	1	53	0
Dec 30 Totals	Ind	9-7	6 74	272 3,483	45.3 47.1	45.3 41.7	0 3	6 39	58 62	0 1	Nov 28 Dec 12	@ NE Jax	L W	2 5	95 192	47.5 38.4	36.0 38.4	0	0 2	48 46	0 0
· ouio		٠.		-,	****	****	,		72	i	Dec 12 Dec 19	@ Pit	L	3	143	47.7	34.7	0	0	54	0
											Dec 23	SF	W	5	230	46.0	39.6	1	2	59	0
											Jan 2	Mia	W	4	177	44.3	40.5	0	3	52	0
											Jan 9 Totals	@ Hou	W 12-5	4 47	197 2,105	49.3 44.8	43.3 40.4	0 1	1 18	53 59	0 0
											Playoffs		12-3	41	4,103	₩.0	70.4	'	10	JJ	J
											Jan 22	Cin	L	4	166	41.5	41.5	0	3	50	0_
											Totals		0-1	4	166	41.5	41.5	0	3	50	0
											l										

			BRE	IT KER	N'S N	FL ST	ATISTIC	CS				
REGUL	AR SEASON			P	UNTING							
Year	Team	GP	No.	Yds	Avg	Ret	Yds	ТВ	In	Lg	Blk	Net
2008	Denver	16	46	2,150	46.7	28	330	4	13	64	0	37.8
2009	Denver/Tennessee	16	64	2,910	45.5	27	249	10	27	67	0	38.5
2010	Tennessee	16	77	3,302	42.9	35	214	4	24	68	0	39.1
2011	Tennessee	16	86	3,747	43.6	36	221	7	31	64	0	39.4
2012	Tennessee	16	81	3,855	47.6	39	405	5	30	71	2	40.4
2013	Tennessee	16	78	3,386	43.4	35	210	2	32	63	1	39.7
2014	Tennessee	16	88	4,118	46.8	43	350	7	28	79	1	40.8
2015	Tennessee	16	88	4,175	47.4	47	605	1	34	61	0	40.3
2016	Tennessee	16	77	3,402	44.2	36	347	4	32	71	0	38.6
2017	Tennessee	16	75	3,728	49.7	40	286	5	28	74	0	44.6
2018	Tennessee	16	74	3,483	47.1	33	296	3	39	62	1	41.7
2019	Tennessee	16	78	3,672	47.1	30	269	2	37	70	0	43.1
2020	Tennessee	13	37	1,695	45.8	13	100	3	22	66	0	41.5
2021	Tennessee	14	47	2,105	44.8	18	185	1	18	59	0	40.4
NFL To	otals	219	996	45,728	45.9	460	4,067	58	395	79	5	40.5

PLAYO	OFFS			P	UNTING							
Year	Team	GP	No.	Yds	Avg	Ret	Yds	TB	In	Lg	Blk	Net
2017	Tennessee	2	10	447	44.7	5	35	0	4	62	0	41.2
2019	Tennessee	3	15	729	48.6	3	30	4	6	63	0	41.3
2020	Tennessee	1	5	228	45.6	0	0	0	4	53	0	45.6
2021	Tennessee	1	4	166	41.5	0	0	0	3	50	0	41.5
NFL To	otals	7	34	1570	46.2	8	65	4	17	63	0	41.9

Single-Game Highs

Punts - 10 (Twice, last at Miami 10/8/17)

Yards - 549 at Miami (10/8/17)

Gross Avg. - 60.5 vs. Pittsburgh (10/25/20)

Net Avg. - 50.2 at Miami (10/8/17)

Long Punt - 79 vs. Indianapolis (12/28/14)

In20 - 8 at Denver (10/13/19)

Additional Statistics

Rushing - 1 rush for 21 yards vs. Denver (9/25/11); 1 for 0 yards vs. Tampa Bay (10/27/19)

Pass Attempts - 1 for 1 for 11 yards vs. L.A. Chargers

(10/20/19); 0 for 1 vs. Houston (12/15/19)

Tackles - 1 (2012), 1 (2018)

Playoff Single-Game Highs

Punts - 7 at New England (1/13/18)

Yards - 316 at New England (1/13/18)

Gross Avg. - 52.5 at Baltimore (1/11/20)


Net Avg. - 45.6 vs. Baltimore (1/10/21)

Long Punt - 63 at Baltimore (1/11/20)

In20 - 4 (Twice, last vs. Baltimore 1/10/21)

Additional Playoff Statistics

Pass Attempts - 1 for 1 for 28 yards at Kansas City (1/19/20); 0 for 1 vs. Pittsburgh (10/25/20)



12 MASON KINSEY

WIDE RECEIVER • 5'10" • 198 LBS • COLLEGE: BERRY COLLEGE ACQUIRED: FREE AGENT - 2021 • NFL EXPERIENCE (NFL/TITANS): 1/1

HOMETOWN: DEMOREST, GA.

GAMES PLAYED/GAMES STARTED: 1/0 (PLAYOFFS: 0/0)

PRO: The Titans brought back Mason Kinsey during the 2021 offseason to add depth to the receiving corps and return experience. The 5-foot-10-inch, 198-pounder has appeared in one contest as a reserve at punt returner. Kinsey originally signed with the Titans as a rookie free agent following the 2020 NFL Draft but was waived following training camp. The Demorest, Ga., native has also spent time on the New England Patriots' practice squad. Kinsey appeared in 43 games with 35 starts over four seasons at Berry College (2016-19), and totaled 203 receptions for 3,343 yards and 50 touchdowns, all of which rank first in program history.

CAREER HIGHLIGHTS:

• In 2021, Kinsey made his NFL debut as a reserve at punt returner.

TITANS TIDBITS:

 At Berry College, Kinsey's career receptions (203), receiving yardage (3,343) and receiving touchdowns (50) all rank first in school history, and his career receiving yardage and touchdowns set Southern Athletic Association records.

CAREER TRANSACTIONS:

- The Demorest, Ga., native originally signed with the Titans as a rookie free agent following the 2020 NFL Draft.
- · Waived by the Titans on Sept. 5, 2020.
- Signed by the New England Patriots to the team's practice squad on Sept. 8, 2020.
- Waived by the Patriots on Oct. 1, 2020.
- Signed by the Patriots to the team's practice squad on Oct. 19, 2020.
- Waived by the Patriots on Nov. 18, 2020.
- Signed by the Titans on Jan. 21, 2021.
- Waived by the Titans on Aug. 31, 2021 and signed to the team's practice squad a day later.
- Activated from the practice squad to the active roster standard elevation on Oct. 23, 2021.

SEASON RECAPS:

2021 (1/0, 0/0 - Tennessee): Saw action as a reserve in one contest. Spent the remaining 16 regular season games and the postseason contest on the team's practice squad. Made his NFL debut against Kansas City (10/24/21).

• Against Kansas City (10/24), saw action in his first NFL contest as a reserve at punt returner and registered a fair catch.


2020 (0/0 - New England): Spent a portion of the season on the Patriots' practice squad.

COLLEGE:

- Appeared in 43 games with 35 starts over four seasons at Berry College (2016-19). Totaled 203 receptions for 3,343 yards and 50 touchdowns, all of which rank first in program history. His career receiving yardage and touchdowns set Southern Athletic Association records. Added 16 kick returns for 406 yards with one score and 17 punt returns for 181 yards.
- As a senior (2019), started all 11 games and caught 65 passes for 1,221 yards and 16 touchdowns. Returned 13 kicks for 375 yards and one touchdown and returned 17 punts for 181 yards. Earned All-SAA first team recognition.
- As a junior (2018), started all 12 games and made 52 catches for 776 yards and 16 touchdowns. Earned All-SAA first-team honors.
- As a sophomore (2017), started all 12 games and totaled 77 receptions for 1,245 yards and 17 touchdowns, all of which were career highs and school records. Averaged 103.8 yards per game. Earned All-SAA first-team recognition and All-Region honors.
- As a freshman (2016), saw action in eight games and caught nine passes for 101 yards and a score.
- Majored in communications at Berry College.

- Attended Habersham Central (Ga.) where he was a two-time All-Region selection and the second all-time leading receiver in school history.
- Son of Janet and Shane Kinsey.
- Follow Kinsey on Instagram @masonkinsey12 and on Twitter @masonkinsey87.
- Born Mason Shane Kinsey on Aug. 29, 1998 in Demorest, Ga.

				MAS	ON KI	INSEY	'S NF	L STAT	ISTICS	5				
REGU	LAR SEASON				REC	EIVING				RUSH	ING			
Year	Team	GP	GS	No	Yds	Avg	Lg	TD	Att	Yds	Avg	Lg	TD	
2020	New England				Pr	actice So	quad							
2021	Tennessee	1	0	0	0	-	0	0	0	0	-	0	0	
NFL T	otals	1	0	0	0	-	0	0	0	0	-	0	0	
REGU	LAR SEASON		Pl	JNT RET	URNS			KIC	KOFF RE	TURNS				
Year	Team	No	FC	Yds	Avg	Lg	TD	No	Yds	Avg	Lg	TD		
2020	New England				Pr	actice So	quad					•		
2021	Tennessee	0	1	0	-	0	0	0	0	-	0	0		
NFL T	otals	0	1	0	-	0	0	0	0	-	0	0		
ı														



58 HAROLD LANDRY III

OUTSIDE LINEBACKER • 6'2" • 252 LBS • COLLEGE: BOSTON COLLEGE ACQUIRED: 2ND ROUND - 2018 • NFL EXPERIENCE (NFL/TITANS): 5/5 HOMETOWN: SPRING LAKE, N.C.

GAMES PLAYED/GAMES STARTED: 64/52 (PLAYOFFS: 5/5)



Pro Bowl: 2021

PRO: The Titans traded up to select outside linebacker Harold Landry III with the 41st overall pick in the second round of the 2018 NFL Draft. From the start of his rookie season through 2021, Landry's 31 total sacks led the Titans. Other than Jevon Kearse (38.0), Landry produced the highest sack total by a Titans/Oilers player in his first four NFL seasons since individual sacks became an official NFL statistic in 1982. The Boston College product possesses a unique ability to bend the edge as a pass rusher and use his speed, athleticism and long arms to get to the quarterback. The 6-foot-2-inch, 252-pound defender signed a multi-year contract extension during the 2022 offseason and will be a key contributor to the Titans defense for years to come.

CAREER HIGHLIGHTS:

- In 2021, Landry was named to his first career Pro Bowl after ranking 10th in the NFL and leading the team with career-high 12 sacks. He also led the team with 14 tackles for loss and ranked second on the squad with a career-best 49 quarterback pressures.
- In 2021, Landry posted eight consecutive game with at least a half sack, the longest such streak of his career, joining Jevon Kearse (12 consecutive games from 1999 to 2000) as the franchise's only players to accomplish the feat since individual sacks became an official statistic in 1982.
- In 2020, Landry recorded 16 starts for the second consecutive season. He led the team with 5.5 sacks, a career-high 32 quarterback pressures and a career-high 10 tackles for loss.
- In 2019, Landry started all 16 games and led the team with a career-high nine sacks. He started all three postseason games in 2019 and tallied a team-best eight quarterback pressures.
- In 2018, made his NFL debut and appeared in 15 games on the season.
 His 4.5 sacks tied for third on the team and his 18 quarterback pressures tied for second.

TITANS TIDBITS:

- Landry could have entered the NFL Draft following his 16.5-sack junior season at Boston College. However, he chose to stay in school and received his degree in communications in December 2017.
- Landry enjoys traveling. One of his favorite getaways is Destin, Fla.
- He and his son, Greyson, share the same June 5 birthday.
- Landry's 26 career sacks at Boston College were exceeded in school history by only Mathias Kiwanuka (37.5 from 2002-05).
- In 2016, he set a Boston College record and led the nation with 16.5 sacks. His seven forced fumbles also ranked first nationally.

CAREER TRANSACTIONS:

 The Spring Lake, N.C., native was selected by the Titans in the second round (41st overall) of the 2018 NFL Draft.

SEASON RECAPS:

2021 (17/17, 1/1): Named to his first career Pro Bowl. Started all 17 games at outside linebacker and ranked 10th in the NFL and led the team with career-high 12 sacks. Led the team with 14 tackles for loss. Ranked second on the squad with a career-best 49 quarterback pressures and tied for second on the club with 75 tackles. Added a forced fumble. Started the postseason contest and registered six tackles, including 1.5 sacks, five quarterback pressures and a stop for loss. Led the team in tackles twice in 2021 (at SEA, at NYJ). Led or tied for the team lead in sacks seven times in 2021 (vs. ARI, at NYJ, at JAX, vs. BUF, at IND, vs. JAX, vs. MIA). Led or tied for the team lead in quarterback pressures five times in 2021 (vs. ARI, vs. IND, at NYJ, vs. MIA, vs. CIN).

- Against Arizona (9/12), started at outside linebacker and collected three tackles, including a sack and team-best five quarterback pressures.
 Chased down Kyler Murray for a two-yard sack in the first quarter.
- At Seattle (9/19), started at outside linebacker and led the team with seven tackles to go along with a quarterback pressure.
- Against Indianapolis (9/26), started at outside linebacker in his 50th career game and tallied four tackles, including a half sack and a careerhigh and team-best 12 quarterback pressures. Combined with Ola Adeniyi to sack Carson Wentz for a 10-yard loss on third-and-10 late in the third quarter.
- At N.Y. Jets (10/3), started at outside linebacker and led the team with seven tackles, including a sack, a team-best five quarterback pressures and two more tackles for loss. Stuffed Michael Carter for a four-yard loss on a short pass in the first quarter. Shot through the line and stonewalled Carter for a two-yard loss on a rush off right guard in the second quarter. Halted a Jets' drive by sacking Zach Wilson for an eight-yard loss on third-and-six late in the second quarter.
- At Jacksonville (10/10), started at outside linebacker and compiled seven tackles, including a team-high two sacks with three quarterback pressures.
 Stuffed James Robinson for no gain on a third-and-goal rush from the oneyard line in the second quarter. Dropped Trevor Lawrence for a four-yard sack just before halftime. Ended a Jaguars' drive by sacking Lawrence for a 13-yard loss on third-and-one in the third quarter.
- Against Buffalo (10/18), tied career-highs with eight tackles and two sacks, to go along with another stop for loss and two quarterback pressures. Became Tennessee's first player since Kyle Vanden Bosch in 2005 with two or more sacks in consecutive games. Halted a Bills' drive by sacking Josh Allen for an eight-yard loss on third-and-10 in the first quarter. Dropped Allen for a three-yard sack in the second stanza. Teamed with Naquan Jones to stuff Josh Allen for no gain on a rush up the middle in the third quarter.
- Against Kansas City (10/24), started at outside linebacker and collected a sack for the fourth straight contest. Registered three quarterback pressures. Dropped Patrick Mahomes for an eight-yard sack in the fourth quarter. With 7.5 sacks, he tied William Fuller (1991) and Kyle Vanden Bosch (2005) for most sacks by a Titans player through a season's first seven games since individual sacks became an official statistic in 1982.
- At Indianapolis (10/31), started at outside linebacker and posted five tackles, including a sack in his fifth consecutive contest. Added four quarterback pressures and a forced fumble. Ended a Colts' drive by sacking Carson Wentz for a seven-yard loss on third-and-six in the second quarter. His 8.5 sacks in 2021 are the most by a Titans/Oiler player In the first eight games of a season since individual sacks became an official statistic in 1982. Tracked down a scrambling Carson Wentz and forced a fumble that was recovered by the Colts late in the second quarter.
- At L.A. Rams (11/7), tallied five tackles, including a half sack and four quarterback pressures. Teamed with Denico Autry to sack Matthew Stafford for a six-yard loss on third-and-six late in the third quarter.
- Against New Orleans (11/14), collected five tackles, including a sack and a quarterback pressure. Sacked Trevor Siemian for a three-yard loss late in the second quarter. Registered his eighth consecutive game with at least a half sack, which extended the longest such streak of his career, joining Jevon Kearse (12 consecutive games from 1999 to 2000) as the franchise's only players to accomplish the feat since individual sacks became an official statistic in 1982.
- Against Jacksonville (12/12), posted three tackles, including a sack and two quarterback pressures in the shutout victory. Halted the Jaguars' opening drive by dropping Trevor Lawrence for an eight-yard sack on third-and-11 in the first quarter. With 11 sacks in 2021, became the first Titans

player with 11 sacks in a season since Jason Babin had 12.5 sacks in his 2010 Pro Bowl campaign.

- Against Miami (1/2), notched three tackles, a sack and tied for the team lead with two quarterback pressures. Combined with Zach Cunningham to stuff Phillip Lindsay for no gain on a rush up the middle in the first stanza. Forced a long field goal attempt that was no good by dropping Tua Tagovailoa for an eight-yard sack in the third quarter.
- Against Cincinnati (1/22), started at outside linebacker and posted six tackles, including 1.5 sacks and a team-high-tying five quarterback pressures. With 4.5 career postseason sacks in five games, he became the organization's first player with at least four career postseason sacks since individual sacks became an official statistic in 1982. Sacked Joe Burrow for an eight-yard loss in the first quarter. Teamed with Kyle Peko to sack Burrow for a seven-yard loss in the fourth quarter.

2020 (16/16, 1/1): Started all 16 games at outside linebacker and led the team with 5.5 sacks, 32 quarterback pressures and 10 tackles for loss. Notched 69 tackles, an interception and five passes defensed. Started the postseason contest at outside linebacker and led the team with 10 tackles, including a team-high two sacks and four quarterback pressures. Led or tied for the team lead in sacks six times in 2020 (vs. BUF, vs. CHI, at BAL, at IND, at HOU, vs. BAL). Led or tied for the team lead in quarterback pressures 11 times in 2020 (at DEN, vs. JAX, vs. BUF, vs. CHI, at BAL, at IND, vs. CLE, at JAX, vs. DET, at HOU, vs. BAL). Led the team in tackles once in 2020 (vs. BAL). Tied for the team lead in passes defensed twice in 2020 (vs. JAX, at CIN).

- At Denver (9/14), started at outside linebacker and collected four tackles, including a stop for loss and a team-best three quarterback pressures.
 Stopped Jerry Jeudy for a two-yard loss on a short pass in the fourth quarter.
- Against Jacksonville (9/20), started at outside linebacker and posted five tackles, an interception, three quarterback pressures and two passes defensed. Came off the edge and deflected a pass intended for Collin Johnson in the second quarter. Sealed the victory by intercepting a Gardner Minshew II pass that was deflected by Jeffrey Simmons with 47 seconds remaining in the game.
- Against Buffalo (10/13), started at outside linebacker and tallied three tackles, including a sack. Dipped through the middle and dropped Josh Allen for a 10-yard sack in the second guarter.
- Against Houston (10/18), started at outside linebacker and produced six tackles, including a half sack, a stop for loss and two quarterback pressures. Combined with DaQuan Jones to drop Deshaun Watson for a three-yard sack early in the first quarter. Shot through the line and dropped Duke Johnson for a two-yard loss on a rush up the middle early in the second quarter.
- Against Chicago (11/8), started at outside linebacker and tallied four tackles, including a sack, a team-best four quarterback pressures and a pass defensed. Sacked Nick Foles for a nine-yard loss in the third quarter. Drew an intentional grounding call with a pass rush on Foles in the third quarter. Broke up a third-and-four pass intended for Darnell Mooney in the final quarter.
- Against Indianapolis (11/12), started at outside linebacker and collected five tackles, including a stop for loss. Stuffed Jonathan Taylor for no gain on a rush up the middle in the first stanza. Dropped Jordan Wilkins for a two-yard loss on a rush off right tackle in the fourth quarter.
- At Baltimore (11/22), started at outside linebacker and totaled seven tackles, including a sack and a quarterback pressure. Combined with Rashaan Evans to stuff Lamar Jackson for no gain on a rush early in the fourth quarter. Dropped Jackson for a nine-yard sack on the second play from scrimmage in overtime to help force a three-and-out, which preceded the Titans' game-winning drive.
- At Indianapolis (11/29), started at outside linebacker and recorded a sack and two quarterback pressures. Dropped Jacoby Brissett for a nine-yard sack late in the fourth quarter.
- At Green Bay (12/27), started at outside linebacker and tied a career-high with eight tackles, including a stop for loss. Stuffed Aaron Jones for a oneyard loss on a rush off right end in the third quarter.
- At Houston (1/3), started at outside linebacker and notched four tackles, including a sack and a team-best five quarterback pressures in the Titans' division-clinching victory. Forced the Texans to settle for a field goal by dropping Deshaun Watson for a seven-yard sack on third-and-10 in the second quarter.
- Against Baltimore (1/10), started at outside linebacker and led the team with 10 tackles, including a team-high two sacks and four quarterback pressures. His two sacks tied the franchise postseason record, as he

became the fourth player in team annals to achieve the feat. Teamed with David Long Jr. to stop J.K. Dobbins for no gain on a rush off left tackle early in the second quarter. Sacked Lamar Jackson during the Ravens final drive of the first half. Dropped Jackson for a two-yard loss on a third-and-three rush up the middle in the third quarter. Sacked Jackson for no gain in the final stanza.

2019 (16/16, 3/3): Started all 16 games at outside linebacker and led the team with a career-high nine sacks. Ranked second on the squad with a career-best 28 quarterback pressures. Also notched a career-high 81 tackles, four stops for loss, an interception, a forced fumble and two fumble recoveries. Started all three postseason contests and recorded eight tackles, a sack, a team-best eight quarterback pressures, a stop for loss and a pass defensed. Led or tied for the team lead in sacks eight times in 2019 (vs. IND, at ATL, vs. BUF, vs. TB, at CAR, vs. KC, vs. JAX, at IND). Led or tied for the team lead in quarterback pressures nine times in 2019 (vs. LAC, at CAR, vs. KC, vs. JAX, at IND, vs. HOU, at NE, at BAL, at KC).

- Against Indianapolis (9/15), started at outside linebacker and tallied six tackles, including a sack, a tackle for loss and a fumble recovery. Recovered a Jacoby Brissett fumble midway through the third quarter. Dropped Marlon Mack for no gain on a rush off left end in the final quarter. Ended a Colts' drive by sacking Brissett on third-and-five in the fourth quarter. Stonewalled Mack for a three-yard loss on a rush off left guard in the fourth stanza.
- At Atlanta (9/29), started at outside linebacker and registered five tackles, including a team-best and career-high two sacks. Sacked Matt Ryan for a six-yard loss in the third quarter. Ended a Falcons' drive by dropping Ryan for a nine-yard sack on fourth-and-one in the third stanza.
- Against Buffalo (10/6), started at outside linebacker and notched seven tackles, including a sack, a stop for loss and a quarterback pressure. Ended a Bills' drive by coming off the edge and sacking Josh Allen for a sixyard loss on third-and-four early in the third quarter. Teamed with Reggie Gilbert to stuff Frank Gore for a one-yard loss on a rush off left end late in the fourth quarter.
- Against L.A. Chargers (10/20), started at outside linebacker and posted three tackles, while tying for the team lead with four quarterback pressures. Teamed with Jeffery Simmons to stonewall Melvin Gordon for a one-yard loss on a rush off right tackle in the opening quarter.
- Against Tampa Bay (10/27), started at outside linebacker and tallied five tackles, including a sack, a forced fumble and a fumble recovery. Combined with Kevin Byard to stuff Ronald Jones for a two-yard loss on a rush up the middle in the first quarter. Came off the edge and sacked Jameis Winston while forcing a fumble that he recovered at the Buccaneers' 36-yard line in the final stanza.
- At Carolina (11/3), started at outside linebacker and produced seven tackles, a sack, an interception, two quarterback pressures and a stop for loss. Collected his first career interception by picking off a Kyle Allen pass that was initially tipped by Kenny Vaccaro on third-and-nine in the opening stanza. Dropped Kyle Allen for an eight-yard sack early in the second quarter. Stonewalled Kyle Allen for a two-yard loss on a bootleg run late in the game.
- Against Kansas City (11/10), started at outside linebacker and registered three tackles, including a sack and a team-high three quarterback pressures. Registered a sack in his third consecutive game. Came off the edge and sacked Patrick Mahomes for an eight-yard loss late in the second quarter.
- Against Jacksonville (11/24), started at outside linebacker and notched eight tackles, including a sack and a team-high three quarterback pressures. Knocked the Jaguars out of field goal range by dropping Nick Foles for an eight-yard sack on third-and-15 in the opening stanza. Recorded his fourth consecutive game with at least one sack.
- At Indianapolis (12/1), started at outside linebacker and posted seven tackles, a sack and a team-best four quarterback pressures. Combined with Austin Johnson to stuff Jonathan Williams for a two-yard loss on a rush off right end late in the first quarter. Dropped Jacoby Brissett for a two-yard sack early in the third quarter. Extended his streak of consecutive games with a sack to five. Stonewalled Jordan Wilkins for no gain on a rush off left end late in the third quarter.
- At Oakland (12/8), started at outside linebacker and amassed five tackles and two quarterback pressures. Dropped Jalen Richard for no gain on a rush off left tackle in the second stanza.
- At Houston (12/29), started at outside linebacker and recorded three tackles and two quarterback pressures. Teamed with Kenny Vaccaro to stuff Taiwan Jones for no gain on a rush off right end in the third quarter.
- At New England (1/4), started at outside linebacker in his postseason

debut and posted a tackle, a pass defensed and a team-high three quarterback pressures. Halted a Patriots' drive by stuffing Elandon Roberts for no gain on a third-and-one rush in the second stanza. Broke up a pass intended for Mohamed Sanu Jr. late in the third quarter.

 At Baltimore (1/11), started at outside linebacker and recorded five tackles, including a sack, a stop for loss and three quarterback pressures.
 Ended a Ravens' drive by stuffing Lamar Jackson for no gain on a fourthand-one quarterback sneak in the third quarter. Sacked Lamar Jackson for a one-yard loss on a scramble play late in the fourth quarter.

2018 (15/3): Played in 15 games (inactive at Miami 9/9) with three starts at outside linebacker as a rookie. Tied for third on the team with 4.5 sacks and tied for second on the squad with 18 quarterback pressures. Collected 46 tackles, two stops for loss, two passes defensed and a forced fumble. Notched four special teams tackles on coverage units. Was inactive for the regular season opener. Led or tied for the team lead in sacks four times in 2018 (vs. PHI, at DAL, vs. WAS, vs. IND). Led or tied for the team lead in quarterback pressures three times in 2018 (at IND, at NYG, vs. IND). Tied for the team lead in special teams tackles once in 2018 (at BUF). Saw action in his first career NFL game against Houston (9/16/18). Registered his first career sack against Philadelphia (9/30/18). Made his first career start at N.Y. Giants (12/16/18).

- Against Houston (9/16), made his NFL debut as a reserve at outside linebacker and tallied a tackle and two quarterback pressures.
- At Jacksonville (9/23), played as a reserve at outside linebacker and posted three tackles and a quarterback pressure. Halted a Jaguars' drive by stonewalling T.J. Yeldon for no gain on a short pass on third-and-10 late in the second quarter.
- Against Philadelphia (9/30), played as a reserve at outside linebacker and notched four tackles, including a sack, a stop for loss, a forced fumble and a quarterback pressure. Dropped Jay Ajayi for a two-yard loss on a short pass in the first quarter. Came off the edge and strip-sacked Carson Wentz and the fumble was recovered by Derrick Morgan at the Eagles' 35-yard line early in the fourth quarter.
- At Dallas (11/5), played as a reserve at outside linebacker and posted four tackles, including a sack, a stop for loss and a quarterback pressure.
 Stuffed Ezekiel Elliott for a two-yard loss on a rush off left tackle in the first stanza. Halted a Cowboys' drive by dropping Dak Prescott for an eightyard sack in the fourth quarter.
- At Houston (11/26), saw action as a reserve at outside linebacker and recorded a career-best six tackles, including a half sack. Teamed with Bennie Logan to drop Alfred Blue for a two-yard loss on a rush off right tackle late in the third quarter. Ended a Texans' drive by combining with Brian Orakpo to sack Deshaun Watson for an eight-yard loss on third-andthree late in the third quarter.
- Against N.Y. Jets (12/2), played as a reserve at outside linebacker and tied a career-high with six tackles.
- At N.Y. Giants (12/16), made his first career NFL start at outside linebacker and posted two tackles and a team-best nine quarterback pressures in the Titans' first shutout win since 2000. Stuffed Saquon Barkley for no gain on a rush up the middle in the second quarter.
- Against Washington (12/22), started at outside linebacker and totaled five tackles, including a sack. Came off the edge and dropped Josh Johnson for a 10-yard sack on third-and-nine in the fourth quarter.
- Against Indianapolis (12/30), started at outside linebacker and registered four tackles, including a sack and a quarterback pressure. Halted a Colts' drive by coming off the edge and dropping Andrew Luck for a seven-yard sack on third-and-three early in the fourth quarter.

COLLEGE:

- In 46 career games playing defensive end for Boston College, he totaled 160 tackles, 26 sacks, 47.5 tackles for loss, seven passes defensed, 10 forced fumbles, one fumble recovery and one interception. His sack total and tackles for loss total ranked second in Eagles history.
- · As a senior (2017), played and started eight games before a season-

ending ankle injury ended his year. Finished second on the team with five sacks and totaled 38 tackles, 8.5 tackles for loss and two passes defensed. Named third-team All-ACC and SBNation honorable mention All-American.

- As a junior (2016), played in all 13 games and recorded 12 starts. Set the school's single-season record with 16.5 sacks, which led the nation. Recorded seven forced fumbles, which also led the country, while his 22 tackles for loss ranked fifth nationally and ranked second all-time for the Eagles. His numerous honors included Walter Camp second-team All-America, AP second-team All-America, Phil Steele fourth-team All-America, second-team All-ACC (Atlantic Coast Sports Media Association and head coaches), AP and Phil Steele first-team All-ACC, the Division I Gold Helmet of the Year and the George "Bulger" Lowe awards.
- As a sophomore (2015), appeared in all 12 games with 11 starts, including the final nine games of the season. Recorded 60 tackles, 15.5 tackles for a loss, 4.5 sacks, three forced fumbles and one fumble recovery. Earned honorable mention All-ACC honors from the league's coaches. He was a member of a defense that was ranked first nationally in total defense (254.3 yards per game). In the ACC, tied for fourth in forced fumbles and tied for eighth in tackles for loss.
- As a freshman (2014), appeared in all 13 games and recorded 11 tackles and 1.5 tackles for a loss.
- Graduated from Boston College with a degree in communications in December 2017.

- He and his wife, Danielle, have two sons, Greyson and Ollie.
- At Pine Forest (Fayetteville, N.C.) High School, earned Semper Fi All-America honors as a senior in 2013. Also garnered Associated Press All-State and first-team All-Conference honors in 2013. Ranked seventh among all high school players in North Carolina by Rivals.com. Named the 2013 Mid-South Defensive Player of the Year. Finished the 2013 campaign with 96 tackles (78 solo), 15 tackles for a loss and 17 sacks.
- Tallied second-team All-Conference honors in 2012.
- List of favorites: (TV show) "Suits"; (movie) "Transformers"; (musicians) 21 Savage and Drake; (song on his pregame playlist) "Dreams and Nightmares" by Meek Mill; (meal) Honeycomb cereal; (dessert) vanilla ice cream; and (throwback jersey) Dwyane Wade's Marquette jersey.
- He is the son of Doreen and Harold Landry.
- Follow Landry on Twitter and Instagram at @haroldlandry.
- Born Harold Antonio Landry III on June 5, 1996 in Spring Lake, N.C.

HAROLD LANDRY III'S GAME-BY-GAME 2018 Tennessee Titans 2020 Tennessee Titans Opp W/L P/S Tot Solo Asst Sk - Yds QBP TFL Int - Yds - TD PD FF FR - Yds SpT W/L P/S Tot Solo Asst Sk - Yds QBP TFL Int - Yds -TD PD FF FR - Yds SpT Date Date Орр @ Mia Sept 9 L IΑ Sept 14 @ Den W S 4 4 0 0.0 0.0 3 0 0 0 0 0 0 0 0 W Sept 16 Hou D 0 1 0.0 0.0 2 0 0 0 0 0 0 0 0 Sept 20 Jax W 5 2 3 0.0 0.0 3 Λ 0 0 2 0 0 0 0 Sept 23 @ Jax W 3 2 0.0 0.0 0 0 0 0 0 0 0 0 0 @ Min W 0.0 0.0 0 0 0 Sept 27 0 Sept 30 Phi W 4 3 1 1.0 5.0 0 0 0 0 0 0 0 Oct 13 Buf 0 1.0 10.0 @ Buf Oct 7 0.0 0.0 0 W 0 Oct 18 Hou S 6 0.5 1.5 0 0 0 0 0 0 0 р 5 1 Oct 14 Bal 0 0 0 0.0 0.0 Oct 25 Pit 1 S 3 Λ 0.0 0.0 Λ Λ Λ Λ @ LAC 0 Oct 21 L 2 2 0.0 0 0 0 0 0 0 0 р 0.0 0 0 Nov 1 @ Cin 1 S 5 3 2 0.0 0.0 0 0 0 0 0 0 0 0 0 Nov 5 @ Dal W р 2 2 1.0 8.0 Λ Λ Λ Λ Λ Λ Λ Λ Nov 8 Chi W S 4 3 1.0 9.0 0 0 0 Nov 11 NE W 2 1 0.0 0.0 1 Λ 0 0 Λ 0 0 0 0 0 Nov 12 Ind 0.0 0.0 Nov 18 @ Ind 3 0.0 0.0 0 0 0 @ Bal W S 4 0 Nov 22 3 1.0 9.0 1 0 0 0 0 0 р 0 Nov 26 @ Hou 2 0.5 0 0 4.0 р Nov 29 @ Ind W S 0 1.0 9.0 2 0 0 0 NYJ W 3 6 3 0.0 0.0 0 0 0 0 0 0 0 0 Dec 2 0 0 р Dec 6 Cle 1 S 3 2 1 0.0 0.0 Λ Λ 0 0 0 Λ 0 0 0 Dec 6 .lax W р 0 0 0 0 0 0.0 0 0 0 0 0 1 0 0 0 Dec 13 @ Jax W S 2 2 0 0.0 0.0 3 0 0 0 0 0 0 0 Dec 16 @ NYG W S 2 1 1 0.0 0.0 9 Λ Λ 0 Λ Λ 0 0 0 Λ Dec 20 Det W S 4 3 0.0 0.0 3 0 0 0 0 Dec 22 Was W S 5 3 2 1.0 10.0 0 0 0 0 0 0 0 0 0 0 Dec 27 @ GB L S 8 3 5 0.0 0.0 0 1 0 0 0 0 0 0 0 0 Dec 30 Ind S 1.0 7.0 0 0 0 0 0 0 0 @ Hou W Jan 3 S 3 1 1.0 7.0 5 0 0 0 0 0 0 0 0 9-7 15/3 46 26 20 4.5 34.0 2 Totals Totals 11-5 16/16 69 46 23 5.5 45.5 32 10 1 0 0 5 0 0 Playoffs 2019 Tennessee Titans Jan 10 Bal S 10 8 2 2.0 0.0 4 1 0 0 0 0 0 0 0 Date W/L P/S Tot Solo Asst Sk - Yds QBP TFL Int - Yds -TD PD FF FR - Yds SpT Opp Totals 0-1 1/1 10 8 2 2.0 0.0 4 1 0 0 0 0 0 0 Sept 8 @ Cle W 5 3 2 0.0 0.0 0 0 0 0 Sept 15 Ind S 6 1.0 0.0 0 0 0 0 2021 Tennessee Titans Sept 19 @ Jax 2 0.0 0 0 0 0 0 S 0.0 0 1 0 0 W/L P/S Tot Solo Asst Sk - Yds QBP TFL Int - Yds - TD PD FF FR - Yds SpT Date Opp W Sept 29 @ Atl 5 2 20 0 0 0 S 3 15.0 0 0 0 0 0 0 0 Sept 12 Ari L S 3 3 0 1.0 2.0 5 0 0 0 0 0 0 0 1 Oct 6 Buf L S 6 1 1.0 6.0 n Λ Λ Λ ٥ Λ Λ 0 Sept 19 @ Sea W S 4 3 0.0 Oct 13 @ Den S 1 0.0 0.0 Λ 0 0 0 0 0 0 S 12 0 0 Sept 26 Ind 3 0.5 5.0 0 Oct 20 LAC W S 0.0 0.0 0 @ NY.I I 0 Oct 3 S 7 5 2 1.0 8.0 5 3 0 0 0 0 0 0 0 W S 0 0 Oct 27 TB 1 1.0 6.0 0 0 W Oct 10 @ Jax S 6 1 20 17.0 3 0 0 0 0 0 0 0 @ Car 6 Nov 3 S 1 10 8.0 2 0 0 1 0 0 0 0 - 1 1 1 Oct 18 Buf W S 8 5 3 2.0 11.0 2 1 Λ 0 Λ Λ Λ 0 0 0 Nov 10 KC W S 3 2 1 1.0 8.0 3 Λ Λ Λ Λ Λ 0 Λ Λ Λ Oct 24 KC W S 0 1.0 8.0 3 0 0 0 Nov 24 Jax W S 8 6 2 1.0 8.0 3 Λ Λ Λ Λ 0 0 Λ 0 0 W Oct 31 @ Ind 1.0 7.0 Dec 1 @ Ind W S 3 4 1.0 2.0 4 0 0 0 0 0 @ LAR W 2 0.5 0 0 Nov 7 S 5 3 3.0 4 0 0 0 0 0 0 0 @ Oak W S 1 0.0 0.0 2 0 Dec 8 Nov 14 NO W S 5 4 1 10 3.0 0 0 0 0 0 0 0.0 3 0 Dec 15 Hou L S 4 3 1 0.0 0 0 0 0 0 0 0 0 Nov 21 Hou - 1 S 5 5 0 00 0.0 2 0 0 0 0 0 0 0 0 2 0 Dec 22 NO 1 S 1 1 0.0 0.0 1 Λ Λ 0 0 0 Ω 0 Λ Nov 28 @ NE 1 S 3 2 1 0.0 0.0 0 0 Λ 0 Λ 0 Λ 0 Dec 29 @ Hou W S 0.0 0.0 0 0 0 0 0 0 Dec 12 Jax W 1.0 8.0 Totals 9-7 16/16 81 56 25 9.0 53.0 28 4 0 0 @ Pit 1 S 2 0 0.0 0.0 0 0 0 0 0 0 0 Dec 19 0 Playoffs Dec 23 SF S 3 2 0.0 0.0 0 0 0 0 0 0 0 0 0 Jan 4 @ NE W S 1 1 0 0.0 0.0 3 0 0 0 0 1 0 0 0 W S Mia 0 0 0 Jan 2 3 1 2 10 8.0 2 1 0 0 0 0 0 @ Bal W S 5 4 1 10 1.0 0 0 0 0 0 Λ Jan 11 3 1 Λ Λ Jan 9 @ Hou W S 1 3 0.0 0.0 2 0 0 0 0 0 0 0 0 Jan 19 0.0 0.0 0 0 0 0 0 0 0 0 Totals 12-5 17/17 75 52 23 12.0 80.0 49 14 0 0 0 0 0 Totals 2-1 3/3 8 6 2 1.0 1.0 0 0 0 0 0 Playoffs 0 0 0 0 0 0 0 Jan 22 Cin 6 3 3 1.5 11.5 0-1 1/1 6 3 3 1.5 11.5 5 1 0 0 0 0 0 0 Totals

				H	ARO	LD L	.AN	DRY	III'S	NFL	. ST	ATIS	TIC	S					
REGU	LAR SEASON	l		TAC	KLES						INT	ERCE	PTIOI	NS		FUN	/IBLE	S	
Year	Team	GP	GS	Tot	Solo	Asst	Sk	Yds	QBP	TFL	No	Yds	Lg	TD	PD	FF	FR	Yds	SpT
2018	Tennessee	15	3	46	26	20	4.5	34.0	18	2	0	0	Ō	0	2	1	0	0	4
2019	Tennessee	16	16	81	56	25	9.0	53.0	28	4	1	0	0	0	1	1	2	0	0
2020	Tennessee	16	16	69	46	23	5.5	45.5	32	10	1	0	0	0	5	0	0	0	0
2021	Tennessee	17	17	75	52	23	12.0	80.0	49	14	0	0	0	0	0	1	0	0	0
NFL T	otals	64	52	271	180	91	31.0	212.5	127	30	2	0	0	0	8	3	2	0	4
																		_	

PLAY	OFFS			TAC	KLES						INT	ERCE	PTIO	NS		FUN	/IBLE	S	
Year	Team	GP	GS	Tot	Solo	Asst	Sk	Yds	QBP	TFL	No	Yds	Lg	TD	PD	FF	FR	Yds	SpT
2019	Tennessee	3	3	8	6	2	1.0	1.0	8	1	0	0	0	0	1	0	0	0	0
2020	Tennessee	1	1	10	8	2	2.0	0.0	4	1	0	0	0	0	0	0	0	0	0
2021	Tennessee	1	1	6	3	3	1.5	11.5	5	1	0	0	0	0	0	0	0	0	0
NFL T	otals	5	5	24	17	7	4.5	12.5	17	3	0	0	0	0	1	0	0	0	0

Single-Game Highs

Tackles - 8 (Three times, last vs. Buffalo 10/18/21)

Sacks - 2 (Three times, last vs. Buffalo 10/18/21)

Quarterback Pressures - 12 vs. Indianapolis (9/26/21)

Interceptions - 1 (Twice, last vs. Jacksonville 9/20/20)

Forced Fumbles - 1 (Three times, last at Indianapolis 10/31/21)

Fumble Recovery - 1 (Twice, last vs. Tampa Bay 10/27/19)

Passes Defensed - 2 vs. Jacksonville (9/20/20)


Playoff Single-Game Highs

Tackles - 10 vs. Baltimore (1/10/21)

Sacks - 2 vs. Baltimore (1/10/21)

Quarterback Pressures - 5 vs. Cincinnati (1/22/22)

Passes Defensed - 1 at New England (1/4/20)



57 JUSTIN LAWLER

OUTSIDE LINEBACKER • 6'4" • 265 LBS • COLLEGE: SOUTHERN METHODIST ACQUIRED: FREE AGENT - 2022

NFL EXPERIENCE (NFL/TITANS): 4/1 • HOMETOWN: POTTSBORO, TEXAS

GAMES PLAYED/GAMES STARTED: 19/0 (PLAYOFFS: 3/0)



PRO: The Titans signed free agent Justin Lawler during the 2022 offseason to add depth to the outside linebacking corps and special teams units. The 6-foot-4-inch, 265-pounder has appeared in 19 games over four seasons with the Los Angeles Rams (2018-21), and totaled five tackles, one tackle for loss and two special teams stops. The Pottsboro, Texas, native originally entered the NFL as a seventh-round selection (244th overall) by the Rams in the 2018 NFL Draft. Lawler appeared in 49 games over four seasons at Southern Methodist (2014-17), and finished his career tied for second in program history with 20.5 sacks.

CAREER HIGHLIGHTS:

 As a rookie in 2018, Lawler appeared in all 16 games and tallied four tackles, one tackle for loss, and two special teams stops. Also saw action in all three of the Rams' postseason contests including Super Bowl LIII.

CAREER TRANSACTIONS:

- The Pottsboro, Texas, native was selected by the Los Angeles Rams in the seventh round (244th overall) of the 2018 NFL Draft.
- Waived by the Rams on Aug. 31, 2021 and signed to the team's practice squad a day later.
- Waived by the Rams on Feb. 21, 2022.
- Signed by the Titans as a free agent on Feb. 23, 2022.

SEASON RECAPS:

2021 (3/0, 0/0 - Los Angeles Rams): Spent the entire season on the Rams' practice squad and was elevated for three games. Saw action in three games as a reserve at outside linebacker and on special teams. Recorded one tackle.

 Against Chicago (9/12), saw action as a reserve in his first contest since 2018.

2020 (0/0, 0/0 - Los Angeles Rams): Spent the entire season on injured reserve.

2019 (0/0 - Los Angeles Rams): Spent the entire season on injured reserve.

2018 (16/0, 3/0 - Los Angeles Rams): Played in all 16 games as a rookie and posted four tackles, one tackle for loss, and two special teams stops. Made his postseason debut and appeared in all three of the club's playoff games, including Super Bowl LIII.

- At Oakland (9/10), made his NFL debut and notched one tackle for loss.
- Against New England in Super Bowl LII (2/3/19), saw action on defense and contributed on special teams.

COLLEGE:

- Played in 49 games with 37 starts over four seasons at Southern Methodist (2014-17) and finished his career with 226 tackles, 39.5 tackles for loss, 20.5 sacks, three passes defensed, three forced fumbles, one fumble recovery and six blocked kicks. Tied for second on SMU's all-time list with 20.5 career sacks.
- As a senior (2017), started all 13 games and tied for the national lead with three blocked kicks. Ranked second on the squad with 74 tackles. Also tallied 15.5 tackles for loss and 9.5 sacks, finishing 13th among all active FBS players in sacks.
- As a junior (2016), started all 12 games and ranked second on the team with 65 tackles. Also tallied 15 tackles for loss, six sacks, one fumble recovery and two blocked kicks. Named first team All-American Athletic Conference.

- As a sophomore (2015), started all 12 games and led the team with 64 tackles and nine tackles for loss. Also notched five sacks, one pass defensed, one forced fumble and one blocked kick.
- As a redshirt freshman (2014), saw action in all 12 games and recorded 23 tackles. Appeared in goal line packages and caught one two-point conversion at Tulsa and one three-yard touchdown against South Florida.
- Redshirted in 2013.

- Attended Pottsboro (Pottsboro, Texas) High School where he recorded 124 tackles, 28 tackles for loss, 13 sacks, one forced fumble, one fumble recovery and two blocked punts on defense, and added 44 catches for 719 yards and 11 touchdowns on offense as a senior.
- Was a two-time district MVP, first-team 2A All-State, and named the All-State Defensive MVP by the Associated Press.
- Also lettered in basketball, baseball, powerlifting, and track.
- Married to Denver, and the couple has two daughters, Blakely, and Katy.
- Follow Lawler on Twitter and Instagram @lawlerjustin99.
- Born Justin Lawler on Dec. 23, 1994 in Pottsboro, Texas.

					JUST	IN L	AW	LER	'S N	FL S	TAT	STIC	CS						
REGU	LAR SEASON			TAC	KLES						INT	ERCE	PTIO	NS		FUN	IBLE:	S	
Year	Team	GP	GS	Tot	Solo	Asst	Sk	Yds	QBP	TFL	No	Yds	Lg	TD	PD	FF	FR	Yds	SpT
2018	L.A. Rams	16	0	4	3	1	0.0	0.0	0	1	0	0	0	0	0	0	0	0	2
2019	L.A. Rams						Ir	njured	Reserv	/e									
2020	L.A. Rams						Ir	njured	Reserv	/e									
2021	L.A. Rams	3	0	1	0	1	0.0	0.0	0	0	0	0	0	0	0	0	0	0	0
NFL T	otals	19	0	5	3	2	0.0	0.0	0	1	0	0	0	0	0	0	0	0	2
										'						•			
PLAY	OEE8			TAC	KLES						INT	ERCE	PTIO	NS		FUIM	IBLE:	2	
	0113			IAC	ILLO						1141					1 011		•	
Year	Team	GP	GS		Solo		Sk	Yds	QBP	TFL	No		Lg	TD	PD	FF	FR	_	SpT
<u>Year</u> 2018		GP 3	GS				Sk	Yds 0.0	QBP 0	TFL 0					PD 0			_	SpT 0
	Team L.A. Rams			Tot	Solo	Asst					No	Yds	Lg	TD		FF	FR	Yds	_

										JL	JS	Щ	N	L	41	W	4	R'	G GA	MI:	- B	Y -(GA	M	Ε												
2018 Los	Angele:																		Playoffs																		
Date	Орр		P/S	Tot S	olo /	Asst	Sk	- Yds	QBP	TFL	Int -	Yds -	TD	PD	FF	FR - '	Yds :	SpT	Jan 12	Dal	W	р	0	0	0	0.0	0.0	0	0	0	0	0	0	0	0	0	0
Sept 10	@ Oak	W	p	1	1	0	0.0	0.0	0	1	0	0	0	0	0	0	0	0	Jan 20	@ No	W	р	0	0	0	0.0	0.0	0	0	0	0	0	0	0	0	0	0
Sept 16	Ari	W	р	0	0	0	0.0	0.0	0	0	0	0	0	0	0	0	0	0	Feb 3	NE	L	p	0	0	0	0.0	0.0	0	0	0	0	0	0	0	0	0	0
Sept 23	LAC	W	p	0	0	0	0.0	0.0	0	0	0	0	0	0	0	0	0	0	Totals		2-1	3/0	0	0	0	0.0	0.0	0	0	0	0	0	0	0	0	0	0
Sept 27	Min	W	p	0	0	0	0.0	0.0	0	0	0	0	0	0	0	0	0	0																			
Oct 7	@ Sea	W	p	0	0	0	0.0	0.0	0	0	0	0	0	0	0	0	0	0	2021 Lo	s Angele	s Ram	IS															
Oct 14	@ Den	W	p	1	1	0	0.0	0.0	0	0	0	0	0	0	0	0	0	0	Date	Opp	W/L	P/S	Tot S	olo A	sst	Sk	- Yds	QBP	TFL	Int -	Yds -	TD '	PD I	F F	R - Yd	s S	ρT
Oct 21	@ SF	W	р	0	0	0	0.0	0.0	0	0	0	0	0	0	0	0	0	0	Sept 12	Chi	W	р	0	0	0	0.0	0.0	0	0	0	0	0	0	0	0	0	0
Oct 28	GB	W	р	0	0	0	0.0	0.0	0	0	0	0	0	0	0	0	0	1	Sept 19	@ Ind	W	p	0	0	0	0.0	0.0	0	0	0	0	0	0	0	0	0	0
Nov 4	@ NO	L	p	0	0	0	0.0	0.0	0	0	0	0	0	0	0	0	0	0	Oct 3	Ari	L	p	1	0	1	0.0	0.0	0	0	0	0	0	0	0	0	0	0
Nov 11	Sea	W	р	0	0	0	0.0	0.0	0	0	0	0	0	0	0	0	0	0	Totals		2-1	3/0	1	0	1	0.0	0.0	0	0	0	0	0	0	0	0	0	0
Nov 19	KC	W	р	0	0	0	0.0	0.0	0	0	0	0	0	0	0	0	0	0																			
Dec 2	@ Det	W	p	0	0	0	0.0	0.0	0	0	0	0	0	0	0	0	0	0																			
Dec 9	@ Chi	L	p	0	0	0	0.0	0.0	0	0	0	0	0	0	0	0	0	0																			
Dec 16	Phi	L	р	0	0	0	0.0	0.0	0	0	0	0	0	0	0	0	0	1																			
Dec 23	@ Ari	W	p	0	0	0	0.0	0.0	0	0	0	0	0	0	0	0	0	0																			
Dec 30	SF	W	p	2	1	1	0.0	0.0	0	0	0	0	0	0	0	0	0	0																			
Totals		13-3	16/0	4	3	1	0.0	0.0	0	1	0	0	0	0	0	0	0	2																			

Veterans and Draft Picks Tennessee Titans 2022 Media Guide



COREY LEVIN

CENTER/GUARD • 6'4" • 307 LBS • COLLEGE: CHATTANOOGA ACQUIRED: FREE AGENT - 2021 • NFL EXPERIENCE (NFL/TITANS): 4/4 HOMETOWN: DACULA, GA.

GAMES PLAYED/GAMES STARTED: 28/1 (PLAYOFFS: 1/0)

PRO: The Titans originally selected Corey Levin with the 34th pick of the sixth round (217th overall) of the 2017 NFL Draft. He re-joined the Titans in 2021 after being claimed off waivers from the N.Y. Jets. The 6-foot-4inch, 307-pounder has the versatility to play along the offensive line at both guard and center. A native of Dacula, Ga., Levin has also spent time with the Denver Broncos, Chicago Bears and New England Patriots.

TITANS TIDBITS:

- · Levin is the first member of his immediate family to graduate from college.
- · A multi-sport athlete in high school, Levin also competed in baseball as a pitcher and third baseman.
- · A four-year starter at Chattanooga, Levin first began playing football at age five.

CAREER TRANSACTIONS:

- The Dacula, Ga., native was selected by the Titans in the sixth round (217th overall) of the 2017 NFL Draft.
- Waived by the Titans on Aug. 31, 2019.
- Claimed off waivers by the Denver Broncos on Sept. 1, 2019.
- · Waived by the Broncos on Sept. 14, 2019 and signed to the team's practice squad three days later.
- · Signed by the Chicago Bears to their active roster from the Broncos' practice squad on Nov. 30, 2019.
- · Released by the Bears on Sept. 9, 2020.
- · Signed by the New England Patriots to their practice squad on Sept. 9,
- Released by the Patriots from their practice squad on Sept. 11, 2020.
- Signed by the N.Y. Jets as a free agent on April 8, 2021.
- Released by the Jets on Aug. 30, 2021.
- Claimed off waivers by the Titans on Sept. 1, 2021.
- · Released by the Titans on Sept. 6, 2021 and signed to the team's practice squad two days later.
- Signed by the Titans to their active roster from the practice squad on Oct. 8. 2021.

SEASON RECAPS:

2021 (12/0, 1/0 - Tennessee): Saw action as a reserve in 12 games. Spent the first four weeks of the season on the team's practice squad. Dressed but did not play in one game. Played as a reserve in the postseason contest.

- At Jacksonville (10/10), entered the game at left guard in the third guarter after Rodger Saffold left the contest with an injury.
- Against Houston (11/21), saw limited action as a reserve on special teams and one snap as an extra tight end.
- At New England (11/28), played as a reserve at center for the final series.
- · Against Cincinnati (1/22), made his postseason debut as a reserve on special teams.

2020 (0/0 - New England): Spent two days on the Patriots' practice squad.

2019 (0/0 - Denver; 0/0 - Chicago): Was inactive for the regular season opener with the Broncos and then spent the next 10 weeks on the team's practice squad. Signed by the Bears to their active roster from the Broncos' practice squad. Was inactive for three contests and did not play in the regular season finale for the Bears.

2018 (16/1 - Tennessee): Played in all 16 games with a start at left guard. Saw action in his first career NFL game at Miami (9/9/18). Made his first . List of favorites: (TV shows) "Shameless" and "True Detective: Season

career NFL start at L.A. Chargers in London (10/21/18).

- At Miami (9/9), made his NFL debut as a reserve on special teams.
- At Jacksonville (9/23), saw action as a reserve for two snaps at left guard when Quinton Spain left the game briefly.
- Against Baltimore (10/14), entered the game as a reserve at left guard after Quinton Spain left the contest in the third guarter with an injury.
- At Los Angeles Chargers in London (10/21), made his first career NFL start at left guard and helped block for Titans' ball carriers to gain 164 yards on the ground.
- Against N.Y. Jets (12/2), entered the game at the start of the third quarter at center.
- Against Jacksonville (12/6), played limited snaps as a reserve at center.
- Against Washington (12/22), played limited snaps as an extra offensive lineman and on special teams.
- Against Indianapolis (12/30), entered the game late in the fourth quarter at left guard after Quinton Spain left the contest with an injury.

2017 (0/0, 0/0 - Tennessee): Did not play in two games and was inactive for 14 contests. Was inactive for both postseason games.

- Against Baltimore (11/5), suited up but did not play.
- Against Cincinnati (11/12), did not play.

- In four seasons at Chattanooga (2013-16), Levin appeared in 52 career games with 51 starts, 45 of which were consecutive. A three-year starter on the offensive line, Levin proved his versatility making starts at left guard and at both left and right tackle. Three of Chattanooga's top five rushing totals in school history came with Levin starting on the offensive line, and he is one of only five three-time All-Americans in school history.
- As a senior (2016), started all 13 games with 12 coming at left guard and one at right tackle. Named first-team All-American by the American Football Coaches Association and earned second-team All-American honors from the Associated Press. Also named first team All-SoCon by the league's coaches and media for the second consecutive year.
- As a junior (2015), started all 13 games with seven starts at left tackle and six at left guard. Named first-team All-American by the AFCA and secondteam All-American by the Associated Press. Earned the Jacobs Blocking Award for the second consecutive year and became the first player in Chattanooga history to win that honor twice.
- · As a sophomore (2014), started all 14 games with three starts at left tackle and 11 at left guard. Earned the Jacobs Blocking Award given to the top offensive lineman in the Southern Conference and was the first Moc to win the award since 1983. Named first-team All-SoCon by the league's coaches and media and earned third-team All-American honors by Sports Network.
- As a redshirt freshman (2013), appeared in all 12 games with 11 starts at left tackle. Named to the Southern Conference All-Freshman Team as well as the College Sports Journal FCS National All-Freshman Second Team.
- As a freshman (2012), redshirted.
- Graduated from Chattanooga in December 2016 with a degree in exercise science.

- Attended Dacula (Ga.) High School where he was named team captain and made the Gwinnett County All-Star team.
- · Son of Grant and Linda Levin.
- Has three older sisters, Jennifer, Heather and Tiffany.
- His late father, Grant, played golf at Florida International.

1"; (movie) "Varsity Blues"; (musician) Travis Scott; (athlete as a child) Ed Reed; and (food) pizza.

- Follow Levin on Twitter and Instagram at @Coreylevin62.
- Born Corey Michael Levin on Aug. 12, 1994 in Dacula, Ga.

COREY LEVIN'S NFL STATISTICS

REGU	LAR SEASON		
Year	Team	GP	GS
2017	Tennessee	0	0
2018	Tennessee	16	1
2019	DEN/CHI	0	0
2020	New England	Prac	Squad
2021	Tennessee	12	0
NFI T	otals	28	1

PLAYOFFS


Year	Team	GP	GS	
2017	Tennessee	0	0	
2021	Tennessee	1	0	
NFL T	otals	1	0	

Starts Breakdown:

2018 - LG 1

Additional Career Statistics

Tackles - 1 (2018)



77 TAYLOR LEWAN

TACKLE • 6'7" • 309 LBS • COLLEGE: MICHIGAN

ACQUIRED: 1ST ROUND - 2014 • NFL EXPERIENCE (NFL/TITANS): 9/9

HOMETOWN: CAVE CREEK, ARIZ.

GAMES PLAYED/GAMES STARTED: 103/98 (PLAYOFFS: 6/6)



Pro Bowl: 2016, 2017, 2018

PRO: With the 11th overall selection in the 2014 NFL Draft, the Titans selected former Michigan left tackle Taylor Lewan (pronounced leh-WAHN). The 6-foot-7-inch, 309-pound lineman is considered one of the top tackles in the NFL, evidenced by his Pro Bowl berths following the 2016, 2017 and 2018 campaigns. An outgoing personality off the field, he is tenacious and aggressive on it. At Michigan, he was a four-year starter, anchoring the line at left tackle for 48 career starts. Lewan became the first offensive tackle selected by the Titans/Oilers in the first round since tackle Brad Hopkins (13th overall) in 1993.

CAREER HIGHLIGHTS:

- From 2014 through 2021, Lewan totaled 98 career starts, which ranked ninth for the organization during its "Titans era" (since 1999). Among Titans offensive linemen, only Michael Roos (148), Benji Olson (139), David Stewart (116) and Brad Hopkins (101) had more starts than Lewan from 1999 through 2021.
- In 2021, Lewan returned from a season-ending injury in 2020 to start in 13 games. He helped the Titans finish fifth in the NFL in rushing (141.4 rushing yards per game), marking the fifth time during his career in Tennessee that the offense ranked in the top five in rushing.
- In 2019, Lewan helped open holes for Derrick Henry to lead the NFL with 1,540 rushing yards.
- In 2018, Lewan was selected to his third consecutive Pro Bowl after starting 15 games at left tackle.
- In 2017, Lewan was named to his second Pro Bowl after starting every game at left tackle for the second consecutive season. He became the team's first offensive lineman to make multiple Pro Bowls since center Kevin Mawae from 2008–2009.
- In 2016, Lewan was named to his first career Pro Bowl after starting all 16 games at left tackle and blocking for the NFL's third-ranked rushing attack which averaged 136.7 rush yards per game.
- Lewan was named the Big Ten Conference Offensive Lineman of the Year in 2012 and 2013.
- At the conclusion of the 2011 season, during which Lewan helped pave the way for a pair of 1,000-yard rushers (Denard Robinson and Fitzgerald Toussaint), the Wolverines scored an overtime victory over Virginia Tech in the Sugar Bowl.

TITANS TIDBITS:

- Lewan is the co-founder of the popular podcast Bussin' With The Boys with former teammate Will Compton. The two friends host guests on an old Monte Carlo Budweiser bus and discuss a wide range of football and non-football-related topics.
- Lewan owns a taxidermied beaver named Steve. The fedoradonning stuffed rodent, who was a gift from Lewan's wife, Taylin, makes appearances around the Titans locker room, often appearing at the locker of an unsuspecting rookie.
- Lewan chose to wear jersey number 77 at Michigan and then at the prolevel because of the legacy of Wolverine tackles who have donned the number, including Jake Long and Jon Jansen.
- Lewan has a mustache tattooed on his right index finger and a stick figure tattooed on the outside edge of his right hand that he calls his "right-hand man."
- One of Lewan's close friends is former Carolina Panthers defensive end Craig Roh. The two played together as high school seniors and then went to Michigan at the same time.
- At the 2014 NFL Scouting Combine, Lewan ran the 40-yard dash in 4.87

seconds, beating all other offensive linemen in his class and clocking the fourth-fastest time among offensive linemen from 2010-14. He also ranked among the top offensive linemen at the 2014 combine in the broad jump (first at nine feet, nine inches), vertical jump (tied for third at 30.5 inches) and three-cone drill (fourth at 7.39 seconds).

Lewan and his college roommates once owned a pig named Dr. Hamlet

III

CAREER TRANSACTIONS:

 A native of Cave Creek, Ariz., Lewan was selected by the Titans in the first round (11th overall) of the 2014 NFL Draft.

SEASON RECAPS:

2021 (13/13, 1/1): Started 13 games at left tackle and blocked for the NFL's fifth-ranked rushing attack. Was inactive for three contests and did not play in another game. Started the postseason contest at left tackle.

- Against Indianapolis (9/26), started at left tackle and blocked for Titans' rushers to gain 180 yards on the ground.
- At Jacksonville (10/10), started at left tackle and helped block for Derrick Henry to amass 130 yards on the ground with three rushing touchdowns.
- Against Buffalo (10/18), started at left tackle and was a part of an offensive front that did not allow a sack on 29 pass attempts. Helped open holes for Derrick Henry to amass 143 rushing yards and three scores on 23 carries. Left the game late in the second quarter with an injury.
- At New England (11/28), started at left tackle and opened holes for Titans ball carriers to amass 270 yards on the ground, including two 100-yard rushers.
- Against Jacksonville (12/12), started at left tackle in his 100th career regular season game.
- At Pittsburgh (12/19), started at left tackle and helped block for Titans' ball carriers to amass 201 rushing yards.
- Against Miami (1/2), started at left tackle and helped open holes for Titans' ball carriers to gain 198 yards on the ground with two rushing scores.
- At Houston (1/9), started at left tackle and helped block for an offense that registered 405 total yards while only allowing one sack on 32 pass attempts.
- Against Cincinnati (1/22), started at left tackle and helped open holes for Titans' rushers to amass 140 yards on the ground on 27 carries.

2020 (5/5, 0/0): Started the first five games of the season at left tackle. Placed on injured reserve on Oct. 19 and missed the final 11 regular season games and the postseason contest.

- At Denver (9/14), started at left tackle and was a part of an offensive front that allowed the Titans to amass 377 total yards. Member of a line that allowed just one sack on 43 pass attempts.
- Against Jacksonville (9/20), started at left tackle and helped the offense post 354 total yards.
- Against Buffalo (10/13), started at left tackle and was a part of an offensive line that blocked for Titans' rushers to gain 139 yards on the ground while not allowing a sack on 28 pass attempts.
- Against Houston (10/18), started at left tackle but left the game in the third quarter with an injury. Helped the offense become the first unit in NFL history to have a passer reach 350 yards (364 by Ryan Tannehill) and a rusher reach 200 yards (212 by Derrick Henry) in a game.

2019 (12/12, 3/3): Started 12 games at left tackle and helped Derrick Henry lead the NFL with 1,540 rushing yards. Was suspended by the NFL for the first four games of the season. Started all three postseason contests

at left tackle.

- Against Buffalo (10/6), returned to the lineup as a starter at left tackle.
- Against L.A. Chargers (10/20), started at left tackle and helped the offense amass 403 total yards.
- Against Kansas City (11/10), started at left tackle and helped open holes for Titans' rushers to gain 225 yards on the ground.
- Against Jacksonville (11/24), started at left tackle and blocked for Titans' ball carriers to gain 219 rushing yards.
- At Indianapolis (12/1), started at left tackle and helped open holes for Derrick Henry to collect 149 rushing yards on 26 carries.
- At Oakland (12/8), started at left tackle and was a part of an offensive front that blocked for Titans' ball carriers to gain 161 yards on the ground, while also not allowing a sack on 27 pass attempts.
- Against Houston (12/15), started at left tackle and was a member of an offensive line that opened holes for Titans' rushers to gain 163 yards on the ground.
- At Houston (12/29), started at left tackle and was a part of an offensive front that blocked for Derrick Henry to amass 211 yards on the ground and become the NFL's leading rusher in 2019.
- At New England (1/4), started at left tackle and was a member of an offensive front that opened holes for Derrick Henry to collect 182 yards on the ground.
- At Baltimore (1/11), started at left tackle and was a part of an offensive line that blocked for Derrick Henry to collect a franchise postseason record 195 rushing yards.

2018 (15/15): Named to his third consecutive Pro Bowl. Selected to the PFWA's All-AFC team. Started 15 games at left tackle. Was inactive for one contest against Houston (9/16/18).

- At Miami (9/9), started at left tackle and was a member of an offensive front that did not allow a sack on 38 pass attempts. Left the game in the third quarter with an injury.
- At Jacksonville (9/23), started at left tackle and was a part of an offensive front that opened holes for Titans' rushers to gain 150 yards on the ground.
- Against Philadelphia (9/30), started at left tackle and was a part of an offensive line that helped amass 397 total yards.
- At Buffalo (10/7), started at left tackle but left the game early in the second quarter with an injury.
- At Los Angeles Chargers in London (10/21), started at left tackle and helped block for Titans' ball carriers to gain 164 yards on the ground.
- At Dallas (11/5), started at left tackle and helped the Titans' offense accumulate 340 total yards.
- Against New England (11/11), started at left tackle and was a part of an offensive front that opened holes for Titans' rushers to gain 150 yards on the ground.
- Against Jacksonville (12/6), started at left tackle and helped open holes for Titans' ball carriers to gain 264 yards on the ground, including a franchise-best 238 rushing yards by Derrick Henry. Part of an offensive front that allowed just one sack for zero yards on 24 pass attempts.
- At N.Y. Giants (12/16), started at left tackle and helped block for Titans' rushers to amass 215 yards, including a 170-yard performance by Derrick Henry.
- Against Indianapolis (12/30), started at left tackle and was a member of an offensive front that did not allow a sack on 29 pass attempts.

2017 (16/16, 2/2): Named to his second consecutive Pro Bowl. Started all 16 games and both postseason contests at left tackle.

- Against Oakland (9/10), was a part of an offensive line that helped produce 350 total yards and allow just one sack on 41 pass attempts.
- At Jacksonville (9/17), opened holes for a rushing attack that amassed 179 yards on 36 carries (5.0 avg.). Member of a unit that allowed just one sack on 27 pass attempts.
- Against Seattle (9/24), helped block for Titans' ball carriers to collect 195 rushing yards on 35 carries (5.6 avg.). Member of an offensive front that did not allow a sack on 32 pass attempts.
- Against Indianapolis (10/16), was a member of an offensive front that helped produce 473 total yards and allow just one sack for one yard on 32 pass attempts.
- Against Baltimore (11/5), started at left tackle in his 50th career game.
- Against Cincinnati (11/12), helped open holes for Titans' rushers to gain 180 yards on the ground.
- Against Houston (12/3), helped open holes for Titans' ball carriers to gain 198 yards on 25 carries with two scores on the ground.
- At San Francisco (12/17), was a part of an offensive front that allowed just one sack on 33 pass attempts.

• Against Los Angeles Rams (12/24), was a member of an offensive line that allowed just one sack on 39 pass attempts.

• At Kansas City (1/6), started at left tackle in his first career postseason game and helped open holes for Titans' ball carriers to gain 202 rushing yards on 31 carries (6.5 avg.).

2016 (16/16): Named to the Pro Bowl. Started all 16 games at left tackle for the first time in his career and was a part of an offensive front that blocked for the NFL's third-ranked rushing attack which averaged 136.7 rush yards per game.

- At Detroit (9/18), blocked for an offense that amassed 363 total yards in a 16-15 comeback win.
- Against Oakland (9/25), was a part of an offensive line that helped produce 393 total yards and allow just one sack on 33 pass attempts.
- At Miami (10/9), was a member of an offensive front that opened holes for Titans' rushers to gain 235 yards on the ground and did not allow a sack on 29 pass attempts.
- Against Cleveland (10/16), blocked for an offense that compiled a seasonhigh 407 total yards, including 137 rushing yards.
- Against Indianapolis (10/23), started at left tackle. Gave the Titans a 6-0 lead with his first career reception, a 10-yard touchdown, on a tackle eligible play with 9:14 left to play in the first quarter.
- Against Jacksonville (10/27), opened holes for Titans' ball carriers to accumulate 214 yards on the ground. Was a part of an offensive front that did not allow a sack in 23 pass attempts.
- At San Diego (11/6), was a part of an offensive line that did not allow a sack on 43 pass attempts.
- Against Green Bay (11/13), started at left tackle but was disqualified early in the first quarter for contacting an official.
- At Indianapolis (11/20), started at left tackle but left the game late in the fourth quarter with an injury.
- At Chicago (11/27), was a member of an offensive front that did not allow a sack on 23 pass attempts. Blocked for Titans' ball carriers to gain 149 yards on the ground.
- Against Denver (12/11), was a part of an offensive line that opened holes for Titans' rushers to amass 180 rushing yards on 42 carries in a 13-10 victory over the Broncos.
- At Kansas City (12/18), helped pave the way for Titans' ball carriers to gain 148 yards on the ground. Member of an offensive front that allowed just one sack for zero yards on 33 pass attempts.

2015 (15/15): Started 15 games at left tackle. Was inactive for the regular season finale.

- At Tampa Bay (9/13), started at left tackle and was a member of an offensive front that opened holes for Titans rushers to gain 124 yards on the ground.
- At Cleveland (9/20), started at left tackle and helped block for Titans ball carriers to amass 166 rushing yards on 30 carries.
- Against Indianapolis (9/27), started at left tackle and helped protect Marcus Mariota, allowing him to pass for 367 yards.
- At New Orleans (11/8), started at left tackle and was a member of an offensive line that did not allow a sack on 39 pass attempts and allowed Marcus Mariota to throw for 371 yards and four touchdowns.
- Against Jacksonville (12/6), started at left tackle and helped block for a Titans' offense that amassed 467 total yards.

2014 (11/6): Named to the Pro Football Writers of America All-Rookie team. Appeared in 11 games with six starts at left tackle during his rookie campaign. Was inactive for the final five games because of injury. Made his NFL debut at Kansas City (9/7/14). Made his first career NFL start at left tackle against Jacksonville (10/12/14).

- At Kansas City (9/7), made his NFL debut as a reserve on special teams. Lined up at left tackle late in the fourth quarter.
- Against Jacksonville (10/12), made his first career NFL start at left tackle.
 Against Pittsburgh (11/17), started at left tackle and was a part of an offensive front that did not allow a sack on 24 pass attempts.
- At Philadelphia (11/23), started at left tackle and left the game midway through the fourth quarter with an injury.

COLLEGE:

- In four seasons at Michigan, Lewan appeared in 50 games with 48 starts at left tackle. He started the final 41 games of his career.
- As a senior (2013), started all 13 games at left tackle for the third consecutive season. Named first-team All-American by Sporting News,

second-team All-American by Walter Camp, Associated Press, CBSSports. com and SI.com. Won the Hugh R. Rader Memorial Award for U-M's top offensive lineman and named Big Ten Rimington-Pace Offensive Lineman of the Year for second consecutive season. Added first-team All-Big Ten (coaches and media), Sporting News All-Big Ten, Athlon Sports All-Big Ten honors.

- As a junior (2012), started all 13 games at left tackle. Named first-team All-American by Walter Camp, Associated Press, ESPN.com and Sl.com. Added Big Ten Rimington-Pace Offensive Lineman of the Year, first-team All-Big Ten (coaches and media), second-team CBSSports.com All-American, second-team Phil Steele Postseason All-American, first-team Phil Steele Postseason All-Big Ten, Hugh R. Rader Memorial Award. Against Massachusetts (9/15), scored a touchdown on a fumble recovery to become the first Michigan offensive lineman since 1948 (Bob Erben) to score a touchdown.
- As a sophomore (2011), started all 13 games at left tackle and helped the Wolverines to a Sugar Bowl title. Named second-team All-Big Ten by the league's coaches and honorable mention from the media.
- As a redshirt freshman (2010), appeared in 11 games and started nine contests at left tackle. Named second-team Freshman All-American by CollegeFootballNews.com.
- Graduated in December 2013 with a degree in general studies.

PERSONAL:

- Married to Taylin, the couple has two daughters, Wynne and Willow.
- Attended Chaparral (Scottsdale, Ariz.) High School for his senior year (2009) after spending three years at Cactus Shadows (Phoenix, Ariz.) High School. Played offensive line for the first time as a senior after previously lining up on the defensive line.
- As a senior, started every game and helped lead his team to the 2008 Class 4A-I State Championship Game.
- Senior honors included SuperPrep All-American; Under Armour All-American game participant; Frank Kush Award as the state of Arizona's top interior offensive lineman; Arizona Republic and East Valley Tribune first-team All-State; and Desert Sky first-team All-Region.
- Totaled 96 tackles and seven sacks as a defensive lineman, including 46 tackles and two sacks as a junior.
- List of favorites: (movies) "Animal House," "Wedding Crashers"; (TV show) "Scrubs"; (actor) Vince Vaughn; (music artist) Eric Church; (school subjects) history; (car) Ford; (favorite athlete as a child) John Elway; (video game) Super Smash Bros.; and (food) "Anything chicken."
- Follow Lewan on Twitter at @TaylorLewan77.
- Follow Lewan on Instagram at @taylorlewan.
- Born Taylor Curtis Lewan on July 22, 1991 in Loomis, Calif.

TAYLOR LEWAN'S NFL STATISTICS

KEGO	LAN SLASON			
Year	Team	GP	GS	
2014	Tennessee	11	6	
2015	Tennessee	15	15	
2016	Tennessee	16	16	
2017	Tennessee	16	16	
2018	Tennessee	15	15	
2019	Tennessee	12	12	
2020	Tennessee	5	5	
2021	Tennessee	13	13	
NFL T	otals	103	98	

PLAYOFFS

Year	Team	GP	GS	
2017	Tennessee	2	2	
2019	Tennessee	3	3	
2021	Tennessee	1	1	
NFL T	otals	6	6	

Starts Breakdown:

REGULAR SEASON

2014 - LT 6; 2015 - LT 15; 2016 - LT 16; 2017 - LT 16 (Playoffs - LT 2); 2018 - LT 15; 2019 - LT 12 (Playoffs - LT 3); 2020 - LT 5; 2021 - LT 13 (Playoffs - LT 1)

Additional Career Statistics

Misc. Tackles - 2 (2015), 3 (2016), 1 (2018), 1 (2019) Fumble Recovery - 1 (2021)

Receptions - 10-yard touchdown vs. Indianapolis (10/23/16)



51 DAVID LONG JR.

LINEBACKER • 5'11" • 227 LBS • COLLEGE: WEST VIRGINIA

ACQUIRED: 6TH ROUND - 2019 • NFL EXPERIENCE (NFL/TITANS): 4/4

HOMETOWN: CINCINNATI, OHIO

GAMES PLAYED/GAMES STARTED: 38/14 (PLAYOFFS: 5/3)

PRO: The Titans selected David Long Jr. in the sixth round of the 2019 NFL Draft. After playing as a reserve and on special teams during his rookie season, he totaled 14 starts at inside linebacker over the following two campaigns, including starts in nine of the 10 games he played in 2021. The 5-foot-11-inch, 227-pound defender possesses tremendous speed for the position, displays grit and toughness, and has a knack for finding the ball carrier. At West Virginia, he was a three-year starter and amassed 252 career tackles, 14 sacks and 40 tackles for loss. The 2018 Big 12 Defensive Player of the Year led the Mountaineers in tackles during his final collegiate campaign.

CAREER HIGHLIGHTS:

- In 2021, Long was limited to 10 total games due to injuries but nevertheless set a career high with nine starts. He also established career bests in tackles (75), quarterback pressures (six), tackles for loss (four), interceptions (two) and passes defensed (six). His average of 7.5 tackles per game led the team.
- In 2020, Long appeared in 14 games with a then-career-high five starts and tallied then-career-bests in tackles (50), quarterback pressures (one), tackles for loss (two), passes defensed (two) and special teams tackles (four).
- As a rookie in 2019, Long appeared in 14 games during the regular season. He also played in all three playoff contests with one start.

TITANS TIDBITS:

- David's father, David Sr., is a former professional boxer who went 12-5-2 as a heavyweight. He once fought future world champ Deontay Wilder.
- During the offseason, Long still uses on-the-bell, three-minute-round boxing training to focus on his mental awareness. In 2018, Long Jr. went into the ring with headgear against his old man for the first time. They went for three 90-second rounds. "He busted up my lip, but it was fun," Long Jr. says. "He was really iffy that I knew how to throw my hands for real. It was just jabs, but it's grown-man strength."
- Long was a high school teammate of safety Mike Edwards, who was drafted by the Tampa Bay Buccaneers in the third round of the 2019 NFL Draft. In 2022, Long held his second annual youth football camp with Edwards in Cincinnati.
- When Long was seven years old, he was on the back of a bike being pedaled by his older brother when he was hit by a car driven by someone who was not paying attention. He was treated at the hospital with head and arm injuries.

CAREER TRANSACTIONS:

• The Cincinnati, Ohio, native was selected by the Titans in the sixth round (188th overall) of the 2019 NFL Draft.

SEASON RECAPS:

2021 (10/9, 1/1): Played in 10 games with nine starts at linebacker and tied for second on the team with a career-high 75 tackles. Registered six quarterback pressures, four tackles for loss, two interceptions and six passes defensed. Was inactive for seven games. Started the postseason contest and collected eight tackles, including a sack, a quarterback pressure and a tackle for loss. Led or tied for the team lead in tackles five times (vs. IND, at JAX, vs. BUF, vs. KC, at IND). Led or tied for the team lead in passes defensed twice (vs. KC, at LAR). Registered his first career interception at L.A. Rams (11/7/21).

 Against Indianapolis (9/26), started at linebacker and tied for the team lead with eight tackles, including a stop for loss and two quarterback

pressures. Stuffed Ashton Dulin for a seven-yard loss on a jet sweep in the second quarter.

- At Jacksonville (10/10), started at linebacker and led the team with 12 tackles, including a stop for loss. Stuffed James Robinson for no gain on a rush up the middle on the Jaguars first play from scrimmage. Dropped Robinson for a two-yard loss on a short pass in the opening quarter.
- Against Buffalo (10/18), started at linebacker and led the team with a career-high 14 tackles. Combined with Rashaan Evans to stuff Josh Allen for no gain on a goalline sneak late in the third quarter.
- Against Kansas City (10/24), started at linebacker and tied for the team lead with eight tackles while notching a team-high two passes defensed.
 Stuffed Darrel Williams for a one-yard loss on a rush off left guard late in the first quarter. Deflected a Patrick Mahomes pass that was then intercepted by Rashaan Evans in the second quarter.
- At Indianapolis (10/31), started at linebacker and led the team with nine tackles, to go along with two quarterback pressures and a pass defensed. Teamed with Eli Ankou to stuff Jonathan Taylor for no gain on a rush up the middle in the first quarter. Defended a pass intended for T.Y. Hilton in the fourth quarter.
- At L.A. Rams (11/7), started at linebacker and tallied six tackles, his first career interception, another pass defensed and two quarterback pressures.
 Collected his first career interception after Matthew Stafford was pressured by Jeffery Simmons in the end zone, returning the pick six yards to the Rams' two-yard line in the second quarter. Tipped a pass intended for Tyler Higbee in the fourth quarter.
- Against Miami (1/2), returned to the lineup as a reserve at linebacker and notched four tackles with an interception. Intercepted a Tua Tagovailoa pass intended for Mike Gesicki in the fourth quarter.
- At Houston (1/9), started at linebacker and compiled five tackles.
 Teamed with Zach Cunningham to drop Rex Burkhead for a one-yard loss on a rush up the middle in the second stanza. Combined with Kyle Peko to stop Burkhead for a one-yard loss on a rush off right guard in the second quarter.
- Against Cincinnati (1/22), started at linebacker and posted eight tackles, including a sack and a quarterback pressure. Teamed with Denico Autry to stuff Joe Mixon for a three-yard loss on a rush off right end in the second quarter. Dropped Joe Burrow for a sack late in the second quarter.

2020 (14/5, 1/1): Played in 14 games with five starts at linebacker and registered 50 tackles, a quarterback pressure, two stops for loss and two passes defensed. Notched four special teams stops and a forced fumble on coverage units. Was inactive for one contest and missed another contest while on the reserve/COVID-19 list. Started the postseason contest and posted five tackles and a quarterback pressure. Led or tied for the team lead in tackles three times in 2020 (vs. DET, at GB, at HOU). Tied for the team lead in special teams tackles once in 2020 (vs. IND). Made his first career NFL start against Cleveland (12/6/20).

- At Denver (9/14), played as a reserve at linebacker and collected three tackles, including a stop for loss. Stopped Melvin Gordon III for a two-yard loss on a rush off left end in the third quarter.
- Against Buffalo (10/13), saw action as a reserve at linebacker and tallied two tackles. Posted two special teams stops and a forced fumble on coverage units. Forced an Andre Roberts fumble on a kickoff return that was recovered by Kareem Orr late in the fourth quarter.
- Against Indianapolis (11/12), saw action as a reserve at linebacker and collected two tackles. Registered a special teams stop on coverage units.
- At Baltimore (11/22), missed the game while on reserve/COVID-19.
- At Indianapolis (11/29), returned to the lineup as a reserve at linebacker and recorded three tackles, a quarterback pressure and a pass defensed.

Broke up a pass intended for Trey Burton in the fourth quarter.

- Against Cleveland (12/6), made his first career regular season start at linebacker and tallied six tackles. Combined with Jeffery Simmons to stuff Nick Chubb for no gain on a rush off left guard in the first quarter. Teamed with Tuzar Skipper to stop Kareem Hunt for no gain on a rush off right tackle in the final stanza.
- At Jacksonville (12/13), started at linebacker and notched five tackles. Teamed with Larrell Murchison to stuff Devine Ozigbo for a two-yard loss on a short pass late in the fourth quarter.
- Against Detroit (12/20), started at linebacker and led the team with a career-high 12 tackles and a pass defensed. Teamed with Kevin Byard to stuff Adrian Peterson for a one-yard loss on a rush off left guard in the first quarter. Broke up a deep pass intended for Hunter Bryant in the third quarter.
- At Green Bay (12/27), started at linebacker and tied for the team lead with nine tackles, including a stop for loss. Set the edge and stuffed AJ Dillon for a three-yard loss on a rush off right end in the third quarter.
- At Houston (1/3), started at linebacker and led the team with eight tackles in the Titans' division-clinching victory. Combined with DaQuan Jones to stuff David Johnson for no gain on a short pass in the third stanza.
- Against Baltimore (1/10), started at linebacker and posted five tackles and a quarterback pressure. Teamed with Harold Landry III to stop J.K. Dobbins for no gain on a rush off left tackle early in the second quarter.

2019 (14/0, 3/1): Played in 14 games as a reserve during his rookie campaign and notched 15 tackles, two stops for loss, a pass defensed, a forced fumble and two special teams tackles. Was inactive for two games. Saw action in all three postseason contests with a start at linebacker and collected 16 tackles, two stops for loss and a special teams tackle. Tied for the team lead in passes defensed once (at HOU). Tied for the team lead in special teams tackles twice (vs. TB, at OAK). Appeared in his first career NFL contest against Indianapolis (9/15/19).

- Against Indianapolis (9/15), made his NFL debut as a reserve on special teams
- Against L.A. Chargers (10/20), saw action as a reserve at linebacker and posted a tackle for loss. Shot through the line and stonewalled Melvin Gordon for a four-yard loss on a screen pass late in the first quarter.
- Against Kansas City (11/10), played as a reserve at linebacker and registered 11 tackles and a forced fumble. Forced a Damien Williams' fumble that was scooped up by Rashaan Evans and returned 53 yards for a touchdown in the second stanza.
- At Oakland (12/8), saw action as a reserve at linebacker and amassed two tackles, including a stop for loss. Tied for the team lead with a special teams tackle on coverage units. Stonewalled DeAndré Washington for a six-yard loss on a short pass in the fourth quarter.
- At Houston (12/29), played as a reserve on special teams and at linebacker late in the game. Recorded a tackle and a pass defensed on defense. Broke up a pass intended for Jordan Akins late in the fourth quarter.
- At New England (1/4), made his postseason debut as a reserve at linebacker and posted five tackles.
- At Baltimore (1/11), made his first career start at linebacker and recorded eight tackles. Stuffed Gus Edwards for no gain on a rush off right guard in the first quarter. Halted a Ravens' drive by stonewalling Lamar Jackson for no gain on a fourth-and-one rush off right guard on the first play of the second guarter.
- At Kansas City (1/19), played as a reserve at linebacker and registered three tackles, including two stops for loss. Notched a special teams tackle on coverage units. Stuffed Damien Williams for two-yard losses on backto-back rushing plays in the fourth quarter.

COLLEGE:

- During a three-year career at West Virginia, played in 34 games with 31 starts and totaled 252 tackles, 14 sacks and 40 career tackles for loss which tied for third place on West Virginia's all-time list. In his final campaign in 2018, tied for the single-season program record with 19 tackles for loss.
- As a junior (2018), started all 12 games at Will linebacker and named Big 12 Defensive Player of the Year by the coaches and the Associated Press. Garnered second-team All-America honors by the Associated Press and first-team All-Big 12 first-team accolades by the Associated Press. Led the team with 111 tackles, eight sacks and 19 tackles for loss. Finished with 10 or more tackles in six games.
- As a sophomore (2017), started nine games at Will linebacker after missing the first four games after sustaining preseason knee injury. Was the team's third-leading tackler with 76 stops, including four sacks, a teambest 16.5 tackles for loss, four passes defensed and a fumble recovery. Selected All-Big 12 Conference first team by ESPN, All-Big 12 Conference second team by Athlon Sports and All-Big 12 Conference honorable mention by the Coaches. Also named WVU Defensive Player of the Year.
- As a redshirt freshman (2016), played in 13 games with 10 starts and notched 65 tackles, two sacks, 4.5 tackles for loss and a forced fumble.
- As a freshman (2015), redshirted.
- Graduated in December 2018 with a multidisciplinary studies degree from West Virginia.

- Attended Winton Woods (Cincinnati, Ohio) High School and finished his career with 283 career tackles, six sacks and six interceptions.
- Selected Associated Press All-Ohio Division II honorable mention and Associated Press Southwest All-District First Team Division II linebacker.
- As a senior, tallied 110 tackles, 16 tackles for loss and three sacks.
- As a junior, totaled 88 tackles, one interception and one fumble recovery.
- As a sophomore, registered 81 tackles, a sack, two fumble recoveries and an interception.
- List of favorites: (TV show) "All American"; (movies) "Remember the Titans"; (musician) Lil Wayne; (meal) pasta; (dessert) lemon cake; and (childhood sports team) LeBron James' teams Cavaliers and Heat.
- Follow Long on Twitter at @David_Long.
- Follow Long on Instagram at @davidlongjr__
- Born David Lamont Long Jr. on Oct. 12, 1996 in Cincinnati, Ohio.

										D/	V	ID		.0	N	G	J	R. ′	S GA	ME	- 6	BY-	G/	١M	E												
2019 Ter	nessee	Titans	3																Nov 29	@ Ind	W	р	3	2	1	0.0	0.0	1	0	0	0	0	1	0	0	0	0
Date	Opp	W/L	P/S	Tot S	olo A	sst	Sk	- Yds	QBP	TFL	Int - '	Yds -	TD I	PD F	FF	R - Y	ds S	Tq	Dec 6	Cle	L	Ś	6	3	3	0.0	0.0	0	0	0	0	0	0	0	0	0	0
Sept 8	@ Cle	W	IA															•	Dec 13	@ Jax	W	S	5	2	3	0.0	0.0	0	0	0	0	0	0	0	0	0	0
Sept 15	Ind	L	р	0	0	0	0.0	0.0	0	0	0	0	0	0	0	0	0	0	Dec 20	Det	W	S	12	6	6	0.0	0.0	0	0	0	0	0	1	0	0	0	0
Sept 19	@ Jax	L	p	0	0	0	0.0	0.0	0	0	0	0	0	0	0	0	0	0	Dec 27	@ GB	L	S	9	8	1	0.0	0.0	0	1	0	0	0	0	0	0	0	0
Sept 29	@ Atl	W	ΙÀ																Jan 3	@ Hou	W	S	8	3	5	0.0	0.0	0	0	0	0	0	0	0	0	0	0
Oct 6	Buf	L	р	0	0	0	0.0	0.0	0	0	0	0	0	0	0	0	0	0	Totals			14/5	50	28	22	0.0	0.0	1	2	0	0	0	2	0	0	0	4
Oct 13	@ Den	L	p.	0	0	0	0.0	0.0	0	0	0	0	0	0	0	0	0	0	Playoffs	;																	
Oct 20	LAC	W	p.	1	1	0	0.0	0.0	0	1	0	0	0	0	0	0	0	0	Jan 10	Bal	L	S	5	4	1	0.0	0.0	1	0	0	0	0	0	0	0	0	0
Oct 27	TB	W	p	0	0	0	0.0	0.0	0	0	0	0	0	0	0	0	0	1	Totals		0-1		5	4	1	0.0	0.0	1	0	0	0	0	0	_	0	0	0
Nov 3	@ Car	L	p	0	0	0	0.0	0.0	0	0	0	0	0	0	0	0	0	0																			
Nov 10	KC	W	p	11	5	6	0.0	0.0	0	0	0	0	0	0	1	0	0	0	2021 Te	nnessee	Titan	s															
Nov 24	Jax	W	p	0	0	0	0.0	0.0	0	0	0	0	0	0	0	0	0	0	Date	Opp	W/L	P/S	Tot S	Solo A	Asst	Sk	- Yds	QBP	TFL	Int -	Yds	-TD	PD	FF F	R - Y	ds S	рΤ
Dec 1	@ Ind	W	p	0	0	0	0.0	0.0	0	0	0	0	0	0	0	0	0	0	Sept 12	Ari	L	IA															
Dec 8	@ Oak	W	р	2	1	1	0.0	0.0	0	1	0	0	0	0	0	0	0	1	Sept 19	@ Sea	W	S	6	2	4	0.0	0.0	0	1	0	0	0	0	0	0	0	0
Dec 15	Hou	L	p	0	0	0	0.0	0.0	0	0	0	0	0	0	0	0	0	0	Sept 26	Ind	W	S	8	5	3	0.0	0.0	2	1	0	0	0	0	0	0	0	0
Dec 22	NO	L	p	0	0	0	0.0	0.0	0	0	0	0	0	0	0	0	0	0	Oct 3	@ NYJ	L	S	3	2	1	0.0	0.0	0	0	0	0	0	0	0	0	0	0
Dec 29	@ Hou	W	p	1	1	0	0.0	0.0	0	0	0	0	0	1	0	0	0	0	Oct 10	@ Jax	W	S	12	10	2	0.0	0.0	0	1	0	0	0	0	0	0	0	0
Totals		9-7	14/0	15	8	7	0.0	0.0	0	2	0	0	0	1	1	0	0	2	Oct 18	Buf	W	S	14	9	5	0.0	0.0	0	0	0	0	0	0	0	0	0	0
Playoffs																			Oct 24	KC	W	S	8	6	2	0.0	0.0	0	1	0	0	0	2	0	0	0	0
Jan 4	@ NE	W	р	5	4	1	0.0	0.0	0	0	0	0	0	0	0	0	0	0	Oct 31	@ Ind	W	S	9	6	3	0.0	0.0	2	0	0	0	0	1	0	0	0	0
Jan 11	@ Bal	W	S	8	5	3	0.0	0.0	0	0	0	0	0	0	0	0	0	0	Nov 7	@ LAR	W	S	6	2	4	0.0	0.0	2	0	1	6	0	2	0	0	0	0
Jan 19	@ KC	L	р	3	2	1	0.0	0.0	0	2	0	0	0	0	0	0	0	1_	Nov 14	NO	W	IA															
Totals		2-1	3/1	16	11	5	0.0	0.0	0	2	0	0	0	0	0	0	0	1	Nov 21	Hou	L	IA															
																			Nov 28	@ NE	L	IA															
2020 Ter	nessee	Titans	5																Dec 12	Jax	W	IA															
Date	Орр	_	P/S	Tot S	iolo A	sst		- Yds	QBP	TFL	Int - '	Yds -	TD I	PD F	FF	R - Y	ds S	βpT	Dec 19	@ Pit	L	IA															
Sept 14	@ Den	W	p	3	2	1	0.0	0.0	0	1	0	0	0	0	0	0	0	0	Dec 23	SF	W	IA															
Sept 20	Jax	W	р	0	0	0	0.0	0.0	0	0	0	0	0	0	0	0	0	0	Jan 2	Mia	W	р	4	2	2	0.0	0.0	0	0	1	0	0	1	0	0	0	0
Sept 27	@ Min	W	p	0	0	0	0.0	0.0	0	0	0	0	0	0	0	0	0	0	Jan 9	@ Hou		Š	5	2	3	0.0	0.0	0	0	0	0	0	0	0	0	0	0
Oct 13	Buf	W	p	2	1	1	0.0	0.0	0	0	0	0	0	0	0	0	0	2	Totals		12-5	10/9	75	46	29	0.0	0.0	6	4	2	6	0	6	0	0	0	0
Oct 18	Hou	W	p	0	0	0	0.0	0.0	0	0	0	0	0	0	0	0	0	0	Playoffs	;																	
Oct 25	Pit	L	IA																Jan 22	Cin	L	S	8	6	2	1.0	0.0	1	1	0	0	0	0	0	0	0	0
Nov 1	@ Cin	L	p	0	0	0	0.0	0.0	0	0	0	0	0	0	0	0	0	0	Totals		0-1	1/1	8	6	2	1.0	0.0	1	1	0	0	0	0	0	0	0	0
Nov 8	Chi	W	p	0	0	0	0.0	0.0	0	0	0	0	0	0	0	0	0	1																			
Nov 12	Ind	L	p	2	1	1	0.0	0.0	0	0	0	0	0	0	0	0	0	1																			
Nov 22	@ Bal	W	R/C																																		
																			ı																		

					DAV	ID L	DNG	JR.	'S N	FL S	TAT	ISTI	CS						
REGU	LAR SEASON			TAC	KLES						INT	ERCE	PTIOI	NS		FUN	/IBLE	S	
Year	Team	GP	GS	Tot	Solo	Asst	Sk	Yds	QBP	TFL	No	Yds	Lg	TD	PD	FF	FR	Yds	SpT
2019	Tennessee	14	0	15	8	7	0.0	0.0	0	2	0	0	Ö	0	1	1	0	0	2
2020	Tennessee	14	5	50	28	22	0.0	0.0	1	2	0	0	0	0	2	0	0	0	4
2021	Tennessee	10	9	75	46	29	0.0	0.0	6	4	2	6	6	0	6	0	0	0	0
NFL T	otals	38	14	140	82	58	0.0	0.0	7	8	2	6	6	0	9	1	0	0	6
PLAY	OFFS			TAC	KLES	;					INT	ERCE	PTIOI	NS		FUN	/IBLE	S	
Year	Team	GP	GS	Tot	Solo	Asst	Sk	Yds	QBP	TFL	No	Yds	Lg	TD	PD	FF	FR	Yds	SpT
2019	Tennessee	3	1	16	11	5	0.0	0.0	0	2	0	0	0	0	0	0	0	0	1
2020	Tennessee	1	1	5	4	1	0.0	0.0	1	0	0	0	0	0	0	0	0	0	0
2021	Tennessee	1	1	8	6	2	1.0	0.0	1	1	0	0	0	0	0	0	0	0	0
NFL T	otala	5	3	29	21	8	1.0	0.0	2	3	0	0	0	0	0	0	0	0	4

Single-Game Highs

Tackles - 14 vs. Buffalo (10/18/21)

Tackle For Loss - 1 (Eight times, last vs. Kansas City 10/24/21)

Interceptions - 1 (Twice, last vs. Miami 1/2/22)

Quarterback Pressures - 2 (Three times, last at L.A. Rams 11/7/21)

Passes Defensed - 2 (Twice, last at L.A. Rams 11/7/21)

Forced Fumbles - 1 vs. Kansas City (11/10/19)

Special Teams Tackles - 2 vs. Buffalo (10/13/20)

Playoff Single-Game Highs

Tackles - 8 (Twice, last vs. Cincinnati 1/22/22)

Tackle For Loss - 2 at Kansas City (1/19/20)

Quarterback Pressures - 1 (Twice, last vs. Cincinnati 1/22/22)

Special Teams Tackles - 1 at Kansas City (1/19/20)

Additional Statistics

Special Teams Forced Fumble - 1 (2020)



30 GREG MABIN

CORNERBACK • 6'2" • 200 LBS • COLLEGE: IOWA

ACQUIRED: FREE AGENT - 2021 • NFL EXPERIENCE (NFL/TITANS): 6/2

HOMETOWN: FORT LAUDERDALE, FLA.

GAMES PLAYED/GAMES STARTED: 39/7 (PLAYOFFS: 0/0)

PRO: The Titans originally signed veteran cornerback Greg Mabin to the practice squad during Week 3 of the 2020 season to bring experience to the secondary. The University of Iowa product was brought back to the Titans' active roster in Week 7 of 2021 season for the same reason. The 6-foot-2-inch, 200-pounder originally signed with the Tampa Bay Buccaneers as a rookie free agent following the 2017 NFL Draft and has also spent time with the Buffalo Bills, San Francisco 49ers, Cincinnati Bengals, Jacksonville Jaguars and Arizona Cardinals.

CAREER HIGHLIGHTS:

• In 2018, appeared in a career-high 13 games and made his first career start for the San Francisco 49ers. Totaled a career-best 11 tackles, one forced fumble and one fumble recovery on the season.

TITANS TIDBITS:

- Mabin initially accepted a scholarship to Iowa to play wide receiver. After his freshman season, Kirk Ferentz called Mabin into his office to propose a position change to cornerback. "He said my skillset would probably transition better for cornerback rather than a receiver," Mabin said.
- Mabin's father, Dr. Wesley Mabin, played cornerback at Nebraska from 1968-71 and played on two national championship teams in 1970 and 1971.
- Mabin's cousin, Jordan Mabin, player cornerback at Northwestern (2008-11) and went on to spend time with the Baltimore Ravens, Cleveland Browns, Atlanta Falcons and San Diego Chargers from 2012-15.
- Mabin's cousin, Dorin Dickerson, played tight end in the NFL from 2010-15, spending time with the Houston Texans, New England Patriots, Buffalo Bills, Detroit Lions, Pittsburgh Steelers as well as the Titans (2014-15).

CAREER TRANSACTIONS:

- The Fort Lauderdale, Fla., native was signed by the Tampa Bay Buccaneers as an undrafted free agent on May 5, 2017.
- Waived by the Buccaneers on May 8, 2017.
- Signed by the Buffalo Bills on June 1, 2017.
- · Waived by the Bills on Sept. 12, 2017.
- Signed by the Bills to the team's practice squad on Sept. 14, 2017.
- Signed by the Bills to their active roster from the practice squad on Oct. 7, 2017.
- Waived by the Bills on Oct. 16, 2017.
- Signed by the San Francisco 49ers to the team's practice squad on Oct. 18, 2017.
- Signed by the 49ers to their active roster from the practice squad on Nov. 1, 2017.
- Waived by the 49ers on Oct. 30, 2018.
- Signed by the 49ers to the team's practice squad on Nov. 1, 2018.
- Signed by the 49ers to their active roster from the practice squad on Nov.
 2018.
- Waived injured by the 49ers on Aug. 16, 2019.
- Signed by the Cincinnati Bengals to the team's practice squad on Sept. 24, 2019.
- Signed by the Bengals to their active roster from the practice squad on Sept. 25, 2019.
- Waived by the Bengals on Oct. 7, 2019.
- Signed by the Bengals to the team's practice squad on Oct. 9, 2019.
- Signed by the Bengals to their active roster from the practice squad on Oct. 30, 2019.
- · Waived by the Bengals on Sept. 5, 2020.

- Signed by the Titans to the team's practice squad on Sept. 21, 2020.
- Released by the Titans from their practice squad on Oct. 20, 2020.
- Signed by the Titans to the team's practice squad on Nov. 9, 2020.
- Signed by the Titans to their active roster from the team's practice squad on Nov. 21, 2020.
- Released by the Titans on Nov. 24, 2020.
- Claimed off waivers by the Jacksonville Jaguars on Nov. 25, 2020.
- Signed by the Titans as a free agent on May 6, 2021.
- Released by the Titans on Aug. 10, 2021.
- Signed by the Arizona Cardinals to their practice squad on Oct. 6, 2021.
- Signed by the Titans to their active roster from the Cardinals' practice squad on Oct. 20, 2021.
- · Signed by the Titans as a free agent on May 9, 2022.

SEASON RECAPS:

2021 (5/2, 0/0 - Tennessee): Saw action in five games with two starts at cornerback and registered 10 tackles and a pass defensed. Was inactive for six games. Spent the postseason contest on the reserve/COVID-19 list. Signed by the Titans from the Arizona Cardinals' practice squad on Oct. 20. Tied for the team lead in passes defensed once in 2021 (at PIT).

- Against Kansas City (10/24), started at cornerback in his Titans debut and collected three tackles.
- At Indianapolis (10/31), started at cornerback and posted five tackles.
- Against Jacksonville (12/12), returned to the lineup as a reserve at cornerback and posted two tackles in the shutout victory.
- At Pittsburgh (12/19), played as a reserve at cornerback and notched a pass defensed. Ended the Steelers' opening drive by breaking up a deep ball intended for Chase Claypool down the right sideline in the first quarter.

2020 (0/0 - Tennessee; 5/4 - Jacksonville): Dressed in one game with the Titans but did not play. Acquired off waivers by the Jaguars on Nov. 25. Saw action in five games with four starts at cornerback for the Jaguars and collected 21 tackles and three passes defensed.

• Against Chicago (12/27), registered a career-high 10 tackles.

2019 (9/0 - Cincinnati): Saw action in nine games for Cincinnati and totaled one tackle and one pass defensed. Played in Weeks 4 and 9-16. Was inactive for one contest.

• At Cleveland (12/8), posted one tackle.

2018 (13/1 - San Francisco): Played in 13 games and made one start for San Francisco. Was inactive for two contests. Recorded 11 tackles, one pass defensed, one forced fumble and one fumble recovery.

- At Los Angeles Chargers (9/30), notched a career-best four tackles and forced one fumble, the first of his career.
- Against Chicago (12/23), posted his first career fumble recovery.

2017 (1/0 - Buffalo; 6/0 San Francisco): Appeared in seven games as a rookie, including one for Buffalo and six for San Francisco. Saw action in the last six of eight games of the season for the 49ers. Totaled one tackle and one pass defensed.

- At Cincinnati (10/8), made his NFL debut and had one pass defensed while with the Buffalo Bills.
- At Los Angeles Rams (12/31), tallied one tackle.

COLLEGE:

Played in 36 games with 35 starts over five seasons (2012-16) at lowa.
 Totaled 144 tackles, 2.5 tackles for loss, 19 passes defensed, three interceptions, two forced fumbles and two fumble recoveries.

- As a senior (2016), started nine games and recorded 37 tackles, three passes defensed and one forced fumble. Earned honorable mention All-Big Ten recognition by the league's coaches. Awarded the defensive Coaches Appreciaion Award.
- As a junior (2015), started all 14 games and totaled 54 tackles, 0.5 tackle for loss, two interceptions, one forced fumble and ranked second on the team with eight passes defensed.
- As a sophomore (2014), played in all 13 games and made 12 starts. Amassed 53 tackles, 2.0 tackles for loss, one interception, five passes defensed and two fumble recoveries.
- As a redshirt freshman (2013), did not see game action.
- Redshirted in 2012.
- Majored in health and human physiology at Iowa.

- Attended Calvary Christian Academy (Fla). where caught 52 passes for 877 yards and 15 touchdowns as a senior.
- Also lettered in basketball and track.
- Son of Dr. Wesley and Arlette Mabin.
- Follow Mabin on Twitter and Instagram @mrmaybach13.
- Born Gregory Mabin on June 25, 1994 in Fort Lauderdale, Fla.

pp Car en Atl Cin al Phi ri YG ea Chi Hou en ax LAR	L P W P L P L W W W W W W W W W W W W W	P/S PS PS PS PS PS PS PS PP PP PP PP PP PP	0 Sig	0 0 0 ned by \$ 0 0 0 0 0 0 0 0 0 0 0 0 0 0 0 0 0 0	0.0	0.0	0	0	0 practic 0 0 0 0	0	0	1	0	0	0	0 0 1 0 0 0	Nov 10 Nov 17 Nov 24 Dec 1 Dec 8 Dec 15 Dec 22 Dec 29 Totals 2020 Ter Date	Bal @ Oak Pit NYJ @ Cle NE @ Mia Cle	Titans	P P P P P P P P	0 0 0 0 1 0 0 0	0 0 0 1 0 0 0	0 0 0 0 0 0 0	0.0 0.0 0.0 0.0 0.0 0.0 0.0 0.0	0.0 0.0 0.0 0.0 0.0 0.0 0.0 0.0	0 0 0 0 0 0 0	0 0 0 0 0 0 0	0 0 0 0 0 0	0 0 0 0 0 0 0	0 0 0 0 0 0 0	0 0 0 0 0 0 1 0	0 0 0 0 0 0 0 0 0 0 0 0 0 0	0 0 0 0 0 0 0	
en Atl Atl Cin Atl Cin Phi ri YG ea Chi Hou en Ax LAR	L P W P L P L W W W W W W W W W W W W W	PS PS PS PP PP PP PP PP PP PP PP PP PP P	0 Sig	0 0 0 ned by \$	0.0 San Fra 0.0 0.0 0.0 0.0	0.0 ncisco t 0.0 0.0 0.0 0.0 0.0	0 o the te 0 0 0 0 0 0 0 0	0 am's p 0 0 0 0	0 practic 0 0 0 0	0 ee squ 0 0 0	0 0 0 0	1 on Oc 0 0 0	0 t. 18 0 0 0	0 5, 201 0 0 0	0 7 0 0 0 0	0 0 1 0 0	Nov 24 Dec 1 Dec 8 Dec 15 Dec 22 Dec 29 Totals 2020 Ter Date	Pit NYJ @ Cle NE @ Mia Cle	L W L L W 2-11	P P P P P P	0 1 0 0 0	0 0 1 0 0	0 0 0 0 0	0.0 0.0 0.0 0.0 0.0 0.0	0.0 0.0 0.0 0.0 0.0 0.0	0 0 0 0 0	0 0 0 0 0	0 0 0 0 0	0	0 0 0 0 0	0 0 0 1 0	0 0 0 0 0 0 0 0 0 0	0 0 0 0 0	0 0 0 0 1 0 0 0 1
Atl Cin Atl Ci	W P L P L P L P L W W W W W W W W W W W	PS PS PS PP P	Sig 0 0 0 0 0 0 0 1 1 1	0 0 0 0 0 0 0 0 0 0 0 0 0 0 0 0 1 0 1	0.0 0.0 0.0 0.0 0.0	0.0 0.0 0.0 0.0 0.0	0 0 0 0 0 0 0 0 0 0 0 0 0 0 0 0 0 0 0	0 0 0 0 0	0 0 0 0 0	0 0 0 0	0 0 0 0	0 0 0 0	0 0 0 0	0 0 0 0	7 0 0 0 0	0 1 0 0	Dec 1 Dec 8 Dec 15 Dec 22 Dec 29 Totals 2020 Ter Date	NYJ @ Cle NE @ Mia Cle	L L W 2-11	р р р р 9/0	1 0 0 0	1 0 0 0	0 0 0	0.0 0.0 0.0 0.0 0.0	0.0 0.0 0.0 0.0 0.0	0 0 0 0	0 0 0 0	0 0 0 0	0	0 0 0 0 0	0 0 1 0 1	0 0 0 0 0 0 0 0 0 0	0 0 0 0	0 1 0 1
Atl Cin Atl Ci	W P L P L P L P L W W W W W W W W W W W	PS PS PS PP P	Sig 0 0 0 0 0 0 0 1 1 1	0 0 0 0 0 0 0 0 0 0 0 0 0 0 0 0 1 0 1	0.0 0.0 0.0 0.0 0.0	0.0 0.0 0.0 0.0 0.0	0 0 0 0 0 0 0 0 0 0 0 0 0 0 0 0 0 0 0	0 0 0 0 0	0 0 0 0 0	0 0 0 0	0 0 0 0	0 0 0 0	0 0 0 0	0 0 0 0	7 0 0 0 0	0 1 0 0	Dec 8 Dec 15 Dec 22 Dec 29 Totals 2020 Ter Date	@ Cle NE @ Mia Cle	L L W 2-11	р р р р 9/0	1 0 0 0	1 0 0 0	0 0 0	0.0 0.0 0.0 0.0	0.0 0.0 0.0 0.0	0 0 0 0	0 0 0 0	0 0 0 0	0	0 0 0 0 0	0 0 1 0 1	0 0 0 0 0 0 0 0 0 0	0 0 0 0	0 1 0 1
e Cin Phi ri ri YG ea Phi Hou en Ax LAR Amanda Phi Max Max May	L PL PL W W W W W W W W W W W W W W W W	P PS PS PP PP PP IA IA P	Sig 0 0 0 0 0 0 0 1 1 1	0 0 0 0 0 0 0 0 0 0 0 0 0 0 0 0 1 0 1	0.0 0.0 0.0 0.0 0.0	0.0 0.0 0.0 0.0 0.0	0 0 0 0 0 0 0 0 0 0 0 0 0 0 0 0 0 0 0	0 0 0 0 0	0 0 0 0 0	0 0 0 0	0 0 0 0	0 0 0 0	0 0 0 0	0 0 0 0	7 0 0 0 0	0 1 0 0	Dec 15 Dec 22 Dec 29 Totals 2020 Ter Date	NE @ Mia Cle	L W 2-11 Fitans	р р р 9/0	0	0	0 0 0	0.0 0.0 0.0	0.0 0.0 0.0	0 0 0	0 0 0	0 0 0 0	0	0	0 1 0	0 0	0 0 0 0	0 1 0 1
Phi ri YG ea Chi Hou en ax LAR	L P L W W W W W W W 8-6	PS PS PP PP PP IA IA P	0 0 0 0 0	0 0 0 0 0 0 0 0 0 0 0 0 1 0 1	0.0 0.0 0.0 0.0 0.0	0.0 0.0 0.0 0.0 0.0	0 0 0 0	0 0 0 0 0	0 0 0 0	0 0 0 0	0 0 0 0	0 0 0	0 0 0	0 0 0	0 0 0	1 0 0	Dec 22 Dec 29 Totals 2020 Ter Date	@ Mia Cle	Ε W 2-11	р р 9/0	0	0	0	0.0	0.0	0	0	0 0 0	0	0	0 1	0 0	0	1 0 1
Phi ri YG ea Chi Hou en ax LAR	L P L W W W W W 8-6	PS PP P	0 0 0 0 0	0 0 0 0 0 0 0 0 0 0 0 0 1 0 1	0.0 0.0 0.0 0.0 0.0	0.0 0.0 0.0 0.0 0.0	0 0 0 0	0 0 0 0 0	0 0 0 0	0 0 0 0	0 0 0 0	0 0 0	0 0 0	0 0 0	0 0 0	1 0 0	Dec 29 Totals 2020 Ter Date	Cle inessee	W 2-11 Fitans	p 9/0	0	0	0	0.0	0.0	0	0	0	0	0	1	0 0	0	1
ri YG ea Chi Hou en ax LAR rancis	L W W W W W 8-6	p p p p p IA IA p 7/0	0 0 0 0 0	0 0 0 0 0 0 0 0 0 0 0 1 0 1	0.0 0.0 0.0 0.0	0.0 0.0 0.0 0.0	0 0 0 0	0 0 0 0	0 0 0 0	0 0 0	0 0	0 0	0 0	0 0 0	0 0 0	1 0 0	Totals 2020 Ter Date	inessee '	2-11 Fitans	9/0		_	_					•	·	0	1	0 0		1
YG ea Phousen Ex Phouse	W L W W W W 8-6	p p p IA IA p 7/0	0 0 0 0 0	0 0 0 0 0 0 0 0 0 0 0 1 0 1	0.0 0.0 0.0 0.0	0.0 0.0 0.0 0.0	0 0 0 0	0 0 0 0	0 0 0 0	0 0 0	0 0	0 0	0 0	0 0 0	0 0 0	1 0 0	2020 Ter Date		Titans				·	•.•		·	·	•	Ĭ					
YG ea Phousen Ex Phouse	W L W W W W 8-6	p p IA IA p 7/0	0 0 0 0 0	0 0 0 0 0 0 0 0 0 0 0 1 0 1	0.0 0.0 0.0 0.0	0.0 0.0 0.0 0.0	0 0 0	0 0 0	0 0 0	•	0	0 0	0	0	0 0 0	1 0 0	Date			3											ח ה	E ED	Vala	C
ea ? Chi ? Hou en ax ? LAR rancis	L W W W W 8-6 co 49e W/L	p p IA IA p 7/0	0 0 1	0 0 0 0 0 0 1 0 1	0.0 0.0 0.0	0.0 0.0 0.0	0 0	0 0	0	•	0	0	0	0	0	0	Date														ח ה	E ED	٧٨٥	07
Chi Hou Hou AX LAR rancis pp	W W W W 8-6 co 49e	p p IA IA p 7/0	0 0 1	0 0 0 0 0 0 1 0 1	0.0	0.0	0 0	0 0	0	•	0	0	0	0	0	0		Opp	W/I		Tot 9	Solo A	leet	Sk	- Yds	ORP	TFI	Int -	Vde .	.rn r				ani
Hou en ax LAR rancis	W W W 8-6 CO 49e W/L	IA IA p 7/0	1 1	0 1 0 1	0.0	0.0	0	0	Ť	0	0	0	0	0	0	0	Nov 22	@ Bal		DNP		30.07		Oit	1 40	QD.			100				1 40	Op.
en ax LAR rancis pp	W W 8-6 co 49e W/L	IA IA p 7/0	1 1	0 1 0 1	0.0	0.0	0	0	Ť	Ů	·	Ů	•	•	•	•	Totals	e Dui	1-0	0/0	0	0	0	0.0	0.0	0	0	0	0	0	0	0 0	0	0
LAR rancis pp Min	W 8-6 co 49e W/L	P 7/0 ers	1	0 1				_									Totalo		. •	0/0	٠	٠	٠	0.0	0.0	٠	٠	٠	٠	٠	٠	• •	۰	٠
LAR rancis pp Min	W 8-6 co 49e W/L	p 7/0 ers	1	0 1				_									2020 Jac	ksonville	lanı.	iare														
rancis pp Min	8-6 co 49e W/L	ers		0 1				0	0	0	0	0	0	0	0	0	Date	Орр		P/S	Tot S	Solo A	sst	Sk	- Yds	QBP	TFL	Int -	Yds -	TD F	D F	F FR	- Yds	Sn7
pp Min	W/L		Tot So					U	0	0	0	0	0	0	0	1	Dec 6	@ Min	L	S	3	3	0	0.0	0.0	0	0	0	0	0	1	0 0	0	(
pp Min	W/L		Tot So														Dec 13	Ten	Ĺ	р	3	2	1	0.0	0.0	0	0	0	0	0	1	0 0	0	0
pp Min	W/L		Tot So														Dec 20	@ Bal	Ĺ	S	2	2	0	0.0	0.0	0	0	0	0	0	1	0 0	0	0
Min	L			lo Asst	Sk	- Yds	QBP	TFL	Int - \	Yds -	TD	PD I	FF I	FR - ۱	Yds S	Τα	Dec 27	Chi	Ĺ	S	10	10	0	0.0	0.0	0	0	0	0	0	0	0 0	•	-
		D	0	0 0	0.0	0.0	0	0	0	0	0	0	0	0	0	0	Jan 3	@ Ind	Ĺ	S	3	3	0	0.0	0.0	0	0	0	0	0	•	0 0	•	-
	W	D	0	0 0	0.0	0.0	0	0	0	0	0	0	0	0	0	0	Totals	e ilia	0-5	5/4	21	20	1	0.0	0.0	0	0	0	0	0	-	0 0		
KC		ΙΆ															1014110		• •	• • •			•		0.0	•	•	•	•	•	•		·	•
LAC		р	4	3 1	0.0	0.0	0	0	0	0	0	0	1	0	0	0	2021 Ten	nessee .	Titans	3														
ri	L	p p	2	1 1	0.0	0.0	0	0	0	0	0	1	0	0	0	0	Date	Орр		P/S	Tot S	Solo A	sst	Sk	- Yds	QBP	TFL	Int -	Yds -	TD I	D F	F FR	- Yds	SpT
GB	L	p p	3	3 0	0.0	0.0	0	0	0	0	0	0	0	0	0	0	Oct 24	KC	W	S	3	3	0	0.0	0.0	0	0	0	0	0		0 0		_
٩R	L	Š	1	1 0	0.0	0.0	0	0	0	0	0	0	0	0	0	0	Oct 31	@ Ind	W	S	5	4	1	0.0	0.0	0	0	0	0	0	0	0 0	0	0
Ari	LI	IA															Nov 7	@ LAR	W	IA														
ak	W P	PS															Nov 14	NO	W	IA														
YG	L	р	0	0 0	0.0	0.0	0	0	0	0	0	0	0	0	0	0	Nov 21	Hou	L	IA														
TB	L	p	0	0 0	0.0	0.0	0	0	0	0	0	0	0	0	0	1	Nov 28	@ NE	Ĺ	IA														
Sea	L	p p	0	0 0	0.0	0.0	0	0	0	0	0	0	0	0	0	0	Dec 12	Jax	W	р	2	2	0	0.0	0.0	0	0	0	0	0	0	0 0	0	0
en	W	p p	0	0 0	0.0	0.0	0	0	0	0	0	0	0	0	0	1	Dec 19	@ Pit	L	р	0	0	0	0.0	0.0	0	0	0	0	0	1	0 0	0	0
ea	W	p p	0	0 0	0.0	0.0	0	0	0	0	0	0	0	0	0	1	Dec 23	SF	W	p	0	0	0	0.0	0.0	0	0	0	0	0	0	0 0	0	0
hi	L	p p	0	0 0	0.0	0.0	0	0	0	0	0	0	0	1	2	0	Jan 2	Mia	W	ΙÁ														
LAR	L	p	1	1 0	0.0	0.0	0	0	0	0	0	0	0	0	0	0	Jan 9	@ Hou	W	IA														
	4-12 1	13/1	11	9 2	0.0	0.0	0	0	0	0	0	1	1	1	2	3	Totals		8-3	5/2	10	9	1	0.0	0.0	0	0	0	0	0	1	0 0	0	0
																	Playoffs											-		-				
nati B	engals	S																Cin	L	R/C														
рр	W/L	P/S	Tot So	lo Asst	Sk	- Yds	QBP	TFL	Int - \	Yds -	TD	PD I	FF I	FR - Y	Yds S	рT	Totals		0-1	0/0	0	0	0	0.0	0.0	0	0	0	0	0	0	0 0	0	0
Pit	L	р	0	0 0	0.0	0.0	0	0	0	0	0	0	0	0	0	0																		
ri	LI	IA																																
	L P	PS																																
Bal	L P	PS																																
nati pp	Е	8 L 4-12 Bengals W/L L L	R L p 4-12 13/1 Bengals W/L P/S L p L IA	R L p 1 4-12 13/1 11 Bengals W//L P//S Tot So L p 0 L IA L PS L PS L PS	R L p 1 1 0 4-12 13/1 11 9 2 Bengals W/L P/S Tot Solo Asst L p 0 0 0 0 L IA L PS L PS	R L p 1 1 0 0.0 4-12 13/1 11 9 2 0.0 Bengals W/L P/S Tot Solo Asst Sk L p 0 0 0 0.0 L IA L PS L PS L PS	R L p 1 1 0 0.0 0.0 4-12 13/1 11 9 2 0.0 0.0 Bengals W/L P/S Tot Solo Asst Sk - Yds L p 0 0 0 0 0.0 0.0 L IA L PS L PS	R L p 1 1 0 0.0 0.0 0 4-12 13/1 11 9 2 0.0 0.0 0 Bengals W/L P/S Tot Solo Asst Sk - Yds QBP L p 0 0 0 0 0.0 0.0 0 L IA L PS L PS	R L p 1 1 0 0.0 0.0 0 0 0 0 4-12 13/1 11 9 2 0.0 0.0 0.0 0 0 0 0 0 0 0 0 0 0 0 0 0	R L p 1 1 0 0.0 0.0 0 0 0 0 4-12 13/1 11 9 2 0.0 0.0 0 0 0 Bengals W/L P/S Tot Solo Asst Sk - Yds QBP TFL Int- L p 0 0 0 0 0.0 0.0 0 0 0 L IA L PS L PS	R L p 1 1 0 0.0 0.0 0 0 0 0 0 4-12 13/1 11 9 2 0.0 0.0 0 0 0 0 0 Bengals W/L P/S Tot Solo Asst Sk - Yds QBP TFL Int- Yds - L p 0 0 0 0.0 0.0 0 0 0 0 0 L IA L PS L PS	R L p 1 1 0 0.0 0.0 0 <td>R L p 1 1 0 0.0 0.0 0 0 0 0 0 0 0 0 0 0 0 0 0</td> <td>R L p 1 1 0 0.0 0.0 0 0 0 0 0 0 0 0 0 0 0 0 0</td> <td>R L p 1 1 0 0.0 0.0 0 0 0 0 0 0 0 0 0 0 0 0 0</td> <td>R L p 1 1 0 0.0 0.0 0 0 0 0 0 0 0 0 0 0 0 0 0</td> <td>R L p 1 1 0 0.0 0.0 0 0 0 0 0 0 0 0 0 0 0 0 0</td> <td>R L p 1 1 0 0.0 0.0 0 0 0 0 0 0 0 0 0 0 0 0 0</td> <td>R L p 1 1 0 0.0 0.0 0 0 0 0 0 0 0 0 0 0 0 0 0</td> <td>R L p 1 1 0 0.0 0.0 0 0 0 0 0 0 0 0 0 0 0 0 0</td> <td>R L p 1 1 0 0.0 0.0 0 0 0 0 0 0 0 0 0 0 0 0 0</td> <td>R L p 1 1 0 0.0 0.0 0 0 0 0 0 0 0 0 0 0 0 0 0</td> <td>R L p 1 1 0 0.0 0.0 0 0 0 0 0 0 0 0 0 0 0 0 0</td> <td>R L p 1 1 0 0.0 0.0 0.0 0 0 0 0 0 0 0 0 0 0 0</td> <td>R L p 1 1 0 0.0 0.0 0 0 0 0 0 0 0 0 0 0 0 0 0</td> <td>R L p 1 1 0 0.0 0.0 0 0 0 0 0 0 0 0 0 0 0 0 0</td> <td>R L p 1 1 0 0.0 0.0 0 0 0 0 0 0 0 0 0 0 0 0 0</td> <td>R L p 1 1 0 0.0 0.0 0 0 0 0 0 0 0 0 0 0 0 0 0</td> <td>R L p 1 1 0 0.0 0.0 0 0 0 0 0 0 0 0 0 0 0 0 0</td> <td>R L p 1 1 0 0.0 0.0 0 0 0 0 0 0 0 0 0 0 0 0 0</td> <td>R L p 1 1 0 0.0 0.0 0 0 0 0 0 0 0 0 0 0 0 0 0</td> <td>R L p 1 1 0 0.0 0.0 0 0 0 0 0 0 0 0 0 0 0 0 0</td> <td>R L p 1 1 0 0.0 0.0 0.0 0 0 0 0 0 0 0 0 0 0 0</td> <td>R L p 1 1 0 0.0 0.0 0 0 0 0 0 0 0 0 0 0 0 0 0</td>	R L p 1 1 0 0.0 0.0 0 0 0 0 0 0 0 0 0 0 0 0 0	R L p 1 1 0 0.0 0.0 0 0 0 0 0 0 0 0 0 0 0 0 0	R L p 1 1 0 0.0 0.0 0 0 0 0 0 0 0 0 0 0 0 0 0	R L p 1 1 0 0.0 0.0 0 0 0 0 0 0 0 0 0 0 0 0 0	R L p 1 1 0 0.0 0.0 0 0 0 0 0 0 0 0 0 0 0 0 0	R L p 1 1 0 0.0 0.0 0 0 0 0 0 0 0 0 0 0 0 0 0	R L p 1 1 0 0.0 0.0 0 0 0 0 0 0 0 0 0 0 0 0 0	R L p 1 1 0 0.0 0.0 0 0 0 0 0 0 0 0 0 0 0 0 0	R L p 1 1 0 0.0 0.0 0 0 0 0 0 0 0 0 0 0 0 0 0	R L p 1 1 0 0.0 0.0 0 0 0 0 0 0 0 0 0 0 0 0 0	R L p 1 1 0 0.0 0.0 0 0 0 0 0 0 0 0 0 0 0 0 0	R L p 1 1 0 0.0 0.0 0.0 0 0 0 0 0 0 0 0 0 0 0	R L p 1 1 0 0.0 0.0 0 0 0 0 0 0 0 0 0 0 0 0 0	R L p 1 1 0 0.0 0.0 0 0 0 0 0 0 0 0 0 0 0 0 0	R L p 1 1 0 0.0 0.0 0 0 0 0 0 0 0 0 0 0 0 0 0	R L p 1 1 0 0.0 0.0 0 0 0 0 0 0 0 0 0 0 0 0 0	R L p 1 1 0 0.0 0.0 0 0 0 0 0 0 0 0 0 0 0 0 0	R L p 1 1 0 0.0 0.0 0 0 0 0 0 0 0 0 0 0 0 0 0	R L p 1 1 0 0.0 0.0 0 0 0 0 0 0 0 0 0 0 0 0 0	R L p 1 1 0 0.0 0.0 0 0 0 0 0 0 0 0 0 0 0 0 0	R L p 1 1 0 0.0 0.0 0.0 0 0 0 0 0 0 0 0 0 0 0	R L p 1 1 0 0.0 0.0 0 0 0 0 0 0 0 0 0 0 0 0 0

					GR	EG N	ЛАВ	in's	NF	L ST	ATIS	TIC	5						
REGU	LAR SEASON			TAC	KLES						INT	ERCE	PTIOI	NS		FUN	/IBLE	S	
Year	Team	GP	GS	Tot	Solo	Asst	Sk	Yds	QBP	TFL	No	Yds	Lg	TD	PD	FF	FR	Yds	SpT
2017	BUF/SF	7	0	1	1	0	0.0	0.0	0	0	0	0	Ō	0	1	0	0	0	1
2018	San Francisc	co 13	1	11	9	2	0.0	0.0	0	0	0	0	0	0	1	1	1	2	3
2019	Cincinnati	9	0	1	1	0	0.0	0.0	0	0	0	0	0	0	1	0	0	0	1
2020	TEN/JAX	5	4	21	20	1	0.0	0.0	0	0	0	0	0	0	3	0	0	0	0
2021	Tennessee	5	2	10	9	1	0.0	0.0	0	0	0	0	0	0	1	0	0	0	0
NFL T	otals	39	7	44	40	4	0.0	0.0	0	0	0	0	0	0	7	1	1	2	5
																•			


PLAY	OFFS			TAC	KLES						INT	ERCE	PTIO	NS		FUN	/IBLES	S	
Year	Team	GP	GS	Tot	Solo	Asst	Sk	Yds	QBP	TFL	No	Yds	Lg	TD	PD	FF	FR	Yds	SpT
2021	Tennessee	0	0	0	0	0	0.0	0.0	0	0	0	0	Ō	0	0	0	0	0	0
NFL T	otals	0	0	0	0	0	0.0	0.0	0	0	0	0	0	0	0	0	0	0	0

Single-Game Highs

Tackles - 10 vs. Chicago (12/27/20)

Passes Defensed - 1 (Seven times, last at Pittsburgh 12/19/21) Forced Fumble - 1 at Los Angeles Chargers (9/30/18)

Fumble Recovery - 1 against Chicago (12/23/18) Special Teams Tackles - 1 (Five times, last at Miami 12/22/19)



86 JOSH MALONE

WIDE RECEIVER • 6'3" • 205 LBS • COLLEGE: TENNESSEE

ACQUIRED: FREE AGENT - 2022 • NFL EXPERIENCE (NFL/TITANS): 3/1

HOMETOWN: GALLATIN, TENN.

GAMES PLAYED/GAMES STARTED: 26/7 (PLAYOFFS: 0/0)

PRO: The Titans signed free agent Josh Malone during the 2022 offseason to add depth to the wide receiving corps and special teams units. The 6-foot-3-inch, 205-pounder has appeared in 26 games with seven starts for the Cincinnati Bengals (2017-18) and the New York Jets (2019-2020), and has tallied 11 passes for 91 yards and one touchdown and added seven kickoff returns for 140 yards. The Gallatin, Tenn., native has also spent time with the Denver Broncos and Green Bay Packers. In three seasons at the University of Tennessee (2014-16), Malone totaled 104 catches (18th in program history) for 1,608 yards and 14 touchdowns.

CAREER HIGHLIGHTS:

- In 2020, Malone recorded seven kickoff returns for 140 yards (20.0 avg.), all of which set career-high marks.
- In 2017, Malone set career-bests in games played (11), receptions (six), receiving yards (63), receiving long (25) and receiving touchdowns (one).

TITANS TIDBITS:

- A native of Gallatin, Tenn., Malone was named Tennessee's Mr. Football as a high school senior in 2013.
- Malone's cousin, Mikki Allen, played defensive back at Tennessee, was a part of the school's 1998 National Championship team, and is the athletic director at Tennessee State.

CAREER TRANSACTIONS:

- The Gallatin, Tenn., native was originally drafted by the Cincinnati Bengals in the fourth round (128th overall) of the 2017 NFL Draft.
- · Waived by the Bengals on Sept. 1, 2019.
- Signed by the New York Jets to the team's practice squad on Sept. 4, 2019.
- Waived by the Jets on Sept. 5, 2020 and signed to the team's practice squad a day later.
- Signed by the Jets to the team's active roster off of the practice squad on Sept. 12, 2020.
- Waived by the Jets on Oct. 10, 2020.
- Signed by the Jets to the team's practice squad on Oct. 13, 2020.
- Waived by the Jets on Aug. 24, 2021.
- Signed by the Denver Broncos to the team's practice squad on Oct. 5, 2021.
- Waived by the Broncos on Oct. 12, 2021.
- Signed by the Green Bay Packers to the team's practice squad on Dec. 14, 2021.
- Waived by the Packers on Jan. 31, 2022.
- Signed by the Titans as a free agent on Feb. 22, 2022.

SEASON RECAPS:

2021 (0/0 - Denver; 0/0, 0/0 - Green Bay): Spent a portion of the season on the Denver Broncos' and Green Bay Packers' practice squads.

2020 (4/0 - New York Jets): Appeared in four contests and caught four passes for 16 yards and added seven kickoff returns for 140 yards (20.0 avg.). Added one 12-yard carry. Spent 13 weeks on the team's practice squad.

- Against San Francisco (9/20), made a career-best four receptions for 16 yards. Posted two kickoff returns for 49 yards (24.5 avg.) including a 32-yard return. Added one 12-yard carry for a first down.
- At Indianapolis (9/27), tallied four kickoff returns for 75 yards including a long of 40, all of which set career-marks.

2019 (2/0 - New York Jets): Spent the entire season on the Jets' practice

squad and appeared in two games as a reserve.

2018 (9/0 - Cincinnati): Saw action in nine games and caught one pass for 12 yards. Was inactive for seven contests.

• At Carolina (9/23), made one 12-yard reception for a first down.

2017 (11/7 - Cincinnati): Appeared in 11 games with seven starts and caught six passes for 63 yards, including a long of 25, and one touchdown, all of which set career-high marks. Added two carries for two yards. Was inactive for five contests.

 Against Indianapolis (10/29), caught two passes for 35 yards and one touchdown. Logged his first career score on a 25-yard touchdown reception.

COLLEGE:

- Appeared in 39 games with 31 starts and totaled 104 receptions for 1,608 yards and 14 touchdowns over three seasons at Tennessee (2014-16). His 104 receptions ranked 18th in program history.
- As a junior (2016), started all 13 games and set career-highs and led the team in receptions (50), receiving yards (972) and receiving touchdowns (11). His 972 receiving yards ranked 10th in Tennessee single-season history and were the most since 2012 (Justin Hunter, 1,083). His 11 receiving touchdowns tied for the third-most in program history and were the most since 2006. Averaged 19.4 yards per reception, which set a single-season record for receivers (minimum 50 catches), breaking the previous mark set in 2006. Recorded three 100-yard receiving games.
- As a sophomore (2015), saw action in 13 games and made 12 starts. Ranked third on the team with 31 catches for a team-high 405 yards and two touchdowns.
- As a true freshman (2014), appeared in 13 games and made six starts. Tallied 23 catches for 231 yards and one score.
- Majored in finance at Tennessee.

- Attended Station Camp (Tenn.) High School where he was named Tennessee's Mr. Football and earned first-team all-state honors as a senior in 2013.
- As a senior (2013), scored 31 total touchdowns four different ways (receiving, rushing, kickoff return and interception return). Tallied 71 receptions for 1,404 yards and 19 touchdowns, and 22 carries for 246 yards and five touchdowns.
- Rated a five-star recruit by Rivals, and a four-star recruit by 247Sports, ESPN. and Scout.
- · Son of Rebecca and Cordell Malone.
- Follow Malone on Twitter @joshuamalone03 and on Instagram @joshmalone03.
- Born Joshua Malone on March 21, 1996 in Gallatin, Tenn.

						J05	SH M	ALO	NE'S	GAM	E-	BY-	GAI	ΛE					
2017 Cind	cinna	ti Bengal	s		RE	CEIVING				2019 New	/ York	Jets			RE	CEIVING			
Date		Орр.	W/L	P/S	No	Yds	Avg	Lg	TD	Date		Орр.	W/L	P/S	No	Yds	Avg	Lg	TD
Sept 10		Bal	L	IA			_	_		Sept 8		Buf	L	PS					
Sept 14		Hou	L	IA						Sept 16		Cle	L	PS					
Sept 24	@	GB	L	IA						Sept 22	@	NE	L	PS					
Oct 1	@	Cle	W	IA						Oct 6	@	Phi	L	PS					
Oct 8		Buf	W	IA						Oct 13		Dal	W	PS					
Oct 22	@	Pit	L	р	0	0	-	-	0	Oct 21		NE	L	PS					
Oct 29		Ind	W	p	2	35	17.5	25t	1	Oct 27	@	Jax	L	PS					
Nov 5	@	Jax	L	р	1	13	13.0	13	0	Nov 3	@	Mia	L	PS					
Nov 12	@	Ten	L	Š	1	6	6.0	6	0	Nov 10		NYG	W	PS					
Nov 19	@	Den	W	S	0	0	-	-	0	Nov 17	@	Was	W	PS					
Nov 26		Cle	W	S	0	0	-	-	0	Nov 24		Oak	W	PS					
Dec 4		Pit	L	S	2	9	4.5	6	0	Dec 1	@	Cin	L	PS					
Dec 10		Chi	L	S	0	0	-	-	0	Dec 8		Mia	W	PS					
Dec 17	@	Min	L	р	0	0	-	-	0	Dec 12	@	Bal	L	PS					
Dec 24		Det	W	Š	0	0	-	-	0	Dec 22		Pit	W	р	0	0	-	-	0
Dec 31	@	Bal	W	S	0	0	-	-	0	Dec 29	@	Buf	W	p p	0	0	-	-	0
Totals			7-9	11/7	6	63	10.5	25t	1	Totals			7-9	2/0	0	0	-	-	0
2018 Cind	cinna	•				CEIVING				2020 New	York					CEIVING			
Date		Орр.	W/L	P/S	No	Yds	Avg	Lg	TD	Date		Орр.	W/L	P/S	No	Yds	Avg	Lg	TD
Sept 9	@	Ind	W	р	0	0	-	-	0	Sept 13	@	Buf	L	р	0	0	-	-	0
Sept 13		Bal	W	р	0	0	-	-	0	Sept 20		SF	L	р	4	16	4.0	13	0
0 1 00							12.0	12	0			1		n	^				^
Sept 23	@	Car	L	p	1	12	12.0	12		Sept 27	@	Ind	L	р	0	0	-	-	0
Sept 30	@	Atl	L		0	0	-	-	0	Oct 1	@	Den	L	p	0	0	-	-	0
Sept 30 Oct 7		Atl Mia	L W W	p	0	0		-	0	Oct 1 Oct 11		Den Ari	L	p NWT		•	-	-	
Sept 30 Oct 7 Oct 14	@	Atl Mia Pit	L W W L	р р р р	0	0		-	0	Oct 1 Oct 11 Oct 18	@	Den Ari Mia	L L	p NWT PS		•	-		
Sept 30 Oct 7 Oct 14 Oct 21		Atl Mia Pit KC	W W L L	р р р	0	0	12.0 - - -	- - -	0	Oct 1 Oct 11 Oct 18 Oct 25	@	Den Ari Mia Buf	L L L	p NWT PS PS		•	-	-	
Sept 30 Oct 7 Oct 14 Oct 21 Oct 28	@	Atl Mia Pit KC TB	W W L L	p p p p IA	0	0		- - -	0	Oct 1 Oct 11 Oct 18 Oct 25 Nov 1		Den Ari Mia Buf KC	L L L	P NWT PS PS PS		•	-	-	
Sept 30 Oct 7 Oct 14 Oct 21 Oct 28 Nov 11	@	Atl Mia Pit KC TB NO	W W L L W	p p p p IA p	0 0	0 0 0		-	0 0 0	Oct 1 Oct 11 Oct 18 Oct 25 Nov 1 Nov 9	@	Den Ari Mia Buf KC NE	L L L L	P NWT PS PS PS		•	-	-	
Sept 30 Oct 7 Oct 14 Oct 21 Oct 28 Nov 11 Nov 18	@	Atl Mia Pit KC TB NO Bal	W W L L	p p p p IA p IA	0 0	0 0 0		-	0 0 0	Oct 1 Oct 11 Oct 18 Oct 25 Nov 1 Nov 9 Nov 22	@	Den Ari Mia Buf KC NE LAC	L L L L	P NWT PS PS PS PS PS		•	-	-	
Sept 30 Oct 7 Oct 14 Oct 21 Oct 28 Nov 11 Nov 18 Nov 25	@	Atl Mia Pit KC TB NO Bal Cle	W W L L W L	P P P IA P IA IA	0 0	0 0 0			0 0 0	Oct 1 Oct 11 Oct 18 Oct 25 Nov 1 Nov 9 Nov 22 Nov 29	@	Den Ari Mia Buf KC NE LAC Mia	L L L L	P NWT PS PS PS PS PS		•	-	-	
Sept 30 Oct 7 Oct 14 Oct 21 Oct 28 Nov 11 Nov 18 Nov 25 Dec 2	@ @ @	Atl Mia Pit KC TB NO Bal Cle Den	W W L L W L	P P P IA IA IA IA	0 0	0 0 0			0 0 0	Oct 1 Oct 11 Oct 18 Oct 25 Nov 1 Nov 9 Nov 22 Nov 29 Dec 6	@ @ @	Den Ari Mia Buf KC NE LAC Mia LV	L L L L L	P NWT PS PS PS PS PS PS		•	- -	-	
Sept 30 Oct 7 Oct 14 Oct 21 Oct 28 Nov 11 Nov 18 Nov 25 Dec 2 Dec 9	@	Atl Mia Pit KC TB NO Bal Cle Den LAC	W W L L W L L	P P P IA P IA IA IA	0 0	0 0 0			0 0 0	Oct 1 Oct 11 Oct 18 Oct 25 Nov 1 Nov 9 Nov 22 Nov 29 Dec 6 Dec 13	0 0 0	Den Ari Mia Buf KC NE LAC Mia LV Sea		P NWT PS PS PS PS PS PS PS		•	-		
Sept 30 Oct 7 Oct 14 Oct 21 Oct 28 Nov 11 Nov 18 Nov 25 Dec 2 Dec 9 Dec 16	@ @ @	Atl Mia Pit KC TB NO Bal Cle Den LAC Oak	W W L L W L	P P P IA IA IA IA	0 0	0 0 0		-	0 0 0	Oct 1 Oct 11 Oct 18 Oct 25 Nov 1 Nov 9 Nov 22 Nov 29 Dec 6 Dec 13 Dec 20	@ @ @	Den Ari Mia Buf KC NE LAC Mia LV Sea LAR	L L L L L	P NWT PS PS PS PS PS PS PS PS PS		•	-		
Sept 30 Oct 7 Oct 14 Oct 21 Oct 28 Nov 11 Nov 18 Nov 25 Dec 2 Dec 9		Atl Mia Pit KC TB NO Bal Cle Den LAC Oak	W W L L W L L	P P P IA P IA IA IA	0 0	0 0 0	-	-	0 0 0 0	Oct 1 Oct 11 Oct 18 Oct 25 Nov 1 Nov 9 Nov 22 Nov 29 Dec 6 Dec 13	0 0 0 0 0	Den Ari Mia Buf KC NE LAC Mia LV Sea LAR Cle		P NWT PS PS PS PS PS PS PS PS PS		•			
Sept 30 Oct 7 Oct 14 Oct 21 Oct 28 Nov 11 Nov 18 Nov 25 Dec 2 Dec 9 Dec 16	@ @ @	Atl Mia Pit KC TB NO Bal Cle Den LAC Oak	W W L L W L L	PPPIA	0 0 0	0 0 0			0 0 0	Oct 1 Oct 11 Oct 18 Oct 25 Nov 1 Nov 9 Nov 22 Nov 29 Dec 6 Dec 13 Dec 20	0 0 0	Den Ari Mia Buf KC NE LAC Mia LV Sea LAR	L L L L L W W	P NWT PS PS PS PS PS PS PS PS PS	0	0	٠	-	0
Sept 30 Oct 7 Oct 14 Oct 21 Oct 28 Nov 11 Nov 18 Nov 25 Dec 2 Dec 9 Dec 16 Dec 23		Atl Mia Pit KC TB NO Bal Cle Den LAC Oak	W W L L W L L	P P P P IA P IA IA IA IA	0 0 0	0 0 0 0	12.0		0 0 0 0	Oct 1 Oct 11 Oct 18 Oct 25 Nov 1 Nov 9 Nov 22 Nov 29 Dec 6 Dec 13 Dec 20 Dec 27	0 0 0 0 0	Den Ari Mia Buf KC NE LAC Mia LV Sea LAR Cle	L L L L L W	P NWT PS PS PS PS PS PS PS PS PS		•	4.0	13	

				Jos	н ма	LONE'	S NFI	L STAT	ISTICS					
REGU	LAR SEASON				RECI	EIVING				RUSH	IING			
Year	Team	GP	GS	No	Yds	Avg	Lg	TD	Att	Yds	Avg	Lg	TD	
2017	Cincinnati	11	7	6	63	10.5	25t	1	2	2	1.0	4	0	
2018	Cincinnati	9	0	1	12	12.0	12	0	0	0	-	-	0	
2019	N.Y. Jets	2	0	0	0	-	-	0	0	0	-	-	0	
2020	N.Y. Jets	4	0	4	16	4.0	13	0	1	12	12.0	12	0	
2021	DEN/GB				Pı	actice So	quad							
NFL T	otals	26	7	11	91	8.3	25t	1	3	14	4.7	12	0	
REGU	LAR SEASON		PU	JNT RET	URNS			KIC	KOFF RE	TURNS				
Year	Team	No	FC	Yds	Avg	Lg	TD	No	Yds	Avg	Lg	TD		
2020	N.Y. Jets	0	0	0	-	-	0	7	140	20.0	40	0		
NFL T	otals	0	0	0	-	0	0	7	140	20.0	40	0		

Single-Game Highs

Receptions - 4 vs. San Francisco (9/20/20) Receiving Yards - 35 vs. Indianapolis (10/29/17) Long Reception - 25 vs. Indianapolis (10/29/17) Receiving Touchdown - 1 vs. Indianapolis (10/29/17) Kickoff Returns - 4 at Indianapolis (9/27/20) Kickoff Return Yards - 75 at Indianapolis (9/27/20) Kickoff Return Long - 40 at Indianapolis (9/27/20)



21 ROGER McCREARY

CORNERBACK • 5'11" • 190 LBS • COLLEGE: AUBURN ACQUIRED: 2ND ROUND - 2022 • NFL EXPERIENCE: ROOKIE

HOMETOWN: MOBILE, ALA.

GAMES PLAYED/GAMES STARTED: 0/0 (PLAYOFFS: 0/0)



PRO: The Titans selected Roger McCreary in the second round (35th overall) of the 2022 NFL Draft. The 5-foot-11-inch, 190-pounder is a physical, athletic cornerback that is known for always being around the ball. The Mobile, Ala., native was a two-year starter at Auburn and notched an impressive 22 passes defensed, including four interceptions, during his final two collegiate campaigns.

CAREER HIGHLIGHTS:

- In 2021, McCreary amassed a career-best 49 tackles and led Auburn with a career-high 16 passes defensed.
- In 2020, McCreary posted career-highs with three interceptions and seven tackles for loss as a junior with the Tigers.

TITANS TIDBITS:

- McCreary's pregame ritual is eating two plates of baked beans with sugar the night before a game. The tradition started when he got to Auburn and he says Bush's baked beans are his favorite.
- His uncle, Angelo James, was a defensive back for the Philadelphia Eagles.

CAREER TRANSACTIONS:

 The Mobile, Ala., native was selected by the Titans in the second round (35th overall) of the 2022 NFL Draft.

COLLEGE:

• During four seasons at Auburn, McCreary appeared in 43 games with 23 starts and posted 135 tackles, five interceptions, 35 passes defensed, 10 stops for loss, a forced fumble and two fumble recoveries.

AS A SENIOR (2021), started 12 games at cornerback and collected 49 tackles, an interception, a sack, two stops for loss and a team-best 16 passes defensed. Named a first-team All-America by The Athletic, Associated Press, ESPN and Reese's Senior Bowl. Was a Bednarik Award semifinalist.

- Against Alabama State (9/11), registered seven tackles and a 35-yard interception return for a score. Named SEC Defensive Player of the Week.
- At Penn State (9/18), collected four tackles and an interception.
- At Arkansas (10/16), notched five tackles and three passes defensed.
- Against Alabama (11/27), posted seven tackles and a team-best four passes defensed.

AS A JUNIOR (2020), started 10 games at cornerback and amassed 45 tackles, three interceptions, seven stops for loss, six passes defensed and a forced fumble. Named SEC Academic Honor Roll.

- Against Kentucky (9/26), notched four tackle, an interception and a forced fumble.
- At Georgia (10/3), posted two tackles and two passes defensed.
- At Ole Miss (10/24), registered an interception and thwarted a fake field goal attempt with a tackle for loss.
- At Mississippi State (12/1), recorded four tackles, an interception and two passes defensed.

AS A SOPHOMORE (2019), played in 13 games with a start at cornerback and posted 36 tackles, an interception, 12 passes defensed, a stop for loss and a fumble recovery.

- Against Tulane (9/7), notched three tackles, including a stop for loss and a pass defensed.
- At Arkansas (10/19), collected a team-high five tackles and two passes defensed.

- At Louisiana State (10/26), made his first career start and registered a career-best 10 tackles and his first career interception.
- Against Georgia (11/16), recorded a tackle and two passes defensed.

AS A TRUE FRESHMAN (2018), saw action in seven games and registered five tackles and a pass defensed.

 Graduated with a degree in interdisciplinary studies in August 2021 from Auburn.

- · Attended Williamson (Mobile, Ala.) High School.
- As a senior (2017), named first-team Class 5A All-State after collecting eight interceptions and more than 100 tackles. Also had more than 2,100 offensive yards and was named Optimist Club Player of the Year.
- Also participated in track and field, basketball and baseball.
- · Enjoys bowling and playing golf.
- Has two dogs Trouble (Boxer) and Ash (Yorkie/Shih Tzu mix).
- Follow McCreary on Twitter at @RogerJamez and on Instagram at @rod_james251.
- Son of Felicia James and has a sister, Tadaisha.
- Born Roger Lee McCreary on Feb. 10, 1999 in Mobile, Ala.

				ROG	ER I	McCl	REA	RY'S	s co	LLE	GE S	STAT	ist.	ICS					
SEASO	ON			TAC	KLES						INT	ERCE	PTIO	NS		FUN	IBLE:	S	
Year	Team	GP	GS	Tot	Solo	Asst	Sk	Yds	QBP	TFL	No	Yds	Lg	TD	PD	FF	FR	Yds	
2018	Auburn	7	0	5	2	3	0.0	0.0	NA	0	0	0	0	0	1	0	0	0	
2019	Auburn	13	1	36	30	6	0.0	0.0	NA	1	1	0	0	0	12	0	1	15	
2020	Auburn	10	10	45	38	7	0.0	0.0	NA	7	3	63	30	0	6	1	0	0	
2021	Auburn	12	12	49	41	8	1.0	7.0	NA	2	2	35	35t	1	16	0	1	0	
Totals		42	23	135	111	34	1.0	7.0	NA	10	6	98	35t	1	35	1	2	15	

Single-Game Highs

Tackles - 10 at Louisiana State (10/26/19)

Interceptions - 1 (Six times, last at Penn State 9/18/21)


Sacks - 1 at South Carolina (11/20/21)

Passes Defensed - 4 vs. Alabama (11/27/21)

Tackles For Loss - 2 at Mississippi (10/24/20)

Forced Fumble - 1 vs. Kentucky (9/26/20)

Fumble Recovery - 1 (Twice, last vs. Texas A&M 11/6/21)



13 RACEY McMATH

WIDE RECEIVER • 6'3" • 217 LBS • COLLEGE: LOUISIANA STATE

ACQUIRED: 6TH ROUND - 2021 • NFL EXPERIENCE: 2/2

HOMETOWN: NEW ORLEANS, LA.

GAMES PLAYED/GAMES STARTED: 9/0 (PLAYOFFS: 1/0)



PRO: The Titans selected Racey McMath with the 205th overall pick in the sixth round of the 2021 NFL Draft. The 6-foot-3 inch, 217-pound wide receiver possesses tremendous size and explosion for the position. He appeared in nine games as a rookie in 2021 primarily contributing on special teams, while adding two catches for eight yards. A native of New Orleans, La., he spent four seasons at Lousiana State University, appearing in 34 total games with six starts. McMath was a special teams standout during his career at LSU, and was a key contributor during the Tigers' 2019 national championship campaign.

TITANS TIDBITS:

- McMath's roommate at Louisiana State in 2019 was current Titans cornerback Kristian Fulton.
- His parents named him Racey due to the fact that during his mom's pregnancy, he never stayed still. "It felt like he was just racing in my stomach," said his mom, Pam, "so we said, 'OK, that's going to be his name—let's call him Racey."

CAREER TRANSACTIONS:

• The New Orleans, La., native was selected by the Titans in the sixth round (205th overall) of the 2021 NFL Draft.

SEASON RECAPS:

2021 (9/0, 1/0): Saw action in nine games as a reserve during his rookie campaign and caught two passes for eight yards. Registered four special teams tackles on coverage units. Placed on injured reserve on Nov. 13 and missed eight games before being activated from injured reserve designated to return on Dec. 11. Played as a reserve in the postseason contest. Tied for the team lead in special teams tackles once in 2021 (vs. IND). Made his NFL debut against Arizona (9/12/21).

- Against Arizona (9/12), saw action in his first NFL contest as a reserve on special teams.
- At Seattle (9/19), played as a reserve on special teams and collected a special teams stop on coverage units.
- Against Indianapolis (9/26), saw action as a reserve on special teams and at wide receiver. Tied for the team lead with a special teams tackle on coverage units.
- Against Jacksonville (12/12), returned to the lineup as a reserve at wide receiver and posted his first career catch for nine yards. Registered his first career reception on a jet sweep shovel pass during the Titans' final touchdown drive in the third quarter.
- At Pittsburgh (12/19), played as a reserve at wide receiver and registered a reception. Notched a special teams tackle on coverage units.
- At Houston (1/9), saw action as a reserve at wide receiver and on special teams. Set up the Titans' third touchdown of the second quarter by drawing a 45-yard pass interference penalty at the Houston four-yard line.
- Against Cincinnati (1/22), made his postseason debut as a reserve at wide receiver and on special teams.

COLLEGE:

- During four seasons at Louisiana State, McMath appeared in 34 games with six starts. His career totals included 33 receptions for 522 yards and four touchdowns. He also served as a key contributor on special teams, collecting six special teams tackles and a forced fumble.
- As a senior (2020), started all six games in which he appeared and caught 14 passes for 195 yards and one touchdown. Added a pair of special teams tackles and a forced fumble.
- As a junior (2019), developed into a key contributor among LSU's fleet of wide receivers, appearing in 14 games during a national championship

season. Produced career highs with 17 receptions, 285 receiving yards and three touchdowns. Added two special teams tackles.

- As a sophomore (2018), played in 12 games and caught two passes for 42 yards. Also contributed two tackles on special teams.
- As a freshman (2017), saw action in two games.
- · Majored in interdisciplinary studies at Louisiana State.

- Attended Edna Karr (New Orleans, La.) High School, where he helped lead the Cougars to state championship games as both a junior and senior.
 Rated a three-star recruit by 247Sports, Rivals, ESPN, and Scout and listed as a Top 30 overall prospect in Louisiana by 247Sports, Rivals, and ESPN
- As a senior in 2016, caught a pair of touchdown passes in helping Karr to a perfect 14-0 mark and the 4A state title in 2016. Named first team 4A by the Louisiana Sports Writers Association.
- Also ran track in high school and helped the relay team to a third-place finish in the 4x200 relay in spring 2016.
- Follow McMath on Twitter at @ohrae17_ and on Instagram at @ohrae17.
- · Son of Pam and James McMath.
- Born Racey James McMath on June 14, 1999 in New Orleans, La.

2021 Tenr	nesse	e Titans			RE	CEIVING				Nov 28	@	NE	L	IR					
Date		Орр.	W/L	P/S	No	Yds	Avg	Lg	TD	Dec 12		Jax	W	р	1	9	9.0	9	0
Sept 12		Ari	L	р	0	0	-	0	0	Dec 19	@	Pit	L	р	1	-1	-1.0	-1	0
Sept 19	@	Sea	W	p	0	0	-	0	0	Dec 23		SF	W	p	0	0	-	0	0
Sept 26		Ind	W	p	0	0	-	0	0	Jan 2		Mia	W	p	0	0	-	0	0
Oct 3	@	NYJ	L	p p	0	0	-	0	0	Jan 9	@	Hou	W	p p	0	0	-	0	0
Oct 10	@	Jax	W	IR						Totals			12-5	9/0	2	8	4.0	9	0
Oct 18		Buf	W	IR						Playoffs									
Oct 24		KC	W	IR						Jan 22		Cin	L	р	0	0	-	0	0
Oct 31	@	Ind	W	IR						Totals			0-1	1/0	0	0		0	0
Nov 7	@	LAR	W	IR															
Nov 14		NO	W	IR															
Nov 21		Hou	- 1	IR						1									

			RAC	EY Mo	MATH	'S NF	L STAT	ristic:	5				
REGULAR SEASON				REC	EIVING				RUSH	IING			
Year Team	GP	GS	No	Yds	Avg	Lg	TD	Att	Yds	Avg	Lg	TD	
2021 Tennessee	9	0	2	8	4.0	9	0	0	0	-	Ō	0	
NFL Totals	9	0	2	8	4.0	9	0	0	0	-	0	0	
PLAYOFFS	am GP GS No Yds Avg Lg TD Att Yds Avg Lg TD nnessee 9 0 2 8 4.0 9 0 0 0 - 0 0 s 9 0 2 8 4.0 9 0 0 0 - 0 0 s RECEIVING RUSHING am GP GS No Yds Avg Lg TD Att Yds Avg Lg TD												
<u>Year Team</u>	GP	GS	No	Yds	Avg	Lg	TD	Att	Yds	Avg	Lg	TD	
2021 Tennessee	1	0	0	0	-	0	0	0	0	-	0	0	
NFL Totals	1	0	0	0	-	0	0	0	0	-	0	0	

Single-Game Highs


Receptions - 1 (Twice, last at Pittsburgh 12/19/21)

Receiving Yards - 9 vs. Jacksonville (12/12/21)

Long Reception - 9 vs. Jacksonville (12/12/21)

<u>Additional Career Statistics</u> Special Teams Tackles - 3 (2021)

Misc. Tackles - 1 (2021)



24 ELIJAH MOLDEN

CORNERBACK • 5'10" • 192 LBS • COLLEGE: WASHINGTON

ACQUIRED: 3RD ROUND - 2021

NFL EXPERIENCE (NFL/TITANS): 2/2 • HOMETOWN: WEST LINN, ORE.

GAMES PLAYED/GAMES STARTED: 16/7 (PLAYOFFS: 1/1)

PRO: The Titans selected Elijah Molden in the third round (100th overall) of the 2021 NFL Draft. As a rookie, he appeared in 16 games with seven starts in the nickel defense. The 5-foot-10 inch, 192-pounder is a savvy and physical defender capable of playing multiple spots on defense and becoming a key contributor on special teams. An instinctive player with a nose for the football, he totaled 153 tackles, five interceptions, 25 passes defensed, four forced fumbles and two fumble recoveries in 44 games at the University of Washington.

CAREER HIGHLIGHTS:

- As a rookie in 2021, Molden ranked fifth on the team and first among Titans rookies with 60 tackles and registered one interception for a touchdown. He was one of six NFL rookie defensive backs with at least 60 tackles and one interception.
- In 2020, Washington's football season was limited to four games due to the COVID-19 pandemic. Molden started all four contests and finished third on the squad with 26 tackles to go with one interception and two passes defensed.
- In June 2021, Molden was named by the Pac-12 as a Tom Hansen Conference Medal recipient. The prestigious honor is awarded annually to each Pac-12 member institution's outstanding senior male and female student-athlete based on the combination of performance and achievement in scholarship, athletics and leadership. This followed Molden winning the Washington football team's Guy Flaherty Award, which is given to the team's most inspirational player as voted by the players.
- In 2019, Molden set career highs with a team-high 79 tackles, four interceptions and three forced fumbles.

TITANS TIDBITS:

- Molden comes from a football family. His father, Alex Molden, was inducted to the University of Oregon Hall of Fame and was an eight-year NFL cornerback with the Saints, Chargers and Lions after being selected by the Saints with the 11th overall draft pick in 1996. Elijah's older brother, Isaiah, played defensive line at Western Oregon.
- Molden is the second-oldest of eight children in his family. He has four brothers and three sisters.
- He is an avid reader and lists "Shoe Dog" by Phil Knight, "Tattoos on the Heart" by Greg Boyle, and "The Alchemist" by Paulo Coelho as three of his favorite books. He prefers hard copies of books as opposed to digital versions so that he can make notes and keep them in the books."

CAREER TRANSACTIONS:

 The West Linn, Ore., native was selected by the Titans in the third round (100th overall) of the 2021 NFL Draft.

SEASON RECAPS:

2021 (16/7, 1/1): Saw action in 16 games with seven starts at cornerback and registered 60 tackles, including three stops for loss, six quarterback pressures, an interception returned for a touchdown, four passes defensed, a forced fumble, a fumble recovery and two special teams tackles. Missed one contest on the reserve/COVID-19 list. Started the postseason contest and collected two tackles. Tied for the team lead in tackles once in 2021 (vs. KC). Led the team in quarterback pressures twice (vs. HOU, at PIT). Tied for the team lead in passes defensed once (vs. HOU). Tied for the team lead in special teams tackles once (vs. BUF). Made his NFL debut against Arizona (9/12/21). Made his first career start against Buffalo (10/18/21).

 Against Arizona (9/12), saw action in his first NFL contest as a reserve at nickelback and collected two tackles.

- At Seattle (9/19), played as a reserve at cornerback and posted two tackles. Teamed with Rashaan Evans to stuff Chris Carson for no gain on a rush off right end in the first quarter.
- At Jacksonville (10/10), saw action as a reserve at cornerback and compiled three tackles and a forced fumble. Forced a Dan Arnold fumble that was recovered by Kevin Byard and returned 30 yards for a touchdown early in the first quarter.
- Against Buffalo (10/18), made his first career start at cornerback and notched eight tackles, including a stop for loss. Registered a special teams tackle on coverage units. Stuffed Zack Moss for a three-yard loss on a rush off left end in the first quarter.
- Against Kansas City (10/24), started at cornerback and tied for the team lead with eight tackles.
- At Indianapolis (10/31), started at cornerback and posted two tackles and two passes defensed, including an interception return for a touchdown.
 Broke up a pass intended for Nyheim Hines in the fourth quarter. Gave the Titans a 31-24 lead with two-yard interception return for a touchdown off of Carson Wentz late in the fourth quarter.
- Against Houston (11/21), saw action as a reserve at cornerback and totaled six tackles, a team-best two quarterback pressures and a pass defensed. Ended a Texans' drive by breaking up a third-and-nine pass intended for Brevin Jordan along the sideline in the third quarter. Combined with Jayon Brown to stop Rex Burkhead for a two-yard loss on a rush up the middle in the third stanza.
- At Pittsburgh (12/19), saw significant action as a reserve at cornerback and notched four tackles, including a stop for loss and a team-high three quarterback pressures. Stonewalled Najee Harris for a five-yard loss on a rush off right tackle in the final stanza.
- Against San Francisco (12/23), missed the game on the reserve/COVID-10 list
- Against Miami (1/2), started at cornerback and notched a tackle, a pass defensed and his first career fumble recovery. Recovered a Tua Tagovailoa fumble at the Dolphins' 14-yard line in the first quarter. Deflected a pass intended for DeVante Parker in the second quarter.
- Against Cincinnati (1/22), started at nickelback in his postseason debut and registered two tackles.

COLLEGE

- In four seasons at the University of Washington, Molden appeared in 44 games with 20 starts. His totals included 153 tackles, seven tackles for loss, five interceptions, 25 passes defensed, four forced fumbles and two fumble recoveries. He earned first team All-Pac-12 honors on defense as a junior and senior and was named second team All-Pac-12 as an all-purpose/special teams player as a sophomore.
- As a senior (2020), started all four of the team's games in a shortened season due to the COVID-19 pandemic. Ranked third on the squad with 26 tackles and added one interception and two passes defensed. Earned first team All-Pac-12 honors for the second consecutive season. Named the university's male recipient of the Pac-12's Tom Hansen Conference Medal as well as the football team's defensive MVP and Guy Flaherty Award recipient as the team's most inspirational player. Honors also included second team All-American by Pro Football Focus, which also named him Pac-12 Player of the Year. He was a semifinalist for the Lott IMPACT Trophy.
- As a junior (2019), started all 13 games and led the team with 79 tackles, four interceptions, 17 passes defensed and three forced fumbles (tied).
 Added 5.5 tackles for loss and a fumble recovery. Honors included first team All-Pac-12, CoSIDA Academic All-District 8 team, second team Pro Football Focus All-America, first team Pro Football Focus All-Pac-12, first

Tennessee Titans 2022 Media Guide

team Associated Press All-Pac-12 and Pac-12 Academic Honor Roll. Won the Husky Excellence Award and the 101 Club Academic Award. Named the MVP of the Las Vegas Bowl against Boise State (12/21) after totaling nine tackles, a half tackle for loss, a forced fumble and an interception in the win

- As a sophomore (2018), played in all 14 games with three starts and totaled 29 tackles, five passes defensed, one forced fumble and one fumble recovery. Won the team's Most Outstanding Special Teams Player award and earned second team All-Pac-12 honors as an all-purpose/special teams player. Also named first team Academic All-Pac-12.
- As a true freshman (2017), played in all 13 games and registered 19 tackles, 0.5 tackles for loss and one pass defensed.
- Graduated from Washington in December 2020 with a degree in communications.

PERSONAL:

- · Married to Danelle.
- Attended West Linn (Ore.) High School, where he was named first team 6A All-State at cornerback and second team at running back as a senior in 2016. Also first team All-Three Rivers League at both positions and first team USA Today All-Oregon at defensive back, he helped lead the Lions to a 14-0 record, including five wins in the 6A state playoffs. Rushed for 702 yards and 10 touchdowns, caught 19 passes for 249 yards and six touchdowns, and added three interceptions.
- Listed by ESPN.com as the No. 213 overall prospect and as the No. 19 cornerback in the country, and as the No. 2 prospect in Oregon. Ranked the No. 151 overall recruit and No. 17 cornerback in the country by Scout.com, while 247sports.com listed him at No. 2 in Oregon, No. 25 in the nation at cornerback and No. 193 overall.
- As a junior in 2015, earned first team All-Three Rivers League on both sides of the ball.
- Follow Molden on Twitter and on Instagram at @e_mold3n.
- Son of Christin and Alex Molden.
- Born Elijah Monroe Molden on Jan. 30, 1999 in New Orleans, La.

2021 Ter	nessee '	Titans																Nov 28	@ NE	L	S	0	0	0	0.0	0.0	0	0	0	0	0	0	0	0	0
Date	Opp	W/L	P/S	Tot S	olo A	sst	Sk	- Yds	QBP	TFL	Int -	Yds -	TD I	PD F	FF	R - Yds	SpT	Dec 12	Jax	W	S	5	2	3	0.0	0.0	0	0	0	0	0	0	0	0	0
Sept 12	Ari	L	р	2	2	0	0.0	0.0	0	0	0	0	0	0	0	0 0	0	Dec 19	@ Pit	L	р	4	4	0	0.0	0.0	3	1	0	0	0	0	0	0	0
Sept 19	@ Sea	W	p	2	0	2	0.0	0.0	0	0	0	0	0	0	0	0 0	0	Dec 23	SF	W	R/C														
Sept 26	Ind	W	p	1	1	0	0.0	0.0	0	0	0	0	0	0	0	0 0	0	Jan 2	Mia	W	S	1	0	1	0.0	0.0	0	0	0	0	0	1	0	1	0
Oct 3	@ NYJ	L	p	0	0	0	0.0	0.0	0	0	0	0	0	0	0	0 0	0	Jan 9	@ Hou	W	р	6	6	0	0.0	0.0	0	1	0	0	0	0	0	0	0
Oct 10	@ Jax	W	p	3	3	0	0.0	0.0	0	0	0	0	0	0	1	0 0	0	Totals		12-5	16/7	60	42	18	0.0	0.0	6	3	1	2	1	4	1	1	0
Oct 18	Buf	W	S	8	6	2	0.0	0.0	0	1	0	0	0	0	0	0 0	1	Playoffs																	
Oct 24	KC	W	S	8	6	2	0.0	0.0	0	0	0	0	0	0	0	0 0	0	Jan 22	Cin	L	S	2	0	2	0.0	0.0	0	0	0	0	0	0	0	0	0
Oct 31	@ Ind	W	S	2	2	0	0.0	0.0	0	0	1	2	1	2	0	0 0	0	Totals		0-1	1/1	2	0	2	0.0	0.0	0	0	0	0	0	0	0	0	0
Nov 7	@ LAR	W	S	8	6	2	0.0	0.0	0	0	0	0	0	0	0	0 0	0																		
Nov 14	NO	W	р	4	1	3	0.0	0.0	1	0	0	0	0	0	0	0 0	1																		
Nov 21	Hou	L	p	6	3	3	0.0	0.0	2	0	0	0	0	1	0	0 0	0																		

ELIJAH MOLDEN'S NFL STATISTICS																			
REGULAR SEASON					TACKLES								PTIO	NS	FUMBLES				
Year	Team	GP	GS	Tot	Solo	Asst	Sk	Yds	QBP	TFL	No	Yds	Lg	TD	PD	FF	FR	Yds	SpT
2021	Tennessee	16	7	60	42	18	0.0	0.0	6	3	1	2	2t	1	4	1	1	0	2
NFL T	otals	16	7	60	42	18	0.0	0.0	6	3	1	2	2t	1	4	1	1	0	2
PLAY	OFFS	TACKLES									INT	ERCE	PTIO	NS	FUMBLES				
Year	-						01								-	L CC	ED	Vda	CnT
<u>i eai</u>	Team	GP	GS	Tot	Solo	Asst	Sk	Yds	QBP	TFL	No	Yds	Lg	TD	PD	FF	FR	Tus	SpT
2021	Tennessee	<u>GP</u> 1	<u>GS</u> 1	<u>Tot</u> 2	Solo 0	Asst 2	0.0	0.0	0 QBP	1 FL 0	NO	<u>Yds</u> 0	Lg 0	<u> 1D</u> 0	<u>PD</u>	0	_ <u>FK</u>	0	0 0

Single-Game Highs

Tackles - 8 (Three times, last at L.A. Rams 11/7/21)

Interceptions - 1 at Indianapolis (10/31/21)

Passes Defensed - 2 at Indianapolis (10/31/21)

Tackles For Loss - 1 (Three times, last at Houston 1/9/22)

Forced Fumbles - 1 at Jacksonville (10/10/21)

Fumble Recoveries - 1 vs. Miami (1/2/22)

Quarterback Pressures - 3 at Pittsburgh (12/19/21)


Special Teams Tackles - 1 (Twice, last vs. New Orleans 11/14/21)

Additional Statistics

Touchdowns - 1 (2-yard interception return at Indianapolis, 10/31/21)

Playoff Single-Game Highs

Tackles - 2 vs. Cincinnati (1/22/22)



33 A.J. MOORE JR.

SAFETY • 5'11" • 200 LBS • COLLEGE: MISSISSIPPI ACQUIRED: UNRESTRICTED FREE AGENT (HOU) - 2022 NFL EXPERIENCE (NFL/TITANS): 5/1 • HOMETOWN: BASSFIELD, MISS. GAMES PLAYED/GAMES STARTED: 55/5 (PLAYOFFS: 3/0)

PRO: The Titans signed A.J. Moore Jr. as an unrestricted free agent during the 2022 offseason to add depth and experience in the secondary and on special teams units. The 5-foot-11-inch, 200-pound safety amassed 35 tackles, a sack, two stops for loss, two forced fumbles and a fumble recovery, while adding 34 special teams tackles in his first four NFL seasons (2018-21) with the Houston Texans.

CAREER HIGHLIGHTS:

- From 2018-21, Moore Jr.'s 34 total special teams tackles led the Texans special teams unit.
- In 2020, Moore Jr. started a career-best five games at safety and posted season-highs with 31 tackles, a sack, two quarterback hits, a pass defensed and a forced fumble.

TITANS TIDBITS:

• A.J.'s twin brother, C.J., plays safety for the Detroit Lions. They both played in the same defensive backfield at Ole Miss.

CAREER TRANSACTIONS:

- The Bassfield, Miss., native was originally signed by the New England Patriots as a rookie free agent on May 11, 2018.
- Waived by the Patriots on Sept. 1, 2018.
- · Claimed off waivers by the Houston Texans on Sept. 2, 2018.
- Signed by the Titans as an unrestricted free agent on March 21, 2022.

SEASON RECAPS:

2021 (12/0 - Houston): Played in 12 games and posted two tackles with a forced fumble on defense to go along with seven special teams tackles. Placed on injured reserve on Sept. 2 and missed the first three games of the season before being activated from injured reserve designated to return on Oct. 2. Spent two contests on the reserve/COVID-19 list.

- At Arizona (10/24), notched a tackle on defense.
- At Miami (11/7), recorded a forced fumble and a special teams stop.
- At Tennessee (11/21), posted a season-high two special teams tackles on coverage units.
- Against Indianapolis (12/5), registered a tackle on defense and a special teams stop on coverage units.

2020 (11/5 - Houston): Appeared in 11 games with five starts at safety and set career highs with 31 tackles, a sack, two quarterback hits, a pass defensed and a forced fumble. Registered four special teams tackles on coverage units. Placed on injured reserve on Sept. 28 and missed five games before being activated from injured reserve designated to return on Nov. 14.

- At Kansas City (9/10), made his first career start, recorded his first career pass defensed and had a solo tackle.
- At Pittsburgh (9/27), finished with three tackles, a quarterback hit and a special teams tackle.
- Against New England (11/22), notched three tackles and a special teams tackle.
- Against Indianapolis (12/6), finished with four total tackles and recorded his first career sack.
- Against Tennessee (1/3), became the fifth defensive back in franchise history with at least 10 total tackles and a forced fumble in a game.

2019 (16/0, 2/0 - Houston): Saw action in all 16 games in his second season and led the Texans with a single-season career-high 12 special teams tackles. Added two solo tackles and one tackle for loss as a safety

on defense.

- Against Jacksonville (9/15), recorded two special teams tackles in the win.
- At Baltimore (11/17), registered a tackle and his first career tackle for loss, bringing down Mark Andrews behind the line on a fake field goal attempt.
- At Tennessee (12/15), notched a special teams tackle and recovered a blocked field goal.
- At Tampa Bay (12/21), tallied a career-high three special teams tackles.
- Against Tennessee (12/29), recorded a solo tackle on defense and two tackles on special teams.
- Against Buffalo (1/4), posted a quarterback hit and a special teams tackle in the win in the wild card round.

2018 (16/0, 1/0 - Houston): Played in all 16 games as a rookie and finished with a team-leading 11 special teams tackles. Played as a reserve on his first career postseason contest.

- At New England (9/9), made his NFL debut and contributed on special teams.
- Against N.Y. Giants (9/23), notched his first-career special teams tackle.
- At Jacksonville (10/21), notched a special teams tackle and downed Trevor Daniel's 55-yard punt at the one-yard line.
- At Denver (11/4), led the team with a then career-high two special teams tackles.
- Against Tennessee (11/27), contributed on special teams and recorded a fumble recovery.
- Against Indianapolis (12/9), notched two special teams tackles on coverage units.
- Against Indianapolis (1/5), played on special teams in his postseason debut in the wild card round.

COLLEGE:

- Played four seasons (2014-17) at Mississippi and appeared in 37 career games over four seasons for the Rebels, recording 132 total tackles, two sacks, five passes defensed, three fumble recoveries and two forced fumbles
- As a senior (2017), started every game at the nickel position and recorded a career-high 48 total tackles, three tackles for loss, a sack and three passes defensed.
- As a junior (2016), recorded 42 total tackles and ranked fourth on the team with five tackles for loss, while appearing in all 12 games as a reserve and on special teams.
- As a sophomore (2015), notched 26 total tackles, a sack, two forced fumbles and two fumble recoveries in eight games.
- As a true freshman (2014), tallied 16 total tackles, 1.5 tackles for loss and one pass defensed in seven games.
- · Majored in general studies at Ole Miss.

- Attended Bassfield (Miss.) High School.
- As a senior (2013), earned first-team all-state honors as a linebacker by The Clarion-Ledger after recording 132 total tackles, 11 tackles for loss and 3.5 sacks, in addition to five rushing touchdowns.
- Named the Class 2A Defensive Player of the Year and Region 7-2A Defensive Player of the Year by the Mississippi Association of Coaches and led Bassfield to a 15-1 record and a second-consecutive Class 2A state championship in 2013.
- As a junior (2012), earned second-team Class 2A all-state honors by the Mississippi Association of Coaches after leading Bassfield to a 16-0 record and a 2A state championship.
- Participated in track and field and placed runner-up to former Ole Miss

teammate Kailo Moore in the 100 and 200 meters at the 2013 Class 2A state track and field meet as a senior.

- Follow Moore on Twitter at @aMOORE_40 and Instagram at @alvinmoorejr.
- Born Alvin James Moore on Dec. 15, 1995 in Bassfield, Miss.

A.J. MOORE JR.'S NFL STATISTICS																					
REGU	LAR SEASO	KLES							INTERCEPTIONS					FUMBLES							
Year	Team	GP	GS	Tot	Solo	Asst	Sk	Yds	QBP	TFL	No	Yds	Lg	TD	PD	FF	FR	Yds	SpT		
2018	Houston	16	0	0	0	0	0.0	0.0	0	0	0	0	0	0	0	0	1	0	11		
2019	Houston	16	0	2	2	0	0.0	0.0	0	1	0	0	0	0	0	0	0	0	12		
2020	Houston	11	5	31	18	13	1.0	10.0	2	1	0	0	0	0	1	1	0	0	4		
2021	Houston	12	0	2	0	2	0.0	0.0	0	0	0	0	0	0	0	1	0	0	7		
NFL T	otals	55	5	35	20	15	1.0	10.0	2	2	0	0	0	0	1	2	1	0	34		
PLAY	OFFS	TACKLES							INTERCEPTIONS							FUMBLES					
Year	Team	GP	GS	Tot	Solo	Asst	Sk	Yds	QBP	TFL	No	Yds	Lg	TD	PD	FF	FR	Yds	SpT		
2018	Houston	1	0	0	0	0	0.0	0.0	0	0	0	0	0	0	0	0	0	0	0		
2019	Houston	2	0	0	0	0	0.0	0.0	1	0	0	0	0	0	0	0	0	0	1		
NFL T	otals	3	0	0	0	0	0.0	0.0	1	0	0	0	0	0	0	0	0	0	1		

Single-Game Highs

Tackles - 10 vs. Tennessee (1/3/21)

Sacks - 1 vs. Indianapolis (12/6/20)

Passes Defensed - 1 at Kansas City (9/10/20)

Forced Fumbles - 1 (Twice, last at Miami, 11/7/21)


Special Teams Tackles - 3 at Tampa Bay (12/21/19)

Playoff Single-Game Highs

Special Teams Tackles - 1 vs. Buffalo (1/4/20)

Additional Statistics

Special Teams Fumble Recovery - 1 vs. Tennessee (11/26/18)



82 BRILEY MOORE

TIGHT END • 6'4" • 240 LBS • COLLEGE: KANSAS STATE

ACQUIRED: FREE AGENT - 2021 • NFL EXPERIENCE (NFL/TITANS): 2/2

HOMETOWN: BLUE SPRINGS, MO.

GAMES PLAYED/GAMES STARTED: 0/0 (PLAYOFFS: 0/0)

PRO: The Titans signed Briley Moore as a rookie free agent following the 2021 NFL Draft. His rookie season came to a premature end after being placed on injured reserve early in 2021 training camp. The 6-foot-4-inch, 240-pounder entered the NFL after one season at Kansas State. He began his collegiate career at Northern Iowa.

TITANS TIDBITS:

 Moore was a three-year starter for the Blue Springs South High School basketball team in Missouri and helped lead the team to a state championship in 2015.

CAREER TRANSACTIONS:

• The Blue Springs, Mo., native was signed by the Titans as a rookie free agent on May 14, 2021.

SEASON RECAPS:

2021 (0/0, 0/0): Did not see action as a rookie after being placed on injured reserve on Aug. 1.


COLLEGE:

- Appeared in nine games with seven starts at tight end as a redshirt senior at Kansas State (2020), where he totaled 22 catches for 338 yards and three touchdowns in his first season with the Wildcats. His three touchdowns tied for the fourth-most in program history by a tight end. Earned second-team All-Big 12 honors.
- Transferred to Kansas State from Northern Iowa, where he appeared in 36 games with 21 starts at tight end over four seasons (2016-19). Recorded 85 receptions for 1,116 yards and five scores during his time at Northern Iowa.
- In 2019, saw action in one game for Northern lowa and made four catches for 26 yards before suffering a season-ending injury.
- In 2018, played in all 12 games and made 10 starts. Caught 39 passes for 536 yards and four touchdowns, all of which led the team. Earned first-team All-Missouri Valley honors.

- In 2017, saw action in all 13 games with 10 starts and made 38 catches for 494 yards, both of which ranked second on the squad. Earned honorable mention All-Missouri Valley accolades.
- As a freshman in 2016, appeared in 10 games and caught four passes for 60 yards and a score.
- Majored in physical therapy at Kansas State.

- · Married to Kaitlyn with a son, Malachi.
- Attended Blue Springs South (Mo.) High School, where he earned first team all-state, all-district and all-conference recognition after catching 37 passes for 672 yards and 15 touchdowns as a senior.
- · Also lettered in basketball in high school.
- Son of Katie Moore and has one sibling, Kyla.
- Follow Moore on Instagram @brileymoore and on Twitter @briley moore22.
- Born Briley Moore on Jan. 13, 1998 in Blue Springs, Mo.

			BRII	LEY M	OORE	'S NF	L STAT	ISTICS	5				
REGULAR SEA	ASON			RECI	EIVING				RUSH	IING			
Year Team	GP	GS	No	Yds	Avg	Lg	TD	Att	Yds	Avg	Lg	TD	
2021 Tennes	ssee 0	0		In	jured Res	serve							
NFL Totals	0	0	0	0	-	-	0	0	0	-	-	0	



52 DANIEL MUNYER

CENTER • 6'1" • 305 LBS • COLLEGE: COLORADO

ACQUIRED: FREE AGENT - 2019 • NFL EXPERIENCE (NFL/TITANS): 5/3

HOMETOWN: HARBOR CITY, CALIF.

GAMES PLAYED/GAMES STARTED: 19/1 (PLAYOFFS: 1/0)

PRO: Offensive lineman Daniel Munyer originally joined the Titans as a member of the practice squad during the 2019 season. He spent most of the next three seasons on the practice squad and active roster with the Titans, appearing in three games in 2020. The 6-foot-1-inch, 305-pounder originally signed with the Kansas City Chiefs as a rookie free agent following the 2015 NFL Draft. The Harbor City, Calif., native has also spent time with the Arizona Cardinals and Indianapolis Colts, appearing in 16 career games with one start at right guard prior to his arrival in Tennessee. Munyer was a three-year starter at Colorado where he saw action in 43 games and made 39 starts at right guard and center.

TITANS TIDBITS:

 As a senior at Colorado, Munyer was awarded the department of communication's Academic Leadership Award for his dedication to learning and strong positive presence in the classroom.

CAREER TRANSACTIONS:

- The Harbor City, Calif., native was signed by the Kansas City Chiefs as a rookie free agent on May 19, 2015.
- Waived by the Chiefs on Sept. 5, 2015.
- Signed by the Chiefs to the team's practice squad on Sept. 8, 2015.
- Waived by the Chiefs on Oct. 13, 2015.
- Signed by the Chiefs to the team's practice squad on Nov. 30, 2015.
- Signed by the Chiefs to the active roster off of the practice squad on Dec. 2, 2015.
- Waived by the Chiefs on Dec. 8, 2015.
- Signed by the Chiefs to the team's practice squad on Dec. 10, 2015.
- Signed by the Chiefs to the active roster off of the practice squad on Jan. 5, 2016.
- Waived by the Chiefs on Sept. 3, 2016.
- Signed by the Chiefs to the team's practice squad on Sept. 5, 2016 and waived a day later.
- Signed by the Chiefs to the team's practice squad on Sept. 20, 2016.
- Waived by the Chiefs on Sept. 24, 2016.
- Signed by the Chiefs to the team's practice squad on Sept. 27, 2016.
- · Waived by the Chiefs on Oct. 1, 2016.
- Signed by the Arizona Cardinals to the team's practice squad on Dec. 28, 2016.
- Signed by the Cardinals to a future's contract on Jan. 3, 2017.
- Re-signed by the Cardinals on March 22, 2018.
- Signed by the Indianapolis Colts as a free agent on July 24, 2019.
- Waived by the Colts on Aug. 31, 2019.
- Signed by the Titans to the team's practice squad on Oct. 8, 2019.
- Waived by the Titans on Nov. 5, 2019.
- Signed by the Titans to the team's practice squad on Nov. 13, 2019.
- Re-signed by the Titans on Jan. 20, 2020.
- Waived by the Titans on Nov. 7, 2020.
- Signed by the Titans to the team's practice squad on Nov. 10, 2020.
- Activated from the practice squad to the active roster standard elevation on Dec. 19, 2020.
- Activated from the practice squad to the active roster COVID-19 replacement on Jan. 9, 2021.
- Re-signed by the Titans on Jan. 11, 2021.
- Waived by the Titans on Nov. 4, 2021 and signed to the team's practice squad two days later.
- Activated from the practice squad to the active roster standard elevation on Dec. 18, 2021.

• Activated from the practice squad to the active roster COVID-19 replacement on Dec. 23, 2021.

SEASON RECAPS:

2021 (0/0 - Tennessee): Placed on injured reserve on Sept. 2 and missed the first eight games of the season. Activated from injured reserve designated to return on Nov. 1. Was inactive for one contest and dressed but did not play in another game. Spent seven weeks and the postseason contest on the team's practice squad.

- At Pittsburgh (12/19), was inactive.
- Against San Francisco (12/23), dressed but did not see action.

2020 (3/0, 0/0 - Tennessee): Appeared as a reserve in the first three games. Was inactive for five games. Spent seven weeks on the team's practice squad. Was elevated to the active roster from the practice squad on gameday twice. Dressed but did not play in the postseason contest.

- At Denver (9/14), saw action as a reserve on special teams.
- Against Jacksonville (9/20), played as a reserve on special teams.
- At Minnesota (9/27), saw action as a reserve on special teams.

2019 (0/0, 0/0 - Tennessee): Spent a total of 10 weeks during the regular season and three weeks during the postseason on the practice squad.

2018 (14/1 - Arizona): Saw action in a career-high 14 games for the Cardinals and made his first career start at right guard.

• Against Denver (10/18), made his first career start.

2017 (1/0 - Arizona): Appeared in one game on the season as a reserve on the offensive line before being placed on injured reserve on Nov. 6. Dressed but did not play in four contests.

2016 (0/0 - Kansas City): Spent part of the season on the Chiefs practice squad.

2015 (1/0; 1/0 - Kansas City): Appeared in one regular season game and one postseason contest as a rookie.

- At Oakland (12/6), made his NFL debut on special teams.
- At Houston (1/9/16), saw action as a reserve at center on Wild Card Weekend.

COLLEGE:

- In four seasons at Colorado (2011-14), Munyer played in 43 games with 39 starts, including 36 consecutive starts over his final three seasons. 30 of his starts came at right guard and he made six starts at center.
- As a senior (2014), started all 12 games at right guard and earned honorable mention All-Pac-12 and first-team All-Colorado honors from the National Football Foundation.
- As a junior (2013), started all 12 games at right guard.
- As a sophomore (2012), started all 12 games and earned honorable mention All-Pac-12 recognition. Made six starts at center.
- As a redshirt freshman (2011), appeared in seven games and made three starts.
- Redshirted in 2010.
- Graduated from Colorado with a degree in communications.

- Attended Notre Dame (Calif.) High School where he earned all-state, allarea, all-league and all-conference honors as a senior.
- Was a three-year starter on the offensive line and started one season on

the defensive line.

- Also lettered in track and field.
- Follow Munyer on Instagram at @bigmuney52.
 Born Daniel Munyer on March 4, 1992 in Harbor City, Calif.

D	ANIEL MUN	IYER'	S NF	L STATISTICS
REGU	LAR SEASON			
Year	Team	GP	GS	
2015	Kansas City	1	0	
2017	Arizona	1	0	
2018	Arizona	14	1	
2020	Tennessee	3	0	
2021	Tennessee	0	0	_
NFL T	otals	19	1	
PLAY	OFFS			
Year	Team	GP	GS	
2015	Kansas City	1	0	
2020	Tennessee	0	0	_
NFL T	otals	1	0	
<u>Starts</u> 2018 -	Breakdown: 1 RG			

Veterans and Draft Picks Tennessee Titans 2022 Media Guide



LARRELL MURCHISON



PRO: The Titans selected Larrell Murchison in the fifth round of the 2020 NFL Draft. The 6-foot-2, 297-pound defensive lineman displays great power and quickness and has the ability to play multiple positions along the defensive front. The Elizabethtown. N.C., native has appeared in 21 games with five starts at defensive end over his first two seasons in Tennessee. He was an All-ACC performer as a senior at N.C. State and amassed 11 sacks and 20 tackles for loss in his two seasons with the Wolfpack.

CAREER HIGHLIGHTS:

- In 2021, Murchison set career-high marks in games played (11), games started (five), tackles (eight), and quarterback pressures (one).
- · As a rookie in 2020, played in 10 games and totaled five tackles and a stop for loss. Appeared in the team's postseason contest.

TITANS TIDBITS:

- · Since entering the NFL, Murchison has made an effort to make a difference in the lives of those in his hometown of Elizabethtown, N.C. In December 2020, during Murchison's rookie season, he provided new winter coats, toys, and holiday presents to children of single-parent households. In July 2021, he hosted his First Annual Community Fun Day for over 500 children and parents. The event included various activities for children such as TikTok dance competitions. A number of NFL players attended the event in support of Murchison, including fellow defensive lineman Teair Tart.
- · Larrell's fraternal brother, Farrell, who played running back at Winston Salem State, was diagnosed with testicular cancer in 2018. Larrell supported him through the treatment and recovery. "My role was to stay strong for him. We're extremely close, and it was hard. But we got through it, and he's now cancer free and about to graduate."
- · Murchison grew up working with his mother at her restaurant in Elizabethtown called Glenda's Just Desserts and Lunch Counter, which she has owned for more than 10 years. He would work doing whatever needed to be done - mopping floors, sweeping, waiting tables and taking orders. "Everything is good, but if you go I'd say start with the fried pork chops, mac and cheese and cabbage."
- · Murchison loves everything music and enjoys playing the drums. His dad played drums in the church when he was younger, and he just followed in his footsteps.

CAREER TRANSACTIONS:

. The Elizabethtown, N.C., native was selected by the Titans in the fifth round (174th overall) of the 2020 NFL Draft.

SEASON RECAPS:

2021 (11/5, 0/0): Played in 11 games with five starts and registered eight tackles, including a stop for loss and a quarterback pressure. Placed on injured reserve on Oct. 1 and missed three games before being activated from injured reserve designated to return on Oct. 23. Was inactive for three regular season games and the postseason contest. Made his first career start against Arizona (9/12/21).

- · Against Arizona (9/12), made his first career start at defensive end and collected a tackle. Teamed with Derick Roberson to bring down James Conner for no gain on a rush off left tackle in the second quarter.
- At Seattle (9/19), started at defensive end and posted a tackle for loss. Stuffed Russell Wilson for a three-yard loss on a rush up the middle in the
- Against Indianapolis (9/26), played as a reserve at defensive end and tallied a tackle.
- · At Indianapolis (10/31), saw action as a reserve on the defensive front

and posted a tackle and a quarterback pressure.

- At L.A. Rams (11/7), played as a reserve on the defensive front and tallied a tackle.
- Against Houston (11/21), started at defensive end and totaled two
- At Houston (1/9), started at defensive end and compiled a tackle. Combined with Bud Dupree to stop David Johnson for no gain on a rush off left guard in the first quarter.

2020 (10/0, 1/0): Played in 10 games as a rookie and registered five tackles, including a stop for loss. Was inactive for six games. Appeared as a reserve in the postseason contest and notched a tackle. Made his NFL debut against Jacksonville (9/20/20).

- Against Jacksonville (9/20), played as a reserve on the defensive front in his first NFL contest and posted a tackle.
- Against Buffalo (10/13), played as a reserve on the defensive front and tallied two tackles, including a stop for loss. Combined with Chris Jackson to stuff Devin Singletary for a three-yard loss on a rush up the middle in the first quarter.
- · Against Indianapolis (11/12), saw limited action as a reserve on the defensive front before leaving the game late in the first quarter with an injury.
- At Jacksonville (12/13), returned to the lineup as a reserve on the defensive front and notched a tackle. Teamed with David Long Jr. to stuff Devine Ozigbo for a two-yard loss on a short pass late in the fourth quarter.
- At Houston (1/3), played as a reserve at defensive end and notched a tackle in the Titans' division-clinching victory.
- Against Baltimore (1/10), saw action as a reserve on the defensive front and posted a tackle in his postseason debut.


COLLEGE:

- During a two-year stint as a defensive tackle at North Carolina State, Murchison started in all 25 contests. He finished his Wolfpack career with 85 tackles, 11 sacks, 20 tackles for loss, five quarterback hits, an interception, three passes defensed and three fumble recoveries. He started his collegiate career at Louisburg College and was named a NJCAA iunior-college honorable mention All-American.
- · As a senior (2019), started all 12 games at defensive tackle and registered 51 tackles. Led the Wolfpack with 12 tackles for loss and seven sacks.Named second-team All-ACC choice by the league and honorable mention All-ACC by Pro Football Focus. Ranked sixth in the ACC in sacks with 0.58 per game - the No. 52 mark in the FBS.
- As a redshirt junior (2018), started all 13 games at defensive tackle and posted 34 tackles, four sacks, eight tackles for loss, an interception, two passes defensed and a fumble recovery. Ranked second on the team with four sacks. Earned the team's Cary Brewbaker Award for Defensive Lineman of the Year, as well as the Alpha Wolf Rising Award, which is given to the Most Improved Player.
- As a junior (2017), redshirted the season after transferring from Louisburg
- As a sophomore (2016), posted 41 tackles, 17.5 tackles for loss and 5.5 sacks for a Louisburg team that finished with 9-0 record. Named a NJCAA junior-college honorable mention All-American and was ranked the No. 42 JUCO nationally according to Scout.com.
- As a freshman (2015), attended Louisburg College in North Carolina and tallied 18 tackles, 1.5 sacks and six tackles for loss.
- · Graduated in the summer of 2019 with a degree in sport management from North Carolina State.

- Attended East Bladen (Elizabethtown, N.C.) High School and was a three-year starter at fullback and defensive end.
- As a senior, rushed for 545 yards with five touchdowns while averaging 7.7 yards per carry. Recorded 83 total tackles, including 31 solo stops on defense.
- Was named first team all-area at defensive line and second team all-area at fullback.
- Also played basketball and baseball where he was an outfielder and catcher.
- Son of Glenda and Milton Murchison and has two brothers and two sisters.
- Follow Murchison on Twitter at @Murchboy92.
- Follow Murchison on Instagram at @thraxrell1.
- Born Larrell Montale Murchison on April 24, 1997, in Elizabethtown, N.C.

2020 Ter	nessee	Titans	i																21 Ten	nessee 1	Titans	S															
Date	Орр	W/L	P/S	Tot S	Solo A	sst	Sk	- Yds	QBP	TFL	Int -	Yds -	TD	PD	FF	FR - '	Yds S	SpT	te	Opp	W/L	P/S	Tot S	olo A	sst	Sk	- Yds	QBP	TFL	Int -	Yds -	TD	PD	FF F	R - Y	ds S	SpT
Sept 14	@ Den	W	IA																ot 12	Ari	L	S	1	0	1	0.0	0.0	0	0	0	0	0	0	0	0	0	0
Sept 20	Jax	W	р	1	0	1	0.0	0.0	0	0	0	0	0	0	0	0	0	0	ot 19	@ Sea	W	S	1	1	0	0.0	0.0	0	1	0	0	0	0	0	0	0	0
Sept 27	@ Min	W	p	0	0	0	0.0	0.0	0	0	0	0	0	0	0	0	0	0	ot 26	Ind	W	р	1	1	0	0.0	0.0	0	0	0	0	0	0	0	0	0	0
Oct 13	Buf	W	р	2	1	1	0.0	0.0	0	1	0	0	0	0	0	0	0	0	t 3	@ NYJ	L	IR															
Oct 18	Hou	W	р	0	0	0	0.0	0.0	0	0	0	0	0	0	0	0	0	0	t 10	@ Jax	W	IR															
Oct 25	Pit	L	р	0	0	0	0.0	0.0	0	0	0	0	0	0	0	0	0	0	t 18	Buf	W	IR															
Nov 1	@ Cin	L	р	0	0	0	0.0	0.0	0	0	0	0	0	0	0	0	0	0	t 24	KC	W	р	0	0	0	0.0	0.0	0	0	0	0	0	0	0	0	0	0
Nov 8	Chi	W	р	0	0	0	0.0	0.0	0	0	0	0	0	0	0	0	0	0	t 31	@ Ind	W	р	1	1	0	0.0	0.0	1	0	0	0	0	0	0	0	0	0
Nov 12	Ind	L	р	0	0	0	0.0	0.0	0	0	0	0	0	0	0	0	0	0	v 7	@ LAR	W	p	1	0	1	0.0	0.0	0	0	0	0	0	0	0	0	0	0
Nov 22	@ Bal	W	IA																v 14	NO	W	S	0	0	0	0.0	0.0	0	0	0	0	0	0	0	0	0	0
Nov 29	@ Ind	W	IA																v 21	Hou	L	S	2	1	1	0.0	0.0	0	0	0	0	0	0	0	0	0	0
Dec 6	Cle	L	IA																v 28	@ NE	L	р	0	0	0	0.0	0.0	0	0	0	0	0	0	0	0	0	0
Dec 13	@ Jax	W	p	1	0	1	0.0	0.0	0	0	0	0	0	0	0	0	0	0	c 12	Jax	W	р	0	0	0	0.0	0.0	0	0	0	0	0	0	0	0	0	0
Dec 20	Det	W	IA																c 19	@ Pit	L	IA															
Dec 27	@ GB	L	IA																c 23	SF	W	IA															
Jan 3	@ Hou	W	р	1	0	1	0.0	0.0	0	0	0	0	0	0	0	0	0	0	12	Mia	W	IA															
Totals		11-5	10/0	5	1	4	0.0	0.0	0	1	0	0	0	0	0	0	0	0	n 9	@ Hou	W	S	1	0	1	0.0	0.0	0	0	0	0	0	0	0	0	0	0
Playoffs																			tals		12-5	11/5	8	4	4	0.0	0.0	1	1	0	0	0	0	0	0	0	0
Jan 10	Bal	L	р	1	0	1	0.0	0.0	0	0	0	0	0	0	0	0	0	0	yoffs																		
Totals		0-1	1/0	1	0	1	0.0	0.0	0	0	0	0	0	0	0	0	0	0	1 22	Cin	L	IA															
																			tals		0-1	0/0	0	0	0	0.0	0.0	0	0	0	0	0	0	0	0	0	0

REGU	LAR SEASON			TAC	KLES						INT	ERCE	PTIO	NS		FUN	IBLE	S	
Year	Team	GP	GS	Tot	Solo	Asst	Sk	Yds	QBP	TFL	No	Yds	Lg	TD	PD	FF	FR	Yds	SpT
2020	Tennessee	10	0	5	1	4	0.0	0.0	0	1	0	0	0	0	0	0	0	0	0
2021	Tennessee	11	5	8	4	4	0.0	0.0	1	1	0	0	0	0	0	0	0	0	0
NFL T	otals	21	5	13	5	8	0.0	0.0	1	2	0	0	0	0	0	0	0	0	0
PLAY	OFFS			TAC	KLES						INT	ERCEI	PTIOI	NS		FUN	IBLE:	S	
Year	Team	GP	GS	Tot	Solo	Asst	Sk	Yds	QBP	TFL	No	Yds	Lg	TD	PD	FF	FR	Yds	SpT
2020	Tennessee	1	0	1	0	1	0.0	0.0	0	0	0	0	0	0	0	0	0	0	0
2021	Tennessee	0	0	0	0	0	0.0	0.0	0	0	0	0	0	0	0	0	0	0	0
NFL T	otals	1	0	1	0	1	0.0	0.0	0	0	0	0	0	0	0	0	0	0	0
0:1-	-Game Highs								_			Game		_					
				1 ~ 1 1 /	21/21)				Tac		1 1/0 [Baltimo	ro (1)	/1 N /2 1	1				



85 CHIG OKONKWO

TIGHT END • 6'3" • 238 LBS • COLLEGE: MARYLAND

ACQUIRED: 4TH ROUND - 2022 • NFL EXPERIENCE (NFL/TITANS): ROOKIE

HOMETOWN: POWDER SPRINGS, GA.

GAMES PLAYED/GAMES STARTED: 0/0 (PLAYOFFS: 0/0)

PRO: The Titans selected Chig Okonkwo ("CHIGG oh-KAHN-kwoh") in the fourth round (143rd overall) of the 2022 NFL Draft to bring both receiving athleticism and blocking ability to the tight ends unit. The 6-foot-3-inch, 238-pounder tallied 52 receptions as a senior at Maryland, which ranked second in program history for single-season catches by a tight end, behind only Frank Wycheck (58; 1990). The Powder Springs, Ga., native appeared in 37 games with 20 starts over four seasons (2018-21) at Maryland and caught 77 passes for 717 yards and eight touchdowns. Okonkwo also added three carries for 72 yards and three touchdowns, including a careerlong rush of 54 yards.

CAREER HIGHLIGHTS:

- In 2021, Okonkwo's 52 receptions ranked second-most by a tight end in a single season in Maryland history, behind only Frank Wycheck (58; 1990).
 Okonkwo's 447 receiving yards were the most by a Terps tight end since Vernon Davis (871; 2005).
- As a senior against Penn State (11/6/21), Okonkwo posted 12 catches, which marked the second-most receptions in a single game by a tight end in school history. The following game, at Michigan State (11/13/21), Okonkwo tallied eight catches for 112 yards and two touchdowns, marking the most receiving yards in a game by a Maryland tight end since Vernon Davis (139 yards at North Carolina, 11/12/05). His career-best two touchdowns both went for a career-long 32 yards.

TITANS TIDBITS:

- Okonkwo's father, Charlton, passed away of a heart attack when Okonkwo was 15. According to his mother, Isioma, who emigrated from Nigeria, "In our culture, the boys, even if they're young or not, they're always considered more important. When my husband passed, the people who came let him know that he's the man and now he has the responsibility to take care of his mom and his sisters." According to Okonkwo, "In our culture, [being] the man in the house is a really big deal. As the only male, I was the one giving my mom support."
- Okonkwo sat out the 2020 season with myocarditis due to COVID.
- · He has a cat named Sage.
- Okonkwo and his two sisters played tennis growing up at the encouragement of their father. Okonkwo played from the time he was five or six until he was 12.
- He was a member of the Big Ten's Anti-Hate and Anti-Racism Coalition.
- In his free time, Okonkwo enjoys watching anime.

CAREER TRANSACTIONS:

• The Powder Springs, Ga., native was selected by the Titans in the fourth round (143rd overall) of the 2022 NFL Draft.

COLLEGE:

In four seasons at Maryland (2018-21), Okonkwo appeared in 37 games with 20 starts and tallied 77 receptions for 717 yards and eight touchdowns, and added three carries for 72 yards and three scores, including a careerlong rush of 54 yards. Did not play during the 2020 season because of myocarditis due to COVID.

AS A SENIOR (2021), started all 13 games and posted career-high marks with 52 catches for 447 yards and a team-leading five touchdowns. His 52 receptions ranked second-most by a tight end in a single season in Maryland history behind only Frank Wycheck (58; 1990), and his 447 receiving yards were the most by a Terps tight end since Vernon Davis (871; 2005).

- At Penn State (11/6), recorded 12 catches for 85 yards, which marked the second-most receptions in a single game by a tight end in school history.
- At Michigan State (11/13), caught eight passes for 112 yards and two touchdowns. His receiving yards marked the most receiving yards in a game by a Maryland tight end since Vernon Davis (139 yards at North Carolina, 11/12/05), and his career-best two touchdowns both went for a career-long 32 yards.

AS A JUNIOR (2020), sat out the season with myocarditis due to COVID.

AS A SOPHOMORE (2019), appeared in all 12 games with three starts and tallied 19 catches for 201 yards and two touchdowns. Ranked second on the squad in receptions and third on the team in receiving yards.

• Against Indiana (10/19), caught a then-career-best five passes for 43 yards and a touchdown.

AS A FRESHMAN (2018), saw action in 12 contests and made four starts. Amassed six catches for 69 yards and a score, and rushed three times for 72 yards and three touchdowns, including a career-long rush of 54 yards.

- Against Illinois (10/27), caught one 25-yard touchdown and rushed for a career-long 54-yard score.
- Graduated from Maryland in May 2021 with a degree in kinesiology and also pursued a graduate degree in technology entrepreneurship.

- Attended Hillgrove (Ga.) High School where he was a consensus threestar recruit.
- Also competed in basketball and track and field (triple jump).
- He has two older sisters.
- Son of the late Charlton and Isioma Okonkwo.
- Follow Okonkwo on Instagram @Chig and on Twitter @ChigTweets.
- Born Chigoziem Charlton Okonkwo on Sept. 8, 1999 in Powder Springs, Ga.

				CHIG	OKO	NKWO	'S NF	L STAT	ISTIC:	5				
REGU	LAR SEASON				RECI	EIVING				RUSH	IING			
Year	Team	GP	GS	No	Yds	Avg	Lg	TD	Att	Yds	Avg	Lg	TD	
2018	Maryland	12	4	6	69	11.5	25	1	3	72	24.0	54	3	
2019	Maryland	12	3	19	201	10.6	23	2	0	0	-	-	0	
2020	Maryland	0	0	0	0	-	-	0	0	0	-	-	0	
2021	Maryland	13	13	52	447	8.6	32t	5	0	0	-	-	0	
NFL T	otals	37	20	77	717	9.3	32t	8	3	72	24.0	54	3	

Single-Game Highs

Receptions - 12 vs. Penn State (11/6/21) Receiving Yards - 112 at Michigan State (11/13/21) Long Reception - 32 at Michigan State (11/13/21) Touchdowns - 2 at Michigan State (11/13/21) Rushes - 1 (Three times, last vs. Illinois 10/27/18)
Rushing Yards - 54 vs. Illinois 10/27/18
Long Rush - 54 vs. Illinois 10/27/18
Rushing Touchdowns - 1 (Three times, last vs. Ohio State 11/17/18)



NICHOLAS PETIT-FRERE

ACQUIRED: 3RD ROUND - 2022 • NFL EXPERIENCE (NFL/TITANS): ROOKIE

OFFENSIVE LINEMAN • 6'5" • 316 LBS • COLLEGE: OHIO STATE **HOMETOWN: TAMPA, FLA.** GAMES PLAYED/GAMES STARTED: 0/0 (PLAYOFFS: 0/0)

PRO: The Titans used their third-round selection in the 2022 NFL Draft on offensive lineman Nicholas Petit-Frere. The 6-foot-5-inch, 316-pounder from Ohio State brings strength and athleticism to the position group. A native of Tampa, Fla., Petit-Frere played in 35 games with the Buckeyes and was a member of three consecutive Big Ten Conference championship teams.

TITANS TIDBITS:

- · Petit-Frere was about 270 pounds when he arrived at Ohio State, and it took him a while to get to his current weight around 315 pounds. During the COVID-19 pandemic, he learned how to cook to help him continue his weight progress. He still enjoys cooking to this day, especially a lot of pastas, but says he can cook anything. He really enjoys trying out new recipes.
- · Petit-Frere is trying to learn how to play the piano after playing the cello in middle school.
- · Petit-Frere worked for Metropolitan Ministries in high school and would like to continue to be involved in education and causes to help underprivileged children and victims of domestic violence.

CAREER TRANSACTIONS:

• The Tampa, Fla., native was selected by the Titans in the third round (69th overall) of the 2022 NFL Draft.

COLLEGE:

- · Played parts of four seasons at Ohio State and saw action in 35 career games with 20 starts. Was a member of three consecutive Big Ten Conference championship teams (2018-20) and was a part of two Ohio State teams that qualified for the College Football Playoffs (2019-2020).
- AS A JUNIOR (2021), named first team All-Big Ten by both the coaches and media after starting all 12 games at left tackle. Earned first-team All-American honors by the Football Writers Association of America and CBS Sports. Helped Ohio State rank No. 1 in the nation in total offense and scoring offense. Was on the 2021 Outland Trophy watch list.
- AS A SOPHOMORE (2020), received second-team All-Big Ten honors after starting seven games at right tackle for the eighth-ranked rushing attack in the country. Selected an Ohio State scholar-athlete and named Academic All-Big Ten.
- AS A REDSHIRT FRESHMAN (2019), saw action in 13 games with one start at left tackle against Northwestern.
- AS A TRUE FRESHMAN (2018), played in three games as a reserve before being redshirted. Named an Ohio State scholar-athlete.
- · Graduated in the Fall of 2021 with a bachelor's degree in business marketing from Ohio State.

PERSONAL:

- Attended Berkeley Prep (Tampa, Fla.) and was the nation's consensus top-ranked offensive tackle prospect with ESPN, Rivals and 247Sport.
- Was a consensus five-star recruit and one of just three offensive tackles in the 2018 class to receive a five-star designation. Was selected to the Under Armour All-America Game.
- · As a senior (2017), was named a finalist for the Franklin D. Watkins Memorial Trophy Award, given to the top African-American high school football player in the country.

- · As a junior (2016), helped lead the Buccaneers to the Class 3A state semifinals.
- · Also played basketball for three years and participated in track and field as a senior.
- · Was nicknamed The Law Firm in high school.
- · Is the son of Loris Petit-Frere, who is a first-generation American from
- · Last name is pronounced puh-TEE FRAIR.
- Follow Petit-Frere on Twitter at @NicholasPetit.
- Follow Petit-Frere on Instagram at @nicholas_petitfrere.
- Born Nicholas Petit-Frere on Sept. 15, 1999 in Port St. Lucie, Fla.

NICHOLAS PETIT-FRERE'S COLLEGE STATISTICS

REGU	LAR SEASON			
Year	Team	GP	GS	
2018	Ohio State	3	0	
2019	Ohio State	13	1	
2020	Ohio State	7	7	
2021	Ohio State	12	12	
Collec	ne Totals	35	20	

Starts Breakdown:

2019 - LT 1; 2020 - RT 7; 2021 - LT 12



18 KYLE PHILIPS

WIDE RECEIVER • 5'11" • 189 LBS • COLLEGE: UCLA

ACQUIRED: 5TH ROUND - 2022 • HOMETOWN: SAN MARCOS, CALIF.

NFL EXPERIENCE (NFL/TITANS): ROOKIE

GAMES PLAYED/GAMES STARTED: 0/0 (PLAYOFFS: 0/0)

PRO: The Titans selected Kyle Philips in the fifth round (163rd overall) of the 2022 NFL Draft to bring quickness, sure hands and precision route running to the wide receiving corps. The 5-foot-11-inch, 189-pounder possesses the abilities to contribute heavily as a slot receiver and in the return game. A native of San Marcos, Calif., Philips spent four seasons at UCLA, where he played in 34 games with 23 starts.

CAREER HIGHLIGHTS:

- As a junior at UCLA in 2021, Philips led the Bruins in receptions (59), receiving yards (739) and receiving touchdowns (10). He also led the team in punt returns (nine) and punt return average (22.6).
- As a redshirt freshman in 2019, he posted a career-high 60 receptions for 681 yards and five touchdowns.

TITANS TIDBITS:

- Philips' maternal grandfather was Japanese. His family was placed in the Japanese internment camps during World War II.
- His best friend is Terrell Burgess, a teammate at San Marcos (Calif.) High School and safety with the Los Angeles Rams.
- Philips claims one of his hidden talents is badminton, and he also considers himself an excellent barbecue grillmaster.
- He lists "The Office" as his favorite TV show to binge and "Step Brothers" as his favorite movie.

CAREER TRANSACTIONS:

• The San Marcos, Calif., native was selected by the Titans in the fifth round (163rd overall) of the 2022 NFL Draft.

COLLEGE:

• In four years at UCLA, he started 23 of his 34 games and totaled 163 receptions for 1,821 yards and 17 touchdowns. Added 25 punt returns for 496 yards (19.8 avg.) with two touchdowns. Posted at least one reception in 32 of his 34 career games, including a reception streak of 29 games to end his career. Finished his career fourth on the all-time UCLA career receptions list. Became the first Bruin to lead the team in receptions in three straight seasons since Craig Bragg from 2001 to 2004.

AS A JUNIOR (2021), started nine of his 11 games played and caught 59 passes for 739 yards and 10 touchdowns. Led Pac-12 receivers with 10 touchdown catches. Ranked second in the Pac-12 in receiving yards per game (67.18) and third in the league in receptions per game average (5.36). Averaged 22.6 yards per punt return, including an 82-yard touchdown to help UCLA rate No. 1 in the NCAA in punt returns as a team. Named first-team All-Pac-12 by the league coaches and Phil Steele. Selected to the second-team All-Pac-12 team as a kick returner by league coaches and Phil Steele. Named second-team All-Pac-12 as a receiver/returner by Associated Press and PFF.

- Against Fresno State (9/18), caught seven passes for 113 yards and two touchdowns, including a 42-yard score.
- At Stanford (9/25), turned in his second consecutive 100-yard, twotouchdown game, totaling five catches for 120 yards with a pair of scores, including a career-long 75-yarder.
- Against Colorado (11/13), posted a career-long 82-yard punt return for a touchdown and added eight receptions for 99 yards.
- At Southern California (11/20), recorded six catches for 80 yards and two touchdowns.
- Against California (11/27), posted six receptions for 32 yards and a pair

of touchdowns in his final college action.

AS A SOPHOMORE (2020), saw action in all seven games, with six starts during a season that was shortened due to the COVID-19 pandemic. His 38 catches led the team and pushed him over the 100-career catch mark (27th Bruin to do so). Returned six punts for 77 yards (12.8 avg.). Named honorable mention All-Pac-12 by the league coaches and second-team All-Pac-12 by PFF and Phil Steele.

- At Oregon (11/21), caught eight passes for a season-high 91 yards and added a career-long 29-yard rushing attempt.
- Against Southern California (12/12), tied his season high with eight receptions for 63 yards.

AS A REDSHIRT FRESHMAN (2019), saw action in all 12 games, with eight starts. Totaled a career-high 60 receptions for 681 yards and five touchdowns. His 60 catches were the most ever by a freshman player at UCLA (redshirt or true). Became the first Bruin redshirt freshman to lead the team in receptions since 2001 (Craig Bragg). Totaled three or more catches in nine games. Had 10 catches at Stanford and his two 10-plus catch efforts rank tied for third on the all-time UCLA list (behind only J.J. Stokes and Jordan Lasley, who each had three). Helped UCLA rate second in the nation in punt return average with a 22.5 yards per return mark.

- Against Oklahoma (9/14), scored his first college touchdown on a 13-yard reception.
- At Washington State (9/21), returned a punt 69 yards for a touchdown.
- At Stanford (10/17), caught 10 passes for 100 yards and a season-high two touchdowns.
- At Southern California (11/23), totaled 12 receptions for 123 yards. His 12 catches tied for the fourth-most ever by a Bruin receiver in any game.

AS A TRUE FRESHMAN (2018), redshirted after seeing action as a reserve receiver and special teams performer in the first four games of the season.

- Against Cincinnati (9/1), totaled three catches for 13 yards in the season opener and the first game of his college career.
- At Colorado (9/28), returned a punt for 32 yards.
- Graduated from UCLA in 2021 with a degree in political science.

- Attended San Marcos (Calif.) High School, where he was as a four-star recruit by ESPN.com and 247 Sports. He was rated 247's No. 43 recruit in the state of California and No. 208 in the nation, while rising to No. 263 on the ESPN 300 national list.
- As a high school senior in 2017, he produced 59 receptions for 1,318 yards and 10 touchdowns, and he was credited with 26 tackles and a pair of interceptions on defense.
- As a high school junior, he caught 65 passes for 909 yards and 11 touchdowns.
- Also participated on his high school's track and field team.
- The son of Michael and Christie Philips, he has an older sister (McKenzie) and a brother-in-law (Trevor).
- Follow Philips on Twitter at @kylephilips17.
- Follow Philips on Instagram at @kylephilips.
- Born Kyle Michael Philips on June 17, 1999 in Las Vegas, Nev.

KYLE PHILIPS' COLLEGE STATISTICS

					RECI	EIVING				RUSH	IING			
Year	Team	GP	GS	No	Yds	Avg	Lg	TD	Att	Yds	Avg	Lg	TD	
2018	UCLA	4	0	6	31	5.2	9	0	0	0	-	-	0	
2019	UCLA	12	8	60	681	11.4	39	5	1	7	7.0	7	0	
2020	UCLA	7	6	38	370	9.7	21t	2	4	40	10.0	29	0	
2021	UCLA	11	9	59	739	12.5	75t	10	0	0	-	-	0	
Colleg	e Totals	34	23	163	1.821	11.2	75t	17	5	47	9.4	29	0	

				PU	NT RETUR	RNS		KIC	CKOFF RE	TURNS		
Year	Team	No	Yds	Avg	Lg	TD	No	Yds	Avg	Lg	TD	
2018	UCLA	2	36	18.0	32	0	0	0	-	-	0	
2019	UCLA	8	180	22.5	69t	1	0	0	-	-	0	
2020	UCLA	6	77	12.8	28	0	0	0	-	-	0	
2021	UCLA	9	203	22.6	82t	1	0	0	-	-	0	
Colleg	e Totals	25	496	19.8	82t	2	0	0	-	-	0	

Single-Game Highs

Receptions - 12 at Southern California (11/23/19)

Receiving Yards - 123 at USC (11/23/19)

Long Reception - 75t at Stanford (9/25/21)

Receiving Touchdowns - 2 (Five times, last vs. Cal, 11/27/21)

Rushing Attempts - 2 vs. Southern California (12/12/20)

Rushing Yards - 29 at Oregon (11/21/20)

Long Rush - 29 at Oregon (11/21/20)

Punt Returns - 3 at Stanford (9/25/21)

Punt Return Yards - 93 vs. Colorado (11/13/21)

Long Punt Return - 82t vs. Colorado (11/13/21)

Punt Return Touchdowns - 1 (Twice, last vs. Colorado,

11/13/21)



75 DILLON RADUNZ

OFFENSIVE LINEMAN • 6'6" • 301 LBS • COLLEGE: NORTH DAKOTA STATE ACQUIRED: 2ND ROUND - 2021 • NFL EXPERIENCE (NFL/TITANS): 2/2 HOMETOWN: BECKER, MINN.

GAMES PLAYED/GAMES STARTED: 12/1 (PLAYOFFS: 0/0)

PRO: The Titans used their second-round selection in the 2021 NFL Draft on technically-sound offensive lineman Dillon Radunz (pronounced "RAY-dinz") who brings athleticism and versatility to the position group. The 6-foot-6-inch, 301-pounder appeared in 12 games with one start at left tackle during his rookie campaign in 2021. A native of Becker, Minn., Radunz declared for the NFL Draft after North Dakota State's lone fall game his senior season, choosing to forego the Bisons' spring football schedule. He started 32 collegiate games at NDSU and was a member of four Missouri Valley Football Conference championship teams and three NCAA Division I football national championships.

CAREER HIGHLIGHTS:

 In 2021, Radunz logged his first career NFL start at left tackle on Thursday Night Football against San Francisco (12/23).

TITANS TIDBITS:

- Radunz has a long history with the jersey number 75. At Becker (Minn.) High School, No. 75 was passed down from the previous player of the year to him. After he won the player of the year award, he passed it on to the next winner. Then he was issued the number at North Dakota State and later passed it on to his younger brother, Nick.
- The community fellowship program Alcoholics Anonymous has a special place in Radunz's life due to his father's struggles with alcoholism. His father, Jeff, passed away at the age of 45 in an alcohol-related incident when Dillon was 12.
- During the COVID-19 pandemic in 2020-21, Radunz took up golfing and went hog hunting for the first time in Oklahoma. He is also trying to learn how to play the guitar.

CAREER TRANSACTIONS:

• The Becker, Minn., native was selected by the Titans in the second round (53rd overall) of the 2021 NFL Draft.

SEASON RECAPS:

2021 (12/1, 0/0): Played in 12 games with one start at left tackle during his rookie campaign. Was inactive for five regular season games and the postseason contest. Made his NFL debut at Seattle (9/19/21). Made his first career NFL start against San Francisco (12/23/21).

- At Seattle (9/19), saw action in his first NFL contest on special teams.
- Against Kansas City (10/24), saw significant action at left guard after Rodger Saffold III left the game with an injury. Played limited snaps at right guard after Nate Davis left the game briefly with an injury. Helped block for an offense that registered 369 total yards while only allowing one sack on 28 pass attempts.
- At Indianapolis (10/31), entered the game at right guard late in the third quarter after Nate Davis left with an injury.
- At L.A. Rams (11/7), saw action on special teams and as an extra tight end in jumbo sets.
- At New England (11/28), played as a reserve at left guard for the final series
- Against San Francisco (12/23), made his first career NFL start at left tackle. Helped the Titans convert a season-high nine third downs on 16 attempts in the game, while scoring on four of its five possessions in the second half.
- Against Miami (1/2), played as a reserve at left guard late in the fourth quarter.

COLLEGE:

- Played parts of four seasons at North Dakota State and saw action in 33 career games with 32 starts. Was a member of four Missouri Valley Football Conference championship teams and three NCAA Division I football national championships. Selected as a two-time FCS All-American and 2019 consensus first-team pick.
- As a senior (2020), made his 32nd consecutive and final start at left tackle for the Bison in the Oct. 3 season opener. Participated in the 2021 Reese's Senior Bowl.
- As a junior (2019), was a consensus first team All-American by the Associated Press, AFCA, STATS, HERO Sports, FCS Athletic Directors Association, Walter Camp Football Foundation, Phil Steele and Athlon Sports. Named All-Missouri Valley Football Conference first team after starting all 16 games at left tackle. NDSU rushed for a school-record 4,601 yards and ranked fourth in the FCS with 287.6 rushing yards per game.
- As a sophomore (2018), named All-Missouri Valley Football Conference second team after starting all 15 games at left tackle. Selected HERO Sports FCS sophomore All-American.
- As a redshirt freshman (2017), suffered a season-ending injury in the season opener.
- As a true freshman (2016), redshirted.
- Graduated in December 2020 with a bachelor's degree in industrial engineering and management from North Dakota State.

- Attended Becker (Minn.) High School and was a two-year starting left tackle for the back-to-back Minnesota Class 4A state champions in 2014 and 2015. His team went 25-1 over the two title-winning seasons.
- As a senior (2015), was a Top 10 finalist for Mr. Football in Minnesota while helping pave the way for a team that rushed for 3,091 yards and passed for 2,251 yards with 77 touchdowns.
- In 2015, was a team captain and district MVP who earned all-state recognition from the Associated Press, KARE-11 TV and Minnesota Vikings along with all-conference and all-metro honors.
- As a defensive lineman, finished his high school career with 99 solo tackles and 64 assisted tackles, including 14 quarterback sacks.
- Was named all-conference in basketball, where he was a three-year starter.
- Also competed in track and field and was a sixth-place finisher in the shot put at the 2015 Class 2A state meet.
- Has an older sister, Danielle, and a younger brother, Nick, who is an offensive lineman who joined the North Dakota State football program in spring 2020.
- Last name is pronounced RAY-dinz.
- Follow Radunz on Twitter at @DillonRadunz.
- Follow Radunz on Instagram at @dillon.radunz.
- Born Dillon Jeffrey Radunz on March 28, 1998 in St. Cloud, Minn.

DILLON RADUNZ'S NFL STATISTICS

REGL	11 A D	

Year	Team	GP	GS	
2021	Tennessee	12	1	
NFI T	otals	12	1	

PLAYOFFS


Year	Team	GP	GS	
2021	Tennessee	0	0	
NFL T	otals	0	0	

Starts Breakdown:

2021 - LT 1

Additional Career Statistics

Misc. Tackles - 1 (2021)



56 MONTY RICE

LINEBACKER • 6'0" • 233 LBS • COLLEGE: GEORGIA

ACQUIRED: 3RD ROUND - 2021

NFL EXPERIENCE (NFL/TITANS): 2/2 • HOMETOWN: HUNTSVILLE, ALA

GAMES PLAYED/GAMES STARTED: 10/4 (PLAYOFFS: 0/0)

PRO: The Titans selected Monty Rice in the third round of the 2021 NFL Draft. He appeared in 10 games with four starts at inside linebacker as a rookie. The 6-foot, 233-pound defender possesses excellent speed, physicality and the instincts required to run and cover successfully at the linebacking position. The Huntsville, Ala., native appeared in 47 games with 28 starts during a four-year career (2017-20) at Georgia, where he tallied 219 tackles, 10.5 tackles for loss, two sacks, 21 quarterback pressures, five passes defensed, three forced fumbles and one fumble recovery returned for a touchdown. As a senior in 2020, Rice was a finalist for the Butkus Award and earned Associated Press All-SEC first-team honors.

CAREER HIGHLIGHTS:

- Rice appeared in 10 games with four starts as a rookie in 2021, registering 30 tackles, one pass defensed and six tackles on special teams.
- In his final season at Georgia in 2020, he was named a finalist for the Butkus Award, which recognizes the nation's best linebacker, after amassing 49 tackles, four tackles for loss, one sack, one pass defensed, two forced fumbles and one fumble recovery returned for a score.

TITANS TIDBITS:

- A Huntsville, Ala., native, Rice grew up about two hours outside of Nashville. As a child, Rice attended about 10 Titans games, including the memorable Titans-Cardinals game on Nov. 29, 2009 (Titans 20, Cardinals 17). His favorite Titans players were Chris Johnson, Keith Bulluck and Kyle Vanden Bosch.
- Rice has a tattoo on his right forearm of his cousin's name, Haraesheo Rice. Haraesheo, who suffered from mental illness, was shot and killed by police in Huntsville in September 2017. 'I think about my cousin a lot. I know he's looking down on me smiling, watching what I'm doing,' Rice said. 'We used to live together. We were real close.'
- He has a black lab named Shadow.

CAREER TRANSACTIONS:

 The Huntsville, Ala., native was selected by the Titans in the third round (92nd overall) of the 2021 NFL Draft.

SEASON RECAPS:

2021 (10/4, 0/0): Played in 10 games with four starts at linebacker during his rookie campaign and registered 30 tackles, a pass defensed and six special teams stops. Was inactive for two games. Placed on injured reserve on Nov. 30 and missed the final five regular season games and the postseason contest. Led the team in tackles once (vs. NO). Led or tied for the team lead in special teams tackles three times (at NYJ, at LAR, vs. HOU). Made his NFL debut against Arizona (9/12/21). Made his first career NFL start at Indianapolis (10/31/21).

- Against Arizona (9/12), saw action in his first NFL contest and collected two tackles.
- At Jacksonville (10/10), saw action as a reserve at linebacker and on special teams before leaving the game in second quarter with an injury.
- At Indianapolis (10/31), made his first career NFL start at linebacker and posted a career-high seven tackles with a pass defensed. Stuffed Kylen Granson for no gain on a short pass in the opening quarter. Broke up a pass intended for Jonathan Taylor in overtime.
- At L.A. Rams (11/7), led the team with two special teams tackles on coverage units.
- Against New Orleans (11/14), started at linebacker and led the team with 10 tackles. Notched a special teams tackle on coverage units. Stuffed Mark Ingram for no gain on a rush up the middle in the second quarter.

- Against Houston (11/21), started at linebacker and totaled seven tackles.
 Notched a special teams stop on coverage units. Teamed with Harold Landry III to stuff David Johnson for a one-yard loss in the fourth quarter.
 Stopped Rex Burkhead for no gain on a rush up the middle late in the fourth quarter.
- At New England (11/28), started at linebacker and recorded four tackles and a special teams stop before leaving the game in the second quarter with an injury. Teamed with Kevin Byard to stuff Damien Harris for no gain on a rush up the middle in the first quarter.

COLLEGE:

- In four seasons at Georgia (2017-20), Rice appeared in 47 games with 28 starts. He tallied 219 tackles, 10.5 tackles for loss, two sacks, 21 quarterback pressures, five passes defensed, three forced fumbles and one fumble recovery returned for a touchdown.
- As a senior (2020), appeared in nine games and made eight starts.
 Posted 49 tackles, four tackles for loss, one sack, one pass defensed, five quarterback pressures, two forced fumbles and one fumble recovery returned for a score. Was a finalist for the Butkus Award, given to the nation's best linebacker. Earned All-SEC first-team honors by the Associated Press and All-America second-team recognition by The Athletic.
- As a junior (2019), started all 14 games and notched a team-leading 89 tackles, three tackles for loss, 14 quarterback pressures and three passes defensed. Earned Associated Press All-SEC second-team recognition. Co-winner of Georgia's Vince Dooley Defensive MVP award.
- As a sophomore (2018), played in nine games and made five starts.
 Finished as Georgia's third-leading tackler with 59 stops. Also posted 1.5 tackles for loss, one sack, two quarterback pressures, one pass defensed and one forced fumble.
- As a freshman (2017), saw action in 14 games and made one start.
 Tallied 22 tackles and two tackles for loss.
- · Majored in sociology at Georgia.

- Attended James Clemens (Ala.) High School where he earned Alabama Sports Writers Association Class 7A first team defense recognition after posting 137 tackles, one sack, four interceptions, one blocked punt for a touchdown, and four total touchdowns as a senior in 2016.
- Tabbed as a four-star prospect by PrepStar, ESPN, and Scout.com, and a three-star prospect by 247Sports and Rivals. Ranked as the No. 9 inside linebacker nationally by Scout, No. 11 by ESPN, No. 33 by 247Sports, and No. 34 by Rivals.
- As a junior, totaled 79 tackles, 11.0 tackles for loss, three quarterback hurries, three interceptions, five passes defensed, three forced fumbles and three fumble recoveries.
- Also participated in track, competing in the shotput and 60-meter dash.
- · Has one older brother and one younger brother.
- · Son of Shavita Rice.
- Follow Rice on Twitter @ricemonty and on Instagram @mrice_32.
- Born Montavian Lamar Rice-Jordan on Jan. 8, 1999 in Huntsville, Ala.

											MO	10	IT	Y	R	RIC	Ξ	'S	GAN	IE-I	3 Y	-G	AN	ΛE														
2021 Tei	nessee '	Titans	6																Nov 28	@ NE	L	S	4	1	3	0.0	0.0)	0	0	0	0	0	0	0	0	0	1
Date	Орр	W/L	P/S	Tot S	olo A	sst	Sk	- Yds	QBP	TFL	Int - \	∕ds -	TD I	PD I	FF I	FR - Y	ds S	ŝpΤ	Dec 12	Jax					F	Placed	on inj	ured	reser	rve or	Nov.	. 30, 2	2021					
Sept 12	Ari	L	р	2	1	1	0.0	0.0	0	0	0	0	0	0	0	0	0	0	Dec 19	@ Pit							•											
Sept 19	@ Sea	W	р	0	0	0	0.0	0.0	0	0	0	0	0	0	0	0	0	0	Dec 23	SF																		
Sept 26	Ind	W	р	0	0	0	0.0	0.0	0	0	0	0	0	0	0	0	0	0	Jan 2	Mia																		
Oct 3	@ NYJ	L	р	0	0	0	0.0	0.0	0	0	0	0	0	0	0	0	0	1	Jan 9	@ Hou																		
Oct 10	@ Jax	W	р	0	0	0	0.0	0.0	0	0	0	0	0	0	0	0	0	0	Totals		8-4	10/4	30	15	15	0.0	0.0)	0	0	0	0	0	1	0	0	0	6
Oct 18	Buf	W	IA																																			
Oct 24	KC	W	IA																																			
Oct 31	@ Ind	W	S	7	4	3	0.0	0.0	0	0	0	0	0	1	0	0	0	0																				
Nov 7	@ LAR	W	р	0	0	0	0.0	0.0	0	0	0	0	0	0	0	0	0	2																				
Nov 14	NO	W	S	10	6	4	0.0	0.0	0	0	0	0	0	0	0	0	0	1																				
Nov 21	Hou	L	S	7	3	4	0.0	0.0	0	0	0	0	0	0	0	0	0	1																				
																			I																			

					MC	YTNC	KII	CE'S	NFL	. 51/	ATIS								
REGULAR SEASON TACKLES INTERCEPTIONS FUMBLES																			
Year	Team	GP	GS	Tot	Solo	Asst	Sk	Yds	QBP	TFL	No	Yds	Lg	TD	PD	FF	FR	Yds	SpT
2021	Tennessee	10	4	30	15	15	0.0	0.0	0	0	0	0	0	0	1	0	0	0	6
NFL T	otals	10	4	30	15	15	0.0	0.0	0	0	0	0	0	0	1	0	0	0	6
Tackle Passes	e-Game Highs s - 10 vs. New s Defensed - 1 al Teams Tackl	at Ind	dianap	olis (1	0/31/2	•													



70 JORDAN ROOS

GUARD • 6'3" • 302 LBS • COLLEGE: PURDUE

ACQUIRED: FREE AGENT - 2021

NFL EXPERIENCE (NFL/TITANS): 3/1 • HOMETOWN: CELINA, TEXAS

GAMES PLAYED/GAMES STARTED: 14/0 (PLAYOFFS: 2/0)

PRO: The Titans signed Jordan Roos as a free agent during training camp in 2021. The 6-foot-3-inch, 302-pounder originally entered the NFL as a rookie free agent with the Seattle Seahawks in 2017. He spent three total seasons in Seattle, appearing in 14 total games during that time. The Purdue University product also spent time with the Las Vegas Raiders (2020) and New England Patriots (2021).

TITANS TIDBITS:

• Roos' father, Peter, played football at East Texas State.

CAREER TRANSACTIONS:

- A native of Celina, Texas, Roos was originally signed by the Seattle Seahawks as a rookie free agent on May 12, 2017.
- Waived by the Seahawks on Sept. 1, 2018 and signed to the Seahawks practice squad the following day.
- Re-signed by the Seahawks on Jan. 7, 2019.
- Waived by the Seahawks on Aug. 31, 2019 and signed to the Seahawks practice squad the following day.
- Signed by the Seahawks to the active roster off the team's practice squad on Oct. 12, 2019.
- Waived by the Seahawks on Oct. 23, 2019 and re-signed to the practice squad on Oct. 25, 2019.
- Signed by the Seahawks to the active roster off the team's practice squad on Oct. 29, 2019.
- Waived by the Seahawks on July 26, 2020.
- Claimed off waivers by the Las Vegas Raiders on July 27, 2020.
- Waived by the Raiders on Sept. 1, 2020.
- Signed to the New England Patriots practice squad on Oct. 1, 2020 and released on Oct. 27, 2020.
- Signed by the Titans as a free agent on Aug. 7, 2021.

SEASON RECAPS:

2021 (0/0, 0/0 - Tennessee): Spent the entire season on the Titans practice squad.

2020 (0/0): Spent training camp with the Las Vegas Raiders.

2019 (7/0, 2/0 - Seattle): Played seven games with the Seahawks on special teams. He was inactive in two contests and did not play in one game. He also participated in two playoff contests.

• At Green Bay (1/12), saw action at center in a divisional playoff contest.

2018 (0/0, 0/0 - Seattle): Spent the entire season on the practice squad with the Seahawks.

2017 (7/0 - Seattle): Appeared in seven games as a rookie, mostly on special teams. He was inactive for nine contests.

- Against Atlanta (11/20), made his NFL debut on special teams.
- Against Philadelphia (12/3), played a snap at fullback.
- Against Arizona (12/31), saw action at guard in the season finale.

COLLEGE:

- Was a four-year starter at right guard (2013-16), starting 42 of 47 games played at Purdue, including the last 38 in a row.
- Started all 12 games during each of his sophomore, junior and senior seasons.
- · Majored in organization leadership & supervision at Purdue.

PERSONAL:

2019

NFL Totals

- Attended Celina (Texas) High School, where he was a four-year letterwinner in football and three-star prospect by Rivals.com and Scout.com. Missed the majority of his senior season after injuring his knee but his team went 11-1 his junior season, winning the league title with a 4-0 record.
- Also earned four varsity letters in track and field. He was the 2009 USATF national champion in the shot put and the three-time 3A shot put state champion. Also won the 2012 3A state title in discus.
- Father, Peter, played football at East Texas State.
- · Enjoys hunting and fishing.

Seattle

• Born Jordan A. Roos on July 6, 1993.

JORDAN ROOS' NFL STATISTICS

0

n

REGULAR SEASON GP Year **Team** GS 2017 Seattle 7 0 2019 Seattle 7 0 **NFL Totals** 14 0 **PLAYOFFS** Year GP GS Team



98 JEFFERY SIMMONS

DEFENSIVE TACKLE • 6'4" • 305 LBS

COLLEGE: MISSISSIPPI STATE • ACQUIRED: 1ST ROUND - 2019 NFL EXPERIENCE (NFL/TITANS): 4/4 • HOMETOWN: MACON, MISS.

GAMES PLAYED/GAMES STARTED: 41/39 (PLAYOFFS: 5/2)



Captain: 2021



Pro Bowl: 2021

PRO: The Titans selected Jeffery Simmons with the 19th overall pick in the 2019 NFL Draft. By the end of his third season, he was a team captain, a Pro Bowl selection and a second-team All-Pro honoree—all prior to his 25th birthday. From 2019 to 2021, he appeared in 41 total games (39 starts), including starts in all 17 games in 2021. The 6-foot-4, 305-pound defensive lineman provides a rare blend of size, power and quickness, making him a disruptive force in the middle of the defense. He was a first-team All-SEC selection as a sophomore and junior at Mississippi State, adding second-team All-American honors as a junior. Following his junior season, he declared for the NFL Draft.

CAREER HIGHLIGHTS:

- In 2021, Simmons was named a team captain for the first time in his career, and he went on to become one of six players on the roster to start all 17 games. He was named to his first career Pro Bowl and added Associated Press second-team All-Pro honors after setting career highs in several categories, including sacks (8.5), tackles (54), quarterback pressures (58), tackles for loss (12) and passes defensed (six). Among all defensive tackles in the NFL, his 8.5 sacks ranked sixth.
- Simmons was one of only five NFL players to produce at least 50 tackles, eight sacks and six passes defensed in 2021, joining Maxx Crosby, Cameron Jordan, Cameron Heyward and T.J. Watt. Simmons and Heyward were the only interior defensive linemen in the league to accomplish the feat.
- In a divisional playoff game against Cincinnati on Jan. 22, 2022, he set a franchise postseason record with three sacks.
- In 2020, Simmons started 15 games at defensive tackle for the Titans and tied for the NFL lead with three defensive fumble recoveries. He also ranked second on the team with three sacks and 20 quarterback pressures.
- As a rookie in 2019, Simmons totaled 40 tackles, two sacks, two tackles for loss, 14 quarterback pressures and one pass defensed in nine games (seven starts). He added four tackles, three quarterback pressures and a fumble recovery in three playoff contests.
- As a junior in 2018, Simmons was named first team All-SEC and second team All-American after totaling 63 tackles, 17 tackles for loss and two sacks. His 17 tackles for loss led the team, ranked fourth in the SEC and were the third-most in single-season school history.

TITANS TIDBITS:

- In July 2022, the official ribbon cutting was held at the Jeffery B. Simmons Field House at Noxubee County High School in Macon, Miss. Simmons donated more than \$50,000 to upgrade his former high school's athletic facilities. During the same week, he donated \$75,000 to Starkville (Miss.) Parks and Recreation to be used for a new turf field at the Starkville Sportsplex. The field was also named in his honor.
- During college, Simmons was a two-time member of the SEC Academic Honor Roll.
- Simmons' brother, Dylan Bradley, played football at Southern Miss and then spent time with the Minnesota Vikings. His uncle, Jason Hatcher, played 10 total seasons with the Dallas Cowboys and Washington Football Team.
- Away from football, Simmons enjoys fishing and spending time outdoors.
- Simmons holds an annual youth football camp in Mississippi.

CAREER TRANSACTIONS:

 The Macon, Miss., native was selected by the Titans in the first round (19th overall) of the 2019 NFL Draft.

SEASON RECAPS:

2021 (17/17, 1/1): Named Associated Press second-team All-Pro and named to his first career Pro Bowl. Started all 17 games at defensive tackle and led the team with 58 quarterback pressures. Ranked second on the squad with 12 tackles for loss and third on the club with a career-best 8.5 sacks. Added 54 tackles and six passes defensed. Started the postseason contest and registered eight tackles, including a team-high and franchise-postseason-record three sacks to go along with three quarterback pressures. Led or tied for the team lead in sacks five times (vs. ARI, at LAR, vs. NO, at HOU, vs. CIN). Led or tied for the team lead in quarterback pressures eight times (at SEA, vs. BUF, at IND, at LAR, vs. NO, vs. SF, vs. MIA, at HOU). Tied for the team lead in passes defensed twice (vs. HOU, at PIT). Registered a career-high three sacks at L.A. Rams (11/7/21).

- Against Arizona (9/12), started at defensive tackle and collected five tackles, including a sack and two quarterback pressures. Stuffed Chase Edmonds for no gain on a rush up the middle early in the first stanza. Halted a Cardinals' drive by sacking Kyler Murray for a seven-yard loss on third-and-10 in the third quarter.
- At Seattle (9/19), started at defensive tackle and posted a half sack and a team-high four quarterback pressures. Halted a Seahawks' drive by combining with Denico Autry for a seven-yard sack of Russell Wilson on third-and-14 in the second quarter.
- Against Indianapolis (9/26), started at defensive tackle and tallied three tackles, three quarterback pressures and a pass defensed. Batted down a pass at the line of scrimmage that was intended for Michael Pittman Jr.
- At Jacksonville (10/10), started at defensive tackle and compiled three tackles, including a stop for loss, three quarterback pressures and a pass defensed. Stuffed James Robinson for a one-yard loss on a rush up the middle in the second quarter. Deflected a pass intended for Jamal Agnew in the second stanza.
- Against Buffalo (10/18), started at defensive tackle and registered five tackles, a sack and led the team with seven quarterback pressures. Dropped Josh Allen for a seven-yard sack midway through the fourth quarter. Sealed the victory by stonewalling Allen for no gain on a fourth-and-one quarterback sneak inside the Titans' five-yard line with less than 30 seconds remaining in the game.
- At L.A. Rams (11/7), tallied six tackles, including a career-best three sacks, to go along with a career-high and team-best 10 quarterback pressures. Became the first Titans player with three sacks in a game since Dec. 21, 2008 (3.5, Jason Jones). Became the only Titans/Oilers players with three sacks in the first half of a game since individual sacks became an official NFL statistic in 1982. Sacked Matthew Stafford for a seven-yard loss on the Rams' opening drive. Pressured Stafford in the end zone resulting in an interception by David Long Jr. which was returned to the Rams' two-yard line in the second quarter. Halted a Rams' drive by dropping Stafford for a 10-yard sack on third-and-five in the second quarter. Notched his third sack of the evening by bringing down Stafford for a nine-yard loss late in the second stanza. Combined with Chris Jackson to stop Sony Michel for no gain on a rush off left tackle late in the third quarter.
- Against New Orleans (11/14), collected four tackles, including a teamhigh two sacks, a team-best three quarterback pressures to go along with a pass defensed. Recorded multiple sacks in consecutive games for the first time in his career. Sacked Trevor Siemian for an eight-yard loss in the opening quarter. Registered his second consecutive multiple-sack game by dropping Siemian for four-yard loss late in the second quarter. Batted down a pass intended for Mark Ingram in the third stanza. Stuffed Ingram for no gain on a rush off right tackle in the fourth quarter.
- Against Jacksonville (12/12), posted three tackles, including a stop for

loss, three quarterback pressures and a pass defensed in the shutout victory. Stuffed James Robinson for a one-yard loss on a rush up the middle early in the third quarter. Combined with Rashaan Evans to stonewall Robinson for no gain on a rush off left tackle in the third stanza. Batted down a pass intended for Carlos Hyde in the final quarter.

- At Houston (1/9), compiled two tackles, including a sack and a team-best four quarterback pressures. Dropped Davis Mills for a nine-yard sack in the third quarter.
- Against Cincinnati (1/22), started at defensive tackle and posted eight tackles, including a team-best and franchise single-game postseason record three sacks to go along with three quarterback pressures. Sacked Joe Burrow for a 12-yard loss on third-and-14 late in the second quarter. Dropped Burrow for a six-yard sack early in the third quarter. Registered his third sack of the day and ended a Bengals' drive by dropping Burrow for a 10-yard loss on third-and-eight in the fourth quarter.

2020 (15/15, 1/1): Started 15 games at defensive tackle and finished second on the club with three sacks and 20 quarterback pressures. Tied for the NFL lead with three defensive fumble recoveries in 2020. Registered 49 tackles, including three stops for loss, five passes defensed and a forced fumble. Missed one game on the reserve/COVID-19 list. Started the postseason contest at defensive tackle and collected three tackles, including a stop for loss. Led or tied for the team lead in sacks three times in 2020 (at MIN, vs. HOU, at IND). Led or tied for the team lead in quarterback pressures eight times in 2020 (at MIN, vs. HOU, vs. PIT, at CIN, at BAL, at IND, vs. CLE, at GB). Tied for the team lead in passes defensed once in 2020 (vs. IND).

- At Denver (9/14), started at defensive tackle and collected four tackles and a fumble recovery. Gave the Titans offense great field position by recovering a Melvin Gordon III fumble that was forced by Kevin Byard at the Broncos' 23-yard line early in the second quarter. Finished off the Titans' goal-line stand in the second quarter by stuffing Jake Butt for no gain on a short pass on fourth down.
- Against Jacksonville (9/20), started at defensive tackle and posted three tackles and a pass defensed. Sealed the victory by deflecting a Gardner Minshew II pass that was intercepted by Harold Landry III with 47 seconds remaining in the game.
- At Minnesota (9/27), started at defensive tackle and registered five tackles, including a sack and a team-best five quarterback pressures.
 Ended a Vikings' drive by dropping Kirk Cousins for a six-yard sack on third-and-eight in the first quarter.
- Against Houston (10/18), started at defensive tackle and produced six tackles, including a sack and two quarterback pressures. Teamed with DaQuan Jones to stuff David Johnson for a one-yard loss on a rush off left tackle in the first quarter. Combined with Rashaan Evans to stuff David Johnson for no gain on a goalline rush in the second quarter. Halted a Texans' drive by dropping Deshaun Watson for a 12-yard sack on third-and-eight in the fourth quarter. Made a critical play by batting down a two-point conversion attempt intended to Randall Cobb that would have made it a two-score game late in the fourth quarter.
- Against Pittsburgh (10/25), started at defensive tackle and registered three tackles, a team-high two quarterback pressures and a pass defensed.
 Pounced on James Conner for a 10-yard loss after Ben Roethlisberger pitched him the ball in the first quarter. Stuffed Conner for no gain on a rush up the middle in the third stanza. Batted a Roethlisberger pass that was then intercepted by Jayon Brown late in the third quarter.
- Against Chicago (11/8), named AFC Defensive Player of the Week after starting at defensive tackle and tallying three tackles, a forced fumble, a fumble recovery and a pass defensed. Forced a David Montgomery fumble that was scooped up by Desmond King II and returned 63 yards for a touchdown in the third quarter. Deflected a pass intended for Anthony Miller in the final stanza. Recovered a Miller fumble that was forced by Jayon Brown in the fourth quarter.
- At Indianapolis (11/29), started at defensive tackle and recorded four tackles, a sack, two quarterback pressures and a pass defensed. Halted a Colts' drive by dropping Philip Rivers for a six-yard sack on third-and-six in the third quarter. Batted down a pass intended for T.Y. Hilton late in the third stanza. Stuffed Nyheim Hines for no gain on a rush up the middle late in the fourth quarter.
- Against Cleveland (12/6), started at defensive tackle and tallied a career-high seven tackles with a quarterback pressure. Combined with David Long Jr. to stuff Nick Chubb for no gain on a rush off left guard in the first quarter. Teamed with Rashaan Evans to stonewall Kareem Hunt for a one-yard loss on a rush up the middle in the opening stanza. Stopped Hunt for no gain on a rush off right tackle in the second quarter.

- Against Detroit (12/20), started at defensive tackle and produced two tackles, two quarterback pressures and a fumble recovery. Recovered a T.J. Hockenson fumble that was forced by Derick Roberson in the third quarter.
- Against Baltimore (1/10), started at defensive tackle and posted three tackles and a quarterback pressure. Stuffed Lamar Jackson for a one-yard loss on a rush up the middle in the third quarter.

2019 (9/7, 3/0): Played in nine games with seven starts during his rookie campaign and collected 40 tackles, two sacks, 14 quarterback pressures, two tackles for loss and a pass defensed. Spent the first six weeks of the season on the non-football injury list. Saw action in all three postseason contests and notched four tackles, three quarterback pressures and a fumble recovery. Led or tied for the team lead in sacks twice (vs. LAC, at OAK). Tied for the team lead in quarterback pressures once (at HOU). Saw action in his first career game and registered his first career sack against the L.A. Chargers (10/20/19). Made his first career start against Tampa Bay (10/27/19).

- Against L.A. Chargers (10/20), made his NFL debut as a reserve at defensive end and posted six tackles, including a sack, a stop for loss and two quarterback pressures. Teamed with Harold Landry to stonewall Melvin Gordon for a one-yard loss on a rush off right tackle in the opening quarter. Collected his first career sack by dropping Philip Rivers for a three-yard loss in the third quarter. Combined with Rashaan Evans to stop Gordon for no gain on first-and-goal during the final goal-line stand.
- Against Tampa Bay (10/27), notched his first career NFL start at defensive end and tallied four tackles and two quarterback pressures. Stonewalled Peyton Barber for no gain on a first-and-goal rush off right guard in the first quarter.
- At Indianapolis (12/1), started at defensive end and posted five tackles and three quarterback pressures. Teamed with Kamalei Correa to stuff Jonathan Williams for a two-yard loss on a rush off left end in the opening quarter.
- At Oakland (12/8), started at defensive end and amassed five tackles, including a sack and a stop for loss. Stuffed DeAndré Washington for a two-yard loss on a rush off left end late in the first quarter. Halted a Raiders' drive by sacking Derek Carr for a four-yard loss on third-and-two in the third quarter.
- Against Houston (12/15), started at defensive end and totaled four tackles, two quarterback pressures and a pass defensed. Halted a potential Texans' scoring drive by deflecting a Deshaun Watson pass at the line of scrimmage that was then intercepted by Jayon Brown in the end zone.
- At Houston (12/29), played as a reserve on the defensive front and recorded three tackles and three quarterback pressures.
- At New England (1/4), saw action as a reserve on the defensive front in his first career postseason contest and posted two tackles and a quarterback pressure.
- At Baltimore (1/11), played as a reserve at defensive end and recorded two tackles, a fumble recovery and two quarterback pressures. Set up the Titans' final touchdown by recovering a Lamar Jackson fumble after a Jurrell Casey strip-sack midway through the third quarter.

COLLEGE:

- During a three-year career as a defensive tackle at Mississippi State, Simmons appeared in 38 contests with 28 starts. He finished his career ranked sixth in school history with 32.5 in tackles for loss. He also tied for sixth in MSU annals with five forced fumbles and tied for fourth with three blocked kicks. His totals also included 163 tackles, seven sacks, seven passes defensed and two defensive touchdowns. He was one of two players in the nation to be named a Bednarik Award Semifinalist in both 2017 and 2018.
- As a junior (2018), appeared in 13 games with 12 starts. Led the team and ranked fourth in the SEC with 17 tackles for loss, which made up the third-highest total in school history. Tied for second in the SEC among defensive linemen with 63 total tackles and added a pair of sacks, one forced a fumble and four passes defensed. Collected two or more tackles for loss in six different games and had at least one in nine contests. Named a Bednarik Award Semifinalist and won the 2018 Conerly Trophy by the Mississippi Sports Hall of Fame and Museum as the top player in Mississippi. Also named second team All-American (AP, The Athletic) and first team All-SEC (AP, Coaches).
- As a sophomore (2017), started all 13 games and tallied 60 tackles, five sacks, 12 tackles for loss, 41 quarterback pressures, two forced fumbles,

two fumble recoveries and one pass defensed. With three total blocked kicks and punts, became the first SEC player since 2004 to lead the nation in the category. Named first team All-SEC (AP, Coaches, PFF) and was a Bednarik Award Semifinalist. Added 2017 SEC Academic Honor Roll recognition.

- As a freshman (2016), played in 12 games with three starts at defensive tackle and finished with 40 tackles, 3.5 tackles for loss and four quarterback hurries. Led all SEC freshman and tied for the team lead with two forced fumbles. Became the first MSU defensive lineman to earn Freshman All-SEC honors since Chris Jones in 2013. Named to the SEC First-Year Academic Honor Roll.
- · Majored in human development at Mississippi State.

PERSONAL:

- · Has a son, Jeffery Jr.
- Attended Noxubee County (Macon, Miss.) High School, where he was named the nation's No. 10 overall player and the No. 2 defensive end by Scout.com. Named a five-star prospect by Rivals.com and Scout.com and a four-star prospect by 247Sports.com and ESPN.com. Named the top-

rated player in Mississippi by Rivals.com and 247Sports.com.

- As a high school senior in 2015, helped Noxubee County win its second straight MHSAA Class 4A State Championship with a 12-4 overall record. Finished second on the team with 105 tackles. Led the Tigers with 20.5 tackles for loss, 18.5 sacks, 21 quarterback hurries, three blocked field goals and two blocked punts. Also forced two fumbles, recovered two fumbles, broke up five passes and recorded an interception.
- His mother is Brenda Bradley. He has one brother, Dylan, and two sisters, Brooke and Ashley.
- List of favorites: (movie) "The Blind Side"; (TV show) "Martin"; (song on your pregame playlist) "The Man" by Aloe Blacc; (meal) chicken alfredo; (dessert) Pecan Pie; and (sports team as a child) L.A. Lakers with Kobe Bryant.
- Follow Simmons on Twitter at @grindsimmons94 and on Instagram at @jsimmons_94.
- Born Jeffery Bernard Simmons Jr. on July 28, 1997, in Lasalle, La.

019 Te	nessee	Titans																Dec	13	@ Jax	W	S	1	1	0	0.0	0.0	1	0	٥	٥	٥	0	0	0	0
)ate	Орр		P/S	Tot S	iolo A	sst	Sk	- Yds	QBP	TFL	Int -	Yds -	TD F	D F	FF	R - Y	ds Sp			Det	W	S	2	0	2	0.0	0.0	2	0	0	0	0	0	0	1	0
Sept 8	@ Cle	1 W																_ Dec		@ GB	ï	S	2	1	1	0.0	0.0	1	0	0	0	0	0	0	0	0
Sept 15	Ind	LI	NFI															Jan		@ Hou	W	S	0	0	0	0.0	0.0	2	0	0	0	0	0	0	0	0
Sept 19	@ Jax	LI	NFI															Tot				15/15		24	25	3.0	24.0	20	3	0	0	0	5	1	3	0
Sept 29	@ Atl	1 W	NFI															Pla	offs										-	•		•	•		-	•
Oct 6	Buf	LI	١F١															Jan		Bal	L	S	3	2	1	0.0	0.0	0	1	0	0	0	0	0	0	0
Oct 13	@ Den	LI	NFI															Tota			0-1	1/1	3	2	1	0.0	0.0	0	1	0	0	0	0	0	0	0
Oct 20	LAC	W	р	6	5	1	1.0	3.0	2	1	0	0	0	0	0	0	0																			
Oct 27	TB	W	S	4	3	1	0.0	0.0	2	0	0	0	0	0	0	0	0	202	Teni	nessee 1	itans	3														
Nov 3	@ Car	L	S	4	1	3	0.0	0.0	1	0	0	0	0	0	0	0	0	Dat	,	Орр	W/L	P/S	Tot S	Solo A	Asst	Sk	- Yds	QBP	TFL	Int -	Yds -	-TD	PD	FF F	R - Y	ds S
Nov 10	KC	W	S	3	1	2	0.0	0.0	1	0	0	0	0	0	0	0	0		12		L	S	5	5	0	1.0	7.0	2	1	0	0	0	0	0	0	0
Nov 24	Jax	W	S	6	3	3	0.0	0.0	0	0	0	0	0	0	0	0	0	Sep		@ Sea	W	S	1	0	1	0.5	3.5	4	0	0	0	0	0	0	0	0
Dec 1	@ Ind	W	S	5	3	2	0.0	0.0	3	0	0	0	0	0	0	0	0	Sep		Ind	W	S	3	2	1	0.0	0.0	3	0	0	0	0	1	0	0	0
Dec 8	@ Oak	W	S	5	4	1	1.0	4.0	0	1	0	0	0	0	0	0	0	Oct	3	@ NYJ	L	S	4	4	0	0.0	0.0	2	1	0	0	0	0	0	0	0
Dec 15	Hou	L	S	4	3	1	0.0	0.0	2	0	0	0	0	1	0	0	0	Oct	10	@ Jax	W	S	3	3	0	0.0	0.0	3	1	0	0	0	1	0	0	0
Dec 22	NO	L	IA															Oct	18	Buf	W	S	5	3	2	1.0	7.0	7	1	0	0	0	0	0	0	0
Dec 29	@ Hou	W	р	3	2	1	0.0	0.0	3	0	0	0	0	0	0	0	0	_ Oct	24	KC	W	S	2	1	1	0.0	0.0	4	0	0	0	0	0	0	0	0
Totals		9-7	9/7	40	25	15	2.0	7.0	14	2	0	0	0	1	0	0	0	Oct	31	@ Ind	W	S	1	1	0	0.0	0.0	6	0	0	0	0	0	0	0	0
Playoffs																		Nov	7	@ LAR	W	S	6	3	3	3.0	26.0	10	3	0	0	0	0	0	0	0
Jan 4	@ NE	W	p	2	1	1	0.0	0.0	1	0	0	0	0	0	0	1	0	Nov	14	NO	W	S	4	4	0	2.0	12.0	3	2	0	0	0	1	0	0	0
Jan 11	@ Bal	W	p	2	2	0	0.0	0.0	2	0	0	0	0	0	0	1	0	Nov	21	Hou	L	S	5	4	1	0.0	0.0	0	1	0	0	0	1	0	0	0
Jan 19	@ KC	L	р	0	0	0	0.0	0.0	0	0	0	0	0	0	0	0	0	_ Nov	28	@ NE	L	S	6	4	2	0.0	0.0	0	0	0	0	0	0	0	0	0
Totals		2-1	3/0	4	3	1	0.0	0.0	3	0	0	0	0	0	0	1	0	Dec	12	Jax	W	S	3	3	0	0.0	0.0	3	1	0	0	0	1	0	0	0
																		Dec		@ Pit	L	S	1	1	0	0.0	0.0	1	0	0	0	0	1	0	0	0
	nnessee																	Dec		SF	W	S	2	2	0	0.0	0.0	4	0	0	0	0	0	0	0	0
Date	Орр		P/S	Tot S	iolo A	sst		- Yds	QBP	TFL	Int -	Yds -	TD I	PD F	FF	R - Y	'ds Sp	_ Jan	2	Mia	W	S	1	1	0	0.0	0.0	2	0	0	0	0	0	0	0	0
Sept 14	@ Den	W	S	4	3	1	0.0	0.0	0	0	0	0	0	0	0	1	0	00		@ Hou	W	S	2	1	1	1.0	9.0	4	1	0	0	0	0	0	0	0
Sept 20	Jax	W	S	3	0	3	0.0	0.0	0	0	0	0	0	1		0	0				12-5	17/17	54	42	12	8.5	64.5	58	12	0	0	0	6	0	0	0
Sept 27	@ Min	W	S	5	3	2	1.0	6.0	5	1	0	0	0	0	0	0	0	1 14,	offs																	
Oct 13	Buf		R/C						_									Jan		Cin	L	S	8	7	1	3.0	28.0	3	3	0	0	0	0	0	0	0
Oct 18	Hou	W	S	6	4	2	1.0	12.0	2	1	0	0	0	0	0	U	0	100	ls		0-1	1/1	8	7	1	3.0	28.0	3	3	0	0	0	0	0	0	0
Oct 25	Pit	L	S	3	1	2	0.0	0.0	2	0	0	0	0	1	0	U	0																			
Nov 1	@ Cin	L	S	4	2	2	0.0	0.0	1	0	0	0	0	0	0	U	0																			
Nov 8	Chi	W	S	3	3	0	0.0	0.0	0	0	0	0	0	1	1	1	0																			
Nov 12	Ind	L	S	2	0	2	0.0	0.0	0	0	0	0	0	1	0	U	0																			
Nov 22	@ Bal	W	S	3	1	2	0.0	0.0	1	0	0	0	0	0	0	U	0																			
Nov 29 Dec 6	@ Ind Cle	W	S S	4 7	2	2	1.0	6.0	2	1	0	0	0	1	0	0	0																			

Veterans and Draft Picks Tennessee Titans 2022 Media Guide

				J	EFF	ERY	SIM	IMO I	NS' I	NFL	STA	TIST	ICS						
REGU	LAR SEASON			TAC	KLES						INT	ERCE	PTIO	NS		FUN	/IBLE	S	
Year	Team	GP	GS	Tot	Solo	Asst	TFL	No	Yds	Lg	TD	PD	FF	FR	Yds	SpT			
2019	Tennessee	9	7	40	25	15	2.0	7.0	14	2	0	0	0	0	1	0	0	0	0
2020	Tennessee	15	15	49	24	25	3.0	24.0	20	3	0	0	0	0	5	1	3	0	0
2021	Tennessee	17	17	54	42	12	8.5	64.5	58	12	0	0	0	0	6	0	0	0	0
NFL T	otals	41	39	143	91	52	13.5	95.5	92	17	0	0	0	0	12	1	3	0	0
PLAY(OFFS			TAC	CKLES	i					INT	ERCE	PTIO	NS		FUN	/IBLE	S	
Year	Team	GP	GS	Tot	Solo	Asst	Sk	Yds	QBP	TFL	No	Yds	Lg	TD	PD	FF	FR	Yds	SpT
2019	Tennessee	3	0	4	3	1	0.0	0.0	3	0	0	0	0	0	0	0	1	0	0
2020	Tennessee	1	1	3	2	1	0.0	0.0	0	1	0	0	0	0	0	0	0	0	0
2021	Tennessee	1	1	8	7	1	3.0	28.0	3	3	0	0	0	0	0	0	0	0	0

3 3.0 28.0

Single-Game Highs

NFL Totals

Tackles - 7 vs. Cleveland (12/6/20) Sacks - 3 at L.A. Rams (11/7/21)

Quarterback Pressures - 10 at L.A. Rams (11/7/21)

5

Tackles For Loss - 3 at L.A. Rams (11/7/21)

Fumble Recovery - 1 (Three times, last vs. Detroit 12/20/20)

2

15

12

Fumble Recovery - 1 vs. Chicago (11/8/20)
Passes Defensed - 1 (11 times, last vs. Jacksonville 12/12/21)

Playoff Single-Game Highs

4 0

Tackles - 8 vs. Cincinnati (1/22/22) Sacks - 3 vs. Cincinnati (1/22/22)

Quarterback Pressures - 3 vs. Cincinnati (1/22/22)

0

0 0

Fumble Recovery - 1 at Baltimore (1/11/20)

0 0



38 BUSTER SKRINE

CORNERBACK • 5'9" • 187 LBS • COLLEGE: CHATTANOOGA

ACQUIRED: FREE AGENT - 2021

NFL EXPERIENCE (NFL/TITANS): 12/2 • HOMETOWN: WOODSTOCK, GA.

GAMES PLAYED/GAMES STARTED: 158/95 (PLAYOFFS: 1/0)

PRO: The Titans signed veteran cornerback Buster Skrine as a free agent on Nov. 23, 2021 to add experience and depth to the secondary. The 5-foot-9-inch, 187-pounder appeared in six games with three starts in his first season as a Titan and tallied 17 tackles, one interception and three passes defensed. The Woodstock, Ga., native has collected 562 tackles, 3.5 sacks, 10 interceptions, 88 passes defensed, six forced fumbles and four fumble recoveries over 11 seasons for the Cleveland Browns (2011-14), New York Jets (2015-18), Chicago Bears (2019-20), San Francisco 49ers (2021) and Tennessee (2021). Skrine entered the NFL as a fifthround pick of the Browns (137th overall) in the 2011 NFL Draft.

CAREER HIGHLIGHTS:

- Skrine appeared in every game for five consecutive years (2011-2015) while with the Cleveland Browns and the New York Jets.
- In 2014, Skrine recorded career highs with four interceptions and 18 passes defensed.

TITANS TIDBITS:

- His given name is Daryl Frank Skrine II. He was originally nicknamed Buster by his grandmother to differentiate him from his father Daryl "Butch" Skrine.
- Skrine was a three-time Georgia state wrestling champion in high school and also competed in track, winning the county championship in the triple jump.

CAREER TRANSACTIONS:

- The Woodstock, Ga., native was originally selected by the Cleveland Browns in the fifth round (137th overall) of the 2011 NFL Draft.
- Signed by the New York Jets as an unrestricted free agent on March 11, 2015.
- Signed by the Chicago Bears as an unrestricted free agent on March 13, 2019.
- Waived by the Bears on March 17, 2021.
- Signed by the San Francisco 49ers as a free agent on Sept. 29, 2021.
- Waived by the 49ers on Oct. 11, 2021.
- Signed by the Titans as a free agent on Nov. 23, 2021.

SEASON RECAPS:

- 2021 (1/0 San Francisco; 6/3, 1/0 Tennessee): Saw action in six games with three starts at cornerback after signing with the Titans as a free agent on Nov. 23. Registered 17 tackles, an interception and three passes defensed in Tennessee. Played as a reserve in his first career postseason contest and collected a tackle. Tied for the Titans lead in tackles once in 2021 (vs. SF). Tied for the Titans lead in passes defensed once in 2021 (vs. JAX). Appeared in one game for the 49ers against Seattle on Oct. 3 before being released on Oct. 11.
- At New England (11/28), made his Titans debut as a reserve at cornerback and recorded two tackles.
- Against Jacksonville (12/12), made his first start at cornerback for the Titans and posted four tackles, an interception and another pass defensed in the shutout victory. Batted down a pass intended for Marvin Jones Jr. late in the second quarter. Intercepted a Trevor Lawrence pass intended for Laquon Treadwell and returned it 17 yards to the Jaguars' 14-yard line in the fourth quarter.
- At Pittsburgh (12/19), started at cornerback and notched three tackles with a pass defensed. Broke up a pass intended for James Washington early in the fourth quarter.
- Against San Francisco (12/23), started at cornerback and tied for the team lead with seven tackles.

 Against Cincinnati (1/22), made his postseason debut as a reserve at cornerback and registered a tackle.

2020 (12/3 - Chicago): Appeared in 12 games with three starts and totaled 66 tackles, three pass defensed and one forced fumble.

- At Detroit (9/13), tallied four tackles and a season-high two passes defensed.
- Against New Orleans (11/1), picked up five tackles and a forced fumble.
- At Green Bay (11/29), recorded a career-high 13 tackles to go along with one pass defensed.

2019 (16/4 - Chicago): Played in all 16 games with four starts and recorded 47 tackles, five pass defensed and two forced fumbles.

- At Washington (9/23), posted a season-high seven tackles.
- At L.A. Rams (11/17), recorded two forced fumbles in a single game for the first time in his career.

2018 (14/11 - N.Y. Jets): Appeared in 14 games with 11 starts and posted 57 tackles, eight pass defensed, a forced fumble, a fumble recovery and a half sack.

- At Detroit (9/10), totaled a season-high seven tackles.
- Against Miami (9/16), matched his season-high with seven stops.
- At Cleveland (9/20), recorded a half sack to go along with two tackles.
- At Jacksonville (9/30), registered two tackles, a forced fumble, a fumble recovery and a pass defensed.
- At New England (12/30), matched his season-high seven tackles and set a season-high with two passes defensed.

2017 (15/15 - N.Y. Jets): Started all 15 games he appeared in, posting 63 tackles, a sack, an interception and 10 pass defensed, which ranked second on the team. Tied for the team lead in both forced fumbles and fumble recoveries with two. Was one of only two cornerbacks to have multiple forced fumbles and fumble recoveries.

- At Oakland (9/17), posted four tackles and his first career forced fumble.
- Against Miami (9/24), tallied a season-high eight tackles and one sack.
- Against New England (10/25), set a season-high with three pass defensed while also recovering his first fumble of the season to go along with two tackles.
- At New Orleans (12/17), recorded five tackles, forced and recovered a fumble in the opponents red zone and one pass defensed.
- At New England (12/31), matched his season-high with eight tackles.

2016 (14/14 - N.Y. Jets): Started all 14 games he played in, recording 47 tackles, a sack, eight pass defensed and one interception. He also set a new career-long with a 51-yard interception return.

- Against Seattle (10/2), picked up his second career sack for 14 yards to go along with four tackles.
- Against Baltimore (10/23), tallied a season-high six tackles and one interception which he took back for a career-long 51 yards.
- At New England (12/24), matched his season-high six tackles.

2015 (16/8 - N.Y. Jets): Appeared in all 16 games with eight starts and logged 54 tackles, which were the most by a Jets cornerback, one interception and eight passes defensed while seeing action at both inside and outside cornerback.

- At Indianapolis (9/21), led the defense in tackles collecting eight, including a tackle for loss which set up for an interception.
- At Miami (10/4), registered four tackles, one quarterback hit and two pass defensed in the victory at Wembley Stadium in London.

 Against Tennessee (12/13), tallied his seventh career interception and led the defense in tackles with eight, including one tackle for loss and one pass defensed.

2014 (16/16 - Cleveland): Started all 16 games for the first time in his career and amassed 66 tackles, 18 passes defensed and a career-high four interceptions.

- At Pittsburgh (10/12), set a career-high with four passes defensed and also had an interception and three tackles.
- At Jacksonville (10/19), totaled three tackles and one interception. It was the first time in his career he recorded an interception in back-to-back names
- Against Tampa Bay (11/2), tallied a season-high nine tackles.
- At Cincinnati (11/6), recorded a career-high two interceptions in one game, one of which he took back for a then career-long 30 yards.
- Against Indianapolis (12/7), registered five tackles and three pass defensed.

2013 (16/15 - Cleveland): Appeared in 16 games with 15 starts and totaled 63 tackles, an interception, a sack and 17 pass defensed.

- At Baltimore (9/15), totaled a season-high nine tackles.
- At Minnesota (9/22), recorded two passes defensed, both in the end zone to prevent potential Vikings' touchdowns.
- Against Cincinnati (9/29), registered his second career interception to go along with three pass defensed and two tackles.
- Against Buffalo (10/3), tallied his first career sack as well as six tackles and two pass defensed.

2012 (16/6 - Cleveland): Played in all 16 regular season games with six starts and posted a career-high 73 tackles and 11 passes defensed, which ranked second on the team. Added a fumble recovery and 11 stops on special teams, second-most on the club.

- At Cincinnati (9/16), made his first career NFL start and posted seven tackles.
- Against Cincinnati (10/14), tallied a then career-high 10 tackles.
- Against Pittsburgh (11/25), recovered a fumble, which was one of eight turnovers forced by the Browns and added three tackles.

2011 (16/0 - Cleveland): Saw action in all 16 games during his rookie campaign and recorded nine tackles, an interception, two pass defensed and nine special team tackles, a figure that was third on the squad.

• At Arizona (12/18), recorded his first career interception.

COLLEGE:

- Appeared in 42 games with 30 starts at the University of Tennessee-Chattanooga (2007-10). Totaled 155 career tackles and five interceptions including a 46-yard return for a touchdown. Also returned 40 kickoffs for 891 yards (22.3 avg.). Was named to the All-Southern Conference first team as a junior and senior.
- As a senior (2010), saw action in 10 games with eight starts and totaled 39 tackles, a tackle for loss, a fumble recovery, an interception and eight pass defensed.
- As a junior (2009), started all 11 games and tallied 45 tackles, two interceptions, a tackle for loss and eight pass defensed.

- As a sophomore (2008), appeared in 10 games with eight starts and recorded 48 tackles, a fumble recovery, a tackle for loss and four pass defensed.
- As a freshman (2007), played in all 11 games with two starts and registered 23 tackles, two interceptions, three tackles for loss and a pass defensed.
- · Majored in business management at Chattanooga.

- Attended Etowah (Ga) High School and earned all-county, all-region and all-state honors.
- As a senior, was named the Cherokee County Player of the Year.
- As a junior, named all-county at defensive back and was selected as the team's MVP after recording 61 tackles and two interceptions.
- Won the county championship in triple jump and finished second in long jump and earned All-County honors in track and field.
- Follow Skrine on Twitter and Instagram at @busterskrine.
- Born Darryl Frank "Buster" Skrine Jr. on April 26, 1989 in Decatur, Ga.

BUSTER SKRINE'S	S GAME-BY-GAME
Date Opp W/L P/S Tot Solo Asst Sk - Yds QBP TFL Int - Yds - TD PD FF FR - Yds SpT	Date Opp W/L P/S Tot Solo Asst Sk - Yds QBP TFL Int - Yds - TD PD FF FR - Yds SpT
Date Opp W/L P/S Tot Solo Asst Sk - Yds QBP TFL Int- Yds - TD PD FF FR- Yds SpT	Date
Date Opp W/L P/S Tot Solo Asst Sk - Yds QBP TFL Int- Yds - TD PD FF FR- Yds SpT	Date
Date Opp W/L P/S Tot Solo Asst Sk - Yds QBP TFL Int- Yds - TD PD FF FR- Yds SpT	Date Opp W/L P/S Tot Solo Asst Sk - Yds QBP TFL Int - Yds - TD PD FF FR - Yds SpT

Veterans and Draft Picks Tennessee Titans 2022 Media Guide

AME-BY-GAME CONT.

2021 San Francisco 49ers

									3U !	ST	= ;	? \$	31	(F	\mathbf{I}	N	E'{	3 (
2019 Chi	icago Bea	ars																
Date	QqQ	W/L	P/S	Tot S	Solo A	Asst	Sk	- Yds	QBP	TFL	Int -	Yds	-TD	PD	FF	FR-	Yds :	Ta2
Sept 5	GB	L	р	1	1	0	0.0	0.0	NA	NA	0	0	0	1	0	0	0	. 0
Sept 15	@ Den	W	p	4	2	2	0.0	0.0	NA	NA	0	0	0	0	0	0	0	0
Sept 23	@ Was	W	p	7	5	2	0.0	0.0	NA	NA	0	0	0	0	0	0	0	0
Sept 29	Min	W	p	4	4	0	0.0	0.0	NA	NA	0	0	0	0	0	0	0	0
Oct 6	@ Oak	L	S	0	0	0	0.0	0.0	NA	NA	0	0	0	1	0	0	0	0
Oct 20	NO	L	р	3	3	0	0.0	0.0	NA	NA	0	0	0	1	0	0	0	0
Oct 27	LAC	L	S	1	1	0	0.0	0.0	NA	NA	0	0	0	0	0	0	0	0
Nov 3	@ Phi	L	р	2	2	0	0.0	0.0	NA	NA	0	0	0	0	0	0	0	0
Nov 10	Det	W	p	5	4	1	0.0	0.0	NA	NA	0	0	0	1	0	0	0	0
Nov 17	@ LAR	L	p	2	2	0	0.0	0.0	NA	NA	0	0	0	0	2	0	0	0
Nov 24	NYG	W	Š	4	3	1	0.0	0.0	NA	NA	0	0	0	0	0	0	0	0
Nov 28	@ Det	W	S	3	3	0	0.0	0.0	NA	NA	0	0	0	1	0	0	0	0
Dec 5	Dal	W	p	3	2	1	0.0	0.0	NA	NA	0	0	0	0	0	0	0	0
Dec 15	@ GB	L	p	2	2	0	0.0	0.0	NA	NA	0	0	0	0	0	0	0	0
Dec 22	KC	L	p	2	2	0	0.0	0.0	NA	NA	0	0	0	0	0	0	0	1
Dec 29	@ Min	W	р	4	3	1	0.0	0.0	NA	NA	0	0	0	0	0	0	0	0
Totals		4-11	15/14	61	50	11	0.0	0.0	NA	NA	5	84	0	16	0	0	0	0
	icago Bea																	
Date	Opp	W/L	P/S		Solo A			- Yds	QBP	TFL							Yds :	•
Sept 13	@ Det NYG	W	p	4	3	1	0.0	0.0	NA	NA	0	0	0	2	0	0	0	0
Sept 20		W	p	6	5	1	0.0	0.0	NA	NA	0	0	0	0	0	0	0	0
Sept 27	@ Atl	W	р	6	5	1	0.0	0.0	NA	NA	0	0	0	0	0	0	0	0
Oct 4	Ind TB	L W	p S	2	2	0	0.0	0.0	NA NA	NA NA	0	0	0	0	0	0	0	
Oct 8 Oct 18	@ Car	W	S	5	4	1	0.0	0.0	NA NA	NA NA	0	0	0	0	0	0	0	0
Oct 26	@ LAR	L	o p	5 7	5	2	0.0	0.0	NA NA	NA	0	0	0	0	0	0	0	0
Nov 1	W LAK	L	р	5	4	1	0.0	0.0	NA	NA	0	0	0	0	1	0	0	0
Nov 8	@ Ten	Ĺ	р	6	4	2	0.0	0.0	NA	NA	0	0	0	0	0	0	0	0
Nov 16	Min	L	р	3	2	1	0.0	0.0	NA	NA	0	0	0	0	0	0	0	0
Nov 29	@ GB	Ĺ	S	13	10	3	0.0	0.0	NA	NA	0	0	0	1	0	0	0	0
Dec 6	Det	Ĺ	р	6	5	1	0.0	0.0	NA	NA	0	0	0	0	0	0	0	0
Dec 13	Hou	W	IA	U	J	'	0.0	0.0	11/7	INA	U	U	U	U	U	U	U	U
Dec 13	@ Min	W	IA															
Dec 27	@ Jax	W	IA															
Jan 3	GB	L	IA															
Totals	JD	8-8	12/3	66	52	14	0.0	0.0	NA	NA	0	0	0	3	1	0	0	0
iotais		0 0	.20	00	02	17	0.0	0.0	11/1	14/4	v	•	J			v	٠	J

Date	Орр	W/L	P/S	Tot S	Solo A	sst	Sk	- Yds	QBP	TFL	Int -	Yds	-TD	PD	FF	FR-	Yds	SpT
Oct 3	Sea	L	р	0	0	0	0.0	0.0	NA	NA	0	0	0	0	0	0	0	0
Totals		0-1	0/1	0	0	0	0.0	0.0	NA	NA	0	0	0	0	0	0	0	0
2021 Ter	nessee 1	Titans																
Date	Opp	W/L	P/S	Tot S	olo A	sst	Sk	- Yds	QBP	TFL	Int -	Yds	-TD	PD	FF	FR-	Yds	SpT
Nov 28	@ NE	L	р	2	2	0	0.0	0.0	0	0	0	0	0	0	0	0	0	0
Dec 12	Jax	W	S	4	3	1	0.0	0.0	0	0	1	17	0	2	0	0	0	0
Dec 19	@ Pit	L	S	3	2	1	0.0	0.0	0	0	0	0	0	1	0	0	0	0
Dec 23	SF	W	S	7	3	4	0.0	0.0	0	0	0	0	0	0	0	0	0	0
Jan 2	Mia	W	р	1	1	0	0.0	0.0	0	0	0	0	0	0	0	0	0	0
Jan 9	@ Hou	W	p	0	0	0	0.0	0.0	0	0	0	0	0	0	0	0	0	0
Totals		4-2	6/3	17	11	6	0.0	0.0	0	0	1	17	0	3	0	0	0	0
Playoffs																		
Jan 22	Cin	L	р	1	1	0	0.0	0.0	0	0	0	0	0	0	0	0	0	0
Totals		0-1	1/0	1	1	0	0.0	0.0	0	0	0	0	0	0	0	0	0	0

					BUS	TER	SKF	RINE	'S N	FL S	TAT	ISTI	CS						
REGUI	LAR SEASON	ı		TAC	KLES						INT	ERCE	PTIOI	NS		FUN	/IBLE	S	
Year	Team	GP	GS	Tot	Solo	Asst	Sk	Yds	QBP	TFL	No	Yds	Lg	TD	PD	FF	FR	Yds	SpT
2011	Cleveland	16	0	9	7	2	0.0	0.0	0	0	1	5	5	0	1	0	0	0	9
2012	Cleveland	16	6	73	65	8	0.0	0.0	1	3	0	0	0	0	10	0	1	0	12
2013	Cleveland	16	15	63	54	9	1.0	1.0	1	2	1	5	5	0	17	0	0	0	2
2014	Cleveland	16	16	66	55	11	0.0	0.0	0	0	4	34	30	0	18	0	0	0	1
2015	N.Y. Jets	16	8	54	44	10	0.0	0.0	2	2	1	9	9	0	7	0	0	0	2
2016	N.Y. Jets	14	14	47	39	8	1.0	14.0	1	1	1	51	51	0	6	0	0	0	0
2017	N.Y. Jets	15	15	63	56	7	1.0	12.0	2	2	1	0	0	0	9	2	2	8	0
2018	N.Y. Jets	14	11	57	51	6	0.5	4.5	2	4	0	0	0	0	8	1	1	0	1
2019	Chicago	16	4	47	39	8	0.0	0.0	2	1	0	0	0	0	5	2	0	0	1
2020	Chicago	12	3	66	52	14	0.0	0.0	2	1	0	0	0	0	3	1	0	0	0
2021	SF/TEN	7	3	17	11	6	0.0	0.0	0	0	1	17	17	0	3	0	0	0	0
NFL To	otals	158	95	562	473	89	3.5	31.5	11	16	10	121	51	0	88	6	4	8	28
PLAYO	OFFS			TAC	KLES						INT	ERCE	PTIOI	NS		FUN	/IBLE	S	
<u>Year</u>	Team	GP	GS	Tot	Solo	Asst	Sk	Yds	QBP	TFL	No	Yds	Lg	TD	PD	FF	FR	Yds	SpT
2021	Tennessee	1	0	1	1	0	0.0	0.0	0	0	0	0	Ō	0	0	0	0	0	0

0.0

0.0

0 0

Playoff Single-Game Highs

Tackles - 1 vs. Cincinnati (1/22/22)

0

0 0

0

NFL Totals

Tackles - 13 at Green Bay (11/29/20)

Interceptions - 2 at Cincinnati (11/6/14)


Interception Long - 51 vs. Baltimore (10/23/16)

Pass Defensed - 4 vs. Pittsburgh (10/12/14)

Sacks - 1 (Three times, last vs. Miami 9/24/17)

Forced Fumbles - 2 at Los Angeles Rams (11/17/19)

Fumble Recoveries - 1 (Four times, last at Jacksonville 9/30/18)



97 KEVIN STRONG

DEFENSIVE END • 6'4" • 295 LBS • COLLEGE: TEXAS-SAN ANTONIO ACQUIRED: FREE AGENT - 2021 • NFL EXPERIENCE (NFL/TITANS): 4/2

HOMETOWN: CLEVELAND, TEXAS

GAMES PLAYED/GAMES STARTED: 20/1 (PLAYOFFS: 1/0)

PRO: The Titans signed free agent Kevin Strong to the practice squad on Nov. 23, 2021, and he appeared in five games and totaled three tackles in his first season as a Titan. The 6-foot-4-inch, 295-pounder also appeared in the team's postseason contest. Prior to arriving in Tennessee, Strong saw action in 15 regular season games over three years with the Detroit Lions (2019-21), and totaled 23 tackles, one sack, one tackle for loss and one pass defensed. The Cleveland, Texas, native originally signed with the Lions as an undrafted rookie free agent in 2019.

CAREER HIGHLIGHTS:

 Strong recorded multi-tackle games in all of his six appearances during the 2020 season.

TITANS TIDBITS:

 In high school, Strong was a multi-sport athlete who thrived in football, basketball and track and field. Strong earned first-team all-district honors as a basketball player and was a regional qualifier in track & field participating in the shot put.

CAREER TRANSACTIONS:

- The Cleveland, Texas, native originally signed with the Detroit Lions as an undrafted rookie free agent on March 10, 2019.
- Waived by the Lions on Sept. 5, 2020 and signed to the team's practice squad a day later.
- Signed to the Lions active roster from their practice squad on Sept. 19, 2020.
- Signed to the Lions practice squad on Sept. 21, 2020.
- Waived by the Lions on Nov. 11, 2020.
- Signed to the Lions practice squad on Dec. 1, 2020.
- Signed to the Lions active roster from their practice squad on Dec. 2,
- Waived by the Lions on Nov. 20, 2021.
- Signed by the Titans to their practice squad on Nov. 23, 2021.
- Activated from the practice squad to the active roster standard elevation on Nov. 27, 2021.
- Activated from the practice squad to the active roster standard elevation on Dec. 11, 2021.
- Activated from the practice squad to the active roster COVID-19 replacement on Dec. 18, 2021.
- Activated from the practice squad to the active roster COVID-19 replacement on Dec. 23, 2021.
- Signed by the Titans to their active roster from the practice squad on Jan. 8, 2022.

SEASON RECAPS:

2021 (1/0 - Detroit; 5/0, 1/0 - Tennessee): Saw action in five games with the Titans and collected three tackles after being signed as a free agent on Nov. 23. Spent one game on the Titans' practice squad. Played as a reserve in the postseason contest. Appeared in one game for the Lions and posted three tackles against San Francisco (9/12). Was inactive for one contest with Detroit before being placed on injured reserve on Sept. 25. Missed six games before being activated from injured reserve designated to return on Nov. 2. Was inactive for an additional game before being released by the Lions on Nov. 20.

- At New England (11/28), made his Titans debut as a reserve on the defensive front.
- At Pittsburgh (12/19), played as a reserve at defensive end and notched two tackles. Combined with Rashaan Evans to stuff Najee Harris for no gain on a rush off left tackle in the third quarter.

- At Houston (1/9), played as a reserve on the defensive front and compiled a tackle.
- Against Cincinnati (1/22), made his postseason debut as a reserve on the defensive front and on special teams.

2020 (6/1 - Detroit): Saw action in six games with one start and totaled 15 tackles and one sack.

- At Green Bay (9/20), set a career high with four tackles.
- At Tennessee (12/20), made his first career NFL start and posted two tackles.
- Against Minnesota (1/3), recorded three tackles and picked up his first NFL sack.

2019 (8/0 **Detroit):** Appeared in eight contests recording five tackles and one pass defensed in his rookie campaign.

- Against the Los Angeles Chargers (9/8), collected his first career tackle.
- At Philadelphia (9/22), tallied a tackle and a pass defensed.
- Against Minnesota (10/20), recorded his first multi-tackle game when he posted two tackles.

COLLEGE:

- Played in 47 career games with 40 starts at the University of Texas San Antonio and totaled 106 tackles, 26.5 tackles for loss, 7.5 sacks, two forced fumbles and two blocked field goals. Owns the UTSA record with two career blocked kicks and ranks second all-time with 26.5 career tackles for loss.
- As a senior (2018), started all 12 games and tallied 24 tackles, 6.5 tackles for loss, a sack and a safety. Was named honorable mention All-Conference USA by the league's head coaches.
- As a junior (2017), started all 11 games and registered 27 tackles, seven tackles for loss, three sacks and four quarterback hurries. Garnered second-team All-Conference USA accolades.
- As a sophomore (2016), saw action in 12 games with 10 starts and posted 24 tackles, 6.5 tackles for loss, a sack, two forced fumbles and a fumble recovery. He also blocked a field goal at Louisiana Tech (11/12) and an extra point at New Mexico in the Gildan New Mexico Bowl (12/17).
- As a redshirt freshman (2015), played in all 12 games with seven starts and recorded 31 tackles, 6.5 tackles for loss, 2.5 sacks and a pair of pass breakups.
- Earned a degree in multidisciplinary studies from UTSA.

- Attended and played at Cleveland (Texas) High School where he was named a unanimous first-team All-District 22-3A honoree as a senior after racking up 51 tackles, 13 tackles for loss and seven sacks.
- · Son of Tanisha and Kevin Strong.
- Has a son, Cannon Noah Strong.
- Follow Strong on Instagram @young_grinda54_
- Born Kevin Strong on Aug. 5, 1996 in Houston, Texas.

KEVIN STRONG'S TITANS GAME-BY-GAME

2021 Ter	nessee '	Titans	;															
Date	Opp	W/L	P/S	Tot S	olo A	sst	Sk	- Yds	QBP	TFL	Int -	Yds -	TD	PD	FF	FR-	Yds	SpT
Nov 28	@ NE	L	р	0	0	0	0.0	0.0	0	0	0	0	0	0	0	0	0	0
Dec 12	Jax	W	p	0	0	0	0.0	0.0	0	0	0	0	0	0	0	0	0	0
Dec 19	@ Pit	L	р	2	1	1	0.0	0.0	0	0	0	0	0	0	0	0	0	0
Dec 23	SF	W	p	0	0	0	0.0	0.0	0	0	0	0	0	0	0	0	0	0
Jan 2	Mia	W	PS															
Jan 9	@ Hou	W	р	1	0	1	0.0	0.0	0	0	0	0	0	0	0	0	0	0
Totals		4-2	5/0	3	1	2	0.0	0.0	0	0	0	0	0	0	0	0	0	0
Playoffs																		
Jan 22	Cin	L	р	0	0	0	0.0	0.0	0	0	0	0	0	0	0	0	0	0
Totals		0-1	1/0	0	0	0	0.0	0.0	0	0	0	0	0	0	0	0	0	0

					KEV	IN S	TRO	NG'	S NI	FL S	TAT	STIC	S						
REGU	LAR SEASOI	N		TAC	KLES						INT	ERCE	PTIO	NS		FUN	/IBLE	S	
Year	Team	GP	GS	Tot	Solo	Asst	Sk	Yds	QBP	TFL	No	Yds	Lg	TD	PD	FF	FR	Yds	SpT
2019	Detroit	8	0	5	3	2	0.0	0.0	0	0	0	0	Ō	0	1	0	0	0	0
2020	Detroit	6	1	15	10	5	1.0	9.0	2	1	0	0	0	0	0	0	0	0	0
2021	DET/TEN	6	0	6	4	2	0.0	0.0	0	0	0	0	0	0	0	0	0	0	0
NFL T	otals	20	1	26	17	9	1.0	9.0	2	1	0	0	0	0	1	0	0	0	0

PLAY	OFFS			TAC	KLES						INT	ERCE	PTIO	NS		FUN	/IBLES	S	
Year	Team	GP	GS	Tot	Solo	Asst	Sk	Yds	QBP	TFL	No	Yds	Lg	TD	PD	FF	FR	Yds	SpT
2021	Tennessee	1	0	0	0	0	0.0	0.0	0	0	0	0	Ō	0	0	0	0	0	0
NFL T	otals	1	0	0	0	0	0.0	0.0	0	0	0	0	0	0	0	0	0	0	0

Single-Game Highs

Tackles - 4 at Green Bay (9/20/20)

Sacks - 1 vs. Minnesota (1/3/21)

Pass Defensed - 1 at Philadelphia (9/22/19)

Tackles For Loss - 1 vs. Minnesota Vikings (1/3/21)



87 GEOFF SWAIM

TIGHT END • 6'4" • 260 LBS • COLLEGE: TEXAS

ACQUIRED: FREE AGENT - 2020 • NFL EXPERIENCE (NFL/TITANS): 8/3

HOMETOWN: CHICO, CALIF.

GAMES PLAYED/GAMES STARTED: 69/44 (PLAYOFFS: 2/2)

PRO: The Titans signed Geoff Swaim as a free agent during the 2020 training camp to add competition and experience to the tight end room. The 6-foot-4-inch, 260-pounder is known for his toughness and physicality at the line of scrimmage. In his first two seasons with the Titans (2020-21), Swaim caught 40 passes for 293 yards and four touchdowns, including a career-best 31 receptions and three scores in 2021. He was originally drafted by the Dallas Cowboys in the seventh round (246th overall) of the 2015 NFL Draft. Swaim appeared in 37 games with 18 starts and caught 35 passes for 336 yards and one touchdown in his four seasons with the Cowboys. The Chico, Calif., native spent the 2019 season with the Jacksonville Jaguars and totaled 13 catches for 65 yards before being placed on injured reserve.

CAREER HIGHLIGHTS:

- In 2021, Swaim established career-high marks in games played (16), games started (16), receptions (31), and receiving touchdowns (3). His 210 receiving yards ranked second in his career. His receptions and receiving yards ranked fourth on the team, while his receiving touchdowns tied for third.
- In 2020, Swaim saw action in 10 games with eight starts for the Titans and hauled in nine receptions for 83 yards with a score. He also helped open holes for Derrick Henry to become the eighth player in NFL history to eclipse 2,000 rushing yards in a season.

TITANS TIDBITS:

 Swaim's brother, Mycal, played safety at Eastern Michigan. Mycal signed as a rookie free agent with the Tampa Bay Buccaneers following the 2014 NFL Draft.

CAREER TRANSACTIONS:

- The Chico, Calif., native was selected by the Dallas Cowboys in the seventh round (246th overall) of the 2015 NFL Draft.
- Signed by the Jacksonville Jaguars as a free agent on May 15, 2019.
- Released by the Jaguars on March 17, 2020.
- · Signed by the Titans as a free agent on Aug. 19, 2020.

SEASON RECAPS:

2021 (16/16, 1/1 - Tennessee): Started 16 games at tight end and tied for fourth on the team with 31 receptions for 210 receiving yards. Tied for third on the squad with a career-high three receiving touchdowns. Was inactive for one game. Started the postseason contest. Led the team in receiving yards once in 2021 (vs. JAX). Tied for the team lead in receptions once in 2021 (vs. MIA).

- At Seattle (9/19), started at tight end and hauled in two receptions for 10 yards.
- Against Indianapolis (9/26), started at tight end and caught three passes for 27 yards. Snared a 26-yard reception in the second quarter.
- At Indianapolis (10/31), started at tight end and snared four receptions for 23 yards with a touchdown. Cut the Colts' lead to 14-7 with a six-yard touchdown grab on third-and-three in the second stanza.
- At L.A. Rams (11/7), started at tight end and grabbed four receptions for 29 yards with a touchdown. Gave the Titans a 7-3 lead with a two-yard touchdown catch early in the second quarter.
- Against New Orleans (11/14), started at tight end and snared four passes for 26 yards. Extended the Titans' final scoring drive by converting a critical third-and-one with a two-yard catch early in the fourth quarter.
- Against Jacksonville (12/12), started at tight end and led the team with 45 receiving yards on three catches. Helped set up the Titans' final touchdown with a 24-yard reception on a screen in the third quarter.

- Against San Francisco (12/23), started at tight end and caught three passes for 10 yards, including two catches for 10 yards on the gamewinning drive in the fourth quarter.
- Against Miami (1/2), started at tight end and tied for the team lead with three receptions for nine yards with a touchdown. Gave the Titans a 7-0 lead with a one-yard touchdown catch late in the first quarter. Extended the Titans' second touchdown drive with a five-yard reception on third-and-one in the second quarter.
- Against Cincinnati (1/22), started at tight end in the divisional playoff contest.

2020 (10/8, 1/1 - Tennessee): Played in 10 games with eight starts at tight end in his first season with the Titans and caught nine passes for 83 yards with a touchdown. Was inactive for six games. Started the postseason contest at tight end and snared one reception for five yards. Tied the team lead in special teams tackles once in 2020 (vs. HOU).

- Against Buffalo (10/13), started at tight end in his Titans debut and helped open holes for Titans' rushers to gain 139 yards on the ground.
- Against Houston (10/18), saw significant action as a reserve at tight end and caught two passes for 10 yards. Posted a special teams tackle on coverage units.
- At Baltimore (11/22), started at tight end and hauled in one reception for nine yards.
- At Indianapolis (11/29), started at tight end and caught three passes for 30 yards. Helped block for Titans' rushers to gain 229 yards on 45 carries. Extended the Titans' opening touchdown drive with an eight-yard catch to the Colts' 12-yard line on third-and-one in the first quarter.
- At Jacksonville (12/13), started at tight end and caught three passes for 34 yards with a touchdown. Helped open holes for Titans' rushers to gain 249 yards on the ground, including a 215-yard performace by Derrick Henry. Got open in the end zone for a five-yard touchdown catch and a 24-3 advantage early in the third quarter. Set up the Titans final touchdown with a 16-yard catch down to the Jaguars' one-yard line in the third stanza.
- At Houston (1/3), started at tight end and blocked for Derrick Henry to gain a franchise-record 250 rushing yards in the Titans' division-clinching victory and in the process become the eighth player in NFL history to eclipse 2,000 rushing yards in a season.
- Against Baltimore (1/10), started at tight end and caught one pass for five yards in his postseason debut.

2019 (6/2 - Jacksonville): Saw action in six games with two starts and caught 13 passes for 65 yards before being placed on injured reserve on Oct. 22, 2019.

• Against Kansas City (9/8), made four receptions for 17 yards.

2018 (9/9 - Dallas): Started nine games and tallied career-highs with 26 catches for 242 yards and one touchdown. Placed on injured reserve on Dec. 22, 2018.

- At Seattle (9/23), made a career-high five receptions for 47 yards.
- Against Detroit (9/30), caught three passes for 39 yards and his first career touchdown.
- At Houston (10/7), totaled a career-high 55 receiving yards on three catches, including a career-long 43-yard reception.

2017 (15/2 - Dallas): Played in 15 games and made two starts. Caught two passes for 25 yards.

2016 (9/6 - Dallas): Saw action in nine games with six starts and made six catches for 69 yards. Placed on injured reserve on Nov. 16, 2016.

- Against N.Y. Giants (9/11), caught one pass for 21 yards.
- At Washington (9/18), made two catches for 29 yards.

2015 (4/0 - Dallas): Appeared in four games and totaled one reception for no gain.

COLLEGE:

- In two seasons at Texas (2013-14), Swaim played in 26 games with 22 starts and totaled 13 catches for 84 yards and one touchdown. Transferred to Texas from Butte College (Calif.) where he played two seasons.
- As a senior (2014), started all 13 games for the Longhorns and totaled 10 receptions for 60 yards and one touchdown.
- As a junior (2013), played in all 13 games with nine starts at Texas and posted three catches for 14 yards. Earned honorable mention All-Big 12 recognition by the league's coaches.
- Transferred to Texas from Butte College (Calif.) where he helped Butte to back-to-back bowl wins and the 2012 Nor Cal Conference Championship.
- · Majored in corporate communications at Texas.

- Attended Pleasant Valley (Calif.) High School where he earned an all-city selection and all-league honors at linebacker after totaling 124 tackles, six sacks and one interception as a senior.
- · Also played basketball.
- Son of Casey and Kathy Swaim.
- · Has three siblings.
- Born Geoff Swaim on Sept. 16, 1993 in Chico, Calif.

						GE	UFF 3	SWA	IIM'S	GAM	159	BYE	GAI	ИΕ					
2015 Dal	as Co	wboys			R	RECEIVING				2019 Jac	ksonv	ille Jagu	ıars		RI	ECEIVING			
Date		Орр.	W/L	P/S	No	Yds	Avg	Lg	TD	Date		Орр.	W/L	P/S	No	Yds	Avg	Lg	TD
Sept 13		NYG	W	IA						Sept 8	_	KC	L	р	4	17	4.3	5	0
Sept 20	@	Phi	W	р	1	0	0.0	0	0	Sept 15	@	Hou	L	р	3	14	4.7	9	0
Sept 27		Atl	L	IA						Sept 19		Ten	W	p	1	8	8.0	8	0
Oct 4	@	NO	L	IA	0	0		0	0	Sept 29	@	Den Car	W	S	3 1	17 4	5.7	9 4	0
Oct 11 Oct 25	@	NE NYG	L	S	0	0	-	0	0	Oct 6 Oct 13	@	NO	L L	p S	1	4 5	4.0 5.0	4 5	0 0
Nov 1	w	Sea	L	IA IA						Oct 13	@	Cin	W	IA	ı	3	5.0	3	U
Nov 8		Phi	L	IA						00120	•	OIII	**		ed on injure	d reserve on C	Oct. 22, 2019	9.	
Nov 15	@	TB	Ĺ	IΑ						Totals			3-4	6/2	13	65	5.0	9	0
Nov 22	@	Mia	W	IA															
Nov 26		Car	L	IA						2020 Ten	nesse	e Titans			RI	ECEIVING			
Dec 7	@	Was	W	IA						Date		Орр.	W/L	P/S	No	Yds	Avg	Lg	TD
Dec 13	@	GB	L	IA						Sept 14	@	Den	W	IA					
Dec 19		NYJ	L	IA				_		Sept 20	_	Jax	W	IA					
Dec 27	@	Buf	L	р	0	0	-	0	0	Sept 27	@	Min	W	IA	0	0		0	0
Jan 1 Totals		Was	4-12	p 4/1	0 1	0 0	-	0 0	0	Oct 13 Oct 18		Buf Hou	W	S	0 2	0 10	5.0	0 8	0 0
TOLAIS			4-12	4/1	'	U	•	U	U	Oct 16		Pit	L	p p	0	0	5.0	0	0
2016 Dal	as Co	whovs			R	RECEIVING				Nov 1	@	Cin	Ĺ	ΙA	O	V		O	Ü
Date	uo ••	Opp.	W/L	P/S	No	Yds	Avg	Lg	TD	Nov 8	0	Chi	W	IA					
Sept 11		NYG	L	S	1	21	21.0	21	0	Nov 12		Ind	L	S	0	0	-	0	0
Sept 18	@	Was	W	р	2	29	14.5	28	0	Nov 22	@	Bal	W	S	1	9	9.0	9	0
Sept 25		Chi	W	S	0	0	-	0	0	Nov 29	@	Ind	W	S	3	30	10.0	12	0
Oct 2	@	SF	W	р	0	0	-	0	0	Dec 6		Cle	L	S	0	0	-	0	0
Oct 9		Cin	W	S	0	0	-	0	0	Dec 13	@	Jax	W	S	3	34	11.3	16	1
Oct 16	@	GB	W	S	0	0	-	0	0	Dec 20	0	Det	W	IA				•	
Oct 30		Phi	W	p	1	8	8.0	8	0	Dec 27	@ @	GB	L	S	0	0	-	0	0
Nov 6 Nov 13	@ @	Cle Pit	W	S S	2	11 0	5.5	8 0	0	Jan 3 Totals	w	Hou	W 11-5	S 10/8	0 9	0 83	9.2	0 16	0 1
1101 13	w	FIL	VV	-	•	ed reserve on N	- lov 16 201	-	U	Playoffs			11-5	10/0	9	03	9.2	10	'
Totals			8-1	9/6	6	69	11.5	28	0	Jan 10		Bal	ı	S	1	5	5.0	5	0
rotato			• •	0,0	·	•	1110		·	Totals		20.	0-1	1/1	1	5	5.0	5	0
2017 Dal	as Co	wboys			R	RECEIVING													
		•	14//	D/0															
Date Sont 10		Opp.	W/L	P/S	No	Yds	Avg	Lg	TD	2021 Ten	nesse			D/C		ECEIVING	Ava	۱a	TD
Sept 10	@	NYG	W	р	No 0	Yds 0	Avg -	0	0	Date	nesse	Орр.	W/L	P/S	No	Yds	Avg	Lg 0	TD_
Sept 10 Sept 17	@	NYG Den	W L	p p	No 0 0	Yds 0 0		0	0	Date Sept 12		Opp. Ari	W/L L	S	No	Yds 0	-	0	0
Sept 10 Sept 17 Sept 25	@ @	NYG Den Ari	W L W	р р р	No 0	7ds 0 0 0		0 0 0	0 0 0	Date Sept 12 Sept 19	nesse @	Орр.	W/L	S S	No	Yds	5.0	0 5	0
Sept 10 Sept 17		NYG Den	W L	р р р	0 0 0	Yds 0 0	-	0	0	Date Sept 12		Opp. Ari Sea	W/L L W	\$ \$ \$	0 2	Yds 0 10	-	0	0
Sept 10 Sept 17 Sept 25 Oct 1		NYG Den Ari LAR	W L W L	р р р	0 0 0 0	7ds 0 0 0 0	- - -	0 0 0 0	0 0 0 0	Date Sept 12 Sept 19 Sept 26	@	Opp. Ari Sea Ind	W/L U W	\$ \$ \$ \$	0 2 3	7ds 0 10 27	5.0 9.0	0 5 26	0 0 0
Sept 10 Sept 17 Sept 25 Oct 1 Oct 8	@	NYG Den Ari LAR GB SF Was	W L W L L	р р р р	0 0 0 0 0	Yds 0 0 0 0 0 0	- - - -	0 0 0 0	0 0 0 0	Date Sept 12 Sept 19 Sept 26 Oct 3	@	Opp. Ari Sea Ind NYJ Jax Buf	W/L W W L W	S S S S S S	0 2 3 0	Yds 0 10 27 0	5.0 9.0	0 5 26 0 0	0 0 0 0 0
Sept 10 Sept 17 Sept 25 Oct 1 Oct 8 Oct 22 Oct 29 Nov 5	@ @ @	NYG Den Ari LAR GB SF Was KC	W L W L L W	р р р р р р	0 0 0 0 0 0	Yds 0 0 0 0 0 7	- - - - 7.0	0 0 0 0 0 0 7	0 0 0 0 0	Date Sept 12 Sept 19 Sept 26 Oct 3 Oct 10 Oct 18 Oct 24	@ @	Opp. Ari Sea Ind NYJ Jax Buf KC	W/L W W L W W W W	S S S S S S S S	No 0 2 3 0 0 1 1 1	Yds 0 10 27 0 0 8 8	5.0 9.0 - - 8.0 8.0	0 5 26 0 0 8 8	0 0 0 0 0 0
Sept 10 Sept 17 Sept 25 Oct 1 Oct 8 Oct 22 Oct 29 Nov 5 Nov 12	@	NYG Den Ari LAR GB SF Was KC Atl	W L W L W W	p p p p p p	No 0 0 0 0 0 0 1 1 0 0 0 0	7 ds 0 0 0 0 0 0 0 7 18 0 0	- - - - 7.0	0 0 0 0 0 0 7 18	0 0 0 0 0 0	Date Sept 12 Sept 19 Sept 26 Oct 3 Oct 10 Oct 18 Oct 24 Oct 31	@ @ @ @	Opp. Ari Sea Ind NYJ Jax Buf KC Ind	W/L W W L W W W W	555555555555555555555555555555555555555	No 0 2 3 0 0 1 1 1 4	Yds 0 10 27 0 0 8 8 23	5.0 9.0 - - 8.0 8.0 5.8	0 5 26 0 0 8 8 7	0 0 0 0 0 0 0
Sept 10 Sept 17 Sept 25 Oct 1 Oct 8 Oct 22 Oct 29 Nov 5 Nov 12 Nov 19	@ @ @	NYG Den Ari LAR GB SF Was KC Atl Phi	W L W L W W W	P P P P P P IA	No 0 0 0 0 0 1 1 1 0 0 0 0	7 ds 0 0 0 0 0 0 7 18 0 0 0 0 0 0 0 0 0 0 0 0 0 0 0 0 0 0	- - - - 7.0	0 0 0 0 0 0 7 18 0	0 0 0 0 0 0 0	Date Sept 12 Sept 19 Sept 26 Oct 3 Oct 10 Oct 18 Oct 24 Oct 31 Nov 7	@ @	Opp. Ari Sea Ind NYJ Jax Buf KC Ind LAR	W/L W W L W W W W W	555555555555555555555555555555555555555	No 0 2 3 0 0 1 1 4 4 4	Yds 0 10 27 0 0 8 8 8 23 29	5.0 9.0 - - 8.0 8.0 5.8 7.3	0 5 26 0 0 8 8 7	0 0 0 0 0 0 0 0
Sept 10 Sept 17 Sept 25 Oct 1 Oct 8 Oct 22 Oct 29 Nov 5 Nov 12 Nov 19 Nov 23	@ @ @	NYG Den Ari LAR GB SF Was KC Atl Phi LAC	W L W L W W L L	P P P P P P IA P	No 0 0 0 0 1 1 1 0 0 0 0 0 0 0 0 0 0 0 0	7 ds 0 0 0 0 0 0 7 18 0 0 0 0 0 0 0 0 0 0 0 0 0 0 0 0 0 0	- - - - 7.0	0 0 0 0 0 0 7 18 0	0 0 0 0 0 0 0 0	Date Sept 12 Sept 19 Sept 26 Oct 3 Oct 10 Oct 18 Oct 24 Oct 31 Nov 7 Nov 14	@ @ @ @	Opp. Ari Sea Ind NYJ Jax Buf KC Ind LAR NO	W/L W W L W W W W W W	555555555555555555555555555555555555555	No 0 2 3 0 0 1 1 1 4	Yds 0 10 27 0 0 8 8 23	5.0 9.0 - - 8.0 8.0 5.8	0 5 26 0 0 8 8 7	0 0 0 0 0 0 0
Sept 10 Sept 17 Sept 25 Oct 1 Oct 8 Oct 22 Oct 29 Nov 5 Nov 12 Nov 19 Nov 23 Nov 30	@ @ @	NYG Den Ari LAR GB SF Was KC Atl Phi LAC Was	W L W L W W L L	P P P P P IA P	No 0 0 0 0 0 1 1 1 0 0 0 0 0 0 0 0 0 0 0	7 ds 0 0 0 0 0 7 18 0 0 0 0 0 0 0 0 0 0 0 0 0 0 0 0 0 0	- - - - 7.0	0 0 0 0 0 0 7 18 0	0 0 0 0 0 0 0 0	Date Sept 12 Sept 19 Sept 26 Oct 3 Oct 10 Oct 18 Oct 24 Oct 31 Nov 7 Nov 14 Nov 21	0 0 0	Opp. Ari Sea Ind NYJ Jax Buf KC Ind LAR NO Hou	W/L W W L W W W W W L L L L W W L L W W L W W W W W W W W L	5 5 5 5 5 5 5 5 5 A	No 0 2 3 0 0 1 1 1 4 4 4 4 4	Yds 0 10 27 0 0 8 8 23 29 26	5.0 9.0 9.0 - 8.0 8.0 5.8 7.3 6.5	0 5 26 0 0 8 8 7 11	0 0 0 0 0 0 0 0
Sept 10 Sept 17 Sept 25 Oct 1 Oct 8 Oct 22 Oct 29 Nov 5 Nov 12 Nov 19 Nov 23 Nov 30 Dec 10	0 0 0	NYG Den Ari LAR GB SF Was KC Atl Phi LAC Was NYG	W L W L L W W L L W	P P P P P P IA P	No 0 0 0 0 0 1 1 1 0 0 0 0 0 0 0 0 0 0 0	7 ds 0 0 0 0 0 7 18 0 0 0 0 0 0 0 0 0 0 0 0 0 0 0 0 0 0	- - - - 7.0	0 0 0 0 0 0 7 18 0	0 0 0 0 0 0 0	Sept 12 Sept 19 Sept 26 Oct 3 Oct 10 Oct 18 Oct 24 Oct 31 Nov 7 Nov 14 Nov 21 Nov 28	@ @ @ @	Opp. Ari Sea Ind NYJ Jax Buf KC Ind LAR NO Hou NE	W/L W W L W W W W L L L L	\$ \$ \$ \$ \$ \$ \$ \$ \$ \$ \$ \$ \$ \$ \$ \$ \$ \$ \$	No 0 2 3 0 0 1 1 1 4 4 4 4 1 1	Yds 0 10 27 0 0 8 8 8 23 29 26	5.0 9.0 - - 8.0 8.0 5.8 7.3 6.5	0 5 26 0 0 8 8 7 11 16	0 0 0 0 0 0 0 1 1
Sept 10 Sept 17 Sept 25 Oct 1 Oct 8 Oct 22 Oct 29 Nov 5 Nov 12 Nov 19 Nov 23 Nov 30 Dec 10 Dec 17	@ @ @	NYG Den Ari LAR GB SF Was KC Atl Phi LAC Was NYG Oak	W L W W W W L L W	P P P P P P P P P P P P P P P P P P P	No 0 0 0 0 0 1 1 1 0 0 0 0 0 0 0 0 0 0 0	7 ds 0 0 0 0 0 7 18 0 0 0 0 0 0 0 0 0 0 0 0 0 0 0 0 0 0	- - - - 7.0	0 0 0 0 0 0 7 18 0	0 0 0 0 0 0 0 0	Sept 12 Sept 19 Sept 26 Oct 3 Oct 10 Oct 18 Oct 24 Oct 31 Nov 7 Nov 14 Nov 21 Nov 28 Dec 12		Opp. Ari Sea Ind NYJ Jax Buf KC Ind LAR NO Hou NE Jax	W/L W W W W W W W W W W W W W	\$ \$ \$ \$ \$ \$ \$ \$ \$ \$ \$ \$ \$ \$ \$ \$	No 0 2 3 0 0 1 1 1 4 4 4 4 4	Yds 0 10 27 0 0 8 8 8 23 29 26	5.0 9.0 - 8.0 8.0 5.8 7.3 6.5 8.0 15.0	0 5 26 0 0 8 8 7 11 16	0 0 0 0 0 0 0 0 1 1 0
Sept 10 Sept 17 Sept 25 Oct 1 Oct 8 Oct 22 Oct 29 Nov 5 Nov 12 Nov 19 Nov 23 Nov 30 Dec 10 Dec 17 Dec 24	0 0 0	NYG Den Ari LAR GB SF Was KC Atl Phi LAC Was NYG	W L W L L W W L L W	P P P P P P P IA P P P P S P	No 0 0 0 0 0 1 1 1 0 0 0 0 0 0 0 0 0 0 0	7 ds 0 0 0 0 0 7 18 0 0 0 0 0 0 0 0 0 0 0 0 0 0 0 0 0 0	7.0	0 0 0 0 0 0 7 18 0	0 0 0 0 0 0 0	Sept 12 Sept 19 Sept 26 Oct 3 Oct 10 Oct 18 Oct 24 Oct 31 Nov 7 Nov 14 Nov 21 Nov 22 Dec 12 Dec 19	0 0 0	Opp. Ari Sea Ind NYJ Jax Buf KC Ind LAR NO Hou NE	W/L W W L W W W W L L L L	S S S S S S S S S A S S S	No 0 2 3 0 0 0 1 1 4 4 4 4 1 3 3	Yds 0 10 27 0 0 8 8 8 23 29 26	5.0 9.0 - - 8.0 8.0 5.8 7.3 6.5	0 5 26 0 0 8 8 7 11 16	0 0 0 0 0 0 0 1 1
Sept 10 Sept 17 Sept 25 Oct 1 Oct 8 Oct 22 Oct 29 Nov 5 Nov 12 Nov 19 Nov 23 Nov 30 Dec 10 Dec 17	0 0 0 0	NYG Den Ari LAR GB SF Was KC Atl Phi LAC Was NYG Oak Sea	W L W L W W L L W W	P P P P P P P P P P P P P P P P P P P	No 0 0 0 0 0 1 1 1 0 0 0 0 0 0 0 0 0 0 0	7 ds 0 0 0 0 7 18 0 0 0 0 0 0 0 0 0 0 0 0 0 0 0 0 0 0	7.0 18.0	0 0 0 0 0 7 18 0 0 0 0	0 0 0 0 0 0 0 0	Sept 12 Sept 19 Sept 26 Oct 3 Oct 10 Oct 18 Oct 24 Oct 31 Nov 7 Nov 14 Nov 21 Nov 28 Dec 12		Opp. Ari Sea Ind NYJ Jax Buf KC Ind LAR NO Hou NE Jax Pit	W/L W W U W W W W W W W U L L W L L	\$ \$ \$ \$ \$ \$ \$ \$ \$ \$ \$ \$ \$ \$ \$ \$	No 0 2 3 0 0 0 1 1 4 4 4 4 4 4 1 3 1 1 3 1 1	Yds 0 10 27 0 0 8 8 8 23 29 26 8 45 5	5.0 9.0 - 8.0 8.0 5.8 7.3 6.5	0 5 26 0 0 8 8 7 11 16 8 24 5	0 0 0 0 0 0 0 0 1 1 1 0
Sept 10 Sept 17 Sept 25 Oct 1 Oct 8 Oct 22 Oct 29 Nov 5 Nov 19 Nov 23 Nov 30 Dec 10 Dec 17 Dec 24 Dec 31 Totals	0 0 0 0	NYG Den Ari LAR GB SF Was KC Atl Phi LAC Was NYG Oak Sea Phi	W L W L W W L L W	P P P P P P P P P S S S	No 0 0 0 0 0 1 1 1 0 0 0 0 0 0 0 0 0 0 0	Yds 0 0 0 0 7 18 0 0 0 0 0 25	7.0	0 0 0 0 0 7 18 0 0 0 0 0 0	0 0 0 0 0 0 0 0 0	Date Sept 12 Sept 19 Sept 26 Oct 3 Oct 10 Oct 18 Oct 24 Oct 31 Nov 7 Nov 14 Nov 21 Nov 28 Dec 12 Dec 19 Dec 23 Jan 2 Jan 9		Opp. Ari Sea Ind NYJ Jax Buf KC Ind LAR NO Hou NE Jax Pit SF	W/L W W W W W W W W W W W W W W W W W W	S S S S S S S S S A S S S S S S	No 0 2 3 0 0 1 1 4 4 4 4 4 1 3 3 1 3 3 1 1	Yds 0 10 27 0 0 8 8 23 29 26 8 45 5 10 9 2	5.0 9.0 8.0 8.0 5.8 7.3 6.5 8.0 15.0 5.0 3.3 3.0 2.0	0 5 26 0 0 8 8 7 11 16 8 24 5 6 5	0 0 0 0 0 0 0 1 1 0 0 0 0 0 0
Sept 10 Sept 17 Sept 25 Oct 1 Oct 8 Oct 22 Oct 29 Nov 5 Nov 19 Nov 23 Nov 30 Dec 10 Dec 17 Dec 24 Dec 31 Totals	0 0 0 0	NYG Den Ari LAR GB SF Was KC Atl Phi LAC Was NYG Oak Sea Phi	W L W W W W L L W W W W 9-7	P P P P P IA P P P S P S S 15/2	No 0 0 0 0 0 1 1 1 0 0 0 0 0 0 0 0 0 2 R	Yds 0 0 0 0 7 18 0 0 0 0 25	7.0	0 0 0 0 0 7 18 0 0 0 0 0 0 0 0 7	0 0 0 0 0 0 0 0 0 0 0 0	Date Sept 12 Sept 19 Sept 26 Oct 3 Oct 10 Oct 18 Oct 24 Oct 31 Nov 7 Nov 14 Nov 21 Nov 28 Dec 12 Dec 19 Dec 23 Jan 2 Jan 9 Totals	0 0 0 0	Opp. Ari Sea Ind NYJ Jax Buf KC Ind LAR NO Hou NE Jax Pit SF Mia	W/L W W W W W W W W W W W W W W W W W W	S S S S S S S S A S S S S S	No 0 2 3 0 0 0 1 1 4 4 4 4 4 1 3 3 1 3 3 3 3	Yds 0 10 27 0 0 8 8 23 29 26 8 45 5 10 9	5.0 9.0 - 8.0 8.0 5.8 7.3 6.5 8.0 15.0 5.0 3.3 3.0	0 5 26 0 0 8 8 7 11 16 8 24 5 6 5	0 0 0 0 0 0 0 0 1 1 0 0
Sept 10 Sept 17 Sept 25 Oct 1 Oct 8 Oct 22 Oct 29 Nov 5 Nov 12 Nov 23 Nov 30 Dec 10 Dec 17 Dec 24 Dec 31 Totals	@ @ @ @ @	NYG Den Ari LAR GB SF Was KC Atl Phi LAC Was NYG Oak Sea Phi wwboys Opp.	W L W W W L L W W W W W W W W W W W W W	P P P P P P P P P S S S	No 0 0 0 0 0 1 1 1 0 0 0 0 0 0 0 0 0 0 0	Yds 0 0 0 0 0 7 18 0 0 0 0 25 RECEIVING Yds	7.0 18.0	0 0 0 0 0 7 18 0 0 0 0 0 0 0 0 1 8 0 0 0 1 8 0 0 0 0	0 0 0 0 0 0 0 0 0 0 0 0 0 0 0 0 0 0 0	Sept 12 Sept 19 Sept 26 Oct 3 Oct 10 Oct 18 Oct 24 Oct 31 Nov 7 Nov 14 Nov 21 Nov 28 Dec 12 Dec 19 Dec 23 Jan 2 Jan 9 Totals Playoffs	0 0 0 0	Opp. Ari Sea Ind NYJ Jax Buf KC Ind LAR NO Hou NE Jax Pit SF Mia Hou	W/L W W W W W W W W W W W W W W W W W W	\$ \$ \$ \$ \$ \$ \$ \$ \$ \$ \$ \$ \$ \$ \$ \$ \$ \$ \$	No 0 2 3 0 0 0 1 1 4 4 4 4 4 1 3 3 1 3 3 1 3 1	Yds 0 10 27 0 0 8 8 8 23 29 26 8 45 5 10 9 2 210	5.0 9.0 8.0 8.0 5.8 7.3 6.5 8.0 15.0 5.0 3.3 3.0 2.0	0 5 26 0 0 8 8 7 11 16 8 24 5 6 5 2 2	0 0 0 0 0 0 0 0 1 1 0 0 0 0 0 0 0 0 0 0
Sept 10 Sept 17 Sept 25 Oct 1 Oct 8 Oct 22 Oct 29 Nov 5 Nov 12 Nov 23 Nov 30 Dec 10 Dec 17 Dec 24 Dec 31 Totals	0 0 0 0	NYG Den Ari LAR GB SF Was KC Atl Phi LAC Was NYG Oak Sea Phi Dwboys Opp. Car	W L W W W L L W W W W W W W W W W W W W	P P P P P IA P P P S P S S 15/2	No 0 0 0 0 0 1 1 1 0 0 0 0 0 0 0 0 0 0 0	Yds 0 0 0 0 0 7 18 0 0 0 0 0 25 RECEIVING Yds 18	7.0 18.0 - - - 12.5 Avg	0 0 0 0 0 7 18 0 0 0 0 0 0 0 0 7	0 0 0 0 0 0 0 0 0 0 0 0 0 0 0 0 0 0 0	Sept 12 Sept 19 Sept 26 Oct 3 Oct 10 Oct 18 Oct 24 Oct 31 Nov 7 Nov 14 Nov 21 Nov 28 Dec 12 Dec 19 Dec 23 Jan 2 Jan 9 Totals Playoffs Jan 22	0 0 0 0	Opp. Ari Sea Ind NYJ Jax Buf KC Ind LAR NO Hou NE Jax Pit SF Mia	W/L W W W W W W U L W W W T L L W W W L L L W W L L L W L L L L	S S S S S S S S S S S S S S S S S S S	No 0 2 3 0 0 0 1 1 1 4 4 4 4 4 1 3 3 1 3 1 3 1 0 0	Yds 0 10 27 0 0 8 8 8 23 29 26 8 45 5 10 9 2 210	5.0 9.0 8.0 8.0 5.8 7.3 6.5 8.0 15.0 5.0 3.3 3.0 2.0	0 5 26 0 0 8 8 7 11 16 8 24 5 6 5 2 26	0 0 0 0 0 0 0 1 1 0 0 0 0 0 0 0 0 0 0 0
Sept 10 Sept 17 Sept 25 Oct 1 Oct 8 Oct 22 Oct 29 Nov 5 Nov 12 Nov 19 Nov 23 Nov 30 Dec 10 Dec 17 Dec 24 Dec 31 Totals 2018 Date Sept 9 Sept 16	@ @ @ @ @ @ @ @ @ @ @ @ @ @ @ @ @ @ @	NYG Den Ari LAR GB SF Was KC Atl Phi LAC Was NYG Oak Sea Phi Dwboys Opp. Car NYG	W L W W W L L W W W W W L L W W W L L W W W L L W W M L L W W M L W M M L W M M M M	P P P P P IA P P P S P S S 15/2	No 0 0 0 0 0 1 1 1 0 0 0 0 0 0 0 0 0 0 0	Yds 0 0 0 0 0 7 18 0 0 0 0 0 25 RECEIVING Yds 18 0	7.0 18.0 - - 12.5 Avg	0 0 0 0 0 0 7 18 0 0 0 0 0 0 0 0 0 0 0 0 0 0 0 0 0 0	0 0 0 0 0 0 0 0 0 0 0 0 0 0 0 0 0 0 0	Sept 12 Sept 19 Sept 26 Oct 3 Oct 10 Oct 18 Oct 24 Oct 31 Nov 7 Nov 14 Nov 21 Nov 28 Dec 12 Dec 19 Dec 23 Jan 2 Jan 9 Totals Playoffs	0 0 0 0	Opp. Ari Sea Ind NYJ Jax Buf KC Ind LAR NO Hou NE Jax Pit SF Mia Hou	W/L W W W W W W W W W W W W W W W W W W	\$ \$ \$ \$ \$ \$ \$ \$ \$ \$ \$ \$ \$ \$ \$ \$ \$ \$ \$	No 0 2 3 0 0 0 1 1 4 4 4 4 4 1 3 3 1 3 3 1 3 1	Yds 0 10 27 0 0 8 8 8 23 29 26 8 45 5 10 9 2 210	5.0 9.0 8.0 8.0 5.8 7.3 6.5 8.0 15.0 5.0 3.3 3.0 2.0	0 5 26 0 0 8 8 7 11 16 8 24 5 6 5 2 2	0 0 0 0 0 0 0 0 1 1 0 0 0 0 0 0 0 0 0 0
Sept 10 Sept 17 Sept 25 Oct 1 Oct 8 Oct 22 Oct 29 Nov 5 Nov 12 Nov 19 Nov 23 Nov 30 Dec 10 Dec 17 Dec 24 Dec 31 Totals 2018 Date Sept 9 Sept 16 Sept 23	@ @ @ @ @	NYG Den Ari LAR GB SF Was KC Atl Phi LAC Was NYG Oak Sea Phi Dwboys Opp. Car NYG Sea	W L W W W L L W W W W L L W W W L L W W W L L W W L L W W L L W L W	P P P P P IA P P P S P S S 15/2	No 0 0 0 0 0 1 1 1 0 0 0 0 0 0 0 0 0 0 0	Yds 0 0 0 0 0 7 18 0 0 0 0 0 25 RECEIVING Yds 18 0 47	7.0 18.0 - - - 12.5 Avg 6.0	0 0 0 0 0 7 18 0 0 0 0 0 0 0 0 0 18	0 0 0 0 0 0 0 0 0 0 0 0 0 0 0 0 0 0 0	Sept 12 Sept 19 Sept 26 Oct 3 Oct 10 Oct 18 Oct 24 Oct 31 Nov 7 Nov 14 Nov 21 Nov 28 Dec 12 Dec 19 Dec 23 Jan 2 Jan 9 Totals Playoffs Jan 22	0 0 0 0	Opp. Ari Sea Ind NYJ Jax Buf KC Ind LAR NO Hou NE Jax Pit SF Mia Hou	W/L W W W W W W U L W W W T L L W W W L L L W W L L L W L L L L	S S S S S S S S S S S S S S S S S S S	No 0 2 3 0 0 0 1 1 1 4 4 4 4 4 1 3 3 1 3 1 3 1 0 0	Yds 0 10 27 0 0 8 8 8 23 29 26 8 45 5 10 9 2 210	5.0 9.0 8.0 8.0 5.8 7.3 6.5 8.0 15.0 5.0 3.3 3.0 2.0	0 5 26 0 0 8 8 7 11 16 8 24 5 6 5 2 26	0 0 0 0 0 0 0 1 1 0 0 0 0 0 0 0 0 0 0 0
Sept 10 Sept 17 Sept 25 Oct 1 Oct 8 Oct 22 Oct 29 Nov 5 Nov 12 Nov 19 Nov 23 Nov 30 Dec 10 Dec 17 Dec 24 Dec 31 Totals 2018 Dal Date Sept 9 Sept 16 Sept 23 Sept 30	@ @ @ @ @ @ @ @ @ @ @ @ @ @ @ @ @ @ @	NYG Den Ari LAR GB SF Was KC Atl Phi LAC Was NYG Oak Sea Phi Dowboys Opp. Car NYG Sea Det	W L W W W L L W W W W L L W W W L L W W W L L W W W L L W W W L L W W W L L W W W L L W W L W W L W W L W W L W W L W W L W W L W W W L W W W L W	P P P P P IA P P P S P S S 15/2	No 0 0 0 0 0 1 1 1 0 0 0 0 0 0 0 0 0 0 0	Yds 0 0 0 0 0 7 18 0 0 0 0 0 25 RECEIVING Yds 18 0 47 39	7.0 18.0 - - - 12.5 Avg 6.0 - 9.4 13.0	0 0 0 0 0 7 18 0 0 0 0 0 0 0 0 0 18 11 	0 0 0 0 0 0 0 0 0 0 0 0 0 0 0 0 0 0 0	Sept 12 Sept 19 Sept 26 Oct 3 Oct 10 Oct 18 Oct 24 Oct 31 Nov 7 Nov 14 Nov 21 Nov 28 Dec 12 Dec 19 Dec 23 Jan 2 Jan 9 Totals Playoffs Jan 22	0 0 0 0	Opp. Ari Sea Ind NYJ Jax Buf KC Ind LAR NO Hou NE Jax Pit SF Mia Hou	W/L W W W W W W U L W W W T L L W W W T L L W W W L L L W W L L L W W L L L L	S S S S S S S S S S S S S S S S S S S	No 0 2 3 0 0 0 1 1 1 4 4 4 4 4 1 3 3 1 3 1 3 1 0 0	Yds 0 10 27 0 0 8 8 8 23 29 26 8 45 5 10 9 2 210	5.0 9.0 8.0 8.0 5.8 7.3 6.5 8.0 15.0 5.0 3.3 3.0 2.0	0 5 26 0 0 8 8 7 11 16 8 24 5 6 5 2 26	0 0 0 0 0 0 0 1 1 0 0 0 0 0 0 0 0 0 0 0
Sept 10 Sept 17 Sept 25 Oct 1 Oct 8 Oct 22 Oct 29 Nov 5 Nov 12 Nov 19 Nov 23 Nov 30 Dec 10 Dec 17 Dec 24 Dec 31 Totals 2018 Dall Date Sept 9 Sept 16 Sept 23 Sept 30 Oct 7	@ @ @ @ @ @ @ @ @ @ @ @ @ @ @ @ @ @ @	NYG Den Ari LAR GB SF Was KC Atl Phi LAC Was NYG Oak Sea Phi Dowboys Opp. Car NYG Sea Det Hou	W L W W W W L L W W W L L W W W L L W W L W W L L W W L L W W L L W L W	P P P P P IA P P P S P S S 15/2	No 0 0 0 0 1 1 1 0 0 0 0 0 0 0 0 0 0 0 0	Yds 0 0 0 0 0 7 18 0 0 0 0 0 0 0 0 0 0 25 RECEIVING Yds 18 0 47 39 55	7.0 18.0 - - - 12.5 Avg 6.0 - 9.4 13.0 18.3	0 0 0 0 0 7 18 0 0 0 0 0 0 0 0 0 0 18 11 	0 0 0 0 0 0 0 0 0 0 0 0 0 0 0 0 0 0 0	Sept 12 Sept 19 Sept 26 Oct 3 Oct 10 Oct 18 Oct 24 Oct 31 Nov 7 Nov 14 Nov 21 Nov 28 Dec 12 Dec 19 Dec 23 Jan 2 Jan 9 Totals Playoffs Jan 22	0 0 0 0	Opp. Ari Sea Ind NYJ Jax Buf KC Ind LAR NO Hou NE Jax Pit SF Mia Hou	W/L W W W W W W U L W W W T L L W W W T L L W W W L L L W W L L L W W L L L L	S S S S S S S S S S S S S S S S S S S	No 0 2 3 0 0 0 1 1 1 4 4 4 4 4 1 3 3 1 3 1 3 1 0 0	Yds 0 10 27 0 0 8 8 8 23 29 26 8 45 5 10 9 2 210	5.0 9.0 8.0 8.0 5.8 7.3 6.5 8.0 15.0 5.0 3.3 3.0 2.0	0 5 26 0 0 8 8 7 11 16 8 24 5 6 5 2 26	0 0 0 0 0 0 0 1 1 0 0 0 0 0 0 0 0 0 0 0
Sept 10 Sept 17 Sept 25 Oct 1 Oct 8 Oct 22 Oct 29 Nov 52 Nov 12 Nov 19 Nov 30 Dec 10 Dec 17 Dec 24 Dec 31 Totals Sept 9 Sept 16 Sept 23 Sept 30 Oct 7 Oct 14	@ @ @ @ @ @ @ @ @ @ @ @ @ @ @ @ @ @ @	NYG Den Ari LAR GB SF Was KC Atl Phi LAC Was NYG Oak Sea Phi	W L W W W W L L W W W L L W W W L L W W W L L W W W L L W W L W W L W L W L W L W L W L W W L W W L W W L W W L W W L W W L W W L W W L W W L W W L W W L W W L W	P P P P P IA P P P S P S S 15/2	No 0 0 0 0 0 1 1 1 0 0 0 0 0 0 0 0 0 0 0	Yds 0 0 0 0 0 7 18 0 0 0 0 0 25 RECEIVING Yds 18 0 47 39	7.0 18.0 - - - - - - - - - - - - - - - - - - -	0 0 0 0 0 7 18 0 0 0 0 0 0 0 0 0 18 11 	0 0 0 0 0 0 0 0 0 0 0 0 0 0 0 0 0 0 0	Sept 12 Sept 19 Sept 26 Oct 3 Oct 10 Oct 18 Oct 24 Oct 31 Nov 7 Nov 14 Nov 21 Nov 28 Dec 12 Dec 19 Dec 23 Jan 2 Jan 9 Totals Playoffs Jan 22	0 0 0 0	Opp. Ari Sea Ind NYJ Jax Buf KC Ind LAR NO Hou NE Jax Pit SF Mia Hou	W/L W W W W W W U L W W W T L L W W W T L L W W W L L L W W L L L W W L L L L	S S S S S S S S S S S S S S S S S S S	No 0 2 3 0 0 0 1 1 1 4 4 4 4 4 1 3 3 1 3 1 3 1 0 0	Yds 0 10 27 0 0 8 8 8 23 29 26 8 45 5 10 9 2 210	5.0 9.0 8.0 8.0 5.8 7.3 6.5 8.0 15.0 5.0 3.3 3.0 2.0	0 5 26 0 0 8 8 7 11 16 8 24 5 6 5 2 26	0 0 0 0 0 0 0 1 1 0 0 0 0 0 0 0 0 0 0 0
Sept 10 Sept 17 Sept 25 Oct 1 Oct 8 Oct 22 Oct 29 Nov 5 Nov 12 Nov 19 Nov 23 Nov 30 Dec 10 Dec 17 Dec 24 Dec 31 Totals 2018 Dall Date Sept 9 Sept 16 Sept 23 Sept 30 Oct 7	@ @ @ @ @ @ @ @ @	NYG Den Ari LAR GB SF Was KC Atl Phi LAC Was NYG Oak Sea Phi Dowboys Opp. Car NYG Sea Det Hou	W L W W W W L L W W W L L W W W L L W W L W W L L W W L L W W L L W L W	P P P P P IA P P P S P S S 15/2	No 0 0 0 0 0 0 0 0 0 0 0 0 0 0 0 0 0 0 0	Yds 0 0 0 0 0 7 18 0 0 0 0 0 0 0 0 0 0 25 RECEIVING Yds 18 0 47 39 55 21	7.0 18.0 - - - 12.5 Avg 6.0 - 9.4 13.0 18.3	0 0 0 0 0 0 7 18 0 0 0 0 0 0 0 0 0 0 18 18 11 	0 0 0 0 0 0 0 0 0 0 0 0 0 0 0 0 0 0 0	Sept 12 Sept 19 Sept 26 Oct 3 Oct 10 Oct 18 Oct 24 Oct 31 Nov 7 Nov 14 Nov 21 Nov 28 Dec 12 Dec 19 Dec 23 Jan 2 Jan 9 Totals Playoffs Jan 22	0 0 0 0	Opp. Ari Sea Ind NYJ Jax Buf KC Ind LAR NO Hou NE Jax Pit SF Mia Hou	W/L W W W W W W U L W W W T L L W W W T L L W W W L L L W W L L L W W L L L L	S S S S S S S S S S S S S S S S S S S	No 0 2 3 0 0 0 1 1 1 4 4 4 4 4 1 3 3 1 3 1 3 1 0 0	Yds 0 10 27 0 0 8 8 8 23 29 26 8 45 5 10 9 2 210	5.0 9.0 8.0 8.0 5.8 7.3 6.5 8.0 15.0 5.0 3.3 3.0 2.0	0 5 26 0 0 8 8 7 11 16 8 24 5 6 5 2 26	0 0 0 0 0 0 0 1 1 0 0 0 0 0 0 0 0 0 0 0
Sept 10 Sept 17 Sept 25 Oct 1 Oct 8 Oct 22 Oct 29 Nov 51 Nov 12 Nov 19 Nov 23 Nov 30 Dec 10 Dec 17 Dec 24 Dec 31 Totals Sept 9 Sept 16 Sept 23 Sept 30 Oct 7 Oct 14 Oct 21	@ @ @ @ @ @ @ @ @	NYG Den Ari LAR GB SF Was KC Atl Phi LAC Was NYG Oak Sea Phi Dwboys Opp. Car NYG Sea Det Hou Jax Was	W L W W W L L W W W L L W W L W L W L W	P P P P P P P P P P P P P P P P P P P	No 0 0 0 0 0 0 0 0 0 0 0 0 0 0 0 0 0 0 0	Yds 0 0 0 0 0 7 18 0 0 0 0 0 0 0 0 0 0 25 RECEIVING Yds 18 0 47 39 55 21	7.0 18.0 - - - - - - - - - - - - - - - - - - -	0 0 0 0 0 0 7 18 0 0 0 0 0 0 0 0 0 0 18 18 11 	0 0 0 0 0 0 0 0 0 0 0 0 0 0 0 0 0 0 0	Sept 12 Sept 19 Sept 26 Oct 3 Oct 10 Oct 18 Oct 24 Oct 31 Nov 7 Nov 14 Nov 21 Nov 28 Dec 12 Dec 19 Dec 23 Jan 2 Jan 9 Totals Playoffs Jan 22	0 0 0 0	Opp. Ari Sea Ind NYJ Jax Buf KC Ind LAR NO Hou NE Jax Pit SF Mia Hou	W/L W W W W W W U L W W W T L L W W W T L L W W W L L L W W L L L W W L L L L	S S S S S S S S S S S S S S S S S S S	No 0 2 3 0 0 0 1 1 1 4 4 4 4 4 1 3 3 1 3 1 3 1 0 0	Yds 0 10 27 0 0 8 8 8 23 29 26 8 45 5 10 9 2 210	5.0 9.0 8.0 8.0 5.8 7.3 6.5 8.0 15.0 5.0 3.3 3.0 2.0	0 5 26 0 0 8 8 7 11 16 8 24 5 6 5 2 26	0 0 0 0 0 0 0 1 1 0 0 0 0 0 0 0 0 0 0 0
Sept 10 Sept 17 Sept 25 Oct 1 Oct 8 Oct 22 Oct 29 Nov 5 Nov 12 Nov 19 Nov 23 Nov 30 Dec 10 Dec 17 Dec 24 Dec 31 Totals 2018 Dal Date Sept 9 Sept 16 Sept 23 Sept 30 Oct 7 Oct 14 Oct 21 Nov 5	@ @ @ @ @ @ @ @ @ @ @ @	NYG Den Ari LAR GB SF Was KC Atl Phi LAC Was NYG Oak Sea Phi Dwboys Opp. Car NYG Sea Det Hou Jax Was Ten	W L W W W L L W W W L L W W W L W L W W L W L W L W L L W L L W L L W L L W L L W L L W L L W L L W L L W L L W L L W L L W L L W L L W L L W L L W L L W L L W L L W M L L L W M L L L W M L L M M M M	P P P P P P P P S P S 15/2	No 0 0 0 0 0 1 1 1 0 0 0 0 0 0 0 0 0 0 0	Yds 0 0 0 0 0 7 18 0 0 0 0 0 0 0 0 0 0 0 25 RECEIVING Yds 18 0 47 39 55 21 25	7.0 18.0 - - - 12.5 Avg 6.0 - 9.4 13.0 18.3 10.5 8.3	0 0 0 0 0 0 7 18 0 0 0 0 0 0 0 0 0 0 0 0 18 11 	0 0 0 0 0 0 0 0 0 0 0 0 0 0 0 0 0 0 0	Sept 12 Sept 19 Sept 26 Oct 3 Oct 10 Oct 18 Oct 24 Oct 31 Nov 7 Nov 14 Nov 21 Nov 28 Dec 12 Dec 19 Dec 23 Jan 2 Jan 9 Totals Playoffs Jan 22	0 0 0 0	Opp. Ari Sea Ind NYJ Jax Buf KC Ind LAR NO Hou NE Jax Pit SF Mia Hou	W/L W W W W W W U L W W W T L L W W W T L L W W W L L L W W L L L W W L L L L	S S S S S S S S S S S S S S S S S S S	No 0 2 3 0 0 0 1 1 1 4 4 4 4 4 1 3 3 1 3 1 3 1 0 0	Yds 0 10 27 0 0 8 8 8 23 29 26 8 45 5 10 9 2 210	5.0 9.0 8.0 8.0 5.8 7.3 6.5 8.0 15.0 5.0 3.3 3.0 2.0	0 5 26 0 0 8 8 7 11 16 8 24 5 6 5 2 26	0 0 0 0 0 0 0 1 1 0 0 0 0 0 0 0 0 0 0 0
Sept 10 Sept 17 Sept 25 Oct 1 Oct 8 Oct 22 Oct 29 Nov 5 Nov 12 Nov 19 Nov 23 Nov 30 Dec 10 Dec 17 Dec 24 Dec 31 Totals 2018 Date Sept 9 Sept 16 Sept 23 Sept 30 Oct 7 Oct 14 Oct 21 Nov 18	@ @ @ @ @ @ @ @ @ @	NYG Den Ari LAR GB SF Was KC Atl Phi LAC Was NYG Oak Sea Phi Dwboys Opp. Car NYG Sea Det Hou Jax Was Ten Phi	W L W W W L L W W W L L W W L W L W L W	P P P P P P P P P P P P P P P P P P P	No 0 0 0 0 1 1 1 0 0 0 0 0 0 0 0 0 0 0 0	Yds 0 0 0 0 0 7 18 0 0 0 0 0 0 0 0 0 0 25 RECEIVING Yds 18 0 47 39 55 21 25 13 24 ed reserve on E	7.0 18.0 - - - 12.5 Avg 6.0 - 9.4 13.0 18.3 10.5 8.3 4.3 6.0 lec. 22, 201	0 0 0 0 0 0 7 18 0 0 0 0 0 0 0 0 0 0 0 18 11 	0 0 0 0 0 0 0 0 0 0 0 0 0 0 0 0 0 0 0	Sept 12 Sept 19 Sept 26 Oct 3 Oct 10 Oct 18 Oct 24 Oct 31 Nov 7 Nov 14 Nov 21 Nov 28 Dec 12 Dec 19 Dec 23 Jan 2 Jan 9 Totals Playoffs Jan 22	0 0 0 0	Opp. Ari Sea Ind NYJ Jax Buf KC Ind LAR NO Hou NE Jax Pit SF Mia Hou	W/L W W W W W W U L W W W T L L W W W T L L W W W L L L W W L L L W W L L L L	S S S S S S S S S S S S S S S S S S S	No 0 2 3 0 0 0 1 1 1 4 4 4 4 4 1 3 3 1 3 1 3 1 0 0	Yds 0 10 27 0 0 8 8 8 23 29 26 8 45 5 10 9 2 210	5.0 9.0 8.0 8.0 5.8 7.3 6.5 8.0 15.0 5.0 3.3 3.0 2.0	0 5 26 0 0 8 8 7 11 16 8 24 5 6 5 2 26	0 0 0 0 0 0 0 1 1 0 0 0 0 0 0 0 0 0 0 0
Sept 10 Sept 17 Sept 25 Oct 1 Oct 8 Oct 22 Oct 29 Nov 52 Nov 12 Nov 19 Nov 23 Nov 30 Dec 10 Dec 17 Dec 24 Dec 31 Totals 2018 Dall Date Sept 9 Sept 16 Sept 23 Sept 30 Oct 7 Oct 14 Oct 21 Nov 5 Nov 11	@ @ @ @ @ @ @ @ @ @	NYG Den Ari LAR GB SF Was KC Atl Phi LAC Was NYG Oak Sea Phi Dwboys Opp. Car NYG Sea Det Hou Jax Was Ten Phi	W L W W W L L W W W L L W W L L W W L L W W L L W W L L W L W L L W W L L W W L L W W L L W W L L W W L L W W L L W W L L W W L L W W L L W W L L W W L L W W M L L W W M L L W W M L L W W M L L W W M L L W W M L L W W M L L W W M L L W W M L L W W M L L W W M L L W W M L L W W M L L W W M M M M	P P P P P P P P S P S 15/2	No 0 0 0 0 0 1 1 1 0 0 0 0 0 0 0 0 0 0 0	Yds 0 0 0 0 0 7 18 0 0 0 0 0 0 0 0 0 0 0 25 RECEIVING Yds 18 0 47 39 55 21 25	7.0 18.0 - - - 12.5 Avg 6.0 - 9.4 13.0 18.3 10.5 8.3	0 0 0 0 0 0 7 18 0 0 0 0 0 0 0 0 0 0 0 0 18 11 	0 0 0 0 0 0 0 0 0 0 0 0 0 0 0 0 0 0 0	Sept 12 Sept 19 Sept 26 Oct 3 Oct 10 Oct 18 Oct 24 Oct 31 Nov 7 Nov 14 Nov 21 Nov 28 Dec 12 Dec 19 Dec 23 Jan 2 Jan 9 Totals Playoffs Jan 22	0 0 0 0	Opp. Ari Sea Ind NYJ Jax Buf KC Ind LAR NO Hou NE Jax Pit SF Mia Hou	W/L W W W W W W U L W W W T L L W W W T L L W W W L L L W W L L L W W L L L L	S S S S S S S S S S S S S S S S S S S	No 0 2 3 0 0 0 1 1 1 4 4 4 4 4 1 3 3 1 3 1 3 1 0 0	Yds 0 10 27 0 0 8 8 8 23 29 26 8 45 5 10 9 2 210	5.0 9.0 - 8.0 8.0 5.8 7.3 6.5 8.0 15.0 5.0 3.3 3.0 2.0	0 5 26 0 0 8 8 7 11 16 8 24 5 6 5 2 26	0 0 0 0 0 0 0 1 1 0 0 0 0 0 0 0 0 0 0 0

				GEC)FF S\	WAIM'	S NFL	. STAT	ISTICS					
REGU	LAR SEASON				RECI	EIVING				RUSH	IING			
Year	Team	GP	GS	No	Yds	Avg	Lg	TD	Att	Yds	Avg	Lg	TD	
2015	Dallas	4	1	1	0	0.0	Ō	0	0	0	-	Ō	0	
2016	Dallas	9	6	6	69	11.5	28	0	0	0	-	0	0	
2017	Dallas	15	2	2	25	12.5	18	0	0	0	-	0	0	
2018	Dallas	9	9	26	242	9.3	43	1	0	0	-	0	0	
2019	Jacksonville	6	2	13	65	5.0	9	0	0	0	-	0	0	
2020	Tennessee	10	8	9	83	9.2	16	1	0	0	-	0	0	
2021	Tennessee	16	16	31	210	6.8	26	3	0	0	-	0	0	
NFL T	otals	69	44	88	694	7.9	43	5	0	0	-	0	0	
PLAY	OFFS				RECI	EIVING				RUSH	IING			
Year	Team	GP	GS	No	Yds	Avg	Lg	TD	Att	Yds	Avg	Lg	TD	
2020	Tennessee	1	1	1	5	5.0	5	0	0	0	-	0	0	
2021	Tennessee	1	1	0	0	-	0	0	0	0	-	0	0	
NFL T	otals	2	2	1	5	5.0	5	0	0	0	-	0	0	

Single-Game Highs

Receptions - 5 at Seattle (9/23/18)
Receiving Yards - 55 at Houston (10/7/18)
Long Reception - 43 at Houston (10/7/18)

Touchdowns - 1 (Five times, last vs. Miami 1/2/22)

Additional Statistics

Special Teams Tackles - 1 (2020) Misc Tackles - 2 (2021)

Playoff Single-Game Highs

Receptions - 1 vs. Baltimore (1/10/21) Receiving Yards - 5 vs. Baltimore (1/10/21) Long Reception - 5 vs. Baltimore (1/10/21)



RYAN TANNEHILL

QUARTERBACK • 6'4" • 217 LBS • COLLEGE: TEXAS A&M

ACQUIRED: TRADE (MIA) - 2019

NFL EXPERIENCE (NFL/TITANS): 11/4 • HOMETOWN: BIG SPRING, TEXAS

GAMES PLAYED/GAMES STARTED: 133/131 (PLAYOFFS: 5/5)



Pro Bowl: 2019



Captain: 2020, 2021

PRO: The Titans traded for Ryan Tannehill in the 2019 offseason, bringing an experienced, veteran leader to the team. He took control as the team's starting quarterback by midseason and subsequently led the Titans to the playoffs and an AFC championship game appearance. In the process, he set single-season franchise records and led the NFL with a 117.5 passer rating and a passing average of 9.6 yards per attempt. His play led to his first career Pro Bowl appearance. He was rewarded with a multi-year contract extension in March 2020. Tannehill excelled again in his second season with the club, registering a career-best 33 touchdown passes while leading the Titans to a second consecutive postseason appearance. In 2021, he passed for 3,734 yards while leading the club to the best record in the AFC and a third straight playoff berth. Tannehill spent his first seven seasons as a member of the Miami Dolphins after being selected in the first round of the 2012 NFL Draft. He started 88 games over six seasons in South Florida and accumulated 20,434 passing yards and 123 touchdown passes. The Texas A&M product has also shown mobility as a signal caller, having rushed for 1,931 career yards and 24 touchdowns through 2021.

CAREER HIGHLIGHTS:

- In 2021, Tannehill notched 3,734 passing yards, 21 passing touchdowns and seven rushing scores while leading the Titans to their second consecutive AFC South division title.
- In 2020, Tannehill finished fifth in the NFL with a 106.5 passer rating and tied for seventh in the NFL with a career-high 33 touchdown tosses. He passed for 3,819 yards and rushed for 266 yards with a career-high seven rushing touchdowns. In the process, he set a franchise record with 40 combined touchdowns in a season.
- In his first season in Tennessee, Tannehill led the Titans to a 9-4 combined record as a starter in the regular season and playoffs and won the NFL Comeback Player of the Year Award. He earned his first Pro Bowl invitation after leading the NFL in passer rating (117.5) and passing average (9.6 yards per attempt) and ranking third in completion percentage (70.3). He set club records in all three categories.
- He was named AFC Offensive Player of the Month for December 2019 after completing 90 of 132 passes for 1,322 yards with 12 touchdowns and two interceptions. His passer rating for the calendar month was 124.6, which led the AFC.
- Tannehill made his first career playoff appearance at the conclusion of the 2019 campaign and helped lead the Titans to a wild card win at New England and a divisional round victory at Baltimore.
- During his seven seasons (2012-18) in Miami, Tannehill passed for at least 3,000 yards four times and more than 4,000 yards twice. He totaled 16 career 300-yard passing games, which is the second-most in Dolphins history.
- Tannehill engineered 17 career fourth-quarter comebacks during the first eight seasons of his career.
- In 2015, Tannehill posted 4,208 passing yards with 24 touchdowns and set a then-NFL record with 25 consecutive completions. His 4,208 passing yards was the fifth-highest single-season total in Dolphins history and most by a Dolphins quarterback other than Dan Marino.
- In 2014, Tannehill passed for 4,045 yards with 27 touchdowns for a 92.8 passer rating. He registered a career-best 311 rushing yards with a touchdown. His 392 completions were the most in Dolphins history.

TITANS TIDBITS:

 Ryan founded the Tannehill's A.C.E.S. (Achieving Community Educations Success) program with wife, Lauren, which consisted of 17 sophomores from American Senior High School and is focused on awarding scholarships to the participating students who strive for good grades and took on an active role in their community by hosting monthly events to reward the students and help them give back to the community.

- Ryan enjoys deep-sea fishing off the coast of South Florida in his free time.
- Ryan's father, Tim, played wide receiver at Texas Tech from 1985-87.

CAREER TRANSACTIONS:

- The Big Spring, Texas, native was originally selected by the Miami Dolphins in the first round (eighth overall) of the 2012 NFL Draft.
- Traded by the Dolphins to the Titans along with a 2019 sixth-round pick for a 2019 seventh-round draft pick and a 2020 fourth-round draft choice on March 15, 2019.

SEASON RECAPS:

2021 (17/17, 1/1 - Tennessee): Started all 17 games at quarterback and became the only quarterback other than Warren Moon (1989-1991) to record multiple seasons with at least 3,500 passing yards with the franchise. Finished the season with 3,734 yards, 21 touchdowns and 14 interceptions, completing 357 of his 531 passes (89.6 passer rating). His passing yardage total ranked fourth in franchise history. Posted 55 carries for 270 yards with a career-high-tying seven rushing touchdowns. Started the postseason contest and completed 15 of 24 passes for 220 yards with one touchdown and three interceptions. Rushed three times for 12 yards. Has engineered 26 career game-winning drives (including the playoffs), defined as when the team trailed or was tied in the fourth quarter or overtime, including four in 2021 (at SEA, vs. BUF, at IND, vs. SF). Has registered 24 career games with at least 300 passing yards, including two in 2021 (at SEA, vs. HOU). Has posted 47 career games with a 100.0 or better passer rating, including six in 2021 (vs. JAX, vs. KC, vs. NO, vs. SF, vs. MIA, at HOU). Has registered 14 career games with at least one passing touchdown and at least one rushing touchdown, including four in 2021 (vs. ARI, vs. KC, at LAR, vs. NO). Eclipsed 30,000 career passing yards, becoming the 51st player in NFL history to reach the mark at Pittsburgh (12/19/21). Named AFC Offensive Player of the Week after completing 23 of 32 passes for 287 yards with a career-high-tying four touchdowns for a season-best 138.9 passer rating at Houston (1/9/22).

- At Seattle (9/19), completed 27 of 40 passes for 347 yards for a 94.5 passer rating. Rushed four times for 27 yards. Recorded his 23rd career game-winning drive. It was his 10th game-winning drive since joining the Titans in 2019, which led all NFL quarterbacks during the past three seasons. Kickstarted the Titans' second scoring drive with a 51-yard bomb to Jones to the Seattle 25-yard line in the second stanza.
- Against Indianapolis (9/26), connected on 18 of 27 passes for 197 yards with three touchdowns and two interceptions for a 94.2 passer rating. Tied a career-high with 56 rushing yards on five carries. Gave the Titans an early 7-0 lead with a six-yard touchdown strike to Chester Rogers on third-andgoal. Found Nick Westbrook-Ikhine for an 18-yard touchdown pass and a 14-7 lead in the second quarter. Increased the Titans' advantage to 22-13 with a 10-yard touchdown toss to Jeremy McNichols on third-and-goal early in the fourth quarter.
- At Jacksonville (10/10), connected on 14 of 22 passes for 197 yards with a touchdown pass for a 107.6 passer rating. Rushed three times for 21 yards. Increased the Titans' advantage to 21-13 with a 14-yard touchdown toss to MvCole Pruitt in the second guarter.
- Against Kansas City (10/24), completed 21 of 27 passes for 270 yards with a touchdown and an interception for a 105.2 passer rating. Rushed twice for six yards with a score. Registered his second game of 2021 and his 12th career game in which he had at least one passing touchdown and at least one rushing touchdown. Set up the Titans' second touchdown with

a 46-yard bomb to A.J. Brown down the left sideline. Increased the Titans' lead to 14-0 with 24-yard touchdown strike to Brown on third-and-seven late in the first stanza. Gave the Titans a 24-0 advantage with a two-yard touchdown run in the second quarter.

- At Indianapolis (10/31), completed 23 of 33 passes for 265 yards with three touchdowns and two interceptions for a 98.7 passer rating. Registered his second game of 2021 with three (or more) touchdown passes and the 24th such performance of his career. Rushed twice for 26 yards. Cut the Colts' lead to 14-7 with a six-yard touchdown toss to Geoff Swaim on third-and-three in the second stanza. Evened the score at 14-14 with a 57-yard touchdown pass to A.J. Brown in the second quarter. Gave the Titans a 21-17 lead with a five-yard touchdown connection with Nick Westbrook-Ikhine on third-and-four in the third stanza.
- Against New Orleans (11/14), connected on 19 of 27 passes for 213 yards with a touchdown for a 105.9 passer rating. Posted a rushing touchdown. Posted a one-yard touchdown run on a quarterback sneak to give the Titans a 13-6 lead late in the first half. Found MyCole Pruitt for a two-yard touchdown toss and a 20-6 lead early in the third stanza.
- Against San Francisco (12/23), completed 22 of 29 passes for 209 yards with a touchdown for a 106.8 passer rating. Rushed three times for 22 yards. Credited with the 26th game-winning drive of his career, including a league-high 13 game-winning drives since joining the Titans in 2019. On third down, was 11 of 13 passing (84.6 percent) for 149 yards with a passer rating of 114.4. Converted a career-high nine third downs on passing attempts. Gave the Titans a 17-10 lead with an 18-yard touchdown strike to Brown early in the fourth quarter. Set up the game-winning field goal with a 23-yard scamper to the 49ers' 31-yard line late in the final quarter.
- Against Miami (1/2), completed 13 of 18 passes for 120 yards with two touchdowns for a 127.1 passer rating against his former team. He now has more regular season wins—29—than any other starting signal caller in franchise history over the player's first three years with the club. Gave the Titans a 7-0 lead with a one-yard touchdown toss to Geoff Swaim late in the first quarter. Found Anthony Firkser for a 15-yard touchdown and a 24-3 lead midway through the fourth quarter.
- At Houston (1/9), named AFC Offensive Player of the Week after completing 23 of 32 passes for 287 yards with a career-high-tying four touchdowns for a season-best 138.9 passer rating. Gave the Titans a 7-0 lead with a five-yard touchdown toss to Firkser on third-and-five in the second stanza. Increased the Titans lead to 14-0 with a 14-yard touchdown pass to A.J. Brown late in the second stanza. Found Nick Westbrookhine for a four-yard touchdown toss with 11 seconds remaining in the first half. Somehow eluded a sack and scrambled out of the pocket to find Westbrook-Ikhine for a 36-yard completion on third-and-five in the fourth quarter. Connected with Julio Jones for a three-yard touchdown and a 28-18 lead midway through the fourth stanza.
- Against Cincinnati (1/22), completed 15 of 24 passes for 220 yards with a touchdown and three interceptions. Set up a Titans' field goal with a 40-yard bomb to Brown down to the Bengals' 22-yard line in the third quarter. Evened the score at 16-16 with a 33-yard touchdown pass to Brown down the right sideline late in the third quarter. With his seventh career postseason touchdown pass with the Titans, he passed Steve McNair (six) for sole possession of second place on the franchise's postseason list.

2020 (16/16, 1/1 - Tennessee): Started all 16 games at quarterback and finished fifth in the NFL with a 106.5 passer rating and tied for seventh in the NFL with a career-high 33 touchdown passes. Completed 315 of 481 passes for 3,819 yards. Rushed 43 times for 266 yards and set a career-high with seven rushing touchdowns. Set a franchise record with 40 combined touchdowns (33 passing and seven rushing) in a season. With 3,819 passing yards in 2020, he moved into third place on the franchise single-season passing list. Started the postseason contest and completed 18 of 26 passes for 165 yards with a touchdown. Registered five games with three or more touchdown passes in 2020 (vs. JAX, vs. BUF, vs. HOU, vs. CLE, vs. DET). Became the third player in franchise history to pass for 30 touchdowns in a season. Set a franchise record with his fifth consecutive game with a passer rating of at least 100.0 (11/22-12/20), breaking the record he established in 2019.

• Against Jacksonville (9/20), made his 100th career regular season start at quarterback and completed 18 of 24 passes for 239 yards with a careerhigh tying four touchdown passes for a 145.7 passer rating. Marked his second-highest career passer rating in a game with a minimum of 20 attempts. Gave the Titans an early 7-0 lead with a 13-yard touchdown pass to Smith early in the first stanza. Increased the lead to 14-0 with a nine-yard touchdown pass to Corey Davis in the first stanza. Found Smith

for a four-yard touchdown connection on third-and-four late in the second quarter. Reached 150 career touchdown passes on his third touchdown pass of the day. Stood in the pocket and took a hit to deliver an 18-yard touchdown pass to Adam Humphries on third-and-nine late in the third quarter.

- Against Buffalo (10/13), started at quarterback and completed 21 of 28 passes for 195 yards with three touchdowns for a 129.3 passer rating. Rushed four times for 42 yards with a score on the ground. Recorded the second game of his career with at least three passing touchdowns and at least one rushing touchdown. Got the Titans on the board early in the first quarter with a 16-yard touchdown strike to A.J. Brown. Gave the Titans a 21-10 halftime lead with a 10-yard touchdown run with 16 seconds left in the second quarter. Extended the Titans' lead to 28-10 with a four-yard touchdown pass to Jonnu Smith late in the third quarter. Capped the scoring with a seven-yard touchdown toss to Smith to make the score 42-16 late in the final quarter.
- Against Houston (10/18), started at quarterback and completed 30 of 41 passes for 366 yards with four touchdowns and one interception for a passer rating of 122.6. His yardage total was the fifth-highest number of his career and his second-highest figure in a Titans uniform. Registered his 20th career game-winning drive and his seventh in a Titans uniform. It was his fourth game-winning drive of 2020. Completed his final 10 passes of the game in the fourth guarter and overtime. Gave the Titans a 7-0 lead with a seven-yard touchdown pass to Anthony Firkser in the opening stanza. Increased the Titans lead to 14-0 with a six-yard touchdown toss to A.J. Brown late in the opening quarter. Found Humphries down the left sideline for a 22-yard touchdown and a 21-7 lead. Increased the Titans' lead to 29-23 with a two-point conversion pass to Nick Westbrook-Ikhine in the back of the endzone in the fourth quarter. Sent the game to overtime with a seven-yard touchdown pass to Brown with four seconds left to play in regulation. Kickstarted the Titans' game-winnng drive with a 53-yard catch-and-run pass to Derrick Henry down the right sideline in overtime.
- Against Pittsburgh (10/25), started at quarterback and completed 18 of 30 passes for 220 yards with two touchdowns for a 104.9 passer rating. Got the Titans on the scoreboard with a four-yard touchdown pass to Corey Davis on third-and-goal in the second quarter. Found A.J. Brown for a 73-yard catch-and-run touchdown in the third quarter.
- Against Chicago (11/8), started at quarterback and completed 10 of 21 passes for 158 yards with two touchdowns for a 104.9 passer rating. Reached the 25,000-yard career passing mark during the first quarter. Found A.J. Brown down the left sideline for a 40-yard touchdown strike and a 10-0 advantage in the second stanza. Increased the Titans lead to 24-3 with a two-yard touchdown toss to Jonnu Smith in the fourth quarter.
- At Baltimore (11/22), connected on 22 of 31 passes for 259 yards with two touchdowns and an interception for a 104.1 passer rating. Gave the Titans an early 7-0 lead with a one-yard touchdown toss to Jonnu Smith in the first quarter. Found A.J. Brown for a 14-yard touchdown on third-and-10 with 2:26 remaining in the fourth quarter. Made the Titans' lead 24-21 with a two-point conversion run.
- At Indianapolis (11/29), completed 13 of 22 passes for 221 yards with a touchdown for a 108.3 passer rating. Rushed twice for three yards with a rushing score. Extended the Titans' opening touchdown drive with an eight-yard pass to Geoff Swaim on third-and-one in the first quarter. Gave the Titans a 14-7 advantage by finding A.J. Brown over the middle for a 69-yard catch-and-run touchdown late in the opening stanza. Set up the Titans' fifth and final touchdown of the first half with a 37-yard strike to Corey Davis down to the Colts' one-yard line late in the second quarter. Extended the Titans' lead to 35-14 with a one-yard touchdown run on a zone read with 20 seconds remaining in the first half.
- Against Cleveland (12/6), completed 29 of 45 passes for 389 yards with three touchdowns and an interception for a 104.8 passer rating. Got the Titans on the scoreboard with a 17-yard touchdown toss to Corey Davis in the second stanza. Found MyCole Pruitt for a 22-yard touchdown pass early in the third quarter. Connected with Cameron Batson for an eightyard touchdown pass with less than a minute remaining in the contest.
- At Jacksonville (12/13), completed 19 of 24 passes for 212 yards with two touchdowns for a 131.2 passer rating. On his first pass of the game, a 13-yard completion to tight end Geoff Swaim, he passed the 3,000-yard passing mark for the fifth time in his career and for the first time since 2015. Gave the Titans an early 7-0 lead with a 37-yard touchdown connection to A.J. Brown on a flea-flicker in the first quarter. Found Geoff Swaim for a five-yard touchdown toss and a 24-3 advantage early in the third quarter.
- Against Detroit (12/20), completed 21 of 27 passes for 273 yards with three touchdowns for a 145.8 passer rating. Rushed three times for 21 yards with two touchdowns on the ground. Registered the first game of

his career with five combined passing and rushing touchdowns. His 145.8 passer rating was the second best of his career in a qualifying game (min. 20 attempts) and his best in a Titans uniform. Joined Michael Vick (Nov. 15, 2010) and Jack Kemp (Dec. 4, 1960) as the only players in NFL history with at least three passing touchdowns, at least two rushing touchdowns and a 145.8 or higher passer rating in a single game. Answered the Lions' opening touchdown in the first stanza with a 75-yard touchdown pass to Corey Davis on the first play from scrimmage following the Detroit score. Gave the Titans a 21-7 advantage with a 17-yard touchdown scamper in which he dove for the left pylon in the second quarter. Increased the Titans' lead to 32-18 with a three-yard touchdown run early in the fourth quarter. Found Brown for a two-yard touchdown pass and a 39-18 lead in the fourth quarter. Gave the Titans a 46-25 lead with a three-yard pass to Darrynton Evans late in the final stanza.

- At Houston (1/3), connected on 18 of 27 passes for 216 yards with a touchdown for a 103.3 passer rating in the Titans' division-clinching victory. Rushed seven times for 38 yards with two touchdowns on the ground. Increased the Titans lead to 17-6 with a four-yard touchdown toss to A.J. Brown in the second quarter. Gave the Titans a 31-15 lead with a five-yard touchdown scramble in the third quarter. Helped the Titans regain the lead at 38-35 with a five-yard touchdown run on a zone read in the fourth quarter. Set up the Titans' game-winning field goal with a 52-yard deep bomb to A.J. Brown down to the Texans' 23-yard line with 10 seconds remaining in the game.
- Against Baltimore (1/10), completed 18 of 26 passes for 165 yards with a touchdown and an interception. Rushed twice for six yards. Gave the Titans an early 7-0 lead with a 10-yard touchdown pass to A.J. Brown in the opening quarter.

2019 (12/10, 3/3 - Tennessee): Named to his first career Pro Bowl. Named the NFL's Comeback Player of the Year. Played in 12 games with 10 starts at quarterback and led the NFL with a 117.5 passer rating and ranked third in the NFL with a 70.3 completion percentage. Established the fourth-highest single-season passer rating in NFL history. Completed 201 of 286 passes for 2,742 yards with 22 touchdowns and six interceptions. Became the third qualifying passer in NFL history to have a season with at least a 70.0 completion percentage and an average of at least 9.0 yards per attempt, joining Sammy Baugh and Joe Montana. Established new franchise singleseason records for completion percentage (70.7) and yards per attempt (9.6). Rushed 43 times for 185 yards with four rushing touchdowns. Did not play in four games. Started all three postseason contests and connected on 36 of 60 passes for 369 yards with fve touchdowns and an interception for a 98.5 passer rating. Rushed 13 times for 35 yards with a rushing score. Named the AFC Offensive Player of the Month for December, after completing 90 of 132 passes for 1,322 yards with 12 touchdowns and two interceptions. His passer rating for the calendar month was 124.6, which led the AFC.

- At Denver (10/13), entered the game in the third quarter and completed 13 of 16 passes for 144 yards with an interception. Rushed once for six yards.
- Against L.A. Chargers (10/20), started at quarterback and completed 23 of 29 passes for 312 yards with two touchdowns and an interception for a 120.1 passer rating. Rushed five times for seven yards. Set a new career-high by completing 79.3 percent of his passes. Evened the score at 10-10 with an eight-yard touchdown strike to Corey Davis late in the second quarter. Gave the Titans a 16-10 lead with a five-yard touchdown pass to Tajaé Sharpe in the back of the end zone on third-and-goal early in the fourth quarter.
- Against Tampa Bay (10/27), connected on 21 of 33 passes for 193 yards with three touchdowns for a 109.8 passer rating. Gave the Titans a 7-3 lead with a five-yard touchdown strike to Jonnu Smith in the first quarter. Increased the Titans lead to 14-3 with a six-yard touchdown pass to Tajaé Sharpe on third-and-goal late in the first stanza. Gave the Titans a 27-23 lead with an eight-yard touchdown strike to A.J. Brown on third-and-eight midway through the fourth quarter.
- At Carolina (11/3), completed 27 of 39 passes for 331 yards with a touchdown and two interceptions. Rushed four times for 38 yards with a score. Found Derrick Henry for a 23-yard touchdown reception on a screen in the fourth quarter. Cut the Panthers' lead to 30-20 with a 10-yard touchdown run with less than three minutes remaining in the game.
- Against Kansas City (11/10), completed 13 of 19 passes for 181 yards with two touchdowns for a 133.9 passer rating. Rushed three times for 37 yards. Added a two-point conversion rushing score. Found Anthony Firkser for a nine-yard touchdown pass in the second quarter. Gave the Titans the lead by finding Adam Humphries for a 23-yard touchdown strike with 23

seconds remaining in the fourth quarter. Increased the lead to 35-32 with an extra effort, two-point conversion run.

- Against Jacksonville (11/24), completed 14 of 18 passes for 259 yards with two touchdowns for a 155.8 passer rating. Rushed seven times for 40 yards with a career-best two rushing scores. Gave the Titans a 7-0 lead with a 21-yard touchdown run on a bootleg in the second stanza. Increased the Titans lead to 35-3 with a 65-yard touchdown strike to Brown in the third stanza. Collected his career-best second rushing touchdown with a three-yard score on third-and-one in the fourth quarter.
- At Indianapolis (12/1), completed 17 of 22 passes for 182 yards with two touchdowns for a 131.2 passer rating. Evened the score at 7-7 with a 13-yard touchdown pass to Adam Humphries on third-and-eight in the opening stanza. Sealed the victory with a 40-yard touchdown strike to Kalif Raymond on third-and-six late in the fourth quarter.
- At Oakland (12/8), named AFC Offensive Player of the Week after completing 21 of 27 passes for 391 yards with three touchdowns and an interception for a 140.4 passer rating. His passer rating of 140.4 was the second-best single-game mark of his career in a contest in which he attempted at least 20 passes. Gave the Titans a 14-7 advantage with a career-long 91-yard touchdown bomb to A.J. Brown early in the second quarter. Gave the Titans a 21-14 lead with a 16-yard touchdown pass to Brown on third-and-13 in the second quarter. Found Jonnu Smith in the back of the end zone for a 17-yard touchdown and a 35-21 lead early in the fourth quarter.
- Against Houston (12/15), completed 22 of 36 passes for 279 yards with two touchdowns and an interception. Rushed three times for 10 yards with a score. Connected with A.J. Brown for a 60-yard reception down the right sideline in the opening quarter. Cut the Texans' lead to 14-7 with a one-yard touchdown run on fourth-and-goal in the third quarter. Evened the score at 14-14 with a five-yard touchdown strike to Brown early in the fourth quarter. Found Dion Lewis for an 11-yard touchdown toss late in the final stanza.
- Against New Orleans (12/22), completed 17 of 27 passes for 272 yards with three touchdowns for a 133.6 passer rating. Gave the Titans a 7-0 lead with a 41-yard touchdown strike to Jonnu Smith in the first quarter. Cut the Saints lead to 24-21 with a 36-yard touchdown pass to Tajaé Sharpe on third-and-one in the third quarter. Found Sharpe in the back of the end zone for a seven-yard touchdown on third-and-two midway through the fourth quarter.
- At Houston (12/29), started at quarterback in his 100th career game and completed 13 of 20 passes for 198 yards with two touchdowns for a 130.8 passer rating. Registered his seventh consecutive game with at least two touchdown passes, the best streak of his career. Evened the score at 7-7 with a 51-yard touchdown toss to A.J. Brown on third-and-five in the opening quarter. Gave the Titans a 14-7 lead with a one-yard touchdown pass to MyCole Pruitt early in the second quarter. Set up the Titans' fourth touchdown with a 47-yard bomb to Brown down to the Houston one-yard line early in the fourth quarter.
- At New England (1/4), started at quarterback in his postseason debut and completed eight of 15 passes for 72 yards with a touchdown and an interception. Gave the Titans a 7-3 lead with a 12-yard touchdown strike to Anthony Firkser on third-and-10 in the first quarter. Converted a key third-and-eight with an 11-yard toss to Firkser along the sideline allowing the offense to run more clock late in the fourth quarter.
- At Baltimore (1/11), connected on seven of 14 passes for 88 yards with two touchdowns for a 109.5 passer rating. Rushed six times for 13 yards with a score. Gave the Titans a 7-0 lead with a 12-yard touchdown connection to Jonnu Smith in the corner of the end zone on third-and-12 in the first quarter. Increased the Titans lead to 14-0 with a 45-yard touchdown bomb to Kalif Raymond early in the second quarter. Found the end zone for a one-yard touchdown run on an option play in the third stanza.
- At Kansas City (1/19), started at quarterback and completed 21 of 31 passes for 209 yards with two touchdowns for a 108.1 passer rating. Kickstarted the Titans' first scoring drive with a 37-yard connection to A.J. Brown on the second play from scrimmage. Increased the Titans lead to 17-7 with a one-yard touchdown toss to Dennis Kelly in the second stanza. Cut the Chiefs' lead to 35-24 with a 22-yard scoring connection to Anthony Firkser in the final quarter.

2018 (10/10 - Miami): Started 10 games and completed 158 of 243 passes for 1,832 yards with 17 touchdowns. Tallied 30 carries for 136 yards. Was inactive for five games. Served as a season-long team captain.

 Against Tennessee (9/9), connected on 20 of 28 passes for 230 yards with two touchdowns. Completed a 75-yard pass to Kenny Stills in the

completion of his career.

- · Against Oakland (9/23), completed 17 of 23 passes for 289 yards with three touchdowns for a 155.3 passer rating.
- Against New England (12/2), completed 14 of 19 passes for 265 yards with three touchdowns for a 155.2 passer rating. Eclipsed 20,000 career passing yards, becoming the third quarterback in Dolphins history to accomplish the feat. Led his 14th career fourth quarter comeback, connecting on a 69-yard pass that was double-lateraled to Kenyan Drake for a game-winning touchdown on the final play of the game known as "The Miami Miracle."

2017 (0/0 - Miami): Missed the entire season after being placed on injured reserve on Aug. 12.

2016 (13/13 - Miami): Started 13 games and completed 261 of 389 passes for 2,995 yards with 19 touchdowns. Produced 39 carries for 164 yards with a touchdown. Was inactive for three games. His 67.1 completion percentage was the second-highest single-season completion percentage in franchise history.

- · Against Buffalo (10/23), made good on 15 of 25 passes for 204 yards with a touchdown. Completed a 66-yard touchdown pass to Kenny Stills with 2:24 left to give Miami a two-score lead.
- At Los Angeles Rams (11/20), completed 24 of 34 passes for 172 yards with two touchdowns. Registered two carries for 19 yards. Hit DeVante Parker for a nine-yard touchdown pass to give Miami the lead with 36 seconds left. Marked the 13th come-from-behind win of his career. In Miami's final two drives, completed 12 of 13 passes for 115 yards and two scores. Became the franchise's all-time leading rusher as a quarterback, surpassing Hall of Fame quarterback Bob Griese (994).
- Against San Francisco (11/27), connected on 20 of 30 passes for 285 yards with three touchdowns for a 130.6 passer rating.
- At Pittsburgh (1/8), was inactive for the Wild Card matchup.

2015 (16/16 - Miami): Started all 16 games and completed 363 of 586 passes for 4,208 yards with 24 touchdowns. Set a then NFL record with 25 consecutive completions on Oct. 18 (at Tennessee) and Oct. 25 (vs. Houston). His 4,208 passing yards was the fifth-highest single-season total in team history and most by a Dolphins quarterback other than Dan Marino. His 24 touchdown passes marked the third straight season he passed for 20 or more touchdowns, joining Marino as the only Dolphins quarterback to accomplish the feat.

- At Jacksonville (9/20), connected on 30 of 44 passes for 359 yards with two touchdowns for a 108.0 passer rating.
- Against Buffalo (9/27), completed 26 of 49 passes for 297 yards and two touchdowns. Set a team record with 160 consecutive passes without an interception, breaking Dan Marino's mark.
- · Against Houston (10/25), named AFC Offensive Player of the Week and FedEx Air NFL Player of the Week by completing 18 of 19 passes for 282 yards with four touchdowns for a perfect 158.3 passer rating. His 94.7 completion percentage was a single-game team record. Became the first NFL quarterback since Randall Cunningham in 1998 to complete three 50-yard touchdown passes in the first half of a game.

2014 (16/16 - Miami): Started all 16 games and completed 392 of 590 passes for 4,045 yards with 27 touchdowns for a 92.8 passer rating. Registered 56 carries for 311 yards with a touchdown. His 392 completions were the most in team history and his 590 pass attempts were the fourthmost in team history. Completed 70 percent of passes in five consecutive games (Nov. 2 to Dec. 1), setting a team record. His 27 touchdown passes were the sixth-most in team history and the most by anyone other than

- Against San Diego (11/2), connected on 24 of 34 passes for 288 yards with three touchdowns for a season-high 125.6 passer rating.
- At N.Y. Jets (12/1), completed 25 of 35 passes for 235 yards. Engineered a game-winning drive that led to a 26-yard field goal with 1:57 left to give Miami the 16-13 victory.
- Against Minnesota (12/21), connected on 35 of 47 passes for 396 yards with four touchdowns for a 118.8 passer rating. His 396 passing yards marked the eighth 300-yard game of his career, moving him into second place in team history in the category.

2013 (16/16 - Miami): Started all 16 games and completed 355 of 588 passes for 3,913 yards with 24 touchdowns for an 81.7 passer rating. Tallied 40 carries for 238 yards with a touchdown.

- fourth quarter to give Miami a 24-10 lead. It was the second-longest | At Atlanta (9/22), completed 24 of 35 passes for 236 yards with two touchdowns. Led the team on a 13-play, 75-yard drive that culminated in a one-yard touchdown pass to Dion Sims with 38 seconds left to win the game. Completed nine of 12 passes for 69 yards with a touchdown on the game-winning drive.
 - At N.Y. Jets (12/1), connected on 28 of 43 passes for 331 yards with two touchdowns. Marked his second consecutive 300-yard passing game, the first back-to-back 300-yard games of his career.
 - Against New England (12/15), completed 25 of 37 passes for 312 yards with three touchdowns for a 120.6 passer rating. It was his second straight three plus touchdown performance as he became the first Dolphins quarterback since Dan Marino in 1994 to accomplish the feat. Led the team on a nine-play, 60-yard drive capped off by a 14-yard touchdown pass to Marcus Thigpen with 1:15 left to win the game.

2012 (16/16 - Miami): Started all 16 games as a rookie and completed 282 of 484 passes for 3,294 yards with 12 touchdowns for a 76.1 passer rating. Carried the ball 49 times for 211 yards and two touchdowns. Set franchise rookie records in completions (282), attempts (484) and passing yards (3,294). His 58.3 completion percentage was second-best among rookies in team history.

- At Houston (9/9), made his NFL debut and his first NFL start and completed 20 of 36 passes for 219 yards. Became the first rookie quarterback in team history to start a season opener.
- Against Oakland (9/16), collected his first win by completing 18 of 30 passes for 200 yards and a touchdown. Scored his first NFL rushing touchdown with a two-yard run in the first quarter. Threw his first NFL touchdown with a 14-yard pass to Anthony Fasano in the fourth quarter.
- At Arizona (9/30), connected on 26 of 41 passes for 431 yards with a touchdown. His 26 completions were the most in team history by a rookie and his 431 passing yards was the third-highest single-game total by a rookie in NFL history, the most by a rookie in Dolphins history and tied for the sixth-most in any game in team history.

COLLEGE:

- Was a four-year letterman (2008-11) and two-year starter as a quarterback and wide receiver at Texas A&M.
- Played in 50 games with 25 starts and completed 484 of 774 passes for 5,450 yards with 42 touchdowns. Hauled in 112 receptions for 1,596 yards with 10 touchdowns. Rushed 115 times for 369 yards with five touchdowns.
- Started 19 games at quarterback and six contests at wide receiver, while playing both quarterback and wide receiver in five games.
- · As a senior (2011), started all 13 games and completed 327 of 531 passes for 3,744 yards and 29 touchdowns. Notched 58 carries for 306 yards and four touchdowns.
- In his final collegiate campaign, was named honorable mention All-American, a finalist for the Johnny Unitas Golden Arm Award (nation's top quarterback), a semifinalist for the Davey O'Brien Award (nation's top quarterback) and a finalist for the William V. Campbell Trophy (nation's best scholar-athlete).
- As a junior (2010), played in all 13 games with six starts at quarterback and connected on 152 of 234 passes for 1,638 yards and 13 touchdowns. As a wide receiver registered 11 receptions for 143 yards with a touchdown. Rushed 51 times for 76 yards and a score. Saw action at wide receiver for the first seven games of the season. Took over starting quarterback duties for the final six games and posted a 5-1 record.
- As a sophomore (2009), played in all 13 games and was named honorable mention All-Big 12. Collected 46 receptions for 609 yards and four touchdowns. Completed four of eight passes for 60 yards. Notched four carries for minus five yards.
- As a redshirt freshman (2008), played in 11 games with six starts at wide receiver. Battled for the starting quarterback spot in camp but moved to receiver at the start of the season. Tallied 55 receptions for 844 yards with five touchdowns. Completed his only pass for eight yards. Notched two carries for minus eight yards. His 55 receptions, 844 receiving yards and five receiving touchdowns were school freshman records. Received honorable mention Freshman All-American honors and was voted school's offensive MVP by his teammates.
- · Redshirted in 2007.
- · Majored in biology at Texas A&M.

- Married to Lauren and the couple has two children.
- · Attended Big Spring (Texas) High School and played defensive back, punter, wide receiver and quarterback.

• As a senior (2006), passed for 1,258 yards and rushed for 617 yards. Hauled in three receptions for 62 yards. Posted a 39.2-yard punt return average. Received first-team All-CIF honors.

- As a junior (2005), notched 62 receptions for 1,500 yards and 17 touchdowns.
- Also lettered in basketball, baseball, golf and track and field.
- Follow Tannehill on Twitter at @ryantannehill1.
- Follow Tannehill on Instagram at @rtannehill17.
- Born Ryan Timothy Tannehill on July 27, 1988 in Lubbock, Texas.

RYAN TANNEHILL'S GAME-BY-GAME															-BY-	GA	ME					
2012 Miami Dolphins PASSING RUSHING COMBINED RUSH + PASS															DUOU BAGG							
Date	amı Do	•	W/L	P/S	Att	Cmp	Pct		ds/Att	TD	Int	۱a	Sk	Los	Rating	A 44	Yds		۱a	TD	Yards	
Sept 9	@	Opp Hou	L VV/L	S S	36	20	55.6	219	6.1	0	Int 3	Lg 34	2 2	20	39.0	Att 3	-4	Avg -1.3	Lg 0	0	215	Touchdowns
Sept 9	w	Oak	W	S	30	18	60.0	200	6.7	1	0	25	1	11	91.0	3	14	4.7	13	1	213	2r, 14
Sept 10		NYJ	I	S	36	16	44.4	196	5.4	0	1	41	0	0	50.2	3	3	1.0	5	0	199	21, 14
Sept 30	@	Ari	Ī	S	41	26	63.4	431	10.5	1	2	80t	4	37	86.5	1	0	0.0	0	0	431	80
Oct 7	@	Cin	W	S	26	17	65.4	223	8.6	0	0	30	2	12	92.3	4	-4	-1.0	-1	0	219	00
Oct 14	Ŭ	StL	W	S	29	21	72.4	185	6.4	2	0	29t	3	29	112.0	4	16	4.0	10	0	201	29, 1
Oct 28	@	NYJ	W	S	5	2	40.0	18	3.6	0	0	12	1	9	50.4	0	0	0.0	-	0	18	·
Nov 4	@	Ind	L	S	38	22	57.9	290	7.6	1	0	35	2	9	90.9	1	-1	-1.0	-1	0	289	31
Nov 11		Ten	L	S	39	23	59.0	217	5.6	0	3	17	1	8	42.4	1	-1	-1.0	-1	0	216	
Nov 15	@	Buf	L	S	28	14	50.0	141	5.0	1	2	19	3	17	46.9	1	7	7.0	7	0	148	2
Nov 25		Sea	W	S	26	18	69.2	253	9.7	1	1	39	1	7	97.1	4	33	8.3	19	0	286	29
Dec 2		NE	L	S	29	13	44.8	186	6.4	0	0	28	3	10	66.2	5	19	3.8	9	1	205	2r
Dec 9	@	SF	L	S	33	17	51.5	150	4.5	1	0	28	2	17	74.1	3	25	8.3	20	0	175	3
Dec 16		Jax	W	S	28	22	78.6	220	7.9	2	0	37	1	11	123.2	8	52	6.5	30	0	272	4, 2
Dec 23	6	Buf	W	S	25	13	52.0	130	5.2	2	0	30	2	11	93.8	6	44	7.3	31	0	174	17, 12
Dec 30	@	NE	7-9	S 16/16	35 484	20 282	57.1 58.3	235	6.7	0 12	1 13	22 80t	7 35	26 234	65.8 76.1	2 49	8 211	4.0	8 31	0 2	243	
Totals			7-9	10/10	484	282	58.3	3,294	6.8	12	13	801	33	234	76.1	49	211	4.3	31	2	3,505	
2013 Mia	ami Do	olphins					PASSING										R	USHING		COMBINED RUSH + PASS		
Date		Орр	W/L	P/S	Att	Cmp	Pct		ds/Att	TD	Int	Lg	Sk	Lst	Rating	Att	Yds	Avg	Lg	TD	Yards	Touchdowns
Sept 8	@	Cle	W	S	38	24	63.2	272	7.2	1	1	34t	4	17	82.3	5	3	0.6	3	0	275	34
Sept 15	@	Ind	W	S	34	23	67.6	319	9.4	1	0	67	5	22	107.4	4	1	0.3	2	0	320	18
Sept 22		Atl	W	S	35	24	68.6	236	6.7	2	1	21	5	41	94.5	2	7	3.5	8	0	243	18, 1
Sept 30	@	NO	L	S	35	22	62.9	249	7.1	1	3	50	4	33	57.9	4	48	12.0	26	0	297	3
Oct 6		Bal	L	S	40	21	52.5	307	7.7	1	0	49	6	35	86.1	2	6	3.0	6	0	313	9
Oct 20	_	Buf	L	S	37	19	51.4	194	5.2	3	2	46	2	21	71.2	3	5	1.7	3	0	199	7, 13, 4
Oct 27	@	NE	L	S	42	22	52.4	192	4.6	2	2	25	6	47	60.8	1 1	12	12.0	12	0	204	4, 5
Oct 31	@	Cin	W	S	28	20	71.4	208	7.4	0	0	40	3	20	92.6	1	1	1.0	1	1	209	1r
Nov 11 Nov 17	@	TB SD	W	S S	42 35	27 22	64.3 62.9	229 268	5.5 7.7	2 1	1	19t 39t	2 4	18 29	84.3	1	2 21	2.0	2 10	0	231 289	6, 19
Nov 17		Car	L	S	42	28	66.7	310	7.4	1	1	591 57	3	30	84.0 86.4	4	36	5.3 9.0	19	0	346	39 53
Dec 1	@	NYJ	W	S	43	28	65.1	331	7.7	2	1	31t	1	3	94.2	3	22	7.3	18	0	353	31, 28
Dec 8	@	Pit	W	S	33	20	60.6	200	6.1	3	1	40	2	14	95.5	3	56	18.7	48	0	256	6, 4, 12
Dec 15	Ŭ	NE	W	S	37	25	67.6	312	8.4	3	0	39t	4	23	120.6	1	-1	-1.0	-1	0	311	39, 2, 14
Dec 22	@	Buf	L	S	27	10	37.0	82	3.0	0	0	13	7	46	45.6	0	0	0.0	-	0	82	
Dec 29		NYJ	L	S	40	20	50.0	204	5.1	1	3	25	0	0	42.1	2	19	9.5	20	0	223	5
Totals			8-8	16/16	588	355	60.4	3,913	6.7	24	17	67	58	399	81.7	40	238	6.0	48	1	4,151	
0044 12	! -	.ll.!					_	A COILIC									_	HOURIC			COMPINE	DUCH - PAGG
2014 Mia Date	am D(Opp Opp	W/L	P/S	Att	Cmp	Pct	ASSING	ds/Att	TD	Int	Lg	Sk	Lst	Rating	Att	Yds	USHING Avg	l۸	TD	Yards	O RUSH + PASS Touchdowns
Sept 7		NE	W	S	32	18	56.3	178	5.6	2	1	24	3 K	9	79.9	3	-2	-0.7	Lg	0	176	4, 14
Sept 14	@	Buf	I	S	49	31	63.3	241	4.9	1	1	18	4	31	73.6	4	11	2.8	6	0	252	7
Sept 21	9	KC	Ĺ	S	43	21	48.8	205	4.8	1	0	30	4	14	70.4	1	9	9.0	9	0	214	1
Sept 28	@	Oak	W	S	31	23	74.2	278	9.0	2	1	35	0	0	109.3	5	35	7.0	18	0	313	13, 18
Oct 12	-	GB	L	S	31	20	64.5	244	7.9	2	2	25	1	7	83.3	3	49	16.3	40	0	293	11, 5
Oct 19	@	Chi	W	S	32	25	78.1	277	8.7	2	0	26	4	21	123.6	6	48	8.0	30	0	325	13, 10
Oct 26	@	Jax	W	S	29	16	55.2	196	6.8	1	1	50	3	18	73.3	5	48	9.6	30	0	244	3
Nov 2		SD	W	S	34	24	70.6	288	8.5	3	0	38	0	0	125.6	4	47	11.8	22	0	335	6, 21, 14
Nov 9	@	Det	L	S	38	27	71.1	207	5.4	1	1	20	3	29	81.8	2	0	0.0	3	0	207	3
Nov 13	_	Buf	W	S	34	26	76.5	240	7.1	2	0	32	5	35	114.8	4	16	4.0	15	0	256	7, 8
Nov 23	@	Den	L	S	36	26	72.2	228	6.3	3	1	21	1	12	104.9	4	15	3.8	8	1	243	1r, 10, 5, 1
Dec 1	@	NYJ	W	S	35	25	71.4	235	6.7	0	1	25	2	18	77.7	4	13	3.3	10	0	248	_
Dec 7	6	Bal	L	S	33	23	69.7	227	6.9	1	0	27	6	41	98.9	2	6	3.0	7	0	233	3
Dec 14	@	NE Min	L	S	47 47	29	61.7	346	7.4	1	2	50	4	38	73.5	3	21	7.0	15	0	367	32
Dec 21 Dec 28		Min NYJ	W	S S	47 39	35 23	74.5 59.0	396 259	8.4 6.6	4	1	41 33	1 7	13 51	118.8 87.4	6	-5 0	-0.8	5	0	391	14, 16, 7, 3 23
Totals		UIVI	8-8	16/16	590	392	66.4	4,045	6.6 6.9	27	12	 50	46	51 337	92.8	56	311	0.0 5.6	40	1	259 4,356	
iotais			0-0	10/10	JJU	332	00.4	7,040	0.3	41	12	30	70	551	JZ.U	J J0	VII	5.0	70	'	7,000	

No. Part		RYAN TANNEHILL'S GAME-BY-GAME CONT.																					
Defect Section Secti	2015 Mian	ni Do	olnhine					p	ASSING									R	IISHING			COMBINED	RIISH ± PASS
Sept 13 Sept 16		III DO	٠.	W/L	P/S	Att	Cmp			/ds/Att	TD	Int	La	Sk	Lst	Rating	Att			La	TD		
Septo 20 B. Septo 20 B. Septo 20 B. Septo 20 B. Septo 27 Bell 1		@											_										
Col 14	Sept 20	@	Jax	L	S	44	30	68.2	359	8.2	2	0	48	2	15	108.0	3	17	5.7	9	0	376	10, 5
Def 15	Sept 27		Buf	L	S	49	26	53.1	297	6.1	2	3	46t	2	8	59.7	1	-1	-1.0	-1	0	296	21, 46
0.22 6 How W	Oct 4		NYJ															4	4.0				
		@																				1	
Nove		_		W																			53, 50, 10, 54
No. 15 Pi No. 12 Po											-											1	
No. 10																	1						12 /
No.23 9 Ny 1		w		ı v								-					1						
Dec Dec		@		Ī																		1	
Dec Ne Ne Ne Ne Ne Ne		•		W								0					l			11			
Pace	Dec 14		NYG	L	S	41	25	61.0	236	5.8	1	0	47t	1	1	85.0	4	24	6.0	12	0	260	
Mart	Dec 20	@	SD	L	S	34	20	58.8	216	6.4	0	0	35	3	29	77.6	3	4	1.3	2	1	220	1r
Total Main Dolphine Total Total	Dec 27																					1	
Part Mismi Deliphins Part P			NE																				15, 2
Part Sept 1	Totals			6-10	16/16	586	363	61.9	4,208	7.2	24	12	54t	45	420	88.7	32	141	4.4	28	1	4,349	
Part Sept 10	2016 Mian	ni Do	olphins					Р	ASSING									R	USHING			COMRINED	RUSH + PASS
Sept 11		50	' -	W/L	P/S	Att	Cmp			/ds/Att	TD	Int	La	Sk	Lst	Rating	Att			La	TD	1	
Sept 18	Sept 11												_			_				_			
Sept 29	Sept 18							71.1	387	8.6				0		93.5	6					I .	24,12
Cat 9				W													1			2			
Cat 16																				-		1	74
Cat 28																	1					I .	
Nov 13												-											00
Nov 13												-					1					1	
Nov 27												-					1					1	•
Nov 27												-					1					1	
Dec 1																	1					I .	
Dec 24				- 1							1	3			11						0		
Dec 24	Dec 11		Ari	W	S	20	15	75.0	195	9.8	3	1	71	1	11	124.0	5	20	4.0	12	0	215	28, 7, 3
Sept 16 NF NF NF NF NF NF NF N	Dec 17	@	NYJ	W	IA																		
Totals 10-6 13/13 389 261 67.1 2,995 7.7 19 12 74t 29 216 93.5 39 164 4.2 18 1 3,159		@		W																			
Playoff Play			NE	10.6		200	204	67.4	2.005	7.7	40	40	744	20	246	02.5	20	464	4.0	40	4	2.450	
Sept 16				10-0	13/13	309	201	07.1	2,990	1.1	19	12	741	29	210	93.3	39	104	4.2	10	1	3,139	
Totals		@	Pit	L	IA																		
Date Opp W/L P/S Att Cmp Pct Yds Yds/Att TD Int Lg Sk Lst Rating Att Yds Avg Lg TD Yards Touchdowns				0-1	0/0	0	0	0.0	0	0.0	0	0	0	0	0	0.0	0	0	0.0	0	0	0	
Date Opp W/L P/S Att Cmp Pct Yds Yds/Att TD Int Lg Sk Lst Rating Att Yds Avg Lg TD Yards Touchdowns								_										_					
Totals O-0 O/0 O/0 O O O O O O O O O		ni Do		W/I	D/C	Λ++	Cmn			/dc/A++	TD	Int	La	٥٢	l c+	Dating	Λ++			l۵	TD		
Composition	Date		Орр	VV/L	г/о	All	Cilip	FUL	ius				Ly	J.	LSI	Natiliy	All	Tus	Avy	Ly	טו	Talus	Touchidowns
Date Opp W/L P/S Att Cmp Pct Yds Yds/Att TD Int Lg Sk Lst Rating Att Yds Avg Lg TD Yards Touchdowns	Totals			0-0	0/0	0	0	0.0	0	0.0	0	0	0	0	0	0.0	0	0	0.0	0	0	0	
Date Opp W/L P/S Att Cmp Pct Yds Yds/Att TD Int Lg Sk Lst Rating Att Yds Avg Lg TD Yards Touchdowns	2040 14:	ni Da	dakin-					_	Vecirio										пенью			COMBINES	DIICH - DACC
Sept 9 Ten W S 28 20 71.4 230 8.2 2 2 75t 1 8 89.9 4 4 4 1.0 4 0 234 10,75 Sept 16 NYJ W S 23 17 73.9 168 7.3 2 0 29t 4 46 123.1 8 44 5.5 20 0 212 29,19 Sept 30 NE L S 20 11 55.0 100 5.0 0 1 22 2 19 47.9 1 0 0.0 0 0 100 Oct 7 Cin L S 35 20 57.1 185 5.3 1 2 22t 3 16 57.4 3 17 5.7 9 0 202 22 2 Oct 21 Det L IA IA IA IA <		טע ווו	•	W/I	P/S	Δŧŧ	Cmn			/ds/Δ#	TD	Int	l۵	Sk	et	Rating	Δ#			۱n	TD		
Sept 16 NYJ W S 23 17 73.9 168 7.3 2 0 29t 4 46 123.1 8 44 5.5 20 0 212 29, 19 Sept 23 Oak W S 23 17 73.9 289 12.6 3 0 74t 1 9 155.3 3 26 8.7 18 0 315 34, 18, 74 Sept 30 NE L S 20 11 55.0 100 5.0 0 1 22 2 19 47.9 1 0 0.0 0 100 Oct 7 Cin L S 35 20 57.1 185 5.3 1 2 22t 19 47.9 1 0 0.0 0 100 Oct 14 Chi W IA																				_			
Sept 23 Oak W S 23 17 73.9 289 12.6 3 0 74t 1 9 155.3 3 26 8.7 18 0 315 34, 18, 74 Sept 30 NE L S 20 11 55.0 100 5.0 0 1 22 2 19 47.9 1 0 0.0 0 0 100 Oct 7 Cin L S 35 20 57.1 185 5.3 1 2 22t 3 16 57.4 3 17 5.7 9 0 202 22 Oct 21 Det L IA																	1					1	
Sept 30 NE L S 20 11 55.0 100 5.0 0 1 22 2 19 47.9 1 0 0.0 0 0 100 Oct 7 Cin L S 35 20 57.1 185 5.3 1 2 22t 3 16 57.4 3 17 5.7 9 0 202 22 Oct 21 Det L IA	Sept 23																1						
Oct 7				L													1					1	, -,
Oct 21	Oct 7					35	20	57.1	185	5.3	1	2	22t	3	16	57.4	3	17	5.7		0	202	22
Oct 25 @ Hou L IA Nov 4 NYJ W IA Nov 11 @ GB L IA Nov 25 Ind L S 25 17 68.0 204 8.2 2 0 74 1 3 119.4 3 14 4.7 9 0 218 33,74 Dec 2 Buf W S 24 16 66.7 137 5.7 3 1 18 3 22 103.6 3 -5 -1.7 -1 0 132 18,3,13 Dec 9 NE W S 19 14 73.7 265 13.9 3 0 69 4 36 155.2 1 13 13.0 13 0 278 7,23,69 Dec 16 Min L S 24 11 45.8 108 4.5 0 0 18 9 71 59.0 1 1 1 1.0 1 0 109 Dec 23 Jax L S 22 15 68.2 146 6.6 1 1 31 31 3 25 82.8 3 22 7.3 12 0 168 4 Dec 30 Buf L S 31 18 58.1 147 4.7 0 2 19 4 24 43.3 2 9 4.5 12 0 156																							
Nov 4 NYJ W IA Nov 11 @ GB L IA Nov 25 Ind L S 25 17 68.0 204 8.2 2 0 74 1 3 119.4 3 14 4.7 9 0 218 33,74 Dec 2 Buf W S 24 16 66.7 137 5.7 3 1 18 3 22 103.6 3 -5 -1.7 -1 0 132 18,3,13 Dec 9 NE W S 19 14 73.7 265 13.9 3 0 69 4 36 155.2 1 13 13.0 13 0 278 7,23,69 Dec 16 Min L S 24 11 45.8 108 4.5 0 0 18 9 71 59.0 1 1 1 1.0 1 0 109 Dec 23 Jax L S 22 15 68.2 146 6.6 1 1 31 31 3 25 82.8 3 22 7.3 12 0 168 4 Dec 30 Buf L S 31 18 58.1 147 4.7 0 2 19 4 24 43.3 2 9 4.5 12 0 156		_																					
Nov 11 @ GB L IA Nov 25 Ind L S 25 17 68.0 204 8.2 2 0 74 1 3 119.4 3 14 4.7 9 0 218 33,74 Dec 2 Buf W S 24 16 66.7 137 5.7 3 1 18 3 22 103.6 3 -5 -1.7 -1 0 132 18,3,13 Dec 9 NE W S 19 14 73.7 265 13.9 3 0 69 4 36 155.2 1 13 13.0 13 0 278 7,23,69 Dec 16 Min L S 24 11 45.8 108 4.5 0 0 18 9 71 59.0 1 1 1.0 1 0 109 Dec 23 Jax L S 22 15 68.2 146 6.6 1 1 31 31 3 25 82.8 3 22 7.3 12 0 168 4 Dec 30 Buf L S 31 18 58.1 147 4.7 0 2 19 4 24 43.3 2 9 4.5 12 0 156		@																					
Nov 25		@																					
Dec 2 Buf W S 24 16 66.7 137 5.7 3 1 18 3 22 103.6 3 -5 -1.7 -1 0 132 18, 3, 13 Dec 9 NE W S 19 14 73.7 265 13.9 3 0 69 4 36 155.2 1 13 13.0 13 0 278 7, 23, 69 Dec 16 Min L S 24 11 45.8 108 4.5 0 0 18 9 71 59.0 1 1 1.0 1 0 109 Dec 23 Jax L S 22 15 68.2 146 6.6 1 1 31 3 25 82.8 3 22 7.3 12 0 168 4 Dec 30 Buf L S 31 18 58.1 147 4.7 0 2 19 4 24 43.3 2 9 4.5 12		w				25	17	68 U	204	QΩ	າ	٥	7/	4	2	110 /	2	1.1	17	Ω	٥	218	22 7/
Dec 9 NE W S 19 14 73.7 265 13.9 3 0 69 4 36 155.2 1 13 13.0 13 0 278 7, 23, 69 Dec 16 Min L S 24 11 45.8 108 4.5 0 0 18 9 71 59.0 1 1 1.0 1 0 109 Dec 23 Jax L S 22 15 68.2 146 6.6 1 1 31 3 25 82.8 3 22 7.3 12 0 168 4 Dec 30 Buf L S 31 18 58.1 147 4.7 0 2 19 4 24 43.3 2 9 4.5 12 0 156																	1						
Dec 16 Min L S 24 11 45.8 108 4.5 0 0 18 9 71 59.0 1 1 1.0 1 0 109 Dec 23 Jax L S 22 15 68.2 146 6.6 1 1 31 3 25 82.8 3 22 7.3 12 0 168 4 Dec 30 Buf L S 31 18 58.1 147 4.7 0 2 19 4 24 43.3 2 9 4.5 12 0 156																	1						
Dec 23 Jax L S 22 15 68.2 146 6.6 1 1 31 3 25 82.8 3 22 7.3 12 0 168 4 Dec 30 Buf L S 31 18 58.1 147 4.7 0 2 19 4 24 43.3 2 9 4.5 12 0 156				L																			., _0, 00
			Jax	L													3					I .	4
Totals 7-9 11/11 274 176 64.2 1,979 7.2 17 9 75t 35 279 92.7 32 145 4.5 20 0 2,124	Dec 23		Buf	L	S	31	18																
	Dec 30																						
	Dec 30			7-9	11/11	274	176	64.2	1,979	7.2	17	9	75t	35	279	92.7	32	145	4.5	20	U	2,124	

						RY	ΆN	TAN	INE	HIL	L'S	GA	ME	-BY	-GAI	ИE	CO	NT.				
2019 Ter	ness	ee Titans					Р	ASSING									RI	USHING			COMBINED	RUSH + PASS
Date		Орр	W/L	P/S	Att	Cmp	Pct	Yds \	/ds/Att	TD	Int	Lg	Sk	Lst	Rating	Att	Yds	Avg	Lg	TD	Yards	Touchdowns
Sept 8	@	Cle	W	р	0	0	-	0	-	0	0	0	0	0	-	2	-2	-1.0	-1	0	-2	
Sept 15 Sept 19	@	Ind Jax	L L	DNP DNP																		
Sept 29	@	Atl	W	DNP																		
Oct 6		Buf	L	DNP																		
Oct 13	@	Den	L	р	16	13	81.3	144	9.0	0	1	25	4	35	78.1	1	6	6.0	6	0	150	
Oct 20		LAC	W	S	29	23	79.3	312	10.8	2	1	38	2	17	120.1	5	7	1.4	6	0	319	8, 5
Oct 27	_	TB	W	S	33	21	63.6	193	5.8	3	0	26	3	19	109.8	4	-3	-0.8	1	0	190	5, 6, 8
Nov 3 Nov 10	@	Car KC	L W	S S	39	27 13	69.2 68.4	331 181	8.5	1 2	2	35 52	4	21 35	82.3 133.9	3	38 37	9.5	25	1	369	23, 10r 9, 23
Nov 10		Jax	W	S	19 18	14	77.8	259	9.5 14.4	2	0	65t	1	33 7	155.8	7	40	12.3 5.7	18 21t	2	218 299	9, 23 21r, 1, 65, 3r
Dec 1	@	Ind	W	S	22	17	77.3	182	8.3	2	0	40t	6	44	131.3	4	5	1.3	8	0	187	13, 40
Dec 8	@	Oak	W	S	27	21	77.8	391	14.5	3	1	91t	0	0	140.4	4	19	4.8	10	0	410	91, 16, 17
Dec 15		Hou	L	S	36	22	61.1	279	7.8	2	1	60	2	10	92.2	3	10	3.3	10	1	289	1r, 5
Dec 22		NO	L	S	27	17	63.0	272	10.1	3	0	41t	5	24	133.6	1	8	8.0	8	0	280	41, 36, 7
Dec 29	@	Hou	W	S	20	13	65.0	198	9.9	2	0	51t	0	0	130.8	5	20	4.0	19	0	218	51, 1
Totals Playoffs			9-7	12/10	286	201	70.3	2,742	9.6	22	6	91t	31	212	117.5	43	185	4.3	25	4	2,927	
Jan 4	@	NE	W	S	15	8	53.3	72	4.8	1	1	22	1	5	61.0	4	11	2.8	5	0	83	12
Jan 11	@	Bal	W	S	14	7	50.0	88	6.3	2	0	45t	1	8	109.5	6	13	2.2	9	1	101	12, 45, 1r
Jan 19	@	KC	Ĺ	S	31	21	67.7	209	6.7	2	0	37	3	27	108.1	3	11	3.7	6	0	220	1, 22
Totals			2-1	3/3	60	36	60.0	369	6.2	5	1	45t	5	40	98.5	13	35	2.7	9	1	404	
0000 -							_	4000.5									_				00118	DUOU DAGE
	ness	ee Titans		P/S	A 44	C		ASSING	/ds/Att	TD	ln4	١؞	Sk	1 64	Datin -	N & 4	RI Yds	USHING	۱	TD		RUSH + PASS
Date Sept 14	@	Opp Den	W/L W		43	Cmp 29	Pct 67.4	249	5.8	TD 2	Int 0	Lg 23	SK	Lst 2	Rating 97.9	Att 3	14	Avg 4.7	Lg 11	TD 0	Yards 263	Touchdowns 1, 1
Sept 20	•	Jax	W	S	24	18	75.0	239	10.0	4	0	63	1	8	145.7	4	12	3.0	8	0	251	13, 9, 4, 18
Sept 27	@	Min	W	S	37	23	62.2	321	8.7	0	1	61	1	11	78.8	4	9	2.3	10	0	330	, . , . ,
Oct 13		Buf	W	S	28	21	75.0	195	7.0	3	0	20	0	0	129.3	4	42	10.5	23	1	237	16, 10r, 4, 7
Oct 18		Hou	W	S	41	30	73.2	366	8.9	4	1	53	2	22	122.6	0	0	-	0	0	366	7, 6, 22, 7
Oct 25	_	Pit	L	S	30	18	60.0	220	7.3	2	0	73t	2	10	104.9	2	5	2.5	4	0	225	4,73
Nov 1 Nov 8	@	Cin Chi	L W	S S	30 21	18 10	60.0 47.6	233 158	7.8 7.5	2	1	27 40	1	10 22	92.8 104.9	2 3	20 3	10.0 1.0	15 5	0	253 161	9, 12 40, 2
Nov 12		Ind	I	S	27	15	55.6	147	7.5 5.4	1	0	21	ა 1	10	83.4	2	9	4.5	5	0	156	40, 2 5
Nov 22	@	Bal	W	S	31	22	71.0	259	8.4	2	1	50	2	16	104.1	4	35	8.8	21	0	294	1, 14
Nov 29	@	Ind	W	S	22	13	59.1	221	10.0	1	0	69t	1	1	108.3	2	3	1.5	2	1	224	69, 1r
Dec 6		Cle	L	S	45	29	64.4	389	8.6	3	1	43	3	20	104.8	0	0	-	0	0	389	17, 22, 8
Dec 13	@	Jax	W	S	24	19	79.2	212	8.8	2	0	37t	1	7	131.3	0	0	-	0	0	212	37, 5
Dec 20		Det	W	S	27	21	77.8	273	10.1	3	0	75t	1	5	145.8	3	21	7.0	17t	2	294	75, 17r, 3r, 2, 3
Dec 27 Jan 3	@ @	GB Hou	L W	S S	24 27	11 18	45.8 66.7	121 216	5.0 8.0	1	2	19 52	2	17 12	40.5 103.3	3 7	55 38	18.3 5.4	45t 11	1	176 254	12, 45r 4, 5r, 5r
Totals	w	Hou	11-5	16/16	481	315	65.5	3,819	7.9	33	7	75t	24	173	106.5	43	266	6.2	45t	7	4,085	4, 51, 51
Playoffs				10/10		0.0	0010	0,010		•	•	100			10010			0.2		•	1,000	
Jan 10		Bal	L	S	26	18	69.2	165	6.3	1	1	35	1	7	83.0	2	6	3.0	4	0	171	
Totals			0-1	1/1	26	18	69.2	165	6.3	1	1	35	1	7	83.0	2	6	3.0	4	0	171	
2021 To	nacc	ee Titans					р	ASSING									DI	USHING			COMBINED	RUSH + PASS
Date	111033	ee mans Opp	W/L	P/S	Att	Cmp	Pct		/ds/Att	TD	Int	Lg	Sk	Lst	Rating	Att	Yds	Avg	Lg	TD	Yards	Touchdowns
Sept 12		Ari	L	S	35	21	60.0	212	6.1	1	1	39	6	56	74.9	2	17	8.5	16	1	229	1r, 13
Sept 19	@	Sea	W	S	40	27	67.5	347	8.7	0	0	51	3	27	94.5	4	27	6.8	19	0	374	·
Sept 26	_	Ind	W	S	27	18	66.7	197	7.3	3	2	26	1	9	94.2	5	56	11.2	28	0	253	6, 18, 10
Oct 3 Oct 10	@ @	NYJ Jax	L W	S S	49	30 14	61.2 63.6	298 197	6.1 9.0	1	0	27 26	7	45 12	85.2 107.6	3	9 21	3.0 7.0	7 8	0	307 218	2
Oct 10	w	Jax Buf	W	S	22 29	18	62.1	216	9.0 7.4	0	1	26 48	3 0	13 0	70.5	2	3	7.0 1.5	8 4t	1	218	14 4r
Oct 18		KC	W	S	27	21	77.8	270	10.0	1	1	46	1	9	105.2	2	6	3.0	4	1	276	24, 2r
Oct 31	@	Ind	W	S	33	23	69.7	265	8.0	3	2	57t	3	18	98.7	2	26	13.0	13	0	291	6, 57, 5
Nov 7	@	LAR	W	S	27	19	70.4	143	5.3	1	1	16	3	18	79.7	2	3	1.5	2	1	146	2, 1r
Nov 14		NO	W	S	27	19	70.4	213	7.9	1	0	50	2	15	105.9	5	1	0.2	2	1	214	1r, 2
Nov 21	@	Hou	L	S	52	35	67.3	323	6.2	1	4	46	2	6	58.4	2	3	1.5	3	0	326	18
Nov 28 Dec 12	@	NE Jax	L W	S S	21 31	11 20	52.4 64.5	93 191	4.4 6.2	1	1	24 24	2 4	8 30	60.2 81.5	5 4	24 29	4.8 7.3	11 17	0 1	117 220	1 5r
Dec 12	@	Pit	L	S	32	23	71.9	153	4.8	0	1	18	4	36	68.9	5	18	3.6	11	1	171	31 1r
Dec 13	٣	SF	W	S	29	22	75.9	209	7.2	1	0	42	4	21	106.8	3	22	7.3	23	0	231	18
Jan 2		Mia	W	S	18	13	72.2	120	6.7	2	0	28	1	10	127.1	4	7	1.8	5	0	127	1, 15
Jan 9	@	Hou	W	S	32	23	71.9	287	9.0	4	0	36	1	6	138.9	2	-2	-1.0	-1	0	285	5, 14, 4, 3
Totals			12-5	17/17	531	357	67.2	3,734	7.0	21	14	57t	47	327	89.6	55	270	4.9	28	7	4,004	
Playoffs Jan 22		Cin	1	S	24	15	62.5	220	9.2	1	3	41	1	7	66.7	3	12	4.0	8	0	232	33
Totals		OIII	0-1	1/1	24	15	62.5	220 220	9.2	1	3	41	1	7	66.7	3	12	4.0	8	0	232	33 33
					•	-				-	•	-	-	-					-	,	1	

					RYAI	NAT N	NEHIL	L'S	NFL	ST/	ATIS	TICS						
REGU	JLAR S	EASON				PASSII	NG								RUS	SHING		
Year	Team	GP/GS	Att	Cmp	Pct	Yds	Yd/Att	TD	INT	Lg	Sk	Yds	Rat	Att	Yds	Avg	Lg	TD
2012	MIA	16/16	484	282	58.3	3,294	6.8	12	13	80t	35	234	76.1	49	211	4.3	31	2
2013	MIA	16/16	588	355	60.4	3,913	6.7	24	17	67	58	399	81.7	40	238	6.0	48	1
2014	MIA	16/16	590	392	66.4	4,045	6.9	27	12	50	46	337	92.8	56	311	5.6	40	1
2015	MIA	16/16	586	363	61.9	4,208	7.2	24	12	54t	45	420	88.7	32	141	4.4	28	1
2016	MIA	13/13	389	261	67.1	2,995	7.7	19	12	74t	29	216	93.5	39	164	4.2	18	1
2017	MIA	0/0					Ir	njured	Reser	ve								
2018	MIA	11/11	274	176	64.2	1,979	7.2	17	9	75t	35	279	92.7	32	145	4.5	20	0
2019	TEN	12/10	286	201	70.3	2,742	9.6	22	6	91t	31	212	117.5	43	185	4.3	25	4
2020	TEN	16/16	481	315	65.5	3,819	7.9	33	7	75t	24	173	106.5	43	266	6.2	45t	7
2021	TEN	17/17	531	357	67.2	3,734	7.0	21	14	57t	47	327	89.6	55	270	4.9	28	7_
NFL 1	Γotals	133/131	4,209	2,702	64.2	30,729	7.3	199	102	91t	350	2,597	91.7	389	1,931	5.0	48	24
Regu	lar Seas	son Care	er reco	ord as s	tarter:	72-59 (.5	50): Play	voffs:	2-3 (4	100)								

PLAY	OFFS					PASSI	NG								RUS	SHING		
Year	Team	GP/GS	Att	Cmp	Pct	Yds	Yd/Att	TD	INT	Lg	Sk	Yds	Rat	Att	Yds	Avg	Lg	TD
2019	TEN	3/3	60	36	60.0	369	6.2	5	1	45t	5	40	98.5	13	35	2.7	9	1
2020	TEN	1/1	26	18	69.2	165	6.3	1	1	35	1	7	83.0	2	6	3.0	4	0
2021	TEN	1/1	24	15	62.5	220	9.2	1	3	41	1	7	66.7	3	12	4.0	8	0
NFL 1	Totals	5/5	110	69	62.7	754	6.9	7	5	45t	7	54	85.2	18	53	2.9	9	1

Single-Game Highs

Attempts - 58 at N.Y. Jets (11/29/15)

Completions - 35 (Twice, last vs. Houston 11/21/21)

Passing Yards - 431 at Arizona (9/30/12)

Touchdown Passes - 4 (Five times, last at Houston 1/9/22)

Long Completion - 91t at Oakland (12/8/19)

Completion Percentage - 79.3 vs. L.A. Chargers (10/20/19)

Passer Rating - 155.3 - vs. Oakland (9/23/18)

Rushes - 8 (Twice, last at N.Y. Jets 9/16/18)

Rushing Yards - 56 (Twice, last vs. Indianapolis 9/26/21)

Long Rush - 48 at Pittsburgh (12/8/13)

Rushing Touchdowns - 2 (Three times, last at Houston 1/3/21)

Additional Statistics

Receptions - 1 for -4 yards (2014), 1 for 9 yards (2015), 1 for 0 yards (2020)

Misc. Tackles - 1 (2012), 2 (2013), 3 (2014), 4 (2015), 1 (2018), 2 (2019), 3 (2021)

Fumble Recoveries - 1 (2012), 3 (2013), 4 (2014), 5 (2015), 3 (2016), 1 (2019), 3 (2020), 1 (2021)

Two-Point Conversions - 1 rush (2019), 1 pass, 1 rush (2020)

Playoff Single-Game Highs

Attempts - 31 at Kansas City (1/19/20)

Completions - 21 at Kansas City (1/19/20)

Passing Yards - 220 vs. Cincinnati (1/22/22)

Touchdown Passes - 2 (Twice, last at Kansas City 1/19/20)

Long Completion - 45t at Baltimore (1/11/20)

Rushes - 6 at Baltimore (1/11/20)


Rushing Yards - 13 at Baltimore (1/11/20)

Long Rush - 9 at Baltimore (1/11/20)

Rushing Touchdowns - 1 at Baltimore (1/11/20)

Additional Career Playoff Statistics

Fumble Recoveries - 1 (2019) Misc. Tackles - 1 (2021)



93 TEAIR TART

DEFENSIVE TACKLE • 6'2" • 304 LBS

COLLEGE: FLORIDA INTERNATIONAL • ACQUIRED: FREE AGENT - 2020 NFL EXPERIENCE (NFL/TITANS): 3/3 • HOMETOWN: PHILADELPHIA, PA. GAMES PLAYED/GAMES STARTED: 18/11 (PLAYOFFS: 0/0)

PRO: The Titans signed Teair Tart (first name pronounced "tee-AIR") as a rookie free agent following the 2020 NFL Draft. In his first two NFL seasons, he participated in 18 games with 11 starts. Prior to entering the NFL, the 6-foot-2-inch, 304-pounder appeared in 23 games with 10 starts over two seasons at Florida International (2018-19), where he totaled 51 tackles, 19.0 tackles for loss, six sacks, one pass defensed, five quarterback pressures and two forced fumbles.

TITANS TIDBITS:

- Tart traveled an unlikely road to the NFL. He played two years of high school basketball in his hometown of Philadelphia, Pa., at Palmer Leadership Learning Partners Charter School—a school that did not have a football program. Prior to his junior year, West Philadelphia High School's defensive coordinator, Karl Patrick, saw Tart playing in a basketball tournament and eventually convinced him to transfer and begin playing football for the first time in his life. Two years later, Tart continued his football career at ASA College in New York but left six games into his first season after an older brother, Rasheed Spencer, was tragically killed in a motorcycle accident. Time passed, and Tart headed to Valley Forge (Pa.) Military Academy, followed by stops at East Mississippi Community College and Ellsworth (lowa) Community College before finding a home for his final two collegiate campaigns at Florida International.
- Tart is the second youngest of 11 children in his family.

CAREER TRANSACTIONS:

- The Philadelphia, Pa., native was signed by the Titans as a rookie free agent on May 7, 2020.
- Waived by the Titans on Sept. 5, 2020 and signed to the practice squad a day later.
- Signed by the Titans to their active roster from the practice squad on Nov. 7, 2020.

SEASON RECAPS:

2021 (11/10, 0/0): Saw action in 11 games with 10 starts at nose tackle and registered 16 tackles, including three quarterback pressures and two stops for loss. Was inactive for six regular season games and the postseason contest.

- At Seattle (9/19), started at nose tackle and posted two tackles. Teamed with David Long Jr. to stonewall Chris Carson for a one-yard loss on a rush off right tackle in the third quarter.
- Against Indianapolis (9/26), started at nose tackle and tallied a tackle with a quarterback pressure.
- At N.Y. Jets (10/3), started at nose tackle and notched two tackles, including a stop for loss and a quarterback pressure. Stuffed Tevin Coleman for a one-yard loss on a rush off left tackle late in the second quarter.
- At Jacksonville (10/10), started at nose tackle. Shot through the line and disrupted Carlos Hyde resulting in a three-yard loss on a fourth-and-goal rush from the one-yard line in the fourth quarter.
- At L.A. Rams (11/7), started at nose tackle and tallied two tackles.
 Combined with Nick Dzubnar to stuff Sony Michel for no gain on a rush up the middle late in the fourth quarter.
- Against Houston (11/21), started at nose tackle and totaled three tackles, including a stop for loss and a quarterback pressure. Stonewalled David Johnson for a three-yard loss on a rush up the middle in the second stanza. Teamed with Jayon Brown to stuff Rex Burkhead for no gain on a rush up the middle in the third quarter.
- Against San Francisco (12/23), returned to the lineup as a starter at defensive end after missing three games.

2020 (7/1, 0/0): Played in seven games with one start at defensive end as a rookie and registered five tackles, two quarterback pressures, a stop for loss and a pass defensed. Was suspended by the league for one contest. Missed two games, including the postseason contest while on the reserve/COVID-19 list. Spent the first seven weeks of the season on the team's practice squad. Tied for the team lead in passes defensed once in 2020 (vs. IND). Made his NFL debut against Chicago (11/8/20). Made his first career NFL start on the defensive front at Green Bay (12/27/20).

- Against Chicago (11/8), saw action in his first NFL contest as a reserve at defensive tackle and tallied a quarterback pressure.
- Against Indianapolis (11/12), played as a reserve at defensive tackle and collected a pass defensed. Tipped a pass intended for Nyheim Hines at the line of scrimmage in the second quarter.
- At Indianapolis (11/29), played as a reserve at defensive tackle and recorded a tackle and a quarterback pressure. Shot through the line and dropped Nyheim Hines for no gain on a rush off right tackle in the fourth quarter.
- Against Detroit (12/20), played as a reserve on the defensive front and produced a tackle for loss. Stuffed Matthew Stafford for a one-yard loss after a botched shotgun snap in the fourth quarter.
- At Green Bay (12/27), made his first career NFL start at defensive end and registered two tackles. Combined with Matt Dickerson to stop Aaron Jones for no gain on a rush off right guard in the third stanza.

COLLEGE:

- Appeared in 23 games with 10 starts over two seasons at Florida International and totaled 51 tackles, 19.0 tackles for loss, six sacks, one pass defensed, five quarterback pressures and two forced fumbles. Played at Ellsworth (lowa) Community College in 2017 and ASA (N.Y.) College in 2016.
- As a senior (2019), appeared in 11 games and made eight starts. Tallied 32 tackles, a team-leading 12.0 tackles for loss, two sacks and one forced fumble.
- As a junior (2018), saw action in 12 games and made two starts. Posted 19 tackles, a team-high-tying seven tackles for loss, a team-leading four sacks, one pass defensed and one forced fumble.
- As a sophomore (2017), appeared in two games for Ellsworth (Iowa)
 Community College and tallied five tackles, two tackles for loss and a sack.
- As a freshman (2016), saw action in six games for ASA (N.Y.) College and amassed 12 tackles, 7.5 tackles for loss and five sacks.
- Graduated from Florida International in December 2019 with a degree in liberal studies.

- Attended West Philadelphia (Pa.) High School where he was a first team All-Public and second team Daily News All-City Selection in 2014.
- Played offensive and defensive line and helped guide his team to its first PIAA 3A title.
- · Son of Louise and Gary Spencer.
- Follow Tart on Instagram @teair215 and on Twitter @speedboy_te715.
- Born Teair Tart on Feb. 28, 1997 in Philadelphia, Pa.

											TE	A	I	Ŧ	A	R	T'	S (MA£	E-B	Y -	GA	M	E													
2020 Ter	nessee	Titans	6																2021 Ter	nessee 1	Titans	5															
Date	Opp	W/L	P/S	Tot S	Solo A	sst	Sk	- Yds	QBP	TFL	Int - \	/ds -	TD F	D I	FF F	-R - Y	ds S	pΤ	Date	Орр	W/L	P/S	Tot S	Solo A	sst	Sk	- Yds	QBP	TFL	Int - '	Yds -	TD I	PD F	FF FI	R - Yd	s Sp	т
Sept 14	@ Den	W	PS																Sept 12		L	S	2	1	1	0.0	0.0	0	0	0	0	0	0	0	0	0	0
Sept 20	Jax	W	PS																Sept 19	@ Sea	W	S	2	0	2	0.0	0.0	0	0	0	0	0	0	0	0	0	0
Sept 27	@ Min	W	PS																Sept 26	Ind	W	S	1	0	1	0.0	0.0	1	0	0	0	0	0	0	0	0	0
Oct 13	Buf	W	PS																Oct 3	@ NYJ	L	S	2	2	0	0.0	0.0	0	1	0	0	0	0	0	0	0	0
Oct 18	Hou	W																	Oct 10	@ Jax	W	S	0	0	0	0.0	0.0	0	0	0	0	0	0	0	0	0	0
Oct 25	Pit		PS																Oct 18	Buf	W	S	1	1	0	0.0	0.0	1	0	0	0	0	0	0	0	0	0
Nov 1	@ Cin	L	PS																Oct 24	KC	W	S	2	2	0	0.0	0.0	0	0	0	0	0	0	0	0	0	0
Nov 8	Chi	W	p	0	0	0	0.0	0.0	1	0	0	0	0	0	0	0	0	0	Oct 31	@ Ind	W	IA															
Nov 12	Ind	L	p	0	0	0	0.0	0.0	0	0	0	0	0	1	0	0	0	0	Nov 7	@ LAR	W	S	2	1	1	0.0	0.0	0	0	0	0	0	0	0	0	0	0
Nov 22	@ Bal	W	p	1	0	1	0.0	0.0	0	0	0	0	0	0	0	0	0	0	Nov 14	NO	W	IA															
Nov 29	@ Ind	W	p	1	1	0	0.0	0.0	1	0	0	0	0	0	0	0	0	0	Nov 21	Hou	L	S	3	3	0	0.0	0.0	1	1	0	0	0	0	0	0	0	0
Dec 6	Cle	L	p	0	0	0	0.0	0.0	0	0	0	0	0	0	0	0	0	0	Nov 28	@ NE	L	IA															
Dec 13	@ Jax	WS	SUS																Dec 12	Jax	W																
Dec 20	Det	W	p	1	1	0	0.0	0.0	0	1	0	0	0	0	0	0	0	0	Dec 19	@ Pit	L	IA															
Dec 27	@ GB	L	S	2	0	2	0.0	0.0	0	0	0	0	0	0	0	0	0	0	Dec 23	SF	W	S	0	0	0	0.0	0.0	0	0	0	0	0	0	0	0	0	0
Jan 3	@ Hou		R/C																Jan 2	Mia	W	p	1	0	1	0.0	0.0	0	0	0	0	0	0	0	0	0	0
Totals		11-5	7/1	5	2	3	0.0	0.0	2	1	0	0	0	1	0	0	0	0	Jan 9	@ Hou	W																
Playoffs																			Totals		12-5	11/10	16	10	6	0.0	0.0	3	2	0	0	0	0	0	0	0	0
Jan 10	Bal	L	R/C										_	_	_	_	_		Playoffs																		
Totals		0-1	0/0	0	0	0	0.0	0.0	0	0	0	0	0	0	0	0	0	0	Jan 22	Cin	L	IA											_		_	_	_
																			Totals		0-1	0/0	0	0	0	0.0	0.0	0	0	0	0	0	0	0	0	0	0

					TE	AIR	TAR	RT'S	NFL	STA	TIST	rics							
REGU	LAR SEASON			TAC	KLES						INT	ERCE	PTIOI	NS		FUN	/BLE	S	
Year	Team	GP	GS	Tot	Solo	Asst	Sk	Yds	QBP	TFL	No	Yds	Lg	TD	PD	FF	FR	Yds	SpT
2020	Tennessee	7	1	5	2	3	0.0	0.0	2	1	0	0	0	0	1	0	0	0	0
2021	Tennessee	11	10	16	10	6	0.0	0.0	3	2	0	0	0	0	0	0	0	0	0
NFL T	otals	18	11	21	12	9	0.0	0.0	5	3	0	0	0	0	1	0	0	0	0
PLAY	OFFS			TAC	KLES						INT	ERCE	PTIOI	NS		FUN	IBLE:	S	
Year	Toom	0.0	~~	- 4															
<u>i eai</u>	Team	GP	GS	Tot	Solo	Asst	Sk	Yds	QBP	TFL	No	Yds	Lg	TD	PD	FF	FR	Yds	SpT
2020	Tennessee	<u>GP</u>	0	<u> 1 ot</u> 0	Solo 0	Asst 0	Sk 0.0	<u>Yds</u> 0.0	QBP 0	TFL 0	No	Yds 0	Lg 0	TD 0	PD 0	FF 0	FR 0	Yds 0	SpT 0
	_								-										
2020	Tennessee Tennessee	0	0	0	0	0	0.0	0.0	0	0			0	0					0

Tackles - 3 vs. Houston (11/21/21)
Tackles For Loss - 1 (Three times, last vs. Houston 11/21/21)

Quarterback Pressures - 1 (Five times, last vs. Houston (11/21/21)

Passes Defensed - 1 vs. Indianapolis (11/12/20)



95 DEMARCUS WALKER

DEFENSIVE LINEMAN • 6'4" • 280 LBS • COLLEGE: FLORIDA STATE ACQUIRED: FREE AGENT - 2022 • NFL EXPERIENCE (NFL/TITANS): 6/1 HOMETOWN: JACKSONVILLE, FLA.

GAMES PLAYED/GAMES STARTED: 49/7 (PLAYOFFS: 0/0)

PRO: The Titans signed free agent DeMarcus Walker during the 2022 offseason to add depth and experience to the defensive line rotation. The 6-foot-4-inch, 280-pounder arrived in Tennessee with 49 games of experience with the Denver Broncos (2017-20) and Houston Texans (2021). Walker's career totals include 52 tackles, 12.5 sacks, 23 quarterback hits and two forced fumbles. The Jacksonville, Fla., native was originally drafted by the Broncos in the second round (51st overall) of the 2017 NFL Draft. Walker was named a consensus All-American and the ACC Defensive Player of the Year as a senior at Florida State (2016).

CAREER HIGHLIGHTS:

- In 2021, Walker tallied a career-high 31 tackles and seven quarterback hits in his lone season for the Texans. He also notched one forced fumble for the second consecutive season.
- In 2020, Walker logged a career-best 4.5 sacks in 13 games played with four starts for the Broncos.

TITANS TIDBITS:

- Walker has been open about his struggles with stuttering his speech. During his time in Denver, he used My Cause My Cleats to raise awareness for the Stutter Program at Colorado Children's Hospital.
- Walker has returned to his former schools, Sandalwood High School and Rufus E. Payne Elementary School, in Jacksonville, Fla., to speak to students about his experiences growing up in the area.

CAREER TRANSACTIONS:

- The Jacksonville, Fla., native was originally drafted by the Denver Broncos in the second round (51st overall) of the 2017 NFL Draft.
- Signed by the Houston Texans as a free agent on April 16, 2021.
- Signed by the Titans as an unrestricted free agent on May 16, 2022.

SEASON RECAPS:

2021 (13/2 - Houston): Saw action in 13 games with two starts and registered a career-high 31 tackles, two sacks, seven quarterback hits, four tackles for loss, one pass defensed and one forced fumble. Was inactive for one game and missed three contests while on the reserve lists.

- At Arizona (10/24), tallied four tackles, one 14-yard sack, one quarterback hit and two tackles for loss.
- Against Los Angeles Chargers, started at defensive end and amassed two tackles and one forced fumble.

2020 (13/4 - Denver): Appeared in 13 games and made four starts. Posted 18 tackles, a career-best 4.5 sacks, five quarterback hits, three tackles for loss and one forced fumble. Dressed but did not play in three contests.

- At Atlanta (11/8), started at defensive end and tallied two tackles, one sack, one quarterback hit and one tackle for loss.
- Against Miami (11/22), started at defensive end and posted two tackles, one half sack and one quarterback hit.
- Against New Orleans (11/29), started at defensive end and registered two sacks, marking the second multi-sack game of his career. Added three tackles, one quarterback hit, one tackle for loss and one forced fumble.
- At Carolina (12/13), recorded one tackle, one eight-yard sack, one quarterback hit and one tackle for loss.

2019 (10/1 - Denver): Played in 10 games and made one start. Notched 22 tackles, four sacks, five quarterback hits, a career-high five tackles for loss and one pass defensed. Was inactive for six contests.

 Against Jacksonville (9/29), logged his first career start at defensive end and amassed four tackles, one sack, one quarterback hit and one tackle for loss.

- At Tennessee (10/13), recorded his first career multi-sack game with two sacks for 18 yards. Added four tackles, two quarterback hits and two tackles for loss.
- Against Kansas City (10/17), posted a single-game career-best five tackles, one sack, one quarterback hit and one tackle for loss. It was the first time he tallied sacks in consecutive contests.

2018 (3/0 - Denver): Saw action in three games and logged four tackles, one sack, one quarterback hit, one tackle for loss and one fumble recovery. Was inactive for 13 contests.

- At Arizona (10/18), notched one tackle and one fumble recovery that set up a touchdown.
- Against Houston (11/4), registered three tackles, one sack, one quarterback hit and one tackle for loss.

2017 (10/0 - Denver): Appeared in 10 games and posted seven tackles, one sack and five guarterback hits. Was inactive for six contests.

 Against Kansas City (12/31), registered a season-high three tackles, his first career sack for seven yards, two quarterback hits and one tackle for loss.

COLLEGE:

- Played in 52 games with 40 starts over four seasons at Florida State (2013-16) and totaled 182 tackles, 28.5 sacks, 45 tackles for loss, seven passes defensed, one interception, eight forced fumbles, two fumble recoveries and two blocked kicks.
- As a senior (2016), started all 13 games and recorded career-best marks with 68 tackles, 16 sacks, 21.5 tackles for loss and two fumble recoveries. Added two passes defensed, three forced fumbles and one blocked extra point attempt. His 16 sacks were the second-highest in the nation and third-most in a single season in program history. Was a consensus All-American, named the ACC Defensive Player of the Year, and earned first-team All-ACC honors. Was a finalist for the Hendrick's Award, and a semifinalist for the Lombardi Award.
- As a junior (2015), started all 13 games and notched 58 tackles, 10.5 sacks, 15.5 tackles for loss, a career-best five passes defensed, one interception, a career-high four forced fumbles and blocked one field goal.
 Earned second-team All-ACC honors from the media and third-team All-ACC accolades from the league's coaches. Named a permanent team captain and co-defensive MVP.
- As a sophomore (2014), appeared in 14 games with 11 starts and posted 38 tackles, one sack, six tackles for loss and one forced fumble.
- As a freshman (2013), saw action in 12 games with three starts and amassed 18 tackles, one sack and two tackles for loss.
- Majored in social science at Florida State.

- Attended Sandalwood (Fla.) High School where he was a consensus four-star recruit.
- Earned second-team all-state honors by Associated Press as a senior in 2012
- Named first team all-state by Associated Press and first team all-area by the Florida Times-Union as a junior in 2011 after registering 14 sacks and 24 tackles for loss.
- Son of Cynthia Anthony.
- Follow Walker on Instagram and Twitter @livinglegend_44.
- Born DeMarcus Walker on Sept. 30, 1994 in Jacksonville, Fla.

									DE	M	AF	? C	U	S	V	/A	L	ΚE	R'S	GA	\ N	/ =	-	3Y	-G	Al	/ E											
2017 De	nver Bı	oncos	S																2020 De	enver B	ronc	os																Т
Date Sept 11	Opp LAC	W/	L P/S	Tot 9	Solo 0		Sk 0.0	- Yds 0.0	QBP 0	TFL 0	Int - Y	'ds -	TD F 0			R - Yo 0	is S	pT 0	Date Sept 14	Opp Ten	١	N/L L	P/S D	Tot 0	Solo 0	Asst 0	Sk 0.0	- Yds 0.0	QBP 0	TFL 0	Int -	Yds 0	- TD 0	PD I			S SpT	-
Sept 17		W		0	0		0.0	0.0	0	0	0	0	0			0	0	0	Sept 14		t	L	р	0		0	0.0	0.0	0	0	0	0	0	0			0 0	
Sept 24 Oct 1	@ Bu Oak	f L W		0	0	0	0.0	0.0	1	0	0	0	0	-	-	0	0	0	Sept 27		V I	LD																
Oct 15	NYG	L		1	1		0.0	0.0	0	0	0	0	0		-	0	0	0	Oct 1 Oct 18	@ N		W D W D																
Oct 22	@ LA			1	1	0	0.0	0.0	0	0	0	0	0	0	0	0	0	0	Oct 25	KC		L	p	2	1	1	0.0	0.0	0	0	0	0	0	0	0	0		
Oct 30 Nov 5	@ KC @ Ph																		Nov 1 Nov 8	LAC @ At	1	W L	p S	2		0	0.0	0.0 6.0	0	0	0	0	0	0	0	0 0	0 0	
Nov 12	NE	L	IA																Nov 15	@ 0		Ĺ	р	1	0	1	0.0	0.0	0	0	0	0	0	0	0	-	0	
Nov 19 Nov 26	Cin @ Oa	k L																	Nov 22 Nov 29	Mia NO		W L	S S	2	0	2	0.5 2.0	4.5 10.0	1	0	0	0	0	0	0	0	0 0	
Dec 3	@ Mi			1	1	0	0.0	0.0	0	0	0	0	0	0	0	0	0	0	Dec 6	@ K	0	L	о p	2	0	2	0.0	0.0	0	0	0	0	0	0	0	0		
Dec 10	NYJ	W		1	1	0	0.0	0.0	1	0	0	0	0	0	0	0	0	0	Dec 13	@ C	ar	W	p	1	1	0	1.0	8.0	1	1	0	0	0	0	0	0		
Dec 14 Dec 24	@ Ind			0	0	0	0.0	0.0	1	0	0	0	0	0	0	0	0	0	Dec 19 Dec 27	Buf @ L/	AC.	L L	p D	1	1	0	0.0	0.0	0	0	0	0	0	0	-	0 0	0 0	
Dec 31	KC	L		3	3	0	1.0	7.0	2	1	0	0	0			0	0	0	Jan 3	Oak		L	Ś	1	0	1	0.0	0.0	1	0	0	0	0	0	0	0	0	-
Totals		5-1	1 10/0	7	7	0	1.0	7.0	5	1	0	0	0	0	0	0	0	0	Totals		5	-11	13/4	18	9	9	4.5	28.5	5	3	0	0	0	0	1	0	0 0	
2018 De				T-4.5	Cal.	A = -1	CI.	V-I-	OPP	TE	Int 3	/ale •	TD -	י חו		n v	۰ ۱	.T	2021 H				D. 10	_	•		٥.	٧.				٧.						
Date Sept 9	Opp Sea		L P/S	10t 3	5010	ASSt	SK	- Yas	QBP	IFL	Int - Y	as -	ו עו	ו עי	+ +	R - Y0	is S	рі	Date Sept 12	Opp Jax		N/L W	P/S D	Tot 1	Solo 0	Asst 1	Sk 0.0	- Yds 0.0	QBP 1	TFL 0	Int -	Yds 0	- TD 0	PD 1			S SpT	-
Sept 16	Oak		IA.																Sept 19	@ C			IA	·	Ů				·	·	Ů	·	Ů	Ů	•			
Sept 23 Oct 1	@ Ba KC	l L L																	Sept 23 Oct 3	Car @ Bi	ıf	L	p p	2	1	1	0.0	0.0	1	0	0	0	0	0	0	0 0	0 0	
Oct 7	@ NY		IA																Oct 10	NE	ui.	Ĺ	р	2	2	0	0.0	0.0	0	0	0	0	0	0	•	-	0	
Oct 14 Oct 18	LAR @ Ari	L W		1	0	1	0.0	0.0	0	0	0	0	0	0	0	1	0	0	Oct 17 Oct 24	@ In @ Aı		L	p p	3	1	2	0.0	0.0 14.0	1	1 2	0	0	0	0	0	-	0 0	
Oct 28	@ KC			0	0	0	0.0	0.0	0	0	0	0	0		-	0	0	0	Oct 24	LAR	1	L	р	3	1	2	0.0	0.0	1	0	0	0	0	0	0	0		
Nov 4 Nov 18	Hou @ LA	L C W		3	2	1	1.0	6.0	1	1	0	0	0	0	0	0	0	0	Nov 7	@ M		L	p	1	0	1	0.0	0.0	0	0	0	0	0	0	-	-	0 0	
Nov 25	e LA Pit	C W																	Nov 21 Nov 28	@ Te NYJ	en	W L	S	2	0	1	0.0	0.0 3.0	1	0	0	0	0	0		0	0 0	
Dec 2	@ Cir																		Dec 5	Ind			IR															
Dec 9 Dec 15	@ SF Cle	L																	Dec 12 Dec 19	Sea @ Ja	ax	L W	IR R/C															
Dec 24		k L																	Dec 26	LAC		W	S	2	1	1	0.0	0.0	0	0	0	0	0	0			0 0	
Dec 30 Totals	LAC	6-1		4	2	2	1.0	6.0	1	1	0	0	0	0	0	1	0	0	Jan 2 Jan 9	@ SI Ten	F	L	p p	2		0	0.0	0.0	0	0	0	0	0	0			0 0	
0040 D																			Totals	1011	4	-13	13/2	31		10	2.0	17.0	7	4	0	0	0	1			0 0	
2019 De Date	nver Bi Opp		s LP/S	Tot S	Solo	Asst	Sk	- Yds	QBP	TFL	Int - Y	′ds -	TD F	D F	FF	R - Yo	ls S	pT																				
Sept 9	@ Oa	k L	р	1	0	1	0.0	0.0	0	0	0	0	0		0	0	0	0																				
Sept 15 Sept 22		L } L		1	0	1	0.0	0.0	0	0	0	0	0	1	0	0	0	0																				
Sept 29		Ĺ		4	3	-	1.0	4.0	1	1	0	0	0	0	0	0	0	0																				
Oct 6 Oct 13	@ LA Ten	C W	. '	2	2	0	0.0 2.0	0.0 18.0	0	1	0	0	0	0	0	0	0	0																				
Oct 17	KC	L	p p	5	3		1.0	2.0	1	1	0	0	0	0	0	0	0	0																				
Oct 27	@ Inc			1	1	0	0.0	0.0	0	0	0	0	0	0	0	0	0	0																				
Nov 3 Nov 17	Cle @ Mi		IA IA																																			
Nov 24	@ Bu	f L	IA																																			
Dec 1 Dec 8	LAC	w u W	IA D	1	1	Λ	0.0	0.0	1	٥	0	0	0	0	0	0	0	0																				
Dec 15	@ KC	L	ΙÀ	'		U	0.0	0.0	'	U	J	U	U	U	J	J	U	U																				
Dec 22 Dec 29			IA p	2	٥	2	0.0	0.0	Λ	Λ	٥	٥	0	٥	٥	Λ	٥	٥																				
Totals	Odk		9 10/1					0.0 24.0	<u>0</u>	5	0 0	0		1			0																					
																			I																			
_																			•																			

				DE	MAF	RCU S	5 W/	ALKI	ER'S	NFL	. ST	ATIS	TIC	S					
REGU	LAR SEASO	N		TAC	KLES						INT	ERCE	PTIOI	NS		FUN	/BLES	S	
Year	Team	GP	GS	Tot	Solo	Asst	Sk	Yds	QBP	TFL	No	Yds	Lg	TD	PD	FF	FR	Yds	SpT
2017	Denver	10	0	7	7	0	1.0	7.0	5	1	0	0	-	0	0	0	0	-	0
2018	Denver	3	0	4	2	2	1.0	6.0	1	1	0	0	-	0	0	0	1	0	0
2019	Denver	10	1	22	13	9	4.0	24.0	5	5	0	0	-	0	1	0	0	-	0
2020	Denver	13	4	18	9	9	4.5	28.5	5	3	0	0	-	0	0	1	0	-	0
2021	Houston	13	2	31	21	10	2.0	17.0	7	4	0	0	-	0	1	1	0	-	0
NFL T	otals	49	7	82	52	30	12.5	82.5	23	14	0	0	-	0	2	2	1	0	0


Single-Game Highs

Tackles - 5 vs. Kansas City (10/17/19)

Sacks - 2 (Twice, last vs. New Orleans 11/29/20)

Pass Defensed - 1 (Twice, last vs. Tennessee 1/9/22)

Tackles For Loss - 2 (Twice, last at Arizona 10/24/21) Forced Fumbles - 1 (Twice, last vs. L.A. Chargers 12/26/21) Fumble Recoveries - 1 at Arizona (10/18/18)



99 RASHAD WEAVER

OUTSIDE LINEBACKER • 6'4" • 259 LBS • COLLEGE: PITTSBURGH ACQUIRED: 4TH ROUND - 2021 • NFL EXPERIENCE (NFL/TITANS): 2/2 HOMETOWN: FORT LAUDERDALE, FLA.

GAMES PLAYED/GAMES STARTED: 2/0 (PLAYOFFS: 0/0)

PRO: The Titans selected Rashad Weaver in the fourth round of the 2021 NFL Draft. The 6-foot-4-inch, 259-pound defender missed the majority of his rookie campaign after suffering a season-ending injury in the third game of the season. The University of Pittsburgh product is capable of causing disruption in both the run and pass game, and displays a high motor and good length at the position. The Fort Lauderdale, Fla., native was a consensus All-American, a Bednarik Award semifinalist, and earned first-team All-ACC honors as a senior with the Panthers in 2020 after totaling 35 tackles, 14.5 tackles for loss, 7.5 sacks, 12 quarterback pressures, three forced fumbles and a fumble recovery in nine games.

CAREER HIGHLIGHTS:

- In 2020, Weaver was named a consensus All-American after garnering first-team All-America honors from four of the NCAA's recognized selectors: Associated Press, American Football Coaches Association, Football Writers Association of America and Walter Camp Football Foundation. He was the 52nd consensus All-American in school history and the first Pitt defensive player to earn that distinction since Aaron Donald in 2013.
- As a senior in 2020, Weaver was a Bednarik Award semifinalist, earned All-ACC honors, and was awarded first-team All-America recognition by CBS Sports, ESPN, Phil Steele and Pro Football Focus after tallying 35 tackles, 14.5 tackles for loss, 7.5 sacks, three forced fumbles and a fumble recovery in nine games.
- In 2018, Weaver led Pitt in sacks (6.5), tackles for loss (14), and fumble recoveries (three). He tied for the ACC lead and ranked sixth nationally in fumble recoveries.

TITANS TIDBITS:

- Prior to being drafted by the Titans, Weaver was introduced to future teammate and fellow pass rusher Bud Dupree. The pair share a financial advisor and were able to form a relationship in Arizona while training at the same facility and discussed ACL recovery.
- Weaver lists rehabbing a torn ACL during the pandemic as the biggest challenge he has had to overcome in his football career. He worked on 'staying focused even not knowing if there was going to be a season and even just finding locations to do my rehab work when everything shut down.'
- He was a member of Pitt's prestigious Blue & Gold Society, an undergraduate organization composed of top students who serve as ambassadors for the university and Pitt Alumni Association.
- Prior to the NFL Draft, Weaver trained in the martial art of Krav Maga.
- Weaver's grandmother has battled multiple sclerosis since he was in a middle school.
- While at Pitt, Weaver participated in the Leukemia & Lymphoma Society's Race to Anyplace Fundraiser with the same girl, Lili, for three consecutive years. Weaver and Lili struck up a friendship and are frequently in touch.
- Weaver and his best friend started a clothing line called Dreams to Reality which can be found on Instagram @d2r.shop.
- Weaver grew up in Indiana but moved to Florida prior to his sophomore year of high school. He wore No. 17 because he played quarterback and wanted a number right before Peyton Manning's No. 18. Weaver circled back to No. 17 in college, and 'I thought it was a cool number for an edge rusher.'

CAREER TRANSACTIONS:

• The Fort Lauderdale, Fla., native was selected by the Titans in the fourth round (135th overall) of the 2021 NFL Draft.

SEASON RECAPS:

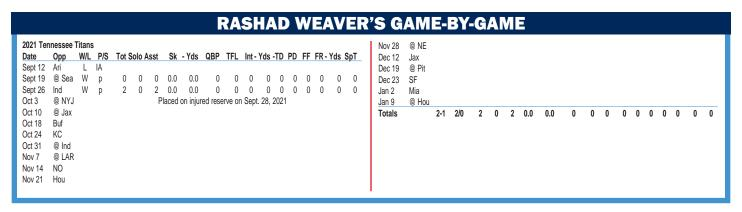
2021 (2/0): Played in two games as a reserve as a rookie and collected two tackles. Placed on injured reserve on Sept. 28 and missed the final 14 regular season games and the postseason contest. Was inactive for the season opener. Made his NFL debut at Seattle (9/19/21).

- Against Arizona (9/12), was inactive.
- At Seattle (9/19), saw action in his first NFL contest as a reserve on special teams and limited snaps at outside linebacker.
- Against Indianapolis (9/26), played as a reserve at outside linebacker and tallied two tackles before leaving the game late in the third quarter with an injury. Combined with Rashaan Evans to stonewall Jonathan Taylor for a one-yard loss on a rush off left guard late in the first quarter.


COLLEGE:

- In four seasons at Pittsburgh (2017-20), Weaver appeared in 35 games with 28 starts. He tallied 110 tackles, 34.5 tackles for loss, 17.0 sacks, nine passes defensed, 28 quarterback pressures, five forced fumbles and four fumble recoveries.
- As a senior (2020), started nine games and totaled 35 tackles, 14.5 tackles for loss, 7.5 sacks, 12 quarterback pressures, two passes defensed, three forced fumbles and one fumble recovery. Named a consensus All-American after garnering first-team All-America honors from four of the NCAA's recognized selectors: Associated Press, American Football Coaches Association, Football Writers Association of America and Walter Camp Football Foundation. Also earned first-team All-America recognition by CBS Sports, ESPN, Phil Steele and Pro Football Focus. Awarded first team All-ACC honors and was a semifinalist for the Bednarik Award.
- As a junior (2019), suffered a season-ending injury during training camp.
- As a sophomore (2018), started all 14 games at defensive end and amassed 47 tackles, 14.0 tackles for loss, 6.5 sacks, 10 quarterback pressures, four passes defensed, two forced fumbles and three fumble recoveries. Led the team in tackles for loss, sacks, and fumble recoveries. Tied for the ACC lead and ranked sixth nationally in fumble recoveries.
- As a redshirt freshman (2017), saw action in all 12 games and made five starts. Tallied 28 tackles, six tackles for loss, three sacks, six quarterback pressures and three passes defensed.
- Redshirted in 2016.
- Graduated from Pittsburgh in 2020 with a degree in finance and business information systems.

- Attended Cooper City (Fla.) High School where he was a two-way player at defensive end and tight end and an all-county selection. Compiled 65 tackles, seven sacks, one pick-six, six passes defensed, two forced fumbles, two blocked field goals and two blocked punts.
- Selected to play in the Broward County All-Star Classic and the Florida Athletic Coaches Association North vs. South All-Star Classic.
- Also participated in basketball and was a three-year starter. He played center and power forward.
- Son of Autumn DeLaPorte and Nevin Weaver.
- · Has two sisters.
- Follow Weaver on Twitter and Instagram @RashadWeaver.
- Born Rashad Capone Weaver on Nov. 10, 1997 in Marion, Ind.



				R	RASH	IAD \	WE/	VE	R'S I	NFL:	STA'	ΓIST	ICS						
REGU Year	LAR SEASON Team	l GP	GS		KLES Solo	Asst	Sk	Yds	QBP	TFL	INT No	ERCE Yds		NS TD	PD	FUN	IBLES	S Yds	SnT
2021	Tennessee	2		2	0	2	0.0	0.0	0	0	0	0	0	0	0	0	0	0	0
NFL T	otals	2	0	2	0	2	0.0	0.0	0	0	0	0	0	0	0	0	0	0	0
	e-Game Highs s - 2 vs. Indian		s (9/20	6/21)															



15 NICK WESTBROOK-IKHINE

WIDE RECEIVER • 6'2" • 211 LBS • COLLEGE: INDIANA

ACQUIRED: FREE AGENT - 2020 • NFL EXPERIENCE (NFL/TITANS): 3/3

HOMETOWN: LAKE MARY, FLA.

GAMES PLAYED/GAMES STARTED: 30/8 (PLAYOFFS: 2/0)

PRO: The Titans signed Nick Westbrook-Ikhine as a rookie free agent following the 2020 NFL Draft. The 6-foot-2-inch, 211-pounder provides versatility to the passing game with his ability to line up in multiple positions, while also contributing on special teams. In his first two seasons with the Titans, Westbrook-Ikhine appeared in 30 games with eight starts and caught 41 passes for 509 yards with four touchdowns. He set career-highs in 2021 in games played (16), games started (seven), receptions (38), receiving yards (476), and touchdowns (four). The Lake Mary, Fla., native appeared in 52 games with 36 starts and totaled 144 receptions for 2,226 yards with 16 touchdowns over four seasons at Indiana.

CAREER HIGHLIGHTS:

- In 2021, Westbrook-Ikhine set career marks in games played (16), games started (seven), receptions (38), receiving yards (476), reception long (46), and touchdowns (four). His receptions, receiving yards, and receiving touchdowns ranked second on the team.
- In 2021, Westbrook-Ikhine registered his first career 100-yard receiving game with seven catches for 107 yards against Houston (11/21/21).
- As a rookie in 2020, Westbrook-Ikhine saw action in 14 games with one start and collected three receptions for 33 yards.

TITANS TIDBITS:

- In 2021, Westbrook-Ikhine was named the team's Ed Block Courage Award recipient.
- He has a dog named Winston.

CAREER TRANSACTIONS:

- The Lake Mary, Fla., native was signed by the Titans as a rookie free agent on May 7, 2020.
- Waived by the Titans on Sept. 5, 2020 and signed to the practice squad a day later.
- Activated from the practice squad to the active roster standard elevation on Sept. 14, 2020.
- Signed by the Titans from the practice squad to the active roster on Sept. 16, 2020.

SEASON RECAPS:

2021 (16/7, 1/0): Saw action in 16 games with seven starts at wide receiver and ranked second on the team with 38 receptions, 476 receiving yards and four receiving touchdowns, establishing career highs in each category. Collected three special teams tackles on coverage units. Was inactive for one game. Played as a reserve in the postseason contest. Led or tied for the team lead in receptions three times in 2021 (vs. IND, at NE, at PIT). Led the team in receiving yards five times in 2021 (vs. IND, vs. HOU, at NE, at PIT, at HOU). Tied for the team lead in special teams tackles once in 2021 (vs. BUF). Named the team's Ed Block Courage Award recipient.

- Against Arizona (9/12), played as a reserve at wide receiver and on special teams. Set up the Titans' first touchdown with a 10-yard catch down to the Cardinals' one-yard line on third-and-10 in the second quarter.
- Against Indianapolis (9/26), started at wide receiver and led the with a then-career-high four catches and a then-career-best 53 receiving yards with his first career touchdown. Corralled his first career touchdown reception on an 18-yard slant to give the Titans a 14-7 lead in the second quarter. Drew a 30-yard pass interference penalty during the Titans' third touchdown drive early in the fourth quarter.
- At N.Y. Jets (10/3), started at wide receiver and caught three passes for 29 yards.
- Against Buffalo (10/18), saw action as a reserve at wide receiver and caught three passes for 27 yards. Registered a special teams stop on

coverage units. Hauled in all three receptions for 27 yards, including an eight-yard grab on third-and-six during the Titans' game-winning touchdown drive in the fourth quarter.

- At Indianapolis (10/31), played as a reserve at wide receiver and caught two passes for 16 yards with a touchdown. Posted a special teams tackle on coverage units. Gave the Titans a 21-17 lead with a five-yard touchdown catch on third-and-four in the third stanza.
- At L.A. Rams (11/7), saw action as a reserve at wide receiver and caught one pass for 14 yards. Extended the Titans' second touchdown drive with a 14-yard grab on third-and-four in the second quarter.
- Against New Orleans (11/14), started at wide receiver and hauled in one reception for 10 yards. Recovered the Saints' onside kick late in the fourth quarter which sealed the victory.
- Against Houston (11/21), led the team with a career-high 107 receiving yards on a career-best seven receptions. Kept the Titans' touchdown drive alive in the third quarter with an 16-yard reception on third-and-nine.
- At New England (11/28), started at wide receiver and tied for the team lead with two receptions for a team-high 25 yards with a touchdown. Cut the Patriots lead to 7-6 with a one-yard touchdown catch from Ryan Tannehill on third-and-one early in the second quarter.
- Against Jacksonville (12/12), started at wide receiver and posted three catches for 31 yards.
- At Pittsburgh (12/19), started at wide receiver and tied for the team lead with four catches for a team-best 32 receiving yards.
- Against San Francisco (12/23), played as a reserve at wide receiver and snared two receptions for 38 yards. Extended the Titans' first scoring drive with a 24-yard reception on third-and-15 in the third quarter.
- At Houston (1/9), played as a reserve at wide receiver and led the team with 78 receiving yards on four catches with a touchdown. Hauled in a 29-yard reception over the middle and between two defenders in the opening quarter. Snared a four-yard touchdown pass with 11 seconds remaining in the first half. Got open after Tannehill somehow eluded a sack and snagged a 36-yard completion on third-and-five in the fourth quarter.
- Against Cincinnati (1/22), saw action as a reserve at wide receiver in the divisional playoff match.

2020 (14/1, 1/0): Appeared in 14 games with one start at wide receiver as a rookie and caught three passes for 33 yards. Collected two special teams tackles on coverage units. Was inactive for two games. Saw action as a reserve in the postseason contest and caught two passes for 17 yards and led the team with a special teams tackle. Led or tied for the team lead in special teams tackles twice in 2020 (at HOU, vs. BAL). Made his NFL debut against Jacksonville (9/20/20). Made his first career start against Houston (10/18/20).

- Against Jacksonville (9/20), played as a reserve on special teams and at wide receiver in his first NFL contest.
- Against Buffalo (10/13), played significant snaps as a reserve at wide receiver and notched his first career NFL reception for seven yards.
- Against Houston (10/18), made his first career start at wide receiver and hauled in a two-point conversion in the fourth quarter. Increased the Titans' lead to 29-23 with a two-point conversion grab in the back of the endzone in the fourth quarter.
- At Baltimore (11/22), played as a reserve on special teams and caught one pass from Logan Woodside for seven yards on a fake punt in the second quarter.
- Against Detroit (12/20), played as a reserve on special teams. Notched a tackle on defense and a special teams stop on coverage units. Raced down the field as a gunner and stonewalled Jamal Agnew for a one-yard loss on a punt return in the third quarter. Sniffed out a fake punt and stuffed

- C.J. Moore one yard short of the first down in the fourth quarter.
- At Green Bay (12/27), saw action as a reserve at wide receiver and on special teams. Hauled in one pass for 19 yards.
- At Houston (1/3), played as a reserve at wide receiver and on special teams in the Titans' division-clinching victory. Notched a special teams tackle on coverage units.
- Against Baltimore (1/10), saw action as a reserve at wide receiver and caught two passes for 17 yards in his postseason debut. Registered a special teams tackle on coverage units.

COLLEGE:

- Appeared in 52 games with 36 starts and totaled 144 receptions for 2,226 yards with 16 touchdowns over four seasons at Indiana. Ranked sixth in school history in catches, seventh in yardage and touchdowns, and tied for seventh in 100-yard receiving games (six). Became the seventh Hoosier to reach 125 receptions and 2,000 yards.
- As a senior (2019), appeared in all 13 games and made 12 starts. Caught 42 passes for 572 yards and a team-high five touchdowns. Named as a William V. Campbell Trophy semifinalist.
- As a redshirt junior (2018), started all 12 games and made 42 catches for a team-leading 590 yards and four touchdowns. Named to the Biletnikoff Award Watch List.
- As a junior (2017), received a medical redshirt after suffering a seasonending injury in the season opener.
- As a sophomore (2016), saw action in all 13 games and made 12 starts.
 Made 54 receptions for 995 yards and six touchdowns, all of which were career-high marks. His 995 yards led the team and ranked seventh on Indiana's single-season list.
- As a freshman (2015), appeared in all 13 games and made six receptions for 69 yards and one touchdown.
- Graduated in December 2019 with a business marketing degree from Indiana.

- Attended Lake Mary (Fla.) High School where he was named first team all-state, all-district and All-Central Florida as a senior after he recorded 84 receptions for 1,853 yards and 21 touchdowns.
- Caught 52 passes for 826 yards and 13 scores as a junior.
- · Also lettered in track and field and lacrosse.
- Son of Amy and Jeff Nickel.
- Follow Westbrook-Ikhine on Twitter @nick_west15 and on Instagram @nickwestbrook15.
- · Born Nicholas Westbrook-Ikhine on March 21, 1997 in Lake Mary, Fla.

					NIC	K WE	STBR	00	K-IKI	line's	5 (AM	E-B	Y-GA	ME				
2020 Ten	nesse	e Titans			RE	CEIVING				2021 Ten	nesse	e Titans			RE	CEIVING			
Date		Орр.	W/L	P/S	No	Yds	Avg	Lg	TD	Date		Орр.	W/L	P/S	No	Yds	Avg	Lg	TD
Sept 14	@	Den	W	IA						Sept 12		Ari	L	р	1	10	10.0	10	0
Sept 20		Jax	W	р	0	0	-	0	0	Sept 19	@	Sea	W	р	1	6	6.0	6	0
Sept 27	@	Min	W	p	0	0	-	0	0	Sept 26		Ind	W	S	4	53	13.3	18t	1
Oct 13		Buf	W	p	1	7	7.0	7	0	Oct 3	@	NYJ	L	S	3	29	9.7	18	0
Oct 18		Hou	W	S	0	0	-	0	0	Oct 10	@	Jax	W	IA					
Oct 25		Pit	L	р	0	0	-	0	0	Oct 18		Buf	W	р	3	27	9.0	14	0
Nov 1	@	Cin	L	р	0	0	-	0	0	Oct 24		KC	W	р	0	0	-	0	0
Nov 8		Chi	W	р	0	0	-	0	0	Oct 31	@	Ind	W	р	2	16	8.0	11	1
Nov 12		Ind	L	р	0	0	-	0	0	Nov 7	@	LAR	W	р	1	14	14.0	14	0
Nov 22	@	Bal	W	р	1	7	7.0	7	0	Nov 14		NO	W	S	1	10	10.0	10	0
Nov 29	@	Ind	W	р	0	0	-	0	0	Nov 21		Hou	L	р	7	107	15.3	46	0
Dec 6		Cle	L	IA						Nov 28	@	NE	L	S	2	25	12.5	24	1
Dec 13	@	Jax	W	р	0	0	-	0	0	Dec 12		Jax	W	S	3	31	10.3	15	0
Dec 20		Det	W	р	0	0	-	0	0	Dec 19	@	Pit	L	S	4	32	8.0	12	0
Dec 27	@	GB	L	р	1	19	19.0	19	0	Dec 23		SF	W	р	2	38	19.0	24	0
Jan 3	@	Hou	W	р	0	0	-	0	0	Jan 2		Mia	W	S	0	0	-	0	0
Totals			11-5	14/1	3	33	11.0	19	0	Jan 9	@	Hou	W	р	4	78	19.5	36	1_
Playoffs										Totals			12-5	16/7	38	476	12.5	46	4
Jan 10		Bal	L	р	2	17	8.5	12	0	Playoffs									
Totals			0-1	1/0	2	17	8.5	12	0	Jan 22		Cin	L	р	0	0	-	0	0
										Totals			0-1	1/0	0	0	-	0	0
										I									

			NIC	K WES	STBRO	OK-IK	HINE	'S NFL	. STATI	STICS	•			
REGU	LAR SEASON				REC	EIVING				RUSH	IING			
Year	Team	GP	GS	No	Yds	Avg	Lg	TD	Att	Yds	Avg	Lg	TD	
2020	Tennessee	14	1	3	33	11.0	19	0	0	0	-	0	0	
2021	Tennessee	16	7	38	476	12.5	46	4	0	0	-	0	0	
NFL T	otals	30	8	41	509	12.4	46	4	0	0	-	0	0	
PLAY(OFFS Team	GP	GS	No.	REC	EIVING	١a	TD	l A++	RUSH	IING Ava	La	TD	

2020 Tennessee 1 0 2 17 8.5 12 0 0 0 0 0 0 0 0 0 0 2021 Tennessee 0 0 0 0 **NFL Totals** 17 8.5 12

Single-Game Highs

Receptions - 7 vs. Houston (11/21/21) Receiving Yards - 107 vs. Houston (11/21/21) Long Reception - 46 vs. Houston (11/21/21)

Receiving Touchdown - 1 (Four times, last at Houston 1/9/22)

Additional Career Statistics

Tackles - 1 (2020)

Special Teams Tackles - 2 (2020), 3 (2021)

Misc. Tackles - 1 (2020)

Two-Point Conversions - 1 reception (2020)

Playoff Single-Game Highs

Receptions - 2 vs. Baltimore (1/10/21) Receiving Yards - 17 vs. Baltimore (1/10/21) Long Reception - 12 vs. Baltimore (1/10/21)

Additional Career Playoff Statistics

Special Teams Tackles - 1 (2020)



20 JORDAN WILKINS

RUNNING BACK • 6'1" • 212 LBS • COLLEGE: MISSISSIPPI

ACQUIRED: FREE AGENT - 2021 • NFL EXPERIENCE (NFL/TITANS): 5/1

HOMETOWN: CORDOVA, TENN.

GAMES PLAYED/GAMES STARTED: 50/4 (PLAYOFFS: 2/0)

PRO: The Titans signed Jordan Wilkins to the practice squad on Dec. 8, 2021 to help bolster the depth and experience of the running backs group and to contribute on special teams. As a Titan in 2021, he appeared in one contest on special teams. Prior to arriving in Tennessee, the 6-foot-1-inch, 212-pounder appeared in 49 games with four starts over four seasons with the Indianapolis Colts (2018-21), and recorded 951 rushing yards on 195 attempts with four touchdowns, as well as 35 receptions for 233 yards. The Ole Miss product also spent a portion of the 2021 season on the Jacksonville Jaguars' practice squad. The Cordova, Tenn., native was originally selected by the Colts in the fifth round (169th overall) of the 2018 NFL Draft.

CAREER HIGHLIGHTS:

- In 2020 while with the Colts, Wilkins established career-best marks in carries (84), rushing yards (308), and receiving yards (105). He also set single-game career highs in carries (20) and rushing yards (89) while adding one rushing touchdown at Detroit (11/1/20).
- In 2018, Wilkins appeared in all 16 games for the Colts and was one of five rookies to start the season opener.

TITANS TIDBITS:

- Wilkins participated in the NFL's My Cause, My Cleats initiative and represented the Crohn's and Colitis Foundation in honor of his cousin, Micah, who is battling the disease.
- Wilkins nickname in college was Duece Duece.
- Wilkins' go to Karaoke song is "Thriller" by Michael Jackson.

CAREER TRANSACTIONS:

- The Cordova, Tenn., native was originally selected by the Indianapolis Colts in the fifth round (169th overall) of the 2018 NFL Draft.
- Waived by the Colts on Oct. 30, 2021.
- Signed by the Jacksonville Jaguars to their practice squad on Nov. 8, 2021.
- Waived by the Jaguars from their practice squad on Dec. 7, 2021.
- Signed by the Titans to their practice squad on Dec. 8, 2021.
- Activated from the practice squad to the active roster standard elevation on Jan. 8, 2022.

SEASON RECAPS:

2021 (4/0 - Indianapolis; 1/0 - Tennessee): Saw action in one contest with the Titans after being signed as a free agent on Dec. 8. Spent four regular season games and the postseason contest on the Titans' practice squad. Appeared in four games for the Colts and was inactive for three contests. Posted one kickoff return for 17 yards and notched a special teams tackle before being released by the Colts on Oct. 30.

- At Tennessee (9/26), had one kickoff return for 17 yards and recorded a special teams tackle as a member of the Colts.
- At Houston (1/9), made his Titans debut as a reserve on special teams.

2020 (15/0 - Indianapolis): Appeared in 15 games as a reserve. Tallied 84 carries for 308 yards and one touchdown, 12 receptions for 105 yards and one kickoff return for three yards.

- Against Minnesota (9/20), rushed nine times for 40 yards.
- At Detroit (11/1), rushed for a career-high 89 yards on a career-high 20 attempts and added one rushing touchdown.

2019 (14/1 - Indianapolis): Saw action in 14 games with one start and totaled 51 carries for 307 yards and two touchdowns to go along with seven

receptions for 43 yards.

- At Tennessee (9/15), led the team with 82 rushing yards on five attempts, including a career-long 55-yard rush in the fourth quarter that helped set up the game-winning touchdown.
- At New Orleans (12/26), rushed for 10 yards on three carries with a touchdown.
- Against Carolina (12/22), rushed for a season-high 84 yards on nine carries with a touchdown. It was the first time in his career that he scored in back-to-back games.

2018 (16/3, 2/0 - Indianapolis): Appeared in all 16 games with three starts and had 60 carries for 336 yards with a touchdown. Posted 16 receptions for 85 yards during his rookie campaign. Made his NFL postseason debut appearing in two games.

- Against Cincinnati (9/9), became one of five NFL rookies to start in Week One. Rushed for 40 yards on 14 attempts and caught three passes for 21 vards.
- Against Jacksonville (11/11), had one rushing attempt that went for a then career-long 53 yards.
- Against Tennessee (11/18), scored his first career NFL touchdown on an 18-yard run. Finished the game with 30 rushing yards on four attempts with the touchdown.
- At Houston (1/5), made is NFL postseason debut rushing for nine yards on two carries.

COLLEGE:

- Played in 38 games at Ole Miss (2014-17) and rushed for 1,751 yards on 279 attempts and scored 14 touchdowns while also hauling in 32 receptions for 322 yards and one receiving touchdown.
- As a senior (2017), started all 12 games as primary running back and carried the ball 155 times for 1,011 yards with nine touchdowns. Became just the fifth Rebel to surpass the 1,000-yard mark and his 1,011 rushing yards ranks fifth all-time on Ole Miss single season charts.
- As a junior (2016), did not see any action after being ruled ineligible in the preseason.
- As a sophomore (2015), played in every game with two starts at running back. Finished fourth on team with 379 rushing yards and third on the squad with four rushing touchdowns. Posted five catches for 75 yards. Helped the Rebel offense shatter the majority of single-season school records, including total yards, points, touchdowns and passing yards.
- As a freshman (2014), played in every game at running back and on special teams. Finished second on team with 361 rushing yards on 52 attempts scoring one touchdown, while adding a six-yard catch and a 31-yard touchdown pass.
- Majored in recreation administration at Ole Miss.

- Attended St. Benedict at Auburndale High School in Memphis, Tenn., where he became a consensus four-star prospect.
- Was a three-time Division 2-AA all-state selection by the Tennessee Sports Writer Association.
- Rushed for 1,041 yards and 14 touchdowns in just seven games as a senior before suffering a season-ending knee injury.
- Has a son, Kylo Jrue Wilkins.
- His father played football at UT-Martin and his older brother, Trey, played wide receiver at Vanderbilt.
- Follow Wilkins on Instagram at @jordanwilkins20.
- Born Jordan Wilkins on July 18, 1994 in Cordova, Tenn.

							JO	R	DA	N	WIL	.KII	NS	ľΤ	TANS (GAN	IE-	BY-	GAI	ME								
2021 Te	nnes	ssee Tit	ans			RU	SHING				R	ECEIVII	NG		Playoffs													
Date		Орр	W/L	P/S	Att	Yds	Avg	Lg	TD	No	Yds	Avg	Lg	TD	Jan 22	Cin	L	PS										
Dec 12		Jax	W	PS			_	_				_			Totals		0-0	0/0	0	0	-	0	0	0	0	-	0	0
Dec 19	@	Pit	L	PS																								
Dec 23		SF	W	PS																								
Jan 2		Mia	W	PS																								
Jan 9	@	Hou	W	р	0	0	-	0	0	0	0	-	0	0														
Totals			4-1	1/0	0	0	-	0	0	0	0		0	0														

INDRAN WILKING, NEL STATISTICS

				JUKL	JAN W	ILKIN	9 M	L SIAI		•				
REGU	LAR SEASON				RUSI	HING				RECE	IVING			
Year	Team	GP	GS	No	Yds	Avg	Lg	TD	Att	Yds	Avg	Lg	TD	
2018	Indianapolis	16	3	60	336	5.6	53	1	16	85	5.3	17	0	
2019	Indianapolis	14	1	51	307	6.0	55	2	7	43	6.1	11	0	
2020	Indianapolis	15	0	84	308	3.7	22	1	12	105	8.8	24	0	
2021	Indianapolis	4	0	0	0	-	0	0	0	0	-	0	0	
2021	Tennessee	1	0	0	0	-	0	0	0	0	-	0	0	
NFL T	otals	50	4	195	951	4.9	55	4	35	233	6.7	24	0	
PLAY	OFFS				RI	JSHING			RE	ECEIVING	3			
Year	Team	GP	GS	No	Yds	Avg	Lg	TD	Att	Yds	Avg	Lg	TD	
2018	Indianapolis	2	0	2	9	4.5	6	0	0	0	-	0	0	
NFL T	otals	2	0	2	9	4.5	6	0	0	0	-	0	0	

Single-Game Highs

Rushes - 20 at Detroit (11/1/20)

Rushing Yards - 89 at Detroit (11/1/20)

Long Rush - 55 at Tennessee (9/15/19)

Rushing Touchdowns - 1 (Four times, last at Detroit 11/1/20)

Receptions - 3 (Three times, last vs. Tennessee 11/29/20)

Receiving Yards - 35 vs. Tennessee (11/29/20)

Long Reception - 24 at Detroit (11/1/20)

Additional Statistics

Kickoff Returns - 1 for 7 yards (2018); 1 for 15 yards (2019); 1

for 3 yards (2020); 1 for 17 yards (2021)

Special Teams Tackles - 1 (2019), 2 (2020), 1 (2021)

Playoff Single-Game Highs

Rushes - 2 at Houston (1/5/19)

Rushing Yards - 9 at Houston (1/5/19)

Long Rush - 6 at Houston (1/5/19)

Additional Playoff Statistics

Kickoff Returns - 1 for 11 yards (2018)



39 CHRIS WILLIAMSON

CORNERBACK • 6'0" • 205 LBS • COLLEGE: MINNESOTA

ACQUIRED: FREE AGENT - 2022 • NFL EXPERIENCE (NFL/TITANS): 1/1

HOMETOWN: ATLANTA, GA.

GAMES PLAYED/GAMES STARTED: 5/1 (PLAYOFFS: 0/0)

PRO: The Titans signed free agent Chris Williamson during the 2022 offseason to add depth to the defensive backs room. The 6-foot, 205-pounder has appeared in five career games with one start and recorded five tackles. The Atlanta, Ga., native was originally drafted by the New York Giants in the seventh round (247th overall) of the 2020 NFL Draft and has also spent time with the Atlanta Falcons and Detroit Lions. He recorded 91 tackles, 3.5 sacks, 7.5 tackles for loss, two interceptions, nine passes defensed and one forced fumble in 24 games over two seasons at the University of Minnesota (2018-19).

TITANS TIDBITS:

- Williamson's brother, Kendall, played defensive back at Stanford.
- Williamson shares a special bond with 12-year NFL veteran defensive back Ray Buchanan. Williamson's parents, Bethel and Ursula, saw Buchanan at CES gym in Duluth, Ga., when he was working with his own son, Ray Jr., over 10 years ago and asked Buchanan if he would be willing to work with their sons, Chris and his younger brother Kendall, who were in junior high at the time. "He's been a second father to me...He's had a huge impact on my life," Williamson said. "He's not just an old player watching over me."

CAREER TRANSACTIONS:

- The Atlanta, Ga., native was originally drafted by the New York Giants in the seventh round (247th overall) of the 2020 NFL Draft.
- Waived by the Giants on Sept. 5, 2020 and signed to the team's practice squad a day later.
- Waived by the Giants on Dec. 3, 2020.
- Signed by the Atlanta Falcons to the team's practice squad on Dec. 9, 2020
- Waived by the Falcons on Aug. 31, 2021 and signed to the team's practice squad a day later.
- Waived by the Falcons on Nov. 30, 2021.
- Signed by the Falcons to the team's practice squad on Dec. 2, 2021.
- Waived by the Falcons on Dec. 7, 2021.
- Signed by the Detroit Lions to the team's practice squad on Dec. 14, 2021.
- Waived by the Lions on Dec. 28, 2021.
- Signed by the Titans on Jan. 11, 2022.

SEASON RECAPS:

2021 (5/1 - Atlanta; 0/0 - Detroit; 0/0): Spent majority of the season on the Falcons' practice squad. Appeared in five games with one start and tallied five tackles for the club. Spent Weeks 15-17 on the Lions' practice squad.

- Against N.Y. Jets (10/10), made his NFL debut and recorded two tackles.
- At Miami (10/24), logged his first career start and notched a career-high three tackles.

2020 (0/0 - N.Y. Giants; 0/0 - Atlanta): Spent majority of the season on the Giants' practice squad. Spent Weeks 15-17 on the Falcons' practice squad.

COLLEGE:

- In two seasons at Minnesota (2018-19), Williamson appeared in 24 games with 13 starts and tallied 91 tackles, 7.5 tackles for loss, 3.5 sacks, two interceptions, nine passes defensed and one forced fumble for the Golden Gophers. Williamson transferred to Minnesota from Florida where he saw action in 14 games and logged five tackles for the Gators (2015-16).
- As a senior (2019), played in all 13 games and made nine starts.
 Recorded 57 tackles, four tackles for loss and 2.5 sacks, all of which set


career-high marks. Added one interception returned for a touchdown and three passes defensed.

- As a junior (2018), saw action in 11 games and amassed 34 tackles, 3.5 tackles for loss, one sack, one interception, a career-high five passes defensed and one forced fumble in his first season for Minnesota.
- Transferred from Florida to Minnesota and sat out the 2017 season.
- As a sophomore (2016), appeared in nine games and tallied five tackles for the Gators.
- As a freshman (2015), saw action in five contests as a reserve and on special teams.
- · Majored in communications at Minnesota.

- Attended Gainesville (Ga.) High School where he earned Class 5A All-State honoree recognition as a senior.
- As a senior, recorded 76 receptions for 1,402 yards and 20 touchdowns, and added 47 tackles and one interception at defensive back on defense.
 Son of Bethel and Ursula Williamson.
- · Has one brother, Kendall.
- Follow Williamson on Twitter @chris will8 and on Instagram @cwill6ix.
- Born Christopher Williamson on May 19, 1997 in Atlanta, Ga.

CHRIS WILLIAMSO	N'S GAME-BY-GAME
2021 Atlanta Falcons Date Opp W/L P/S Tot Solo Asst Sk - Yds QBP TFL Int-Yds-TD PD FF FR-Yds SpT Sept 12 Phi L PS Sept 12 PS L PS Sept 26 @ NYG W PS Sept 26 PS	Oct 31 Car L PS Nov 7 @ NO W PS Nov 14 @ Dal L p 0 0 0 0.0 0.0 0 0 0 0 0 0 0 0 0 0 Nov 18 NE L p 0 0 0 0.0 0.0 0 0 0 0 0 0 0 0 0 0 Nov 28 @ Jax W p 0 0 0 0.0 0.0 0 0 0 0 0 0 0 0 0 0
Oct 3 Was L PS Oct 10 NYJ W p 2 2 0 0.0 0.0 0 0 0 0 0 0 0 0 0 0 0 Oct 24 @ Mia W S 3 2 1 0.0 0.0 0 0 0 0 0 0 0 0 0 0 0	Dec 5 TB L PS Waived by the Falcons on Dec. 7, 2021. Totals 6-8 5/1 5 4 1 0.0 0.0 0 0 0 0 0 0 0 0 0 0

				CH	RIS	WIL	LIA	MSC	N'S	NFL	ST	ATIS	TIC	S					
REGU	LAR SEASON	ı		TACI	KLES						INT	ERCE	PTIOI	NS		FUN	/BLE	S	
Year	Team	GP	GS	Tot	Solo	Asst	Sk	Yds	QBP	TFL	No	Yds	Lg	TD	PD	FF	FR	Yds	SpT
2020	NYG/ATL					Р	ractic	e Squ	ad										-
2021	Atlanta	5	1	5	4	1	0.0	0.0	0	0	0	0	0	0	0	0	0	0	0
NFL T	otals	5	1	5	4	1	0.0	0.0	0	0	0	0	0	0	0	0	0	0	0
	e-Game Highs es - 3 at Miami		4/21)																



MALIK WILLIS

QUARTERBACK • 6'1" • 219 LBS • COLLEGE: LIBERTY

ACQUIRED: 3RD ROUND - 2022

NFL EXPERIENCE (NFL/TITANS): ROOKIE • HOMETOWN: ATLANTA, GA.

GAMES PLAYED/GAMES STARTED: 0/0 (PLAYOFFS: 0/0)

PRO: The Titans selected Malik Willis in the third round (86th overall) of the 2022 NFL Draft. The 6-foot-1-inch, 219-pound signal caller possesses a dynamic skill set that includes a strong, accurate arm and elusiveness as a runner. A native of Atlanta, Ga., he spent three total years at Liberty, including a 2019 redshirt campaign, after transferring from Auburn. During his two seasons as Liberty's starting signal caller, he directed the Flames to two bowl victories and led the FBS with 74 total passing (47) and rushing (27) touchdowns. He was the third quarterback drafted in 2022 after the Titans traded up four spots in the third round to select him.

CAREER HIGHLIGHTS:

• In his final season at Liberty in 2021, Willis led the Flames to an 8-5 record and a bowl win. He completed 207 of 339 passes for 2,857 yards and 27 touchdowns to go along with 197 rushing attempts for 878 yards and 13 touchdowns.

TITANS TIDBITS:

- In recognition of his stellar play on the field and outstanding character off the gridiron, Willis was named the 2021 Bobby Bowden Trophy winner. The award is presented annually to "a college football player who epitomizes a student-athlete of faith and conducts himself as an exemplary model in the classroom, on the field, on the campus and in the community." The other two finalists for the 2021 award were Georgia kicker/punter Jake Camarda and Michigan defensive end Aidan Hutchinson.
- Willis' uncle James Anderson was a linebacker who played 10 seasons in the NFL, including time in 2014 with the Titans. Anderson also played with the Panthers (2006-12), Bears (2013) and Saints (2015). Willis' cousin Nigel Warrior was a defensive back at the University of Tennessee (2016-19) before playing in the NFL for the Ravens (2020) and Seahawks (2021).
- Willis says that one of his bucket list goals is to one day win the Walter Payton NFL Man of the Year Award.
- Off the field, Willis enjoys playing video games and lists Call of Duty, Madden NFL, NBA2K and FIFA as his favorites.

CAREER TRANSACTIONS:

 The Atlanta, Ga., native was selected by the Titans in the third round (86th overall) of the 2022 NFL Draft.

COLLEGE:

• Played two seasons at Liberty after spending his first two collegiate seasons at Auburn. In four total seasons, he appeared in 38 games with 23 starts, completing 388 of 618 passes for 5,186 yards and 48 touchdowns with 18 interceptions. He also rushed for 2,131 yards and 29 touchdowns on 366 career rushing attempts. His 74 total passing and rushing touchdowns from 2020 to 2021 ranked first among all FBS players. His record in 23 career starts was 17-6, all with Liberty, including two bowl victories.

AS A SENIOR (2021), started all 13 games at quarterback. Completed 207 of 339 passing attempts for 2,857 yards and 27 touchdowns, and he also led Liberty in rushing with 878 yards and 13 touchdowns on 197 carries. Honors included Bobby Bowden Trophy, Davey O'Brien National Quarterback Award semifinalist, Maxwell Award semifinalist, Phil Steele Postseason All-Independent first team and 2022 Reese's Senior Bowl invitation. His 3,736 total offensive yards ranked second in program history for a single season. Broke his own single-season school record with 40 total touchdowns. Ranked eighth in the country in points responsible for (242/18.6 per game), 18th in passing touchdowns, 20th in total offense

(287.7 yards per game) and 20th in passing yards per completion (13.83).

- Against Old Dominion (9/18), passed for 242 yards and four touchdowns while adding 77 rushing yards and two rushing touchdowns.
- At UAB (10/2), passed for 287 yards and one touchdown and rushed 15 times for 144 yards and a pair of touchdowns.
- At Louisiana-Monroe (10/16), rushed for a season-high 157 yards with two touchdowns.
- Against UMass (10/30), passed for a season-high 307 yards and four touchdowns.
- Against Army (11/27), passed for 305 yards and one touchdown and added 37 rushing yards with one rushing score.
- Against Eastern Michigan (12/18), named the MVP of the LendingTree Bowl, finishing the game with five total touchdowns (three passing, two rushing) and 289 yards of total offense (231 passing, 58 rushing).
- AS A JUNIOR (2020), started all 10 games in which he played in his first season as Liberty's quarterback after sitting out 2019 due to transfer rules. Won each of his first seven career starts. Completed 170 of 265 passes for 2,260 yards, 20 touchdowns and six interceptions. Added 141 rushing attempts for 944 yards and 14 touchdowns. Had at least one rushing touchdown in eight of his 10 games. Led all FBS quarterbacks in rushing yards and touchdowns. Other national rankings included eighth in points responsible for (204) and points responsible for per game (20.4); ninth in total offense (320.4 yards per game); 11th in total touchdowns (14); 17th in passing efficiency (156.2); and 16th in passing touchdowns.
- At Western Kentucky (9/19), rushed for a career-high 168 yards and three touchdowns during his first collegiate start. His 168 rushing yards were the most in program history in a single game by a Liberty quarterback.
- Against Southern Miss (10/24), passed for a career-high 345 yards and tied a program record with a career-high six passing touchdowns.
- Against Western Carolina (11/14), passed for 306 yards and three touchdowns and added 97 rushing yards and a pair of rushing touchdowns.
- At Syracuse (10/17), led the Flames to their first-ever win over an ACC opponent, completing 16-of-20 pass attempts for 182 yards and a touchdown, while rushing for 58 yards and a touchdown.
- At Virginia Tech (11/7), guided the Flames to their first-ever win over the Hokies, passing for 217 yards and three touchdowns while rushing for 108 yards and a score.
- Against Coastal Carolina (12/26), named the FBC Mortgage Cure Bowl MVP after leading the Flames to the program's first-ever win over a national ranked FBS team (No. 9/11). Finished the contest completing 19 of 29 attempts for 220 yards, while rushing for 137 yards and four touchdowns.
- Redshirted under transfer rules during his first year at Liberty in 2019.
- **AS A SOPHOMORE (2018),** appeared in eight games at Auburn, completing five of his seven pass attempts for 24 yards. Added 12 rushing attempts for 88 yards and one touchdown.
- Against Mississippi State (9/30), scored his first career touchdown on a 67-yard run.
- Against Liberty (11/17), recorded a 16-yard rushing touchdown for the Tigers.
- **AS A FRESHMAN (2017),** saw action in seven games at Auburn, completing six of his seven pass attempts for 45 yards and one touchdown. Added 16 rushing attempts for 221 yards and a score.
- At Arkansas (10/21), completed his first collegiate touchdown pass (four yards to Devan Barrett) and added a 48-yard rushing attempt.
- Graduated from Liberty in December 2020 with a degree in interdisciplinary

studies with a focus in business and sports management. He entered the NFL in 2022 three classes from receiving an MBA.

PERSONAL:

- Attended Roswell (Atlanta, Ga.) High School as a senior after transferring from Westlake (Atlanta, Ga.) High School.
- Led the Roswell Hornets to the Class 7A state title game as a senior. Passed for 2,562 yards, rushed for 1,033 yards, and accounted for 37 total touchdowns. Named Class 7A AJC offensive player of the year and first-team All-State.
- Also played high school baseball as a shortstop, third baseman, catcher and pitcher.
- Son of Shastca Grier and Harold Willis with one brother and one sister.
- Follow Willis on Twitter and Instagram at @malikwillis.
- Follow Willis on Tiktok at @malikwillisQB.
- Born Malik Antonio Willis on May 25, 1999 in College Park, Ga.

				MAL	IK W	ILLIS	' COL	LEGE	STAT	ISTIC	S				
						F	PASSING					R	USHING		
Year	Team	GP/GS	Att	Cmp	Pct	Yds	Yd/Att	TD	INT	Lg	Att	Yds	Avg.	Lg	TD
2017	Auburn	7/0	7	6	85.7	45	6.42	1	0	37	16	221	13.8	67	1
2018	Auburn	8/0	7	5	71.4	24	3.43	0	0	7	12	88	7.3	30	1
2019	Liberty	0/0				F	Redshirt S	Season							
2020	Liberty	10/10	265	170	64.2	2,260	8.53	20	6	83	141	944	6.7	67	14
2021	Liberty	13/13	339	207	61.1	2,857	8.43	27	12	70	197	878	4.5	56	13
Colle	ge Totals	38/23	618	388	62.7	5,186	8.39	48	18	83	366	2,131	5.8	67	29

Single-Game Highs

Attempts - 46 vs. Army (11/27/21)

Completions - 24 (Three times, last vs. Army 11/27/21)


Passing Yards - 345 vs. Southern Mississippi (10/24/20)

Touchdown Passes - 6 vs. Southern Mississippi (10/24/20) Long Completion - 83t vs. Western Carolina (11/14/20) Rushing Attempts - 27 at Mississippi (11/6/21)

Rushing Yards - 168 at Western Kentucky (9/19/20)

Rushing Touchdowns - 4 at Coastal Carolina (12/26/20)

Rushing Long - 67 (Twice, last vs. Florida International 9/26/20)



2 ROBERT WOODS

WIDE RECEIVER • 6'0" • 195 LBS • COLLEGE: SOUTHERN CALIFORNIA ACQUIRED: TRADE (LAR) - 2022 • NFL EXPERIENCE (NFL/TITANS): 10/1

HOMETOWN: GARDENA, CALIF.

GAMES PLAYED/GAMES STARTED: 125/115 (PLAYOFFS: 6/6)



Super Bowl: 2021

PRO: The Titans acquired veteran wide receiver Robert Woods in a trade with the Los Angeles Rams during the 2022 offseason. The 6-foot, 195-pounder brings a complete skill set to his position, excelling in route running, making contested catches, and he is considered one of the best blocking receivers in the league. Woods entered the league as a second-round pick of the Buffalo Bills in the 2013 NFL Draft out of Southern California and spent his first four NFL seasons with the club. In 2017, he joined the Rams as an unrestricted free agent and collected 367 receptions for 4,626 yards with 23 receiving touchdowns in the last five seasons with the team.

CAREER HIGHLIGHTS:

- In 2020, Woods tied a career-best with 90 receptions for 936 yards with six touchdowns.
- In 2019, Woods notched a career-high-tying 90 catches for 1,134 yards and two touchdowns.
- In 2018, Woods posted 86 receptions for a career-high 1,219 yards with six touchdowns in his first season with the Los Angeles Rams.

TITANS TIDBITS:

- Woods' father and grandfather (both also named Robert) played football at Grambling State.
- In the spring of 2012, Woods and 15 of his Southern California teammates spent five days in Haiti building homes and assisting those in need.
- Woods is re-united with Titans wide receivers coach Rob Moore who was his coach with Buffalo in 2014. Titans offensive coordinator Todd Downing was also on the Bills' staff.

CAREER TRANSACTIONS:

- The Gardena, Calif., native was selected by the Buffalo Bills in the second round (41st overall) of the 2013 NFL Draft.
- Signed by the Los Angeles Rams as an unrestricted free agent on March 9, 2017.
- Traded by the Rams to the Titans for a 2023 sixth-round draft pick on March 20, 2022.

SEASON RECAPS:

2021 (9/9, 0/0 - L.A. Rams): Started the first nine games of the season at wide receiver and snared 45 receptions for 556 yards with four touchdowns. Placed on injured reserve on Nov. 24 and missed the final eight regular season games and the postseason contests.

- Against Arizona (10/3), posted four receptions for 48 yards with a 14-yard touchdown catch in the fourth quarter.
- At Seattle (10/7), caught a team-high 12 passes for 150 receiving yards.
- Against Tennessee (11/7), snared seven receptions for 98 yards.

2020 (16/16, 2/2 - L.A. Rams): Named a captain for the first time in his career. Started all 16 regular season games at wide receiver and finished with 936 receiving yards, tied his single-season receptions records with 90 catches and scored a season-high eight touchdowns.

- Against Dallas (9/13), recorded six receptions for 105 yards.
- At Buffalo (9/27), caught five receptions for 74 yards with a long of 31 yards. Rushed for 30 yards on three attempts.
- At Miami (11/1), caught seven passes for 85 yards with one touchdown.

 At The seven passes for 85 yards with one touchdown.
- At Tampa Bay (11/23), recorded 130 yards receiving on a team-high 12 receptions and scored one touchdown. Hauled in a 35-yard strike in the final seconds of the first half to set up a 38-yard field goal as time expired in the second quarter.

- At Arizona (12/6), led the team with 10 receptions and 85 receiving yards.
- At Seattle (1/9), caught four passes for 48 yards with one touchdown in the wild card round.

2019 (15/15 - L.A. Rams): Started 15 games at wide receiver and ranked second on the team with a career-high-tying 90 receptions and 1,134 receiving yards. His 90 receptions was good for the eighth-best single-season output in franchise history. He became the first Rams player to have consecutive seasons with over 1,000 receiving yards since Torry Holt finished a run of eight-straight seasons from 2000-2007. Was inactive for one contest.

- At Carolina (9/8), hauled in eight receptions for a team-high 70 yards.
- Against Tampa Bay (9/29), grabbed a season best 13 receptions for 164 yards. Entered the top-20 in franchise history with 2,307 receiving yards.
- At Pittsburgh (11/10), caught seven passes for 95 yards with a long of 24 vards.
- Against Baltimore (11/25), caught six passes for 97 yards with a long of 38 yards.
- At Arizona (12/1), snared in a career-best 172 receiving yards on 13 receptions with a long of 48 yards.
- Against Seattle (12/8), posted in seven receptions for 98 yards with his first touchdown of the season.
- At San Francisco (12/21), hauled in eight receptions for 117 yards with a long of 29 yards.

2018 (16/16, 3/3 - L.A. Rams): Started all 16 regular season games at wide receiver and finished with a career-high 1,219 receiving yards, a then career-best 86 receptions with a career-high-tying six touchdowns. Averaged 14.2 yards per reception and proved his versatility by totaling 157 rushing yards on 19 carries and one rushing touchdown. Started all three postseason games and notched 17 receptions for 172 yards.

- Against L.A. Chargers (9/23), led the team in receptions (10), receiving yards (104) and touchdowns (two). Marked his first 100-plus yard game of the season, the sixth career and also his third career multi-touchdown game.
- Against Minnesota (9/27), caught all five targets for 101 yards and one touchdown. Had his longest reception of the season (36 yards).
- At Seattle (10/7), recorded five receptions for a team-leading 92 yards and tallied a career-long 56-yard rush.
- At Denver (10/14), led the team with seven receptions and 109 receiving yards.
- At San Francisco (10/21), recorded his 300th career reception. Led the team in receptions (five) and receiving yards (78) with a long of 32 yards.
- Against Seattle (11/11), tallied four receptions for 89 yards, while setting a single-season career high with 832 reception yards.
- At Detroit (12/2), led the team with five receptions and 67 receiving yards. Posted an eight-yard touchdown reception.
- At Chicago (12/9), led the team with seven receptions and 61 receiving yards. Eclipsed 1,000 total receiving yards for the first time in his career.
- At Arizona (12/23), led the team in receptions (six) and reception yards (89) with a long of 39 yards, which was a touchdown. Rushed the ball twice for 15 yards with the first rushing touchdown of his career.
- Against Dallas (1/12), led the team in receptions (six) and reception yards (69) in the divisional round.
- Against New England in Super Bowl LIII (2/3), totaled five receptions for 70 yards.

2017 (12/11, 1/1 - L.A. Rams): Saw action in 12 games with 11 starts in his first season with the Rams. Finished the regular season with a then

career-high 781 receiving yards on 56 catches with five touchdowns. Was from Southern California. inactive for three contests and did not play in the regular season finale.

- At San Francisco (9/21), hauled in six receptions for 108 yards with a long 31-yard reception. It marked his fourth 100-plus yard receiving game of his
- At N.Y. Giants (11/5), snared two touchdowns on 70 receiving yards. Notched his first multi-touchdown game of his career. Converted a thirdand-33 with a 52-yard touchdown reception, only the third, third-and-30+ conversion since 1991.
- · Against Houston (11/12), registered eight receptions for 171 yards and two touchdowns. Hauled in the third-longest reception in franchise history, a 94-vard touchdown reception from Jared Goff.
- At Seattle (12/17), grabbed six passes for 45 yards with a one-yard touchdown pass.
- Against Atlanta (1/6), led the team with nine receptions (nine) and 142 receiving yards in the wild card matchup. His 142 receiving yards are the fourth-highest output in a single postseason game in Rams history.

2016 (13/10 - Buffalo): Played in 13 games with 10 starts and led the Bills with 613 receiving yards, while finishing second on the squad with 51 receptions. Was inactive for three contests.

- At New England (10/2), hauled in seven receptions for 89 yards.
- · Against San Francisco (10/16), caught five passes for 44 yards and a touchdown.
- At Seattle (11/7), notched a then career-high 10 receptions for 162 yards.

2015 (14/9 - Buffalo): Saw action in 14 games with nine starts at wide receiver and registered 47 receptions for 552 yards and three touchdowns. Placed on injured reserve on Dec. 22 and missed the final two regular season games.

- · Against New England (9/20), hauled in three passes for 60 yards and one touchdown.
- At Jacksonville (10/25), tied a then career-high with nine receptions for 84 yards with a touchdown.
- At Philadelphia (12/13), collected five receptions for 106 yards.

2014 (16/15 - Buffalo): Played in all 16 games with 15 starts at wide receiver and notched 65 receptions for 699 yards with five touchdowns.

- Against New England (10/12), led the Bills with seven receptions for 78 vards and one touchdown.
- Against N.Y. Jets (11/24), set then career-highs with nine catches for 118 yards with a touchdown reception.
- At Oakland (12/21), posted seven catches for 52 yards with a 30-yard touchdown reception.

2013 (14/14 - Buffalo): Started all 14 games he played in as a rookie and became the first Bills rookie receiver with 40 receptions since 2004. Led the team in receiving yards three times. Was inactive for two contests.

- · Against New England (9/8), caught his first career touchdown on an 18-yard reception from E.J. Manuel.
- Against Baltimore (9/29), led the Bills with 80 receiving yards on four catches with a touchdown.
- At Jacksonville (12/15), set then career highs with five receptions for 82 yards with his third touchdown of the season. All five of his receptions resulted in first downs.

COLLEGE:

- · Started all 38 games in his three-year career at Southern California and finished his career as the Trojans' all-time leader with 252 receptions. Ranked eighth in program history with 2,930 receiving yards and second with 32 receiving touchdowns.
- Set the Trojans all-time record for most receptions in a game with 17 catches against Minnesota (9/3/11).
- · As a junior (2012), saw action in all 13 games and registered 76 receptions for 846 yards with 11 touchdowns.
- As a sophomore (2011), started all 12 games and collected 111 catches for 1,292 yards with 15 touchdowns. Led the Pac-12 with 9.3 receptions per game.
- As a true freshman (2010), started all 13 games and posted a team-best 65 receptions for 792 yards with six touchdowns. Returned 38 kickoffs for 971 yards with a score. His 1,817 all-purpose yards set a Trojans' freshman season record. Was named the Pac-10's Offensive Freshman of the Year and became the first true freshman to start the season opener at wide receiver in the post-World War II era.
- Graduated with a bachelor's degree in policy, planning and development

- · Attended Serra (Gardena, Calif.) High School where he played wide receiver and defensive back.
- As a senior (2009), was a member of the 2009 USA Today All-USA first team after tallying 15 touchdowns and more than 1,100 receiving yards. Added eight interceptions on defense, while helping the school to a 15-0 record and the California Division III championship.
- As a junior (2008), posted 81 receptions for 1,378 yards with 19 touchsdowns on offense, while recording 87 tackles and seven interceptions (two returned for touchdowns) on defense. Returned five kickoffs and two punts for touchdowns while leading Serra to CIF Northwest Division finals.
- As a sophomore (2007), had 45 receptions for 801 yards with 12 touchdowns to go along with 273 rushing yards. Notched 81 tackles and nine interceptions on defense.
- · Also ran track at Serra, where he won the CIF Division IV 200 and 400meter races and was a member of the winning 1,600-meter relay team.
- Was the 2009 and 2010 South Bay Daily Breeze All-South Bay Track Athlete of the Year. Recorded bests of 21.01 in the 200 (fourth fastest in the nation in 2010) and 46.17 in the 400 (second fastest in the nation in 2010), plus a 45.8 split in the 1,600-meter relay.
- Follow Woods on Twitter at @robertwoods and on Instagram at @ robertw10ds.
- Born Robert Thomas Woods on April 10, 1992 in Gardena, Calif.

						RO	BERT	· WO	ODS'	GAN	IE-	BY-	GA	ME					
2013 Buffa	alo B	ills				RECEIVING				2016 Buf					RI	ECEIVING			
Date		Орр.	W/L	P/S	No	Yds	Avg	Lg	TD	Date		Орр.	W/L	P/S	No	Yds	Avg	Lg	TD
Sept 8		NE	L	S	1	18	18.0	18t	1	Sept 11	@	Bal	L	S	4	20	5.0	9	0
Sept 15	@	Car	W	S	4	68	17.0	28	0	Sept 15		NYJ	L	S	1	10	10.0	10	0
Sept 22 Sept 29	@	NYJ Bal	L W	S S	2 4	35 80	17.5 20.0	29 42t	0	Sept 25 Oct 2	@	Ari NE	W	S S	6 7	51 89	8.5 12.7	24 23	0
Oct 3	@	Cle	L	S	5	64	12.8	24	0	Oct 9	@	LAR	W	S	2	26	13.0	17	0
Oct 13	Ü	Cin	Ĺ	S	2	9	4.5	6	Ő	Oct 16	_	SF	W	S	5	44	8.8	18	1
Oct 20	@	Mia	W	S	3	24	8.0	11	0	Oct 23	@	Mia	L	IA					
Oct 27	@	NO	L	S	1	7	7.0	7	0	Oct 30	_	NE	L	р	4	50	12.5	20	0
Nov 3	@	KC Pit	L	S IA	4	44	11.0	18	0	Nov 7 Nov 20	@	Sea Cin	L W	S S	10 3	162 41	16.2 13.7	29 24	0
Nov 10 Nov 17	w	NYJ	W	IA						Nov 27	w	Jax	W	IA	J	41	13.7	24	U
Dec 1		Atl	Ľ	S	2	39	19.5	33	0	Dec 4	@	Oak	L	IA					
Dec 8	@	TB	L	S	3	20	6.7	9	0	Dec 11		Pit	L	р	1	29	29.0	29	0
Dec 15	@	Jax	W	S	5	82	16.4	20	1	Dec 18		Cle	W	р	1	5	5.0	5	0
Dec 22 Dec 29	@	Mia	W	S S	3 1	70 27	23.3 27.0	57 27	0	Dec 24 Jan 1	@	Mia NYJ	L	S S	3 4	43 43	14.3 10.8	34 16	0 0
Totals	w	NE	6-10	14/14	40	587	14.7	27 57	0 3	Totals	w	INTJ	7-9	13/10	51	613	12.0	34	1
			•						-								-		
2014 Buffa Date	alo B	ills Opp.	W/L	P/S	No	RECEIVING Yds	Avg	Lg	TD	2017 Los Date	Ange	les Ram Opp.	s W/L	P/S	RE No	ECEIVING Yds	Avg	Lg	TD
Sept 7	@	Chi	W	S	4	78	19.5	32	0	Sept 10		Ind	W	S	3	53	17.7	27	0
Sept 14		Mia	W	S	1	5	5.0	5	0	Sept 17		Was	L	S	1	8	8.0	8	0
Sept 21	_	SD	L	S	3	19	6.3	15	0	Sept 21	@	SF	W	S	6	108	18.0	31	0
Sept 28	@ @	Hou	L	S	3	17	5.7	13	0	Oct 1	@	Dal	W	S S	2 5	17	8.5	19	0
Oct 5 Oct 12	w	Det NE	W	S S	3 7	37 78	12.3 11.1	18 35	0	Oct 8 Oct 15	@	Sea Jax	L W	S	5 5	66 70	13.2 14.0	20 22	0
Oct 12		Min	W	S	4	10	2.5	7	0	Oct 22	•	Ari	W	S	5	59	11.8	17	0
Oct 26	@	NYJ	W	S	3	50	16.7	25	1	Nov 5	@	NYG	W	S	4	70	17.5	52t	2
Nov 9		KC	L	S	6	52	8.7	20	0	Nov 12		Hou	W	р	8	171	21.4	94t	2
Nov 13	@	Mia	L	S	2	15	7.5	9	0	Nov 19	@	Min	L	S	8	81	10.1	23	0
Nov 23 Nov 30		NYJ Cle	W	S S	9 4	118 71	13.1 17.8	37 34	1 0	Nov 26 Dec 3	@	NO Ari	W	IA IA					
Dec 7	@	Den	L	S	3	36	12.0	17	0	Dec 10	w	Phi	L	IA					
Dec 14	Ü	GB	W	Š	2	22	11.0	18	0	Dec 17	@	Sea	W	S	6	45	7.5	14	1
Dec 21	@	Oak	L	S	7	52	7.4	30t	1	Dec 24	@	Ten	W	S	3	33	11.0	13	0
Dec 28 Totals	@	NE	9-7	p 16/15	4 65	39 699	9.8 10.8	20 37	15	Dec 31 Totals		SF	11-5	DNP 12/11	56	781	13.9	94t	
			3-1	10/13			10.0	31	٠	Playoffs			11-3				10.0		J
2015 Buffa	alo B		VA//I	D/C		RECEIVING	A	1		Jan 6		Atl	0-1	S 1/1	9 9	142 142	15.8 15.8	38 38	0
Date Sept 13		Opp. Ind	W/L W	P/S	No 2	Yds 27	Avg 13.5	Lg 15	TD 0	Totals			U-1	1/1	9	142	13.0	30	0
Sept 20		NE	Ĺ	p	3	60	20.0	32t	1	2018 Los	Ange	les Ram				CEIVING			
Sept 27	@	Mia	W	р	4	38	9.5	16	0	Date		Орр.	W/L	P/S	No	Yds	Avg	Lg	TD
Oct 4		NYG	L	p	3	33	11.0	17	0	Sept 10	@	Oak	W	S	3	37	12.3	20	0
Oct 11 Oct 18	@	Ten Cin	W L	S S	1 4	6 47	6.0 11.8	6 22	0	Sept 16 Sept 23		Ari LAC	W	S S	6 10	81 104	13.5 10.4	21 22	0 2
Oct 16	@	Jax	L	S	9	84	9.3	16t	1	Sept 23		Min	W	S	5	104	20.2	36	1
Nov 8	-	Mia	W	S	0	0	-	0	0	Oct 7	@	Sea	W	S	5	92	18.4	31	0
Nov 12	@	NYJ	W	S	3	19	6.3	10	0	Oct 14	@	Den	W	S	7	109	15.6	28	0
Nov 23	@	NE	L	S	4	44	11.0	18	0	Oct 21	@	SF	W	S	5	78 70	15.6	32	0
Nov 29 Dec 6	@	KC Hou	L W	S S	3 2	25 19	8.3 9.5	12 17	0	Oct 28 Nov 4	@	GB NO	W L	S S	5 5	70 71	14.0 14.2	19 19	0
Dec 13	@	Phi	L VV	p	5	106	21.2	37	0	Nov 11	©	Sea	W	S	4	89	22.3	35	0
Dec 20	@	Was	Ĺ	Š	4	44	11.0	17	0	Nov 19		KC	W	S	4	72	18.0	36	1
Dec 27		Dal	W	IA						Dec 2	@	Det	W	S	5	67	13.4	23	1
Jan 3		NYJ	W	IA			44 =			Dec 9	@	Chi	L	S	7	61	8.7	29	0
Totals			8-8	14/9	47	552	11.7	37	3	Dec 16 Dec 23	@	Phi Ari	L W	S S	7 6	74 89	10.6 14.8	20 39t	0 1
										Dec 23	٣	SF	W	S	2	24	12.0	18	0
										Totals		Ų.	13-3	16/16	86	1,219	14.2	39t	6
										Playoffs		Dol	۱۸/	c	e	60	11 5	10	0
										Jan 12 Jan 20	@	Dal NO	W	S S	6 6	69 33	11.5 5.5	18 16	0
										Feb 3		NE	L	S	5	70	14.0	18	0
										Totals			2-1	3/3	17	172	10.1	18	0

TD

Lg

00401					_												
2019 Los	s Ange					ECEIVING				2021 Los	Ange			D/0		CEIVING	
Date		Орр.	W/L	P/S	No	Yds	Avg	Lg	TD	Date		Opp.	W/L	P/S	No	Yds	
Sept 8	@	Car	W	S	8	70	8.8	22	0	Sept 12		Chi	W	S	3	27	
Sept 15	_	NO	W	S	2	33	16.5	19	0	Sept 19	@	Ind	W	S	5	64	
Sept 22	@	Cle	W	S	3	40	13.3	18	0	Sept 26		TB	W	S	3	33	
Sept 29		ТВ	L	S	13	164	12.6	37	0	Oct 3	_	Ari	L	S	4	48	
Oct 3	@	Sea	L	S	5	48	9.6	17	0	Oct 7	@	Sea	W	S	12	150	
Oct 13		SF	L	S	0	0	-	0	0	Oct 17	@	NYG	W	S	2	31	
Oct 20	@	Atl	W	S	5	80	16.0	25	0	Oct 24	_	Det	W	S	6	70	•
Oct 27		Cin	W	S	2	36	18.0	31	0	Oct 31	@	Hou	W	S	3	35	•
Nov 10	@	Pit	L	S	7	95	13.6	24	0	Nov 7		Ten	L	S	7	98	1
Nov 17		Chi	W	IA						Nov 15	@	SF	IA				
Nov 25		Bal	L	S	6	97	16.2	38	0							on Nov. 24, 2	
Dec 1	@	Ari	W	S	13	172	13.2	48	0	Totals			7-2	9/9	45	556	1
Dec 8		Sea	W	S	7	98	14.0	20	1								
Dec 15	@	Dal	L	S	4	17	4.3	6	0								
Dec 21		SF	L	S	8	117	14.6	29	0								
Dec 29		Ari	W	S	7	67	9.6	37	1								
Totals			9-7	15/15	90	1,134	12.6	48	2								
2020 Los	s Ange	eles Ram	s		R	ECEIVING											
Date	· · · · · · · · · · · ·	Орр.	W/L	P/S	No	Yds	Avg	Lg	TD								
Sept 13		Dal	W	S	6	105	17.5	31	0								
Sept 20	@	Phi	W	S	2	14	7.0	13	0								
Sept 27	@	Buf	L	S	5	74	14.8	31	1								
Oct 4	•	NYG	W	S	6	36	6.0	15	0								
Oct 11	@	Was	W	S	4	71	17.8	56t	1								
Oct 18	@	SF	Ľ	S	4	29	7.3	12	1								
Oct 26	_	Chi	W	S	3	22	7.3	13	0								
Nov 1	@	Mia	Ľ	S	7	85	12.1	26	1								
Nov 15		Sea	W	S	5	33	6.6	8	0								
Nov 23	@	TB	W	S	12	130	10.8	35	1								
Nov 29	٥	SF	Ľ	S	7	80	11.4	30	0								
Dec 6	@	Ari	W	S	10	85	8.5	18	0								
Dec 10	•	NE	W	S	5	32	6.4	14	0								
Dec 10		NYJ	L VV	S	6	56	9.3	16	1								
Dec 19	@	Sea	L	S	4	48	12.0	19	0								
Jan 3	w	Sea Ari	W	S	4	46 36	9.0	27	0								
Totals		AII	10-6	16/16	90	936	9.0 10.4	56t	<u>0</u>								
Playoffs			10-0	10/10	90	330	10.4	300	O								

Jan 9

Jan 16

Totals

Cin

GB

W

1-1

S

S

2/2

12.0

6.0

8.0

				RO	BERT V	VOOD	S' NF	L STAT	ISTICS	•				
REGU	LAR SEASON				REC	EIVING				RUSH	IING			
Year	Team	GP	GS	No	Yds	Avg	Lg	TD	Att	Yds	Avg	Lg	TD	
2013	Buffalo	14	14	40	587	14.7	57	3	2	16	8.0	13	0	
2014	Buffalo	16	15	65	699	10.8	37	5	0	0	-	0	0	
2015	Buffalo	14	9	47	552	11.7	37	3	1	0	-	0	0	
2016	Buffalo	13	10	51	613	12.0	34	1	1	6	6.0	6	0	
2017	L.A. Rams	12	11	56	781	13.9	94t	5	2	12	6.0	8	0	
2018	L.A. Rams	16	16	86	1,219	14.2	39t	6	19	157	8.3	56	1	
2019	L.A. Rams	15	15	90	1,134	12.6	48	2	17	115	6.8	20	1	
2020	L.A. Rams	16	16	90	936	10.4	56t	6	24	155	6.5	40	2	
2021	L.A. Rams	9	9	45	556	12.4	28	4	8	46	5.8	16t	1	
NFL T	otals	125	115	570	7,077	12.4	94t	35	74	507	6.9	56	5	
PLAY	OFFS				REC	EIVING				RUSH	IING			
Year	Team	GP	GS	No	Yds	Avg	Lg	TD	Att	Yds	Avg	Lg	TD	
2017	L.A. Rams	1	1	9	142	15.8	38	0	0	0	-	0	0	
2018	L.A. Rams	3	3	17	172	10.1	18	0	4	11	2.8	9	0	
2020	L.A. Rams	2	2	12	96	8	20	1	1	-3	-3.0	-3	0	
NFL T	otals	6	6	38	410	10.8	38	1	5	8	1.6	9	0	

Single-Game Highs

Receptions - 13 (Twice, last at Arizona 12/1/19) Receiving Yards - 172 at Arizona (12/1/19)

Long Reception - 94t vs. Houston (11/12/17)

Receiving Touchdowns - 2 (Three times, last vs. L.A. Chargers 9/23/18)

Rushes - 4 (Twice, last vs. Chicago 10/26/20)

Rushing Yards - 53 at Seattle (10/7/18)

Long Rush - 56 at Seattle (10/7/18)

Rushing Touchdowns - 1 (Five times, last at Houston 10/31/21)

Additional Career Statistics

Punt Returns - 1 for 11 yards (2014), 1 FC (2018)

Kickoff Returns - 1 for 9 yards (2013), 1 for 0 yards (2018)

Misc. Tackles - 4 (2013), 4 (2014), 4 (2015), 2 (2018), 3 (2019),

2 (2020), 1 (2021)

Playoff Single-Game Highs

Receptions - 9 vs. Atlanta (1/6/18)

Receiving Yards - 142 vs. Atlanta (1/6/18)


Long Reception - 38 vs. Atlanta (1/6/18)

Receiving Touchdowns - 1 at Seattle (1/9/21)

Rushes - 2 at New Orleans (1/20/19)

Rushing Yards - 9 vs. Dallas (1/12/19)

Long Rush - 9 vs. Dallas (1/12/19)



5 LOGAN WOODSIDE

QUARTERBACK • 6'1" • 213 LBS • COLLEGE: TOLEDO

ACQUIRED: FREE AGENT - 2018

NFL EXPERIENCE (NFL/TITANS): 3/3 • HOMETOWN: FRANKFORT, KY.

GAMES PLAYED/GAMES STARTED: 11/0 (PLAYOFFS: 0/0)

PRO: Quarterback Logan Woodside spent the entire 2020 and 2021 seasons on the Titans' 53-man roster as the team's backup quarterback behind Ryan Tannehill. He appeared in 11 total games during that time period. The 6-foot-1 inch, 213-pounder was originally drafted by the Cincinnati Bengals in the seventh round (249th overall) of the 2018 NFL Draft. He spent the first three weeks of the 2018 season with the Titans on the practice squad, and he re-signed with the club during the 2019 offseason following a stint with the Alliance of American Football League's San Antonio Commanders. He spent all of the 2019 campaign on the Titans' practice squad injured list. A native of Frankfort, Ky., he established program records at Toledo in passing yards (10,514), touchdowns (93), passing efficiency (162.87) and 300-yard games (17) during a four-year career. His 93 touchdown passes ranked fifth all-time in MAC history.

CAREER HIGHLIGHTS:

 In 2020, Woodside made his NFL debut as a reserve at quarterback and appeared in six contests on the season. He completed one seven-yard pass on a fake punt.

TITANS TIDBITS:

- In his free time, he enjoys playing golf and fishing in his home state of Kentucky.
- His hometown of Frankfort, Ky., is a three-hour drive from Nashville.
- During the 2019 offseason, Woodside played for the Alliance of American Football League's San Antonio Commanders. In seven AAF games, he completed 116 of 201 passes for 1,385 yards and seven touchdowns.

CAREER TRANSACTIONS:

- The Frankfort, Ky., native was originally selected by the Cincinnati Bengals in the seventh round (249th overall) of the 2018 NFL Draft.
- Waived by the Bengals on Sept. 1, 2018.
- Signed by the Titans to the practice squad on Sept. 3, 2018.
- Released by the Titans from the practice squad on Sept. 25, 2018.
- Re-signed by the Titans on April 8, 2019.
- Waived by the Titans on Aug. 31, 2019, and signed to the team's practice squad a day later.
- Signed by the Titans to a future's contract on Jan. 20, 2020.

SEASON RECAPS:

2021 (5/0, 0/0): Saw action as a reserve in five games. Dressed but did not play as the backup quarterback in 11 regular season games and the postseason contest. Missed one game on the reserve/COVID-19 list.

- Against Kansas City (10/24), entered the game as a reserve for the final drive and knelt down once.
- At Indianapolis (10/31), took the final snap of regulation, a kneel down, after Rvan Tannehill left the game briefly with an injury.
- At L.A. Rams (11/7), took the final kneel down snap on the last play of the game.
- At New England (11/28), missed the game on the reserve/COVID-19 list.
- Against Jacksonville (12/12), saw action as the backup quarterback for the final three kneel downs.
- Against Miami (1/2), saw action as a reserve late in the fourth quarter.

2020 (6/0, 0/0): Saw action as a reserve at quarterback in six games and completed one of three passes for seven yards. Rushed seven times for 10 yards. Did not play as the backup quarterback in 10 regular season games and the postseason contest. Appeared in his first career NFL contest against Indianapolis (11/12/20).

• Against Indianapolis (11/12), made his NFL debut as a reserve late in the

fourth quarter but did not attempt a pass.

- At Baltimore (11/22), completed his first career pass on a fake punt with a seven-yard connection to Nick Westbrook-Ikhine in the second quarter.
- At Indianapolis (11/29), entered the game as a reserve for the final series and kneeled three times for minus five yards.
- At Jacksonville (12/13), entered the game at quarterback for the final drive and rushed once for 18 yards on a third-and-one bootleg.
- Against Detroit (12/20), played as a reserve for the final series and kneeled three times for minus three yards.
- At Green Bay (12/27), entered the game for the final drive of the game and attempted two passes.

2019 (0/0, 0/0): Began the season on the practice squad and was placed on the practice squad injured list in Week 1.

COLLEGE:

- Appeared in 43 games over four seasons at Toledo and set program records for passing yards (10,514), touchdowns (93), passing efficiency (162.87) and 300-yard games (17). He tied for fourth in completion percentage (65.1). Woodside ranks fifth all-time in MAC history with 93 touchdown passes. Completed 759 of 1,166 passes for 10,514 yards and 93 touchdowns, averaging 244.5 yards per game, and also carried the ball 146 times for 88 yards and four touchdowns. Went 29-9 as a starter over four seasons.
- As a senior (2017), appeared in 14 contests and completed 264 of 411 passes for 3,882 yards with 28 touchdowns and eight interceptions. Led the MAC in completion percentage (64.2), passing efficiency (162.2), touchdowns (28), passing yards (3,882), yards per completion (14.7), and yards per attempt (9.45). Named MAC Offensive Player of the Year, earned Vern Smith Leadership Award (MAC MVP), first team All-MAC, and named MAC West Offensive Player of the Week three times. Also named official contender for the Heisman Trophy by the Heisman Trophy Trust. Had six 300-yard passing games as a senior, including one 400-yard game against Tulsa (9/16).
- As a junior (2016), saw action in 13 games and was a first-team All-MAC selection. Completed 289 of 418 passes for 4,129 yards with 45 touchdowns and nine interceptions. His 45 touchdowns led the nation and broke the previous Toledo record of 29. Led the MAC and ranked sixth in the nation in passing yards per game (317.6), second in the MAC and fourth in the nation in completion percentage (69.1) and threw at least three touchdown passes in 12 of 13 games. Named a Heisman Trophy contender by the Heisman Trophy Trust.
- Redshirted in 2015 and retained junior eligibility.
- As a sophomore (2014), appeared in 12 contests and completed 185 of 296 passes for 2,263 yards with 19 touchdowns and eight interceptions. Ranked fourth in the MAC in passing efficiency (142.5) and completion percentage (62.5).
- As a freshman (2013), played in four games with one start as a true freshman. Completed 21 of 41 attempts for 240 yards and one touchdown.
- · Graduated from Toledo in 2016 with a degree in marketing.

- Attended Franklin County (Ky.) High School and earned first-team allstate honors from MaxPreps as a senior.
- As a senior, completed 138 of 212 passes for 2,951 yards and a school record 41 touchdowns. Led his school to a 12-1 record and advanced to the third round of state playoffs. Rushed for 428 yards and nine touchdowns, and added 65.5 tackles, five interceptions and 13 passes defensed on defense.

 \bullet As a junior, threw for 2,560 yards and 29 touchdowns. Rushed for 417 yards and seven touchdowns.

- Son of Jason Woodside and Emily Cleveland.
 Has one step-brother, Tyler Cleveland.
- Born Logan Miles Woodside on Jan. 27, 1995 in Frankfort, Ky.

ZUZU Ler	ness	ee Titans	;				PA	SSING									RI	USHING			COMBINED	RUSH + PASS
Date		Орр	W/L	P/S	Att	Cmp	Pct	Yds Y	ds/Att	TD	Int	Lg	Sk	Lst	Rating	Att	Yds	Avg	Lg	TD	Yards	Touchdowns
Sept 14	@	Den	W	DNP																		
Sept 20		Jax	W	DNP																		
Sept 27	@	Min	W	DNP																		
Oct 13		Buf	W	DNP																		
Oct 18		Hou	W	DNP																		
Oct 25		Pit	L	DNP																		
Nov 1	@	Cin	L	DNP																		
Nov 8		Chi	W	DNP																		
Nov 12		Ind	L	р	0	0	-	0	-	0	0	0	0	0	-	0	0	-	0	0	0	
Nov 22	@	Bal	W	p	1	1	100.0	7	7.0	0	0	7	0	0	95.8	0	0	_	0	0	7	
Nov 29	@	Ind	W	p	0	0	-	0		0	0	0	0	0		3	-5	-1.7	-1	0	-5	
Dec 6	-	Cle	Ĺ	DNP	-	-		-		-	-	-	-	-		•	-			-		
Dec 13	@	Jax	W	р	0	0	_	0	-	0	0	0	0	0	-	1	18	18.0	18	0	18	
Dec 20		Det	W	p	0	0	_	0	-	0	0	0	0	0	-	3	-3	-1.0	-1	0	-3	
Dec 27	@	GB	Ľ	p	2	0	0.0	0	0.0	0	0	0	0	0	39.6	0	0	-	0	0	0	
Jan 3	@	Hou	W	DNP	-	•	0.0	Ü	0.0	Ů	v	•	•	Ů	00.0		v		•	•		
Totals			11-5	6/0	3	1	33.3	7	2.3	0	0	7	0	0	42.4	7	10	1.4	18	0	17	
Playoffs				-, •	v		2310	•	0	٠	٠	•	٠	·		'				٠		
Jan 10		Bal	L	DNP																		
Totals			0-1	0/0	0	0	0.0	0	0.0	0	0	0	0	0	0.0	0	0	0.0	0	0	0	
2021 Ter	ness	e Titans	:				PΔ	SSING									RI	USHING			COMBINED	RUSH + PASS
Date		Opp	W/L	P/S	Att	Cmp	Pct	Yds Y	ds/Att	TD	Int	Lq	Sk	Lst	Rating	Att	Yds	Avg	lα	TD	Yards	Touchdowns
Sept 12		Ari	L	DNP	, , , ,	ор						-9	•			7		9	-9			
Sept 19	@	Sea	W	DNP																		
Sept 26	0	Ind	W	DNP																		
Oct 3	@	NYJ	Ľ	DNP																		
Oct 10	@	Jax	W	DNP																		
Oct 18	۳	Buf	W	DNP																		
Oct 24		KC	W	р	0	0	_	0	_	0	0	0	0	0	_	1	-1	-1.0	-1	0	-1	
Oct 31	@	Ind	W	p	0	0	-	0		0	0	0	0	0	-		-1 -1	-1.0	-1	0	-1 -1	
00101	@	LAR	W	р	0	0	_	0		0	0	0	0	0	-		-1 -1	-1.0	-1	0	-1	
Nov 7	w	NO	W	DNP	U	U	-	U	-	U	U	U	U	U	•	'	-1	-1.0	-1	U	-1	
		Hou	L	DNP																		
Nov 14		HUU	Ĺ	R/C																		
Nov 14 Nov 21	@	NE															-3	-1.0	-1	0	-3	
Nov 14 Nov 21 Nov 28	@	NE			Λ	Λ		Λ		Λ	Λ	Λ	Λ	Λ						U		
Nov 14 Nov 21 Nov 28 Dec 12	_	Jax	W	p	0	0	-	0	-	0	0	0	0	0	-	3	-3	-1.0	-1	-	-5	
Nov 14 Nov 21 Nov 28 Dec 12 Dec 19	@	Jax Pit	W L	p DNP	0	0	-	0	-	0	0	0	0	0	-	3	-3	-1.0	-1	-	-5	
Nov 14 Nov 21 Nov 28 Dec 12 Dec 19 Dec 23	_	Jax Pit SF	W L W	p DNP DNP			-		-						-			-1.0				
Nov 14 Nov 21 Nov 28 Dec 12 Dec 19 Dec 23 Jan 2	@	Jax Pit SF Mia	W L W W	p DNP DNP p	0	0	-	0	-	0	0	0	0	0	-	0	0	-1.0	0	0	0	
Dec 19 Dec 23 Jan 2 Jan 9	_	Jax Pit SF	W L W W	p DNP DNP p DNP	0	0	-	0		0	0	0	0	0		0	0	-	0	0	0	
Nov 14 Nov 21 Nov 28 Dec 12 Dec 19 Dec 23 Jan 2 Jan 9 Totals	@	Jax Pit SF Mia	W L W W	p DNP DNP p											-			-1.0				
Nov 14 Nov 21 Nov 28 Dec 12 Dec 19 Dec 23 Jan 2 Jan 9 Totals Playoffs	@	Jax Pit SF Mia Hou	W L W W W 12-5	p DNP DNP p DNP 5/0	0	0	-	0	-	0	0	0	0	0		0	0	-	0	0	0	
Nov 14 Nov 21 Nov 28 Dec 12 Dec 19 Dec 23 Jan 2	@	Jax Pit SF Mia	W L W W	p DNP DNP p DNP	0	0	- 0.0	0	- 0.0	0	0	0	0	0		0	0	-	0	0	0	

				L	OGA	N WO	ODSII	DE'S	NF	L ST	ATIS	STICS					
REGU	JLAR S	EASON				PASSI	NG								RUSHING		
Year	Team	GP/GS	Att	Cmp	Pct	Yds	Yd/Att	TD	INT	Lg	Sk	Yds	Rat	Att	Yds Avg	Lg	TD
2020	TEN	6/0	3	1	33.3	7	2.3	0	0	7	0	0	42.4	7	10 1.4	18	0
2021	TEN	5/0	0	0	-	0	-	0	0	0	0	0	-	6	-6 -1.0	-1	0
NFL T	otals	11/0	3	1	33.3	7	2.3	0	0	7	0	0	42.4	13	4 0.3	18	0
PLAY Year	OFFS Team	GP/GS	Δtt	Cmp	Pct	PASSII Yds	NG Yd/Att	TD	INT	Ιa	Sk	Yds	Rat	l Att	RUSHING Yds Ava	Ια	TD

0/0 2020 TEN 0 0 0 0 0 0 0 0 0 0 0 0 2021 TEN 0/0 0 0 0 0 0 0 0 0 0 0 0 0 **NFL Totals** 0/0 0

Single-Game Highs

Attempts - 2 at Green Bay (12/27/20) Completions - 1 at Baltimore (11/22/20)

Passing Yards - 7 at Baltimore (11/22/20)

Touchdown Passes -

Long Completion - 7 at Baltimore (11/22/20)

Completion Percentage -

Passer Rating -

Rushes - 3 (Twice, last vs. Detroit 12/20/20) Rushing Yards - 18 at Jacksonville (12/13/20) Long Rush - 18 at Jacksonville (12/13/20)



TENNESSEE TITANS ROOKIE FREEAGENTS

Tennessee Titans 2022 Media Guide Rookie Free Agents

54 DAVID ANENH OUTSIDE LINEBACKER • 6'2" • 245 LBS • COLLEGE: HOUSTON

Signed by the Titans as an undrafted free agent on May 13, 2022... appeared in 56 games with 29 starts over five seasons at Houston (2017-21)...tallied 99 career tackles, 32 tackles for loss, 20.5 sacks, seven passes defensed, four forced fumbles and one fumble recovery.

As a redshirt senior (2021), started 14 games and set career-high marks with 30 tackles and 10 tackles for loss...added five sacks, two passes defensed, one forced fumble and one fumble recovery...earned first-team all-conference honors...as a senior (2020), appeared in all eight games and made seven starts...tallied 17 tackles, 6.5 tackles for loss, 4.5 sacks, one pass defensed and one forced fumble...his 4.5 sacks ranked second on the team and fifth in the conference...as a junior (2019), saw action in 12 games and made eight starts...recorded 26 tackles, seven tackles for loss, a team-high-tying five sacks, three passes defensed and one forced fumble...as a sophomore (2018), played in all 13 games and ranked third on the team with four sacks and 6.5 tackles for loss...added 20 tackles, one pass defensed and one forced fumble...as a freshman (2017), appeared

in nine games and amassed six tackles, two tackles for loss and two sacks...graduated from Houston in December 2021 with a degree in retail and consumer science.



High school/personal: attended Mansfield Timberview (Texas) High School where he earned class 5A all-state honorable mention and district 10-5A first-team honors as a senior...was a three-star recruit according to Rivals, Scout and 247Sports...didn't begin playing football until his junior year of high school as he was always a soccer player...also competed in track and field...is an anime fan and lists Dragon Ball Z as his favorite anime show...son of Chris and Margaret Anenih...loves dogs and is an avid Madden player...@danenih on Twitter and @davidanenih on Instagram... last name pronounced ah-NIH-knee...born David Enimare Anenih on Aug. 15, 1999 in Arlington, Texas.

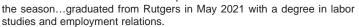
23 TREAVERY

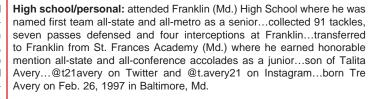
CORNERBACK • 5'11" • 181 LBS • COLLEGE: RUTGERS

Signed by the Titans as an undrafted free agent on May 13, 2022... appeared in 35 games with 22 starts over four seasons at Rutgers (2018-21)...totaled 92 career tackles, 4.5 tackles for loss, one sack, four interceptions, 17 passes defensed and one forced fumble...added eight kick returns for 169 yards.

As a senior (2021), saw action in 12 games with nine starts and tallied a career-high-tying 37 tackles...added 1.5 tackles for loss, one interception and six passes defensed...as a junior (2020), started all nine games and recorded career-bests with 37 tackles, two tackles for loss and a team-high-tying eight passes defensed...added one interception...named third-team All-Big Ten by the league's coaches and media...as a sophomore (2019), played in all 12 games and made four starts...posted 17 tackles, one tackle for loss, one sack, a career-best two interceptions, three passes defensed and one forced fumble...added eight kick returns for 169 yards (21.1-yard avg.) including a long return of 28 yards...as a redshirt freshman

(2018), appeared in two games and notched one tackle...transferred to Rutgers in 2017 from Toledo where he did not appear in a game...redshirted in 2017...transferred to Toledo from Ohio State in 2016 prior to







Tennessee Titans 2022 Media Guide **Rookie Free Agents**

JULIUS **CHESTNUT**

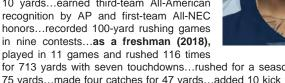
5'11" • 228 LBS • COLLEGE: SACRED HEART

Signed by the Titans as an undrafted free agent on May 13, 2022...saw action in 32 games over four seasons at Sacred Heart (2018-21)...logged 593 carries for 3,467 yards (5.8-yard avg.) and 29 touchdowns...careerlong carry went for 86 yards...made 28 receptions for 412 yards (14.7-yard avg.) and five scores...added 10 kick returns for 108 yards and two punt returns for 10 yards.

As a senior (2021), played in five games and posted 91 rushes for 542 yards (6.0-yard avg.) and three touchdowns...recorded a season-long rush of 39 yards...caught two passes for 15 yards...as a junior (2020), appeared in four games and rushed 93 times for 717 yards (7.7-yard avg.) and eight scores...posted a season-long rush of 69 yards...averaged 205.2 all-purpose yards per contest which led the FCS...added eight catches for 171 yards and three touchdowns including a career-long 60-yard reception...earned first-team All-American recognition by AP and FCS...named Northeast Conference Offensive Player of the Year...as a sophomore (2019), saw action in 12 games and set career-highs with 293 carries for 1,495 yards and 11 touchdowns...his 1,495 rushing yards were the second-most in program history and third-most in the nation... logged a career-long 86-yard rush...also caught a career-high 14 passes for a career-best 179 yards and two scores...added two punt returns for 10 yards...earned third-team All-American



High school/personal: attended Archbishop Spalding (Md). High School where he carried the ball 133 times for 817 yards and 13 touchdowns as a senior...son of Nichelle and Keith Chestnut...has one older sister. Torri...while at Sacred Heart, Chestnut interned for the school's athletic department and assisted with statistical analysis, marketing, and ticket sales...his father, Keith, owns a landscaping company and throughout high school and college breaks, Chestnut would work for his dad laying mulch...@j.chestnut7 on Instagram and @juliuschestnut on Twitter...born Julius Chestnut on Oct. 26, 2000 in Bowie, Md.



'E TACKLE • 6'2" • 300 LBS • COLLEGE: OHIO STATE

Signed by the Titans as an undrafted free agent on May 13, 2022... appeared in 53 games with 14 starts over five seasons at Ohio State (2017-21)...totaled 62 career tackles, 13.5 tackles for loss, 7.5 sacks, one interception returned for a score, four passes defensed, two fumble recoveries with one returned for a touchdown, and one blocked kick.

As a graduate (2021), saw action on 12 games and made seven starts... tallied career-highs with 22 tackles, seven tackles for loss, a teamleading five sacks and two fumble recoveries with one returned for a touchdown...added one pass defensed and one blocked kick...named team co-captain...earned first-team All-Big Ten honors and second-team All-American recognition by the Associated Press...as a senior (2020), played in eight games with seven starts...tallied 20 tackles, four tackles for loss, two sacks, one interception returned for a touchdown, and two passes defensed...awarded first-team All-American honors by CBS Sports...as a junior (2019), appeared in 11 games and registered 10 tackles and 2.5 tackles for loss...as a sophomore (2018), saw action in 14 contests and notched seven tackles and one pass defensed...as a freshman (2017),

played in eight games and tallied three tackles...graduated from Ohio State in 2021 with a degree in sociology.

High school/personal: attended Bishop

Gorman (Nev.) High School where he was a consensus four-star prospect... went 43-0 during his three seasons and won state and overall national championships all three years...tallied 54 tackles, 20 tackles for loss, 7.5 sacks and an interception as a senior in 2016...totaled 56.5 tackles for loss and 25 sacks over his career...earned 4A Sunset/Southwest League defensive most valuable player recognition and first-team all-state honors... lived with the Mook family while attending Bishop Gorman, who he met through participation in football camps while growing up...son of Maria Key and the late Haskell Garrett Sr....recovered from a gunshot wound to the face in the summer of 2020 to play in all eight of the Buckeyes games that fall... @haskellgarrett on Twitter and @haskellgarrett92 on Instagram...born Haskell Abraham Garrett on May 4, 1998 in Las Vegas, Nev.



Tennessee Titans 2022 Media Guide **Rookie Free Agents**

KENNETH **George Jr**.

tackles, two interceptions and eight passes defensed.

• 194 LBS • COLLEGE: TENNESSEE



As a graduate (2021), saw action in eight games and tallied five tackles, one tackle for loss and one fumble recovery...as a senior (2020), played in eight games and made five starts...posted a career-best 25 tackles and six passes defensed...added one fumble recovery...as a junior (2019), appeared in 12 games with six starts and registered 19 tackles, one interception and four passes defensed...as a sophomore (2018), saw action in four games before suffering a season-ending injury...totaled three

following the 2017 season where he played in 11 games and amassed 24

tackles...transferred to Tennessee from Trinity Valley (Texas) Community College following the 2017 season...as a redshirt freshman (2017), played in 11 games and amassed 24 tackles, two interceptions and

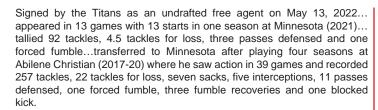
eight passes defensed at Trinity Valley (Texas) Community College... redshirted in 2016...graduated in December 2020 from Tennessee with a degree in communications.

High school/personal: attended Acadiana (La.) High School where he was a part of two consecutive state championship teams in 2013 and 2014... nicknamed "KG"...has two siblings, Travis Gray and Ki'onna George... @kennethgeorgejr on Twitter and Instagram...born Kenneth Wayne George Jr. on March 14, 1997 in Lafayette, La.



JACK GIBBENS

6'3" • 242 LBS • COLLEGE: MINNESOTA



As a graduate (2021), started all 13 games in his lone season at Minnesota...amassed 92 tackles, 4.5 tackles for loss, three passes defensed and one forced fumble...earned All-Big Ten honorable mention recognition...transferred to Minnesota from Abilene Christian after the 2020 season...as a senior (2020), saw action in six contests and notched 49 tackles, 4.5 tackles for loss, two sacks, one interception, one forced fumble, two fumble recoveries and one blocked kick...as a junior (2019), appeared in 12 games and tallied a career-high 104 tackles...added 8.5 tackles for loss, 2.5 sacks, a career-best two interceptions, six passes defensed and one fumble recovery...as a sophomore (2018), played in 11 games and amassed 77 tackles, 8.5 tackles for loss, 2.5 sacks, one interception and one pass defensed...earned Southland Conference honorable mention accolades... as a freshman (2017), saw action in 10 contests and notched 27 tackles, 0.5 tackle for loss and one interception...graduated

from Abilene Christian in August 2020 with a degree in accounting and finance...graduated from Minnesota in December 2021 with a master's in accounting.



High school/personal: attended Smithson Valley (Texas) High School... has two brothers, Will and Brad, and two sisters, Victoria and Kristin...son of Dan and Jeri Gibbens...married to Colleen...while at Abilene Christian, Gibbens spent time working as a financial analysis intern and served as a teaching and research assistant...volunteered with two organizations while in college: New Horizons, while helps children through counseling, foster care, and adoption; and Palm House, which provides neighborhood resources...@johngibbens18 on Twitter and @jack.gibbens on Instagram... born John Wyatt Gibbens on Nov. 24, 1998 in Bulverde, Texas.

Tennessee Titans 2022 Media Guide Rookie Free Agents

37 MICHAEL GRIFFIN II

SAFETY • 5'11" • 213 LBS • COLLEGE: SOUTH DAKOTA STATE


Signed by the Titans as an undrafted free agent on May 13, 2022...appeared in 37 games with 35 starts over three seasons at South Dakota State (2019-21)...tallied 159 tackles, 1.5 tackles for loss, seven interceptions, eight passes defensed and two fumble recoveries...transferred to South Dakota State in 2018 after playing two seasons at Southwest Minnesota State (2016-17)...he appeared in 20 games with 12 starts for the Mustangs and notched 97 tackles, 1.5 tackles for loss, one sack, one interception, eight passes defensed and three fumble recoveries.

As a senior (2021), started all 15 games and amassed a career-high 72 tackles...added one interception and four passes defensed...as a junior (2020), saw action in 10 games with nine starts...totaled 47 tackles, 1.5 tackles for loss, two interceptions and two passes defensed...finished fourth on the squad in tackles and second on the team in interceptions... as a redshirt junior (2019), appeared in 12 games and made 11 starts in his first season at South Dakota State...tallied 40 tackles, a career-high and team-leading four interceptions, two passes defensed and two forced fumbles...earned Missouri Valley Football Conference All-Newcomer Team recognition...redshirted in 2018 after transferring from Southwest

Minnesota State...as a sophomore (2017), started all 11 games and finished second on the team with 85 tackles...added 1.5 tackles for loss, one sack, seven passes defensed and three fumble recoveries...as a

freshman (2016), played in nine games with one start as a true freshman at Southwest Minnesota State...finished the season with 12 tackles, one interception and one pass defensed...graduated in May 2021 from South Dakota State with a degree in business economics.

High school/personal: attended Park (Minn.) High School where he earned all-conference and all-district recognition...was also an all-conference and all-district honoree in track and field...team captain for basketball and track and field...son of Christina Austin and Michael Griffin...involved in South Dakota State's Diversity in Athletics program...@m_griffinjr on Twitter and @michael_griffin8 on Instagram...born Michael Lewis Griffin II on June 23, 1998 in Cottage Grove, Minn.



ĥl

HAYDEN **Howerton**

GUARD • 6'3" • 300 LBS • COLLEGE: SOUTHERN METHODIST

Signed by the Titans as an undrafted free agent on May 13, 2022... appeared in 59 games with 53 starts over five seasons at Southern Methodist (2017-21)...made 39 starts at left guard, 12 starts at center, and two starts at right guard over his career.

As a graduate (2021), started all 12 games with 10 starts at left guard and two starts at right guard...named first team all-conference by Pro Football Focus...earned second-team all-conference recognition...as a senior (2020), started all 10 games at left guard...earned All-AAC second-team recognition... named first-team all-conference by Pro Football Focus... helped the Mustangs rank 15th nationally in scoring offense (38.6 points per game)...as a junior (2019), started all 13 games all at left guard... blocked for an offense that ranked seventh nationally in scoring offense (41.8 points per game)...named to the Rimington Trophy preseason watch list...as a sophomore (2018), started all 12 games at center...as a freshman (2017), saw action in 12 games and made six starts at left guard...helped the Mustangs offense rank 12th in the nation in scoring

(37.8 points per game)...graduated from Southern Methodist in 2020 with a degree in sport performance and graduated in 2021 with a master's in management.



High school/personal: attended Katy (Texas) High School where he was named a three-star recruit by ESPN, Rivals and 247 Sports...earned first-team All-Greater Houston recognition as a junior and senior... son of Rodney and Teri Howerton...father, Rodney, played left guard for Sam Houston State...mother, Teri, was a member of the dance team at Sam Houston State...brother, Dylan, plays offensive line for Abilene Christian... grew up raising longhorns in Hallettsville, Texas...engaged to Kara... @h_howerton75 on Twitter and Instagram...born Hayden Thomas Howerton on Feb. 11, 1999 in Katy, Texas.

Tennessee Titans 2022 Media Guide **Rookie Free Agents**

BRANDON **LEWIS**

5'9" • 175 LBS • COLLEGE: AIR FORCE





Signed by the Titans as an undrafted free agent on May 13, 2022... appeared in 22 games with five starts over four seasons at Air Force (2018-21)...tallied 35 career catches for 798 yards (22.8-yard avg.) including a long reception of 92 yards with three touchdowns...added 42 carries for 360 yards (8.6-yard avg.) and two scores.

As a senior (2021), appeared in 13 games with four starts and registered 21 receptions for 619 yards (29.5-yard avg.) with three touchdowns, all of which set career-high marks...hauled in a career-long 92-yard catch... rushed a career-best 21 times for a career-high 179 yards and one score... as a junior (2020), saw action in five contests with one start...finished second on the squad with nine catches for 79 yards...finished third on the team with 180 rushing yards and one touchdown on 20 carries...as a sophomore (2019), did not see game action...as a freshman (2018), played in four games and caught five passes for 100 yards (20.0-yard avg.) including a long catch of 40 yards...posted a one-yard rush...graduated from Air Force in May 2022 with a degree in management.

High school/personal: attended Madison

(Calif.) High School where he earned first-team All-San Diego honors after helping his team win a state championship in 2016...lettered three years in track and two years in soccer...son of Derrick and Brandy Lewis...father is an E-7 chief petty officer in the Navy...has three brothers, all of whom have served in the Marine Corps...younger brother is stationed in Okinawa, Japan...member of cadet squadron three...completed survival training in the summer of 2019...@blew_00 on Instagram...born Brandon Lewis on Feb. 8, 1999 in San Diego, Calif.

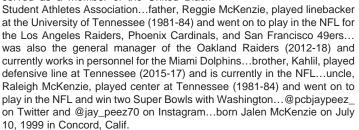
JALEN **McKenzie**

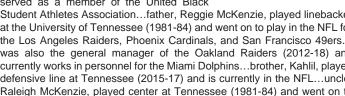
CKLE • 6'5" • 310 LBS • COLLEGE: SOUTHERN CALIFORNIA



As a senior (2021), appeared in all 12 games and made five starts at right tackle ...as a junior (2020), started all six games at right tackle... earned All-Pac-12 honorable mention recognition...as a sophomore (2019), started all 13 games...made 11 starts at right guard and two starts at right tackle...as a redshirt freshman (2018), saw action in all 12 games and made two starts at right tackle ...redshirted in 2017...graduated from Southern California in spring 2021 with a degree in international relations.

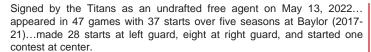
High school/personal: attended Clayton Valley (Calif.) High School where he earned a number of honors as a senior including Prep Star All-West Region, USA today All-California second team, and San Francisco Chronicle All-Metro second-team recognition as an offensive and defensive lineman...helped his team to a 2016 state Class 5-AA title as a senior...while at Southern California, served as a member of the United Black





XAVIER **Newma**n

FER/GUARD • 6'2" • 297 LBS • COLLEGE: BAYLOR



As a graduate (2021), started all 14 games at left guard...helped pave the way for Baylor to average 219.3 rushing yards per game, ranking 10th nationally...earned Big 12 honorable mention recognition...as a senior (2020), played in five games with four starts...made three starts at left guard and one start at center...as a junior (2019), saw action in 10 games and made eight starts at right guard...as a sophomore (2018), appeared in seven games with three starts at left guard...as a freshman (2017), played in 11 games with eight starts at left guard...graduated from Baylor in May 2021 with a degree in health, kinesiology and leisure studies.

High school/personal: attended Desoto (Texas) High School where he earned first

team Class 6A all-state recognition as a senior after leading his team to a 16-0 record and a DII state championship...ranked as the No. 37 prospect by ESPN, No. 49 by 247Sports, and No. 64 by Scout prospect in the state of Texas...while at Baylor, served on mission trips to Puerto Rico (May 2018) and South Africa (May 2019)...son of Michell and the late Leon Brigham...@xaviernewman55 on Twitter and @xaviernewman on Instagram...born Xavier Newman on Aug. 4, 1999 in Desoto, Texas.



Tennessee Titans 2022 Media Guide Rookie Free Agents

THOMAS **odukoya**

253 LBS • COLLEGE: EASTERN MICHIGAN

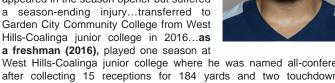
Signed by the Titans as an undrafted free agent on May 13, 2022, as part of the NFL's International Player Pathway program...saw action in 40 games with 30 starts over four seasons at Eastern Michigan (2018-21)...tallied 21 career catches for 194 yards and four touchdowns for the Eagles... earned a scholarship to Eastern Michigan after competing at junior colleges Garden City (Kan.), and West Hills-Coalinga (Calif.).

As a graduate (2021), started all 13 games and tallied career-best marks in receptions (13), receiving yards (130), and tied his career-high mark with two receiving scores...caught a season-long 18-yard pass...earned thirdteam All-MAC recognition...as a senior (2020), started all six games... made five catches for 48 yards with two touchdowns...caught a career-long 20-yard pass...named a team captain...was a semifinalist for the Campbell Trophy...named to the John Mackey Award watch list for the second consecutive year...selected to wear jersey No. 2, a program honor bestowed upon the most deserving pass catcher...as junior (2019), appeared in all 13 games and made seven starts...logged three receptions for 16 yards...named to the John Mackey Award watch list...as a sophomore (2018), saw action in eight games and made four starts...transferred to Eastern Michigan in 2017 from Garden City (Kan.) Community College...

appeared in the season opener but suffered a season-ending injury...transferred to Garden City Community College from West Hills-Coalinga junior college in 2016...as

West Hills-Coalinga junior college where he was named all-conference after collecting 15 receptions for 184 yards and two touchdowns... graduated in December 2020 with a degree in sport management from Eastern Michigan.

High school/personal: attended Helen Parkhurst (Netherlands) High School where he was a three-year captain and named the Dutch National MVP after recording 22 sacks...awarded jersey No. 2 at Eastern Michigan, awarded to a player "the entire community could rally around," and according to Odukoya's head coach at Eastern Michigan, Chris Creighton, he is "a person that the entire program respects and admires"...son of Michael Odukoya and Lisette Blankestijn...has one brother, Jayden, and three sisters, Tobi, Florine, and Robyn...@thomaso_ on Instagram and Twitter...last name pronounced OH-due-COY-ah...born Thomas Ayodele Odukoya on May 5, 1997 in Almere, Netherlands.




DEFENSIVE TACKLE • 6'1" • 269 LBS • COLLEGE: MARYLAND

Signed by the Titans as an undrafted free agent on May 13, 2022... appeared in 28 games with 17 starts over three seasons at Maryland (2019-21)...totaled 103 tackles, 14.5 tackles for loss and 7.5 sacks... transferred to Maryland from Mesabi Range Community College (Minn.) where he played one season (2018) and tallied 62 tackles, 21.5 tackles for loss, 17.5 sacks, one forced fumble and one fumble recovery...transferred to Mesabi Range from Coahoma Community College (Miss.) in 2017 where he did not appear in a game.

As a redshirt senior (2021), started all 12 games at Maryland and posted 55 tackles, 8.5 tackles for loss, and a team-leading six sacks...earned thirdteam All-Big Ten recognition...as a senior (2020), played in five games with four starts for the Terrapins and amasses 17 tackles, 1.5 tackles for loss and one half sack...named team captain...as a junior (2019), saw action in 11 games with one start in his first season at Maryland... notched 31 tackles, 4.5 tackles for loss and one sack... transferred to Maryland from Mesabi Range Community College (Minn.) in 2018...as a sophomore (2018), racked up 62 tackles, 21.5 tackles for loss, 17.5 sacks, one forced fumble and one fumble recovery...named the Minnesota College Athletic Conference Defensive Player of the Year...earned all-region and All-MCAC first-team recognition...rated the sixth-best

JUCO strong side defensive end in the nation...transferred to Mesabi Range from Coahoma Community College (Miss.) in 2017... did not appear in a game at Coahoma Community College...graduated from Maryland in May 2021 with a degree in family science.

High school/personal: attended Lowell (Mass.) High School where he was rated a three-star recruit by 247Sports...began playing football during his senior year of high school...native of Liberia and lived there until he was 12 years old when he escaped the country's civil war...son of Clara Okuayinonu...@okuayinonu on Twitter and @sam.ok97 on Instagram... last name pronounced OH-koo-WAH-nuh-new...born Sam Okuayinonu on May 1, 1998 in Monrovia, Liberia.



Tennessee Titans 2022 Media Guide Rookie Free Agents

77 JAYDEN **PEEVY**

DEFENSIVE END • 6'5" • 308 LBS • COLLEGE: TEXAS A&M


Signed by the Titans as an undrafted free agent on May 13, 2022... appeared in 58 games with 24 starts over five seasons at Texas A&M (2017-21)...totaled 137 career tackles, 19 tackles for loss, 7.5 sacks, one interception, eight passes defensed, one forced fumble, one fumble recovery and four blocked kicks.

As a redshirt senior (2021), started all 11 games and posted a career-high 43 tackles and six tackles for loss...added two sacks, one interception, a career-best four passes defensed and one forced fumble...earned SEC Defensive Lineman of the Week honors after the team's win over Colorado, amassing seven tackles and one interception... awarded the program's Defensive Mr. Dependable Award...as a senior (2020), started all 10 games...recorded 34 tackles, five tackles for loss, one sack, one pass defensed and one fumble recovery...named SEC Defensive Lineman of the Week for his performance against Mississippi State...as a junior (2019), saw action in 12 games and made three starts...tallied 34 tackles, five tackles for loss, a career-high 2.5 sacks, one pass defensed and one blocked extra point attempt...as a sophomore (2018), appeared in all 13

games...notched nine tackles, two tackles for loss, one sack, one pass defensed and two blocked field goals...as a freshman (2017), played in 12 contests...posted 17 tackles, one tackle for loss, one sack, one

pass defensed and one blocked kick... graduated from Texas A&M with a degree in youth development.

High school/personal: attended Bellaire (Texas) High School where he tallied 77 tackles and 10 sacks as a senior in 2016...tabbed as a four-star recruit by Scout and Rivals, and a three-star recruit by PrepStar and ESPN...began playing football as a junior in high school...also played basketball...son of Jackie and Dexter Peevy...has two brothers, Brandon Joseph and Trevor Peevy, and one sister, Marché Peevy...@jaydenpeevy on Twitter and Instagram...born Jayden Peevy on Sept. 3, 1999 in Bellaire, Texas



REGGIE ROBERSON JR

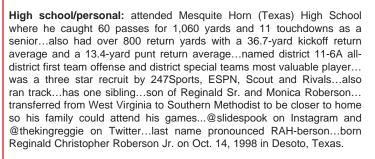
WIDE RECEIVER • 5'11" • 193 LBS • COLLEGE: SOUTHERN METHODIS



As a redshirt senior (2021), started all 12 games and amassed 51 catches for 625 yards and six touchdowns...caught a season-long 66-yard reception...added three punt returns for seven yards...named to the Maxwell Award watch list, Biletnikoff Award watch list and Earl Campbell Tyler Rose Award watch list...as a senior (2020), started four games... caught 22 passes for 474 yards and five scores, including a career-best long of 85 yards, before suffering a season-ending injury...posted four kick returns for 95 yards...named to the Maxwell Award watch list, Biletnikoff Award watch list and Earl Campbell Tyler Rose Award watch list...as a junior (2019), started eight games and ranked second on the team with 43 catches for a career-high 803 yards and six touchdowns...caught a season-long pass of 75 yards...as a sophomore (2018), played in 10 games and made seven starts in his first season at Southern Methodist...

caught a career-high 52 passes for 802 yards with six touchdowns...added five kick returns for 206 yards and one touchdown... posted five games with more than 100 all-purpose yards...added three carries for 10

yards...transferred to Southern Methodist from West Virginia in 2017...as a freshman (2017), saw action in 12 games in his lone season at West Virginia...finished with six catches for 30 yards and one touchdown... graduated from Southern Methodist in December 2021 with a degree in education and human development.





Tennessee Titans 2022 Media Guide **Rookie Free Agents**

COLLEGE: CULVER-STOCKTON

Signed by the Titans as an undrafted free agent on May 13, 2022... appeared in 48 games and made 48 consecutive starts at left tackle... became the first three-time All-American at the same position in the NAIA.

As a fifth-year senior (2021), started all 11 games at left tackle...earned first-team All-American honors from the Associated Press, NAIA, and the American Football Coaches Association...was a first-team Heart of America Athletic Conference North Division selection...as a senior (2020), started all four games at left tackle...awarded first-team All-American honors from the AFCA... earned first-team Heart of America Athletic Conference North Division recognition...as a junior (2019), started all 11 games at tackle... earned first-team All-American recognition from the AFCA and secondteam All-American honors from the Associated Press... was a first-team Heart of America Athletic Conference North Division selection...as a sophomore (2018), started all 11 games at left tackle... was a first team Heart of America Athletic Conference North Division selection...as a freshman (2017), started all 11 games at left tackle...graduated in

December 2021 with a degree in physical education from Culver-Stockton.

High school/personal: attended McHenry (III.) High School...also played basketball...son of Candace Compton, and William and Bernadette Rupcich...Rupcich was the only NAIA player invited to the NFL Combine... @rupcich andrew on Twitter and @andrew rupcich on Instagram...last name pronounced RUP-sitch...born Andrew Rupcich on April 1, 1999 in Wonder Lake, III.



CALEB **SHUDAK**

KER • 5'7" • 177 LBS • COLLEGE: IOWA

Signed by the Titans as an undrafted free agent on May 13, 2022... appeared in 36 games as a placekicker over four seasons at Iowa (2018-21) and converted 24 of 29 field goals for a program-record 82.8 percent (min. 25 attempts)...made all 37 extra point tries (100 percent)...made a career-long kick of 51 yards...added 199 kickoffs for 12,112 yards (60.9yard avg.) and 106 touchbacks.

As a graduate (2021), saw action in 14 games...converted 24 of 28 field goals (85.7 percent) including a long of 51...his field goal percentage ranked fourth-best for a single season in school history...made all 36 extra point attempts... scored 108 points which ranked as the fifth-best single-season scoring total in program history...named team captain...earned first-team All-Big Ten recognition by the league's media, second team All-Big Ten by league coaches, and third team All-America by Associated Press..... semifinalist for the Lou Groza Award...as a senior (2020), handled kickoff duties in all eight games...posted 51 kickoffs for 3,136 yards and 30 touchbacks...attempted one 52-yard field goal but was unsuccessful... as a junior (2019), played in 13 games and handled kickoff duties... posted 75 kickoffs for 4,365 yards (58.2-yard avg.) with 31 touchbacks... as a sophomore (2018), appeared in one contest and converted his lone extra point try...recorded one kickoff for 40 yards...as a redshirt freshman (2017), did not see game action after suffering an injury...redshirted in 2016...graduated from Iowa in May 2020 with a degree in civil and

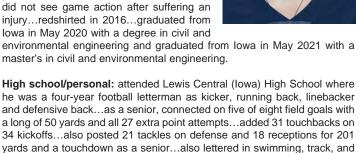
environmental engineering and graduated from Iowa in May 2021 with a master's in civil and environmental engineering.

baseball and competed in tennis...son of Trudi and Jeff Shudak...father,

Jeff, was a placekicker at Iowa State...engaged to Bri Alff...@cshudak10 on

Twitter and @kicker_shu10 on Instagram...last name pronounced SHOE-

dack...born Caleb Shudak on Nov. 19, 1997 in Council Bluffs, Iowa.





Tennessee Titans 2022 Media Guide Rookie Free Agents

4

RYAN **Stonehouse**

PUNTER • 5'10" • 193 LBS • COLLEGE: COLORADO STATE



Signed by the Titans as an undrafted free agent on May 13, 2022... appeared in 53 games over five seasons at Colorado State (2017-21) and is the NCAA career record holder for gross punt average (47.8)...career totals include 244 punts for 11,656 yards (47.8 avg) including a long of 81 yards...tallied 90 punts placed inside the 20-yard line and 106 punts of 50+yards... became the first player in program history to log 11,000 punting yards in a career.

As a graduate (2021), set the NCAA career punt average record by concluding his career at 47.8 average yards per attempt...appeared in 12 games and logged 58 punts for 2,953 yards (50.9 avg.) including a careerlong of 81 yards...registered 27 punts placed inside the 20-yard line and 32 punts of 50+ yards...was a second-team All-Mountain West selection and a Ray Guy Award semifinalist...as a senior (2020), saw action in four games and posted 26 punts for 1,178 yards (45.3 avg.) including a long of 58...added eight punts placed inside the 20 and nine punts of 50+ yards... as a junior (2019), played in 12 games and punted 49 times for 2,274 yards (46.4 avg.) including a long of 64...placed 13 punts inside the 20 and boomed 16 punts of 50+ yards...named first team All-Mountain West for the second consecutive year...as a sophomore (2018), appeared in all 12 games and totaled 65 punts for 3,140 yards (48.3 avg.) including a long of 70 yards...added 18 punts placed inside the 20 and 31 punts of 50+

yards...had one punt blocked...completed one 11-yard pass on a fake punt...earned first-team All-Mountain West recognition... as a freshman (2017), played in 13 games and punted 46 times for 2,111 yards (45.9)

avg.) including a long of 65 yards...placed 24 punts inside the 20 and logged 18 punts of 50+ yards...earned honorable mention All-Mountain West honors...graduated from Colorado State in May 2021 with a degree in sociology.

High school/personal: attended Mater Dei (Calif.) High School where he was named the nation's top punter by 247Sports as a senior...averaged 45.2 yards per punt as a senior...rated a three-star prospect by Scout, Rivals, and 247Sports... son of Natalie Banks and Paul Stonehouse... father, Paul, was a punter for Stanford...uncle, John Stonehouse was a punter at Southern California and was signed by the New York Giants as a rookie free agent in 1996...uncle, Jeff Banks, was a punter at Washington State...his younger cousin, Jack, is a punter at Missouri...enjoys working as a craftsman and has built an outdoor kitchen in his home...involved in fostering dogs...@_ryanstonehouse on Twitter and @ryanstonehouse on Instagram...born Ryan Matthew Stonehouse on May 11, 1999 in San Dimas, Calif.




CORNERBACK • 6'1" • 196 LBS • COLLEGE: GEORGIA TECH



As a redshirt junior (2021), started all 12 games and posted a career-high 33 tackles...also recorded two tackles for loss, one sack and seven passes defensed...as a junior (2020), saw action in six games and made five starts...tallied 20 tackles, three passes defensed and two fumble recoveries...as a sophomore (2019), started all 12 games and tied for 10th in the ACC with a career-high 11 passes defensed...added 23 tackles, two tackles for loss, one interception and one fumble recovery...earned All-ACC honorable mention recognition...as a redshirt freshman (2018), saw action in 12 games with 11 starts...amassed 24 tackles, 1.5 tackles for loss, one sack, one interception, seven passes defensed and one forced fumble...redshirted in 2017...graduated from Georgia Tech with a degree in business administration in December 2020.

High school/personal: attended Brother Martin (La.) High School where he was rated a four-star prospect by ESPN and Rivals...named second

team all-state, first team all-district and allmetro after recording 53 tackles and three interceptions as a junior in 2015...was also a four-year letterwinner, three-year captain and an all-district and all-metro selection in



basketball...pursued a second degree in building construction and facility management during his final year at Georgia Tech...has two brothers, Pat Jr. and Bruce, and one sister, Starr...son of Pat and Robin Swilling... father, Pat, was drafted by the New Orleans Saints in the third round of the 1986 NFL Draft and was the Defensive Player of the Year in 1991...Pat Swilling played defensive line for Georgia Tech (1982-85) and holds the program's all-time single-season sack record (15)...he was inducted into the College Football Hall of Fame in 2009...brother, Bruce Jordan-Swilling, was a running back and linebacker for the Yellow Jackets from 2017-21... brother, Pat, played basketball at Tulsa... uncles, Darrell and Ken Swilling played at Georgia Tech from 1988-91 and were members of the Yellow Jackets' 1990 national championship team...@swillingtre on Twitter and @treswilling on Instagram...born Tre Patrick Swilling on March 26, 1999 in New Orleans, La.



TENNESSEE TITANS 2021 REVIEW

Tennessee Titans 2022 Media Guide 2021 Review

2021-2022 TITANS TRANSACTIONS

	2021		PARKER HESSE and LS MATT ORZECH
January 2	Activated P BRETT KERN from reserve/COVID-19; activated	May 11	Signed free agent CB QUENTON MEEKS
January 3	K SAM SLOMAN from the practice squad to the active roster standard elevation; activated OLB BROOKS REED from the practice squad to the active roster COVID-19 replacement Placed DT TEAIR TART on reserve/COVID-19	May 14	Signed the following undrafted free agents: G/C COLE BANWART, FB TORY CARTER, TE MILLER FORRISTALL, K BLAKE HAUBEIL, OL CHANDON HERRING, DT NAQUAN JONES, TE BRILEY MOORE, OLB JUSTUS REED, RB MEKHI
January 6	Released WR RASHARD DAVIS from the practice squad; signed WR MARCUS JOHNSON to the practice squad; restored OLB TUZAR SKIPPER to the practice from practice squad injured		SARGENT and P JAMES SMITH; signed first-round choice CB CALEB FARLEY, second-round choice T DILLON RADUNZ, fourth-round choice WR DEZ FITZPATRICK, sixth-round choice WR RACEY McMATH and sixth-round choice S BRADY
January 7	Activated K STEPHEN GOSTKOWSKI from reserve/COVID-19; placed G/C AARON BREWER on reserve/COVID-19	May 17	BREEZE Waived WR RASHARD DAVIS; waived non-football injury LB
January 11	Signed T PAUL ADAMS, WR RASHARD DAVIS, TE PARKER HESSE, WR CODY HOLLISTER, TE TOMMY HUDSON, LB	May 26	DAVIN BELLAMY; signed free agent WR KALIJA LIPSCOMB Signed free agent T CHRISTIAN DILAURO
	JAN JOHNSON, T BRANDON KEMP, QB DeSHONE KIZER, K TUCKER McCANN, C DANIEL MUNYER, OLB NATE ORCHARD, LS MATT ORZECH, WR CHESTER ROGERS and OLB TUZAR SKIPPER to future contracts	June 3	Waived DT DAYLON MACK; waived DT JULLIAN TAYLOR with injury waiver; signed free agents DT TREVON COLEY and DT ABRY JONES
January 13	Signed TE JARED PINKNEY to a future contract	June 4	Waived injured T ANTHONY McKINNEY; placed CB KEVIN JOHNSON on reserve/retired; signed free agent G ADAM COON
January 14	Signed LB DAVIN BELLAMY and DT DAYLON MACK to future contracts	June 8	Waived T ANTHONY McKINNEY from reserve/injured with an injury settlement
January 15	Offensive coordinator ARTHUR SMITH is named head coach of the Atlanta Falcons	June 9	Traded a second-round pick in the 2022 NFL Draft and a conditional fourth-round pick in the 2023 NFL Draft to the Atlanta
January 18	Activated G/C AARON BREWER and DT TEAIR TART from reserve/COVID-19		Falcons for WR JULIO JONES and a sixth-round draft pick in the 2023 NFL Draft
January 21	Signed WR MASON KINSEY to a future contract	June 10	Signed fourth-round choice OLB RASHAD WEAVER
January 29	Elevated SHANE BOWEN to defensive coordinator, TODD DOWNING to offensive coordinator, RYAN CROW to outside linebackers coach, MATT EDWARDS to assistant special teams	June 17	Waived OLB JUSTUS REED; signed free agent CB KEVIN PETERSON
	coach, ZAK KUHR to inside linebackers assistant and LUKE	July 23	Signed third-round choice CB ELIJAH MOLDEN
	STECKEL to tight ends coach; hired KENECHI UDEZE as defensive line assistant	July 24	Signed third-round choice LB MONTY RICE; placed DT ABRY JONES on reserve/retired; placed G/C AARON BREWER and
February 1	Signed DB MAURICE SMITH to a future contract		CB CALEB FARLEY on non-football injury; placed OLB BUD DUPREE, RB JEREMY McNICHOLS and T TY SAMBRAILO on
February 11	Hired ERIK FRAZIER as offensive skill assistant and JASON HOUGHTALING as offensive line assistant		physically unable to perform
February 25	Terminated vested veterans WR ADAM HUMPHRIES and CB CHRIS MILTON; waived CB BREON BORDERS; signed free	July 25	Waived OLB TUZAR SKIPPER; signed free agent OLB JOHN SIMON
	agent DT JULLIAN TAYLOR	July 26	Waived DT BRUCE HECTOR; signed free agents DT KYLE PEKO and DT ANTHONY RUSH
March 1 March 9	Signed free agent CB BREON BORDERS Signed free agent WR MARCUS JOHNSON	July 28	Placed CB CHRIS JONES on reserve/COVID-19; signed free
March 10	Terminated vested veterans CB MALCOLM BUTLER and S	July 29	agent CB BRIEAN BODDY-CALHOUN Placed OLB BUD DUPREE on reserve/COVID-19
March 16	KENNY VACCARO Terminated vested veterans CB ADOREE' JACKSON and T	July 30	Waived injured OL ELIJAH NKANSAH; signed free agents C PATRICK MORRIS and C SPENCER PULLEY
March 17	DENNIS KELLY Traded T ISAIAH WILSON and a 2022 seventh-round selection to the Miami Dolphins for their 2021 seventh-round selection;	July 31	Activated OLB BUD DUPREE from reserve/COVID-19; placed T BRANDON KEMP on injured reserve; waived CB QUENTON
March 19	signed free agent TE ANTHONY FIRKSER Signed unrestricted free agents DL DENICO AUTRY, LS	August 1	MEEKS; signed free agent TE LUKE STOCKER Waived K BLAKE HAUBEIL; claimed K SAM FICKEN off waivers from the N.Y. Jets; placed TE BRILEY MOORE on
	MORGAN COX, OLB BUD DUPREE and T KENDALL LAMM; signed free agent CB JANORIS JENKINS	August 2	injured reserve Moved RB JEREMY McNICHOLS and T TY SAMBRAILO from
March 22	Signed unrestricted free agents CB KEVIN JOHNSON and T TY SAMBRAILO		physically unable to perform to the active roster; moved CB CALEB FARLEY from non-football injury to the active roster
March 23	Signed unrestricted free agents LB JAYON BROWN, WR JOSH REYNOLDS and TE GEOFF SWAIM; signed free agent OLB OLA ADENIYI	August 3	Waived OL ELIJAH NKANSAH from reserve/injured with an injury settlement
March 30	Signed unrestricted free agent S MATTHIAS FARLEY	August 5	Terminated vested veteran QB DeSHONE KIZER; placed CB GREG MABIN and C SPENCER PULLEY on injured
April 7	Hired JIM SCHWARTZ as senior defensive assistant		reserve; signed free agents QB MATT BARKLEY, TE DONNIE
April 23	Signed free agents LB B.J. BELLO, DT WOODROW HAMILTON IV, DT BRUCE HECTOR and CB CHRIS JONES	August 6	ERNSBERGER, T BRENT QVALE and G ROSS REYNOLDS Moved OLB BUD DUPREE from physically unable to perform
April 29	Claimed OL ELIJAH NKANSAH off waivers from the Indianapolis Colts; drafted CB CALEB FARLEY (first round, 22nd overall)		to the active roster; waived C PATRICK MORRIS; activated CB CHRIS JONES from reserve/COVID-19
April 30	Drafted OL DILLON RADUNZ (second round, 53rd overall), LB MONTY RICE (third round, 92nd overall) and CB ELIJAH MOLDEN (third round, 100th overall)	August 7	Placed WR CODY HOLLISTER on injured reserve; signed free agent G JORDAN ROOS Welved injured TE PONNIE ERNSBERGER: terminated vested
May 1	MOLDEN (third round, 100th overall) Drafted WR DEZ FITZPATRICK (fourth round, 109th overall), OLB RASHAD WEAVER (fourth round, 135th overall), WR	August 10	Waived injured TE DONNIE ERNSBERGER; terminated vested veterans CB GREG MABIN and C SPENCER PULLEY from reserve/injured with injury settlements
	RACEY McMATH (sixth round, 205th overall), S BRADY BREEZE (sixth round, 215th overall)	August 11	Signed free agent TE GABE HOLMES
May 4	Signed free agent WR FRED BROWN	August 12	Waived injured G ADAM COON; waived WR KALIJA LIPSCOMB; signed free agents S REGGIE FLOYD and S
May 6	Waived CB KAREEM ORR; signed free agents RB BRIAN HILL, CB GREG MABIN and LB JUSTIN MARCH-LILLARD	August 14	TEDRIC THOMPSON Waived TE DONNIE ERNSBERGER from reserve/injured with
May 10	Terminated vested veteran OLB NATE ORCHARD; waived TE		an injury settlement

2021-2022 TITANS TRANSACTIONS

- August 15 Terminated vested veteran TE GABE HOLMES; placed LB
 B.J. BELLO on injured reserve; signed free agent TE DEON
 YELDER

 August 16 Waived S REGGIE FLOYD, P JAMES SMITH and TE DEON
- YELDER; waived injured DB MAURICE SMITH; placed CB KEVIN PETERSON on injured reserve; signed free agents S CLAYTON GEATHERS and S BRADLEY McDOUGALD
- August 17 Signed free agent LB NICK DZUBNAR; waived T PAUL ADAMS; placed DT TREVON COLEY and S TEDRIC THOMPSON on injured reserve; waived WR CODY HOLLISTER from reserve/injured with an injury settlement
- August 18 Signed free agent S JAMAL CARTER
- August 19 Placed T BRENT QVALE on injured reserve; signed free agent T PAUL ADAMS
- August 20 Waived G ADAM COON from reserve/injured with an injury settlement; terminated vested veteran S TEDRIC THOMPSON from reserve/injured with an injury settlement
- August 23 Placed DT ANTHONY RUSH on reserve/COVID-19; waived injured T PAUL ADAMS, K TUCKER McCANN and G ROSS REYNOLDS; claimed DL FREEDOM AKINMOLADUN off waivers from the Cincinnati Bengals
- August 24 Placed LB NICK DZUBNAR and RB JEREMY McNICHOLS on reserve/COVID-19; terminated vested veteran CB KEVIN PETERSON from injured reserve
- August 25 Placed OLB HAROLD LANDRY III on reserve/COVID-19; claimed OL DERWIN GRAY off waivers from the Jacksonville Jaguars; waived DB MAURICE SMITH from reserve/injured with an injury settlement
- August 26 Placed LB JUSTIN MARCH-LILLARD, TE GEOFF SWAIM and QB RYAN TANNEHILL on reserve/COVID-19; moved G/C AARON BREWER from non-football injury to the active roster; signed free agents DB NATE BROOKS, RB JAVIAN HAWKINS and LB CASSH MALUIA; placed DT KYLE PEKO on injured reserve
- August 27 Activated DT ANTHONY RUSH from reserve/COVID-19
- August 28 Placed WR RACEY McMATH on reserve/COVID-19; waived T PAUL ADAMS from reserve/injured with an injury settlement
- August 29 Terminated vested veterans S CLAYTON GEATHERS and OLB JOHN SIMON; waived DL FREEDOM AKINMOLADUN, DB NATE BROOKS and LB CASSH MALUIA; placed RB BRIAN HILL on injured reserve; placed C BEN JONES on reserve/ COVID-19
- August 30 Placed G NATE DAVIS on reserve/COVID-19; waived injured OL CHANDON HERRING; waived G ROSS REYNOLDS from reserve/injured with an injury settlement; terminated vested veteran T BRENT QVALE from reserve/injured with an injury settlement
- August 31 Terminated vested veterans CB BRIEAN BODDY-CALHOUN, S
 JAMAL CARTER and DL WOODROW HAMILTON IV; waived
 G/C COLE BANWART, WR FRED BROWN, FB TORY CARTER,
 T CHRISTIAN DILAURO, WR DEZ FITZPATRICK, TE MILLER
 FORRISTALL, OL DERWIN GRAY, RB JAVIAN HAWKINS, LB
 JAN JOHNSON, DT NAQUAN JONES, WR MASON KINSEY,
 TE JARED PINKNEY, OLB WYATT RAY and G JORDAN ROOS
- September 1 Terminated vested veteran QB MATT BARKLEY; claimed C/G COREY LEVIN off waivers from the N.Y. Jets; signed CB BRIEAN BODDY-CALHOUN, S JAMAL CARTER, FB TORY CARTER, T CHRISTIAN DILAURO, WR DEZ FITZPATRICK, TE MILLER FORRISTALL, OL DERWIN GRAY, DL WOODROW HAMILTON IV, LB JAN JOHNSON, DT NAQUAN JONES, WR MASON KINSEY and G JORDAN ROOS to the practice squad; placed G/C COLE BANWART on reserve/COVID-19
- September 2 Terminated vested veteran TE LUKE STOCKER; placed RB DARRYNTON EVANS, WR MARCUS JOHNSON and C DANIEL MUNYER on injured reserve; signed QB MATT BARKLEY and DE AMANI BLEDSOE to the practice squad; terminated vested vested veteran RB BRIAN HILL from reserve/injured with an injury settlement; activated LB NICK DZUBNAR from reserve/ COVID-19
- September 3 Placed S BRADY BREEZE on injured reserve; activated OLB HAROLD LANDRY III and WR RACEY McMATH from reserve/
 COVID-19; released TE MILLER FORRISTALL from the practice squad; signed TE MYCOLE PRUITT to the practice squad
- September 4 Activated RB JEREMY McNICHOLS and QB RYAN TANNEHILL from reserve/COVID-19; terminated vested veteran DT KYLE

- PEKO from reserve/injured with an injury settlement

 September 6 Waived CB CHRIS JONES and C/G COREY LEVIN; activated LB JUSTIN MARCH-LILLARD and TE GEOFF SWAIM from
 - reserve/COVID-19; terminated vested veteran LB JUSTIN MARCH-LILLARD
- September 7 Terminated vested veteran S BRADLEY McDOUGALD; placed S BRADY BREEZE on reserve/COVID-19; waived OL CHANDON HERRING from reserve/injured with an injury settlement; released OL DERWIN GRAY from the practice squad
- September 8 Activated G NATE DAVIS and C BEN JONES from reserve/ COVID-19; signed CB CHRIS JONES, C/G COREY LEVIN and S BRADLEY McDOUGALD to the practice squad
- September 9 Activated G/C COLE BANWART from reserve/COVID-19; waived G/C COLE BANWART
- September 10 Released T CHRISTIAN DILAURO from the practice squad; signed K MICHAEL BADGLEY to the practice squad
- September 11 Placed K SAM FICKEN on injured reserve; signed K MICHAEL BADGLEY from the practice squad to the active roster; activated S BRADLEY McDOUGALD and TE MYCOLE PRUITT from the practice squad to the active roster standard elevation; signed K RANDY BULLOCK to the practice squad
- September 13 Waived K MICHAEL BADGLEY and TE TOMMY HUDSON; signed S BRADLEY McDOUGALD and TE MYCOLE PRUITT from the practice squad to the active roster; released LB JAN JOHNSON from the practice squad; signed T CHRISTIAN DILAURO and LB JOE JONES to the practice squad
- September 14 Signed TE AUSTIN FORT to the practice squad
- September 15 Placed S AMANI HOOKER on injured reserve; signed K RANDY
 BULLOCK from the practice squad to the active roster; signed
 TE TOMMY HUDSON to the practice squad
- September 16 Activated S BRADY BREEZE from reserve/COVID-19 returning him back to injured reserve
- September 17 Released T CHRISTIAN DILAURO from the practice squad; signed K RYAN SANTOSO to the practice squad
- September 18 Activated TE TOMMY HUDSON from the practice squad to the active roster standard elevation
- September 20 Released K RYAN SANTOSO from the practice squad; signed T CHRISTIAN DILAURO to the practice squad
- September 21 Terminated vested veteran S BRADLEY McDOUGALD; waived DT ANTHONY RUSH
- September 22 Signed DT NAQUAN JONES from the practice squad to the active roster; signed DL ANDREW BROWN to the practice squad
- September 24 Signed TE TOMMY HUDSON from the practice squad to the active roster
- September 25 Activated FB TORY CARTER and DT WOODROW HAMILTON IV from the practice squad to the active roster standard elevation
- September 28 Placed OLB DERICK ROBERSON and OLB RASHAD WEAVER on injured reserve; released DL ANDREW BROWN from the practice squad; signed OLB SHARIF FINCH to the practice squad
- September 29 Designated S BRADY BREEZE and WR MARCUS JOHNSON to return to practice; signed DE ABDULLAH ANDERSON to the practice squad
- September 30 Signed free agent P JOHNNY TOWNSEND
- October 1 Placed DL LARRELL MURCHISON on injured reserve; signed DL WOODROW HAMILTON IV and OLB SHARIF FINCH from the practice squad to the active roster
- October 2 Activated DE AMANI BLEDSOE and FB TORY CARTER from the practice squad to the active roster standard elevation
- October 5 Signed OLB JOHN SIMON and DT CARAUN REID to the practice squad; waived K TUCKER McCANN from injured reserve
- October 6 Designated RB DARRYNTON EVANS to return to practice
- October 8 Placed G/C AARON BREWER, LB JAYON BROWN, TE TOMMY HUDSON and WR RACEY McMATH on injured reserve; signed DE AMANI BLEDSOE, LB JOE JONES and C/G COREY LEVIN from the practice squad to the active roster
- October 9 Waived OLB SHARIF FINCH; signed OLB JOHN SIMON from the practice squad to the active roster; Activated WR MARCUS JOHNSON from reserve/injured, designated for return; activated S JAMAL CARTER and DT CARAUN REID from the practice squad to the active roster standard elevation
- October 12 Terminated vested veteran DT WOODROW HAMILTON IV;

2021 Review Tennessee Titans 2022 Media Guide

2021-2022 TITANS TRANSACTIONS

- placed T TY SAMBRAILO on reserve/retired; placed P BRETT KERN on reserve/COVID-19; signed T DERWIN GRAY and C JIMMY MURRAY to the practice squad
- October 13 Signed LB AVERY WILLIAMSON from the Denver Broncos practice squad; signed LB DYLAN COLE and DT KYLE PEKO to the practice squad; designated S AMANI HOOKER to return to
- Placed CB KRISTIAN FULTON on injured reserve; activated S October 18 AMANI HOOKER from reserve/injured, designated for return; activated FB TORY CARTER from the practice squad to the active roster COVID-19 replacement
- Placed WR CAMERON BATSON and CB CALEB FARLEY on October 19 injured reserve; waived P JOHNNY TOWNSEND; activated S BRADY BREEZE from reserve/injured, designated for return
- Signed T BOBBY HART from the Buffalo Bills practice squad; October 20 signed CB GREG MABIN from the Arizona Cardinals practice squad; designated DL LARRELL MURCHISON and C DANIEL MUNYER to return to practice
- October 22 Activated P BRETT KERN from reserve/COVID-19
- October 23 Waived RB MEKHI SARGENT; activated RB DARRYNTON EVANS and DL LARRELL MURCHISON from reserve/injured. designated for return; activated CB CHRIS JONES and WR MASON KINSEY from the practice squad to the active roster standard elevation
- Released DE ABDULLAH ANDERSON, LB DYLAN COLE and October 26 C JIMMY MURRAY from the practice squad; signed DT ELI ANKOU and RB MEKHI SARGENT to the practice squad
- Designated C/G AARON BREWER, LB JAYON BROWN and October 27 OLB DERICK ROBERSON to return to practice; signed RB DONTRELL HILLIARD to the practice squad
- Placed RB DARRYNTON EVANS on injured reserve October 29
- October 30 Signed FB TORY CARTER from the practice squad to the active roster; activated DT ELI ANKOU and RB DONTRELL HILLIARD from the practice squad to the active roster standard elevation
- November 1 Placed RB DERRICK HENRY on injured reserve; activated C **DANIEL MUNYER** from reserve/injured, designated for return
- Terminated vested veteran LB AVERY WILLIAMSON: released November 2 DT ELI ANKOU, DT CARAUN REID and RB MEKHI SARGENT from the practice squad; signed CB NATE BROOKS, RB D'ONTA FOREMAN, RB ADRIAN PETERSON and NT NILES SCOTT to the practice squad
- November 4 Waived C DANIEL MUNYER
- Signed RB ADRIAN PETERSON from the practice squad to the November 5 active roster
- Waived OLB JOHN SIMON: placed FB KHARI BLASINGAME November 6 on injured reserve; activated G/C AARON BREWER and LB JAYON BROWN from reserve/injured, designated for return; signed RB D'ONTA FOREMAN from the practice squad to the active roster; signed LB DYLAN COLE and C DANIEL MUNYER to the practice squad; activated LB DYLAN COLE and CB CHRIS JONES from the practice squad to the active roster standard elevation
- November 9 Waived CB BREON BORDERS and WR JOSH REYNOLDS; released CB NATE BROOKS from the practice squad
- Designated CB KRISTIAN FULTON to return to practice; signed November 10 CB CHRIS JONES from the practice squad to the active roster; practice squad QB MATT BARKLEY signed to the Carolina Panthers active roster; signed QB KEVIN HOGAN and WR CHRIS ROWLAND to the practice squad
- November 11 Signed CB BREON BORDERS to the practice squad
- Placed DB DANE CRUIKSHANK and WR JULIO JONES on November 13 injured reserve; activated CB KRISTIAN FULTON from reserve/ injured, designated for return; signed WR DEZ FITZPATRICK from the practice squad to the active roster; activated LB DYLAN COLE and DT KYLE PEKO from the practice squad to the active roster standard elevation
- November 15 Waived DE AMANI BLEDSOE and T BOBBY HART
- Activated OLB DERICK ROBERSON from reserve/injured, November 16 designated for return; signed LB DYLAN COLE from the practice squad to the active roster; signed WR CODY HOLLISTER to the practice squad
- November 17 Signed DT KYLE PEKO from the practice squad to the active roster; signed DE AMANI BLEDSOE and T BOBBY HART to the practice squad; designated TE TOMMY HUDSON to return to

- November 19 Practice squad T BOBBY HART signed to the Buffalo Bills active roster
- November 20 Placed OLB BUD DUPREE on injured reserve; activated TE TOMMY HUDSON from reserve/injured, designated for return; activated CB BREON BORDERS and RB DONTRELL HILLIARD from the practice squad to the active roster standard elevation
- November 22 Placed LB JOE JONES on reserve/COVID-19
- Waived RB ADRIAN PETERSON; placed CB CHRIS JACKSON November 23 and WR MARCUS JOHNSON on injured reserve; signed RB DONTRELL HILLIARD from the practice squad to the active roster; signed free agents OLB JOHN SIMON and CB BUSTER SKRINE: released WR CHRIS ROWLAND and NT NILES SCOTT from the practice squad; signed WR AUSTIN MACK, RB RODNEY SMITH, DE KEVIN STRONG and WR GOLDEN TATE to the practice squad; designated FB KHARI BLASINGAME to return to practice
- November 24 Placed QB LOGAN WOODSIDE on reserve/COVID-19
- November 26 Placed TE AUSTIN FORT on practice squad reserve/COVID-19; signed QB DeSHONE KIZER to the practice squad
- November 27 Placed WR A.J. BROWN on injured reserve: activated FB KHARI BLASINGAME from reserve/injured, designated for return; activated QB KEVIN HOGAN and DE KEVIN STRONG from the practice squad to the active roster standard elevation; activated CB BREON BORDERS and WR CODY HOLLISTER from the practice squad to the active roster COVID-19 replacement
- Activated LB JOE JONES from reserve/COVID-19; placed S November 29 KEVIN BYARD on reserve/COVID-19; released QB DeSHONE KIZER from the practice squad
- Placed LB MONTY RICE on injured reserve; released WR November 30 AUSTIN MACK from the practice squad
- December 4 Activated QB LOGAN WOODSIDE from reserve/COVID-19 Waived OLB JOHN SIMON; designated DB DANE December 6 CRUIKSHANK, WR JULIO JONES and WR RACEY McMATH to
 - return to practice; signed OLB TUZAR SKIPPER to the practice squad; activated TE AUSTIN FORT from practice squad reserve/ COVID-19 Activated S KEVIN BYARD from reserve/COVID-19
- December 7
- December 8 Released RB RODNEY SMITH from the practice squad; placed S JAMAL CARTER on practice squad/injured; signed DB RODNEY **CLEMONS** and **RB JORDAN WILKINS** to the practice squad
- Claimed LB ZACH CUNNINGHAM off waivers from the Houston December 9 Texans
- Waived S BRADY BREEZE: placed TE TOMMY HUDSON December 11 on injured reserve; activated DB DANE CRUIKSHANK, WR JULIO JONES and WR RACEY McMATH from reserve/injured, designated for return; activated WR CODY HOLLISTER and DE KEVIN STRONG from the practice squad to the active roster standard elevation
- December 13 Placed S JAMAL CARTER on practice squad reserve/COVID-19
- December 14 Placed WR DEZ FITZPATRICK on reserve/COVID-19
- December 15 Designated OLB BUD DUPREE to return to practice; practice squad CB BREON BORDERS signed to the Arizona Cardinals active roster; signed CB NATE BROOKS to the practice squad
- Placed FB TORY CARTER on injured reserve; activated OLB December 18 BUD DUPREE from reserve/injured, designated for return; activated WR CODY HOLLISTER and C DANIEL MUNYER from the practice squad to the active roster standard elevation; activated DE KEVIN STRONG from the practice squad to the active roster COVID-19 replacement
- December 20 Placed CB ELIJAH MOLDEN on reserve/COVID-19; designated WR A.J. BROWN and CB CHRIS JACKSON to return to practice
- December 22 Placed G RODGER SAFFOLD III on reserve/COVID-19
- Placed T KENDALL LAMM on reserve/COVID-19: activated December 23 WR A.J. BROWN and CB CHRIS JACKSON from reserve/ injured, designated for return; activated T CHRISTIAN DILAURO from the practice squad to the active roster standard elevation; activated C DANIEL MUNYER and DE KEVIN STRONG from the practice squad to the active roster COVID-19 replacement
- December 24 Placed T TAYLOR LEWAN on reserve/COVID-19; activated WR DEZ FITZPATRICK from reserve/COVID-19; restored S JAMAL CARTER to practice squad/injured reserve from practice squad reserve/COVID-19

2021-2022 TITANS TRANSACTIONS

	EULI LULL IIIAI	is livalisi	ACTIONS
December 25	Placed G NATE DAVIS on reserve/COVID-19	March 15	Terminated vested veteran CB JACKRABBIT JENKINS
December 26	Placed WR NICK WESTBROOK-IKHINE on reserve/COVID-19	March 16	Terminated vested veteran WR JULIO JONES with Post-June 1
December 27	Activated CB ELIJAH MOLDEN and G RODGER SAFFOLD		designation
	III from reserve/COVID-19; placed OLB BUD DUPREE, CB CALEB FARLEY, WR JULIO JONES and CB BUSTER SKRINE	March 17	Signed unrestricted free agent OL JAMARCO JONES
	on reserve/COVID-19; released CB NATE BROOKS from the	March 18	Signed unrestricted free agents RB TRENTON CANNON, CBEN JONES, TE GEOFF SWAIM and RB JORDAN WILKINS
Docombor 28	practice squad; signed T CEDRIC OGBUEHI to the practice squad	March 21	Signed free agent TE AUSTIN HOOPER ; signed unrestricted free agent S A.J. MOORE JR. ; terminated vested veteran C
December 28	Placed DE DENICO AUTRY and LB JAYON BROWN on reserve/COVID-19; placed WR CODY HOLLISTER on practice squad reserve/COVID-19	March 22	COREY LEVIN Signed unrestricted free agent CB BUSTER SKRINE; signed
December 29	Activated T TAYLOR LEWAN from reserve/COVID-19; placed		free agent C COREY LEVIN
December 23	CB BRIEAN BODDY-CALHOUN on practice squad reserve/ COVID-19; released T CEDRIC OGBUEHI from the practice squad; signed WR CALEB SCOTT to the practice squad	March 23	Traded a sixth-round pick in the 2023 NFL Draft to the Los Angeles Rams for WR ROBERT WOODS; signed unrestricted free agent LB DYLAN COLE
December 30	Activated G NATE DAVIS and CB CALEB FARLEY from reserve/COVID-19; signed T PAUL ADAMS and DB SHYHEIM CARTER to the practice squad	March 25	Signed unrestricted free agent RB DONTRELL HILLIARD hired CHASE BLACKBURN as assistant special teams coach elevated KYLAN BUTLER to offensive assistant and CLINTON McMILLAN to defensive line assistant
December 31	Activated WR NICK WESTBROOK-IKHINE from reserve/	March 30	Signed unrestricted free agent K RANDY BULLOCK
	COVID-19	April 4	Signed unrestricted free agent OLB OLA ADENIYI
		April 7	Waived T BRANDON KEMP
	<u>2022</u>	April 27	Exercised the fifth-year option on DT JEFFERY SIMMONS
January 1 January 3	Activated DE DENICO AUTRY, OLB BUD DUPREE and CB BUSTER SKRINE from reserve/COVID-19; activated WR CODY HOLLISTER from practice squad reserve/COVID-19; released WR CALEB SCOTT from the practice squad Activated LB JAYON BROWN, WR JULIO JONES and T KENDALL LAMM from recently (COVID-10); activated CB	April 28	Traded WR A.J. BROWN to the Philadelphia Eagles for their 2022 first-round pick (18th overall) and their 2022 third-round pick (101st overall); drafted WR TREYLON BURKS (first round 18th overall); traded a 2022 first-round pick (26th overall) and a 2022 third-round pick (101st overall) to the N.Y. Jets for their 2022 second-round pick (35th overall), their 2022 third-round pick (69th
	KENDALL LAMM from reserve/COVID-19; activated CB BRIEAN BODDY-CALHOUN from practice squad reserve/COVID-19; placed TE MYCOLE PRUITT on injured reserve; placed T PAUL ADAMS on practice squad reserve/COVID-19	April 29	overall) and their fifth-round pick (163rd overall) Drafted CB ROGER McCREARY (second round, 35th overall) and OL NICHOLAS PETIT-FRERE (third round, 69th overall)
January 4	Waived CB CHRIS JONES and LB JOE JONES; released DB SHYHEIM CARTER, DB RODNEY CLEMONS and WR GOLDEN TATE from the practice squad; placed LB MONTY RICE on reserve/COVID-19		traded a 2022 third-round pick (90th overall) and a 2022 fifth- round pick (169th overall) to the Las Vegas Raiders for their 2022 third-round pick (86th overall); drafted QB MALIK WILLIS (third round, 86th overall)
January 5 January 6	Signed TE RYAN IZZO from the Seattle Seahawks practice squad; designated RB DERRICK HENRY to return to practice; signed DE Da'SHAWN HAND to the practice squad Signed CB CHRIS JONES and LB JOE JONES to the practice	April 30	Drafted RB HASSAN HASKINS (fourth round, 131st overall) TE CHIG OKONKWO (fourth round, 143rd overall), WR KYLE PHILIPS (fifth round, 163rd overall), S THEO JACKSON (sixth round, 204th overall) and LB CHANCE CAMPBELL (sixth round
January 8	squad Waived RB JEREMY McNICHOLS: signed DE KEVIN STRONG	May 2	219th overall); terminated vested veteran QB KEVIN HOGAN Waived TE AUSTIN FORT, LB NATE HALL, LB KOBE JONES
January 0	from the practice squad to the active roster; activated DE		and OLB TUZAR SKIPPER
	Da'SHAWN HAND and RB JORDAN WILKINS from the practice	May 9	Signed free agent CB GREG MABIN
January 10	squad to the active roster standard elevation Activated LB MONTY RICE from reserve/COVID-19; activated T PAUL ADAMS from practice squad reserve/COVID-19; released	May 12	Signed fourth-round choice RB HASSAN HASKINS, fifth-round choice KYLE PHILIPS, sixth-round choice THEO JACKSON and sixth-round choice CHANCE CAMPBELL
	T PAUL ADAMS from the practice squad	May 13	Signed the following undrafted free agents: OLB DAVID ANENIH
January 11 January 17	Signed RB JEREMY McNICHOLS to the practice squad; placed RB JORDAN WILKINS on practice squad reserve/COVID-19; signed LB KOBE JONES and DB CHRIS WILLIAMSON to future contracts Designated FB TORY CARTER to return to practice; activated		CB TRE AVERY, RB JULIUS CHESTNUT, DT HASKELL GARRETT, LB JACK GIBBENS, S MICHAEL GRIFFIN II, G HAYDEN HOWERTON, WR BRANDON LEWIS, T JALEN MCKENZIE, C/G XAVIER NEWMAN, TE THOMAS ODUKOYA. DT SAM OKUAYINONU, DE JAYDEN PEEVY, WR REGGIE
•	RB JORDAN WILKINS from practice squad reserve/COVID-19		ROBERSON JR., T ANDREW RUPCICH, K CALEB SHUDAK P RYAN STONEHOUSE and CB TRE SWILLING
January 19 January 21	Placed CB GREG MABIN on reserve/COVID-19 Activated RB DERRICK HENRY from reserve/injured, designated for activated CB CHRIS IONES from the practice activated.	May 16	Placed S JAMAL CARTER on injured reserve; signed free agents CB KENNETH GEORGE JR. and DL DeMARCUS WALKER
	for return; activated CB CHRIS JONES from the practice squad to the active roster standard elevation	May 18	Signed first-round choice WR TREYLON BURKS
January 24	Signed S JAMAL CARTER, T CHRISTIAN DILAURO, TE	May 20	Signed third-round choice OL NICHOLAS PETIT-FRERE
	AUSTIN FORT, OL DERWIN GRAY, QB KEVIN HOGAN, WR CODY HOLLISTER, LB JOE JONES, WR MASON KINSEY, C DANIEL MUNYER, G JORDAN ROOS and OLB TUZAR	May 24 June 1	Signed fourth-round choice TE CHIG OKONKWO Terminated vested veteran TE RYAN IZZO ; signed free agent WR JUWAN GREEN
	SKIPPER to future contracts; activated CB GREG MABIN from reserve/COVID-19	June 6	Waived OL DERWIN GRAY ; claimed OL CARSON GREEN of waivers from the Houston Texans
January 25	Signed DB SHYHEIM CARTER , S RODNEY CLEMONS and LB NATE HALL to future contracts	June 13	Terminated vested veteran S JAMAL CARTER from injured reserve
February 8	Hired TIM KELLY as passing game coordinator and BOBBY KING as inside linebackers coach	July 23	Waived DB RODNEY CLEMONS; declared TE TOMMY HUDSON, LB MONTY RICE and K CALEB SHUDAK physically
February 14	Signed free agent DE Da'SHAWN HAND		unable to perform; signed free agent DB JOSHUA KALU
February 22	Signed free agent WR JOSH MALONE		
February 23	Signed free agent OLB JUSTIN LAWLER		
March 10	Terminated vested veterans T KENDALL LAMM and RODGER	1	

Terminated vested veterans T KENDALL LAMM and RODGER

SAFFOLD III; waived RB DARRYNTON EVANS

March 10

TENNESSEE TITANS 2021 REGULAR SEASON PARTICIPATION CHART

	9/12	9/19	9/26	10/3	10/10	10/18	10/24	10/31	11/7	11/14	11/21	11/28	12/12	12/19	12/23	1/2	1/9		Season	Totals	_
Player	Ari	@ Sea			@Jax	Buf	KC		@LAR	NO	Hou	@NE	Jax	@Pit	SF	Mia	@Hou	GP		DNP	IA
Adams, Paul	Χ	Х	Χ	X	X	X	Χ	X	X	X	Χ	X	Χ	X	Χ	PS	R/PSC	0	0	0	0
Adeniyi, Ola	Р	Р	Р	Р	Р	Р	Р	Р	Р	Р	Р	IA	Р	Р	Р	Р	Р	16	0	0	1
Anderson, Abdullah Ankou, Eli	X	X	X	PS X	PS X	PS X	PS X	X NT	X	X	X X	X	X	X	X	X X	X X	0	0 1	0	0
Autry, Denico	P	P	DE	DE	DE	DE	DE	P	P	P	P	17	1 11	0	0						
Badgley, Michael	P	X	X	X	X	X	X	X	X	X	X	X	X	X	X	X	X	1	0	0	0
Barkley, Matt	PS	PS	PS	PS	PS	PS	PS	PS	PS	X	X	X	Χ	X	Χ	X	Х	0	0	0	0
Batson, Cameron	IA	IA	Р	Р	Р	Р	IR	IR	IR	IR	IR	IR	IR	IR	IR	IR	IR	4	0	0	2
Bello, B.J.	IR	IR	IR	IR	IR	IR	IR	IR	IR	IR	IR	IR	IR	IR	IR	IR	IR	0	0	0	0
Blasingame, Khari Bledsoe, Amani	P PS	FB PS	IA PS	P DE	FB DE	P P	FB IA	IA P	IR IA	IR P	IR PS	P PS	IA PS	P PS	PS PS	P PS	P PS	11 5	2	0	2
Boddy-Calhoun, Briea		PS	PS	PS	PS	PS	PS	PS	R/PSC		0	0	0	0							
Borders, Breon	P	P	Р	P	P	P	Р	P	P	PS	P	P	PS	X	Х	X	X	11	0	0	0
Breeze, Brady	R/C	IR	IR	IR	IR	IR	Р	IA	Р	Р	Р	Р	Χ	X	Χ	X	Χ	5	0	0	1
Brewer, Aaron	DNP	Р	Р	P	IR	IR	IR	IR	RG	Р	RG	RG	Р	LG	LG	P	Р	12	5	11	0
Brooks, Nate	X	X	X	X	X	X	X	X	PS	X	X	X	X	PS	PS	X	X	0	0	0	0
Brown, Andrew Brown, A.J.	X WR	X WR	PS WR	X IA	X WR	X WR	X WR	X WR	X WR	X WR	X WR	X IR	X IR	X IR	X WR	X WR	X WR	0 13	0 13	0	0 1
Brown, Jayon	ILB	IA	P	P	IR	IR	IR	IR	ILB	ILB	ILB	ILB	ILB	P	P	R/C	IA	10	6	0	2
Bullock, Randy	PS	P	P	Р	P	P	Р	P	P	P	P	P	Р	P	P	Р	P	16	0	0	0
Byard, Kevin	S	S	S	S	S	S	S	S	S	S	S	S	S	S	S	S	S	17	17	0	0
Carter, Jamal	PS	PS	PS	PS	Р	PS	PS	PS	PS	PS	PS	PS		R/PSC			PS-I	1	0	0	0
Carter, Shyheim	Х	X	X P	Х	Х	X	X	Х	X	X	X	X	Х	X	X	PS	X	0	0	0	0
Carter, Tory Clemons, Rodney	PS X	PS X	X	P X	PS X	P X	PS X	P X	IA X	X	FB X	FB X	P PS	IR PS	IR PS	IR PS	IR X	8	2 0	0 0	1
Cole, Dylan	X	X	X	X	X	PS	PS	X	P	P	<u>X</u>	P	P5 P	PS	P5 P	P5 P	X 	9	0	0	0
Coley, Trevon	IR	IR	IR	IR	IR	IR	IR	IR	iR	IR.	IR	iR	iR	IR	İR	IR	IR	0	0	0	0
Cox, Morgan	Р	Р	Р	Р	Р	Р	Р	Р	Р	Р	Р	Р	Р	Р	Р	Р	Р	17	0	0	0
Cruikshank, Dane	Р	Р	S	S	S	Р	S	Р	Р	IR	IR	IR	Р	Р	Р	Р	Р	14	4	0	0
Cunningham, Zach	X	X	X	X	X	X	X	X	X	X	X	X	IA	ILB	ILB	ILB	ILB	4	4	0	1
Davis, Nate DiLauro, Christian	RG X	RG X	RG PS	RG PS	RG PS	RG PS	RG PS	RG PS	IA PS	RG PS	IA PS	IA PS	RG PS	RG PS	RG P	RG PS	RG PS	14 1	14 0	0	3
Dupree, Bud	OLB	OLB	DNP	IA	IA	P	P	P	P	P	IR	IR	IR	OLB	OLB	OLB	OLB	11	6	1	2
Dzubnar, Nick	P	P	P	P	P	Р	Р	Р	Р	P	P	P	Р	P	P	P	P	17	0	0	0
Evans, Darrynton	IR	IR	IR	IR	IR	IR	Ρ	IR	IR	IR	IR	IR	IR	IR	IR	IR	IR	1	0	0	0
Evans, Rashaan	ILB	ILB	ILB	ILB	ILB	ILB	ILB	IA	IA	IA	IA	IA	ILB	ILB	ILB	ILB	Р	12	11	0	5
Farley, Caleb	Р	IA	IA	IA	Р	CB	IR	IR	IR	IR	IR	IR	IR	IR	IR	IR	IR	3	1	0	3
Farley, Matthias Ficken, Sam	P IR	P IR	P IR	P IR	P IR	P IR	P IR	P IR	P IR	P IR	P IR	P IR	P IR	P IR	P IR	P IR	P IR	17 0	0 0	0 0	0
Finch, Sharif	X	X	Х	P	X	X	Х	Х	X	X	X	Х	X	X	Х	Х	X	1	0	0	0
Firkser, Anthony	P	IA	IA	TE	P	P	P	P	P	P	P	P	P	P	P	P	P	15	1	0	2
Fitzpatrick, Dez	PS	PS	PS	PS	PS	PS	PS	PS	PS	Р	Р	Р	IA	R/C	R/C	Р	IA	4	0	0	2
Foreman, D'Onta	Χ	Χ	Χ	X	X	X	Χ	X	Р	RB	Р	Р	RB	Р	Р	Р	RB	9	3	0	0
Fort, Austin	X	PS	PS	PS	R/PSC	PS	PS	PS	PS	PS	0	0	0	0							
Fulton, Kristian Gary, Derwin	CB X	CB X	CB X	CB X	CB X	IR PS	IR PS	IR PS	IR PS	CB PS	13 0	13 0	0	0							
Hamilton IV. Woodrow		PS	P	P	ΙA	X	X	Х	Х	X	Х	X	Х	X	X	Х	X	2	0	0	1
Hand, Da'Shawn	X	X	X	X	X	X	X	X	X	X	X	X	X	X	X	X	P	1	Ő	Ő	0
Hart, Bobby	X	Х	Χ	X	X	X	Р	Р	LT	IA	Χ	X	Χ	X	X	X	Х	3	1	0	1
Henry, Derrick	RB	RB	RB	RB	RB	RB	RB	RB	IR	IR	IR	IR	IR	IR	IR	IR	IR	8	8	0	0
Hilliard, Dontrell	X	X	X	X	X	X	X	Р	PS	PS	P	RB	RB	RB	RB	RB	Р	8	5	0	0
Hogan, Kevin Hollister, Cody	X	X	X	X X	X	X	X X	X X	X	PS X	PS PS	P WR	PS P	PS P	PS PS	PS PS	PS PS	1 3	0 1	0	0
Hooker, Amani	ŝ	IR	IR	IR	IR	ŝ	ΙA	S	S	ŝ	S	S	S	S	S	S	S	12	12	0	1
Hudson, Tommy	ΙA	Р	P	Р	IR	IR	IR	IR	IR	IR	P	P	IR	IR	IR	IR	IR	5	0	0	1
Izzo, Ryan	Χ	Χ	Χ	Х	X	X	Χ	X	X	Х	Х	Χ	Χ	Х	Χ	X	Р	1	0	0	0
Jackson, Chris	IA	Р	DB	Р	Р	Р	IA	Р	CB	Р	CB	IR	IR	IR	Р	Р	Р	12	3	0	2
Jenkins, Jackrabbit	CB	CB	CB	CB	CB	CB	CB	CB	CB	CB	IA	СВ	IA	IA	P	CB	CB	14	13	0	3
Johnson, Jan Johnson, Marcus	PS IR	X IR	X IR	X IR	X WR	X	X P	X WR	X P	X	X WR	X IR	X IR	X IR	X IR	X IR	X IR	0 7	0 3	0	0
Jones, Ben	C	C	C	C	C	C	C	C	C	C	C	C	C	C	C	C	C	17	17	0	0
Jones, Chris	PS	PS	PS	PS	PS	PS	P	PS	P	P	P	P	P	P	ΙA	IA	PS	7	0	0	2
Jones, Joe	X	PS	PS	PS	Р	Р	Р	Р	Р	Р	Р	R/C	Р	IA	IA	Р	PS	9	0	0	2
Jones, Julio	WR	WR	WR	IA	IA	WR	WR	IA	WR	IR	IR	IR	WR	WR	WR	R/C	WR	10	10	0	3
Jones, Naquan	PS	PS	IA ID	P	P	P	P	P	P	NT	P	Р	NT	NT	NT	DE	IA ID	13	5	0	2
Kemp, Brandon Kern, Brett	IR P	IR P	IR P	IR IA	IR IA	IR R/C	IR P	IR P	IR P	IR P	IR P	IR P	IR P	IR P	IR P	IR P	IR P	0 14	0 0	0	0
Kinsey, Mason	PS	PS	PS	PS	PS	PS	P	PS	PS	PS	PS	PS	PS	PS	PS	PS	PS	1	0	0	0
Kizer, DeShone	Х	X	X	X	X	X	X	X	X	X	Х	PS	X	X	X	X	X	Ö	Ö	0	0
Lamm, Kendall	Р	Р	Р	Р	Р	Р	LT	IA	IA	Р	Р	Р	Р	Р	R/C	R/C	IA	12	1	0	3
Landry III, Harold	OLB	OLB	OLB	OLB	OLB	OLB	OLB	OLB	OLB	OLB	OLB	OLB	OLB	OLB	OLB	OLB	OLB	17	17	0	0
Levin, Corey	PS	PS	PS	PS	Р	DNP	Р	Р	РИР	Р	Р	P	Р	P	Р	Р	P	12	0	1	0
Lewan, Taylor Long Jr., David	LT IA	IA ILB	LT ILB	LT ILB	LT ILB	LT ILB	IA ILB	LT ILB	DNP ILB	LT IA	LT IA	LT IA	LT IA	LT IA	IA IA	LT P	LT ILB	13 10	13 9	1 0	3 7
Mabin, Greg	X	X	X	X	X	X	CB	CB	IA	IA	IA	IA	P	P	P	IA	IA	5	2	0	6
Mack, Austin	X	X	X	X	X	X	X	X	X	X	X	PS	X	X	X	X	X	0	0	0	0
McCann, Tucker	IR	IR	IR	IR	Χ	X	X	X	X	X	Χ	X	X	X	X	X	X	0	0	0	0
McDougald, Bradley	Р	S	X	X	X	X	X	X	X	X	X	X	X	X	X	X	X	2	1	0	0
McMath, Racey	P P	P P	P P	P P	IR P	IR P	IR P	IR	IR P	IR P	IR	IR	Р	P P	P P	P P	P	9	0	0	0
McNichols, Jeremy	Р	1	۲	۲	Р		۲	Р	Р		IA	IA	Р	"	Р	۲	Х	14	0	0	2

TENNESSEE TITANS 2021 REGULAR SEASON PARTICIPATION CHART

	9/12	9/19	9/26	10/3	10/10	10/18	10/24	10/31	11/7	11/14	11/21	11/28	12/12	12/19	12/23	1/2	1/9	5	Season	Totals	
Player	Ari	@Sea	Ind	@NYJ	@Jax	Buf	KC	@Ind	@LAR	NO	Hou	@NE	Jax	@Pit	SF	Mia	@Hou	GP	GS	DNP	IA
Molden, Elijah	Р	Р	Р	Р	Р	CB	CB	CB	CB	Р	Р	CB	CB	Р	R/C	CB	Р	16	7	0	0
Moore, Briley	IR	IR	IR	IR	IR	IR	IR	IR	IR	IR	IR	IR	IR	IR	IR	IR	IR	0	0	0	0
Munyer, Daniel	IR	IR	IR	IR	IR	IR	IR	IR	PS	PS	PS	PS	PS	IA	DNP	PS	PS	0	0	1	1
Murchison, Larrell	DE	DE	Р	IR	IR	IR	Р	Р	Р	DE	DE	Р	Р	IA	IA	IA	DE	11	5	0	3
Murray, Jimmy	X	X	X	X	X	PS	PS	X	X	X	Χ	X	X	X	X	X	Χ	0	0	0	0
Peko, Kyle	X	X	Х	Х	Х	PS	PS	PS	PS	Р	Р	NT	Р	DE	Р	Р	NT	8	3	0	0
Peterson, Adrian	X	X	X	X	X	X	Χ	X	RB	Р	RB	X	X	X	X	X	Χ	3	2	0	0
Pruitt, MyCole	TE	Р	Р	TE	Р	Р	Р	TE	TE	TE	TE	Р	Р	TE	TE	TE	IR	16	9	0	0
Quessenberry, David	RT	RT	RT	RT	RT	RT	RT	RT	RT	RT	RT	RT	RT	RT	RT	RT	RT	17	17	0	0
Radunz, Dillon	IA	Р	IA	IA	Р	Р	Р	Р	Р	IA	Р	Р	IA	Р	LT	Р	Р	12	1	0	5
Reid, Caraun	Х	Х	Х	Х	Р	PS	PS	PS	Х	X	Х	Х	Х	X	Х	Х	Х	1	0	0	0
Reynolds, Josh	IA	Р	IA	Р	Р	IA	Р	Р	IA	X	X	X	X	X	X	X	Χ	5	0	0	4
Rice, Monty	Р	Р	Р	Р	Р	IA	IA	ILB	Р	ILB	ILB	ILB	IR	IR	IR	IR	IR	10	4	0	2
Roberson, Derick	Р	IA	IA	IR	IR	IR	IR	IR	IR	IR	Р	Р	Р	Р	IA	IA	IA	5	0	0	5
Rogers, Chester	Р	Р	Р	Р	Р	WR	IA	Р	Р	Р	Р	Р	Р	Р	Р	Р	WR	16	2	0	1
Roos, Jordan	PS	PS	PS	PS	PS	PS	PS	PS	PS	PS	PS	PS	PS	PS	PS	PS	PS	0	0	0	0
Rowland, Chris	X	X	X	X	X	X	X	X	X	PS	PS	X	X	X	X	X	Χ	0	0	0	0
Rush, Anthony	Р	Р	X	X	X	X	X	X	X	X	X	X	X	X	X	X	Χ	2	0	0	0
Saffold III, Rodger	LG	LG	LG	LG	LG	LG	LG	LG	LG	LG	LG	LG	LG	IA	R/C	LG	LG	15	15	0	1
Sambrailo, Ty	Р	LT	Р	Р	IA	X	X	X	X	X	X	X	X	X	X	X	Χ	4	1	0	1
Santoso, Ryan	Х	PS	Х	Х	Х	Х	Х	Х	Х	Х	Х	Х	Х	Х	Х	Х	Х	0	0	0	0
Sargent, Mekhi	Р	Р	Р	IA	IA	IA	X	PS	X	X	X	X	X	X	X	X	Χ	3	0	0	3
Scott, Niles	X	X	X	X	X	X	X	X	PS	PS	PS	X	X	X	X	X	Χ	0	0	0	0
Simon, John	X	X	X	X	Р	IA	IA	IA	X	X	X	Р	X	X	X	X	Χ	2	0	0	3
Simmons, Jeffery	DT	DT	DT	DT	DT	DT	DT	DT	DT	DT	DT	DT	DT	DT	DT	DT	DT	17	17	0	0
Skipper, Tuzar	Х	Х	Х	Х	Х	Х	Х	Х	Х	X	Х	Х	PS	PS	PS	PS	PS	0	0	0	0
Skrine, Buster	X	X	X	X	X	X	X	X	X	X	Χ	Р	CB	CB	CB	Р	Р	6	3	0	0
Smith, Rodney	X	X	X	X	X	X	Χ	X	X	X	X	PS	X	X	X	X	Χ	0	0	0	0
Strong, Kevin	X	X	X	X	X	X	X	X	X	X	X	Р	Р	Р	Р	PS	Р	5	0	0	0
Swaim, Geoff	TE	TE	TE	TE	TE	TE	TE	TE	TE	TE	IA	TE	TE	TE	TE	TE	TE	16	16	0	1
Tannehill, Ryan	QB	QB	QB	QB	QB	QB	QB	QB	QB	QB	QB	QB	QB	QB	QB	QB	QB	17	17	0	0
Tart, Teair	NT	NT	NT	NT	NT	NT	NT	IA	NT	IA	DT	IA	IA	IA	DT	Р	IA	11	10	0	6
Tate, Golden	X	X	X	X	X	X	Χ	X	X	X	Χ	PS	PS	PS	PS	PS	Χ	0	0	0	0
Townsend, Johnny	X	X	X	Р	Р	Р	Χ	X	X	X	X	X	X	X	X	X	Χ	3	0	0	0
Weaver, Rashad	IA	Р	Р	IR	IR	IR	IR	IR	IR	IR	IR	IR	IR	IR	IR	IR	IR	2	0	0	1
Westbrook-Ikhine, Nic	ck P	Р	WR	WR	IA	Р	Р	Р	Р	WR	Р	WR	WR	WR	Р	WR	Р	16	7	0	1
Wilkins, Jordan	X	X	Χ	X	X	X	X	X	X	X	X	X	PS	PS	PS	PS	Р	1	0	0	0
Williamson, Avery	X	X	Χ	X	X	DNP	Р	Р	X	X	X	X	X	X	X	Χ	X	2	0	1	0
Woodside, Logan	DNP	DNP	DNP	DNP	DNP	DNP	Р	Р	Р	DNP	DNP	R/C	Р	DNP	DNP	Ρ	DNP	5	0	11	0

TENNESSEE TITANS 2021 POSTSEASON PARTICIPATION CHART

	1/22	l Po	stseaso	on Total	s		1/22	l Po	stseaso	on Total	s		1/22	Pos	stseaso	on Total	s
Player	Cin	GP	GS	DNP	IA	Player	Cin	GP	GS	DNP	<u>IA</u>	Player	Cin	GP	GS	DNP	IA
Adeniyi, Ola	Р	1	0	0	0	Foreman, D'Onta	Р	1	0	0	0	McNichols, Jeremy	PS	0	0	0	0
Autry, Denico	DE	1	1	0	0	Fort, Austin	PS	0	0	0	0	Molden, Elijah	CB	1	1	0	0
Batson, Cameron	IR	0	0	0	0	Fulton, Kristian	CB	1	1	0	0	Moore, Briley	IR	0	0	0	0
Bello, B.J.	IR	0	0	0	0	Gary, Derwin	PS	0	0	0	0	Munyer, Daniel	PS	0	0	0	0
Blasingame, Khari	Р	1	0	0	0	Hand, Da'Shawn	PS	0	0	0	0	Murchison, Larrell	IA	0	0	0	1
Bledsoe, Amani	PS	0	0	0	0	Henry, Derrick	RB	1	1	0	0	Peko, Kyle	Р	1	0	0	0
Boddy-Calhoun, Briea	n PS	0	0	0	0	Hilliard, Dontrell	Р	1	0	0	0	Pruitt, MyCole	IR	0	0	0	0
Brewer, Aaron	Р	1	0	0	0	Hogan, Kevin	PS	0	0	0	0	Quessenberry, David	RT	1	1	0	0
Brown, A.J.	WR	1	1	0	0	Hollister, Cody	PS	0	0	0	0	Radunz, Dillon	IA	0	0	0	1
Brown, Jayon	Р	1	0	0	0	Hooker, Amani	S	1	1	0	0	Rice, Monty	IR	0	0	0	0
Bullock, Randy	Р	1	0	0	0	Hudson, Tommy	IR	0	0	0	0	Roberson, Derick	IA	0	0	0	1
Byard, Kevin	S	1	1	0	0	Izzo, Ryan	TE	1	1	0	0	Rogers, Chester	Р	1	0	0	0
Carter, Jamal	PS-I	0	0	0	0	Jackson, Chris	Р	1	0	0	0	Roos, Jordan	PS	0	0	0	0
Carter, Tory	IR	0	0	0	0	Jenkins, Jackrabbit	CB	1	1	0	0	Saffold III, Rodger	LG	1	1	0	0
Cole, Dylan	Р	1	0	0	0	Johnson, Marcus	IR	0	0	0	0	Simmons, Jeffery	DT	1	1	0	0
Coley, Trevon	IR	0	0	0	0	Jones, Ben	С	1	1	0	0	Skipper, Tuzar	PS	0	0	0	0
Cox, Morgan	Р	1	0	0	0	Jones, Chris	DNP	0	0	1	0	Skrine, Buster	Р	1	0	0	0
Cruikshank, Dane	Р	1	0	0	0	Jones, Joe	PS	0	0	0	0	Strong, Kevin	Р	1	0	0	0
Cunningham, Zach	ILB	1	1	0	0	Jones, Julio	WR	1	1	0	0	Swaim, Geoff	TE	1	1	0	0
Davis, Nate	RG	1	1	0	0	Jones, Naquan	NT	1	1	0	0	Tannehill, Ryan	QB	1	1	0	0
DiLauro, Christian	PS	0	0	0	0	Kemp, Brandon	IR	0	0	0	0	Tart, Teair	IA	0	0	0	1
Dupree, Bud	Р	1	0	0	0	Kern, Brett	Р	1	0	0	0	Weaver, Rashad	IR	0	0	0	0
Dzubnar, Nick	Р	1	0	0	0	Kinsey, Mason	PS	0	0	0	0	Westbrook-Ikhine, Nic	k P	1	0	0	0
Evans, Darrynton	IR	0	0	0	0	Lamm, Kendall	Р	1	0	0	0	Wilkins, Jordan	PS	0	0	0	0
Evans, Rashaan	IA	0	0	0	1	Landry III, Harold	OLB	1	1	0	0	Woodside, Logan	DNP	0	0	1	0
Farley, Caleb	IR	0	0	0	0	Levin, Corey	Р	1	0	0	0						
Farley, Matthias	Р	1	0	0	0	Lewan, Taylor	LT	1	1	0	0						
Ficken, Sam	IR	0	0	0	0	Long Jr., David	ILB	1	1	0	0						
Firkser, Anthony	Р	1	0	0	0	Mabin, Greg	R/C	0	0	0	0						
Fitzpatrick, Dez	IA	0	0	0	1	McMath, Racey	Р	l 1	0	0	0						

Starters indicated by position (QB, RB, ILB, etc.); P = played but did not start; DNP = active but did not play; IA = inactive for game; PS = practice squad; PS = practice squad/suspended;
2021 Review Tennessee Titans 2022 Media Guide

2021 TENNESSEE TITANS REGULAR SEASON STATISTICS

				CULL IEI	INESSEE IIIANS	REUULAK
Won 12, L	ost 5					Rushing
Date	W-L	Score	ОТ	Opponent	Attendance	Henry
09/12	L	13-38		Arizona	67,216	Foreman
09/19	W	33-30	OT	at Seattle	68,585	Hilliard
09/26	W	25-16		Indianapolis	67,914	Tannehill
10/03	L	24-27	OT	at N.Y. Jets	70,232	McNichols
10/10	W	37-19		at Jacksonville	58,282	Peterson
10/18	W	34-31		Buffalo	69.419	Batson
10/24	W	27-3		Kansas City	69,484	A.J. Brown
10/31	W	34-31	OT	at Indianapolis	59,175	Rogers
11/07	W	28-16		at L.A. Rams	71,785	D. Evans
11/14	W	23-21		New Orleans	69,414	Blasingame
11/21	L	13-22		Houston	67,395	Sargent
11/28	L	13-36		at New England	65,878	M. Johnson
12/12	W	20-0		Jacksonville	67,808	Woodside
12/19	L	13-19		at Pittsburgh	59.521	Team
12/23	W	20-17		San Francisco	69.361	Opponents
01/02	W	34-3		Miami	69,091	
01/09	W	28-25		at Houston	66.722	Receiving
					,	A.J. Brown
Statistic				enn.	Орр.	Westbrook-Ikhine
Total Firs				62	331	Firkser
Rushir				34	90	Ju. Jones
Passir	ng			94	204	Swaim
Penalt			34		37	Rogers
3rd Do	wn: Made/At	it		03/236	77/210	McNichols
3rd Do	wn Pct.		4:	3.6	36.7	Hilliard
	wn: Made/At	t.		5/24	14/24	Henry
4th Do	wn Pct.		62	2.5	58.3	Pruitt
Possessi			32	2:40	27:20	Reynolds
Total Net				,822	5,607	M. Johnson
	er Game			42.5	329.8	Foreman
Total F	Plays		11	133	1039	Fitzpatrick
	er Play		5.	.1	5.4	Hollister
	Rushing			,404	1,438	Peterson
	er Game			41.4	84.6	Hudson
Total F	Rushes		5	51	368	Batson
Net Yards	Passing		3,	,418	4,169	D. Evans
					0.15.0	2.110

245.2 43/316

4485

62.9

16

628/395

67/44.6

Opponents	56	112	84	99	3	354
Team	61	167	65	120	6	419
Score By Periods	Q1	Q2	Q3	Q4	ОТ	PTS
Returns		4		0		
Passing		22		24		
Rushing		23		14		
Touchdowns		49		38		
Fumbles/Ball Lost		25/1	1	21/6		
Penalties/Yards		103/	973	118/	1,070	
Net Punting Avg.		58/3	9.8	67/3	8.7	

201.1 47/327

3745

535/359 67.1

58/44.3

- -	_	-				-		
Scoring	TD	Rush	Rec	Ret	K-PAT	FG	s	PTS
Bullock	0	0	0	0	42/45	26/31	0	120
Henry	10	10	0	0			0	62
Tannehill	7	7	0	0			0	42
A.J. Brown	5	0	5	0			0	30
Westbrook-Ikhine	4	0	4	0			0	24
Pruitt	3	0	3	0			0	20
Firkser	3	0	2	1c			0	18
Foreman	3	3	0	0			0	18
Swaim	3	0	3	0			0	18
Byard	2	0	0	2a			0	12
Hilliard	2	2	0	0			0	12
Batson	1	0	1	0			0	6
Fitzpatrick	1	0	1	0			0	6
Ju. Jones	1	0	1	0			0	6
McNichols	1	0	1	0			0	6
Molden	1	0	0	1b			0	6
Peterson	1	1	0	0			0	6
Rogers	1	0	1	0			0	6
Badgley	0	0	0	0	1/2	0/1	0	1
Team	49	23	22	4	43/47	26/32	0	419
Opponents	38	14	24	0	29/34	31/38	0	354

a - 30-yd fumble return at Jax, 10/10, and 24-yard interception return at LAR, 11/7; b - 2-yd interception return at Ind, 10/31; c - fumble recovery in end zone vs. Hou, 11/21

2-Pt Conv: Henry, Pruitt, TM 2-2; OP 2-4

Avg. Per Game Sacked/Yards Lost Gross Yards

Att./Completions

Completion Pct.

Had Intercepted

Punts/Average

Sacks: Landry 12, Autry 9, Simmons 8.5, Dupree 3, Adeniyi 2.5, N. Jones 2.5, Peko 2, Roberson 1.5, Byard 1, (group) 1, TM 43, OPP 47

FUM/Lost: Tannehill 10/4, Rogers 4/1, Firkser 2/1, Foreman 2/1, Hilliard 2/1, Blasingame 1/1,

Brewer 1/0, Henry 1/0, McMath 1/1, Westbrook-Ikhine 1/1

LOULAN SER								
Rushing	No.	Yds	Avg	Long	TD			
Henry	219	937	4.3	76t	10			
Foreman	133	566	4.3	35	3			
Hilliard	56	350	6.3	68t	2			
Tannehill	55	270	4.9	28	7			
McNichols	41	156	3.8	14	0			
Peterson	27	82	3.0	16	1			
Batson	2	15	7.5	11	0			
A.J. Brown	2	10	5.0	7	0			
Rogers	1	9	9.0	9	0			
D. Evans	2	7	3.5	5	0			
Blasingame	3	6	2.0	3	0			
Sargent	2	4 -2	2.0	2	0			
M. Johnson Woodside		-2 -6	-1.0	5 -1	0			
Team	6 551	-o 2,404	-1.0 4.4	76t	23			
Opponents	368	1,438	3.9	58	14			
Receiving	No.	Yds	Avg	Long	TD			
A.J. Brown	63	869	13.8	57t	5			
Westbrook-Ikhine	38	476	12.5	46	4			
Firkser	34	291	8.6	24	2			
Ju. Jones	31	434	14.0	51	1			
Swaim	31	210	6.8	26	3			
Rogers	30	301	10.0	39	1			
McNichols	28	240	8.6	27	1			
Hilliard	19	87	4.6	28	Ö			
Henry	18	154	8.6	16	0			
Pruitt	14	145	10.4	22	3			
	10			12	0			
Reynolds M. Johnson		90 160	9.0					
M. Johnson	9	160	17.8	50	0			
Foreman	9	123	13.7	39	0			
Fitzpatrick	5	49	9.8	18t	1			
Hollister	4	33	8.3	14	0			
Peterson	4	8	2.0	5	0			
Hudson	3	31	10.3	14	0			
Batson	2	15	7.5	13	1			
D. Evans	2	11	5.5	6	0			
McMath	2	8	4.0	9	0			
Blasingame	2	4	2.0	5	0			
Hooker	1	6	6.0	6	0			
Team	359	3,745	10.4	57t	22			
Opponents	395	4,485	11.4	68t	24			
Interceptions Byard	No.	Yds 66	Avg	Long 24t	<u>TD</u>			
Byard	5	66	13.2	24t	1			
Byard Fulton	5 2	66 13	13.2 6.5	24t 13	1 0			
Byard Fulton Long	5 2 2	66 13 6	13.2 6.5 3.0	24t 13 6	1 0 0			
Byard Fulton Long R. Evans	5 2 2 2	66 13 6 1	13.2 6.5 3.0 0.5	24t 13 6 1	1 0 0 0			
Byard Fulton Long R. Evans Hooker	5 2 2 2 1	66 13 6 1 21	13.2 6.5 3.0 0.5 21.0	24t 13 6 1 21	1 0 0 0			
Byard Fulton Long R. Evans Hooker Skrine	5 2 2 2 1 1	66 13 6 1 21 17	13.2 6.5 3.0 0.5 21.0 17.0	24t 13 6 1 21 17	1 0 0 0 0			
Byard Fulton Long R. Evans Hooker Skrine J. Brown	5 2 2 2 1 1	66 13 6 1 21 17 2	13.2 6.5 3.0 0.5 21.0 17.0 2.0	24t 13 6 1 21 17 2	1 0 0 0 0 0			
Byard Fulton Long R. Evans Hooker Skrine J. Brown Molden	5 2 2 2 1 1 1	66 13 6 1 21 17 2	13.2 6.5 3.0 0.5 21.0 17.0 2.0 2.0	24t 13 6 1 21 17 2 2t	1 0 0 0 0 0 0			
Byard Fulton Long R. Evans Hooker Skrine J. Brown Molden Jenkins	5 2 2 2 1 1 1 1 1	66 13 6 1 21 17 2 2	13.2 6.5 3.0 0.5 21.0 17.0 2.0 2.0 0.0	24t 13 6 1 21 17 2 2t 0	1 0 0 0 0 0 0 0			
Byard Fulton Long R. Evans Hooker Skrine J. Brown Molden	5 2 2 2 1 1 1	66 13 6 1 21 17 2	13.2 6.5 3.0 0.5 21.0 17.0 2.0 2.0	24t 13 6 1 21 17 2 2t	1 0 0 0 0 0 0			
Byard Fulton Long R. Evans Hooker Skrine J. Brown Molden Jenkins Team Opponents	5 2 2 2 1 1 1 1 1 1 16 14	66 13 6 1 21 17 2 2 0 128 252	13.2 6.5 3.0 0.5 21.0 17.0 2.0 2.0 0.0 8.0 18.0	24t 13 6 1 21 17 2 2t 0 24t 82	1 0 0 0 0 0 0 1 0 2	I n	Lα	R
Byard Fulton Long R. Evans Hooker Skrine J. Brown Molden Jenkins Team Opponents Punting	5 2 2 1 1 1 1 1 16 14 No.	66 13 6 1 21 17 2 2 0 128 252	13.2 6.5 3.0 0.5 21.0 17.0 2.0 2.0 0.0 8.0 18.0	24t 13 6 1 21 17 2 2t 0 24t 82	1 0 0 0 0 0 0 1 0 2 0	<u>In</u> 18	<u>Lg</u> 59	<u>B</u> 0
Byard Fulton Fulton R. Evans Hooker Skrine J. Brown Molden Jenkins Team Opponents Punting Kern	5 2 2 2 1 1 1 1 1 1 1 16 14 No.	66 13 6 1 21 17 2 2 0 128 252 Yds	13.2 6.5 3.0 0.5 21.0 17.0 2.0 0.0 8.0 18.0 44.8	24t 13 6 1 21 17 2 2t 0 24t 82	1 0 0 0 0 0 0 1 0 2 0	18	59	0
Byard Fulton Long R. Evans Hooker Skrine J. Brown Molden Jenkins Team Opponents Punting Kern Townsend	5 2 2 2 1 1 1 1 1 1 1 1 16 14 No.	66 13 6 1 21 17 2 2 0 128 252 Yds 2,105 465	13.2 6.5 3.0 0.5 21.0 17.0 2.0 2.0 0.0 8.0 18.0 Avg 44.8 42.3	24t 13 6 1 21 17 2 2t 0 24t 82 Net 40.4 37.0	1 0 0 0 0 0 0 0 1 0 2 0 0 TB	18 2	59 63	0
Byard Fulton Fulton R. Evans Hooker Skrine J. Brown Molden Jenkins Team Opponents Punting Kern	5 2 2 2 1 1 1 1 1 1 1 16 14 No.	66 13 6 1 21 17 2 2 0 128 252 Yds	13.2 6.5 3.0 0.5 21.0 17.0 2.0 0.0 8.0 18.0 44.8	24t 13 6 1 21 17 2 2t 0 24t 82	1 0 0 0 0 0 0 1 0 2 0	18	59	0
Byard Fulton Fulton R. Evans Hooker Skrine J. Brown Molden Jenkins Team Opponents Punting Kern Townsend Team Opponents	5 2 2 2 1 1 1 1 1 1 1 1 16 14 No.	66 13 6 1 21 17 2 2 0 128 252 Yds 2,105 465 2,570 2,986	13.2 6.5 3.0 0.5 21.0 17.0 2.0 0.0 8.0 18.0 44.8 42.3 44.3	24t 13 6 1 21 17 2 t 0 24t 82 Net 40.4 37.0 39.8 38.7	1 0 0 0 0 0 0 0 0 1 0 2 0 0 TB 1 1 2 5 5	18 2 20 27	59 63 63	0 0 0
Byard Fulton Long R. Evans Hooker Skrine J. Brown Molden Jenkins Team Opponents Punting Kern Townsend Team Opponents Punt Returns	5 2 2 2 1 1 1 1 1 1 16 14 No. 47 11 58 67	66 13 6 1 21 17 2 2 0 128 252 Yds 2,105 465 2,570 2,986 FC	13.2 6.5 3.0 0.5 21.0 17.0 2.0 0.0 8.0 18.0 Avg 44.8 42.3 44.3 44.6 Yds	24t 13 6 1 21 17 2 2t 0 24t 82 Net 40.4 37.0 39.8 38.7	1 0 0 0 0 0 0 0 0 1 0 0 2 0 0 TB 1 1 2 2 5 Long	18 2 20 27 TD	59 63 63	0 0 0
Byard Fulton Long R. Evans Hooker Skrine J. Brown Molden Jenkins Team Opponents Punting Kern Townsend Team Opponents Punt Returns Rogers	5 2 2 2 1 1 1 1 1 1 1 1 6 14 No. 47 11 58 67	66 13 6 1 21 17 2 2 0 128 252 Yds 2,105 465 2,570 2,986	13.2 6.5 3.0 0.5 21.0 17.0 2.0 0.0 8.0 18.0 44.8 42.3 44.3	24t 13 6 1 21 17 2 t 0 24t 82 Net 40.4 37.0 39.8 38.7	1 0 0 0 0 0 0 0 0 1 0 2 0 0 TB 1 1 2 5 5	18 2 20 27 TD	59 63 63	0 0 0
Byard Fulton Long R. Evans Hooker Skrine J. Brown Molden Jenkins Team Opponents Punting Kern Townsend Team Opponents Punt Returns Rogers Kinsey	5 2 2 2 1 1 1 1 1 1 1 6 14 No. 47 11 58 67 Ret	66 13 6 1 21 17 2 2 0 128 252 Yds 2,105 465 2,570 2,986 FC 20 1	13.2 6.5 3.0 0.5 21.0 17.0 2.0 2.0 8.0 18.0 Avg 44.8 42.3 44.3 44.3 44.6 293 0	24t 13 6 1 21 17 2 2t 0 24t 82 Net 40.4 37.0 39.8 38.7 Avg 9.8	1 0 0 0 0 0 0 0 0 0 0 0 0 0 0 0 0 0 0 0	18 2 20 27 TD 0 0	59 63 63	0 0 0
Byard Fulton Long R. Evans Hooker Skrine J. Brown Molden Jenkins Team Opponents Punting Kern Townsend Team Opponents Punt Returns Rogers	5 2 2 2 1 1 1 1 1 1 1 1 6 14 No. 47 11 58 67	66 13 6 1 21 17 2 2 0 128 252 Yds 2,105 465 2,570 2,986 FC	13.2 6.5 3.0 0.5 21.0 17.0 2.0 0.0 8.0 18.0 44.8 42.3 44.3 44.6 Yds	24t 13 6 1 21 17 2 2t 0 24t 82 Net 40.4 37.0 39.8 38.7 Avg 9.8	1 0 0 0 0 0 0 0 0 1 0 0 2 0 TB 1 1 2 5 5 Long 55	18 2 20 27 TD	59 63 63	0 0 0
Byard Fulton Long R. Evans Hooker Skrine J. Brown Molden Jenkins Team Opponents Punting Kern Townsend Team Opponents Punt Returns Rogers Kinsey Team Opponents	5 2 2 2 1 1 1 1 1 1 1 1 1 1 1 1 1 1 1 1	66 13 6 1 21 17 2 2 0 128 252 Yds 2,105 465 2,570 2,986 FC	13.2 6.5 3.0 0.5 21.0 2.0 2.0 8.0 18.0 Avg 44.8 42.3 44.3 44.6 Yds 293 0 293 293 223 Avg	24t 13 6 1 21 17 2 2t 0 24t 82 Net 40.4 37.0 39.8 38.7 Avg 9.8 9.8	1 0 0 0 0 0 0 1 0 2 0 TB 1 1 2 5 5	18 2 20 27 TD 0 0	59 63 63	0 0 0
Byard Fulton Long R. Evans Hooker Skrine J. Brown Molden Jenkins Team Opponents Punting Kern Townsend Team Opponents Punt Returns Rogers Kinsey Team	5 2 2 2 1 1 1 1 1 1 1 1 1 1 1 1 1 1 1 1	66 13 6 1 21 17 2 2 0 128 252 Yds 2,105 465 2,570 2,986 FC 20 1 21 16	13.2 6.5 3.0 0.5 21.0 17.0 2.0 2.0 8.0 18.0 Avg 44.8 42.3 44.4 44.6 Yds 293 0 293 223	24t 13 6 1 21 17 2 2t 0 24t 82 Net 40.4 37.0 39.8 38.7 Avg 9.8 10.1	1 0 0 0 0 0 0 1 0 2 0 TB 1 1 2 5 5 5 5 18	18 2 20 27 TD 0 0	59 63 63	0 0 0
Byard Fulton Long R. Evans Hooker Skrine J. Brown Molden Jenkins Team Opponents Punting Kern Townsend Team Opponents Punt Returns Rogers Kinsey Team Opponents Kickoff Returns	5 2 2 2 1 1 1 1 1 1 1 1 1 1 1 1 1 1 1 1	66 13 6 1 21 17 2 2 0 128 252 Yds 2,105 465 2,570 2,986 FC 20 1 16 Yds	13.2 6.5 3.0 0.5 21.0 2.0 2.0 8.0 18.0 Avg 44.8 42.3 44.3 44.6 Yds 293 0 293 293 223 Avg	24t 13 6 1 21 17 2 2t 0 24t 82 Net 40.4 37.0 39.8 38.7 Avg 9.8 9.8 10.1 Long	1 0 0 0 0 0 0 1 0 2 0 TB 1 1 2 5 Long 55 18	18 2 20 27 TD 0 0	59 63 63	0 0 0
Byard Fulton Long R. Evans Hooker Skrine J. Brown Molden Jenkins Team Opponents Punting Kern Townsend Team Opponents Punt Returns Rogers Kinsey Team Opponents Kickoff Returns Rogers Rogers Rogers	5 2 2 2 1 1 1 1 1 1 1 1 1 1 1 1 1 1 1 1	66 13 6 1 21 17 2 2 0 128 252 Yds 2,105 465 2,570 2,986 FC 20 1 16 Yds 282	13.2 6.5 3.0 0.5 21.0 2.0 2.0 0.0 8.0 18.0 44.8 42.3 44.6 Yds 293 0 293 223 Avg	24t 13 6 1 21 17 2 2t 0 24t 82 Net 40.4 37.0 39.8 38.7 Avg 9.8 9.8 10.1 Long 37	1 0 0 0 0 0 0 0 1 1 2 0 TB 1 1 2 5 5 5 5 18 TD	18 2 20 27 TD 0 0	59 63 63	0 0 0
Byard Fulton Long R. Evans Hooker Skrine J. Brown Molden Jenkins Team Opponents Punting Kern Townsend Team Opponents Punt Returns Rogers Kinsey Team Opponents Kickoff Returns Rogers M. Johnson	5 2 2 2 1 1 1 1 1 1 1 1 1 1 1 1 1 1 1 1	66 13 6 1 21 17 2 2 0 128 252 Yds 2,105 465 2,570 2,986 FC 20 1 21 16 Yds 282 179	13.2 6.5 3.0 0.5 21.0 2.0 2.0 8.0 18.0 Avg 44.8 42.3 44.3 44.6 Yds 293 0 293 223 Avg 20.1 19.9 22.1	24t 13 6 1 21 17 2 2t 0 24t 82 Net 40.4 37.0 39.8 38.7 Avg 9.8 9.8 10.1 Long 37 31	1 0 0 0 0 0 0 0 0 0 0 0 0 0 0 0 0 0 0 0	18 2 20 27 TD 0 0	59 63 63	0 0 0
Byard Fulton Long R. Evans Hooker Skrine J. Brown Molden Jenkins Team Opponents Punting Kern Townsend Team Opponents Punt Returns Rogers Kinsey Team Opponents Kickoff Returns Rogers M. Johnson Hilliard Batson	5 2 2 2 1 1 1 1 1 1 1 1 1 1 1 1 1 1 1 1	66 13 6 1 21 17 2 2 0 128 252 Yds 2,105 465 2,570 2,986 FC 20 1 16 Yds 282 179 177 80	13.2 6.5 3.0 0.5 21.0 2.0 2.0 0.0 8.0 18.0 44.8 42.3 44.6 Yds 293 0 293 223 Avg 20.1 19.9 22.1 16.0	24t 13 6 1 21 17 2 2t 0 24t 82 Net 40.4 37.0 39.8 38.7 Avg 9.8 10.1 Long 37 31 26 20	1 0 0 0 0 0 0 1 0 2 0 TB 1 1 2 5 5 Long 5 5 18 TD 0	18 2 20 27 TD 0 0	59 63 63	0 0 0
Byard Fulton Long R. Evans Hooker Skrine J. Brown Molden Jenkins Team Opponents Punting Kern Townsend Team Opponents Punt Returns Rogers Kinsey Team Opponents Kickoff Returns Rogers M. Johnson Hilliard Batson McNichols	5 2 2 2 1 1 1 1 1 1 1 1 1 1 1 1 1 1 1 1	66 13 6 1 21 17 2 2 0 128 252 Yds 2,105 465 2,570 2,986 FC 20 1 21 16 Yds 282 179 177 80 31	13.2 6.5 3.0 0.5 21.0 2.0 2.0 0.0 18.0 44.8 42.3 44.6 Yds 293 0 293 223 Avg 20.1 19.9 22.1 16.0 15.5	24t 13 6 1 21 17 2 2t 0 24t 82 Net 40.4 37.0 39.8 38.7 Avg 9.8 10.1 Long 37 31 26 20 16	1 0 0 0 0 0 0 1 0 2 0 TB 1 1 2 5 5 55 18 TD 0 0 0	18 2 20 27 TD 0 0	59 63 63	0 0 0
Byard Fulton Long R. Evans Hooker Skrine J. Brown Molden Jenkins Team Opponents Punting Kern Townsend Team Opponents Punt Returns Rogers Kinsey Team Opponents Kickoff Returns Rogers M. Johnson Hilliard Batson McNichols Blasingame	5 2 2 2 1 1 1 1 1 1 1 1 1 1 1 1 1 1 1 1	66 13 6 1 21 17 2 2 0 128 252 Yds 2,105 465 2,570 2,986 FC 20 1 16 Yds 282 179 80 31 12	13.2 6.5 3.0 0.5 21.0 2.0 2.0 8.0 18.0 Avg 44.8 42.3 44.3 44.6 Yds 293 0 293 223 Avg 20.1 19.9 22.1 16.0 15.5 12.0	24t 13 6 1 17 2 2t 0 24t 82 Net 40.4 37.0 39.8 38.7 Avg 9.8 10.1 Long 37 31 26 20 16 12	1 0 0 0 0 0 0 1 0 2 0 TB 1 1 2 5 5 Long 0 0 0 0 0 0 0 0 0 0 0 0 0 0 0 0 0 0 0	18 2 20 27 TD 0 0	59 63 63	0 0 0
Byard Fulton Long R. Evans Hooker Skrine J. Brown Molden Jenkins Team Opponents Punting Kern Townsend Team Opponents Punt Returns Rogers Kinsey Team Opponents Kickoff Returns Rogers M. Johnson Hilliard Batson McNichols Blasingame D. Evans	5 2 2 2 1 1 1 1 1 1 1 1 1 1 1 1 1 1 1 1	66 13 6 1 21 17 2 2 0 128 252 Yds 2,105 465 2,570 2,986 FC 20 1 16 Yds 282 177 80 31 12 17	13.2 6.5 3.0 0.5 21.0 2.0 2.0 0.0 8.0 18.0 44.8 42.3 44.6 Yds 293 0 293 223 Avg 20.1 19.9 22.1 16.0 15.5 12.0	24t 13 6 1 17 2 2t 0 24t 82 Net 40.4 37.0 39.8 38.7 Avg 9.8 10.1 Long 37 31 26 20 16 12 17	1 0 0 0 0 0 0 0 1 1 0 2 0 TB 1 1 2 5 5 5 18 TD 0 0 0 0 0 0 0 0 0 0 0 0 0 0 0 0 0 0	18 2 20 27 TD 0 0	59 63 63	0 0 0
Byard Fulton Long R. Evans Hooker Skrine J. Brown Molden Jenkins Team Opponents Punting Kern Townsend Team Opponents Punt Returns Rogers Kinsey Team Opponents Kickoff Returns Rogers M. Johnson Hilliard Batson McNichols Blasingame	5 2 2 2 1 1 1 1 1 1 1 1 1 1 1 1 1 1 1 1	66 13 6 1 21 17 2 2 0 128 252 Yds 2,105 465 2,570 2,986 FC 20 1 16 Yds 282 179 80 31 12	13.2 6.5 3.0 0.5 21.0 2.0 2.0 8.0 18.0 Avg 44.8 42.3 44.3 44.6 Yds 293 0 293 223 Avg 20.1 19.9 22.1 16.0 15.5 12.0	24t 13 6 1 17 2 2t 0 24t 82 Net 40.4 37.0 39.8 38.7 Avg 9.8 10.1 Long 37 31 26 20 16 12	1 0 0 0 0 0 0 1 0 2 0 TB 1 1 2 5 5 Long 0 0 0 0 0 0 0 0 0 0 0 0 0 0 0 0 0 0 0	18 2 20 27 TD 0 0	59 63 63	0 0 0
Byard Fulton Long R. Evans Hooker Skrine J. Brown Molden Jenkins Team Opponents Punting Kern Townsend Team Opponents Punt Returns Rogers Kinsey Team Opponents Kickoff Returns Rogers M. Johnson Hillilard Batson McNichols Blasingame D. Evans Team Opponents	5 2 2 2 1 1 1 1 1 1 1 1 1 1 1 1 1 1 1 1	66 13 6 1 21 17 2 2 0 128 252 Yds 2,105 465 2,570 2,986 FC 20 1 16 Yds 282 177 80 31 12 17 778 812	13.2 6.5 3.0 0.5 21.0 2.0 2.0 0.0 8.0 18.0 44.8 42.3 44.6 Yds 293 0 293 223 Avg 20.1 19.9 22.1 16.0 15.5 12.0 17.0 19.5 20.3	24t 13 6 1 17 2 2t 0 24t 82 Net 40.4 37.0 39.8 38.7 Avg 9.8 10.1 Long 37 31 26 20 16 12 17 37 37	1 0 0 0 0 0 0 0 1 1 0 2 0 TB 1 1 2 5 5 5 18 TD 0 0 0 0 0 0 0 0 0 0 0 0 0 0 0 0 0 0	18 2 20 27 TD 0 0	59 63 63	0 0 0
Byard Fulton Long R. Evans Hooker Skrine J. Brown Molden Jenkins Team Opponents Punting Kern Townsend Team Opponents Punt Returns Rogers Kinsey Team Opponents Kickoff Returns Rogers M. Johnson Hilliard Batson McNichols Blasingame D. Evans Team Opponents Field Goals	5 2 2 2 1 1 1 1 1 1 1 1 1 1 1 1 1 1 1 1	66 13 6 1 21 17 2 2 0 128 252 Yds 2,105 465 2,570 2,986 FC 20 1 16 Yds 282 179 177 80 31 12 17 778 812	13.2 6.5 3.0 0.5 21.0 2.0 2.0 0.0 8.0 18.0 44.8 42.3 44.6 Yds 293 0 293 223 Avg 20.1 19.9 22.1 16.0 15.5 12.0 17.0 19.5 20.3	24t 13 6 1 21 17 2 2t 82 Net 40.4 37.0 39.8 38.7 Avg 9.8 9.8 10.1 Long 37 31 26 12 17 37 37 40-49	1 0 0 0 0 0 0 1 1 0 2 0 TB 1 1 2 5 5 5 5 18 TD 0 0 0 0 0 0 0 0 0 0 0 0 0 0 0 0 0 0	18 2 20 27 TD 0 0	59 63 63	0 0 0
Byard Fulton Long R. Evans Hooker Skrine J. Brown Molden Jenkins Team Opponents Punting Kern Townsend Team Opponents Punt Returns Rogers Kinsey Team Opponents Kickoff Returns Rogers M. Johnson Hilliard Batson McNichols Blasingame D. Evans Team Opponents Field Goals Bullock	5 2 2 2 1 1 1 1 1 1 1 1 1 1 1 1 1 1 1 1	66 13 6 1 21 17 2 2 0 128 252 Yds 2,105 465 2,570 2,986 FC 20 1 16 Yds 282 179 80 31 12 17 778 80 31 12 17 778 812 20-29	13.2 6.5 3.0 0.5 21.0 2.0 2.0 2.0 8.0 18.0 Avg 44.8 42.3 44.3 44.6 Yds 293 0 293 223 Avg 20.1 19.9 22.1 16.0 15.5 12.0 17.0 2.0 2.0 2.0 2.0 2.0 2.0 2.0 2.0 2.0 2	24t 13 6 1 17 2 17 2 2t 0 24t 82 Net 40.4 37.0 39.8 38.7 Avg 9.8 10.1 Long 37 31 26 20 16 12 17 37 37 40-49 8/13	1 0 0 0 0 0 0 1 0 2 0 TB 1 1 2 5 5 1 1 2 5 5 18 TD 0 0 0 0 0 0 0 0 0 0 0 0 0 0 0 0 0 0	18 2 20 27 TD 0 0	59 63 63	0 0 0
Byard Fulton Long R. Evans Hooker Skrine J. Brown Molden Jenkins Team Opponents Punting Kern Townsend Team Opponents Punt Returns Rogers Kinsey Team Opponents Kickoff Returns Rogers M. Johnson Hillilard Batson McNichols Blasingame D. Evans Team Opponents Field Goals Bullock Badgley	5 2 2 2 1 1 1 1 1 1 1 1 1 1 1 1 1 1 1 1	66 13 6 1 21 17 2 2 0 128 252 Yds 2,105 465 2,570 2,986 FC 20 1 16 Yds 282 177 80 31 12 17 7788 812 20-29 5/5 0/0	13.2 6.5 3.0 0.5 21.0 2.0 2.0 0.0 8.0 18.0 44.8 42.3 44.6 Yds 293 0 293 223 Avg 20.1 19.9 22.1 16.0 15.5 12.0 17.0 19.5 20.3 19.5 10.0 19.5 10.0 19.0 19.0 19.0 19.0 19.0 19.0 19.0	24t 13 6 1 17 2 2t 0 24t 82 Net 40.4 37.0 39.8 38.7 Avg 9.8 10.1 Long 37 31 26 20 16 12 17 37 37 40-49 8/13 0/1	1 0 0 0 0 0 0 0 1 1 2 0 TB 1 1 2 5 5 5 18 TD 0 0 0 0 0 0 0 0 0 0 0 0 0 0 0 0 0 0	18 2 20 27 TD 0 0	59 63 63	0 0 0
Byard Fulton Long R. Evans Hooker Skrine J. Brown Molden Jenkins Team Opponents Punting Kern Townsend Team Opponents Punt Returns Rogers Kinsey Team Opponents Kickoff Returns Rogers M. Johnson Hilliard Batson McNichols Blasingame D. Evans Team Opponents Field Goals Bullock	5 2 2 2 1 1 1 1 1 1 1 1 1 1 1 1 1 1 1 1	66 13 6 1 21 17 2 2 0 128 252 Yds 2,105 465 2,570 2,986 FC 20 1 16 Yds 282 179 80 31 12 17 778 80 31 12 17 778 812 20-29	13.2 6.5 3.0 0.5 21.0 2.0 2.0 2.0 8.0 18.0 Avg 44.8 42.3 44.3 44.6 Yds 293 0 293 223 Avg 20.1 19.9 22.1 16.0 15.5 12.0 17.0 2.0 2.0 2.0 2.0 2.0 2.0 2.0 2.0 2.0 2	24t 13 6 1 17 2 17 2 2t 0 24t 82 Net 40.4 37.0 39.8 38.7 Avg 9.8 10.1 Long 37 31 26 20 16 12 17 37 37 40-49 8/13	1 0 0 0 0 0 0 1 0 2 0 TB 1 1 2 5 5 1 1 2 5 5 18 TD 0 0 0 0 0 0 0 0 0 0 0 0 0 0 0 0 0 0	18 2 20 27 TD 0 0	59 63 63	0 0 0

(39G,53N) (31G)

Passing	Att	Cmp	Yds	Cmp%	Yds/Att	TD	TD%	Int	Int%	Long	Sack/Lost	Rating
Tannehill	531	357	3,734	67.2	7.03	21	4.0	14	2.6	57t	47/327	89.6
A.J. Brown	2	0	0	0.0	0.00	0	0.0	0	0.0		0/0	39.6
M. Farley	1	1	6	100.0	6.00	0	0.0	0	0.0	6	0/0	91.7
Henry	1	1	5	100.0	5.00	1	100.0	0	0.0	5t	0/0	127.1
Team	535	359	3,745	67.1	7.00	22	4.1	14	2.6	57t	47/327	90.0
Opponents	628	395	4,485	62.9	7.14	24	3.8	16	2.5	68t	43/316	86.4

2021 TENNESSEE TITANS REGULAR SEASON DEFENSIVE STATISTICS

	TACKLES SACKS INTERCEPTIONS						FUM	BLES							
PLAYER	Tot	Solo	Asst	Sk	Yds	QBP	TFL	No	Yds	Lg	TD	PD	FF	FR	Yds
Byard, Kevin	88	57	31	1.0	11.0	2	1	5	66	24t	1	13	2	1	30t
Landry III, Harold	75	52	23	12.0	80.0	49	14	0	0	0	0	0	1	0	0
Long Jr., David	75	46	29	0.0	0.0	6	4	2	6	6	0	6	0	0	0
Hooker, Amani	62	38	24	0.0	0.0	0	1	1	21	21	0	4	1	0	0
Molden, Elijah	60	42	18	0.0	0.0	6	3	1	2	2t	1	4	1	1	0
Evans, Rashaan	57	35	22	0.0	0.0	1	3	2	1	1	0	2	1	1	0
Jenkins, Jackrabbit	55	39	16	0.0	0.0	0	0	1	0	0	0	6	1	0	0
Brown, Jayon	55	36	19	0.0	0.0	0	0	1	2	2	0	2	0	0	0
Simmons, Jeffery	54	42	12	8.5	64.5	58	12	0	0	0	0	6	0	0	0
Fulton, Kristian	40	30	10	0.0	0.0	0	0	2	13	13	0	14	0	0	0
Cruikshank, Dane	38	27	11	0.0	0.0	1	0	0	0	0	0	1	0	0	0
Jackson, Chris	33	28	5	0.0	0.0	2	1	0	0	0	0	4	0	0	0
Autry, Denico	32	25	7	9.0	60.5	44	10	0	0	0	0	6	0	0	0
Rice, Monty	30	15	15	0.0	0.0	0	0	0	0	0	0	1	0	0	0
Jones, Naguan	29	18	11	2.5	17.0	4	4	0	0	0	0	2	0	0	0
Cunningham, Zach	25	18	7	0.0	0.0	0	3	0	0	0	0	0	0	0	0
Dupree, Bud	17	13	4	3.0	23.0	15	2	0	0	0	0	1	1	0	0
Skrine. Buster	17	11	6	0.0	0.0	0	0	1	17	17	0	3	0	0	0
Tart, Teair	16	10	6	0.0	0.0	3	2	0	0	0	0	0	0	0	0
Adenivi. Ola	11	8	3	2.5	23.0	20	2	0	0	0	0	1	0	0	0
Mabin, Greg	10	9	1	0.0	0.0	0	0	0	0	0	0	1	0	0	0
Peko, Kyle	10	7	3	2.0	5.0	5	2	0	0	0	0	0	1	0	0
Roberson, Derick	10	6	4	1.5	25.0	4	3	0	0	0	0	0	0	0	0
Murchison, Larrell	8	4	4	0.0	0.0	1	1	0	0	0	0	0	0	0	0
Jones, Chris	6	5	1	0.0	0.0	0	0	0	0	0	0	1	0	0	0
Simon, John	6	4	2	0.0	0.0	0	0	0	0	0	0	0	0	0	0
Cole, Dylan	6	2	4	0.0	0.0	1	1	0	0	0	0	1	0	0	0
Farley, Matthias	5	4	1	0.0	0.0	0	0	0	0	0	0	0	1	1	0
Farley, Caleb	4	4	0	0.0	0.0	0	0	0	0	0	0	1	0	0	0
Borders, Breon	4	3	1	0.0	0.0	0	0	0	0	0	0	2	0	0	0
Dzubnar, Nick	4	1	3	0.0	0.0	0	0	0	0	0	0	0	Ö	0	0
McDougald, Bradley	3	3	0	0.0	0.0	0	0	0	0	0	0	0	Ö	0	0
Strong, Kevin	3	1	2	0.0	0.0	0	0	0	0	0	0	0	0	0	0
Ankou, Eli	3	0	3	0.0	0.0	0	0	0	0	0	0	0	Ö	0	0
Weaver, Rashad	2	0	2	0.0	0.0	0	0	0	0	0	0	0	0	0	0
Bledsoe, Amani	1	1	0	0.0	0.0	1	0	0	0	0	0	1	0	0	0
Brown, A.J.	1	1	0	0.0	0.0	0	0	0	0	0	0	0	Ö	0	0
Jones, Joe	1	0	1	0.0	0.0	2	0	0	0	0	0	0	l o	0	0
Reid, Caraun	0	0	0	0.0	0.0	1	0	0	0	0	0	0	Ö	0	0
Total	956	645	311	42.0	309.0	226	69	16	128	24t	2	83	10	4	30t

TITANS SPECIAL TEAMS STATISTICS

	TACKLES			FUMBLES		BLOCKS		
PLAYER	Tot	Solo	Asst	FF	FR	PAT	FG	PUNT
Farley, Matthias	11	8	3	0	0	0	0	0
Dzubnar, Nick	11	5	6	0	0	0	0	0
Cole, Dylan	10	8	2	1	0	0	0	0
Adeniyi, Ola	10	6	4	0	0	0	0	0
Rice, Monty	6	2	4	0	0	0	0	0
Cruikshank, Dane	5	3	2	1	0	0	0	0
Jones, Joe	5	2	3	0	0	0	0	0
McMath, Racey	4	0	4	0	0	0	0	0
Westbrook-Ikhine, Nick	3	1	2	0	0	0	0	0
Blasingame, Khari	2	2	0	0	0	0	0	0
Carter, Tory	2	2	0	0	1	0	0	0
Molden, Elijah	2	1	1	0	0	0	0	0
Borders, Breon	1	1	0	0	0	0	0	0
Cox, Morgan	1	1	0	0	0	0	0	0
Cunningham, Zach	1	1	0	0	0	0	0	0
Jackson, Chris	1	1	0	0	0	0	0	0
Johnson, Marcus	1	1	0	0	0	0	0	0
Townsend, Johnny	1	1	0	0	0	0	0	0
Jones, Chris	1	0	1	0	0	0	0	0
Pruitt, MyCole	1	0	1	0	0	0	0	0
Roberson, Derick	1	0	1	0	0	0	0	0
Autry, Denico	0	0	0	0	0	0	1	0
Rogers, Chester	0	0	0	0	3	0	0	0
TEAM TOTALS:	80	46	34	2	4	0	1	0

MISCELLANEOUS STATISTICS

		TACKLES	3	FUMBLES		
PLAYER	Tot	Solo	Asst	FF	FR	
Hilliard, Dontrell	3	2	1	0	1	
Tannehill, Ryan	3	2	1	0	1	
Brown, A.J.	2	2	0	0	1	
Jones, Julio	2	2	0	0	0	
Quessenberry, David	2	2	0	1	0	
Swaim, Geoff	2	2	0	0	0	
Davis, Nate	1	1	0	0	0	
Firkser, Anthony	1	1	0	0	3	
Fitzpatrick, Dez	1	1	0	0	0	
McMath, Racey	1	1	0	0	0	
McNichols, Jeremy	1	1	0	0	0	
Radunz, Dillon	1	1	0	0	0	
Brewer, Aaron	0	0	0	0	1	
Foreman, D'Onta	0	0	0	0	1	
Henry, Derrick	0	0	0	0	1	
Jones, Ben	0	0	0	0	1	
Lewan, Taylor	0	0	0	0	1	
Peterson, Adrian	0	0	0	0	1	
TEAM TOTALS:	20	18	2	1	12	

Legend:

Tot Total Tackles Int Interceptions

Solo. . . . Unassisted Tackles Yds Interception Return Yards Asst.... Assisted Tackles TD Interceptions Return Touchdowns

Sk Quarterback Sacks PD Passes Defensed $\textbf{FF} \, \ldots \, . \, \, \, \text{Forced Fumble}$ $\textbf{Yds} \, \ldots \, . \, \, \, \textbf{Yards Lost on Sack}$ **QBP**.... Quarterback Pressure FR Fumble Recoveries TFL Tackle for Loss Yds Yards on Fumble Returns

2021 TENNESSEE TITANS POSTSEASON STATISTICS

Won 0, Lost 1

<u>Date</u> 01/22	W-L L	Score 16-19	ОТ	Opponen Cincinnati			Attendance 69,242
							,
Statistic			Те	nn.	Opp	<u>).</u>	
Total Fire	st Down	s	16		17		
Rushir	ng		7		4		
Passir	•		9		13		
Penalt	,		0		0		
	own: Mad	le/Att	1/8		7/15		
	wn Pct.		12		46.7	,	
4th Do	wn: Mad	le/Att	0/1		0/0		
	wn Pct.		0.0		0.0		
Possess				:35	33:2		
Total Net			35		345		
-	er Game	9		3.0	345	.0	
Total F	•		52		64		
	er Play		6.8		5.4		
Net Yard		•	14	-	65		
0	er Game	9		0.0	65.0)	
	Rushes		27		18		
Net Yard		-	21		280		
	er Game			3.0	280		
	d/Yards I	Lost	1/7		9/68		
Gross			22	-	348		
	ompletion			/15	37/2		
	etion Pc		62	.5	75.7		
	tercepte	a	3	4.5	1		
Punts/A		_		11.5	5/40		
Penalties	ınting Av	g.	4/4 2/1	1.5	5/39 6/4 6		
Fumbles		-4	0/0	-	0/40	,	
Touchdo		St	2	,	1		
Rushir			1		1		
Passir	0		1		0		
Returr	0		0		0		
Ketuli	13		U		U		
Score By	/ Periods	s Q1	Q2	Q3	Q4	ОТ	PTS
Team		0	6	10	0	0	16

Score By Perio	ds Q1	Q2	Q3	Q4	OT	PTS
Team	0	6	10	0	0	16
Opponents	6	3	7	3	0	19

Scoring	TD	Rush	Rec	Ret	K-PAT	FG	S	PTS
A.J. Brown	1	0	1	0			0	6
Henry	1	1	0	0			0	6
Bullock	0	0	0	0	1/1	1/1	0	4
Team	2	1	1	0	1/1	1/1	0	16
Opponents	1	1	0	0	1/1	4/4	0	19

2-Pt Conv: TM 0-1, OPP 0-0

Sacks: Simmons 3, Autry 1.5, Landry 1.5, Dupree 1, Long 1, N. Jones 0.5,

Peko 0.5, TM 9, OPP 1

FUM/Lost: 0/0

Rushing	No.	Yds	Avg	Long	TD			
Foreman	4	66	16.5	45	0			
Henry	20	62	3.1	9	1			
Tannehill	3	12	4.0	8	0			
Team	27	140	5.2	45	1			
Opponents	18	65	3.6	16t	1			
Receiving	No.	Yds	Avg	Long	TD			
Ju. Jones	6	62	10.3	16	0			
A.J. Brown	5	142	28.4	41	1			
Hilliard	3	13	4.3	5	0			
Rogers	1	3	3.0	3	0			
Team	15	220	14.7	41	1			
Opponents	28	348	12.4	57	0			
Interceptions	No.	Yds	Avg	Long	TD			
Hooker	1	15	15.0	15	0			
Team	1	15	15.0	15	0			
Opponents	3	19	6.3	19	0			
<u>Punting</u>	No.	Yds	Avg	Net	TB	In	Lg	В
Kern	4	166	41.5	41.5	0	3	50	0
Team	4	166	41.5	41.5	0	3	50	0
Opponents	5	203	40.6	39.6	0	2	48	0
Punt Returns	Ret	FC	Yds	Avg	Long			
Rogers	3	2	5	1.7	5	0		
Team	3	2	5	1.7	5	0		
Opponents	0	3	0			0		
Kickoff Returns	No.	Yds	Avg	Long				
Hilliard	1	26	26.0	26	0			
Team	1	26	26.0	26	0			
Opponents	3	82	27.3	32	0			
Field Goals	1-19			40-49				
Bullock	0/0	0/0	1/1	0/0	0/0			
Team	0/0	0/0	1/1	0/0	0/0			
Opponents	0/0	0/0	1/1	1/1	2/2			
Opponomo	0,0	0, 0	., .	., .	212			

Bullock: (34G) TM: (34G)

OPP: (38G,45G,54G,52G)

Passing	Att	Cmp	Yds	Cmp%	Yds/Att	: TD	TD%	Int	Int%	Long	Sack/Lost	Rating
Tannehill	24	15	220	62.5	9.17	1	4.2	3	12.5	41	1/7	66.7
Team	24	15	220	62.5	9.17	1	4.2	3	12.5	41	1/7	66.7
Opponents	37	28	348	75.7	9.41	0	0.0	1	2.7	57	9/68	93.1

2021 TENNESSEE TITANS POSTSEASON DEFENSIVE STATISTICS

		TACKLE	S	SA	CKS			INTE	RCEPTIC	ONS		F	UMBLE	S	
PLAYER	Tot	Solo	Asst	Sk	Yds	QBP	TFL	No	Yds	Lg	TD	PD	FF	FR	Yds
Cunningham, Zach	10	8	2	0.0	0.0	0	1	0	0	0	0	0	0	0	0
Simmons, Jeffery	8	7	1	3.0	28.0	3	3	0	0	0	0	0	0	0	0
Long Jr., David	8	6	2	1.0	0.0	1	1	0	0	0	0	0	0	0	0
Hooker, Amani	7	4	3	0.0	0.0	0	0	1	15	15	0	2	0	0	0
Fulton, Kristian	6	4	2	0.0	0.0	0	0	0	0	0	0	0	0	0	0
Landry III, Harold	6	3	3	1.5	11.5	5	1	0	0	0	0	0	0	0	0
Cruikshank, Dane	4	3	1	0.0	0.0	0	0	0	0	0	0	0	0	0	0
Byard, Kevin	3	3	0	0.0	0.0	0	0	0	0	0	0	0	0	0	0
Autry, Denico	3	1	2	1.5	7.5	5	1	0	0	0	0	1	0	0	0
Dupree, Bud	2	2	0	1.0	16.0	2	1	0	0	0	0	0	0	0	0
Brown, Jayon	2	1	1	0.0	0.0	1	0	0	0	0	0	0	0	0	0
Jenkins, Jackrabbit	2	1	1	0.0	0.0	0	0	0	0	0	0	1	0	0	0
Jones, Naquan	2	0	2	0.5	1.5	2	0	0	0	0	0	0	0	0	0
Molden, Elijah	2	0	2	0.0	0.0	0	0	0	0	0	0	0	0	0	0
Peko, Kyle	2	0	2	0.5	3.5	1	0	0	0	0	0	0	0	0	0
Jackson, Chris	1	1	0	0.0	0.0	0	0	0	0	0	0	0	0	0	0
Skrine, Buster	1	1	0	0.0	0.0	0	0	0	0	0	0	0	0	0	0
Total	69	45	24	9.0	68.0	20	8	1	15	15	0	4	0	0	0

TITANS SPECIAL TEAMS STATISTICS

		TACKLE	S	FUMI	BLES	BLOCKS			
PLAYER	Tot	Solo	Asst	FF	FR	PAT	FG	PUNT	
Farley, Matthias	1	1	0	0	0	0	0	0	
Hooker, Amani	1	1	0	0	0	0	0	0	
Jackson, Chris	1	1	0	0	0	0	0	0	
TEAM TOTALS:	3	3	0	0	0	0	0	0	

MISCELLANEOUS STATISTICS

		FUM	BLES		
PLAYER	Tot	Solo	Asst	FF	FR
Firkser, Anthony	1	1	0	0	0
Jones, Julio	1	1	0	0	0
Tannehill, Ryan	1	1	0	0	0
TEAM TOTALS:	3	3	0	0	0

 Legend:

 Tot
 Total Tackles
 Int
 Interceptions

 Solo
 Unassisted Tackles
 Yds
 Interception Return Yards

 Asst.
 Assisted Tackles
 TD
 Interceptions Return Touchdowns

 Sk
 Quarterback Sacks
 PD
 Passes Defensed

 Yds
 Yards Lost on Sack
 FF
 Forced Fumble

 QBP
 Quarterback Pressure
 FR
 Fumble Recoveries

 TFL
 Tackle for Loss
 Yds
 Yards on Fumble Returns

2021 TITANS REGULAR SEASON GAME-BY-GAME OFFENSIVE STATISTICS

					×			۵	œ			ш		-			ם	
	2 Ari	9 61	Sept 26 IND	@ NYJ	@ JAX	BUF	KC	@ IND	@ LAR	N O	1 HOU	8 @ NE	2 JAX	9 @ PIT	3 SF	ΜΙΑ	пон @	2021 Totals
	Sept 12	Sept 1 SEA	sept 2	Oct 3	Oct 10	Oct 18	Oct 24	Oct 31	Nov 7	Nov 14	Nov 21	Nov 28	Dec 12	Dec 19	Dec 23	Jan 2	Jan 9	1021
Points	13	33	25	24	37	34	27	34	28	23	13	13	20	13	20	34	28	419
1st Qtr	0	3	7	3	7	0	14	0	0	3	0	0	7	10	0	7	0	61
2nd Qtr	6	6	7	6	17	17	13	14	21	10	0	13	3	3	0	10	21	167
3rd Qtr	7	7	0	0	7	7	0	7	0	7	6	0	7	0	10	0	0	65
4th Qtr	0	14	11	15	6	10	0	10	7	3	7	0	3	0	10	17	7	120
Overtime	0	3	0	0	0	0	0	3	0	0	0	0	0	0	0	0	0	6
TDs (Ru-P-Ret)	1-1-0	3-0-0	0-3-0	1-1-0	3-1-1	4-0-0	1-2-0	0-3-1	2-1-1	1-1-0	0-1-1	1-1-0	2-0-0	1-0-0	1-1-0	2-2-0	0-4-0	23-22-4
PATs (M/A)	1-2	3-3	2-2	1-1	4-5	4-4	3-3	4-4	4-4	2-2	1-2	1-2	2-2	1-1	2-2	4-4	4-4	43-47
2PT Convs (M/A)	0-0	0-0	1-1	1-1	0-0	0-0	0-0	0-0	0-0	0-0	0-0	0-0	0-0	0-0	0-0	0-0	0-0	2-2
FGs (M/A)	0-1	4-5	1-1	3-4	1-1	2-2	2-2	2-2	0-0	3-3	0-0	0-1	2-3	2-2	2-2	2-2	0-1	26-32
Safeties	0	0	0	0	0	0	0	0	0	0	0	0	0	0	0	0	0	0
First Downs	17	33	24	30	23	16	24	18	16	17	26	18	22	22	16	17	23	362
Rushing	5	11	10	10	12	6	9	6	4	4	7	11	8	14	4	7	6	134
Passing	12	16	11	17	10	9	13	10	9	10	19	6	10	8	11	7	16	194
Penalty	0	6	3	3	1	1	2	2	3	3	0	1	4	0	1	3	1	34
3rd Down Conv (M/A)	5-14	6-14	6-12	5-19	5-11	4-10	8-12	8-17	4-12	3-12	6-15	5-11	6-15	8-18	9-16	7-15	8-13	103-236
3rd Down Conv Pct	35.71%	42.86%	50.00%	26.32%	45.45%	40.00%	66.67%	47.06%	33.33%	25.00%	40.00%	45.45%	40.00%	44.44%	56.25%	46.67%	61.54%	42.64%
4th Down Conv (M/A)	1-3	0-1	1-1	2-3	1-1	1-1	0-0	2-2	2-2	0-0	2-4	1-3	0-0	1-2	0-0	1-1	0-0	15-24
4th Down Conv Pct	33.33%	0	100.00%		100%	100.00%	0.00%		100.00%	0.00%	50.00%	33.33%	0.00%	50.00%	0.00%	100.00%		62.50%
Red Zone Conv (M/A)	2-2	2-6	3-5	2-5	4-5	3-3	2-4	2-2	3-3	2-5	2-3	1-2	2-3	1-4	2-2	2-3	4-4	39-61
Red Zone Conv Pct	100%	33.33%	60.00%	40.00%	80.00%	100.00%			100.00%	40.00%	66.67%	50.00%	66.67%	25.00%	100.00%		100.00%	
Goal to Go Conv (M/A)	1-1	2-3	2-2	2-2	3-3	1-1	2-2	0-0	3-3	2-3	1-1	1-2	2-2	1-2	1-1	1-1	3-3	28-32
Goal to Go Conv Pct	100%	66.67%	100.00%		100%		100.00%	0.00%	100.00%	66.67%	100.00%		100.00%	50.00%		100.00%		87.50%
Total Net Yards	248	532	368	430 93	368	362	369	340	194 56	264 58	420	355	263 69	318 78	278	308	405	5822
Total Off. Plays Avg. Gain Per Play	64 3.9	83 6.4	65 5.7	4.6	61 6.0	51 7.1	64 5.8	68 5.0	3.5	4.6	79 5.3	62 5.7	3.8	4.1	58 4.8	59 5.2	65 6.2	1133 5.1
Net Yards Rushing	86	212	180	177	184	146	103	93	69	66	103	270	102	201	90	198	124	2404
Total Rushing Plays	22	40	37	37	36	22	35	31	26	29	25	39	34	42	24	40	32	551
Avg. Gain Per Rush	3.9	5.3	4.9	4.8	5.1	6.6	2.9	3.0	2.7	2.3	4.1	6.9	3.0	4.8	3.8	5.0	3.9	4.4
Net Yards Passing	162	320	188	253	184	216	266	247	125	198	317	85	161	117	188	110	281	3418
Times Sacked	6	3	1	7	3	0	1	3	3	2	2	2	4	4	4	1	1	47
Yards Lost on Sacks	56	27	9	45	13	0	9	18	18	15	6	8	30	36	21	10	6	327
Gross Yards Passing	218	347	197	298	197	216	275	265	143	213	323	93	191	153	209	120	287	3745
Pass Attempts	36	40	27	49	22	29	28	34	27	27	52	21	31	32	30	18	32	535
Pass Completions	22	27	18	30	14	18	22	23	19	19	35	11	20	23	22	13	23	359
Completion Pct	61.11%	67.50%	66.67%	61.22%	63.64%	62.07%	78.57%	67.65%	70.37%	70.37%	67.31%	52.38%	64.52%	71.88%	73.33%	72.22%	71.88%	67.10%
Avg. Gain Per Pass	3.9	7.4	6.7	4.5	7.4	7.4	9.2	6.7	4.2	6.8	5.9	3.7	4.6	3.3	5.5	5.8	8.5	5.9
Interceptions	1	0	2	0	0	1	1	2	1	0	4	1	0	1	0	0	0	14
Fumbles / Fum. Lost	2-2	1-1	1-1	1-0	0-0	0-0	0-0	1-0	0-0	1-0	4-1	5-3	1-0	5-3	0-0	1-0	2-0	25-11
Penalties	7	5	4	8	7	7	6	11	4	8	5	5	2	7	6	6	5	103
PenaltyYards	57	45	24	98	44	91	31	161	19	49	52	50	15	68	57	70	42	973
Punts	3	2	1	5	4	2	2	4	5	5	2	2	5	3	5	4	4	58
Gross Punting Avg.	50.3	47.0	42.0	37.6	42.5	53.5	47.0	47.0	43.4	41.0	40.0	47.5	38.4	47.7	46.0	44.3	49.3	44.3
Touchbacks	0	0	0	0	1	0	0	0	0	0	0	0	0	0	1	0	0	2
Inside20 Punts Blocked	0	1	0	0	1	0	2	2	3	1 0	1	0	2	0	2	3 0	1	20
Net Punting Avg.	42.3	0 47.0	42.0	31.2	37.5	0 50.5	47.0	0 40.3	42.0	40.2	0 35.0	0 36.0	0 38.4	0 34.7	39.6	40.5	0 43.3	0 39.8
Punt Returns	0	3	3	31.2	0	1	0	2	1	1	4	0	30.4	2	0	3	43.3	39.6
Punt Return Yards	0	32	44	44	0	0	0	21	11	9	20	0	13	48	0	28	23	293
Punt Return Avg.	0.0	10.7	14.7	14.7	0.0	0.0	0.0	10.5	11.0	9.0	5.0	0.0	4.3	24.0	0.0	9.3	5.8	9.8
Fair Catches	1	1	1	3	2	1	1	0	1	3	2	1	1	1	0	1	1	21
Kickoff Returns	1	6	2	0	0	7	1	0	2	3	5	4	1	2	2	1	3	40
Kickoff Return Yards	14	100	31	0	0	132	17	0	50	54	88	88	25	40	57	24	58	778
Kickoff Return Avg.	14.0	16.7	15.5	0.0	0.0	18.9	17.0	0.0	25.0	18.0	17.6	22.0	25.0	20.0	28.5	24.0	19.3	19.5
Time of Possession	26:39	42:33	34:06	40:42	31:30	27:10	36:21	34:59	27:39	31:27	30:22	31:02	36:57	39:08	29:29	33:12	33:34	32:40
Turnover Differential	-2	-1	-3	+1	+2	0	+2	+1	+1	+1	-5	-4	+4	-4	+2	+2	0	-3

2021 TITANS GAME-BY-GAME DEFENSIVE STATISTICS

					×			0	œ			,,,		-				
	2 Ari	9 61	QNI 9	© NYJ	@ JAX	BUF	Š	@ IND	@ LA	ON .	HOU	@ NE	JAX	@ PIT	R	Ψ	пон ®	Totals
	Sept 12 Ari	Sept 18 SEA	Sept 26	Oct 3 (Oct 10	Oct 18	Oct 24	Oct 31	Nov 7	Nov 14	Nov 21	Nov 28	Dec 12	Dec 19	Dec 23	Jan 2 l	Jan 9 (2021 T
Points	ග 38	30	<u>თ</u> 16	27	19	31	3	31	16	21	22	36	0	19	17	3	25	354
1st Qtr	10	3	0	0	6	3	0	14	3	0	3	7	0	0	7	0	0	56
2nd Qtr	14	21	10	7	7	17	0	3	0	6	9	9	0	3	3	3	0	112
3rd Qtr	14	0	3	3	0	11	3	7	3	6	7	10	0	7	0	0	10	84
4th Qtr	0	6	3	14	6	0	0	7	10	9	3	10	0	9	7	0	15	99
Overtime	0	0	0	3	0	0	0	0	0	0	0	0	0	0	0	0	0	3
TDs (Ru-P-Ret)	1-4-0	2-2-0	1-0-0	1-2-0	2-1-0	0-3-0	0-0-0	1-3-0	0-1-0	1-2-0	2-0-0	1-2-0	0-0-0	1-0-0	1-1-0	0-0-0	0-3-0	14-24-0
PATs (M/A)	5-5	3-4	1-1	3-3	1-2	2-2	0-0	4-4	1-1	0-2	1-2	3-3	0-0	1-1	2-2	0-0	2-2	29-34
2PT Convs (M/A)	0-0	0-0	0-0	0-0	0-1	1-1	0-0	0-0	0-0	0-1	0-0	0-0	0-0	0-0	0-0	0-0	1-1	2-4
FGs (M/A)	1-2	1-1	3-4	2-2	0-1	3-3	1-2	1-1	3-3	1-1	3-3	5-6	0-0	4-5	1-1	1-2	1-1	31-38
Safeties	0	0	0	0	0	0	0	0	0	0	0	0	0	0	0	0	0	0
First Downs	22	17	19	16	24	28	22	24	22	22	15	23	9	12	22	16	18	331
Rushing	7	5	7	4	9	3	4	9	5	5	8	6	0	2	6	3	7	90
Passing	13	10	8	11	12	22	16	10	16	14	5	15	9	7	14	11	11	204
Penalty	2	2	4	1	3	3	2	5	1	3	2	2	0	3	2	2	0	37
3rd Down Conv (M/A)	7-13	4-12	3-12	6-14	3-10	7-13	4-11	7-16	4-15	5-12	6-17	4-10	5-13	2-11	3-8	3-12	4-11	77-210
3rd Down Conv Pct	53.85%	33.33%	25.00%	42.86%	30.00%	53.85%	36.36%	43.75%	26.67%	41.67%	35.29%	40.00%	38.46%	18.18%	37.50%	25.00%	36.36%	36.67%
4th Down Conv (M/A)	0-0	0-0	2-2	0-0	1-3	0-1	2-3	2-3	2-3	0-0	1-1	0-0	1-2	0-0	1-2	1-3	1-1	14-24
4th Down Conv Pct	0.00%	0	100.00%	0.00%	33.33%	0.00%	66.67%	66.67%	66.67%	0.00%	100.00%	0.00%	50.00%	0.00%	50.00%	33.33%	100.00%	58.33%
Red Zone Conv (M/A)	4-5	2-3	1-3	2-4	3-5	2-5	0-3	4-5	1-3	3-4	2-4	2-5	0-0	1-3	2-4	0-0	1-2	30-58
Red Zone Conv Pct	80.00%	66.67%	33.33%	50.00%	60.00%	40.00%	0.00%	80.00%	33.33%	75.00%	50.00%	40.00%	0.00%	33.33%	50.00%	0.00%	50.00%	51.72%
Goal to Go Conv (M/A)	2-3	2-2	0-2	2-3	3-5	1-2	0-0	4-4	1-2	0-1	2-3	1-2	0-0	1-1	2-3	0-0	1-1	22-34
Goal to Go Conv Pct	66.67%	100%	0	66.67%	60.00%	50.00%	0.00%	100.00%	50.00%	0.00%	66.67%	50.00%	0.00%	100.00%	66.67%	0.00%	100.00%	64.71%
Total Net Yards	416	397	265	355	454	417	334	307	347	373	190	394	192	168	389	256	353	5607
Total Off. Plays	67	52	57	60	66	73	68	72	74	61	62	58	51	45	58	59	56	1039
Avg. Gain Per Play	6.2	7.6	4.6	5.9	6.9	5.7	4.9	4.3	4.7	6.1	3.1	6.8	3.8	3.7	6.7	4.3	6.3	5.4
Net Yards Rushing	136	77	87	66	198	82	77	83	94	86	83	105	8	35	83	74	64	1438
Total Rushing Plays	33	18	18	25	31	23	13	20	21	21	38	24	8	17	21	16	21	368
Avg. Gain Per Rush	4.1	4.3	4.8	2.6	6.4	3.6	5.9	4.2	4.5	4.1	2.2	4.4	1.0	2.1	4.0	4.6	3.0	3.9
Net Yards Passing	280	320	178	289	256	335	257	224	253	287	107	289	184	133	306	182	289	4169
Times Sacked	2	3	2	1	2	3	4	1	5	4	0	2	3	3	2	4	2	43
Yards Lost on Sacks	9	23	16	8	17	18	31	7	41	22	0	21	37	15	16	23	12	316
Gross Yards Passing	289	343	194	297	273	353	288	231	294	309	107	310	221	148	322	205	301	4485
Pass Attempts	32	31	37	34	33	47	51	51	48	36	24	32	40	25	35	39	33	628
Pass Completions	21	22	19	21	23 69.70%	35	31	27 52.94%	31	21	14	23	24	16	26	18	23 69.70%	395
Completion Pct Avg. Gain Per Pass	65.63% 8.2	70.97% 9.4	51.35%	61.76% 8.3	7.3	74.47% 6.7	60.78%	4.3	64.58% 4.8	58.33% 7.2	58.33% 4.5	71.88% 8.5	60.00%	64.00% 4.8	74.29% 8.3	46.15% 4.2	8.3	62.90%
Interceptions	1	0	0	1	1	1	1	2	2	0	0	0.5	4.5	0	2	1	0.5	16
Fumbles / Fum. Lost	1-0	0-0	1-0	3-0	1-1	1-0	3-2	2-1	0-0	1-1	1-0	0-0	0-0	0-0	3-0	4-1	0-0	21-6
Penalties	8	10	4	6	4	8	9	9	12	9	7	4	9	5	5	5	4	118
PenaltyYards	59	100	66	65	33	60	77	75	115	65	50	35	79	30	41	55	65	1070
Punts	3	6	4	6	2	2	2	4	4	5	7	1	5	5	2	4	5	67
Gross Punting Avg.	48.0	51.7	49.3	46.2	40.0	46.5	46.5	45.5	49.8	40.4	43.9	48.0	45.0	39.8	35.0	36.8	42.6	44.6
Touchbacks	1	2	0	0	0	0	0	0	1	1	0	0	0	0	0	0	0	5
Inside20	2	2	1	2	0	0	1	2	0	1	5	1	3	1	1	1	4	27
Punts Blocked	0	0	0	0	0	0	0	0	0	0	0	0	0	0	0	0	0	0
Net Punting Avg.	41.3	39.7	38.3	38.8	40.0	46.5	46.5	40.3	42.0	34.6	41.0	48.0	42.4	30.2	35.0	29.8	38.0	38.7
Punt Returns	2	0	0	2	0	2	0	2	1	1	1	2	0	3	1	2	3	22
Punt Return Yards	24	0	0	32	0	6	0	27	7	4	10	23	0	39	12	15	24	223
Punt Return Avg.	12.0	0	0	16.0	0.p	3.0	0.0	13.5	7.0	4.0	10.0	11.5	0.0	13.0	12.0	7.5	8.0	10.1
Fair Catches	0	1	0	2	3	0	0	1	2	1	0	0	4	0	1	0	1	16
Kickoff Returns	1	3	2	4	4	3	0	3	2	6	1	3	1	2	0	2	3	40
Kickoff Return Yards	22	30	33	81	85	77	0	76	34	127	17	84	16	38	0	34	58	812
Kickoff Return Avg.	22.0	10	16.5	20.3	21.3	25.7	0.0	25.3	17.0	21.2	17.0	28.0	16.0	19.0	0.0	17.0	19.3	20.3
Time of Possession	33:21	22:42	25:54	29:03	28:30	32:50	23:39	30:58	32:21	28:33	29:38	28:58	23:03	20:52	30:31	26:48	26:26	27:20

PLAYOFF OFFENSE

Playoff Totals Jan 22 Cin **Points** 16 16 1st Qtr 0 0 2nd Otr 6 6 3rd Qtr 10 10 0 4th Qtr 0 0 Overtime 0 TDs (Ru-P-Ret) 1-1-0 1-1-0 PATs (M/A) 1-1 1-1 2PT Convs (M/A) 0-1 0-1 FGs (M/A) 1-1 1-1 Safeties 0 0 First Downs 16 16 Rushing 7 7 Passing 9 9 Penalty 0 0 1-8 3rd Down Conv (M/A) 1-8 3rd Down Conv Pct 12.50% 12.50% 4th Down Conv (M/A) 0-1 0-1 4th Down Conv Pct 0.00% 0.00% Red Zone Conv (M/A) 1-3 1-3 Red Zone Conv Pct 33 33% 33.33% Goal to Go Conv (M/A) 1-2 1-2 Goal to Go Conv Pct 50.00% 50.00% **Total Net Yards** 353 353 Total Off. Plays 52 52 Avg. Gain Per Play 6.8 6.8 **Net Yards Rushing** 140 140 Total Rushing Plays 27 27 Avg. Gain Per Rush 5.2 5.2 **Net Yards Passing** 213 213 Times Sacked 1 1 Yards Lost on Sacks 7 7 **Gross Yards Passing** 220 220 24 Pass Attempts 24 **Pass Completions** 15 15 **Completion Pct** 62.50% 62.50% Avg. Gain Per Pass 8.5 8.5 Interceptions 3 3 Fumbles / Fum. Lost 0-0 0-0 **Penalties** 2 2 PenaltyYards 15 15 **Punts** 4 4 **Gross Punting Avg.** 41.5 41.5 Touchbacks 0 0 Inside20 3 3 **Punts Blocked** 0 0 Net Punting Avg. 41.5 41.5 **Punt Returns** 3 3 **Punt Return Yards** 5 5 Punt Return Avg. 1.7 1.7 Fair Catches 2 Kickoff Returns 1 1 **Kickoff Return Yards** 26 26 26.0 Kickoff Return Avg. 26.0 Time of Possession 26:35 26:35 **Turnover Differential** -2

PLAYOFF DEFENSE

		S
	ë	Tota
	22	yoff
	Jan	P.
Points	19	19
1st Qtr	6	6
2nd Qtr	3	3
3rd Qtr	7	7
4th Qtr	3	3
Overtime	0	0
TDs (Ru-P-Ret)	1-0-0	1-0-0
PATs (M/A)	1-1	1-1
2PT Convs (M/A)	0-0	0-0
FGs (M/A)	4-4	4-4
Safeties	0	0
First Downs	17	17
Rushing	4	4
Passing	13	13
Penalty	0	0
3rd Down Conv (M/A)	7-15	7-15
3rd Down Conv Pct	46.67%	46.67%
4th Down Conv (M/A)	0-0	0-0
4th Down Conv Pct	0.00%	0.00%
Red Zone Conv (M/A)	1-2	1-2
` ,	50.00%	50.00%
Red Zone Conv Pct	0-0	0-0
Goal to Go Conv (M/A)		
Goal to Go Conv Pct	0.00%	0.00%
Total Net Yards	345	345
Total Off. Plays	64	64
Avg. Gain Per Play	5.4	5.4
Net Yards Rushing	65	65
Total Rushing Plays	18	18
Avg. Gain Per Rush	3.6	3.6
Net Yards Passing	280	280
Times Sacked	9	9
Yards Lost on Sacks	68	68
Gross Yards Passing	348	348
Pass Attempts	37	37
Pass Completions	28	28
Completion Pct	75.68%	75.68%
Avg. Gain Per Pass	6.1	6.1
Interceptions	1	1
Fumbles / Fum. Lost	0-0	0-0
Penalties	6	6
PenaltyYards	46	46
Punts	5	5
Gross Punting Avg.	40.6	40.6
Touchbacks	0	0
Inside20	2	2
Punts Blocked	0	0
Net Punting Avg.	39.6	39.6
Punt Returns	0	0
Punt Return Yards	0	0
Punt Return Avg.	0.0	0.0
Fair Catches	3	3
Kickoff Returns	3	3
Kickoff Return Yards	82	82
Kickoff Return Avg.	27.3	27.3
Time of Possession	33:25	33:25

2021 TITANS GAME-BY-GAME STARTERS

Date		Орр	WR/TE	LT	LG	С	RG	RT	TE	TE/WR/FB	QB	WR	RB
Sept 12		Ari	J. Jones	T. Lewan	R. Saffold	B. Jones	N. Davis	D.	G. Swaim	M. Pruitt (TE)	R. Tannehill	A. Brown	D. Henry
	@		(WR) J. Jones					Quessenberry D.		K. Blasingame			•
Sept 19	@	Sea	(WR) J. Jones	T. Sambrailo	R. Saffold	B. Jones	N. Davis	Quessenberry D.	G. Swaim	(FB) N. Westbrook-	R. Tannehill	A. Brown	D. Henry
Sept 26		Ind	(WR) A. Firkser	T. Lewan	R. Saffold	B. Jones	N. Davis	Quessenberry D.	G. Swaim	Ikhine (WR)	R. Tannehill	A. Brown N. Westbrook-	D. Henry
Oct 3	@	NYJ	(TE)	T. Lewan	R. Saffold	B. Jones	N. Davis	Quessenberry	G. Swaim	M. Pruitt (TE)	R. Tannehill	Ikhine	D. Henry
Oct 10	@	Jax	M. Johnson (WR)	T. Lewan	R. Saffold	B. Jones	N. Davis	D. Quessenberry	G. Swaim	K. Blasingame (FB)	R. Tannehill	A. Brown	D. Henry
Oct 18		Buf	J. Jones (WR)	T. Lewan	R. Saffold	B. Jones	N. Davis	D. Quessenberry	G. Swaim	C. Rogers (WR)	R. Tannehill	A. Brown	D. Henry
Oct 24		KC	J. Jones (WR)	K. Lamm	R. Saffold	B. Jones	N. Davis	D. Quessenberry	G. Swaim	K. Blasingame (FB)	R. Tannehill	A. Brown	D. Henry
Oct 31	@	Ind	M. Johnson (WR)	T. Lewan	R. Saffold	B. Jones	N. Davis	D. Quessenberry	G. Swaim	M. Pruitt (TE)	R. Tannehill	A. Brown	D. Henry
Nov 7	@	LAR	J. Jones (WR)	B. Hart	R. Saffold	B. Jones	A. Brewer	D. Quessenberry	G. Swaim	M. Pruitt (TE)	R. Tannehill	A. Brown	A. Peterson
Nov 14		NO	N. Westbrook- Ikhine (WR)	T. Lewan	R. Saffold	B. Jones	N. Davis	D. Quessenberry	G. Swaim	M. Pruitt (TE)	R. Tannehill	A. Brown	D. Foreman
Nov 21		Hou	M. Johnson (WR)	T. Lewan	R. Saffold	B. Jones	A. Brewer	D. Quessenberry	M. Pruitt	T. Carter (FB)	R. Tannehill	A. Brown	A. Peterson
Nov 28	@	NE	N. Westbrook- Ikhine (WR)	T. Lewan	R. Saffold	B. Jones	A. Brewer	D. Quessenberry	G. Swaim	T. Carter (FB)	R. Tannehill	C. Hollister	D. Hilliard
Dec 12		Jax	J. Jones (WR)	T. Lewan	R. Saffold	B. Jones	N. Davis	D. Quessenberry	G. Swaim	D. Foreman (RB)	R. Tannehill	N. Westbrook- Ikhine	D. Hilliard
Dec 19	@	Pit	J. Jones (WR)	T. Lewan	A. Brewer	B. Jones	N. Davis	D. Quessenberry	G. Swaim	M. Pruitt (TE)	R. Tannehill	N. Westbrook- Ikhine	D. Hilliard
Dec 23		SF	J. Jones (WR)	D. Radunz	A. Brewer	B. Jones	N. Davis	D. Quessenberry	G. Swaim	M. Pruitt (TE)	R. Tannehill	A. Brown	D. Hilliard
Jan 2		Mia	N. Westbrook- Ikhine (WR)	T. Lewan	R. Saffold	B. Jones	N. Davis	D. Quessenberry	G. Swaim	M. Pruitt (TE)	R. Tannehill	A. Brown	D. Hilliard
Jan 9	@	Hou	J. Jones (WR)	T. Lewan	R. Saffold	B. Jones	N. Davis	D. Quessenberry	G. Swaim	C. Rogers (WR)	R. Tannehill	A. Brown	D. Foreman
PLAYOFI	FS		(VVIV)					Quesseriberry		(VVIV)			
Jan 22		Cin	J. Jones (WR)	T. Lewan	R. Saffold	B. Jones	N. Davis	D. Quessenberry	G. Swaim	R. Izzo (TE)	R. Tannehill	A. Brown	D. Henry
			(VVIX)					Quessemberry					
_							DEFENSE					_	
Date		Орр	DE/OLB	NT/DE	DT	OLB	DEFENSE ILB	ILB	DE/OLB/DB	СВ	СВ	S	s
Date Sept 12		Opp Ari	L. Murchinson (DE)		DT J. Simmons	OLB H. Landry III			B. Dupree (OLB)	CB K. Fulton	CB J. Jenkins	A. Hooker	S K. Byard
	@		L. Murchinson				ILB	ILB	B. Dupree (OLB) B. Dupree (OLB)			A. Hooker B. McDougald	
Sept 12	@	Ari	L. Murchinson (DE) L. Murchinson	T. Tart (NT) T. Tart (NT)	J. Simmons	H. Landry III	J. Brown	ILB R. Evans	B. Dupree (OLB) B. Dupree (OLB) C. Jackson (DB)	K. Fulton	J. Jenkins	A. Hooker B. McDougald D. Cruikshank	K. Byard
Sept 12 Sept 19	@	Ari Sea	L. Murchinson (DE) L. Murchinson (DE)	T. Tart (NT) T. Tart (NT)	J. Simmons J. Simmons	H. Landry III	J. Brown D. Long Jr.	ILB R. Evans R. Evans	B. Dupree (OLB) B. Dupree (OLB) C. Jackson (DB) A. Bledsoe (DE)	K. Fulton	J. Jenkins J. Jenkins	A. Hooker B. McDougald D. Cruikshank D. Cruikshank	K. Byard
Sept 12 Sept 19 Sept 26		Ari Sea Ind	L. Murchinson (DE) L. Murchinson (DE) D. Autry (DE)	T. Tart (NT) T. Tart (NT) T. Tart (NT) T. Tart (NT)	J. Simmons J. Simmons J. Simmons	H. Landry III H. Landry III H. Landry III	J. Brown D. Long Jr. D. Long Jr.	R. Evans R. Evans R. Evans	B. Dupree (OLB) B. Dupree (OLB) C. Jackson (DB) A. Bledsoe (DE) A. Bledsoe (DE)	K. Fulton K. Fulton K. Fulton	J. Jenkins J. Jenkins J. Jenkins	A. Hooker B. McDougald D. Cruikshank D.	K. Byard K. Byard K. Byard
Sept 12 Sept 19 Sept 26 Oct 3	@	Ari Sea Ind NYJ	L. Murchinson (DE) L. Murchinson (DE) D. Autry (DE)	T. Tart (NT)	J. Simmons J. Simmons J. Simmons J. Simmons J. Simmons	H. Landry III H. Landry III H. Landry III H. Landry III	J. Brown D. Long Jr. D. Long Jr. D. Long Jr.	R. Evans R. Evans R. Evans R. Evans	B. Dupree (OLB) B. Dupree (OLB) C. Jackson (DB) A. Bledsoe (DE) A. Bledsoe (DE) E. Molden (DB)	K. Fulton K. Fulton K. Fulton K. Fulton	J. Jenkins J. Jenkins J. Jenkins J. Jenkins	A. Hooker B. McDougald D. Cruikshank D. Cruikshank D. Cruikshank A. Hooker	K. Byard K. Byard K. Byard K. Byard
Sept 12 Sept 19 Sept 26 Oct 3 Oct 10	@	Ari Sea Ind NYJ Jax	L. Murchinson (DE) L. Murchinson (DE) D. Autry (DE) D. Autry (DE)	T. Tart (NT)	J. Simmons J. Simmons J. Simmons J. Simmons J. Simmons	H. Landry III	J. Brown D. Long Jr. D. Long Jr. D. Long Jr. D. Long Jr.	R. Evans R. Evans R. Evans R. Evans R. Evans	B. Dupree (OLB) B. Dupree (OLB) C. Jackson (DB) A. Bledsoe (DE) A. Bledsoe (DE)	K. Fulton K. Fulton K. Fulton K. Fulton K. Fulton	J. Jenkins J. Jenkins J. Jenkins J. Jenkins J. Jenkins	A. Hooker B. McDougald D. Cruikshank D. Cruikshank D. Cruikshank	K. Byard K. Byard K. Byard K. Byard K. Byard
Sept 12 Sept 19 Sept 26 Oct 3 Oct 10 Oct 18	@	Ari Sea Ind NYJ Jax Buf	L. Murchinson (DE) L. Murchinson (DE) D. Autry (DE) D. Autry (DE) D. Autry (DE) D. Autry (DE)	T. Tart (NT)	J. Simmons J. Simmons J. Simmons J. Simmons J. Simmons J. Simmons	H. Landry III	J. Brown D. Long Jr.	R. Evans	B. Dupree (OLB) B. Dupree (OLB) C. Jackson (DB) A. Bledsoe (DE) A. Bledsoe (DE) E. Molden (DB) E. Molden	K. Fulton K. Fulton K. Fulton K. Fulton K. Fulton C. Farley	J. Jenkins J. Jenkins J. Jenkins J. Jenkins J. Jenkins J. Jenkins	A. Hooker B. McDougald D. Cruikshank D. Cruikshank Cruikshank D. Cruikshank D. Cruikshank	K. Byard
Sept 12 Sept 19 Sept 26 Oct 3 Oct 10 Oct 18 Oct 24	@	Ari Sea Ind NYJ Jax Buf KC	L. Murchinson (DE) L. Murchinson (DE) D. Autry (DE) D. Autry (DE) D. Autry (DE) D. Autry (DE)	T. Tart (NT) E. Ankou	J. Simmons	H. Landry III	J. Brown D. Long Jr.	R. Evans	B. Dupree (OLB) B. Dupree (OLB) C. Jackson (DB) A. Bledsoe (DE) A. Bledsoe (DE) E. Molden (DB) E. Molden (DB) E. Molden	K. Fulton K. Fulton K. Fulton K. Fulton C. Farley G. Mabin	J. Jenkins	A. Hooker B. McDougald D. Cruikshank D. Cruikshank D. Cruikshank D. Cruikshank A. Hooker D. Cruikshank	K. Byard
Sept 12 Sept 19 Sept 26 Oct 3 Oct 10 Oct 18 Oct 24 Oct 31	@ @ @	Ari Sea Ind NYJ Jax Buf KC	L. Murchinson (DE) L. Murchinson (DE) D. Autry (DE)	T. Tart (NT) E. Ankou (NT)	J. Simmons	H. Landry III	J. Brown D. Long Jr.	R. Evans	B. Dupree (OLB) B. Dupree (OLB) C. Jackson (DB) A. Bledsoe (DE) A. Bledsoe (DE) E. Molden (DB) E. Molden (DB) E. Molden (DB) L. Murchison	K. Fulton K. Fulton K. Fulton K. Fulton K. Fulton C. Farley G. Mabin G. Mabin	J. Jenkins	A. Hooker B. McDougald D. Cruikshank D. Cruikshank D. Cruikshank Cruikshank A. Hooker D. Cruikshank	K. Byard
Sept 12 Sept 19 Sept 26 Oct 3 Oct 10 Oct 18 Oct 24 Oct 31 Nov 7	@ @ @	Ari Sea Ind NYJ Jax Buf KC Ind LAR	L. Murchinson (DE) L. Murchinson (DE) D. Autry (DE)	T. Tart (NT) E. Ankou (NT) T. Tart (NT) N. Jones (NT)	J. Simmons	H. Landry III	ILB J. Brown D. Long Jr.	R. Evans M. Evans D. Brown	B. Dupree (OLB) B. Dupree (OLB) C. Jackson (DB) A. Bledsoe (DE) E. Molden (DB) E. Molden (DB) E. Molden (DB) L. Murchison (DE) L. Murchison	K. Fulton K. Fulton K. Fulton K. Fulton K. Fulton C. Farley G. Mabin G. Mabin C. Jackson	J. Jenkins	A. Hooker B. McDougald D. Cruikshank D. Cruikshank D. Cruikshank A. Hooker D. Cruikshank A. Hooker	K. Byard
Sept 12 Sept 19 Sept 26 Oct 3 Oct 10 Oct 18 Oct 24 Oct 31 Nov 7 Nov 14	@ @ @	Ari Sea Ind NYJ Jax Buf KC Ind LAR	L. Murchinson (DE) L. Murchinson (DE) D. Autry (DE)	T. Tart (NT) E. Ankou (NT) T. Tart (NT) N. Jones (NT) T. Tart (NT)	J. Simmons	H. Landry III	ILB J. Brown D. Long Jr. J. Brown	R. Evans M. Rice J. Brown M. Rice	B. Dupree (OLB) B. Dupree (OLB) C. Jackson (DB) A. Bledsoe (DE) A. Bledsoe (DE) E. Molden (DB) E. Molden (DB) E. Molden (DB) L. Murchison (DE) L. Murchison (DE) L. Murchison (DE) E. Molden	K. Fulton K. Fulton K. Fulton K. Fulton K. Fulton C. Farley G. Mabin G. Mabin C. Jackson K. Fulton	J. Jenkins	A. Hooker B. McDougald D. Cruikshank D. Cruikshank Cruikshank A. Hooker D. Cruikshank A. Hooker A. Hooker	K. Byard
Sept 12 Sept 19 Sept 26 Oct 3 Oct 10 Oct 18 Oct 24 Oct 31 Nov 7 Nov 14 Nov 21	0	Ari Sea Ind NYJ Jax Buf KC Ind LAR NO Hou	L. Murchinson (DE) L. Murchinson (DE) D. Autry (DE)	T. Tart (NT) E. Ankou (NT) T. Tart (NT) N. Jones (NT) T. Tart (NT) K. Peko (NT) N. Jones	J. Simmons	H. Landry III	ILB J. Brown D. Long Jr. J. Brown J. Brown	R. Evans M. Rice J. Brown M. Rice M. Rice	B. Dupree (OLB) B. Dupree (OLB) C. Jackson (DB) A. Bledsoe (DE) E. Molden (DB) E. Molden (DB) E. Molden (DB) E. Molden (DB) E. Murchison (DE) L. Murchison (DE) E. Molden (DB) L. Murchison (DE) E. Molden (DB) E. Molden (DB)	K. Fulton K. Fulton K. Fulton K. Fulton K. Fulton C. Farley G. Mabin G. Mabin C. Jackson K. Fulton	J. Jenkins C. Jackson	A. Hooker B. McDougald D. Cruikshank D. Cruikshank D. Cruikshank A. Hooker D. Cruikshank A. Hooker A. Hooker A. Hooker	K. Byard
Sept 12 Sept 19 Sept 26 Oct 3 Oct 10 Oct 18 Oct 24 Oct 31 Nov 7 Nov 14 Nov 21 Nov 28	0	Ari Sea Ind NYJ Jax Buf KC Ind LAR NO Hou NE	L. Murchinson (DE) L. Murchinson (DE) D. Autry (DE)	T. Tart (NT) E. Ankou (NT) T. Tart (NT) N. Jones (NT) T. Tart (NT) N. Jones (NT) N. Jones (NT) N. Jones	J. Simmons	H. Landry III	ILB J. Brown D. Long Jr. J. Brown	R. Evans M. Rice J. Brown M. Rice M. Rice M. Rice	B. Dupree (OLB) B. Dupree (OLB) C. Jackson (DB) A. Bledsoe (DE) A. Bledsoe (DE) E. Molden (DB) D. Murchison (DE) L. Murchison (DE) L. Murchison (DE) D. Molden (DB) E. Molden (DB) B. Dupree	K. Fulton K. Fulton K. Fulton K. Fulton K. Fulton C. Farley G. Mabin G. Mabin C. Jackson K. Fulton K. Fulton	J. Jenkins	A. Hooker B. McDougald D. Cruikshank D. Cruikshank D. Cruikshank A. Hooker A. Hooker A. Hooker A. Hooker A. Hooker	K. Byard
Sept 12 Sept 19 Sept 26 Oct 3 Oct 10 Oct 18 Oct 24 Oct 31 Nov 7 Nov 14 Nov 21 Nov 28 Dec 12		Ari Sea Ind NYJ Jax Buf KC Ind LAR NO Hou NE Jax	L. Murchinson (DE) L. Murchinson (DE) D. Autry (DE)	T. Tart (NT) N. Jones	J. Simmons	H. Landry III	ILB J. Brown D. Long Jr. J. Brown J. Brown J. Brown J. Brown J. Brown Z. Cunningham Z.	R. Evans M. Rice J. Brown M. Rice M. Rice M. Rice R. Evans	B. Dupree (OLB) B. Dupree (OLB) C. Jackson (DB) A. Bledsoe (DE) E. Molden (DB) E. Molden (DB) E. Molden (DB) L. Murchison (DE) L. Murchison (DE) E. Molden (DB) D. Dupree (OLB) B. Dupree	K. Fulton K. Fulton K. Fulton K. Fulton K. Fulton C. Farley G. Mabin G. Mabin C. Jackson K. Fulton K. Fulton K. Fulton K. Fulton K. Fulton	J. Jenkins B. Skrine	A. Hooker B. McDougald D. Cruikshank D. Cruikshank D. Cruikshank A. Hooker	K. Byard
Sept 12 Sept 19 Sept 26 Oct 3 Oct 10 Oct 18 Oct 24 Oct 31 Nov 7 Nov 14 Nov 21 Nov 28 Dec 12 Dec 19		Ari Sea Ind NYJ Jax Buf KC Ind LAR NO Hou NE Jax Pit	L. Murchinson (DE) L. Murchinson (DE) D. Autry (DE) T. Autry (DE) T. Tart (DE) B. Dupree	T. Tart (NT) N. Jones (NT)	J. Simmons	H. Landry III	ILB J. Brown D. Long Jr. J. Brown J. Brown J. Brown J. Brown Z. Cunningham Z. Cunningham Z. Cunningham Z. Cunningham Z.	R. Evans M. Rice J. Brown M. Rice M. Rice M. Rice R. Evans	B. Dupree (OLB) B. Dupree (OLB) C. Jackson (DB) A. Bledsoe (DE) A. Bledsoe (DE) E. Molden (DB) B. Murchison (DE) L. Murchison (DE) L. Murchison (DE) E. Molden (DB) B. Dupree (OLB) B. Dupree (OLB) E. Molden	K. Fulton K. Fulton K. Fulton K. Fulton K. Fulton C. Farley G. Mabin G. Mabin C. Jackson K. Fulton K. Fulton K. Fulton K. Fulton K. Fulton K. Fulton	J. Jenkins B. Skrine B. Skrine	A. Hooker B. McDougald D. Cruikshank D. Cruikshank D. Cruikshank A. Hooker D. Cruikshank A. Hooker	K. Byard
Sept 12 Sept 19 Sept 26 Oct 3 Oct 10 Oct 18 Oct 24 Oct 31 Nov 7 Nov 14 Nov 21 Nov 28 Dec 12 Dec 19 Dec 23		Ari Sea Ind NYJ Jax Buf KC Ind LAR NO Hou NE Jax Pit SF	L. Murchinson (DE) L. Murchinson (DE) D. Autry (DE) T. Autry (DE) T. Tart (DE) B. Dupree (OLB) L. Murchinson	T. Tart (NT) N. Jones (NT)	J. Simmons	H. Landry III	ILB J. Brown D. Long Jr. J. Brown J. Brown J. Brown J. Brown J. Brown J. Brown J. Cunningham Z. Cunningham	R. Evans M. Rice J. Brown M. Rice M. Rice R. Evans R. Evans R. Evans R. Evans	B. Dupree (OLB) B. Dupree (OLB) C. Jackson (DB) A. Bledsoe (DE) E. Molden (DB) E. Molden (DB) E. Molden (DB) E. Murchison (DE) L. Murchison (DE) E. Molden (DB) B. Dupree (OLB) B. Dupree (OLB) B. Dupree (DB) B. Dupree	K. Fulton K. Fulton K. Fulton K. Fulton K. Fulton C. Farley G. Mabin G. Mabin C. Jackson K. Fulton	J. Jenkins B. Skrine B. Skrine	A. Hooker B. McDougald D. Cruikshank D. Cruikshank D. Cruikshank A. Hooker	K. Byard
Sept 12 Sept 19 Sept 26 Oct 3 Oct 10 Oct 18 Oct 24 Oct 31 Nov 7 Nov 14 Nov 21 Nov 28 Dec 12 Dec 19 Dec 23 Jan 2 Jan 9		Ari Sea Ind NYJ Jax Buf KC Ind LAR NO Hou NE Jax Pit SF Mia	L. Murchinson (DE) L. Murchinson (DE) D. Autry (DE) T. Autry (DE) B. Dupree (OLB)	T. Tart (NT) N. Jones (DE)	J. Simmons	H. Landry III	ILB J. Brown D. Long Jr. J. Brown J. Brown J. Brown J. Brown Z. Cunningham Z. Cunningham Z. Cunningham	R. Evans M. Rice J. Brown M. Rice M. Rice R. Evans R. Evans R. Evans	B. Dupree (OLB) B. Dupree (OLB) C. Jackson (DB) A. Bledsoe (DE) E. Molden (DB) B. Murchison (DE) E. Molden (DB) B. Dupree (OLB) B. Dupree (OLB) E. Molden (DB) B. Dupree (OLB) B. Dupree (OLB) E. Molden	K. Fulton K. Fulton K. Fulton K. Fulton K. Fulton C. Farley G. Mabin G. Mabin C. Jackson K. Fulton	J. Jenkins B. Skrine B. Skrine J. Jenkins	A. Hooker B. McDougald D. Cruikshank D. Cruikshank D. Cruikshank A. Hooker D. Cruikshank A. Hooker	K. Byard
Sept 12 Sept 19 Sept 26 Oct 3 Oct 10 Oct 18 Oct 24 Oct 31 Nov 7 Nov 14 Nov 21 Nov 28 Dec 12 Dec 19 Dec 23 Jan 2		Ari Sea Ind NYJ Jax Buf KC Ind LAR NO Hou NE Jax Pit SF Mia	L. Murchinson (DE) L. Murchinson (DE) D. Autry (DE) T. Autry (DE) T. Tart (DE) B. Dupree (OLB) L. Murchinson	T. Tart (NT) N. Jones (NT)	J. Simmons	H. Landry III	ILB J. Brown D. Long Jr. J. Brown J. Brown J. Brown J. Brown Z. Cunningham Z. Cunningham Z. Cunningham	R. Evans M. Rice J. Brown M. Rice M. Rice R. Evans R. Evans R. Evans R. Evans	B. Dupree (OLB) B. Dupree (OLB) C. Jackson (DB) A. Bledsoe (DE) E. Molden (DB) E. Molden (DB) E. Molden (DB) E. Murchison (DE) L. Murchison (DE) E. Molden (DB) B. Dupree (OLB) B. Dupree (OLB) B. Dupree (DB) B. Dupree	K. Fulton K. Fulton K. Fulton K. Fulton K. Fulton C. Farley G. Mabin G. Mabin C. Jackson K. Fulton	J. Jenkins B. Skrine B. Skrine J. Jenkins	A. Hooker B. McDougald D. Cruikshank D. Cruikshank D. Cruikshank A. Hooker D. Cruikshank A. Hooker	K. Byard

Bold denotes rookie

2021 TITANS GAME-BY-GAME INDIVIDUAL LEADERS

						TITANS				
Date		Орр	PASSING YDS.	RUSHING YDS.	RUSHING ATT.	RECEPTIONS	RECEIVING YDS.	TOTAL TACKLES	SACKS	INTERCEPTIONS
Sept 12		Ari	R. Tannehill (212)	D. Henry (58)	D. Henry (17)	A. Brown, C. Rogers (4)	C. Rogers (62)	J. Jenkins (8)	H. Landry, J. Simmons (1)	K. Byard (1)
Sept 19	@	Sea	R. Tannehill (347)	D. Henry (182)	D. Henry (35)	D. Henry, J. Jones (6)	J. Jones (128)	H. Landry III (7)	D. Autry (1.5)	None
Sept 26		Ind	R. Tannehill (197)	D. Henry (113)	D. Henry (28)	N. Westbrook- Ikhine (4)	N. Westbrook- Ikhine (53)	D. Long Jr., R. Evans (8)	O. Adeniyi (1.5)	None
Oct 3	@	NYJ	R. Tannehill (298)	D. Henry (157)	D. Henry (33)	J. McNichols (8)	J. McNichols (74)	H. Landry III (7)	H. Landry III (1)	K. Fulton (1)
Oct 10	@	Jax	R. Tannehill (197)	D. Henry (130)	D. Henry (29)	M. Johnson, A. Brown, A. Firkser (3)	M. Johnson (52)	D. Long Jr. (12)	H. Landry III (2)	K. Byard (1)
Oct 18		Buf	R. Tannehill (216)	D. Henry (143)	D. Henry (20)	A. Brown (7)	A. Brown (91)	D. Long Jr. (14)	H. Landry III (2)	K. Byard (1)
Oct 24		кс	R. Tannehill (270)	D. Henry (86)	D. Henry (29)	A. Brown (8)	A. Brown (133)	D. Cruikshank, D. Long Jr., E. Molden (8)	D. Autry (2)	R. Evans (1)
Oct 31	@	Ind	R. Tannehill (265)	D. Henry (68)	D. Henry (28)	A. Brown (10)	A. Brown (155)	D. Long (9)	H. Landry III (1)	K. Byard, E. Molden (1)
Nov 7	@	LAR	R. Tannehill (143)	D. Foreman (29)	A. Peterson (10)	A. Brown (5)	A. Brown (42)	A. Hooker (12)	J. Simmons (3)	D. Long Jr., K. Byard (1)
Nov 14		NO	R. Tannehill (213)	D. Foreman (30)	D. Foreman (11)	M. Johnson (5)	M. Johnson (100)	J. Brown, M. Rice (10)	J. Simmons (2)	None
Nov 21		Hou	R. Tannehill (323)	A. Peterson (40)	A. Peterson (9)	D. Hilliard (8)	N. Westbrook- Ikhine (107)	J. Brown (14)	None	None
Nov 28	@	NE	R. Tannehill (93)	D. Hilliard (131)	D. Foreman (19)	N. Westbrook-Ikhine, C. Hollister (2)	N. Westbrook- lkhine (25)	K. Byard (12)	K. Byard (1)	None
Dec 12		Jax	R. Tannehill (191)	D. Foreman (47)	D. Foreman (13)	A. Firkser, J. Jones (4)	G. Swaim (45)	R. Evans (6)	D. Roberson, H. Landry, D. Autry (1)	R. Evans, B. Skrine, K. Fulton, J. Brown (1)
Dec 19	@	Pit	R. Tannehill (153)	D. Foreman (108)	D. Foreman (22)	N. Westbrook-Ikhine, C. Rogers, D. Hilliard (4)	N. Westbrook- lkhine (32)	Z. Cunningham (6)	N. Jones, B. Dupree, D. Autry (1)	None
Dec 23		SF	R. Tannehill (209)	J. McNichols (31)	D. Foreman (9)	A. Brown (11)	A. Brown (145)	R. Evans (7), B. Skrine (7)	B. Dupree, D. Autry (1)	A. Hooker, J. Jenkins (1)
Jan 2		Mia	R. Tannehill (120)	D. Foreman (132)	D. Foreman (26)	D. Hilliard, A. Firkser, G. Swaim (3)	A. Brown (41)		D. Autry, H. Landry III, K. Peko (1)	D. Long Jr. (1)
Jan 9	@	Hou	R. Tannehill (287)	D. Foreman (69)	D. Foreman (21)	J. Jones (5)	N. Westrbook- lkhine (78)	Z. Cunningham (9)	K. Peko, J. Simmons (1)	None
PLAYOF	FS						(-)		()	
Jan 22		Cin	R. Tannehill (220)	D. Foreman (66)	D. Henry (20)	J. Jones (6)	A. Brown (142)	Z. Cunningham (10)	J. Simmons (3)	A. Hooker (1)
						OPPONENTS				
Date		Орр	PASSING YDS.	RUSHING YDS.	RUSHING ATT.	OPPONENTS RECEPTIONS	RECEIVING YDS.	TOTAL TACKLES	SACKS	INTERCEPTIONS
Date Sept 12		Opp Ari	PASSING YDS. K. Murray (289)	RUSHING YDS. C. Edmonds (63)	RUSHING ATT. J. Conner (16)				SACKS C. Jones (5)	INTERCEPTIONS I. Simmons (1)
	@					RECEPTIONS	YDS.	TACKLES		I. Simmons (1)
Sept 12	@	Ari	K. Murray (289)	C. Edmonds (63)	J. Conner (16)	D. Hopkins (6)	YDS. D. Hopkins (83)	TACKLES I. Simmons (9)	C. Jones (5) B. Wagner, A. Woods,	I. Simmons (1)
Sept 12 Sept 19	@	Ari Sea	K. Murray (289) R. Wilson (343)	C. Edmonds (63) C. Carson (31)	J. Conner (16) C. Carson (13)	D. Hopkins (6) T. Lockett (8)	D. Hopkins (83) T. Lockett (178)	I. Simmons (9) B. Wagner (20)	C. Jones (5) B. Wagner, A. Woods, A. Robinson (1)	I. Simmons (1) None K. Moore, D.
Sept 12 Sept 19 Sept 26		Ari Sea Ind	K. Murray (289) R. Wilson (343) C. Wentz (194) Z. Wilson (297)	C. Edmonds (63) C. Carson (31) J. Taylor (64)	J. Conner (16) C. Carson (13) J. Taylor (10)	D. Hopkins (6) T. Lockett (8) M. Pittman (6)	YDS. D. Hopkins (83) T. Lockett (178) M. Pittman (68)	TACKLES I. Simmons (9) B. Wagner (20) J. Blackmon (11)	C. Jones (5) B. Wagner, A. Woods, A. Robinson (1) B. Okereke (1)	I. Simmons (1) None K. Moore, D. Leonard (1)
Sept 12 Sept 19 Sept 26 Oct 3	@	Ari Sea Ind NYJ	K. Murray (289) R. Wilson (343) C. Wentz (194) Z. Wilson (297)	C. Edmonds (63) C. Carson (31) J. Taylor (64) Mi. Carter (38)	J. Conner (16) C. Carson (13) J. Taylor (10) Mi. Carter (13)	D. Hopkins (6) T. Lockett (8) M. Pittman (6) J. Crowder (7) D. Arnold, J.	YDS. D. Hopkins (83) T. Lockett (178) M. Pittman (68) C. Davis (111)	I. Simmons (9) B. Wagner (20) J. Blackmon (11) C. Mosley (13) J. Allen, D.	C. Jones (5) B. Wagner, A. Woods, A. Robinson (1) B. Okereke (1) Q. Williams (2)	I. Simmons (1) None K. Moore, D. Leonard (1) None
Sept 12 Sept 19 Sept 26 Oct 3 Oct 10	@	Ari Sea Ind NYJ Jax	K. Murray (289) R. Wilson (343) C. Wentz (194) Z. Wilson (297) T. Lawrence (273)	C. Edmonds (63) C. Carson (31) J. Taylor (64) Mi. Carter (38) J. Robinson (149)	J. Conner (16) C. Carson (13) J. Taylor (10) Mi. Carter (13) J. Robinson (18)	PRECEPTIONS D. Hopkins (6) T. Lockett (8) M. Pittman (6) J. Crowder (7) D. Arnold, J. Agnew (6)	YDS. D. Hopkins (83) T. Lockett (178) M. Pittman (68) C. Davis (111) D. Arnold (64)	I. Simmons (9) B. Wagner (20) J. Blackmon (11) C. Mosley (13) J. Allen, D. Hamilton (7)	C. Jones (5) B. Wagner, A. Woods, A. Robinson (1) B. Okereke (1) Q. Williams (2) D. Smoot (1.5)	I. Simmons (1) None K. Moore, D. Leonard (1) None None
Sept 12 Sept 19 Sept 26 Oct 3 Oct 10 Oct 18	@	Ari Sea Ind NYJ Jax Buf	K. Murray (289) R. Wilson (343) C. Wentz (194) Z. Wilson (297) T. Lawrence (273) J. Allen (353)	C. Edmonds (63) C. Carson (31) J. Taylor (64) Mi. Carter (38) J. Robinson (149) D, Singletary (27)	J. Conner (16) C. Carson (13) J. Taylor (10) Mi. Carter (13) J. Robinson (18) J. Allen (9)	D. Hopkins (6) T. Lockett (8) M. Pittman (6) J. Crowder (7) D. Arnold, J. Agnew (6) S. Diggs (9)	YDS. D. Hopkins (83) T. Lockett (178) M. Pittman (68) C. Davis (111) D. Arnold (64) E. Sanders (91)	TACKLES I. Simmons (9) B. Wagner (20) J. Blackmon (11) C. Mosley (13) J. Allen, D. Hamilton (7) T. Edmunds (10)	C. Jones (5) B. Wagner, A. Woods, A. Robinson (1) B. Okereke (1) Q. Williams (2) D. Smoot (1.5) None	I. Simmons (1) None K. Moore, D. Leonard (1) None None J. Poyer (1)
Sept 12 Sept 19 Sept 26 Oct 3 Oct 10 Oct 18 Oct 24	@	Ari Sea Ind NYJ Jax Buf KC	K. Murray (289) R. Wilson (343) C. Wentz (194) Z. Wilson (297) T. Lawrence (273) J. Allen (353) P. Mahomes (206)	C. Edmonds (63) C. Carson (31) J. Taylor (64) Mi. Carter (38) J. Robinson (149) D, Singletary (27) P. Mahomes (35)	J. Conner (16) C. Carson (13) J. Taylor (10) Mi. Carter (13) J. Robinson (18) J. Allen (9) P. Mahomes (6) J. Taylor (16)	RECEPTIONS D. Hopkins (6) T. Lockett (8) M. Pittman (6) J. Crowder (7) D. Arnold, J. Agnew (6) S. Diggs (9) T. Kelce (7) M. Pittman (10)	YDS. D. Hopkins (83) T. Lockett (178) M. Pittman (68) C. Davis (111) D. Arnold (64) E. Sanders (91) B. Pringle (73)	I. Simmons (9) B. Wagner (20) J. Blackmon (11) C. Mosley (13) J. Allen, D. Hamilton (7) T. Edmunds (10) N. Bolton (15)	C. Jones (5) B. Wagner, A. Woods, A. Robinson (1) B. Okereke (1) Q. Williams (2) D. Smoot (1.5) None B. Niemann (1) D. Buckner, T.	I. Simmons (1) None K. Moore, D. Leonard (1) None None J. Poyer (1) W. Gay (1) K. Moore, T. Lewis
Sept 12 Sept 19 Sept 26 Oct 3 Oct 10 Oct 18 Oct 24 Oct 31	@ @ @	Ari Sea Ind NYJ Jax Buf KC	K. Murray (289) R. Wilson (343) C. Wentz (194) Z. Wilson (297) T. Lawrence (273) J. Allen (353) P. Mahomes (206) C. Wentz (231)	C. Edmonds (63) C. Carson (31) J. Taylor (64) Mi. Carter (38) J. Robinson (149) D, Singletary (27) P. Mahomes (35) J. Taylor (70)	J. Conner (16) C. Carson (13) J. Taylor (10) Mi. Carter (13) J. Robinson (18) J. Allen (9) P. Mahomes (6) J. Taylor (16)	RECEPTIONS D. Hopkins (6) T. Lockett (8) M. Pittman (6) J. Crowder (7) D. Arnold, J. Agnew (6) S. Diggs (9) T. Kelce (7) M. Pittman (10)	YDS. D. Hopkins (83) T. Lockett (178) M. Pittman (68) C. Davis (111) D. Arnold (64) E. Sanders (91) B. Pringle (73) M. Pittman (86)	I. Simmons (9) B. Wagner (20) J. Blackmon (11) C. Mosley (13) J. Allen, D. Hamilton (7) T. Edmunds (10) N. Bolton (15) B. Okereke (12)	C. Jones (5) B. Wagner, A. Woods, A. Robinson (1) B. Okereke (1) Q. Williams (2) D. Smoot (1.5) None B. Niemann (1) D. Buckner, T. Lewis, K. Turay (1) L. Floyd, A. Donald	I. Simmons (1) None K. Moore, D. Leonard (1) None None J. Poyer (1) W. Gay (1) K. Moore, T. Lewis (1)
Sept 12 Sept 19 Sept 26 Oct 3 Oct 10 Oct 18 Oct 24 Oct 31 Nov 7	@ @ @	Ari Sea Ind NYJ Jax Buf KC Ind LAR	K. Murray (289) R. Wilson (343) C. Wentz (194) Z. Wilson (297) T. Lawrence (273) J. Allen (353) P. Mahomes (206) C. Wentz (231) M. Stafford (294)	C. Edmonds (63) C. Carson (31) J. Taylor (64) Mi. Carter (38) J. Robinson (149) D, Singletary (27) P. Mahomes (35) J. Taylor (70) D. Henderson (55)	J. Conner (16) C. Carson (13) J. Taylor (10) Mi. Carter (13) J. Robinson (18) J. Allen (9) P. Mahomes (6) J. Taylor (16) D. Henderson (11)	RECEPTIONS D. Hopkins (6) T. Lockett (8) M. Pittman (6) J. Crowder (7) D. Arnold, J. Agnew (6) S. Diggs (9) T. Kelce (7) M. Pittman (10) C. Kupp (11)	YDS. D. Hopkins (83) T. Lockett (178) M. Pittman (68) C. Davis (111) D. Arnold (64) E. Sanders (91) B. Pringle (73) M. Pittman (86) R. Woods (98)	TACKLES I. Simmons (9) B. Wagner (20) J. Blackmon (11) C. Mosley (13) J. Allen, D. Hamilton (7) T. Edmunds (10) N. Bolton (15) B. Okereke (12) J. Fuller (7) M. Lattimore, D.	C. Jones (5) B. Wagner, A. Woods, A. Robinson (1) B. Okereke (1) Q. Williams (2) D. Smoot (1.5) None B. Niemann (1) D. Buckner, T. Lewis, K. Turay (1) L. Floyd, A. Donald (1)	I. Simmons (1) None K. Moore, D. Leonard (1) None None J. Poyer (1) W. Gay (1) K. Moore, T. Lewis (1) J. Ramsey (1)
Sept 12 Sept 19 Sept 26 Oct 3 Oct 10 Oct 18 Oct 24 Oct 31 Nov 7 Nov 14	@ @ @	Ari Sea Ind NYJ Jax Buf KC Ind LAR NO	K. Murray (289) R. Wilson (343) C. Wentz (194) Z. Wilson (297) T. Lawrence (273) J. Allen (353) P. Mahomes (206) C. Wentz (231) M. Stafford (294) T. Siemian (298)	C. Edmonds (63) C. Carson (31) J. Taylor (64) Mi. Carter (38) J. Robinson (149) D, Singletary (27) P. Mahomes (35) J. Taylor (70) D. Henderson (55) M. Ingram II (47)	J. Conner (16) C. Carson (13) J. Taylor (10) Mi. Carter (13) J. Robinson (18) J. Allen (9) P. Mahomes (6) J. Taylor (16) D. Henderson (11) M. Ingram II (14)	RECEPTIONS D. Hopkins (6) T. Lockett (8) M. Pittman (6) J. Crowder (7) D. Arnold, J. Agnew (6) S. Diggs (9) T. Kelce (7) M. Pittman (10) C. Kupp (11) A. Trautman (5)	YDS. D. Hopkins (83) T. Lockett (178) M. Pittman (68) C. Davis (111) D. Arnold (64) E. Sanders (91) B. Pringle (73) M. Pittman (86) R. Woods (98) D. Harris (84)	I. Simmons (9) B. Wagner (20) J. Blackmon (11) C. Mosley (13) J. Allen, D. Hamilton (7) T. Edmunds (10) N. Bolton (15) B. Okereke (12) J. Fuller (7) M. Lattimore, D. Davis (6)	C. Jones (5) B. Wagner, A. Woods, A. Robinson (1) B. Okereke (1) Q. Williams (2) D. Smoot (1.5) None B. Niemann (1) D. Buckner, T. Lewis, K. Turay (1) L. Floyd, A. Donald (1) M. Davenport (2) R. Blacklock, J.	I. Simmons (1) None K. Moore, D. Leonard (1) None None J. Poyer (1) W. Gay (1) K. Moore, T. Lewis (1) J. Ramsey (1)
Sept 12 Sept 19 Sept 26 Oct 3 Oct 10 Oct 18 Oct 24 Oct 31 Nov 7 Nov 14 Nov 21	@ @ @	Ari Sea Ind NYJ Jax Buf KC Ind LAR NO Hou	K. Murray (289) R. Wilson (343) C. Wentz (194) Z. Wilson (297) T. Lawrence (273) J. Allen (353) P. Mahomes (206) C. Wentz (231) M. Stafford (294) T. Siemian (298) T. Taylor (107)	C. Edmonds (63) C. Carson (31) J. Taylor (64) Mi. Carter (38) J. Robinson (149) D, Singletary (27) P. Mahomes (35) J. Taylor (70) D. Henderson (55) M. Ingram II (47) R. Burkhead (40)	J. Conner (16) C. Carson (13) J. Taylor (10) Mi. Carter (13) J. Robinson (18) J. Allen (9) P. Mahomes (6) J. Taylor (16) D. Henderson (11) M. Ingram II (14) R. Burkhead (18)	RECEPTIONS D. Hopkins (6) T. Lockett (8) M. Pittman (6) J. Crowder (7) D. Arnold, J. Agnew (6) S. Diggs (9) T. Kelce (7) M. Pittman (10) C. Kupp (11) A. Trautman (5) C. Conley (4) J. Meyers, K.	YDS. D. Hopkins (83) T. Lockett (178) M. Pittman (68) C. Davis (111) D. Arnold (64) E. Sanders (91) B. Pringle (73) M. Pittman (86) R. Woods (98) D. Harris (84) C. Conley (37)	I. Simmons (9) B. Wagner (20) J. Blackmon (11) C. Mosley (13) J. Allen, D. Hamilton (7) T. Edmunds (10) N. Bolton (15) B. Okereke (12) J. Fuller (7) M. Lattimore, D. Davis (6) K. Grugier-Hill (12)	C. Jones (5) B. Wagner, A. Woods, A. Robinson (1) B. Okereke (1) Q. Williams (2) D. Smoot (1.5) None B. Niemann (1) D. Buckner, T. Lewis, K. Turay (1) L. Floyd, A. Donald (1) M. Davenport (2) R. Blacklock, J. Martin (1) J. Bentley, M. Judon (1)	I. Simmons (1) None K. Moore, D. Leonard (1) None None J. Poyer (1) W. Gay (1) K. Moore, T. Lewis (1) J. Ramsey (1) None D. King (2) J. Jackson (1)
Sept 12 Sept 19 Sept 26 Oct 3 Oct 10 Oct 18 Oct 24 Oct 31 Nov 7 Nov 14 Nov 21 Nov 28	@ @ @	Ari Sea Ind NYJ Jax Buf KC Ind LAR NO Hou NE	K. Murray (289) R. Wilson (343) C. Wentz (194) Z. Wilson (297) T. Lawrence (273) J. Allen (353) P. Mahomes (206) C. Wentz (231) M. Stafford (294) T. Siemian (298) T. Taylor (107) M. Jones (310)	C. Edmonds (63) C. Carson (31) J. Taylor (64) Mi. Carter (38) J. Robinson (149) D, Singletary (27) P. Mahomes (35) J. Taylor (70) D. Henderson (55) M. Ingram II (47) R. Burkhead (40) R. Stevenson (46)	J. Conner (16) C. Carson (13) J. Taylor (10) Mi. Carter (13) J. Robinson (18) J. Allen (9) P. Mahomes (6) J. Taylor (16) D. Henderson (11) M. Ingram II (14) R. Burkhead (18) D. Harris (11)	RECEPTIONS D. Hopkins (6) T. Lockett (8) M. Pittman (6) J. Crowder (7) D. Arnold, J. Agnew (6) S. Diggs (9) T. Kelce (7) M. Pittman (10) C. Kupp (11) A. Trautman (5) C. Conley (4) J. Meyers, K. Bourne (5)	YDS. D. Hopkins (83) T. Lockett (178) M. Pittman (68) C. Davis (111) D. Arnold (64) E. Sanders (91) B. Pringle (73) M. Pittman (86) R. Woods (98) D. Harris (84) C. Conley (37) J. Meyers (98)	I. Simmons (9) B. Wagner (20) J. Blackmon (11) C. Mosley (13) J. Allen, D. Hamilton (7) T. Edmunds (10) N. Bolton (15) B. Okereke (12) J. Fuller (7) M. Lattimore, D. Davis (6) K. Grugier-Hill (12) J. Bentley (10) D. Wilson, M. Jack	C. Jones (5) B. Wagner, A. Woods, A. Robinson (1) B. Okereke (1) Q. Williams (2) D. Smoot (1.5) None B. Niemann (1) D. Buckner, T. Lewis, K. Turay (1) L. Floyd, A. Donald (1) M. Davenport (2) R. Blacklock, J. Martin (1) J. Bentley, M. Judon (1) D. Wilson, R. Robertson-	I. Simmons (1) None K. Moore, D. Leonard (1) None None J. Poyer (1) W. Gay (1) K. Moore, T. Lewis (1) J. Ramsey (1) None D. King (2) J. Jackson (1)
Sept 12 Sept 19 Sept 26 Oct 3 Oct 10 Oct 18 Oct 24 Oct 31 Nov 7 Nov 14 Nov 21 Nov 28 Dec 12	@ @ @ @	Ari Sea Ind NYJ Jax Buf KC Ind LAR NO Hou NE Jax	K. Murray (289) R. Wilson (343) C. Wentz (194) Z. Wilson (297) T. Lawrence (273) J. Allen (353) P. Mahomes (206) C. Wentz (231) M. Stafford (294) T. Siemian (298) T. Taylor (107) M. Jones (310) T. Lawrence (221) B. Roethlisberger	C. Edmonds (63) C. Carson (31) J. Taylor (64) Mi. Carter (38) J. Robinson (149) D, Singletary (27) P. Mahomes (35) J. Taylor (70) D. Henderson (55) M. Ingram II (47) R. Burkhead (40) R. Stevenson (46) J. Robinson (4)	J. Conner (16) C. Carson (13) J. Taylor (10) Mi. Carter (13) J. Robinson (18) J. Allen (9) P. Mahomes (6) J. Taylor (16) D. Henderson (11) M. Ingram II (14) R. Burkhead (18) D. Harris (11) J. Robinson (6)	RECEPTIONS D. Hopkins (6) T. Lockett (8) M. Pittman (6) J. Crowder (7) D. Arnold, J. Agnew (6) S. Diggs (9) T. Kelce (7) M. Pittman (10) C. Kupp (11) A. Trautman (5) C. Conley (4) J. Meyers, K. Bourne (5) M. Jones (6)	YDS. D. Hopkins (83) T. Lockett (178) M. Pittman (68) C. Davis (111) D. Arnold (64) E. Sanders (91) B. Pringle (73) M. Pittman (86) R. Woods (98) D. Harris (84) C. Conley (37) J. Meyers (98) M. Jones (70)	TACKLES I. Simmons (9) B. Wagner (20) J. Blackmon (11) C. Mosley (13) J. Allen, D. Hamilton (7) T. Edmunds (10) N. Bolton (15) B. Okereke (12) J. Fuller (7) M. Lattimore, D. Davis (6) K. Grugier-Hill (12) J. Bentley (10) D. Wilson, M. Jack (10)	C. Jones (5) B. Wagner, A. Woods, A. Robinson (1) B. Okereke (1) Q. Williams (2) D. Smoot (1.5) None B. Niemann (1) D. Buckner, T. Lewis, K. Turay (1) L. Floyd, A. Donald (1) M. Davenport (2) R. Blacklock, J. Martin (1) J. Bentley, M. Judon (1) D. Wilson, R. Robertson-Harris, D. Smoot, J. Ward (1)	I. Simmons (1) None K. Moore, D. Leonard (1) None None J. Poyer (1) W. Gay (1) K. Moore, T. Lewis (1) J. Ramsey (1) None D. King (2) J. Jackson (1) None
Sept 12 Sept 19 Sept 26 Oct 3 Oct 10 Oct 18 Oct 24 Oct 31 Nov 7 Nov 14 Nov 21 Nov 28 Dec 12 Dec 19	@ @ @ @	Ari Sea Ind NYJ Jax Buf KC Ind LAR NO Hou NE Jax Pit	K. Murray (289) R. Wilson (343) C. Wentz (194) Z. Wilson (297) T. Lawrence (273) J. Allen (353) P. Mahomes (206) C. Wentz (231) M. Stafford (294) T. Siemian (298) T. Taylor (107) M. Jones (310) T. Lawrence (221) B. Roethlisberger (148)	C. Edmonds (63) C. Carson (31) J. Taylor (64) Mi. Carter (38) J. Robinson (149) D, Singletary (27) P. Mahomes (35) J. Taylor (70) D. Henderson (55) M. Ingram II (47) R. Burkhead (40) R. Stevenson (46) J. Robinson (4) N. Harris (18)	J. Conner (16) C. Carson (13) J. Taylor (10) Mi. Carter (13) J. Robinson (18) J. Allen (9) P. Mahomes (6) J. Taylor (16) D. Henderson (11) M. Ingram II (14) R. Burkhead (18) D. Harris (11) J. Robinson (6) N. Harris (12)	RECEPTIONS D. Hopkins (6) T. Lockett (8) M. Pittman (6) J. Crowder (7) D. Arnold, J. Agnew (6) S. Diggs (9) T. Kelce (7) M. Pittman (10) C. Kupp (11) A. Trautman (5) C. Conley (4) J. Meyers, K. Bourne (5) M. Jones (6) D. Johnson (5)	YDS. D. Hopkins (83) T. Lockett (178) M. Pittman (68) C. Davis (111) D. Arnold (64) E. Sanders (91) B. Pringle (73) M. Pittman (86) R. Woods (98) D. Harris (84) C. Conley (37) J. Meyers (98) M. Jones (70) D. Johnson (38)	I. Simmons (9) B. Wagner (20) J. Blackmon (11) C. Mosley (13) J. Allen, D. Hamilton (7) T. Edmunds (10) N. Bolton (15) B. Okereke (12) J. Fuller (7) M. Lattimore, D. Davis (6) K. Grugier-Hill (12) J. Bentley (10) D. Wilson, M. Jack (10) M. Fitzpatrick (14) F. Warner, J. Tartt,	C. Jones (5) B. Wagner, A. Woods, A. Robinson (1) B. Okereke (1) Q. Williams (2) D. Smoot (1.5) None B. Niemann (1) D. Buckner, T. Lewis, K. Turay (1) L. Floyd, A. Donald (1) M. Davenport (2) R. Blacklock, J. Martin (1) J. Bentley, M. Judon (1) D. Wilson, R. Robertson-Harris, D. Smoot, J. Ward (1) T. Watt (1.5)	I. Simmons (1) None K. Moore, D. Leonard (1) None None J. Poyer (1) W. Gay (1) K. Moore, T. Lewis (1) J. Ramsey (1) None D. King (2) J. Jackson (1) None J. Schobert (1)
Sept 12 Sept 19 Sept 26 Oct 3 Oct 10 Oct 18 Oct 24 Oct 31 Nov 7 Nov 14 Nov 21 Nov 28 Dec 12 Dec 19 Dec 23	@ @ @ @	Ari Sea Ind NYJ Jax Buf KC Ind LAR NO Hou NE Jax Pit SF	K. Murray (289) R. Wilson (343) C. Wentz (194) Z. Wilson (297) T. Lawrence (273) J. Allen (353) P. Mahomes (206) C. Wentz (231) M. Stafford (294) T. Siemian (298) T. Taylor (107) M. Jones (310) T. Lawrence (221) B. Roethlisberger (148) J. Garoppolo (322)	C. Edmonds (63) C. Carson (31) J. Taylor (64) Mi. Carter (38) J. Robinson (149) D, Singletary (27) P. Mahomes (35) J. Taylor (70) D. Henderson (55) M. Ingram II (47) R. Burkhead (40) R. Stevenson (46) J. Robinson (4) N. Harris (18) J. Wilson (45)	J. Conner (16) C. Carson (13) J. Taylor (10) Mi. Carter (13) J. Robinson (18) J. Allen (9) P. Mahomes (6) J. Taylor (16) D. Henderson (11) M. Ingram II (14) R. Burkhead (18) D. Harris (11) J. Robinson (6) N. Harris (12) J. Wilson (14)	RECEPTIONS D. Hopkins (6) T. Lockett (8) M. Pittman (6) J. Crowder (7) D. Arnold, J. Agnew (6) S. Diggs (9) T. Kelce (7) M. Pittman (10) C. Kupp (11) A. Trautman (5) C. Conley (4) J. Meyers, K. Bourne (5) M. Jones (6) D. Johnson (5) D. Samuel (9) M. Gesicki, D.	YDS. D. Hopkins (83) T. Lockett (178) M. Pittman (68) C. Davis (111) D. Arnold (64) E. Sanders (91) B. Pringle (73) M. Pittman (86) R. Woods (98) D. Harris (84) C. Conley (37) J. Meyers (98) M. Jones (70) D. Johnson (38) D. Samuel (159)	I. Simmons (9) B. Wagner (20) J. Blackmon (11) C. Mosley (13) J. Allen, D. Hamilton (7) T. Edmunds (10) N. Bolton (15) B. Okereke (12) J. Fuller (7) M. Lattimore, D. Davis (6) K. Grugier-Hill (12) J. Bentley (10) D. Wilson, M. Jack (10) M. Fitzpatrick (14) F. Warner, J. Tartt, A. Al-Shaair (6)	C. Jones (5) B. Wagner, A. Woods, A. Robinson (1) B. Okereke (1) Q. Williams (2) D. Smoot (1.5) None B. Niemann (1) D. Buckner, T. Lewis, K. Turay (1) L. Floyd, A. Donald (1) M. Davenport (2) R. Blacklock, J. Martin (1) J. Bentley, M. Judon (1) D. Wilson, R. Robertson-Harris, D. Smoot, J. Ward (1) T. Watt (1.5) S. Ebukam (1.5)	I. Simmons (1) None K. Moore, D. Leonard (1) None J. Poyer (1) W. Gay (1) K. Moore, T. Lewis (1) J. Ramsey (1) None D. King (2) J. Jackson (1) None J. Schobert (1)
Sept 12 Sept 19 Sept 26 Oct 3 Oct 10 Oct 18 Oct 24 Oct 31 Nov 7 Nov 14 Nov 21 Nov 28 Dec 12 Dec 19 Dec 23 Jan 2	@ @ @ @ @ @ @ @ @ @ @ @ @ @ @ @ @ @ @	Ari Sea Ind NYJ Jax Buf KC Ind LAR NO Hou NE Jax Pit SF Mia	K. Murray (289) R. Wilson (343) C. Wentz (194) Z. Wilson (297) T. Lawrence (273) J. Allen (353) P. Mahomes (206) C. Wentz (231) M. Stafford (294) T. Siemian (298) T. Taylor (107) M. Jones (310) T. Lawrence (221) B. Roethlisberger (148) J. Garoppolo (322) T. Tagovailoa (205)	C. Edmonds (63) C. Carson (31) J. Taylor (64) Mi. Carter (38) J. Robinson (149) D, Singletary (27) P. Mahomes (35) J. Taylor (70) D. Henderson (55) M. Ingram II (47) R. Burkhead (40) R. Stevenson (46) J. Robinson (4) N. Harris (18) J. Wilson (45) D. Johnson (49)	J. Conner (16) C. Carson (13) J. Taylor (10) Mi. Carter (13) J. Robinson (18) J. Allen (9) P. Mahomes (6) J. Taylor (16) D. Henderson (11) M. Ingram II (14) R. Burkhead (18) D. Harris (11) J. Robinson (6) N. Harris (12) J. Wilson (14) D. Johnson (7)	RECEPTIONS D. Hopkins (6) T. Lockett (8) M. Pittman (6) J. Crowder (7) D. Arnold, J. Agnew (6) S. Diggs (9) T. Kelce (7) M. Pittman (10) C. Kupp (11) A. Trautman (5) C. Conley (4) J. Meyers, K. Bourne (5) M. Jones (6) D. Johnson (5) D. Samuel (9) M. Gesicki, D. Parker (4)	YDS. D. Hopkins (83) T. Lockett (178) M. Pittman (68) C. Davis (111) D. Arnold (64) E. Sanders (91) B. Pringle (73) M. Pittman (86) R. Woods (98) D. Harris (84) C. Conley (37) J. Meyers (98) M. Jones (70) D. Johnson (38) D. Samuel (159) M. Gesicki (51)	I. Simmons (9) B. Wagner (20) J. Blackmon (11) C. Mosley (13) J. Allen, D. Hamilton (7) T. Edmunds (10) N. Bolton (15) B. Okereke (12) J. Fuller (7) M. Lattimore, D. Davis (6) K. Grugier-Hill (12) J. Bentley (10) D. Wilson, M. Jack (10) M. Fitzpatrick (14) F. Warner, J. Tartt, A. Al-Shaair (6) C. Wilkins (11) T. Brooks, C.	C. Jones (5) B. Wagner, A. Woods, A. Robinson (1) B. Okereke (1) Q. Williams (2) D. Smoot (1.5) None B. Niemann (1) D. Buckner, T. Lewis, K. Turay (1) L. Floyd, A. Donald (1) M. Davenport (2) R. Blacklock, J. Martin (1) J. Bentley, M. Judon (1) D. Wilson, R. Robertson-Harris, D. Smoot, J. Ward (1) T. Watt (1.5) S. Ebukam (1.5)	I. Simmons (1) None K. Moore, D. Leonard (1) None None J. Poyer (1) W. Gay (1) K. Moore, T. Lewis (1) J. Ramsey (1) None D. King (2) J. Jackson (1) None J. Schobert (1) None None

Tennessee Titans 2022 Media Guide

2021 Review

		20	IZI TITA	INS C	SAME-	BY-G	AME	NDIVI	DUA	L PAS	SING	STAT	ISTIC	S		
RYAN TANNEH	IILL															
Date	Орр	W-L	GP / GS	Att	Cmp	Pct	Yds	Yd/Att	TD	TD%	Int	Int%	Lg	Sk	Yds	Rat
Sept 12	Ari	L	S	35	21	60.0	212	6.1	1	2.9	1	2.9	39	6	56	74.9
Sept 19	@ Sea	W	S	40	27	67.5	347	8.7	0	0.0	0	0.0	51	3	27	94.5
Sept 26	Ind	W	S	27	18	66.7	197	7.3	3	11.1	2	7.4	26	1	9	94.2
Oct 3	@ NYJ	L	S	49	30	61.2	298	6.1	1	2.0	0	0.0	27	7	45	85.2
Oct 10	@ Jax	W	S	22	14	63.6	197	9.0	1	4.5	0	0.0	26	3	13	107.6
Oct 18	Buf	W	S	29	18	62.1	216	7.4	0	0.0	1	3.4	48	0	0	70.5
Oct 24	KC	W	S	27	21	77.8	270	10.0	1	3.7	1	3.7	46	1	9	105.2
Oct 31	@ Ind	W	S	33	23	69.7	265	8.0	3	9.1	2	6.1	57t	3	18	98.7
Nov 7	@ LAR	W	S	27	19	70.4	143	5.3	1	3.7	1	3.7	16	3	18	79.7
Nov 14	NO	W	S	27	19	70.4	213	7.9	1	3.7	0	0.0	50	2	15	105.9
Nov 21	Hou	L	S	52	35	67.3	323	6.2	1	1.9	4	7.7	46	2	6	58.4
Nov 28	@ NE	L	S	21	11	52.4	93	4.4	1	4.8	1	4.8	24	2	8	60.2
Dec 12	Jax	W	S	31	20	64.5	191	6.2	0	0.0	0	0.0	24	4	30	81.5
Dec 12	@ Pit	L	S	32	23	71.9	153	4.8	0	0.0	1	3.1	18	4	36	68.9
Dec 13	SF	W	S	29	22	75.9	209	7.2	1	3.4	0	0.0	42	4	21	106.8
Jan 2	Mia	W	S	18	13	73.9	120	6.7	2	11.1	0	0.0	28	1	10	127.1
Jan 9	@ Hou	W	S	32	23	71.9	287	9.0	4	12.5	0	0.0	36	1	6	138.9
2021 Totals	₩ nou	12-5	17 / 17	531	357	67.2	3,734	7.0	21	4.0	14	2.6	57t	47	327	89.6
	01.															
Jan 22	Cin	L	S	24	15	62.5	220	9.2	1	4.2	3	12.5	41	1	7	66.7
Playoff Totals:		0-1	1 / 1	24	15	62.5	220	9.2	1	4.2	3	12.5	41	1	7	66.7
LOGAN WOOL	SIDE						220 Yds	9.2 Yd/Att	1 TD	4.2 TD%						
LOGAN WOOD		0-1 W-L	1 / 1 GP / GS DNP	24 Att 0	Cmp	62.5 Pct					3 Int 0	12.5 Int%	41 Lg	1 Sk	7 Yds 0	66.7 Rat
LOGAN WOOD Date Sept 12	OSIDE Opp Ari	W-L	GP / GS	Att 0	Cmp	Pct	Yds 0	Yd/Att	TD	TD%	Int	Int%	Lg	Sk	Yds 0	Rat
Playoff Totals: LOGAN WOOD Date Sept 12 Sept 19 Sept 26	OSIDE Opp	W-L	GP / GS	Att	Cmp 0 0	Pct -	Yds	Yd/Att	TD 0	TD%	Int 0	Int%	Lg	Sk	Yds 0 0	Rat -
LOGAN WOOD Date Sept 12 Sept 19 Sept 26	OSIDE Opp Ari @ Sea Ind	W-L L W	GP / GS DNP DNP DNP	Att 0 0 0 0	Cmp 0 0 0	Pct -	Yds 0 0 0	Yd/Att - -	TD 0 0 0	TD% - -	Int 0 0	Int% - -	Lg - -	Sk 0 0 0	Yds 0 0 0	Rat - -
LOGAN WOOD Date Sept 12 Sept 19 Sept 26 Oct 3	OSIDE Opp Ari @ Sea Ind @ NYJ	W-L L W	GP / GS DNP DNP DNP DNP	Att 0 0 0 0 0 0	Cmp 0 0 0	Pct - -	Yds 0 0 0 0	Yd/Att - - -	TD 0 0 0 0 0	TD% - -	Int 0 0 0 0 0 0	Int% - -	Lg - -	Sk 0 0 0 0 0 0	Yds 0 0 0 0	Rat - -
LOGAN WOOD Date Sept 12 Sept 19 Sept 26 Oct 3 Oct 10	OSIDE Opp Ari @ Sea Ind @ NYJ @ Jax	W-L W W L	GP / GS DNP DNP DNP DNP DNP	Att 0 0 0 0 0 0 0	Cmp 0 0 0 0	Pct	Yds 0 0 0 0 0 0	Yd/Att	TD 0 0 0	TD%	Int 0 0	Int% - - -	Lg - - -	Sk 0 0 0	Yds 0 0 0 0 0 0	Rat - - -
LOGAN WOOD Date Sept 12 Sept 19 Sept 26 Oct 3 Oct 10 Oct 18	OSIDE Opp Ari @ Sea Ind @ NYJ @ Jax Buf	W-L W W W L W	GP / GS DNP DNP DNP DNP DNP DNP	Att 0 0 0 0 0 0 0 0 0 0 0 0 0 0 0 0 0 0	Cmp 0 0 0 0 0 0 0	Pct	Yds 0 0 0 0 0 0 0	Yd/Att	TD 0 0 0 0 0 0 0	TD%	Int 0 0 0 0 0 0 0 0 0 0 0 0 0 0 0 0 0 0 0	Int% - - - -	Lg - - -	Sk 0 0 0 0 0 0 0 0 0 0 0 0 0 0 0 0 0 0 0	Yds 0 0 0 0 0 0 0 0	Rat - - -
LOGAN WOOD Date Sept 12 Sept 19 Sept 26 Oct 3 Oct 10 Oct 18 Oct 24	OSIDE Opp Ari @ Sea Ind @ NYJ @ Jax Buf KC	W-L W W L W W	GP / GS DNP DNP DNP DNP DNP DNP DNP DN	Att 0 0 0 0 0 0 0 0	Cmp 0 0 0 0 0 0 0 0 0	Pct	Yds 0 0 0 0 0 0 0 0 0	Yd/Att	TD 0 0 0 0 0 0 0 0 0	TD%	Int 0 0 0 0 0 0 0 0 0 0 0 0 0 0 0 0 0 0 0	Int%	Lg - - - - -	Sk 0 0 0 0 0 0 0 0 0 0 0 0 0 0 0 0 0 0 0	Yds 0 0 0 0 0 0 0 0 0 0	Rat - - - - -
LOGAN WOOD Date Sept 12 Sept 19 Sept 26 Oct 3 Oct 10 Oct 18 Oct 24 Oct 31	OSIDE Opp Ari @ Sea Ind @ NYJ @ Jax Buf KC @ Ind	W-L W W L W W W W	GP / GS DNP DNP DNP DNP DNP DNP DNP DN	Att 0 0 0 0 0 0 0 0 0 0	Cmp 0 0 0 0 0 0 0 0 0 0 0	Pct	Yds 0 0 0 0 0 0 0 0 0 0 0	Yd/Att	TD 0 0 0 0 0 0 0 0 0 0 0	TD%	Int 0 0 0 0 0 0 0 0 0 0 0 0 0 0 0 0 0 0 0	Int%	Lg - - - - -	Sk 0 0 0 0 0 0 0 0 0 0 0 0 0 0 0 0 0 0 0	Yds 0 0 0 0 0 0 0 0 0 0 0 0	Rat
LOGAN WOOD Date Sept 12 Sept 19 Sept 26 Oct 3 Oct 10 Oct 18 Oct 24 Oct 31 Nov 7	OSIDE Opp Ari @ Sea Ind @ NYJ @ Jax Buf KC @ Ind @ LAR	W-L W W L W W W W W	GP / GS DNP DNP DNP DNP DNP DNP DNP P P	Att 0 0 0 0 0 0 0 0 0 0 0	Cmp 0 0 0 0 0 0 0 0 0 0 0 0 0	Pct	Yds 0 0 0 0 0 0 0 0 0 0 0 0 0 0	Yd/Att	TD 0 0 0 0 0 0 0 0 0 0 0 0 0 0 0 0 0 0 0	TD%	Int 0 0 0 0 0 0 0 0 0 0 0 0 0 0 0 0 0 0 0	Int%	Lg	Sk 0 0 0 0 0 0 0 0 0 0 0 0 0 0 0 0 0 0 0	Yds 0 0 0 0 0 0 0 0 0 0 0 0 0	Rat
LOGAN WOOD Date Sept 12 Sept 19 Sept 26 Oct 3 Oct 10 Oct 18 Oct 24 Oct 31 Nov 7 Nov 14	OSIDE Opp Ari @ Sea Ind @ NYJ @ Jax Buf KC @ Ind @ LAR NO	W-L W W L W W W W W W	GP / GS DNP DNP DNP DNP DNP DNP DNP DN	Att 0 0 0 0 0 0 0 0 0 0 0 0 0 0	Cmp 0 0 0 0 0 0 0 0 0 0 0 0 0 0 0 0 0	Pct	Yds 0 0 0 0 0 0 0 0 0 0 0 0 0 0 0 0 0 0 0	Yd/Att	TD 0 0 0 0 0 0 0 0 0 0 0 0 0 0 0 0 0 0 0	TD%	Int 0 0 0 0 0 0 0 0 0 0 0 0 0 0 0 0 0 0 0	Int%	Lg	Sk 0 0 0 0 0 0 0 0 0 0 0 0 0 0 0 0 0 0 0	Yds 0 0 0 0 0 0 0 0 0 0 0 0 0 0 0 0 0 0	Rat
LOGAN WOOD Date Sept 12 Sept 19 Sept 26 Oct 3 Oct 10 Oct 18 Oct 24 Oct 31 Nov 7 Nov 14 Nov 21	OSIDE Opp Ari @ Sea Ind @ NYJ @ Jax Buf KC @ Ind @ LAR NO Hou	W-L W W L W W W W W L	GP / GS DNP DNP DNP DNP DNP DNP DNP DN	Att 0 0 0 0 0 0 0 0 0 0 0 0 0 0 0 0	Cmp 0 0 0 0 0 0 0 0 0 0 0 0 0 0 0 0 0 0	Pct	Yds 0 0 0 0 0 0 0 0 0 0 0 0 0 0 0 0 0 0 0	Yd/Att	TD 0 0 0 0 0 0 0 0 0 0 0 0 0 0 0 0 0 0 0	TD%	Int 0 0 0 0 0 0 0 0 0 0 0 0 0 0 0 0 0 0 0	Int%	Lg	Sk 0 0 0 0 0 0 0 0 0 0 0 0 0 0 0 0 0 0 0	Yds 0 0 0 0 0 0 0 0 0 0 0 0 0 0 0 0 0 0 0	Rat
LOGAN WOOD Date Sept 12 Sept 19 Sept 26 Oct 3 Oct 10 Oct 18 Oct 24 Oct 31 Nov 7 Nov 14 Nov 21 Nov 28	OSIDE Opp Ari @ Sea Ind @ NYJ @ Jax Buf KC @ Ind @ LAR NO Hou @ NE	W-L W W L W W W W L L L	GP / GS DNP DNP DNP DNP DNP DNP DNP DN	Att 0 0 0 0 0 0 0 0 0 0 0 0 0 0 0 0 0 0	Cmp 0 0 0 0 0 0 0 0 0 0 0 0 0 0 0 0 0 0 0	Pct	Yds 0 0 0 0 0 0 0 0 0 0 0 0 0 0 0 0 0 0 0	Yd/Att	TD 0 0 0 0 0 0 0 0 0 0 0 0 0 0 0 0 0 0 0	TD%	Int 0 0 0 0 0 0 0 0 0 0 0 0 0 0 0 0 0 0 0	Int%	Lg	Sk 0 0 0 0 0 0 0 0 0 0 0 0 0 0 0 0 0 0 0	Yds 0 0 0 0 0 0 0 0 0 0 0 0 0 0 0 0 0 0 0	Rat
Date Sept 12 Sept 19 Sept 26 Oct 3 Oct 10 Oct 18 Oct 24 Oct 31 Nov 7 Nov 14 Nov 21 Nov 28 Dec 12	OSIDE Opp Ari @ Sea Ind @ NYJ @ Jax Buf KC @ Ind @ LAR NO Hou @ NE Jax	W-L W W W W W W W W W W W W	GP / GS DNP DNP DNP DNP DNP DNP DNP DN	Att 0 0 0 0 0 0 0 0 0 0 0 0 0 0 0 0 0 0	Cmp 0 0 0 0 0 0 0 0 0 0 0 0 0 0 0 0 0 0 0	Pct	Yds 0 0 0 0 0 0 0 0 0 0 0 0 0 0 0 0 0 0 0	Yd/Att	TD 0 0 0 0 0 0 0 0 0 0 0 0 0 0 0 0 0 0 0	TD%	Int 0 0 0 0 0 0 0 0 0 0 0 0 0 0 0 0 0 0 0	Int%	Lg	Sk 0 0 0 0 0 0 0 0 0 0 0 0 0 0 0 0 0 0 0	Yds 0 0 0 0 0 0 0 0 0 0 0 0 0 0 0 0 0 0 0	Rat
LOGAN WOOD Date Sept 12 Sept 19 Sept 26 Oct 3 Oct 10 Oct 18 Oct 24 Oct 31 Nov 7 Nov 14 Nov 21 Nov 21 Nov 28 Dec 12 Dec 19	OSIDE Opp Ari @ Sea Ind @ NYJ @ Jax Buf KC @ Ind @ LAR NO Hou @ NE Jax @ Pit	W-L W W W W W W L L W W L L	GP / GS DNP DNP DNP DNP DNP DNP DNP P P DNP DNP P R/C P DNP	Att 0 0 0 0 0 0 0 0 0 0 0 0 0 0 0 0 0 0	Cmp 0 0 0 0 0 0 0 0 0 0 0 0 0 0 0 0 0 0 0	Pct	Yds 0 0 0 0 0 0 0 0 0 0 0 0 0 0 0 0 0 0 0	Yd/Att	TD 0 0 0 0 0 0 0 0 0 0 0 0 0 0 0 0 0 0 0	TD%	Int 0 0 0 0 0 0 0 0 0 0 0 0 0 0 0 0 0 0 0	Int%	Lg	Sk 0 0 0 0 0 0 0 0 0 0 0 0 0 0 0 0 0 0 0	Yds 0 0 0 0 0 0 0 0 0 0 0 0 0 0 0 0 0 0 0	Rat
LOGAN WOOD Date Sept 12 Sept 19 Sept 26 Oct 3 Oct 10 Oct 18 Oct 24 Oct 31 Nov 7 Nov 14 Nov 21 Nov 21 Nov 28 Dec 12 Dec 19 Dec 23	OSIDE Opp Ari @ Sea Ind @ NYJ @ Jax Buf KC @ Ind @ LAR NO Hou @ NE Jax @ Pit SF	W-L W W W W W W W W W W W	GP / GS DNP DNP DNP DNP DNP DNP P P DNP DNP P DNP DNP DNP DNP DNP DNP DNP DNP	Att 0 0 0 0 0 0 0 0 0 0 0 0 0 0 0 0 0 0	Cmp 0 0 0 0 0 0 0 0 0 0 0 0 0 0 0 0 0 0 0	Pct	Yds 0 0 0 0 0 0 0 0 0 0 0 0 0 0 0 0 0 0 0	Yd/Att	TD 0 0 0 0 0 0 0 0 0 0 0 0 0 0 0 0 0 0 0	TD%	Int 0 0 0 0 0 0 0 0 0 0 0 0 0 0 0 0 0 0 0	Int%	Lg	Sk 0 0 0 0 0 0 0 0 0 0 0 0 0 0 0 0 0 0 0	Yds 0 0 0 0 0 0 0 0 0 0 0 0 0 0 0 0 0 0 0	Rat
LOGAN WOOD Date Sept 12 Sept 19 Sept 26 Oct 3 Oct 10 Oct 18 Oct 24 Oct 31 Nov 7 Nov 14 Nov 21 Nov 21 Nov 28 Dec 12 Dec 19 Dec 23 Jan 2	OSIDE Opp Ari @ Sea Ind @ NYJ @ Jax Buf KC @ Ind @ LAR NO Hou @ NE Jax @ Pit SF Mia	W-L W W W W W W W W W W W W W W W W	GP / GS DNP DNP DNP DNP DNP DNP P P DNP DNP P DNP	Att 0 0 0 0 0 0 0 0 0 0 0 0 0 0 0 0 0 0	Cmp 0 0 0 0 0 0 0 0 0 0 0 0 0 0 0 0 0 0 0	Pct	Yds 0 0 0 0 0 0 0 0 0 0 0 0 0 0 0 0 0 0 0	Yd/Att	TD 0 0 0 0 0 0 0 0 0 0 0 0 0 0 0 0 0 0 0	TD%	Int 0 0 0 0 0 0 0 0 0 0 0 0 0 0 0 0 0 0 0	Int%	Lg	Sk 0 0 0 0 0 0 0 0 0 0 0 0 0 0 0 0 0 0 0	Yds 0 0 0 0 0 0 0 0 0 0 0 0 0 0 0 0 0 0 0	Rat
Date Sept 12 Sept 19 Sept 26 Oct 3 Oct 10 Oct 18 Oct 24 Oct 31 Nov 7 Nov 14 Nov 21 Nov 28 Dec 12 Dec 19 Dec 23 Jan 2 Jan 9	OSIDE Opp Ari @ Sea Ind @ NYJ @ Jax Buf KC @ Ind @ LAR NO Hou @ NE Jax @ Pit SF	W-L W W W W W W W W W W W W W W W	GP / GS DNP DNP DNP DNP DNP DNP P P DNP DNP P DNP Att 0 0 0 0 0 0 0 0 0 0 0 0 0 0 0 0 0 0	Cmp 0 0 0 0 0 0 0 0 0 0 0 0 0 0 0 0 0 0 0	Pct	Yds 0 0 0 0 0 0 0 0 0 0 0 0 0 0 0 0 0 0 0	Yd/Att	TD 0 0 0 0 0 0 0 0 0 0 0 0 0 0 0 0 0 0 0	TD%	Int 0 0 0 0 0 0 0 0 0 0 0 0 0 0 0 0 0 0 0	Int%	Lg	Sk 0 0 0 0 0 0 0 0 0 0 0 0 0 0 0 0 0 0 0	Yds 0 0 0 0 0 0 0 0 0 0 0 0 0 0 0 0 0 0 0	Rat	
LOGAN WOOD Date Sept 12 Sept 19 Sept 26 Oct 3 Oct 10 Oct 18 Oct 24 Oct 31 Nov 7 Nov 14 Nov 21 Nov 21 Nov 28 Dec 12 Dec 19 Dec 23 Jan 2	OSIDE Opp Ari @ Sea Ind @ NYJ @ Jax Buf KC @ Ind @ LAR NO Hou @ NE Jax @ Pit SF Mia	W-L W W W W W W W W W W W W W W W W	GP / GS DNP DNP DNP DNP DNP DNP P P DNP DNP P DNP	Att 0 0 0 0 0 0 0 0 0 0 0 0 0 0 0 0 0 0	Cmp 0 0 0 0 0 0 0 0 0 0 0 0 0 0 0 0 0 0 0	Pct	Yds 0 0 0 0 0 0 0 0 0 0 0 0 0 0 0 0 0 0 0	Yd/Att	TD 0 0 0 0 0 0 0 0 0 0 0 0 0 0 0 0 0 0 0	TD%	Int 0 0 0 0 0 0 0 0 0 0 0 0 0 0 0 0 0 0 0	Int%	Lg	Sk 0 0 0 0 0 0 0 0 0 0 0 0 0 0 0 0 0 0 0	Yds 0 0 0 0 0 0 0 0 0 0 0 0 0 0 0 0 0 0 0	Rat

Other passers: Other passers: Matthias Farley (1 for 6 yards vs. Ari, 9/12), Derrick Henry (1 for 5-yard touchdown vs. KC, 10/24), A.J. Brown (1 incompletion @ Ind, 10/31; 1 incompletion vs. SF, 12/23)

TITANS GAME-BY-GAME INDIVIDUAL RUSHING STATISTICS KHARI BLASINGAME (RB/FB) DARRYNTON EVANS (RB) Date Opp GP GS Att Yds Avg Lg TD Date Opp GS Att Yds Avg TD Lg 0 0 0 0 Placed on Injured Reserve List on Sept. 2, 2021 Sept 12 р Sept 12 @ Sea S 0 0 0 0 Sept 19 @ Sea Sept 19 Sept 26 Ind IΑ Λ 0 Λ Λ Sept 26 Ind Oct 3 @ NYJ р 0 0 0 0 Oct 3 @ NYJ @ .lax Oct 10 @ .lax Oct 10 S 0 0 0 0 Oct 18 Buf 0 0 0 n Oct 18 Buf р 2 7 3.5 5 0 Oct 24 KC S 0 0 0 0 Oct 24 KC Oct 31 @ Ind IΑ 0 0 0 0 Oct 31 @ Ind Placed on Injured Reserve List on Oct. 29, 2021 Nov 7 @ LAR Placed on Injured Reserve List on Nov. 6, 2021 Nov 7 @ LAR NO NO Nov 14 Nov 14 Nov 21 Hou Nov 21 Hou Nov 28 @ NE р 3 6 2.0 3 0 Nov 28 @ NE Dec 12 Dec 12 Jax IΑ Λ Λ _ 0 Λ Jax Dec 19 @ Pit р 0 0 -0 0 Dec 19 @ Pit SF Dec 23 SF Dec 23 g 0 0 0 0 Mia 0 0 0 0 Mia Jan 2 Jan 2 р Jan 9 @ Hou 0 0 0 0 Jan 9 @ Hou р 3 6 3 3.5 5 0 2021 Totals 2.0 0 2021 Totals 0 Jan 22 Cin 0 0 0 0 Jan 22 Cin **Playoff Totals:** 0 0 0 0 0 Playoff Totals: 0 0 0 0 0 0 D'ONTA FOREMAN (RB) DONTRELL HILLIARD (RB) GP GS TD Date GP GS TD Date Opp Att Yds Lg Att Yds Avg Avg Opp Lg Sept 12 Ari Sept 12 Ari Sept 19 @ Sea Sept 19 @ Sea Sept 26 Sept 26 Ind Oct 3 @ NYJ Oct 3 @ NYJ Oct 10 @ Jax Oct 10 @ Jax Oct 18 Buf Oct 18 Buf Signed to the Practice Squad on Oct. 27, 2021 Oct 24 KC Oct 24 KC Oct 31 @ Ind Signed to active roster from practice squad on Nov. 6, 2021 Oct 31 @ Ind 0 0 0 р 0 Nov 7 @ I AR 5 29 5.8 11 0 Nov 7 @ I AR PS NO 2.7 6 0 Nov 14 NO PS Nov 14 S 11 30 Nov 21 Hou 7 25 3.6 9 0 Nov 21 Hou 7 35 5.0 16 0 р р Nov 28 @ NE 19 109 5.7 30 0 Nov 28 @ NE S 12 131 10.9 68t 1 р S Dec 12 S Dec 12 Jax 13 47 3.6 8 Jax 6 13 2.2 4 0 Dec 19 @ Pit 22 108 4.9 20 0 Dec 19 @ Pit S 9 49 5.4 15 0 р Dec 23 SF 9 17 1.9 8 1 Dec 23 SF S 5 20 4.0 9 0 р Jan 2 Mia p 26 132 5.1 35 1 Jan 2 Mia S 8 45 5.6 39t 1 Jan 9 @ Hou S 21 69 3.3 16 0 Jan 9 @ Hou р 9 57 6.3 16 0 133 4.3 35 2021 Totals 350 68t 2 2021 Totals 566 3 56 6.3 9 3 8 1 5 Jan 22 Cin 66 16.5 45 0 Jan 22 Cin 0 0 0 0 4 р **Playoff Totals:** 0 4 66 16.5 45 0 Playoff Totals: 0 0 0 0 0 **DERRICK HENRY (RB)** JEREMY McNICHOLS (RB) Date Opp GP GS Att Yds Avg Lg TD Date Opp GP GS Att Yds Avg TD Lg S 0 0 Sept 12 Ari 17 58 34 19 Sept 12 Ari g 2 9 45 8 182 @ Sea Sept 19 @ Sea S 35 52 60t 3 Sept 19 р 1 3 3.0 3 0 28 S Sept 26 2 6 3.0 5 0 Sept 26 Ind 113 4.0 19 0 Ind p Oct 3 @ NYJ S 33 157 4.8 22 1 Oct 3 @ NYJ 11 11.0 11 0 p Oct 10 @ Jax S 29 130 4.5 15 3 Oct 10 @ Jax 9 9.0 9 0 g S 20 0 Oct 18 Buf 143 7.2 76t 3 Oct 18 Buf р 0 0 S 0 Oct 24 KC 29 3.0 11 0 Oct 24 KC р 0 0 0 Oct 31 @ Ind S 28 68 0 Oct 31 @ Ind 0 0 0 0 2.4 р Nov 7 @ LAR Placed on Injured Reserve List on Nov. 1, 2021 Nov 7 @ LAR р 7 24 34 14 0 7 4 Nov 14 NO Nov 14 NO р 4 1.8 0 Hou 0 0 0 Nov 21 Nov 21 Нои IA 0 @ NE @ NE Nov 28 Nov 28 IA 0 0 0 0 Dec 12 Jax Dec 12 Jax 8 16 2.0 12 0 р Dec 19 @ Pit Dec 19 @ Pit 6 26 4.3 9 0 р Dec 23 SF Dec 23 31 4.4 10 0 р Mia 14 7.0 12 0 Jan 2 Mia Jan 2 р Jan 9 @ Hou Jan 9 @ Hou Waived on Jan. 8, 2022; signed to practice squad Jan. 11 2021 Totals 8 8 219 937 4.3 76t 10 2021 Totals 14 / 0 41 156 3.8 14 0 Jan 22 Cin S 20 62 3.1 9 Jan 22 Cin PS 20 62 9 Playoff Totals: **Playoff Totals:** 1 3.1 1 0 1 0 0 0 _ -0

TITANS GAME-BY-GAME INDIVIDUAL RUSHING STATISTICS RYAN TANNEHILL (QB) **ADRIAN PETERSON (RB)** GP TD Date GP GS TD Date Opp GS Att Yds Avg Lg Opp Att Yds Avg Lg Ari S 17 8.5 Sept 12 Sept 12 Ari 2 16 1 @ Sea @ Sea S 4 27 0 Sept 19 Sept 19 6.8 19 S 56 Sept 26 Sept 26 Ind 5 11.2 28 0 Ind @ NYJ Oct 3 @ NYJ S 3 9 0 Oct 3 3.0 7 Oct 10 @ Jax Oct 10 @ Jax S 3 21 7.0 8 0 Oct 18 Buf Oct 18 Buf S 3 4t 1 Oct 24 KC Oct 24 KC S 2 6 3.0 4 1 @ Ind @ Ind Oct 31 Signed to active roster from practice squad on Nov. 5, 2021 Oct 31 S 2 26 13.0 13 0 @ LAR S 10 21 2.1 6 Nov 7 @ LAR S 2 2 Nov 7 3 1.5 6 Nov 14 NO р 8 21 2.6 0 Nov 14 NO S 5 0.2 2 1 9 S Hou S 40 4.4 16 Nov 21 Hou 2 3 0 Nov 21 0 1.5 3 Nov 28 @ NE Waived by the Titans on Nov. 23, 2021 Nov 28 @ NE S 5 24 4.8 11 0 S 29 Dec 12 Jax Dec 12 Jax 7.3 17 Dec 19 @ Pit Dec 19 @ Pit S 5 18 3.6 11 1 Dec 23 SF Dec 23 SF S 3 22 7.3 23 0 Jan 2 Mia Jan 2 Mia S 4 7 1.8 5 0 Jan 9 @ Hou Jan 9 @ Hou S 2 -2 -1.0 -1 0 2021 Totals 2021 Totals 55 28 7 3 1 2 27 82 3.0 16 17 1 17 270 4.9 Cin 8 Jan 22 Jan 22 Cin S 12 4.0 0 3

Playoff Totals:

3

12

4.0

8

0

0

0

LOGAN WOODSIDE (QB)

Playoff Totals:

Date	Орр	GP	1	GS	Att	Yds	Avg	Lg	TD
Sept 12	Ari		DNP		0	0	-	-	0
Sept 19	@ Sea		DNP		0	0	-	-	0
Sept 26	Ind		DNP		0	0	-	-	0
Oct 3	@ NYJ		DNP		0	0	-	-	0
Oct 10	@ Jax		DNP		0	0	-	-	0
Oct 18	Buf		DNP		0	0	-	-	0
Oct 24	KC		р		1	-1	-1.0	-1	0
Oct 31	@ Ind		р		1	-1	-1.0	-1	0
Nov 7	@ LAR		р		1	-1	-1.0	-1	0
Nov 14	NO		DNP		0	0	-	-	0
Nov 21	Hou		DNP		0	0	-	-	0
Nov 28	@ NE		R/C		0	0	-	-	0
Dec 12	Jax		р		3	-3	-1.0	-1	0
Dec 19	@ Pit		DNP		0	0	-	-	0
Dec 23	SF		DNP		0	0	-	-	0
Jan 2	Mia		р		0	0	-	-	0
Jan 9	@ Hou		DNP		0	0	-	-	0
2021 Totals		5	1	0	6	-6	-1.0	0	0
Jan 22	Cin		DNP		0	0	-	-	0
Playoff Totals:		0	1	0	0	0	-	-	0

0

0

0

0

Other rushers: A.J. Brown (1 for 3 yards vs. Ind, 9/26; 1 for 7 yards vs. NO, 11/14), Cameron Batson (2 for 15 yards at Jax, 10/10), Chester Rogers (1 for 9 yards at Jax 10/10), Marcus Johnson (1 for 5 yards vs. KC 10/25; 1 for -7 yards at LAR, 11/7), Mekhi Sargent (1 for 2 yards vs. Ari, 9/12; 1 for 2 yards vs. Ind., 9/26)

CAMEDON DATO	ON (MD)									DIVIDUAL	CAME (ED)								
CAMERON BATS	, ,	0.0	,	-00	NI -	V.1-	•			KHARI BLASING	` '	0.0	,		NI.	V.1-			TD
Date Sept 12	Opp Ari	GP	IA	GS	No 0	Yds 0	Avg -	Lg 		Date Sept 12	Opp Ari	GP	<u>/</u>	GS	No 0	Yds 0	Avg -	Lg -	TD 0
Sept 12 Sept 19	@ Sea		IA		0	0	-	-	0	Sept 19	@ Sea		S		0	0	-	-	0
Sept 26	Ind		р		1	13	13.0	13	0	Sept 26	Ind		IA		0	0	-		0
Oct 3	@ NYJ		р		1	2	2	2t	1	Oct 3	@ NYJ		р		0	0	-	-	0
Oct 10	@ Jax		p		0	0	-	-	0	Oct 10	@ Jax		S		0	0	-		0
Oct 18	Buf		р		0	0	-	-	0	Oct 18	Buf		р		0	0	-	-	0
Oct 24	KC		Place	ed on I	njured R	eserve L	ist on Oc	t. 19, 20	21	Oct 24	KC		S		0	0	-	-	0
Oct 31	@ Ind									Oct 31	@ Ind		IA		0	0	-	-	0
Nov 7	@ LAR									Nov 7	@ LAR	- 1	Plac	ed on I	njured F	Reserve L	ist on No	v. 6, 202	:1
Nov 14	NO									Nov 14	NO								
Nov 21	Hou									Nov 21	Hou								
Nov 28	@ NE									Nov 28	@ NE		р		0	0	-	-	0
Dec 12	Jax									Dec 12	Jax		IA		0	0	-	-	0
Dec 19	@ Pit									Dec 19	@ Pit		р		0	0	-	-	0
Dec 23	SF									Dec 23	SF		р		1	-1	-1.0	-1	0
Jan 2	Mia									Jan 2	Mia		р		0	0	-	-	0
Jan 9	@ Hou									Jan 9	@ Hou		р		1	5	5.0	5	0
2021 Totals		4	/	0	2	15	7.5	13	1	2021 Totals		11	/	3	2	4	2.0	5	0
Jan 22	Cin									Jan 22	Cin		р		0	0	-	-	0
Playoff Totals:		0	/	0	0	0	-	-	0	Playoff Totals:		1	/	0	0	0	-	-	0
A.J. BROWN (WR	2)									ANTHONY FIRK	SER (TF)								
Date	Opp	GP	1	GS	No	Yds	Avg	Lg	TD	Date	Opp	GP	,	GS	No	Yds	Avg	Lg	TD
Sept 12	Ari				4	49	12.3	<u>-9</u> 19	1	Sept 12	Ari		p		3	19	6.3	11	0
Sept 19	@ Sea		S		3	43	14.3	15	0	Sept 19	@ Sea		IA		0	0	-	-	0
Sept 26	Ind		S		0	0	-	-	0	Sept 26	Ind		IA		0	0	-	-	0
Oct 3	@ NYJ		IA		0	0	-	-	0	Oct 3	@ NYJ		S		3	23	7.7	10	0
Oct 10	@ Jax		S		3	38	12.7	22	0	Oct 10	@ Jax		р		3	33	11.0	14	0
Oct 18	Buf		S		7	91	13.0	22	0	Oct 18	Buf		р		1	11	11.0	11	0
Oct 24	KC		S		8	133	16.6	46	1	Oct 24	KC		p		1	9	9.0	9	0
Oct 31	@ Ind		S		10	155	15.5	57t	1	Oct 31	@ Ind		р		1	8	8.0	8	0
Nov 7	@ LAR		S		5	42	8.4	16	0	Nov 7	@ LAR		p		1	7	7.0	7	0
Nov 14	NO		S		1	16	16.0	16	0	Nov 14	NO		р		1	2	2.0	2	0
Nov 21	Hou		S		5	48	9.6	11	0	Nov 21	Hou		р		5	26	5.2	7	0
Nov 28	@ NE		Place	ed on li	njured R	eserve L	ist on No	v. 27, 20	21	Nov 28	@ NE		р		1	7	7.0	7	0
Dec 12	Jax									Dec 12	Jax		р		4	34	8.5	11	0
Dec 19	@ Pit									Dec 19	@ Pit		р		2	19	9.5	11	0
Dec 23	SF		S		11	145	13.2	42	1	Dec 23	SF		р		1	13	13.0	13	0
Jan 2	Mia		S		2	41	20.5	25	0	Jan 2	Mia		р		3	24	8.0	15t	1
Jan 9	@ Hou		S		4	68	17.0	24	1	Jan 9	@ Hou		р		4	56	14.0	24	1
2021 Totals		13	1	13	63	869	13.8	57t	5	2021 Totals		15	/	1	34	291	8.6	24	2
Jan 22	Cin		S		5	142	28.4	41	1	Jan 22	Cin		р		0	0	-	-	0
Playoff Totals:		1	1	1	5	142	28.4	41	1	Playoff Totals:		1	/	0	0	0	-	-	0
DEZ FITZPATRIC	V (MD)									D'ONTA FOREM	IAN (DD)								
Date	C (WK)	GP	1	GS	No	Yds	Avg	La	TD	Date	АN (КБ) Орр	GP	1	GS	No	Yds	Avg	Lg	TD
Sept 12	Ari	GF	PS	- 65	0	0	Avy -	Lg -	0	Sept 12	Ari	GF		- 03	NO	ius	Avy	Ly	
Sept 19	@ Sea		PS		0	0	-	-	0	Sept 12	@ Sea								
Sept 19	@ Sea Ind		PS PS		0	0	-	-	0	Sept 19 Sept 26	@ Sea Ind								
Oct 3	@ NYJ		PS		0	0	-	-	0	Oct 3	@ NYJ								
Oct 10	@ Jax		PS		0	0	-	-	0	Oct 10	@ Jax								
Oct 18	Buf		PS		0	0	-	-	0	Oct 18	Buf								
Oct 24	KC		PS		0	0			0	Oct 24	KC								
Oct 31	@ Ind		PS		0	0	-	-	0	Oct 31	@ Ind	Signer	d to	active r	oster fro	om practic	e squad	on Nov	5, 202
Nov 7	@ LAR		PS		0	0	-	-	0	Nov 7	@ LAR	Jigilie	р		0) n practic	e squau ·	- -	0
Nov 14	NO		р		1	0	0	0	0	Nov 14	NO		S		2	48	24	39	0
Nov 21	Hou		р		3	35	11.7	18t	1	Nov 21	Hou		р		1	15	15	15	0
Nov 28	@ NE		р		1	14	14.0	14	0	Nov 28	@ NE		р		1	3	3.0	3	0
Dec 12	Jax		ΙA		0	0	-	-	0	Dec 12	Jax		S		2	15	7.5	11	0
Dec 19	@ Pit		R/C		0	0	-	-	0	Dec 19	@ Pit		р		2	27	13.5	18	0
Dec 23	SF		R/C		0	0		-	0	Dec 23	SF		р		0	0	-	-	0
Jan 2	Mia		р		0	0	-	-	0	Jan 2	Mia		р		0	0	-	-	0
Jan 9	@ Hou		ΙA		0	0		-	0	Jan 9	@ Hou		S		1	15	15.0	15	0
2021 Totals	2	4	1	0	5	49	9.8	18t	1	2021 Totals	2	9	1	3	9	123	13.7	39	0
	Cin		ΙA	-	0	0	-	-	0	Jan 22	Cin	-	p		0	0	-	-	0
Jan 22																			

	20	121	TIT	'AN	S GA	ME-	BY-G	AME	IN	DIVIDUAL	RECEIV	/IN(G S	TA	rist	ICS			
DEDDICK HENDY										1									
DERRICK HENRY Date	(RB) Opp	GP	,	GS	No	Yds	Avg	La	TD	DONTRELL HILL Date	.IARD (RB) Орр	GP	,	GS	No	Yds	Avg	La	TD
Sept 12	Ari	- 01		- 00	3	19	6.3	Lg 8	0	Sept 12	Ari	- Gi		- 00	140	Tus	Avy	Lg	
Sept 19	@ Sea		S		6	55	9.2	15	0	Sept 19	@ Sea								
Sept 26	Ind		S		3	31	10.3	14	0	Sept 26	Ind								
Oct 3	@ NYJ		S		2	20	10.0	16	0	Oct 3	@ NYJ								
Oct 10	@ Jax		S		0	0	-	0	0	Oct 10	@ Jax								
Oct 18	Buf		S		2	13	6.5	9	0	Oct 18	Buf								
Oct 24	KC		S		2	16	8.0	13	0	Oct 24	KC			ned to t			d on Oct.	27, 202 ⁻	
Oct 31	@ Ind		S		0	0	-	-	0	Oct 31	@ Ind		р		0	0	-	-	0
Nov 7 Nov 14	@ LAR NO		Plac	ea on I	njurea F	Reserve	List on No	V. 1, 202	21	Nov 7 Nov 14	@ LAR NO		PS PS		0	0		-	0
Nov 14 Nov 21	Hou									Nov 21	Hou		р		8	0 47	5.9	10	0
Nov 28	@ NE									Nov 28	@ NE		S		1	2	2.0	2	0
Dec 12	Jax									Dec 12	Jax		S		0	0	-	-	0
Dec 19	@ Pit									Dec 19	@ Pit		S		4	10	2.5	5	0
Dec 23	SF									Dec 23	SF		S		2	-6	-3.0	2	0
Jan 2	Mia									Jan 2	Mia		S		3	33	11.0	28	0
Jan 9	@ Hou									Jan 9	@ Hou		р		1	1	1.0	1	0
2021 Totals		8	1	8	18	154	8.6	16	0	2021 Totals		8	1	5	19	87	4.6	28	0
Jan 22	Cin		S		0	0	-	-	0	Jan 22	Cin		р		3	13	4.3	5	0
Playoff Totals:		1	1	1	0	0	-	-	0	Playoff Totals:		1	1	0	3	13	4.3	5	0
CODY HOLLISTER	(WR)									TOMMY HUDSO	N (TF)								
Date	Opp	GP	,	GS	No	Yds	Avg	Lg	TD	Date	Opp	GP	1	GS	No	Yds	Avg	Lg	TD
Sept 12	Ari						, s			Sept 12	Ari		IA		0	0	-	_ - s	0
Sept 19	@ Sea									Sept 19	@ Sea		р		1	14	14.0	14	0
Sept 26	Ind									Sept 26	Ind		p		1	3	3.0	3	0
Oct 3	@ NYJ									Oct 3	@ NYJ		р		1	14	14.0	14	0
Oct 10	@ Jax									Oct 10	@ Jax		Plac	ed on	Injured F	Reserve L	ist on Oc	. 8, 202	1
Oct 18	Buf									Oct 18	Buf								
Oct 24	KC									Oct 24	KC								
Oct 31	@ Ind									Oct 31	@ Ind								
Nov 7	@ LAR		٥.		-	0		40.00		Nov 7	@ LAR								
Nov 14 Nov 21	NO	,	signe PS	a to Ht	ans Pra 0	ctice Sqt	uad on No -	V. 16, 20	0	Nov 14 Nov 21	NO				0	0			0
Nov 28	Hou @ NE		S		2	22	11.0	14	0	Nov 28	Hou @ NE		p p		0	0		-	0
Dec 12	Jax		р		1	6	6.0	6	0	Dec 12	Jax		•	ed on le	-		st on Dec	11 202	-
Dec 19	@ Pit		р		1	5	5	5	0	Dec 19	@ Pit			Ju 011 11	ija.ou i t		0. 0 200	, 202	
Dec 23	SF		PS		0	0	-	-	0	Dec 23	SF								
Jan 2	Mia		PS		0	0	-	-	0	Jan 2	Mia								
Jan 9	@ Hou		PS		0	0	-	-	0	Jan 9	@ Hou								
2021 Totals		3	1	1	4	33	8.3	14	0	2021 Totals		5	1	0	3	31	10.3	14	0
Jan 22	Cin		PS		0	0	-	-	0	Jan 22	Cin			-	_				-
Playoff Totals:		0	1	0	0	0	-	-	0	Playoff Totals:		0	1	0	0	0	-	-	0
MARCUS JOHNSO	ON (WR)									JULIO JONES (V	VR)								
Date	Орр	GP	1	GS	No	Yds	Avg	Lg	TD	Date	Орр	GP	1	GS	No	Yds	Avg	Lg	TD
Sept 12	Ari		Place				ist on Ser		21	Sept 12	Ari		S		3	29	9.7	10	0
Sept 19	@ Sea									Sept 19	@ Sea		S		6	128	21.3	51	0
Sept 26	Ind									Sept 26	Ind		S		3	47	15.7	25	0
Oct 3	@ NYJ									Oct 3	@ NYJ		IA		0	0	-	-	0
Oct 10	@ Jax		S		3	52	17.3	22	0	Oct 10	@ Jax		IA		0	0	-	-	0
Oct 18	Buf		р		0	0	-	-	0	Oct 18	Buf		S		3	59	19.7	48	0
Oct 24	KC		р		0	0	-	-	0	Oct 24	KC		S		2	38	19.0	20	0
Oct 31	@ Ind		S		1	8	8.0	8	0	Oct 31	@ Ind		IA		0	0	-	-	0
Nov 7	@ LAR		p		0	0	-	-	0	Nov 7	@ LAR		S	ا ممام	4	35	8.8	13	0
Nov 14 Nov 21	NO		p S		5 0	100	20.0	50	0	Nov 14 Nov 21	NO		Place	ea on 11	njurea K	eserve Li	st on Nov	. 13, 202	21
Nov 28	Hou @ NE			ed on Ir			ist on No			Nov 28	Hou @ NE								
Dec 12	Jax			011 11	., a. oa 11	. 3001 VO L		. 20, 202		Dec 12	Jax		S		4	33	8.3	16	0
Dec 19	@ Pit									Dec 19	@ Pit		S		0	0	-	-	0
Dec 23	SF									Dec 23	SF		S		1	7	7.0	7	0
Jan 2	Mia									Jan 2	Mia		R/C		0	0	-	-	0
Jan 9	@ Hou									Jan 9	@ Hou		S		5	58	11.6	19	1
2021 Totals		7	1	3	9	160	17.8	50	0	2021 Totals		10	1	10	31	434	14.0	51	1
Jan 22	Cin									Jan 22	Cin		S		6	62	10.3	16	0
Playoff Totals:		0	1	0	0	0	-	-	0	Playoff Totals:		1	1	1	6	62	10.3	16	0

2021 TITANS GAME-BY-GAME INDIVIDUAL RECEIVING STATISTICS JEREMY McNICHOLS (RB) RACEY McMATH (WR) GP GP TD Date Opp GS No Yds Avg Lg TD Date Opp 1 GS No Yds Avg Lg 0 0 0 3 24 8.0 0 Sept 12 Ari g Sept 12 Ari g 9 0 Sept 19 @ Sea 26 0 Sept 19 @ Sea 0 0 р 3 8.7 12 0 0 0 10 10.0 10t Sept 26 Ind Sept 26 Ind р р 1 1 Oct 3 @ NYJ 0 0 0 Oct 3 @ NYJ 8 74 9.3 27 0 р Oct 10 @ Jax Placed on Injured Reserve List on Oct. 8, 2021 Oct 10 @ Jax р 2 26 13.0 25 0 Buf Oct 18 Buf 0 0 0 0 Oct 18 р Oct 24 KC Oct 24 KC р 1 10 10.0 10 0 @ Ind Oct 31 Oct 31 @ Ind р 3 33 11.0 13 0 @ LAR @ LAR Nov 7 Nov 7 р 3 11 3.7 9 0 Nov 14 Nov 14 NO NO р 1 1.0 1 0 Nov 21 0 0 0 Hou Hou IΑ 0 Nov 21 @ NE Nov 28 @ NE IΑ 0 0 0 Nov 28 0 Dec 12 Jax 1 9 9.0 9 0 Dec 12 Jax 0 0 0 0 р р @ Pit Dec 19 @ Pit 25 8.3 Dec 19 -1 -1 -1 0 3 11 0 р р 0 Dec 23 SF 0 0 Dec 23 SF р 0 0 g 0 0 Jan 2 Mia р 0 0 -0 Jan 2 Mia р 0 0 0 0 Waived on Jan. 8, 2022; signed to practice squad Jan. 11 Jan 9 @ Hou 0 0 0 Jan 9 @ Hou 2021 Totals 2 8 28 240 27 9 0 4.0 9 0 2021 Totals 14 1 0 8.6 1 Cin Jan 22 Cin PS Jan 22 0 0 0 **Playoff Totals:** 0 0 0 Playoff Totals: 0 0 0 1 0 0 0 ----ADRIAN PETERSON (RB) MYCOLE PRUITT (TE) TD Date Opp GP 1 GS Att Yds Avg Lg TD Date Opp GP GS No Yds Avg Lg S 0 0 0 Sept 12 Ari Sept 12 Ari @ Sea @ Sea 43 14.3 3 22 0 Sept 19 Sept 19 р 7.0 0 Sept 26 Ind Sept 26 1 7 7 Ind р Oct 3 @ NYJ Oct 3 @ NYJ S 14 14.0 14 0 Oct 10 @ Jax Oct 10 @ Jax 1 14 14.0 14t 1 р Oct 18 Buf Oct 18 Buf 0 0 0 р Oct 24 KC Oct 24 KC 2 27 13.5 22 1 р Oct 31 @ Ind Signed to active roster from practice squad on Nov. 5, 2021 Oct 31 @ Ind S 2 22 11.0 14 0 @ I AR S Nov 7 @ LAR S 1 5 5.0 5 0 Nov 7 0 0 0 S 2 Nov 14 NO -1.0 -1 0 Nov 14 NO 2.0 2t 1 2.0 S Hou 2 4 5 0 Nov 21 Hou 0 0 0 Nov 21 S @ NE Waived by the Titans on Nov. 23, 2021 @ NE 10 0 Nov 28 Nov 28 p 10.0 10 Jax Dec 12 Jax 5 5.0 5 0 Dec 12 g @ Pit S Dec 19 Dec 19 @ Pit 1 1 0 SF SF S 0 0 0 Dec 23 Dec 23 Jan 2 Mia Jan 2 Mia S 0 0 0 Jan 9 @ Hou Jan 9 @ Hou Placed on Injured Reserve List on Jan. 3, 2022 2021 Totals 4 8 2.0 5 2021 Totals 3 2 0 16 9 14 145 10.4 22 3 Cin Cin Jan 22 Jan 22 Playoff Totals: 0 0 0 _ 0 0 Playoff Totals: 0 0 _ 0 0 0 0 JOSH REYNOLDS (WR) CHESTER ROGERS (WR) Date Opp GP GS No Yds Avg Lg TD Date Opp GP GS No Yds Avg Lg TD Ari IA 0 0 0 Sept 12 Ari 62 15.5 0 Sept 12 _ 0 g 4 39 @ Sea Sept 19 0 0 0 @ Sea 22 12 0 p 0 -Sept 19 р 2 11.0 Sept 26 Ind IΑ 0 0 0 0 Sept 26 Ind 6 6.0 6t 1 p 1 Oct 3 @ NYJ 6 59 9.8 12 0 Oct 3 @ NYJ 5 63 12.6 20 0 р р Oct 10 @ Jax 1 8 8.0 8 0 Oct 10 @ Jax 26 26.0 26 0 g g 1 0 0 S 0 Oct 18 Buf 0 0 Oct 18 Buf 7.0 7 Oct 24 KC р 3 23 7.7 11 0 Oct 24 KC IΑ 0 0 0 Oct 31 @ Ind 0 0 0 0 Oct 31 @ Ind 0 0 0 р р Nov 7 @ LAR IΑ 0 0 0 0 Nov 7 @ LAR р 0 0 0 NO NO 9 Nov 14 Waived by the Titans on Nov. 9, 2021 Nov 14 р 9.0 9 0 Нои 41 10.3 Nov 21 Nov 21 Hou g 4 12 0 @ NE @ NE 2 Nov 28 Nov 28 2.0 2 0 р 13 13.0 0 Jax Dec 12 Jax 1 13 Dec 12 р Dec 19 @ Pit Dec 19 @ Pit 4 30 7.5 13 0 р Dec 23 SF Dec 23 SF р 1 3 3.0 3 0 Mia Mia 2 13 Jan 2 Jan 2 6.5 0 р Jan 9 @ Hou Jan 9 @ Hou S 2 4 2.0 4 0 2021 Totals 5 1 0 10 90 9.0 12 0 2021 Totals 16 / 2 30 301 10.0 39 1 Cin Cin Jan 22 Jan 22 р 3 3.0 3 0 3 **Playoff Totals:** 0 1 0 0 0 -0 **Playoff Totals:** 1 0 1 3.0 3 0

2021 TITANS GAME-BY-GAME INDIVIDUAL RECEIVING STATISTICS GEOFF SWAIM (TE) NICK WESTBROOK-IKHINE (WR) Opp GP GS No Yds Lg TD Date GP 1 GS No Yds TD Date Avg Opp Avg Lg S 0 0 0 10 10.0 10 0 Sept 12 Ari Sept 12 Ari р 1 @ Sea S 2 10 5.0 5 0 Sept 19 @ Sea 6 6.0 6 0 Sept 19 р 1 27 Sept 26 S 3 9.0 26 0 Sept 26 Ind S 4 53 13.3 18t Ind 1 Oct 3 @ NYJ S 0 0 0 Oct 3 @ NYJ S 3 29 18 0 -9.7 Oct 10 @ Jax S 0 0 0 Oct 10 @ Jax IΑ 0 0 0 8 Oct 18 Buf S 1 8 8.0 0 Oct 18 Buf 3 27 9.0 14 0 р Oct 24 KC S 1 8 8.0 8 0 Oct 24 KC р 0 0 0 Oct 31 @ Ind S 4 23 5.8 7 1 Oct 31 @ Ind р 2 16 8.0 11 1 @ LAR S 4 29 7.3 Nov 7 @ LAR 14 14.0 14 0 Nov 7 11 р 1 4 Nov 14 S 26 NO 10 0 NO 6.5 16 0 Nov 14 S 1 10.0 10 7 Hou IΑ 0 0 Nov 21 Hou 107 15.3 46 0 Nov 21 0 р Nov 28 @ NE S 8 8.0 8 0 Nov 28 @ NE S 2 25 12.5 24 1 1 s S Dec 12 Jax 3 45 15.0 24 0 Dec 12 Jax 3 31 10.3 15 0 Dec 19 @ Pit S 5 5.0 5 0 Dec 19 @ Pit S 4 32 8.0 12 0 1 Dec 23 SF S 3 10 3.3 Dec 23 SF 2 38 19.0 р Jan 2 Mia S 3 9 3.0 5 1 Jan 2 Mia S 0 0 0 Jan 9 @ Hou S 1 2 2.0 2 Ω Jan 9 @ Hou р 4 78 19.5 36 1 2021 Totals 476 4 31 210 6.8 3 2021 Totals 38 12.5 46 16 / 16 26 16 1 7 Cin Cin Jan 22 0 0 Jan 22 0 0 0 S 0 р Playoff Totals: 1 0 0 0 Playoff Totals: 0 0 -0 1 --1 1 0 -

Other receivers: Darrynton Evans (2 for 11 yards vs. KC, 10/24), Amani Hooker (1 for 6 yards vs. Ari, 9/12)

		2021	TI	TAN	S GA	ME-BY	-GAME	INDIV	/IDUAI	PUNT	ING ST	TATIS	rics		
BRETT KERN															
Date	Орр	GP	1	GS	No.	Yds	Avg	Ret	Yds	R Avg	ТВ	In	Lg	Blk	Net
Sept 12	Ari		<u>-</u>		3	151	50.3	2	24	12.0	0	0	5 9	0	42.3
Sept 19	@ Sea		p		2	94	47.0	0	0	-	0	1	53	0	47.0
Sept 26	Ind		p		1	42	42.0	0	0	-	0	0	42	0	42.0
Oct 3	@ NYJ		IA		0	0	-	0	0	-	0	0	-	0	-
Oct 10	@ Jax		IA		0	0	-	0	0	-	0	0	-	0	-
Oct 18	Buf		R/C		0	0	-	0	0	-	0	0	-	0	-
Oct 24	KC		р		2	94	47.0	0	0	-	0	2	49	0	47.0
Oct 31	@ Ind		р		4	188	47	2	27	13.5	0	2	52	0	40.25
Nov 7	@ LAR		р		5	217	43.4	1	7	7.0	0	3	57	0	42.0
Nov 14	NO		р		5	205	41	1	4	4	0	1	46	0	40.2
Nov 21	Hou		р		2	80	40.0	1	10	10.0	0	1	53	0	35.0
Nov 28	@ NE		р		2	95	47.5	2	23	11.5	0	0	48	0	36.0
Dec 12	Jax		р		5	192	38.4	0	0	-	0	2	46	0	38.4
Dec 19	@ Pit		р		3	143	47.7	3	39	13.0	0	0	54	0	34.7
Dec 23	SF		р		5	230	46.0	1	12	12.0	1	2	59	0	39.6
Jan 2	Mia		р		4	177	44.3	2	15	7.5	0	3	52	0	40.5
Jan 9	@ Hou		р		4	197	49.3	3	24	8.0	0	1	53	0	43.3
2021 Totals		14	1	0	47	2,105	44.8	18	185	10.3	1	18	59	0	40.4
Jan 22	Cin		р		4	166	41.5	0	0	-	0	3	50	0	41.5
Playoff Totals:		1	/	0	4	166	41.5	0	0	-	0	3	50	0	41.5
IOUNINY TOWN	ICENID														
JOHNNY TOWN Date	Орр	GP	1	GS	No.	Yds	Avg	Ret	Yds	R Avg	ТВ	In	Lg	Blk	Net
Sept 12	Ari	- 01		- 00	140.	Tus	Avy	IVEL	Tus	IN AV9	10		<u>-</u> y	DIK	INCL
Sept 19	@ Sea														
Sept 26	Ind						Signed	to the Tita	ns active i	oster on Se	ant 30 20	າ21			
Oct 3	@ NYJ		р		5	188	37.6	2	32	16.0	0	1	63	0	31.2
Oct 10	@ Jax		р		4	170	42.5	0	0	-	1	1	45	0	37.5
Oct 18	Buf		р		2	107	53.5	2	6	3.0	0	0	63	0	50.5
Oct 24	KC		F							on Oct. 19					
Oct 31	@ Ind										,				
Nov 7	@ LAR														
Nov 14	NO														
Nov 21	Hou														
Nov 28	@ NE														
Dec 12	Jax														
Dec 19	@ Pit														
Dec 23	SF														
Jan 2	Mia														
Jan 9	@ Hou														
2021 Totals		3	1	0	11	465	42.3	4	38	9.5	1	2	63	0	37.0
Jan 22	Cin														
Playoff Totals:		0	1	0	0	0	-	0	0	-	0	0		0	-

Other punters: None

2021 TITANS GAME-BY-GAME INDIVIDUAL RETURN STATISTICS DONTRELL HILLIARD **PUNT RETURNS** KICKOFF RETURNS GP FC TD TD Date Opp GS No Yds Avg Lg No Yds Avg Lg Sept 12 Ari @ Sea Sept 19 Sept 26 Ind @ NYJ Oct 3 Oct 10 @ Jax Oct 18 Buf Signed to the Practice Squad on Oct. 27, 2021 Oct 24 KC Oct 31 @ Ind р @ LAR PS Nov 7 Nov 14 NO PS 21.7 Hou Nov 21 р Nov 28 @ NE S 21.0 Dec 12 Jax S Dec 19 @ Pit S Dec 23 SF S Jan 2 Mia S 24.0 Jan 9 @ Hou р 23.0 2021 Totals --22.1 Cin 26.0 Jan 22 р Playoff Totals: 26.0 CHESTER ROGERS KICKOFF RETURNS **PUNT RETURNS** GP FC TD Yds TD Date Opp GS No Yds Avg Lg No Avg Lg Ari 14.0 Sept 12 р @ Sea 10.7 16.7 Sept 19 р 14.7 Sept 26 Ind р @ NYJ 14.7 Oct 3 р Oct 10 @ Jax р Oct 18 Buf S Oct 24 KC IΑ Oct 31 @ Ind р 10.5 @ LAR Nov 7 р NO Nov 14 р --Nov 21 Hou р @ NE 23.0 Nov 28 р Jax 4.3 25.0 Dec 12 р @ Pit Dec 19 р SF 28.5 Dec 23 р Jan 2 Mia р 9.3 Jan 9 @ Hou S 5.8 Λ 2021 Totals 9.8 20.1 Jan 22 Cin р Playoff Totals: 1.7

Other returners: Cameron Batson (5 KR for 80 yards vs. Buf, 10/18), Khari Blasingame (1 KR for 12 yards at Hou, 1/9), Darrynton Evans (1 KR for 17 yards vs. KC, 10/24), Marcus Johnson (2 KR for 52 yards vs. Buf, 10/18; 2 KR for 50 yards at LAR, 11/7; 3 KR for 54 yards vs. NO, 11/14; 2 KR for 23 yards vs. Hou, 11/21), Mason Kinsey (1 FC on punt return vs. KC, 10/24), Jeremy McNichols (2 KR for 31 yards vs. Ind 9/26),

2021 TITANS GAME-BY-GAME INDIVIDUAL DEFENSIVE STATISTICS

OLA ADENIYI (O	LB)						TA	CKLES					INTER	CEPTIO	NS		FU	MBLES		1
Date	Орр	GP	1	GS	Tot	Solo	Asst	Sk	Yds	QBP	TFL	No	Yds	Lg	TD	PD	FF	FR	Yds	SpT
Sept 12	Ari		р		0	0	0	0.0	0.0	0	0	0	0	0	0	0	0	0	0	2
Sept 19	@ Sea		р		1	1	0	1.0	12.0	1	1	0	0	0	0	0	0	0	0	2
Sept 26	Ind		р		4	2	2	2.0	11.0	3	1	0	0	0	0	0	0	0	0	0
Oct 3	@ NYJ		р		1	1	0	0.0	0.0	1	0	0	0	0	0	0	0	0	0	1
Oct 10	@ Jax		р		0	0	0	0.0	0.0	7	0	0	0	0	0	0	0	0	0	1
Oct 18	Buf		р		1	1	0	0.0	0.0	0	0	0	0	0	0	0	0	0	0	1
Oct 24	KC		р		0	0	0	0.0	0.0	3	0	0	0	0	0	0	0	0	0	0
Oct 31	@ Ind		р		0	0	0	0.0	0.0	1	0	0	0	0	0	0	0	0	0	1
Nov 7	@ LAR		р		1	1	0	0.0	0.0	0	0	0	0	0	0	0	0	0	0	1
Nov 14	NO		р		2	1	1	0.0	0.0	2	0	0	0	0	0	1	0	0	0	0
Nov 21	Hou		р		0	0	0	0.0	0.0	0	0	0	0	0	0	0	0	0	0	0
Nov 28	@ NE		IA		0	0	0	0.0	0.0	0	0	0	0	0	0	0	0	0	0	0
Dec 12	Jax		р		1	1	0	0.0	0.0	2	0	0	0	0	0	0	0	0	0	0
Dec 19	@ Pit		р		0	0	0	0.0	0.0	0	0	0	0	0	0	0	0	0	0	0
Dec 23	SF		р		0	0	0	0.0	0.0	0	0	0	0	0	0	0	0	0	0	0
Jan 2	Mia		р		0	0	0	0.0	0.0	0	0	0	0	0	0	0	0	0	0	0
Jan 9	@ Hou		р		0	0	0	0.0	0.0	0	0	0	0	0	0	0	0	0	0	1
2021 Totals		16	1	0	11	8	3	2.5	23.0	20	2	0	0	0	0	1	0	0	0	10
Jan 22	Cin		р		0	0	0	0.0	0.0	0	0	0	0	0	0	0	0	0	0	0
Playoff Totals:		1	1	0	0	0	0	0.0	0.0	0	0	0	0	0	0	0	0	0	0	0

DENICO AUTRY	(DL)						TA	CKLES					INTER	CEPTIO	NS		FU	MBLES		
Date	Орр	GP	1	GS	Tot	Solo	Asst	Sk	Yds	QBP	TFL	No	Yds	Lg	TD	PD	FF	FR	Yds	SpT
Sept 12	Ari		р		1	1	0	0.0	0.0	0	0	0	0	0	0	0	0	0	0	0
Sept 19	@ Sea		р		3	2	1	1.5	7.5	4	1	0	0	0	0	0	0	0	0	0
Sept 26	Ind		S		0	0	0	0	0.0	4	0	0	0	0	0	0	0	0	0	0
Oct 3	@ NYJ		S		3	3	0	0.0	0.0	0	2	0	0	0	0	0	0	0	0	0
Oct 10	@ Jax		S		1	1	0	0.0	0.0	2	0	0	0	0	0	0	0	0	0	0
Oct 18	Buf		S		0	0	0	0.0	0.0	4	0	0	0	0	0	1	0	0	0	0
Oct 24	KC		S		3	3	0	2.0	18.0	7	2	0	0	0	0	0	0	0	0	0
Oct 31	@ Ind		S		3	1	2	0.0	0.0	4	0	0	0	0	0	0	0	0	0	0
Nov 7	@ LAR		S		3	2	1	1.5	12.0	5	1	0	0	0	0	2	0	0	0	0
Nov 14	NO		S		1	0	1	0.0	0.0	1	0	0	0	0	0	1	0	0	0	0
Nov 21	Hou		S		1	1	0	0.0	0.0	0	0	0	0	0	0	1	0	0	0	0
Nov 28	@ NE		S		0	0	0	0.0	0.0	2	0	0	0	0	0	0	0	0	0	0
Dec 12	Jax		S		2	2	0	1.0	9.0	4	1	0	0	0	0	0	0	0	0	0
Dec 19	@ Pit		р		2	1	1	1.0	1.0	1	1	0	0	0	0	0	0	0	0	0
Dec 23	SF		р		3	2	1	1.0	7.0	3	1	0	0	0	0	0	0	0	0	0
Jan 2	Mia		р		3	3	0	1.0	6.0	1	1	0	0	0	0	0	0	0	0	0
Jan 9	@ Hou		р		3	3	0	0.0	0.0	2	0	0	0	0	0	1	0	0	0	0
2021 Totals		17	1	11	32	25	7	9.0	60.5	44	10	0	0	0	0	6	0	0	0	0
Jan 22	Cin		S		3	1	2	1.5	7.5	5	1	0	0	0	0	1	0	0	0	0
Playoff Totals:		1	1	1	3	1	2	1.5	7.5	5	1	0	0	0	0	1	0	0	0	0

AMANI BLEDSO	E (DE)						TA	CKLES					INTER	CEPTIO	NS		FU	MBLES		
Date	Орр	GP	1	GS	Tot	Solo	Asst	Sk	Yds	QBP	TFL	No	Yds	Lg	TD	PD	FF	FR	Yds	SpT
Sept 12	Ari		PS		0	0	0	0.0	0.0	0	0	0	0	0	0	0	0	0	0	0
Sept 19	@ Sea		PS		0	0	0	0.0	0.0	0	0	0	0	0	0	0	0	0	0	0
Sept 26	Ind		PS		0	0	0	0.0	0.0	0	0	0	0	0	0	0	0	0	0	0
Oct 3	@ NYJ		S		1	1	0	0.0	0.0	0	0	0	0	0	0	0	0	0	0	0
Oct 10	@ Jax		S		0	0	0	0.0	0.0	0	0	0	0	0	0	0	0	0	0	0
Oct 18	Buf		р		0	0	0	0.0	0.0	1	0	0	0	0	0	1	0	0	0	0
Oct 24	KC		IA		0	0	0	0.0	0.0	0	0	0	0	0	0	0	0	0	0	0
Oct 31	@ Ind		р		0	0	0	0.0	0.0	0	0	0	0	0	0	0	0	0	0	0
Nov 7	@ LAR		IA		0	0	0	0.0	0.0	0	0	0	0	0	0	0	0	0	0	0
Nov 14	NO		р		0	0	0	0.0	0.0	0	0	0	0	0	0	0	0	0	0	0
Nov 21	Hou		PS		0	0	0	0.0	0.0	0	0	0	0	0	0	0	0	0	0	0
Nov 28	@ NE		PS		0	0	0	0.0	0.0	0	0	0	0	0	0	0	0	0	0	0
Dec 12	Jax		PS		0	0	0	0.0	0.0	0	0	0	0	0	0	0	0	0	0	0
Dec 19	@ Pit		PS		0	0	0	0.0	0.0	0	0	0	0	0	0	0	0	0	0	0
Dec 23	SF		PS		0	0	0	0.0	0.0	0	0	0	0	0	0	0	0	0	0	0
Jan 2	Mia		PS		0	0	0	0.0	0.0	0	0	0	0	0	0	0	0	0	0	0
Jan 9	@ Hou		PS		0	0	0	0.0	0.0	0	0	0	0	0	0	0	0	0	0	0
2021 Totals		5	1	2	1	1	0	0.0	0.0	1	0	0	0	0	0	1	0	0	0	0
Jan 22	Cin		PS		0	0	0	0.0	0.0	0	0	0	0	0	0	0	0	0	0	0
Playoff Totals:		0	1	0	0	0	0	0.0	0.0	0	0	0	0	0	0	0	0	0	0	0

2021 TITANS GAME-BY-GAME INDIVIDUAL DEFENSIVE STATISTICS INTERCEPTIONS . . . FUMBLES . . . **BREON BORDERS (CB)** TACKLES ... GΡ GS ORP TFL TD PΠ FF FR Yds Date Opp Tot Solo Asst Sk Yds No Yds Lg SpT 0.0 0.0 Sept 12 Ari р 0.0 Sept 19 @ Sea р 0.0 0.0 0.0 Sept 26 Ind р Oct 3 @ NYJ 0.0 0.0 р Oct 10 @ Jax 0.0 0.0 р Buf 0.0 0.0 Oct 18 р Oct 24 KC р 0.0 0.0 n n Oct 31 @ Ind р 0.0 0.0 @ LAR Nov 7 р 0.0 0.0 0.0 Nov 14 NO PS 0.0 PS Hou 0.0 0.0 Nov 21 @ NE 0.0 0.0 Nov 28 р Dec 12 Jax PS 0.0 0.0 @ Pit Signed to the Arizona Cardinals active roster off the Titans practice squad on Dec. 15, 2021 Dec 19 SF Dec 23 Jan 2 Mia Jan 9 @ Hou 2021 Totals 0.0 0.0 Cin Jan 22 **Playoff Totals:** 0.0 0.0 INTERCEPTIONS ... **BRADY BREEZE (S)** TACKLES . . . FUMBLES . . . GP FF Date Opp GS Tot Solo Asst Sk Yds QBP TFL No Yds Lg TD PD FR Yds SpT Sept 12 Ari Placed on Injured Reserve on Sept. 3, 2021 @ Sea Sept 19 Ind Sept 26 Oct 3 @ NYJ Oct 10 @ Jax Oct 18 Buf Oct 24 KC 0.0 0.0 р Oct 31 @ Ind IΑ 0.0 0.0 Nov 7 @ LAR р 0.0 0.0 Nov 14 NO р 0.0 0.0 0.0 0.0 Hou Nov 21 р @ NE 0.0 Nov 28 0.0 р Jax Waived by the Titans on Dec. 11, 2021 Dec 12 @ Pit Dec 19 SF Dec 23 Jan 2 Mia Jan 9 @ Hou 2021 Totals 0.0 0.0 Cin Jan 22 Playoff Totals: 0.0 0.0 JAYON BROWN (ILB) **TACKLES** INTERCEPTIONS . . . FUMBLES . . . Date Opp GP GS Tot Solo Asst Sk Yds QBP TFL No Yds Lg TD PD FF FR Yds SpT S 0.0 0.0 Ω Sept 12 Ari Sept 19 @ Sea IA 0.0 0.0 Sept 26 Ind 0.0 0.0 n Oct 3 @ NYJ 0.0 0.0 р Oct 10 @ Jax Placed on Injured Reserve on Oct. 8, 2021 Oct 18 Buf Oct 24 KC Oct 31 @ Ind @ LAR S Nov 7 0.0 0.0 Λ NO S Nov 14 0.0 0.0 S Nov 21 Ноц 0.0 0.0 Ω n Ω Nov 28 @ NF S 0.0 0.0 n S Jax 0.0 0.0 Dec 12 Dec 19 @ Pit 0.0 0.0 р Dec 23 SF р 0.0 0.0 Mia R/C 0.0 0.0 Jan 2 Jan 9 @ Hou IΑ 0.0 0.0 2021 Totals / 0.0 0.0 Cin Jan 22 р 0.0 0.0 Playoff Totals: 0.0 0.0

PODI MIMENIO CENTE DIVIGENTI	INDIUIDIEE DEEDICIUS COESICOIO	
21121 TITANS GAME-BV-GAME	INDIVIDUAL DEFENSIVE STATISTIC	7.4
LULI III AND UAME DI UAME		T

S KEVIN BYARD (S) TACKLES INTERCEPTIONS Date Opp GP I GS Tot Solo Asst Sk Yds QBP TFL No Yds Lg TD Sept 12 Ari S 2 2 0 0.0 0 0 1 12 12 0 Sept 19 @ Sea S 3 2 1 0.0 0.0 0	PD 1 0 2 1 2	FF 0 0	UMBLE: FR 0	Yds 0	SpT
Sept 12 Ari S 2 2 0 0.0 0.0 0 0 1 12 12 0 Sept 19 @ Sea S 3 2 1 0.0 0.0 0	1 0 2 1	0			SpT
Sept 19 @ Sea S 3 2 1 0.0 0.0 0	0 2 1		0	0	T _
Sept 26 Ind S 5 4 1 0.0 0.0 <	2 1	0	_		0
Oct 3 @ NYJ S 6 3 3 0.0 0.0 0 0 0 0 0 0 Oct 10 @ Jax S 11 8 3 0.0 0.0 0 0 1 0 0 0	1	0	0	0	0
Oct 10 @ Jax S 11 8 3 0.0 0.0 0 0 1 0 0		0	0	0	0
Oct 18 Buf S 2 1 1 0.0 0.0 0 0 1 16 16 0		0	1	30t	0
	1	0	0	0	0
Oct 24 KC S 4 4 0 0.0 0.0 0 0 0 0 0 0	0	1	0	0	0
Oct 31 @ Ind S 4 4 0 0.0 0.0 0 0 1 14 14 0	3	0	0	0	0
Nov 7 @ LAR S 3 0 3 0.0 0.0 0 0 1 24 24t 1	1	0	0	0	0
Nov 14 NO S 5 2 3 0.0 0.0 0 0 0 0 0 0	1	0	0	0	0
Nov 21 Hou S 7 3 4 0.0 0.0 0 <t< td=""><td>0</td><td>0</td><td>0</td><td>0</td><td>0</td></t<>	0	0	0	0	0
Dec 12 Jax S 5 2 3 0.0 0.0 0 0 0 0 0	1	0	0	0	0
Dec 19 @ Pit S 4 3 1 0.0 0.0 0 0 0 0 0	0	0	0	0	0
Dec 23 SF S 6 4 2 0.0 0.0 0 0 0 0 0	0	1	0	0	0
Jan 2 Mia S 4 3 1 0.0 0.0 0 0 0 0 0	0	0	0	0	0
Jan 9 @ Hou S 5 3 2 0.0 0.0 0 0 0 0 0	0	0	0	0	0
2021 Totals 17 / 17 88 57 31 1.0 11.0 2 1 5 66 24t 1	13	2	1	30t	0
Jan 22 Cin S 3 3 0 0.0 0.0 0 0 0 0 0 0 0 0 0 0 0 0 0	0	0	0	0	0
Playoff Totals: 1 / 1 3 3 0 0.0 0.0 0 0 0 0 0 0 0	U	0	U	0	0
DYLAN COLE (ILB) TACKLES INTERCEPTIONS		FU	UMBLE	S	
Date Opp GP / GS Tot Solo Asst Sk Yds QBP TFL No Yds Lg TD	PD	FF	FR	Yds	SpT
Sept 12 Ari					
Sept 19 @ Sea					
Sept 26 Ind					
Oct 3 @ NYJ					
Oct 10					
Oct 24 KC PS					
Oct 31 @ Ind Released Oct. 26, 2021 and re-signed to the Titans practice squad on Nov. 6	5. 2021				
Nov 7 @ LAR p 0 0 0 0.0 0.0 0 0 0 0 0	0	0	0	0	0
Nov 14 NO p 0 0 0 0.0 0.0 0 0 0 0 0	0	0	0	0	2
Nov 21 Hou p 4 2 2 0.0 0.0 1 1 0 0 0 0	0	0	0	0	1
Nov 28 @ NE p 2 0 2 0.0 0.0 0 0 0 0 0	1	0	0	0	2
Dec 12 Jax p 0 0 0 0.0 0.0 0 0 0 0 0 0	0	0	0	0	0
Dec 19 @ Pit p 0 0 0 0.0 0.0 0 0 0 0 0 0 0 0 0 0 0 0	0	0	0	0	2
Dec 23 SF p 0 0 0 0.0 0.0 0 0 0 0 0 0 0 0 0 0 0 0	0	0	0	0	1
Jan 9 @ Hou p 0 0 0 0.0 0.0 0 0 0 0 0	0	0	0	0	1
2021 Totals 9 / 0 6 2 4 0.0 0.0 1 1 0 0 0 0	1	0	0	0	10
Jan 22 Cin p 0 0 0 0.0 0.0 0 0 0 0 0	0	0	0	0	0
Playoff Totals: 1 / 0 0 0 0 0.0 0.0 0 0 0 0 0 0	0	0	0	0	0
DANE CRUIKSHANK (S) TACKLES INTERCEPTIONS		l FI	UMBLE:	\$	1
Date Opp GP / GS Tot Solo Asst Sk Yds QBP TFL No Yds Lg TD	PD	FF	FR	Yds	SpT
Sept 12 Ari p 0 0 0 0.0 0.0 0 0 0 0 0	0	0	0	0	0
Sept 19 @ Sea p 3 2 1 0.0 0.0 0 0 0 0 0	0	0	0	0	0
Sept 26 Ind S 6 4 2 0.0 0.0 1 0 0 0 0 0	1	0	0	0	0
Oct 3 @ NYJ S 4 3 1 0.0 0.0 0 0 0 0 0	0	0	0	0	1
Oct 10 @ Jax S 7 6 1 0.0 0.0 0 0 0 0 0	0	0	0	0	0
Oct 18 Buf p 0 0 0 0.0 0.0 0 0 0 0 0 0 0 0 0 0 0 0	0	0	0	0	0
Oct 24 KC S 8 7 1 0.0 0.0 0 <th< td=""><td>0</td><td>0</td><td>0</td><td>0</td><td>0</td></th<>	0	0	0	0	0
Nov 7 @ LAR p 0 0 0 0.0 0.0 0 0 0 0 0 0	0	0	0	0	1
Nov 14 NO Placed on Injured Reserve on Nov. 13, 2021					
Nov 21 Hou					
Nov 28 @ NE					
Dec 12 Jax p 0 0 0 0.0 0.0 0 0 0 0 0	0	0	0	0	1
Dec 19 @ Pit p 0 0 0 0.0 0.0 0 0 0 0 0	0	0	0	0	1
Dec 23 SF p 4 2 2 0.0 0.0 0 0 0 0 0 0	0	0	0	0	0
Jan 2 Mia p 3 2 1 0.0 0.0 0 0 0 0 0 0 0 0 0 0 0 0 0 0 0	0	0	0	0	1
Jan 9 @ Hou p 1 0 1 0.0 0.0 0 0 0 0 0 0 0 0 0 0 0 0 0	0 1	0	0 0	0	5
Jan 22 Cin p 4 3 1 0.0 0.0 0 0 0 0 0 0	0	0	0	0	0
Playoff Totals: 1 / 0 4 3 1 0.0 0.0 0 0 0 0 0 0	0	0	0	0	0

2021 TITANS GAME-BY-GAME INDIVIDUAL DEFENSIVE STATISTICS TACKLES ... **ZACH CUNNINGHAM (ILB)** INTERCEPTIONS ... FUMBLES . . . GP FF FR Yds Date Opp GS Tot Solo Asst Sk Yds QBP TFL No Yds Lg TD PD SpT Sept 12 Ari Sept 19 @ Sea Sept 26 Ind Oct 3 @ NYJ Oct 10 @ Jax Oct 18 Buf Oct 24 KC Oct 31 @ Ind @ LAR Nov 7 Nov 14 NO Nov 21 Hou @ NE Claimed off waivers from the Houston Texans on Dec. 9, 2021 Nov 28 Dec 12 Jax IΑ 0.0 0.0 @ Pit S 0.0 Dec 19 0.0 SF S 0.0 Dec 23 0.0 Jan 2 Mia S 0.0 0.0 Jan 9 @ Hou S 0.0 0.0 2021 Totals / 0.0 0.0 Cin Jan 22 S 0.0 0.0 **Playoff Totals:** 0.0 0.0 INTERCEPTIONS ... FUMBLES ... **BUD DUPREE (OLB) TACKLES** GP TFL Date Opp GS Tot Solo Asst Sk Yds QBP No Yds Lg TD PD FF FR Yds SpT S Ari Sept 12 0.0 0.0 @ Sea S 0.0 0.0 Sept 19 DNP 0.0 0.0 Sept 26 Ind Oct 3 @ NYJ IΑ 0.0 0.0 Oct 10 @ Jax IΑ 0.0 0.0 Oct 18 Buf р 0.0 0.0 Oct 24 KC 1.0 5.0 р Oct 31 @ Ind 0.0 0.0 р Nov 7 @ LAR р 0.0 0.0 NO 0.0 Nov 14 р 0.0 Placed on Injured Reserve on Nov. 20, 2021 Hou Nov 21 @ NE Nov 28 Jax Dec 12 S Dec 19 @ Pit 1.0 9.0 S Dec 23 SF 1.0 9.0 Jan 2 Mia S 0.0 0.0 Jan 9 @ Hou S 0.0 0.0 2021 Totals 3.0 23.0 Cin Jan 22 р 1 0 16.0 Playoff Totals: 1.0 **NICK DZUBNAR (ILB) TACKLES** INTERCEPTIONS ... **FUMBLES** Date Opp GΡ GS Tot Solo Asst Sk Yds QBP TFL No Yds Lg TD PD FF FR Yds SpT 0.0 0.0 Ω Sept 12 Ari р Sept 19 @ Sea р 0.0 0.0 Sept 26 Ind 0.0 0.0 n Oct 3 @ NYJ 0.0 0.0 р Oct 10 @ Jax 0.0 0.0 р Oct 18 Buf 0.0 0.0 р Oct 24 KC р 0.0 0.0 Oct 31 @ Ind 0.0 0.0 р Nov 7 @ LAR р 0.0 0.0 NO Nov 14 р 0.0 0.0 Nov 21 Нои р 0.0 0.0 Nov 28 @ NF n 0.0 0.0 n р Jax 0.0 0.0 Dec 12 р Dec 19 @ Pit 0.0 0.0 р Dec 23 SF р 0.0 0.0 Mia 0.0 0.0 Jan 2 р Jan 9 @ Hou 0.0 0.0 р 2021 Totals / 0.0 0.0 Jan 22 Cin р 0.0

0.0

Playoff Totals:

2021 TITANS GAME-BY-GAME INDIVIDUAL DEFENSIVE STATISTICS

<u> </u>	2۱	J21 I	114	1112	DHIV	E-D)	(-UA	ME	יייוו	AID	JAL	UER	4161	VE	IAI	РШ	[L2			
RASHAAN EVAN	NS (ILB)						TA	CKLES					INTER	CEPTIO	NS		FU	MBLES		
Date	Орр	GP	1	GS	Tot	Solo	Asst	Sk	Yds	QBP	TFL	No	Yds	Lg	TD	PD	FF	FR	Yds	SpT
Sept 12	Ari		S		6	6	0	0.0	0.0	0	0	0	0	0	0	0	0	0	0	0
Sept 19	@ Sea		S		4	1	3	0.0	0.0	0	0	0	0	0	0	0	0	0	0	0
Sept 26	Ind		S		8	4	4	0.0	0.0	0	1	0	0	0	0	0	0	0	0	0
Oct 3	@ NYJ		S		6	6	0	0.0	0.0	0	0	0	0	0	0	0	0	0	0	0
Oct 10	@ Jax		S		1	0	1	0.0	0.0	0	0	0	0	0	0	0	0	0	0	0
Oct 18	Buf		S		8	4	4	0.0	0.0	1	0	0	0	0	0	0	0	0	0	0
Oct 24	KC		S		4	3	1	0.0	0.0	0	0	1	0	0	0	1	0	1	0	0
Oct 31	@ Ind		IA		0	0	0	0.0	0.0	0	0	0	0	0	0	0	0	0	0	0
Nov 7	@ LAR		IA		0	0	0	0.0	0.0	0	0	0	0	0	0	0	0	0	0	0
Nov 14	NO		IA		0	0	0	0.0	0.0	0	0	0	0	0	0	0	0	0	0	0
Nov 21	Hou		IA		0	0	0	0.0	0.0	0	0	0	0	0	0	0	0	0	0	0
Nov 28	@ NE		IA		0	0	0	0.0	0.0	0	0	0	0	0	0	0	0	0	0	0
Dec 12	Jax		S		6	1	5	0.0	0.0	0	1	1	1	1	0	1	0	0	0	0
Dec 19	@ Pit		S		5	3	2	0.0	0.0	0	0	0	0	0	0	0	0	0	0	0
Dec 23	SF		S		7	5	2	0.0	0.0	0	0	0	0	0	0	0	1	0	0	0
Jan 2	Mia		S		1	1	0	0.0	0.0	0	0	0	0	0	0	0	0	0	0	0
Jan 9	@ Hou		р		1	1	0	0.0	0.0	0	1	0	0	0	0	0	0	0	0	0
2021 Totals		12	1	11	57	35	22	0.0	0.0	1	3	2	1	1	0	2	1	1	0	0
Jan 22	Cin		IA		0	0	0	0.0	0.0	0	0	0	0	0	0	0	0	0	0	0
Playoff Totals:		0	1	0	0	0	0	0.0	0.0	0	0	0	0	0	0	0	0	0	0	0
					ı															ı
CALEB FARLEY	` '	CD	,	CC	Tot	Colo		CKLES		OPP	TEI	No		CEPTIO		BD.		MBLES		CnT
Date Sept 12	Opp Ari	GP		GS	Tot 0	Solo	Asst 0	Sk	Yds	QBP 0	TFL	No	Yds	Lg 0	TD 0	PD O	FF 0	FR 0	Yds 0	SpT 0
Sept 12			p IA		0	0		0.0	0.0		0	0	0		0	0	0			
Sept 19	@ Sea					0	0	0.0		0	0		0	0	0	0		0	0	0
Sept 26	Ind		IA IA		0	0	0	0.0	0.0	0	0	0	0	0	0	0	0	0	0	0
Oct 3	@ NYJ				0	0	0	0.0	0.0	0	0	0	0	0	0	0	0	0	0	0
Oct 10	@ Jax		р		2	2	0	0.0	0.0	0	0	0	0	0	0	1	0	0	0	0
Oct 18	Buf		S		2	2	0	0.0	0.0	0	0	0	0	0	0	0	0	0	0	0
Oct 24	KC								Placed	on injure	a Reser	ve on O	ct. 19, 20	21						
Oct 31 Nov 7	@ Ind																			
	@ LAR																			
Nov 14	NO																			
Nov 21 Nov 28	Hou @ NE																			
Dec 12																				
Dec 12	Jax @ Pit																			
Dec 23	SF Mia																			
Jan 2	@ Hou																			
Jan 9 2021 Totals	@ Hou		,		4	4		0.0	0.0			_		^	•		0			0
Jan 22	Cin	3	,	1	4	4	0	0.0	0.0	0	0	0	0	0	0		0	0	0	0
Playoff Totals:		0	1	0	0	0	0	0.0	0.0	0	0	0	0	0	0	0	0	0	0	0
	. =				ı			=0				ı								ı
MATTHIAS FARI Date	Cpp	GP	1	GS	Tot	Solo	Asst	CKLES Sk	Yds	QBP	TFL	No	Yds	CEPTIO Lg	TD	PD	FF	MBLES FR	Yds	SpT
Sept 12	Ari	- 31	<u>,</u> р	- 55	0	0	0	0.0	0.0	0	0	0	0	0	0	0	0	0	0	0 0
•			Ρ		-		0	0.0	0.0	0	0	0	0	0	0	0	0	0	0	0
Sent 1U	@ \$65		n		0	0		U.U	0.0	U	U	-	U	U	U	U	U	U	U	U
	@ Sea		p		0	0		0.0	0.0	Λ	Λ	n	Λ	Ω	Ω	Λ	n	Λ	Λ	1
Sept 26	Ind		р		0	0	0	0.0	0.0	0	0	0	0	0	0	0	0	0	0	1
Sept 26 Oct 3	Ind @ NYJ		p p		0	0	0	0.0	0.0	0	0	0	0	0	0	0	0	0	0	1
Sept 26 Oct 3 Oct 10	Ind @ NYJ @ Jax		p p p		0 0	0 0	0 0 0	0.0	0.0	0	0	0	0	0	0	0	0	0	0	1 0
Sept 26 Oct 3 Oct 10 Oct 18	Ind @ NYJ @ Jax Buf		p p p		0 0 0	0 0 0 0	0 0 0 0	0.0 0.0 0.0	0.0 0.0 0.0	0 0 0	0 0 0	0 0	0 0 0	0 0 0	0 0 0	0 0 0	0 0 0	0 0 0	0 0 0	1 0 0
Sept 26 Oct 3 Oct 10 Oct 18 Oct 24	Ind @ NYJ @ Jax Buf KC		p p p p		0 0 0 0 3	0 0 0 0 0	0 0 0 0	0.0 0.0 0.0 0.0	0.0 0.0 0.0 0.0	0 0 0 0	0 0 0 0	0 0 0 0	0 0 0 0	0 0 0 0	0 0 0 0	0 0 0 0	0 0 0 1	0 0 0 1	0 0 0 0	1 0 0
Sept 26 Oct 3 Oct 10 Oct 18 Oct 24 Oct 31	Ind @ NYJ @ Jax Buf KC @ Ind		p p p p		0 0 0 0 3 0	0 0 0 0 0 2	0 0 0 0 0 1	0.0 0.0 0.0 0.0 0.0	0.0 0.0 0.0 0.0 0.0	0 0 0 0	0 0 0 0	0 0 0 0	0 0 0 0	0 0 0 0	0 0 0 0	0 0 0 0	0 0 0 1	0 0 0 1	0 0 0 0	1 0 0 0
Sept 26 Oct 3 Oct 10 Oct 18 Oct 24 Oct 31 Nov 7	Ind @ NYJ @ Jax Buf KC @ Ind @ LAR		p p p p p p		0 0 0 0 0 3 0	0 0 0 0 0 2 0	0 0 0 0 1 0	0.0 0.0 0.0 0.0 0.0 0.0	0.0 0.0 0.0 0.0 0.0 0.0	0 0 0 0 0	0 0 0 0 0	0 0 0 0 0	0 0 0 0 0	0 0 0 0 0	0 0 0 0 0	0 0 0 0 0	0 0 0 1 0 0	0 0 0 1 0	0 0 0 0 0	1 0 0 0 0
Sept 26 Oct 3 Oct 10 Oct 18 Oct 24 Oct 31 Nov 7 Nov 14	Ind @ NYJ @ Jax Buf KC @ Ind @ LAR NO		p p p p p p p		0 0 0 0 3 0 0	0 0 0 0 0 2 0 0	0 0 0 0 1 0 0	0.0 0.0 0.0 0.0 0.0 0.0	0.0 0.0 0.0 0.0 0.0 0.0 0.0	0 0 0 0 0 0	0 0 0 0 0 0	0 0 0 0 0 0	0 0 0 0 0 0	0 0 0 0 0 0	0 0 0 0 0 0	0 0 0 0 0 0	0 0 0 1 0 0	0 0 0 1 0 0	0 0 0 0 0 0	1 0 0 0 0 0 0
Sept 26 Oct 3 Oct 10 Oct 18 Oct 24 Oct 31 Nov 7 Nov 14 Nov 21	Ind @ NYJ @ Jax Buf KC @ Ind @ LAR NO Hou		p p p p p p p p		0 0 0 0 3 0 0	0 0 0 0 0 2 0 0 0	0 0 0 0 1 0 0 0	0.0 0.0 0.0 0.0 0.0 0.0 0.0	0.0 0.0 0.0 0.0 0.0 0.0 0.0	0 0 0 0 0 0	0 0 0 0 0 0	0 0 0 0 0 0	0 0 0 0 0 0 0	0 0 0 0 0 0	0 0 0 0 0 0	0 0 0 0 0 0	0 0 0 1 0 0 0	0 0 0 1 0 0 0	0 0 0 0 0 0	1 0 0 0 0 0 4 0
Sept 26 Oct 3 Oct 10 Oct 18 Oct 24 Oct 31 Nov 7 Nov 14 Nov 21 Nov 28	Ind @ NYJ @ Jax Buf KC @ Ind @ LAR NO Hou @ NE		p p p p p p p p p p p		0 0 0 0 3 0 0	0 0 0 0 0 2 0 0 0	0 0 0 0 1 0 0 0 0	0.0 0.0 0.0 0.0 0.0 0.0 0.0 0.0	0.0 0.0 0.0 0.0 0.0 0.0 0.0 0.0	0 0 0 0 0 0 0	0 0 0 0 0 0 0	0 0 0 0 0 0	0 0 0 0 0 0 0	0 0 0 0 0 0 0	0 0 0 0 0 0 0	0 0 0 0 0 0 0	0 0 0 1 0 0 0 0	0 0 0 1 0 0 0	0 0 0 0 0 0 0	1 0 0 0 0 0 4 0 2
Sept 26 Oct 3 Oct 10 Oct 18 Oct 24 Oct 31 Nov 7 Nov 14 Nov 21 Nov 28 Dec 12	Ind @ NYJ @ Jax Buf KC @ Ind @ LAR NO Hou @ NE Jax		p p p p p p p p p p p p p p p		0 0 0 0 0 3 0 0 0 0	0 0 0 0 0 2 0 0 0 0	0 0 0 0 1 0 0 0 0	0.0 0.0 0.0 0.0 0.0 0.0 0.0 0.0 0.0	0.0 0.0 0.0 0.0 0.0 0.0 0.0 0.0	0 0 0 0 0 0 0	0 0 0 0 0 0 0 0	0 0 0 0 0 0 0	0 0 0 0 0 0 0	0 0 0 0 0 0 0	0 0 0 0 0 0 0	0 0 0 0 0 0 0 0	0 0 0 1 0 0 0 0	0 0 0 1 0 0 0 0	0 0 0 0 0 0 0	1 0 0 0 0 0 4 0 2
Sept 26 Oct 3 Oct 10 Oct 18 Oct 24 Oct 31 Nov 7 Nov 14 Nov 21 Nov 28 Dec 12 Dec 19	Ind @ NYJ @ Jax Buf KC @ Ind @ LAR NO Hou @ NE Jax @ Pit		p p p p p p p p p p p p p p p p p p p		0 0 0 0 3 0 0 0 0 0	0 0 0 0 0 2 0 0 0 0 0	0 0 0 0 1 0 0 0 0 0	0.0 0.0 0.0 0.0 0.0 0.0 0.0 0.0 0.0 0.0	0.0 0.0 0.0 0.0 0.0 0.0 0.0 0.0 0.0	0 0 0 0 0 0 0 0	0 0 0 0 0 0 0 0 0	0 0 0 0 0 0 0 0	0 0 0 0 0 0 0 0	0 0 0 0 0 0 0 0 0	0 0 0 0 0 0 0 0 0	0 0 0 0 0 0 0 0	0 0 0 1 0 0 0 0 0	0 0 0 1 0 0 0 0 0	0 0 0 0 0 0 0 0	1 0 0 0 0 0 4 0 2 0
Sept 26 Oct 3 Oct 10 Oct 18 Oct 24 Oct 31 Nov 7 Nov 14 Nov 21 Nov 28 Dec 12 Dec 19 Dec 23	Ind @ NYJ @ Jax Buf KC @ Ind @ LAR NO Hou @ NE Jax @ Pit SF		p p p p p p p p p p p p p p p p p p p		0 0 0 0 0 3 0 0 0 0 0	0 0 0 0 0 2 0 0 0 0 0	0 0 0 0 1 0 0 0 0 0 0	0.0 0.0 0.0 0.0 0.0 0.0 0.0 0.0 0.0 0.0	0.0 0.0 0.0 0.0 0.0 0.0 0.0 0.0 0.0 0.0	0 0 0 0 0 0 0 0 0	0 0 0 0 0 0 0 0 0	0 0 0 0 0 0 0 0 0	0 0 0 0 0 0 0 0 0	0 0 0 0 0 0 0 0 0	0 0 0 0 0 0 0 0 0	0 0 0 0 0 0 0 0 0	0 0 0 1 0 0 0 0 0 0	0 0 0 1 0 0 0 0 0 0	0 0 0 0 0 0 0 0 0	1 0 0 0 0 0 4 0 2 0 1
Sept 26 Oct 3 Oct 10 Oct 18 Oct 24 Oct 31 Nov 7 Nov 14 Nov 21 Nov 28 Dec 12 Dec 19 Dec 23 Jan 2	Ind @ NYJ @ Jax Buf KC @ Ind @ LAR NO Hou @ NE Jax @ Pit SF Mia		p p p p p p p p p p p p p p p p p p p		0 0 0 0 0 3 0 0 0 0 0 0	0 0 0 0 0 2 0 0 0 0 0 0 0	0 0 0 0 1 1 0 0 0 0 0 0 0	0.0 0.0 0.0 0.0 0.0 0.0 0.0 0.0 0.0 0.0	0.0 0.0 0.0 0.0 0.0 0.0 0.0 0.0 0.0 0.0	0 0 0 0 0 0 0 0 0	0 0 0 0 0 0 0 0 0	0 0 0 0 0 0 0 0 0	0 0 0 0 0 0 0 0 0 0	0 0 0 0 0 0 0 0 0 0	0 0 0 0 0 0 0 0 0	0 0 0 0 0 0 0 0 0 0	0 0 0 1 0 0 0 0 0 0	0 0 0 1 0 0 0 0 0 0	0 0 0 0 0 0 0 0 0 0	1 0 0 0 0 4 0 2 0 1 0
Sept 19 Sept 26 Oct 3 Oct 10 Oct 18 Oct 24 Oct 31 Nov 7 Nov 14 Nov 21 Nov 28 Dec 12 Dec 19 Dec 23 Jan 2 Jan 9	Ind @ NYJ @ Jax Buf KC @ Ind @ LAR NO Hou @ NE Jax @ Pit SF		p p p p p p p p p p p p p p p p p p p		0 0 0 0 0 3 0 0 0 0 0 0 0 0 1 0 0	0 0 0 0 0 2 0 0 0 0 0 0 0 0	0 0 0 0 1 0 0 0 0 0 0 0	0.0 0.0 0.0 0.0 0.0 0.0 0.0 0.0 0.0 0.0	0.0 0.0 0.0 0.0 0.0 0.0 0.0 0.0 0.0 0.0	0 0 0 0 0 0 0 0 0 0 0	0 0 0 0 0 0 0 0 0 0	0 0 0 0 0 0 0 0 0 0 0	0 0 0 0 0 0 0 0 0 0 0	0 0 0 0 0 0 0 0 0 0 0	0 0 0 0 0 0 0 0 0 0 0	0 0 0 0 0 0 0 0 0 0 0	0 0 0 1 0 0 0 0 0 0 0 0 0	0 0 0 1 0 0 0 0 0 0 0 0	0 0 0 0 0 0 0 0 0 0 0	1 0 0 0 0 4 0 2 0 1 0 0 2
Sept 26 Oct 3 Oct 10 Oct 18 Oct 24 Oct 31 Nov 7 Nov 14 Nov 21 Nov 28 Dec 12 Dec 19 Dec 23 Jan 2 Jan 9 2021 Totals	Ind ® NYJ ® Jax Buf KC ® Ind ® LAR NO Hou ® NE Jax ® Pit SF Mia ® Hou	17	p p p p p p p p p p p p p p p p p p p	0	0 0 0 0 3 0 0 0 0 0 0 0 1 0 0 0	0 0 0 0 0 2 0 0 0 0 0 0 0 0 0 0 0 1 0 0 0 0	0 0 0 0 1 0 0 0 0 0 0 0 0 0	0.0 0.0 0.0 0.0 0.0 0.0 0.0 0.0 0.0 0.0	0.0 0.0 0.0 0.0 0.0 0.0 0.0 0.0 0.0 0.0	0 0 0 0 0 0 0 0 0 0 0 0 0	0 0 0 0 0 0 0 0 0 0 0	0 0 0 0 0 0 0 0 0 0 0 0	0 0 0 0 0 0 0 0 0 0 0 0	0 0 0 0 0 0 0 0 0 0 0 0	0 0 0 0 0 0 0 0 0 0 0 0	0 0 0 0 0 0 0 0 0 0 0 0	0 0 0 1 0 0 0 0 0 0 0 0 0 0 0	0 0 0 1 0 0 0 0 0 0 0 0 0	0 0 0 0 0 0 0 0 0 0 0 0	1 0 0 0 0 0 4 0 2 0 1 0 0 2
Sept 26 Oct 3 Oct 10 Oct 18 Oct 24 Oct 31 Nov 7 Nov 14 Nov 21 Nov 28 Dec 12 Dec 19 Dec 23 Jan 2 Jan 9	Ind @ NYJ @ Jax Buf KC @ Ind @ LAR NO Hou @ NE Jax @ Pit SF Mia	17	p p p p p p p p p p p p p p p p p p p	0	0 0 0 0 0 3 0 0 0 0 0 0 0 0 1 0 0	0 0 0 0 0 2 0 0 0 0 0 0 0 0	0 0 0 0 1 0 0 0 0 0 0 0	0.0 0.0 0.0 0.0 0.0 0.0 0.0 0.0 0.0 0.0	0.0 0.0 0.0 0.0 0.0 0.0 0.0 0.0 0.0 0.0	0 0 0 0 0 0 0 0 0 0 0	0 0 0 0 0 0 0 0 0 0	0 0 0 0 0 0 0 0 0 0 0	0 0 0 0 0 0 0 0 0 0 0	0 0 0 0 0 0 0 0 0 0 0	0 0 0 0 0 0 0 0 0 0 0	0 0 0 0 0 0 0 0 0 0 0	0 0 0 1 0 0 0 0 0 0 0 0 0	0 0 0 1 0 0 0 0 0 0 0 0	0 0 0 0 0 0 0 0 0 0 0	1 0 0 0 0 4 0 2 0 1 0 0 2

2021 TITANS GAME-BY-GAME INDIVIDUAL DEFENSIVE STATISTICS INTERCEPTIONS . . . FUMBLES . . . KRISTIAN FULTON (CB) TACKLES ... GP ORP TFL TD ΡD FF FR Yds Date Opp GS Tot Solo Asst Sk Yds No Yds Lg SpT S 0.0 0.0 Sept 12 Ari S Sept 19 @ Sea 0.0 0.0 S 0.0 0.0 Sept 26 Ind S Oct 3 @ NYJ 0.0 0.0 Oct 10 @ Jax S 0.0 0.0 Buf Placed on Injured Reserve on Oct. 18, 2021 Oct 18 Oct 24 KC. Oct 31 @ Ind @ LAR Nov 7 Nov 14 NO S 0.0 0.0 S 0.0 0.0 Hou Nov 21 @ NE S 0.0 0.0 Nov 28 Dec 12 Jax S 0.0 0.0 @ Pit S Dec 19 0.0 0.0 SF S Dec 23 0.0 0.0 Jan 2 Mia S 0.0 0.0 Jan 9 @ Hou S 0.0 0.0 / 2021 Totals 0.0 0.0 Cin 0.0 0.0 Jan 22 S **Playoff Totals:** 0.0 0.0 FUMBLES... AMANI HOOKER (S) TACKLES . . . INTERCEPTIONS . . . GP Date Opp GS Tot Solo Asst Sk Yds QBP TFL No Yds Lg TD PD FF FR Yds SpT S Sept 12 Ari 0.0 0.0 Placed on Injured Reserve on Sept. 15, 2021 @ Sea Sept 19 Sept 26 Ind Oct 3 @ NYJ Oct 10 @ Jax Oct 18 Buf S 0.0 0.0 Oct 24 KC IΑ 0.0 0.0 Oct 31 @ Ind S 0.0 0.0 Nov 7 @ LAR S 0.0 0.0 S Nov 14 NO 0.0 0.0 S 0.0 Hou 0.0 Nov 21 @ NE S Nov 28 0.0 0.0 Jax S 0.0 0.0 Dec 12 S Dec 19 @ Pit 0.0 0.0 S Dec 23 SF 0.0 0.0 Jan 2 Mia S 0.0 0.0 Jan 9 @ Hou S 0.0 0.0 2021 Totals 0.0 0.0 Cin S Jan 22 0.0 0.0 Playoff Totals: 0.0 0.0 **CHRIS JACKSON (DB) TACKLES** INTERCEPTIONS . . . **FUMBLES** Date Opp GP GS Tot Solo Asst Sk Yds QBP TFL No Yds Lg TD PD FF FR Yds SpT IA 0.0 0.0 Ω Sept 12 Ari Sept 19 @ Sea р 0.0 0.0 Sept 26 Ind S 0.0 0.0 Oct 3 @ NYJ 0.0 0.0 р Oct 10 @ Jax 0.0 0.0 р Oct 18 Buf 0.0 0.0 р Oct 24 KC IΑ 0.0 0.0 Oct 31 @ Ind 0.0 0.0 р Nov 7 @ LAR S 0.0 0.0 NO Nov 14 р 0.0 0.0 O Nov 21 Нои S 0.0 0.0 Placed on Injured Reserve on Nov. 23, 2021 @ NF Nov 28 Jax Dec 12 Dec 19 @ Pit Dec 23 SF р 0.0 0.0 Mia 0.0 0.0 Jan 2 р Jan 9 @ Hou 0.0 0.0 р 2021 Totals / 0.0 0.0 Jan 22 Cin р 0.0 0.0 Playoff Totals: 0.0 0.0

2021 TITANS GAME-BY-GAME INDIVIDUAL DEFENSIVE STATISTICS

JACKRABBIT JE	ENKINS (CB)						TA	CKLES					INTER	CEPTIO	NS		FU	MBLES		
Date	Орр	GP	1	GS	Tot	Solo	Asst	Sk	Yds	QBP	TFL	No	Yds	Lg	TD	PD	FF	FR	Yds	Sp
Sept 12	Ari		S		8	8	0	0.0	0.0	0	0	0	0	0	0	0	0	0	0	0
Sept 19	@ Sea		S		6	4	2	0.0	0.0	0	0	0	0	0	0	1	0	0	0	0
Sept 26	Ind		S		4	2	2	0.0	0.0	0	0	0	0	0	0	1	0	0	0	0
Oct 3	@ NYJ		S		3	3	0	0.0	0.0	0	0	0	0	0	0	0	1	0	0	0
Oct 10	@ Jax		S		3	2	1	0.0	0.0	0	0	0	0	0	0	0	0	0	0	0
Oct 18	Buf		S		3	3	0	0.0	0.0	0	0	0	0	0	0	0	0	0	0	0
Oct 24	KC		S		3	3	0	0.0	0.0	0	0	0	0	0	0	0	0	0	0	0
Oct 31	@ Ind		S		4	3	1	0.0	0.0	0	0	0	0	0	0	0	0	0	0	0
Nov 7	@ LAR		S		5	1	4	0.0	0.0	0	0	0	0	0	0	1	0	0	0	0
Nov 14	NO		S		4	2	2	0.0	0.0	0	0	0	0	0	0	1	0	0	0	0
Nov 21	Hou		IA		0	0	0	0.0	0.0	0	0	0	0	0	0	0	0	0	0	0
Nov 28	@ NE		S		4	2	2	0.0	0.0	0	0	0	0	0	0	0	0	0	0	0
Dec 12	Jax		IA		0	0	0	0.0	0.0	0	0	0	0	0	0	0	0	0	0	0
Dec 19	@ Pit		IA		0	0	0	0.0	0.0	0	0	0	0	0	0	0	0	0	0	0
Dec 23	SF		р		1	0	1	0.0	0.0	0	0	1	0	0	0	1	0	0	0	0
Jan 2	Mia		S		4	4	0	0.0	0.0	0	0	0	0	0	0	1	0	0	0	0
Jan 9	@ Hou		S		3	2	1	0.0	0.0	0	0	0	0	0	0	0	0	0	0	0
2021 Totals		14	1	13	55	39	16	0.0	0.0	0	0	1	0	0	0	6	1	0	0	0
Jan 22	Cin		S		2	1	1	0.0	0.0	0	0	0	0	0	0	1	0	0	0	0
Playoff Totals:		1	1	1	2	1	1	0.0	0.0	0	0	0	0	0	0	1	0	0	0	0

CHRIS JONES (CB)				1		TA	CKLES					INTER	CEPTIO	NS		FU	MBLES		
Date	Орр	GP	1	GS	Tot	Solo	Asst	Sk	Yds	QBP	TFL	No	Yds	Lg	TD	PD	FF	FR	Yds	SpT
Sept 12	Ari		PS		0	0	0	0.0	0.0	0	0	0	0	0	0	0	0	0	0	0
Sept 19	@ Sea		PS		0	0	0	0.0	0.0	0	0	0	0	0	0	0	0	0	0	0
Sept 26	Ind		PS		0	0	0	0.0	0.0	0	0	0	0	0	0	0	0	0	0	0
Oct 3	@ NYJ		PS		0	0	0	0.0	0.0	0	0	0	0	0	0	0	0	0	0	0
Oct 10	@ Jax		PS		0	0	0	0.0	0.0	0	0	0	0	0	0	0	0	0	0	0
Oct 18	Buf		PS		0	0	0	0.0	0.0	0	0	0	0	0	0	0	0	0	0	0
Oct 24	KC		р		1	1	0	0.0	0.0	0	0	0	0	0	0	0	0	0	0	0
Oct 31	@ Ind		PS		0	0	0	0.0	0.0	0	0	0	0	0	0	0	0	0	0	0
Nov 7	@ LAR		р		1	1	0	0.0	0.0	0	0	0	0	0	0	0	0	0	0	0
Nov 14	NO		р		0	0	0	0.0	0.0	0	0	0	0	0	0	0	0	0	0	1
Nov 21	Hou		р		1	1	0	0.0	0.0	0	0	0	0	0	0	1	0	0	0	0
Nov 28	@ NE		р		1	1	0	0.0	0.0	0	0	0	0	0	0	0	0	0	0	0
Dec 12	Jax		р		2	1	1	0.0	0.0	0	0	0	0	0	0	0	0	0	0	0
Dec 19	@ Pit		р		0	0	0	0.0	0.0	0	0	0	0	0	0	0	0	0	0	0
Dec 23	SF		IA		0	0	0	0.0	0.0	0	0	0	0	0	0	0	0	0	0	0
Jan 2	Mia		IA		0	0	0	0.0	0.0	0	0	0	0	0	0	0	0	0	0	0
Jan 9	@ Hou		PS		0	0	0	0.0	0.0	0	0	0	0	0	0	0	0	0	0	0
2021 Totals		7	1	0	6	5	1	0.0	0.0	0	0	0	0	0	0	1	0	0	0	1
Jan 22	Cin		DNP		0	0	0	0.0	0.0	0	0	0	0	0	0	0	0	0	0	0
Playoff Totals:		0	1	0	0	0	0	0.0	0.0	0	0	0	0	0	0	0	0	0	0	0

JOE JONES (LB))						TA	CKLES					INTER	CEPTIO	NS		FU	MBLES		
Date	Орр	GP	1	GS	Tot	Solo	Asst	Sk	Yds	QBP	TFL	No	Yds	Lg	TD	PD	FF	FR	Yds	SpT
Sept 12	Ari				•				Signe	d by the	Titans o	n Sept.	14, 2021				,			
Sept 19	@ Sea		PS		0	0	0	0.0	0.0	0	0	0	0	0	0	0	0	0	0	0
Sept 26	Ind		PS		0	0	0	0.0	0.0	0	0	0	0	0	0	0	0	0	0	0
Oct 3	@ NYJ		PS		0	0	0	0.0	0.0	0	0	0	0	0	0	0	0	0	0	0
Oct 10	@ Jax		р		0	0	0	0.0	0.0	1	0	0	0	0	0	0	0	0	0	3
Oct 18	Buf		р		0	0	0	0.0	0.0	0	0	0	0	0	0	0	0	0	0	0
Oct 24	KC		р		0	0	0	0.0	0.0	0	0	0	0	0	0	0	0	0	0	0
Oct 31	@ Ind		р		0	0	0	0.0	0.0	0	0	0	0	0	0	0	0	0	0	2
Nov 7	@ LAR		р		0	0	0	0.0	0.0	0	0	0	0	0	0	0	0	0	0	0
Nov 14	NO		р		0	0	0	0.0	0.0	1	0	0	0	0	0	0	0	0	0	0
Nov 21	Hou		р		0	0	0	0.0	0.0	0	0	0	0	0	0	0	0	0	0	0
Nov 28	@ NE		R/C		0	0	0	0.0	0.0	0	0	0	0	0	0	0	0	0	0	0
Dec 12	Jax		р		0	0	0	0.0	0.0	0	0	0	0	0	0	0	0	0	0	0
Dec 19	@ Pit		IA		0	0	0	0.0	0.0	0	0	0	0	0	0	0	0	0	0	0
Dec 23	SF		IA		0	0	0	0.0	0.0	0	0	0	0	0	0	0	0	0	0	0
Jan 2	Mia		р		1	0	1	0.0	0.0	0	0	0	0	0	0	0	0	0	0	0
Jan 9	@ Hou		PS		0	0	0	0.0	0.0	0	0	0	0	0	0	0	0	0	0	0
2021 Totals		9	1	0	1	0	1	0.0	0.0	2	0	0	0	0	0	0	0	0	0	5
Jan 22	Cin		PS		0	0	0	0.0	0.0	0	0	0	0	0	0	0	0	0	0	0
Playoff Totals:		0	1	0	0	0	0	0.0	0.0	0	0	0	0	0	0	0	0	0	0	0

2021 TITANS GAME-BY-GAME INDIVIDUAL DEFENSIVE STATISTICS

NAQUAN JONES	S (DT)						TA	CKLES					INTER	CEPTIO	NS		FU	MBLES		
Date	Орр	GP	1	GS	Tot	Solo	Asst	Sk	Yds	QBP	TFL	No	Yds	Lg	TD	PD	FF	FR	Yds	SpT
Sept 12	Ari		PS		0	0	0	0.0	0.0	0	0	0	0	0	0	0	0	0	0	0
Sept 19	@ Sea		PS		0	0	0	0.0	0.0	0	0	0	0	0	0	0	0	0	0	0
Sept 26	Ind		IA		0	0	0	0.0	0.0	0	0	0	0	0	0	0	0	0	0	0
Oct 3	@ NYJ		р		0	0	0	0.0	0.0	0	0	0	0	0	0	0	0	0	0	0
Oct 10	@ Jax		р		0	0	0	0.0	0.0	0	0	0	0	0	0	0	0	0	0	0
Oct 18	Buf		р		3	3	0	0.0	0.0	0	0	0	0	0	0	0	0	0	0	0
Oct 24	KC		р		3	0	3	0.0	0.0	0	0	0	0	0	0	0	0	0	0	0
Oct 31	@ Ind		р		3	3	0	0.0	0.0	0	0	0	0	0	0	0	0	0	0	0
Nov 7	@ LAR		р		2	1	1	0.0	0.0	0	0	0	0	0	0	0	0	0	0	0
Nov 14	NO		S		1	1	0	1.0	7.0	1	1	0	0	0	0	0	0	0	0	0
Nov 21	Hou		р		3	2	1	0.0	0.0	0	1	0	0	0	0	0	0	0	0	0
Nov 28	@ NE		р		1	0	1	0.5	5.0	1	0	0	0	0	0	0	0	0	0	0
Dec 12	Jax		S		2	0	2	0.0	0.0	0	0	0	0	0	0	0	0	0	0	0
Dec 19	@ Pit		S		4	3	1	1.0	5.0	1	2	0	0	0	0	0	0	0	0	0
Dec 23	SF		S		5	3	2	0.0	0.0	1	0	0	0	0	0	1	0	0	0	0
Jan 2	Mia		S		2	2	0	0.0	0.0	0	0	0	0	0	0	1	0	0	0	0
Jan 9	@ Hou		IA		0	0	0	0.0	0.0	0	0	0	0	0	0	0	0	0	0	0
2021 Totals		13	1	5	29	18	11	2.5	17.0	4	4	0	0	0	0	2	0	0	0	0
Jan 22	Cin		S		2	0	2	0.5	1.5	2	0	0	0	0	0	0	0	0	0	0
Playoff Totals:		1	1	1	2	0	2	0.5	1.5	2	0	0	0	0	0	0	0	0	0	0

HAROLD LANDE	RY III (OLB)						TA	CKLES					INTER	CEPTIO	NS		FU	MBLES		
Date	Орр	GP	1	GS	Tot	Solo	Asst	Sk	Yds	QBP	TFL	No	Yds	Lg	TD	PD	FF	FR	Yds	SpT
Sept 12	Ari		S		3	3	0	1.0	2.0	5	1	0	0	0	0	0	0	0	0	0
Sept 19	@ Sea		S		7	4	3	0.0	0.0	1	0	0	0	0	0	0	0	0	0	0
Sept 26	Ind		S		4	1	3	0.5	5.0	12	0	0	0	0	0	0	0	0	0	0
Oct 3	@ NYJ		S		7	5	2	1.0	8.0	5	3	0	0	0	0	0	0	0	0	0
Oct 10	@ Jax		S		7	6	1	2.0	17.0	3	2	0	0	0	0	0	0	0	0	0
Oct 18	Buf		S		8	5	3	2.0	11.0	2	1	0	0	0	0	0	0	0	0	0
Oct 24	KC		S		1	1	0	1.0	8.0	3	1	0	0	0	0	0	0	0	0	0
Oct 31	@ Ind		S		5	4	1	1.0	7.0	4	1	0	0	0	0	0	1	0	0	0
Nov 7	@ LAR		S		5	3	2	0.5	3.0	4	0	0	0	0	0	0	0	0	0	0
Nov 14	NO		S		5	4	1	1.0	3.0	1	1	0	0	0	0	0	0	0	0	0
Nov 21	Hou		S		5	5	0	0.0	0.0	1	2	0	0	0	0	0	0	0	0	0
Nov 28	@ NE		S		3	2	1	0.0	0.0	0	0	0	0	0	0	0	0	0	0	0
Dec 12	Jax		S		3	2	1	1.0	8.0	2	1	0	0	0	0	0	0	0	0	0
Dec 19	@ Pit		S		2	2	0	0.0	0.0	1	0	0	0	0	0	0	0	0	0	0
Dec 23	SF		S		3	1	2	0.0	0.0	1	0	0	0	0	0	0	0	0	0	0
Jan 2	Mia		S		3	1	2	1.0	8.0	2	1	0	0	0	0	0	0	0	0	0
Jan 9	@ Hou		S		4	3	1	0.0	0.0	2	0	0	0	0	0	0	0	0	0	0
2021 Totals		17	1	17	75	52	23	12.0	80.0	49	14	0	0	0	0	0	1	0	0	0
Jan 22	Cin		S		6	3	3	1.5	11.5	5	1	0	0	0	0	0	0	0	0	0
Playoff Totals:		1	1	1	6	3	3	1.5	11.5	5	1	0	0	0	0	0	0	0	0	0

DAVID LONG JR	. (ILB)						TA	CKLES					INTER	CEPTIO	NS		FU	MBLES		
Date	Орр	GP	1	GS	Tot	Solo	Asst	Sk	Yds	QBP	TFL	No	Yds	Lg	TD	PD	FF	FR	Yds	SpT
Sept 12	Ari		IA		0	0	0	0.0	0.0	0	0	0	0	0	0	0	0	0	0	0
Sept 19	@ Sea		S		6	2	4	0.0	0.0	0	1	0	0	0	0	0	0	0	0	0
Sept 26	Ind		S		8	5	3	0.0	0.0	2	1	0	0	0	0	0	0	0	0	0
Oct 3	@ NYJ		S		3	2	1	0.0	0.0	0	0	0	0	0	0	0	0	0	0	0
Oct 10	@ Jax		S		12	10	2	0.0	0.0	0	1	0	0	0	0	0	0	0	0	0
Oct 18	Buf		S		14	9	5	0.0	0.0	0	0	0	0	0	0	0	0	0	0	0
Oct 24	KC		S		8	6	2	0.0	0.0	0	1	0	0	0	0	2	0	0	0	0
Oct 31	@ Ind		S		9	6	3	0.0	0.0	2	0	0	0	0	0	1	0	0	0	0
Nov 7	@ LAR		S		6	2	4	0.0	0.0	2	0	1	6	6	0	2	0	0	0	0
Nov 14	NO		IA		0	0	0	0.0	0.0	0	0	0	0	0	0	0	0	0	0	0
Nov 21	Hou		IA		0	0	0	0.0	0.0	0	0	0	0	0	0	0	0	0	0	0
Nov 28	@ NE		IA		0	0	0	0.0	0.0	0	0	0	0	0	0	0	0	0	0	0
Dec 12	Jax		IA		0	0	0	0.0	0.0	0	0	0	0	0	0	0	0	0	0	0
Dec 19	@ Pit		IA		0	0	0	0.0	0.0	0	0	0	0	0	0	0	0	0	0	0
Dec 23	SF		IA		0	0	0	0.0	0.0	0	0	0	0	0	0	0	0	0	0	0
Jan 2	Mia		р		4	2	2	0.0	0.0	0	0	1	0	0	0	1	0	0	0	0
Jan 9	@ Hou		S		5	2	3	0.0	0.0	0	0	0	0	0	0	0	0	0	0	0
2021 Totals		10	1	9	75	46	29	0.0	0.0	6	4	2	6	6	0	6	0	0	0	0
Jan 22	Cin		S		8	6	2	1.0	0.0	1	1	0	0	0	0	0	0	0	0	0
Playoff Totals:		1	1	1	8	6	2	1.0	0.0	1	1	0	0	0	0	0	0	0	0	0

2021 TITANS GAME-BY-GAME INDIVIDUAL DEFENSIVE STATISTICS TACKLES ... **GREG MABIN (CB)** INTERCEPTIONS ... FUMBLES . . . FF FR Yds Date Opp GP GS Tot Solo Asst Sk Yds QBP TFL No Yds Lg TD PD SpT Sept 12 Ari Sept 19 @ Sea Sept 26 Ind Oct 3 @ NYJ Oct 10 @ Jax Buf Signed to the Titans active roster from the Arizona Cardinals practice squad on Oct. 20, 2021 Oct 18 Oct 24 KC S 0.0 0.0 Ω Ω Oct 31 @ Ind S 0.0 0.0 @ LAR IΑ Nov 7 0.0 0.0 IΑ Nov 14 NO 0.0 0.0 IΑ Hou 0.0 0.0 Nov 21 @ NE IΑ 0.0 0.0 Nov 28 Dec 12 Jax 0.0 0.0 р @ Pit Dec 19 0.0 0.0 р SF Dec 23 р 0.0 0.0 Jan 2 Mia IΑ 0.0 0.0 Jan 9 @ Hou IΑ 0.0 0.0 / 2021 Totals 0.0 0.0 Cin R/C 0.0 Jan 22 0.0 **Playoff Totals:** 0.0 0.0 INTERCEPTIONS ... **ELIJAH MOLDEN (CB) TACKLES** FUMBLES GP TFL Date Opp GS Tot Solo Asst Sk Yds QBP No Yds Lg TD PD FF FR Yds SpT Sept 12 Ari р 0.0 0.0 @ Sea 0.0 0.0 Sept 19 р 0.0 0.0 Sept 26 Ind р Oct 3 @ NYJ 0.0 0.0 р Oct 10 @ Jax 0.0 0.0 р Oct 18 Buf S 0.0 0.0 KC S 0.0 0.0 Oct 24 Oct 31 @ Ind S 0.0 0.0 2t Nov 7 @ LAR S 0.0 0.0 Nov 14 NO р 0.0 0.0 Hou 0.0 0.0 Nov 21 n @ NE S Nov 28 0.0 0.0 Jax S 0.0 0.0 Dec 12 Dec 19 @ Pit р 0.0 0.0 R/C Dec 23 SF 0.0 0.0 Jan 2 Mia S 0.0 0.0 Jan 9 @ Hou 0.0 0.0 р 2021 Totals 0.0 0.0 2t S Jan 22 Cin 0.0 0.0 Playoff Totals: 0.0 O 0.0 INTERCEPTIONS ... LARRELL MURCHISON (DL) **TACKLES FUMBLES** Date Opp GP GS Tot Solo Asst Sk Yds QBP TFL No Yds Lg TD PD FF FR Yds SpT S Ω 0.0 0.0 Ω Ω Sept 12 Ari S Sept 19 @ Sea 0.0 0.0 Sept 26 Ind 0.0 0.0 р Oct 3 @ NYJ Placed on Injured Reserve on Oct. 1, 2021 Oct 10 @ Jax Oct 18 Buf Oct 24 KC р 0.0 0.0 Oct 31 @ Ind 0.0 0.0 р Nov 7 @ LAR р 0.0 0.0 NO Nov 14 S 0.0 0.0 S Nov 21 Нои 0.0 0.0 @ NF n 0.0 0.0 n Nov 28 р 0.0 0.0 Dec 12 Jax р Dec 19 @ Pit IΑ 0.0 0.0 Dec 23 SF IΑ 0.0 0.0 Mia IΑ 0.0 0.0 Jan 2 Jan 9 @ Hou S 0.0 0.0

0.0

0.0

0.0

2021 Totals

Playoff Totals:

Jan 22

Cin

/

IΑ

/

0.0

0.0

0.0

	20	121 T	ITA	NS	GAM	E-B	Y-GA	ME	INDI	VIDL	JAL	1133	ENSI	VE S	TAT	IST)	CS			
KYLE PEKO (DT)					l			CKLES						CEPTIO				MBLES		
Date	, Opp	GP	1	GS	Tot	Solo	Asst	Sk	Yds	QBP	TFL	No	Yds	Lg	TD	PD	FF	FR	Yds	SpT
Sept 12	Ari						71001					-110								- Op.
Sept 19	@ Sea																			
Sept 26	Ind																			
Oct 3	@ NYJ																			
Oct 10	@ Jax		D0		۱ ۵	^	•						on Oct. 13		^	^	١ ،	0	^	
Oct 18 Oct 24	Buf KC		PS PS		0	0	0	0.0	0.0	0	0	0	0	0	0	0	0	0	0	0
Oct 31	@ Ind		PS		0	0	0	0.0	0.0	0	0	0	0	0	0	0	0	0	0	0
Nov 7	@ LAR		PS		0	0	0	0.0	0.0	0	0	0	0	0	0	0	0	0	0	0
Nov 14	NO		р		3	1	2	0.0	0.0	1	0	0	0	0	0	0	0	0	0	0
Nov 21	Hou		р		0	0	0	0.0	0.0	0	0	0	0	0	0	0	0	0	0	0
Nov 28	@ NE		S		0	0	0	0.0	0.0	0	0	0	0	0	0	0	0	0	0	0
Dec 12	Jax		р		0	0	0	0.0	0.0	1	0	0	0	0	0	0	0	0	0	0
Dec 19	@ Pit		S		1	1	0	0.0	0.0	1	0	0	0	0	0	0	0	0	0	0
Dec 23 Jan 2	SF Mia		р		2	2	0	0.0	0.0 2.0	0	0	0	0	0	0	0	0	0	0	0
Jan 9	@ Hou		p S		2	2	0	1.0	3.0	1	2	0	0	0	0	0	0	0	0	0
2021 Totals	@ 110u	8	1	3	10	7	3	2.0	5.0	5	2	0	0	0	0	0	1	0	0	0
Jan 22	Cin		р		2	0	2	0.5	3.5	1	0	0	0	0	0	0	0	0	0	0
Playoff Totals:		1	1	0	2	0	2	0.5	3.5	1	0	0	0	0	0	0	0	0	0	0
MONTY RICE (IL	В)						TA	CKLES					INTER	CEPTIO	NS		l FU	MBLES		i i
Date	Opp	GP	1	GS	Tot	Solo	Asst	Sk	Yds	QBP	TFL	No	Yds	Lg	TD	PD	FF	FR	Yds	SpT
Sept 12	Ari		р		2	1	1	0.0	0.0	0	0	0	0	0	0	0	0	0	0	0
Sept 19	@ Sea		р		0	0	0	0.0	0.0	0	0	0	0	0	0	0	0	0	0	0
Sept 26	Ind		р		0	0	0	0.0	0.0	0	0	0	0	0	0	0	0	0	0	0
Oct 3	@ NYJ		р		0	0	0	0.0	0.0	0	0	0	0	0	0	0	0	0	0	1
Oct 10	@ Jax		р		0	0	0	0.0	0.0	0	0	0	0	0	0	0	0	0	0	0
Oct 18 Oct 24	Buf KC		IA IA		0	0	0	0.0	0.0	0	0	0	0	0	0	0	0	0	0	0
Oct 31	@ Ind		S		7	4	3	0.0	0.0	0	0	0	0	0	0	1	0	0	0	0
Nov 7	@ LAR		р		0	0	0	0.0	0.0	0	0	0	0	0	0	0	0	0	0	2
Nov 14	NO		S		10	6	4	0.0	0.0	0	0	0	0	0	0	0	0	0	0	1
Nov 21	Hou		S		7	3	4	0.0	0.0	0	0	0	0	0	0	0	0	0	0	1
Nov 28	@ NE		S		4	1	3	0.0	0.0	0	0	0	0	0	0	0	0	0	0	1
Dec 12	Jax								Placed o	on Injure	d Reserv	e on No	ov. 30, 20	21						
Dec 19	@ Pit																			
Dec 23 Jan 2	SF Mia																			
Jan 9	@ Hou																			
2021 Totals		10	1	4	30	15	15	0.0	0.0	0	0	0	0	0	0	1	0	0	0	6
Jan 22 Playoff Totals:	Cin	0	1	0	0	0	0	0.0	0.0	0	0	0	0	0	0	0	0	0	0	0
DERICK ROBER	SON (OLP)						TA	CKLES					INTER	CEPTIO	Me			MBLES		
Date	Opp	GP	1	GS	Tot	Solo	Asst	Sk	Yds	QBP	TFL	No	Yds	Lg	TD	PD	FF	FR	Yds	SpT
Sept 12	Ari		<u>,</u> р		3	2	1	0.0	0.0	0	0	0	0	0	0	0	0	0	0	0
Sept 19	@ Sea		IA		0	0	0	0.0	0.0	0	0	0	0	0	0	0	0	0	0	0
Sept 26	Ind		IA		0	0	0	0.0	0.0	0	0	0	0	0	0	0	0	0	0	0
Oct 3	@ NYJ								Placed o	n Injured	l Reserv	e on Se	pt. 28, 20)21						
Oct 10	@ Jax																			
Oct 18	Buf																			
Oct 24	KC																			
Oct 31 Nov 7	@ Ind @ LAR																			
Nov 14	W LAR																			
Nov 21	Hou		р		0	0	0	0.0	0.0	0	0	0	0	0	0	0	0	0	0	0
Nov 28	@ NE		р		4	3	1	0.5	5.0	2	2	0	0	0	0	0	0	0	0	0
Dec 12	Jax		p		3	1	2	1.0	20.0	2	1	0	0	0	0	0	0	0	0	1
Dec 19	@ Pit		р		0	0	0	0.0	0.0	0	0	0	0	0	0	0	0	0	0	0
Dec 23	SF		IA		0	0	0	0.0	0.0	0	0	0	0	0	0	0	0	0	0	0
Jan 2	Mia		IA		0	0	0	0.0	0.0	0	0	0	0	0	0	0	0	0	0	0
Jan 9	@ Hou		IA		0	0	0	0.0	0.0	0	0	0	0	0	0	0	0	0	0	0 1
		-		^	4.0	^		4 -		4	_	_ ^								1 1
2021 Totals Jan 22	Cin	5	/ IA	0	10	6	4 0	1.5 0.0	25.0 0.0	4 0	3	0	0	0	0	0	0	0	0	0

2021 TITANS GAME-BY-GAME INDIVIDUAL DEFENSIVE STATISTICS TACKLES ... INTERCEPTIONS . . . FUMBLES . . . JEFFERY SIMMONS (DT) GΡ GS ORP TFL TD PΠ FF FR Yds Date Opp Tot Solo Asst Sk Yds No Yds Lg SpT S 1.0 7.0 Sept 12 Ari Sept 19 @ Sea S 0.5 3.5 S 0.0 0.0 Sept 26 Ind S Oct 3 @ NYJ 0.0 0.0 Oct 10 @ Jax S 0.0 0.0 Oct 18 Buf S 1.0 7.0 Oct 24 KC S 0.0 0.0 n Ω Oct 31 @ Ind S 0.0 0.0 @ LAR S Nov 7 3.0 26.0 Nov 14 NO S 2.0 12.0 S Nov 21 Hou 0.0 0.0 @ NE S 0.0 0.0 Nov 28 Dec 12 Jax S 0.0 0.0 @ Pit S 0.0 Dec 19 0.0 SF S 0.0 0.0 Dec 23 Jan 2 Mia S 0.0 0.0 Jan 9 @ Hou S 9.0 2021 Totals / 8.5 64.5 Jan 22 Cin 28.0 S 3.0 **Playoff Totals:** 3.0 28.0 INTERCEPTIONS ... JOHN SIMON (OLB) TACKLES ... FUMBLES . . . GP FF FR Date Opp GS Tot Solo Asst Sk Yds QBP TFL No Yds Lg TD PD Yds SpT Sept 12 Ari @ Sea Sept 19 Sept 26 Ind Oct 3 @ NYJ Signed by the Titans on Oct. 5, 2021 0.0 Oct 10 @ Jax 0.0 р Oct 18 Buf IΑ 0.0 0.0 Oct 24 KC IΑ 0.0 0.0 Oct 31 @ Ind IΑ 0.0 0.0 Waived by the Titans on Nov. 6, 2021 @ LAR Nov 7 NO Nov 14 Re-signed by the Titans on Nov. 23, 2021 Hou Nov 21 @ NE 0.0 Nov 28 0.0 Jax Waived by the Titans on Dec. 6, 2021 Dec 12 @ Pit Dec 19 SF Dec 23 Jan 2 Mia Jan 9 @ Hou 2021 Totals 0.0 0.0 n n Cin Jan 22 Playoff Totals: 0.0 0.0 **BUSTER SKRINE (CB)** TACKLES . . . INTERCEPTIONS . . . FUMBLES . . . GP Date Opp GS Tot Solo Asst Sk Yds QBP TFL No Yds Lg TD PD FF FR Yds SpT Ari Sept 12 Sept 19 @ Sea Sept 26 Ind Oct 3 @ NYJ Oct 10 @ Jax Buf Oct 18 Oct 24 KC Oct 31 @ Ind @ LAR Nov 7 NO Nov 14 Signed by the Titans on Nov. 23, 2021 Nov 21 Hou Nov 28 @ NF 0.0 0.0 S 0.0 0.0 Jax Dec 12 Dec 19 @ Pit S 0.0 0.0 S Dec 23 SF 0.0 0.0 Mia 0.0 0.0 Jan 2 р Jan 9 @ Hou 0.0 0.0 р 2021 Totals / 0.0 0.0 Cin Jan 22 р 0.0 0.0

0.0

0.0

/ 0

Playoff Totals:

2021 Review Tennessee Titans 2022 Media Guide

2021 TITANS GAME-BY-GAME INDIVIDUAL DEFENSIVE STATISTICS TACKLES ... INTERCEPTIONS . . . FUMBLES . . . **KEVIN STRONG (DE)** GP QBP PD FF FR Yds Date Opp GS Tot Solo Asst Sk Yds TFL No Yds Lg TD SpT Sept 12 Ari Sept 19 @ Sea Sept 26 Ind @ NYJ Oct 3 Oct 10 @ Jax Oct 18 Buf Oct 24 KC Oct 31 @ Ind @ LAR Nov 7 NO Nov 14 Signed to the Titans Practice Squad on Nov. 23, 2021 Nov 21 Hou Nov 28 @ NE 0.0 0.0 р Dec 12 Jax 0.0 0.0 р @ Pit 0.0 0.0 Dec 19 р SF 0.0 0.0 Dec 23 р Jan 2 Mia PS 0.0 0.0 Jan 9 @ Hou 0.0 0.0 2021 Totals / 0.0 0.0 Jan 22 Cin 0.0 0.0 р **Playoff Totals:** 0.0 0.0 TEAIR TART (DT) INTERCEPTIONS ... FUMBLES ... TACKLES . . . GP QBP TFL PD FF Yds SpT Date Opp GS Tot Solo Asst Sk Yds No Yds Lg TD FR S 0.0 Sept 12 Ari 0.0 Sept 19 @ Sea S 0.0 0.0 S Sept 26 Ind 0.0 0.0 Oct 3 @ NYJ S 0.0 0.0 S Oct 10 @ Jax 0.0 0.0 Oct 18 Buf S 0.0 0.0 Oct 24 KC S 0.0 0.0 Oct 31 @ Ind IΑ 0.0 0.0 @ LAR S Nov 7 0.0 0.0 NO IΑ 0.0 Nov 14 0.0 S 0.0 0.0 Nov 21 Hou @ NE IΑ 0.0 0.0 Nov 28 Jax IΑ 0.0 0.0 Dec 12 @ Pit IΑ Dec 19 0.0 0.0 SF S Dec 23 0.0 0.0 Jan 2 Mia р 0.0 0.0 Jan 9 @ Hou IΑ 0.0 0.0 2021 Totals 0.0 0.0 Cin Jan 22 IA 0.0 0.0 Playoff Totals: 0.0 0.0 **RASHAD WEAVER (OLB) TACKLES** INTERCEPTIONS ... **FUMBLES** Date Opp GP GS Tot Solo Asst Sk Yds QBP **TFL** No Yds Lg TD PD FF FR Yds SpT IA 0.0 Sept 12 Ari Ω 0.0 Ω Ω Sept 19 @ Sea 0.0 р 0.0 Sept 26 Ind 0.0 0.0 р Oct 3 @ NYJ Placed on Injured Reserve on Sept. 28, 2021 @ Jax Oct 10 Buf Oct 18 Oct 24 KC Oct 31 @ Ind @ LAR Nov 7 NO Nov 14 Нои Nov 21 Nov 28 @ NF Jax Dec 12 Dec 19 @ Pit SF Dec 23 Mia Jan 2 Jan 9 @ Hou 2021 Totals 0.0 0.0 Cin Jan 22 Playoff Totals:

0.0

0.0

2021 TITANS GAME-BY-GAME INDIVIDUAL DEFENSIVE STATISTICS

Other defenders: Eli Ankou (1 start, 3 tackles at Ind, 10/31), Jamal Carter (1 game played at Jax, 10/10), Sharif Finch (1 game played at NYJ, 10/3), Woodrow Hamilton IV (1 game played vs. Ind, 9/26; 1 game played at NYJ, 10/3), Da'Shawn Hand (1 game played at Hou, 1/3), Bradley McDougald (1 tackle vs. Ari, 9/12; 1 start, 2 tackles at Sea, 9/19), Caraun Reid (1 quarterback pressure at Jax, 10/10), Anthony Rush (1 game played vs. Ari, 9/12; 1 game played at Sea, 9/19), Avery Williamson (1 game played vs. KC, 10/24; 1 game played at Ind, 10/31)

Other Sacks: 1 team sack vs. Miami on Jan. 2

2021 TITANS GAME-BY-GAME FIELD GOALS & SCORING BY QUARTER

							TITAI	NS		OPPONENTS						
Date		Орр	1ST	2ND	3RD	4TH	от	TOTAL	FIELD GOALS	1ST	2ND	3RD	4TH	от	TOTAL	FIELD GOALS
Sep 12		Ari	0	6	7	0	0	13	M. Badgley 46WL	10	14	14	0	0	38	M. Prater (34), 43WL
Sep 19	@	Sea	3	6	7	14	3	33	R. Bullock (33), (30), (24), 44WR, (36)	3	21	0	6	0	30	J. Myers (31)
Sep 26		Ind	7	7	0	11	0	25	R. Bullock (32)	0	10	3	3	0	16	R. Blankenship (43), (28), (24), 51WR
Oct 3	@	NYJ	3	6	0	15	0	24	R. Bullock (44), (46), (36), 49WL	0	7	3	14	3	27	M. Ammendola (27), (22)
Oct 10	@	Jax	7	17	7	6	0	37	R. Bullock (34)	6	7	0	6	0	19	M. Wright 53CR
Oct 18		Buf	0	17	7	10	0	34	R. Bullock (43), (38)	3	17	11	0	0	31	T. Bass (24), (28), (52)
Oct 24		KC	14	13	0	0	0	27	R. Bullock (34), (51)	0	0	3	0	0	3	H. Butker (42), 57WR
Oct 31	@	Ind	0	14	7	10	3	34	R. Bullock (46), (44)	14	3	7	7	0	31	M. Badgley (34)
Nov 7	@	LAR	0	21	0	7	0	28	None	3	0	3	10	0	16	M. Gay (34), (22), (54)
Nov 14		NO	3	10	7	3	0	23	R. Bullock (28), (36), (36)	0	6	6	9	0	21	B. Johnson (20)
Nov 21		Hou	0	0	6	7	0	13	None	3	9	7	3	0	22	K. Fairbairn (43), (24), (37)
Nov 28	@	NE	0	13	0	0	0	13	R. Bullock 44RU	7	9	10	10	0	36	N. Folk (22), (37), 53WR, (28), (52)
Dec 12		Jax	7	3	7	3	0	20	R. Bullock 47WR (44), (29)	0	0	0	0	0	0	None
Dec 19	@	Pit	10	3	0	0	0	13	R. Bullock (26), (32)	0	3	7	9	0	19	C. Boswell (36), 56SH (28), (46), (48)
Dec 23		SF	0	0	10	10	0	20	R. Bullock (38), (44)	7	3	0	7	0	17	R. Gould (48)
Jan 2		Mia	7	10	0	17	0	34	R. Bullock (23), (44)	0	3	0	0	0	3	J. Sanders (39), 53CR
Jan 9	@	Hou	0	21	0	7	0	28	R. Bullock 42WL	0	0	10	15	0	25	K. Fairbairn (31)
2021 Totals			61	167	65	120	6	419		56	112	84	99	3	354	
Jan 22		Cin	0	6	10	0	0	16	R. Bullock (34)	6	3	7	3	0	19	E. McPherson (38), (45), (54), (52)
Playoff Totals:			0	6	10	0	0	16		6	3	7	3	0	19	

2021 TITANS GAME-BY-GAME SCORING

eam	Qtr	Titans, Sept. Time	Play Description (Drive Plays-Yards, Time)	Cardinals	Titans
Cardinals	1	9:22	M.Prater 34 yd. Field Goal (8-45, 4:05)	3	0
Cardinals	1	8:11	D.Hopkins 5 yd. pass from K.Murray (M.Prater kick) (3-1, 0:19)	10	0
Cardinals	2	10:59	D.Hopkins 17 yd. pass from K.Murray (M.Prater kick) (9-70, 4:32)	17	0
itans	2	6:50	R.Tannehill 1 yd. run (kick failed, wl) (11-75, 4:09)	17	6
Cardinals	2	1:44	K.Murray 2 yd. run (M.Prater kick) (12-75, 5:06)	24	6
ītans	3	12:55	A.Brown 13 yd. pass from R.Tannehill (M.Badgley kick) (2-32, 0:47)	24	13
Cardinals	3	10:40	C.Kirk 26 yd. pass from K.Murray (M.Prater kick) (6-75, 2:15)	31	13
Cardinals	3	3:06	C.Kirk 11 yd. pass from K.Murray (M.Prater kick) (4-33, 2:12)	38	13
ame 2: Tif	tans @ Sea	ahawks, Sept	. 19, 2021		
Team	Qtr	Time	Play Description (Drive Plays-Yards, Time)	Titans	Seahawks
Seahawks	1	9:25	J.Myers 31 yd. Field Goal (5-57, 1:58)	0	3
Titans	1	2:45	R.Bullock 33 yd. Field Goal (13-70, 6:40)	3	3
ītans	2	8:18	R.Bullock 30 yd. Field Goal (7-68, 4:29)	6	3
Seahawks	2	6:34	T.Lockett 63 yd. pass from R.Wilson (J.Myers kick) (3-83, 1:44)	6	10
Seahawks	2	5:20	C.Carson 2 yd. run (J.Myers kick) (2-6, 0:28)	6	17
ïtans	2	1:05	R.Bullock 24 yd. Field Goal (8-63, 4:15)	9	17
Seahawks	2	0:17	C.Carson 1 yd. run (J.Myers kick) (7-75, 0:48)	9	24
ïtans	3	10:37	D.Henry 9 yd. run (R.Bullock kick) (8-80, 4:23)	16	24
Seahawks	4	13:06	F.Swain 68 yd. pass from R.Wilson (kick failed, hru) (3-66, 1:54)	16	30
itans	4	12:17	D.Henry 60 yd. run (R.Bullock kick) (2-75, 0:49)	23	30
itans	4	0:29	D.Henry 1 yd. run (R.Bullock kick) (12-68, 3:44)	30	30
itans	5	4:45	R.Bullock 36 yd. Field Goal (5-21, 2:34)	33	30
ame 3: C	olts @ Tita	ns, Sept. 26, 2	2021		
eam	Qtr	Time	Play Description (Drive Plays-Yards, Time)	Colts	Titans
ītans	1	6:34	C.Rogers 6 yd. pass from R.Tannehill (R.Bullock kick) (11-71, 5:34)	0	7
Colts	2	10:19	N.Hines 9 yd. run (R.Blankenship kick) (9-53, 4:52)	7	7
itans	2	5:56	N.Westbrook-Ikhine 18 yd. pass from R.Tannehill (R.Bullock kick) (8-75, 4:23)	7	14
Colts	2	0:00	R.Blankenship 43 yd. Field Goal (4-22, 0:49)	10	14
Colts	3	6:26	R.Blankenship 28 yd. Field Goal (17-66, 8:34)	13	14
ītans	4	12:56	J.McNichols 10 yd. pass from R.Tannehill (D.Henry run) (5-59, 2:24)	13	22
Colts	4	10:20	R.Blankenship 24 yd. Field Goal (7-70, 2:36)	16	22
itans	4	2:58	R.Bullock 32 yd. Field Goal (14-67, 7:22)	16	22 25
nans	7	2.50	N. Dallook 02 ya. 1 lola Oodi (14-01, 1.22)	10	20
		s, Oct. 3, 202		Titorio	lata
eam itans	Qtr 1	7:06	Play Description (Drive Plays-Yards, Time) P. Rullock // vid. Field Coal (12, 31, 6.10)	Titans 3	Jets
ītans ītans	1	7:06 12:53	R.Bullock 44 yd. Field Goal (12-31, 6:10) R.Bullock 46 yd. Field Goal (11-56, 6:10)	6	0
itans	2		, , ,		
Γitans	2	10:29	R.Bullock 36 yd. Field Goal (5-14, 1:46)	9	0
lets	2	4:49	Mi.Carter 2 yd. run (M.Ammendola kick) (11-75, 5:40)	9	7
lets	3	0:19	M.Ammendola 27 yd. Field Goal (8-78, 3:17)	9	10
Γitans	4	13:14	D.Henry 1 yd. run (R.Tannehill-M.Pruitt pass) (6-75, 2:05)	17	10
lets	4	11:30	J.Crowder 3 yd. pass from Z.Wilson (M.Ammendola kick) (4-77, 1:44)	17	17
Jets	4	9:06	C.Davis 53 yd. pass from Z.Wilson (M.Ammendola kick) (1-53, 0:10)	17	24
	4 4		C.Davis 53 yd. pass from Z.Wilson (M.Ammendola kick) (1-53, 0:10) C.Batson 2 yd. pass from R.Tannehill (R.Bullock kick) (11-74, 1:53)		
itans		9:06	C.Davis 53 yd. pass from Z.Wilson (M.Ammendola kick) (1-53, 0:10) C.Batson 2 yd. pass from R.Tannehill (R.Bullock kick) (11-74, 1:53) M. Ammendola 22 yd. Field Goal (13-71, 5:29	17	24
ītans lets	4 5	9:06 0:16 4:31	C.Batson 2 yd. pass from R.Tannehill (R.Bullock kick) (11-74, 1:53) M. Ammendola 22 yd. Field Goal (13-71, 5:29	17 24	24 24
ītans lets 3ame 5: Ti t 5eam	4 5	9:06 0:16 4:31 guars, Oct. 10 Time	C.Batson 2 yd. pass from R.Tannehill (R.Bullock kick) (11-74, 1:53) M. Ammendola 22 yd. Field Goal (13-71, 5:29 J. 2021 Play Description (Drive Plays-Yards, Time)	17 24	24 24
ītans lets Same 5: Tit ēam	4 5 tans @ Ja <u>o</u> Qtr 1	9:06 0:16 4:31 guars, Oct. 10 <u>Time</u> 14:00	C.Batson 2 yd. pass from R.Tannehill (R.Bullock kick) (11-74, 1:53) M. Ammendola 22 yd. Field Goal (13-71, 5:29) J. 2021 Play Description (Drive Plays-Yards, Time) K.Byard 30 yd. fumble return (R.Bullock kick)	17 24 24 Titans 7	24 24 27 Jaguars 0
ītans lets 3ame 5: Ti t īeam ītans	4 5 tans @ Ja o <u>Qtr</u> 1 1	9:06 0:16 4:31 guars, Oct. 10 Time	C.Batson 2 yd. pass from R.Tannehill (R.Bullock kick) (11-74, 1:53) M. Ammendola 22 yd. Field Goal (13-71, 5:29 9, 2021 Play Description (Drive Plays-Yards, Time) K.Byard 30 yd. fumble return (R.Bullock kick) J.Robinson 1 yd. run (kick failed, hru) (5-75, 2:39)	17 24 24 Titans	24 24 27 Jaguars
itans lets Same 5: Tit Team Titans Jaguars	4 5 tans @ Ja <u>o</u> Qtr 1	9:06 0:16 4:31 guars, Oct. 10 <u>Time</u> 14:00	C.Batson 2 yd. pass from R.Tannehill (R.Bullock kick) (11-74, 1:53) M. Ammendola 22 yd. Field Goal (13-71, 5:29) J. 2021 Play Description (Drive Plays-Yards, Time) K.Byard 30 yd. fumble return (R.Bullock kick)	17 24 24 Titans 7	24 24 27 Jaguars 0
itans ets Same 5: Tit Cam itans laguars itans	4 5 tans @ Ja o <u>Qtr</u> 1 1	9:06 0:16 4:31 guars, Oct. 10 Time 14:00 11:21	C.Batson 2 yd. pass from R.Tannehill (R.Bullock kick) (11-74, 1:53) M. Ammendola 22 yd. Field Goal (13-71, 5:29 9, 2021 Play Description (Drive Plays-Yards, Time) K.Byard 30 yd. fumble return (R.Bullock kick) J.Robinson 1 yd. run (kick failed, hru) (5-75, 2:39)	17 24 24 Titans 7 7	24 24 27 Jaguars 0 6
itans ets Game 5: Tit eam itans aguars itans aguars aguars	4 5 tans @ Jag Qtr 1 1 2	9:06 0:16 4:31 guars, Oct. 10 Time 14:00 11:21 14:56	C.Batson 2 yd. pass from R.Tannehill (R.Bullock kick) (11-74, 1:53) M. Ammendola 22 yd. Field Goal (13-71, 5:29 9, 2021 Play Description (Drive Plays-Yards, Time) K.Byard 30 yd. fumble return (R.Bullock kick) J.Robinson 1 yd. run (kick failed, hru) (5-75, 2:39) D.Henry 1 yd. run (R.Bullock kick) (11-79, 4:50)	17 24 24 Titans 7 7 14	24 24 27 Jaguars 0 6 6
itans Jets Jets Jets Jets Jets Jets Jets Jet	4 5 tans @ Ja o Qtr 1 1 2 2 2	9:06 0:16 4:31 guars, Oct. 10 Time 14:00 11:21 14:56 9:55 5:49	C.Batson 2 yd. pass from R.Tannehill (R.Bullock kick) (11-74, 1:53) M. Ammendola 22 yd. Field Goal (13-71, 5:29 7, 2021 Play Description (Drive Plays-Yards, Time) K.Byard 30 yd. fumble return (R.Bullock kick) J.Robinson 1 yd. run (kick failed, hru) (5-75, 2:39) D.Henry 1 yd. run (R.Bullock kick) (11-79, 4:50) J.Hollister 1 yd. pass from T.Lawrence (M.Wright kick) (9-70, 5:01) M.Pruitt 14 yd. pass from R.Tannehill (R.Bullock kick) (8-75, 4:06)	17 24 24 Titans 7 7 14	24 24 27 Jaguars 0 6 6 13
Titans Tets Game 5: Tit Team Titans Titans Titans Titans Titans Titans Titans Titans	4 5 tans @ Ja o Qtr 1 1 2 2 2 2	9:06 0:16 4:31 guars, Oct. 10 Time 14:00 11:21 14:56 9:55 5:49 0:31	C.Batson 2 yd. pass from R.Tannehill (R.Bullock kick) (11-74, 1:53) M. Ammendola 22 yd. Field Goal (13-71, 5:29 1, 2021 Play Description (Drive Plays-Yards, Time) K.Byard 30 yd. fumble return (R.Bullock kick) J.Robinson 1 yd. run (kick failed, hru) (5-75, 2:39) D.Henry 1 yd. run (R.Bullock kick) (11-79, 4:50) J.Hollister 1 yd. pass from T.Lawrence (M.Wright kick) (9-70, 5:01) M.Pruitt 14 yd. pass from R.Tannehill (R.Bullock kick) (8-75, 4:06) R.Bullock 34 yd. Field Goal (7-41, 1:51)	17 24 24 Titans 7 7 14 14 21 24	24 24 27 Jaguars 0 6 6 13 13
itans ets Game 5: Tit eam itans aguars itans aguars itans itans	4 5 tans @ Jag Qtr 1 1 2 2 2 2 2 3	9:06 0:16 4:31 guars, Oct. 10 Time 14:00 11:21 14:56 9:55 5:49 0:31 9:48	C.Batson 2 yd. pass from R.Tannehill (R.Bullock kick) (11-74, 1:53) M. Ammendola 22 yd. Field Goal (13-71, 5:29 9, 2021 Play Description (Drive Plays-Yards, Time) K.Byard 30 yd. fumble return (R.Bullock kick) J.Robinson 1 yd. run (kick failed, hru) (5-75, 2:39) D.Henry 1 yd. run (R.Bullock kick) (11-79, 4:50) J.Hollister 1 yd. pass from T.Lawrence (M.Wright kick) (9-70, 5:01) M.Pruitt 14 yd. pass from R.Tannehill (R.Bullock kick) (8-75, 4:06) R.Bullock 34 yd. Field Goal (7-41, 1:51) D.Henry 9 yd. run (R.Bullock kick) (11-75, 5:12)	17 24 24 Titans 7 7 14 14 21 24 31	24 24 27 Jaguars 0 6 6 13 13 13
Titans Jets Game 5: Tit Team Titans Jaguars Titans Jaguars Titans Jaguars Titans Jaguars Titans Jaguars Titans	4 5 tans @ Ja o Qtr 1 1 2 2 2 2	9:06 0:16 4:31 guars, Oct. 10 Time 14:00 11:21 14:56 9:55 5:49 0:31	C.Batson 2 yd. pass from R.Tannehill (R.Bullock kick) (11-74, 1:53) M. Ammendola 22 yd. Field Goal (13-71, 5:29 1, 2021 Play Description (Drive Plays-Yards, Time) K.Byard 30 yd. fumble return (R.Bullock kick) J.Robinson 1 yd. run (kick failed, hru) (5-75, 2:39) D.Henry 1 yd. run (R.Bullock kick) (11-79, 4:50) J.Hollister 1 yd. pass from T.Lawrence (M.Wright kick) (9-70, 5:01) M.Pruitt 14 yd. pass from R.Tannehill (R.Bullock kick) (8-75, 4:06) R.Bullock 34 yd. Field Goal (7-41, 1:51)	17 24 24 Titans 7 7 14 14 21 24	24 24 27 Jaguars 0 6 6 13 13
itans lets Game 5: Tit eam itans laguars itans aguars itans itans itans itans itans itans	4 5 tans @ Jag Qtr 1 1 2 2 2 2 2 2 3 4 4	9:06 0:16 4:31 guars, Oct. 10 Time 14:00 11:21 14:56 9:55 5:49 0:31 9:48 13:50 1:54	C.Batson 2 yd. pass from R.Tannehill (R.Bullock kick) (11-74, 1:53) M. Ammendola 22 yd. Field Goal (13-71, 5:29 7, 2021 Play Description (Drive Plays-Yards, Time) K.Byard 30 yd. fumble return (R.Bullock kick) J.Robinson 1 yd. run (kick failed, hru) (5-75, 2:39) D.Henry 1 yd. run (R.Bullock kick) (11-79, 4:50) J.Hollister 1 yd. pass from T.Lawrence (M.Wright kick) (9-70, 5:01) M.Pruitt 14 yd. pass from R.Tannehill (R.Bullock kick) (8-75, 4:06) R.Bullock 34 yd. Field Goal (7-41, 1:51) D.Henry 9 yd. run (R.Bullock kick) (11-75, 5:12) T.Lawrence 4 yd. run (pass failed) (10-80, 4:46) D.Henry 10 yd. run (kick failed, wr) (5-39, 2:02)	17 24 24 Titans 7 7 14 14 21 24 31 31	24 24 27 Jaguars 0 6 6 13 13 13 13
itans ets Game 5: Tit eam itans aguars itans aguars itans itans itans itans itans itans itans	4 5 tans @ Jaq Qtr 1 1 2 2 2 2 2 3 4 4 4 tills @ Titar	9:06 0:16 4:31 guars, Oct. 10 Time 14:00 11:21 14:56 9:55 5:49 0:31 9:48 13:50 1:54	C.Batson 2 yd. pass from R.Tannehill (R.Bullock kick) (11-74, 1:53) M. Ammendola 22 yd. Field Goal (13-71, 5:29 9, 2021 Play Description (Drive Plays-Yards, Time) K.Byard 30 yd. fumble return (R.Bullock kick) J.Robinson 1 yd. run (kick failed, hru) (5-75, 2:39) D.Henry 1 yd. run (R.Bullock kick) (11-79, 4:50) J.Hollister 1 yd. pass from T.Lawrence (M.Wright kick) (9-70, 5:01) M.Pruitt 14 yd. pass from R.Tannehill (R.Bullock kick) (8-75, 4:06) R.Bullock 34 yd. Field Goal (7-41, 1:51) D.Henry 9 yd. run (R.Bullock kick) (11-75, 5:12) T.Lawrence 4 yd. run (pass failed) (10-80, 4:46) D.Henry 10 yd. run (kick failed, wr) (5-39, 2:02)	17 24 24 Titans 7 7 14 14 21 24 31 31 37	24 24 27 Jaguars 0 6 6 13 13 13 13 19
itans ets Game 5: Tit eam itans aguars itans aguars itans itans itans aguars itans aguars itans aguars itans	4 5 tans @ Jag Qtr 1 1 2 2 2 2 2 2 3 4 4	9:06 0:16 4:31 guars, Oct. 10 Time 14:00 11:21 14:56 9:55 5:49 0:31 9:48 13:50 1:54	C.Batson 2 yd. pass from R.Tannehill (R.Bullock kick) (11-74, 1:53) M. Ammendola 22 yd. Field Goal (13-71, 5:29 7, 2021 Play Description (Drive Plays-Yards, Time) K.Byard 30 yd. fumble return (R.Bullock kick) J.Robinson 1 yd. run (kick failed, hru) (5-75, 2:39) D.Henry 1 yd. run (R.Bullock kick) (11-79, 4:50) J.Hollister 1 yd. pass from T.Lawrence (M.Wright kick) (9-70, 5:01) M.Pruitt 14 yd. pass from R.Tannehill (R.Bullock kick) (8-75, 4:06) R.Bullock 34 yd. Field Goal (7-41, 1:51) D.Henry 9 yd. run (R.Bullock kick) (11-75, 5:12) T.Lawrence 4 yd. run (pass failed) (10-80, 4:46) D.Henry 10 yd. run (kick failed, wr) (5-39, 2:02)	17 24 24 Titans 7 7 14 14 21 24 31 31	24 24 27 Jaguars 0 6 6 13 13 13 13
Game 5: Tit Game 5: Tit Geam Titans	4 5 tans @ Jaq Qtr 1 1 2 2 2 2 2 3 4 4 4 tills @ Titar Qtr	9:06 0:16 4:31 guars, Oct. 10 Time 14:00 11:21 14:56 9:55 5:49 0:31 9:48 13:50 1:54 as, Oct. 18, 20 Time	C.Batson 2 yd. pass from R.Tannehill (R.Bullock kick) (11-74, 1:53) M. Ammendola 22 yd. Field Goal (13-71, 5:29 9, 2021 Play Description (Drive Plays-Yards, Time) K.Byard 30 yd. fumble return (R.Bullock kick) J.Robinson 1 yd. run (kick failed, hru) (5-75, 2:39) D.Henry 1 yd. run (R.Bullock kick) (11-79, 4:50) J.Hollister 1 yd. pass from T.Lawrence (M.Wright kick) (9-70, 5:01) M.Pruitt 14 yd. pass from R.Tannehill (R.Bullock kick) (8-75, 4:06) R.Bullock 34 yd. Field Goal (7-41, 1:51) D.Henry 9 yd. run (R.Bullock kick) (11-75, 5:12) T.Lawrence 4 yd. run (pass failed) (10-80, 4:46) D.Henry 10 yd. run (kick failed, wr) (5-39, 2:02)	17 24 24 Titans 7 7 14 14 21 24 31 31 37	24 24 27 Jaguars 0 6 6 13 13 13 13 19 19
Game 5: Tit Feam Titans aguars Titans	4 5 tans @ Jag Qtr 1 1 2 2 2 2 3 4 4 4 tills @ Titan Qtr 1	9:06 0:16 4:31 guars, Oct. 10 Time 14:00 11:21 14:56 9:55 5:49 0:31 9:48 13:50 1:54 as, Oct. 18, 20 Time 6:07	C.Batson 2 yd. pass from R.Tannehill (R.Bullock kick) (11-74, 1:53) M. Ammendola 22 yd. Field Goal (13-71, 5:29 Play Description (Drive Plays-Yards, Time) K.Byard 30 yd. fumble return (R.Bullock kick) J.Robinson 1 yd. run (kick failed, hru) (5-75, 2:39) D.Henry 1 yd. run (R.Bullock kick) (11-79, 4:50) J.Hollister 1 yd. pass from T.Lawrence (M.Wright kick) (9-70, 5:01) M.Pruitt 14 yd. pass from R.Tannehill (R.Bullock kick) (8-75, 4:06) R.Bullock 34 yd. Field Goal (7-41, 1:51) D.Henry 9 yd. run (R.Bullock kick) (11-75, 5:12) T.Lawrence 4 yd. run (pass failed) (10-80, 4:46) D.Henry 10 yd. run (kick failed, wr) (5-39, 2:02)	17 24 24 Titans 7 7 14 14 21 24 31 31 37 Bills	24 24 27 Jaguars 0 6 6 13 13 13 19 19
Game 5: Tit Feam Titans	4 5 tans @ Jag Qtr 1 1 2 2 2 2 3 4 4 4 tills @ Titar Qtr 1 2 2 2 2 3 4 4 4 tills @ Titar Qtr 1 2 2 2 2 3 4 4 4 tills @ Titar	9:06 0:16 4:31 guars, Oct. 10 Time 14:00 11:21 14:56 9:55 5:49 0:31 9:48 13:50 1:54 us, Oct. 18, 20 Time 6:07 11:36 11:20	C.Batson 2 yd. pass from R.Tannehill (R.Bullock kick) (11-74, 1:53) M. Ammendola 22 yd. Field Goal (13-71, 5:29 7, 2021 Play Description (Drive Plays-Yards, Time) K.Byard 30 yd. fumble return (R.Bullock kick) J.Robinson 1 yd. run (kick failed, hru) (5-75, 2:39) D.Henry 1 yd. run (R.Bullock kick) (11-79, 4:50) J.Hollister 1 yd. pass from T.Lawrence (M.Wright kick) (9-70, 5:01) M.Pruitt 14 yd. pass from R.Tannehill (R.Bullock kick) (8-75, 4:06) R.Bullock 34 yd. Field Goal (7-41, 1:51) D.Henry 9 yd. run (R.Bullock kick) (11-75, 5:12) T.Lawrence 4 yd. run (pass failed) (10-80, 4:46) D.Henry 10 yd. run (kick failed, wr) (5-39, 2:02) Play Description (Drive Plays-Yards, Time) T.Bass 24 yd. Field Goal (10-38, 4:27) D.Henry 76 yd. run (R.Bullock kick) (1-76, 0:16)	17 24 24 24 Titans 7 7 14 14 21 24 31 31 37 Bills 3 6 6	24 24 27 Jaguars 0 6 6 13 13 13 19 19 7
Game 5: Tit Game 5: Tit Game Titans	4 5 tans @ Jag Qtr 1 1 2 2 2 2 3 4 4 4 tills @ Titar Qtr 1 2 2 2 2 2 2 2 3 4 4 4 tills @ Zitar Qtr 1 2 2 2 2 2 2 2 2 2 2 2 2 2 2 2 2 2 2	9:06 0:16 4:31 guars, Oct. 10 Time 14:00 11:21 14:56 9:55 5:49 0:31 9:48 13:50 1:54 as, Oct. 18, 20 Time 6:07 11:36 11:20 7:54	C.Batson 2 yd. pass from R.Tannehill (R.Bullock kick) (11-74, 1:53) M. Ammendola 22 yd. Field Goal (13-71, 5:29 7, 2021 Play Description (Drive Plays-Yards, Time) K.Byard 30 yd. fumble return (R.Bullock kick) J.Robinson 1 yd. run (kick failed, hru) (5-75, 2:39) D.Henry 1 yd. run (R.Bullock kick) (11-79, 4:50) J.Hollister 1 yd. pass from T.Lawrence (M.Wright kick) (9-70, 5:01) M.Pruitt 14 yd. pass from R.Tannehill (R.Bullock kick) (8-75, 4:06) R.Bullock 34 yd. Field Goal (7-41, 1:51) D.Henry 9 yd. run (R.Bullock kick) (11-75, 5:12) T.Lawrence 4 yd. run (pass failed) (10-80, 4:46) D.Henry 10 yd. run (kick failed, wr) (5-39, 2:02) Play Description (Drive Plays-Yards, Time) T.Bass 24 yd. Field Goal (10-38, 4:27) D.Henry 76 yd. run (R.Bullock kick) (1-76, 0:16) S.Diggs 14 yd. pass from J.Allen (T.Bass kick) (7-72, 3:26)	17 24 24 24 Titans 7 7 14 14 21 24 31 31 37 Bills 3 6 6 6 13	24 24 27 Jaguars 0 6 6 13 13 13 19 19 7 Titans 0 7
Game 5: Titems Game 5: Titems Game 5: Titems Gaguars Gaguars Gaguars Gaguars Game 6: Bitems	4 5 tans @ Jag Qtr 1 1 2 2 2 2 3 4 4 4 tills @ Titar Qtr 1 2 2 2 2 2 2 2 2 2 2 2 2 2 2 2 2 2 2	9:06 0:16 4:31 guars, Oct. 10 Time 14:00 11:21 14:56 9:55 5:49 0:31 9:48 13:50 1:54 as, Oct. 18, 20 Time 6:07 11:36 11:20 7:54 5:04	C.Batson 2 yd. pass from R.Tannehill (R.Bullock kick) (11-74, 1:53) M. Ammendola 22 yd. Field Goal (13-71, 5:29 7, 2021 Play Description (Drive Plays-Yards, Time) K.Byard 30 yd. fumble return (R.Bullock kick) J.Robinson 1 yd. run (kick failed, hru) (5-75, 2:39) D.Henry 1 yd. run (R.Bullock kick) (11-79, 4:50) J.Hollister 1 yd. pass from T.Lawrence (M.Wright kick) (9-70, 5:01) M.Pruitt 14 yd. pass from R.Tannehill (R.Bullock kick) (8-75, 4:06) R.Bullock 34 yd. Field Goal (7-41, 1:51) D.Henry 9 yd. run (R.Bullock kick) (11-75, 5:12) T.Lawrence 4 yd. run (pass failed) (10-80, 4:46) D.Henry 10 yd. run (kick failed, wr) (5-39, 2:02) Play Description (Drive Plays-Yards, Time) T.Bass 24 yd. Field Goal (10-38, 4:27) D.Henry 76 yd. run (R.Bullock kick) (1-76, 0:16) S.Diggs 14 yd. pass from J.Allen (T.Bass kick) (7-72, 3:26) R.Bullock 43 yd. Field Goal (7-54, 2:50)	17 24 24 24 Titans 7 7 14 14 21 24 31 31 37 Bills 3 6 6 13 13	24 24 27 Jaguars 0 6 6 6 13 13 13 19 19 19 Titans 0 7 7
Game 5: Tit Game 5: Tit Gam Titans Jaguars Jaguar	4 5 tans @ Jag Qtr 1 1 2 2 2 3 4 4 4 tans @ Titar Qtr 1 2 2 2 2 2 2 2 2 2 2 2 2 2 2 2	9:06 0:16 4:31 guars, Oct. 10 Time 14:00 11:21 14:56 9:55 5:49 0:31 9:48 13:50 1:54 as, Oct. 18, 20 Time 6:07 11:36 11:20 7:54 5:04 4:23	C.Batson 2 yd. pass from R.Tannehill (R.Bullock kick) (11-74, 1:53) M. Ammendola 22 yd. Field Goal (13-71, 5:29 7, 2021 Play Description (Drive Plays-Yards, Time) K.Byard 30 yd. fumble return (R.Bullock kick) J.Robinson 1 yd. run (kick failed, hru) (5-75, 2:39) D.Henry 1 yd. run (R.Bullock kick) (11-79, 4:50) J.Hollister 1 yd. pass from T.Lawrence (M.Wright kick) (9-70, 5:01) M.Pruitt 14 yd. pass from R.Tannehill (R.Bullock kick) (8-75, 4:06) R.Bullock 34 yd. Field Goal (7-41, 1:51) D.Henry 9 yd. run (R.Bullock kick) (11-75, 5:12) T.Lawrence 4 yd. run (pass failed) (10-80, 4:46) D.Henry 10 yd. run (kick failed, wr) (5-39, 2:02) Play Description (Drive Plays-Yards, Time) T.Bass 28 yd. Field Goal (13-74, 6:19) T.Bass 28 yd. Field Goal (10-38, 4:27) D.Henry 76 yd. run (R.Bullock kick) (1-76, 0:16) S.Diggs 14 yd. pass from J.Allen (T.Bass kick) (7-72, 3:26) R.Bullock 43 yd. Field Goal (7-54, 2:50) R.Tannehill 4 yd. run (R.Bullock kick) (2-11, 0:31)	17 24 24 24 Titans 7 7 14 14 21 24 31 31 37 Bills 3 6 6 13 13 13	24 24 27 Jaguars 0 6 6 13 13 13 13 19 19 Titans 0 0 7 7 10 17
Fitans Jets Game 5: Tit Feam Fitans Jaguars Fitans Jaguars Fitans Fitans Jaguars Jaguars Fitans Jaguars Jagua	4 5 tans @ Jag Qtr 1 1 2 2 2 2 3 4 4 4 tans Qtr 1 2 2 2 2 2 2 2 2 2 2 2 2 2 2 2 2 2 2	9:06 0:16 4:31 guars, Oct. 10 Time 14:00 11:21 14:56 9:55 5:49 0:31 9:48 13:50 1:54 as, Oct. 18, 20 Time 6:07 11:36 11:20 7:54 5:04 4:23 0:40	C.Batson 2 yd. pass from R.Tannehill (R.Bullock kick) (11-74, 1:53) M. Ammendola 22 yd. Field Goal (13-71, 5:29 7, 2021 Play Description (Drive Plays-Yards, Time) K.Byard 30 yd. fumble return (R.Bullock kick) J.Robinson 1 yd. run (kick failed, hru) (5-75, 2:39) D.Henry 1 yd. run (R.Bullock kick) (11-79, 4:50) J.Hollister 1 yd. pass from T.Lawrence (M.Wright kick) (9-70, 5:01) M.Pruitt 14 yd. pass from R.Tannehill (R.Bullock kick) (8-75, 4:06) R.Bullock 34 yd. Field Goal (7-41, 1:51) D.Henry 9 yd. run (R.Bullock kick) (11-75, 5:12) T.Lawrence 4 yd. run (pass failed) (10-80, 4:46) D.Henry 10 yd. run (kick failed, wr) (5-39, 2:02) Play Description (Drive Plays-Yards, Time) T.Bass 24 yd. Field Goal (13-74, 6:19) T.Bass 28 yd. Field Goal (10-38, 4:27) D.Henry 76 yd. run (R.Bullock kick) (1-76, 0:16) S.Diggs 14 yd. pass from J.Allen (T.Bass kick) (7-72, 3:26) R.Bullock 43 yd. Field Goal (7-54, 2:50) R.Tannehill 4 yd. run (R.Bullock kick) (2-11, 0:31) C.Beasley 29 yd. pass from J.Allen (T.Bass kick) (10-75, 3:43)	17 24 24 24 Titans 7 7 14 14 21 24 31 31 37 Bills 3 6 6 13 13 13 13 20	24 24 27 Jaguars 0 6 6 13 13 13 13 19 19 Titans 0 0 7 7 10 17 17
Game 5: Tit eam Game 5: Tit eam Game 5: Tit eam Game 6: Bi Game 6:	4 5 tans @ Jag Qtr 1 1 2 2 2 2 3 4 4 4 tills @ Titar Qtr 1 2 2 2 2 2 2 2 2 2 3 3 4 4 4 tills @ Titar Qtr 1 2 2 2 2 2 2 2 3 3 4 4 4 tills @ Titar Qtr 1 2 2 2 2 2 2 2 3 3 tills @ Titar Qtr 1 2 2 2 2 2 2 2 3 3 tills @ Titar Qtr 1 2 2 2 2 2 2 3 3 tills @ Titar Qtr 1 2 2 2 2 2 2 3 3 tills @ Titar Qtr 1 2 2 2 2 2 2 2 3 3 tills @ Titar Qtr 1 2 2 2 2 2 2 2 3 3 tills @ Titar Qtr 1 2 2 2 2 2 2 3 3 tills @ Titar Qtr 1 2 2 2 2 2 2 3 3 tills @ Titar Qtr 1 2 2 2 2 2 2 3 3 tills @ Titar Qtr 1 2 2 2 2 2 2 3 3 tills @ Titar Qtr 1 2 2 2 2 2 2 3 3 tills @ Titar Qtr 1 2 2 2 2 2 2 3 3 tills @ Titar Qtr 1 2 2 2 2 2 2 3 3 tills @ Titar Qtr 1 2 2 2 2 2 2 3 3 tills @ Titar Qtr 1 2 2 2 2 2 2 3 3 tills @ Titar Qtr 1 2 2 2 2 2 2 2 3 3 tills @ Titar Qtr 1 2 2 2 2 2 2 2 3 3 tills @ Titar Qtr 1 2 2 2 2 2 2 2 3 3 tills @ Titar Qtr 1 2 2 2 2 2 2 2 3 3 tills @ Titar Qtr 1 2 2 2 2 2 2 2 3 3 tills @ Titar Qtr 1 2 2 2 2 2 2 2 3 3 tills @ Titar Qtr 1 2 2 2 2 2 2 2 3 3 tills @ Titar Qtr 1 2 2 2 2 2 2 2 2 3 3 tills @ Titar Qtr 1 2 2 2 2 2 2 2 2 3 3 tills @ Titar Qtr 1 2 2 2 2 2 2 2 3 3 tills @ Titar Qtr 1 2 2 2 2 2 2 2 2 2 3 3 tills @ Titar Qtr 1 2 2 2 2 2 2 2 2 2 2 3 3 tills @ Titar Qtr 1 2 2 2 2 2 2 2 2 2 2 2 2 2 2 2 2 2 2	9:06 0:16 4:31 guars, Oct. 10 Time 14:00 11:21 14:56 9:55 5:49 0:31 9:48 13:50 1:54 as, Oct. 18, 20 Time 6:07 11:36 11:20 7:54 5:04 4:23 0:40 10:49	C.Batson 2 yd. pass from R.Tannehill (R.Bullock kick) (11-74, 1:53) M. Ammendola 22 yd. Field Goal (13-71, 5:29 7, 2021 Play Description (Drive Plays-Yards, Time) K.Byard 30 yd. fumble return (R.Bullock kick) J.Robinson 1 yd. run (kick failed, hru) (5-75, 2:39) D.Henry 1 yd. run (R.Bullock kick) (11-79, 4:50) J.Hollister 1 yd. pass from T.Lawrence (M.Wright kick) (9-70, 5:01) M.Pruitt 14 yd. pass from R.Tannehill (R.Bullock kick) (8-75, 4:06) R.Bullock 34 yd. Field Goal (7-41, 1:51) D.Henry 9 yd. run (R.Bullock kick) (11-75, 5:12) T.Lawrence 4 yd. run (pass failed) (10-80, 4:46) D.Henry 10 yd. run (kick failed, wr) (5-39, 2:02) Play Description (Drive Plays-Yards, Time) T.Bass 24 yd. Field Goal (13-74, 6:19) T.Bass 28 yd. Field Goal (10-38, 4:27) D.Henry 76 yd. run (R.Bullock kick) (1-76, 0:16) S.Diggs 14 yd. pass from J.Allen (T.Bass kick) (7-72, 3:26) R.Bullock 43 yd. Field Goal (7-54, 2:50) R.Tannehill 4 yd. run (R.Bullock kick) (2-11, 0:31) C.Beasley 29 yd. pass from J.Allen (T.Bass kick) (10-75, 3:43) T.Bass 52 yd. Field Goal (9-48, 4:11)	17 24 24 24 Titans 7 7 14 14 21 24 31 31 37 Bills 3 6 6 13 13 13 13 20 23	24 24 27 Jaguars 0 6 6 6 13 13 13 19 19 Titans 0 0 7 7 7 10 17 17
Game 5: Tit Feam Titans Jaguars Jaguars Titans Jaguars	4 5 tans @ Jag Qtr 1	9:06 0:16 4:31 guars, Oct. 10 Time 14:00 11:21 14:56 9:55 5:49 0:31 9:48 13:50 1:54 as, Oct. 18, 20 Time 6:07 11:36 11:20 7:54 5:04 4:23 0:40 10:49 4:23	C.Batson 2 yd. pass from R.Tannehill (R.Bullock kick) (11-74, 1:53) M. Ammendola 22 yd. Field Goal (13-71, 5:29 Play Description (Drive Plays-Yards, Time) K.Byard 30 yd. fumble return (R.Bullock kick) J.Robinson 1 yd. run (kick failed, hru) (5-75, 2:39) D.Henry 1 yd. run (R.Bullock kick) (11-79, 4:50) J.Hollister 1 yd. pass from T.Lawrence (M.Wright kick) (9-70, 5:01) M.Pruitt 14 yd. pass from R.Tannehill (R.Bullock kick) (8-75, 4:06) R.Bullock 34 yd. Field Goal (7-41, 1:51) D.Henry 9 yd. run (R.Bullock kick) (11-75, 5:12) T.Lawrence 4 yd. run (pass failed) (10-80, 4:46) D.Henry 10 yd. run (kick failed, wr) (5-39, 2:02) Play Description (Drive Plays-Yards, Time) T.Bass 24 yd. Field Goal (10-38, 4:27) D.Henry 76 yd. run (R.Bullock kick) (1-76, 0:16) S.Diggs 14 yd. pass from J.Allen (T.Bass kick) (7-72, 3:26) R.Bullock 43 yd. Field Goal (7-54, 2:50) R.Tannehill 4 yd. run (R.Bullock kick) (2-11, 0:31) C.Beasley 29 yd. pass from J.Allen (T.Bass kick) (10-75, 3:43) T.Bass 52 yd. Field Goal (9-48, 4:11) D.Henry 3 yd. run (R.Bullock kick) (12-67, 6:26)	17 24 24 24 Titans 7 7 14 14 21 24 31 31 37 Bills 3 6 6 13 13 13 13 20 23 23	24 24 27 Jaguars 0 6 6 6 13 13 13 19 19 Titans 0 0 7 7 7 10 17 17 17 24
Game 5: Tit Game 5: Tit Gam Titans Jaguars Jaguar	4 5 tans @ Jag Qtr 1 1 2 2 2 2 3 4 4 4 tills @ Titar Qtr 1 2 2 2 2 2 2 2 2 2 3 3 4 4 4 tills @ Titar Qtr 1 2 2 2 2 2 2 2 3 3 4 4 4 tills @ Titar Qtr 1 2 2 2 2 2 2 2 3 3 tills @ Titar Qtr 1 2 2 2 2 2 2 2 3 3 tills @ Titar Qtr 1 2 2 2 2 2 2 3 3 tills @ Titar Qtr 1 2 2 2 2 2 2 3 3 tills @ Titar Qtr 1 2 2 2 2 2 2 2 3 3 tills @ Titar Qtr 1 2 2 2 2 2 2 2 3 3 tills @ Titar Qtr 1 2 2 2 2 2 2 3 3 tills @ Titar Qtr 1 2 2 2 2 2 2 3 3 tills @ Titar Qtr 1 2 2 2 2 2 2 3 3 tills @ Titar Qtr 1 2 2 2 2 2 2 3 3 tills @ Titar Qtr 1 2 2 2 2 2 2 3 3 tills @ Titar Qtr 1 2 2 2 2 2 2 3 3 tills @ Titar Qtr 1 2 2 2 2 2 2 3 3 tills @ Titar Qtr 1 2 2 2 2 2 2 3 3 tills @ Titar Qtr 1 2 2 2 2 2 2 3 3 tills @ Titar Qtr 1 2 2 2 2 2 2 2 3 3 tills @ Titar Qtr 1 2 2 2 2 2 2 2 3 3 tills @ Titar Qtr 1 2 2 2 2 2 2 2 3 3 tills @ Titar Qtr 1 2 2 2 2 2 2 2 3 3 tills @ Titar Qtr 1 2 2 2 2 2 2 2 3 3 tills @ Titar Qtr 1 2 2 2 2 2 2 2 3 3 tills @ Titar Qtr 1 2 2 2 2 2 2 2 3 3 tills @ Titar Qtr 1 2 2 2 2 2 2 2 2 3 3 tills @ Titar Qtr 1 2 2 2 2 2 2 2 2 3 3 tills @ Titar Qtr 1 2 2 2 2 2 2 2 3 3 tills @ Titar Qtr 1 2 2 2 2 2 2 2 2 2 3 3 tills @ Titar Qtr 1 2 2 2 2 2 2 2 2 2 2 3 3 tills @ Titar Qtr 1 2 2 2 2 2 2 2 2 2 2 2 2 2 2 2 2 2 2	9:06 0:16 4:31 guars, Oct. 10 Time 14:00 11:21 14:56 9:55 5:49 0:31 9:48 13:50 1:54 as, Oct. 18, 20 Time 6:07 11:36 11:20 7:54 5:04 4:23 0:40 10:49	C.Batson 2 yd. pass from R.Tannehill (R.Bullock kick) (11-74, 1:53) M. Ammendola 22 yd. Field Goal (13-71, 5:29 7, 2021 Play Description (Drive Plays-Yards, Time) K.Byard 30 yd. fumble return (R.Bullock kick) J.Robinson 1 yd. run (kick failed, hru) (5-75, 2:39) D.Henry 1 yd. run (R.Bullock kick) (11-79, 4:50) J.Hollister 1 yd. pass from T.Lawrence (M.Wright kick) (9-70, 5:01) M.Pruitt 14 yd. pass from R.Tannehill (R.Bullock kick) (8-75, 4:06) R.Bullock 34 yd. Field Goal (7-41, 1:51) D.Henry 9 yd. run (R.Bullock kick) (11-75, 5:12) T.Lawrence 4 yd. run (pass failed) (10-80, 4:46) D.Henry 10 yd. run (kick failed, wr) (5-39, 2:02) Play Description (Drive Plays-Yards, Time) T.Bass 24 yd. Field Goal (13-74, 6:19) T.Bass 28 yd. Field Goal (10-38, 4:27) D.Henry 76 yd. run (R.Bullock kick) (1-76, 0:16) S.Diggs 14 yd. pass from J.Allen (T.Bass kick) (7-72, 3:26) R.Bullock 43 yd. Field Goal (7-54, 2:50) R.Tannehill 4 yd. run (R.Bullock kick) (2-11, 0:31) C.Beasley 29 yd. pass from J.Allen (T.Bass kick) (10-75, 3:43) T.Bass 52 yd. Field Goal (9-48, 4:11)	17 24 24 24 Titans 7 7 14 14 21 24 31 31 37 Bills 3 6 6 13 13 13 13 20 23	24 24 27 Jaguars 0 6 6 6 13 13 13 19 19 Titans 0 0 7 7 7 10 17 17

2021 TITANS GAME-BY-GAME SCORING

		tans, Oct. 24,		Chiafa	Titons
Team	Qtr 1	Time 10:50	Play Description (Drive Plays-Yards, Time)	Chiefs	<u>Titans</u>
Titans			M.Pruitt 5 yd. pass from D.Henry (R.Bullock kick) (8-75, 4:10)	0	7
Titans	1	0:42	A.Brown 24 yd. pass from R.Tannehill (R.Bullock kick) (9-97, 5:34)	0	14
Titans	2	8:07	R.Bullock 34 yd. Field Goal (12-60, 6:39)	0	17
Γitans	2	2:48	R.Tannehill 2 yd. run (R.Bullock kick) (8-46, 5:08)	0	24
Titans	2	0:03	R.Bullock 51 yd. Field Goal (8-18, 1:45)	0	27
Chiefs	3	11:00	H.Butker 42 yd. Field Goal (10-51, 4:00)	3	27
		olts, Oct. 31, 2		T 14 a	0-14-
<u>Team</u>	Qtr	Time	Play Description (Drive Plays-Yards, Time)	Titans	Colts
Colts	1	8:41	M.Pittman 2 yd. pass from C.Wentz (M.Badgley kick) (14-82, 6:19)	0	7
Colts	1	7:44	M.Pittman 7 yd. pass from C.Wentz (M.Badgley kick) (1-7, 0:05)	0	14
Titans	2	12:07	G.Swaim 6 yd. pass from R.Tannehill (R.Bullock kick) (11-60, 5:48)	7	14
ītans	2	4:13	A.Brown 57 yd. pass from R.Tannehill (R.Bullock kick) (1-57, 0:11)	14	14
Colts	2	0:00	M.Badgley 34 yd. Field Goal (13-59, 4:13)	14	17
ītans	3	7:42	N.Westbrook-Ikhine 5 yd. pass from R.Tannehill (R.Bullock kick) (14-75, 7:18)	21	17
Colts	3	1:21	J.Doyle 5 yd. pass from C.Wentz (M.Badgley kick) (4-57, 2:21)	21	24
itans	4	11:15	R.Bullock 46 yd. Field Goal (10-47, 5:06)	24	24
itans	4	1:26	E.Molden 2 yd. interception return (R.Bullock kick)	31	24
Colts	4	0:22	J. Taylor 1 yd. run (M. Badgley kick) (5-75, 1:04)	31	31
Titans	5	4:03	R. Bullock 44 yd. Field Goal (4-5, 1:45)	34	31
110115	J	4.03	11. Dullook 44 yu. 1 Iolu Goal (4-0, 1.40)	34	31
		ms, Nov. 7, 2		Titono	Dama
<u>Feam</u>	Qtr	Time	Play Description (Drive Plays-Yards, Time)	Titans	Rams
Rams	1	3:46	M.Gay 34 yd. Field Goal (10-49, 4:47)	0	3
itans	2	12:21	G.Swaim 2 yd. pass from R.Tannehill (R.Bullock kick) (1-2, 0:04)	7	3
Titans -	2	12:10	K.Byard 24 yd. interception return (R.Bullock kick)	14	3
Titans	2	2:10	R.Tannehill 1 yd. run (R.Bullock kick) (14-64, 7:39)	21	3
Rams	3	8:15	M.Gay 22 yd. Field Goal (11-84, 4:15)	21	6
Rams	4	14:55	M.Gay 54 yd. Field Goal (11-35, 5:39)	21	9
Titans	4	3:00	A.Peterson 1 yd. run (R.Bullock kick) (7-59, 3:39)	28	9
Rams	4	0:24	S.Michel 3 yd. pass from M.Stafford (M.Gay kick) (14-75, 2:36)	28	16
Game 10	: Saints @ T	itans, Nov. 14	I, 2021		
Game 10 Team	: Saints @ T Qtr	itans, Nov. 14 Time	I, 2021 Play Description (Drive Plays-Yards, Time)	Saints	Titans
Game 10 Team Titans	: Saints @ T Qtr 1	itans, Nov. 14 Time 0:52	Play Description (Drive Plays-Yards, Time) R.Bullock 28 yd. Field Goal (8-70, 3:38)	Saints 0	Titans
Game 10 Feam Fitans Saints	Saints @ T Qtr 1 2	itans, Nov. 14 Time 0:52 12:59	R.Bullock 28 yd. Field Goal (8-70, 3:38) T.Smith 11 yd. pass from T.Siemian (kick failed, wl) (6-75, 2:53)	Saints 0 6	Titans 3 3
Game 10 Feam Fitans Saints Fitans	2 Saints @ T	7itans, Nov. 14 Time 0:52 12:59 7:44	R. Bullock 28 yd. Field Goal (8-70, 3:38) T.Smith 11 yd. pass from T.Siemian (kick failed, wl) (6-75, 2:53) R.Bullock 36 yd. Field Goal (10-59, 5:15)	Saints 0 6 6	Titans 3 3 6
Game 10 Team Titans Gaints Titans	2 Saints @ T Qtr 1 2 2 2	7 Time 0:52 12:59 7:44 1:38	R. 2021 Play Description (Drive Plays-Yards, Time) R. Bullock 28 yd. Field Goal (8-70, 3:38) T. Smith 11 yd. pass from T. Siemian (kick failed, wl) (6-75, 2:53) R. Bullock 36 yd. Field Goal (10-59, 5:15) R. Tannehill 1 yd. run (R. Bullock kick) (8-56, 3:23)	Saints 0 6 6 6	Titans 3 3 6 13
Game 10 Team Titans Gaints Titans Titans	2 2 2 3	7itans, Nov. 14 Time 0:52 12:59 7:44 1:38 12:02	Play Description (Drive Plays-Yards, Time) R.Bullock 28 yd. Field Goal (8-70, 3:38) T.Smith 11 yd. pass from T.Siemian (kick failed, wl) (6-75, 2:53) R.Bullock 36 yd. Field Goal (10-59, 5:15) R.Tannehill 1 yd. run (R.Bullock kick) (8-56, 3:23) M.Pruitt 2 yd. pass from R.Tannehill (R.Bullock kick) (5-19, 2:51)	Saints 0 6 6 6 6	Titans 3 3 6 13 20
Game 10 Team Titans Gaints Titans Titans	2 Saints @ T Qtr 1 2 2 2	7 Time 0:52 12:59 7:44 1:38	R. 2021 Play Description (Drive Plays-Yards, Time) R. Bullock 28 yd. Field Goal (8-70, 3:38) T. Smith 11 yd. pass from T. Siemian (kick failed, wl) (6-75, 2:53) R. Bullock 36 yd. Field Goal (10-59, 5:15) R. Tannehill 1 yd. run (R. Bullock kick) (8-56, 3:23)	Saints 0 6 6 6	Titans 3 3 6 13
Game 10 Feam Fitans Saints Fitans Fitans Saints	2 2 2 3	7itans, Nov. 14 Time 0:52 12:59 7:44 1:38 12:02	Play Description (Drive Plays-Yards, Time) R.Bullock 28 yd. Field Goal (8-70, 3:38) T.Smith 11 yd. pass from T.Siemian (kick failed, wl) (6-75, 2:53) R.Bullock 36 yd. Field Goal (10-59, 5:15) R.Tannehill 1 yd. run (R.Bullock kick) (8-56, 3:23) M.Pruitt 2 yd. pass from R.Tannehill (R.Bullock kick) (5-19, 2:51)	Saints 0 6 6 6 6	Titans 3 3 6 13 20
Game 10: Feam Titans Saints Titans Titans Titans Titans Titans Titans Saints Titans Saints	2 Saints @ T Qtr 1 2 2 2 2 3 3 3	7itans, Nov. 14 Time 0:52 12:59 7:44 1:38 12:02 3:54 10:01	Play Description (Drive Plays-Yards, Time) R.Bullock 28 yd. Field Goal (8-70, 3:38) T.Smith 11 yd. pass from T.Siemian (kick failed, wl) (6-75, 2:53) R.Bullock 36 yd. Field Goal (10-59, 5:15) R.Tannehill 1 yd. run (R.Bullock kick) (8-56, 3:23) M.Pruitt 2 yd. pass from R.Tannehill (R.Bullock kick) (5-19, 2:51) M.Ingram 13 yd. run (kick failed, wl) (11-87, 5:11) R.Bullock 36 yd. Field Goal (11-55, 6:23)	Saints 0 6 6 6 6 12 12	Titans 3 3 6 13 20 20 23
Game 10: Feam Fitans Saints Fitans Fitans Fitans Fitans Saints Fitans Fitans	: Saints @ T Qtr 1 2 2 2 2 3 3 4	7itans, Nov. 14 Time 0:52 12:59 7:44 1:38 12:02 3:54	Play Description (Drive Plays-Yards, Time) R.Bullock 28 yd. Field Goal (8-70, 3:38) T.Smith 11 yd. pass from T.Siemian (kick failed, wl) (6-75, 2:53) R.Bullock 36 yd. Field Goal (10-59, 5:15) R.Tannehill 1 yd. run (R.Bullock kick) (8-56, 3:23) M.Pruitt 2 yd. pass from R.Tannehill (R.Bullock kick) (5-19, 2:51) M.Ingram 13 yd. run (kick failed, wl) (11-87, 5:11)	Saints 0 6 6 6 6 12	Titans 3 3 6 13 20 20
Game 10 Geam Titans Gaints Titans Titans Gaints Gaints Gaints	2 2 2 3 3 4 4 4 4	7itans, Nov. 14 Time 0:52 12:59 7:44 1:38 12:02 3:54 10:01 5:33 1:16	Play Description (Drive Plays-Yards, Time) R.Bullock 28 yd. Field Goal (8-70, 3:38) T.Smith 11 yd. pass from T.Siemian (kick failed, wl) (6-75, 2:53) R.Bullock 36 yd. Field Goal (10-59, 5:15) R.Tannehill 1 yd. run (R.Bullock kick) (8-56, 3:23) M.Pruitt 2 yd. pass from R.Tannehill (R.Bullock kick) (5-19, 2:51) M.Ingram 13 yd. run (kick failed, wl) (11-87, 5:11) R.Bullock 36 yd. Field Goal (11-55, 6:23) B.Johnson 20 yd. Field Goal (8-67, 4:28) M.Callaway 15 yd. pass from T.Siemian (pass failed) (7-71, 2:18)	Saints 0 6 6 6 12 12 15	Titans 3 3 6 13 20 20 23 23
Game 10 Feam Fitans Saints Fitans Fitans Fitans Fitans Saints Fitans Saints Saints Saints Saints Saints Saints	2 2 2 3 3 4 4 4 4	0:52 12:59 7:44 1:38 12:02 3:54 10:01 5:33	Play Description (Drive Plays-Yards, Time) R.Bullock 28 yd. Field Goal (8-70, 3:38) T.Smith 11 yd. pass from T.Siemian (kick failed, wl) (6-75, 2:53) R.Bullock 36 yd. Field Goal (10-59, 5:15) R.Tannehill 1 yd. run (R.Bullock kick) (8-56, 3:23) M.Pruitt 2 yd. pass from R.Tannehill (R.Bullock kick) (5-19, 2:51) M.Ingram 13 yd. run (kick failed, wl) (11-87, 5:11) R.Bullock 36 yd. Field Goal (11-55, 6:23) B.Johnson 20 yd. Field Goal (8-67, 4:28) M.Callaway 15 yd. pass from T.Siemian (pass failed) (7-71, 2:18)	Saints 0 6 6 6 12 12 15	Titans 3 3 6 13 20 20 23 23
Game 10 Feam Fitans Saints Fitans Fitans Saints Fitans Saints Fitans Saints Fitans Saints Gaints Game 11:	2 2 2 3 3 4 4 4 4 Texans @ T	7:44 138 12:02 3:54 10:01 5:33 1:16	Play Description (Drive Plays-Yards, Time) R.Bullock 28 yd. Field Goal (8-70, 3:38) T.Smith 11 yd. pass from T.Siemian (kick failed, wl) (6-75, 2:53) R.Bullock 36 yd. Field Goal (10-59, 5:15) R.Tannehill 1 yd. run (R.Bullock kick) (8-56, 3:23) M.Pruitt 2 yd. pass from R.Tannehill (R.Bullock kick) (5-19, 2:51) M.Ingram 13 yd. run (kick failed, wl) (11-87, 5:11) R.Bullock 36 yd. Field Goal (11-55, 6:23) B.Johnson 20 yd. Field Goal (8-67, 4:28) M.Callaway 15 yd. pass from T.Siemian (pass failed) (7-71, 2:18) 1, 2021 Play Description (Drive Plays-Yards, Time)	Saints 0 6 6 6 12 12 12 15 21	Titans 3 3 6 13 20 20 23 23 23
Game 10 Team Titans Saints Titans Titans Titans Titans Saints Titans Saints Titans Saints Titans Saints Titans Tit	2 2 2 3 3 4 4 4 4 2 Texans @ T	7itans, Nov. 14 Time 0:52 12:59 7:44 1:38 12:02 3:54 10:01 5:33 1:16 Titans, Nov. 2 Time 4:04	Play Description (Drive Plays-Yards, Time) R.Bullock 28 yd. Field Goal (8-70, 3:38) T.Smith 11 yd. pass from T.Siemian (kick failed, wl) (6-75, 2:53) R.Bullock 36 yd. Field Goal (10-59, 5:15) R.Tannehill 1 yd. run (R.Bullock kick) (8-56, 3:23) M.Pruitt 2 yd. pass from R.Tannehill (R.Bullock kick) (5-19, 2:51) M.Ingram 13 yd. run (kick failed, wl) (11-87, 5:11) R.Bullock 36 yd. Field Goal (11-55, 6:23) B.Johnson 20 yd. Field Goal (8-67, 4:28) M.Callaway 15 yd. pass from T.Siemian (pass failed) (7-71, 2:18) 1, 2021 Play Description (Drive Plays-Yards, Time) K.Fairbairn 43 yd. Field Goal (14-62, 6:58)	Saints 0 6 6 6 12 12 15 21 Texans	Titans 3 3 6 13 20 20 23 23 23 Titans
Game 10 Feam Fitans Fitans Fitans Fitans Fitans Fitans Fitans Fitans Foaints Fitans Foaints Foaints Foam Fexans Fexans Fexans	2 2 2 3 3 4 4 4 4 2 Texans @ TQtr	7itans, Nov. 14 Time 0:52 12:59 7:44 1:38 12:02 3:54 10:01 5:33 1:16 Titans, Nov. 2 Time 4:04 13:35	Play Description (Drive Plays-Yards, Time) R.Bullock 28 yd. Field Goal (8-70, 3:38) T.Smith 11 yd. pass from T.Siemian (kick failed, wl) (6-75, 2:53) R.Bullock 36 yd. Field Goal (10-59, 5:15) R.Tannehill 1 yd. run (R.Bullock kick) (8-56, 3:23) M.Pruitt 2 yd. pass from R.Tannehill (R.Bullock kick) (5-19, 2:51) M.Ingram 13 yd. run (kick failed, wl) (11-87, 5:11) R.Bullock 36 yd. Field Goal (11-55, 6:23) B.Johnson 20 yd. Field Goal (8-67, 4:28) M.Callaway 15 yd. pass from T.Siemian (pass failed) (7-71, 2:18) 1, 2021 Play Description (Drive Plays-Yards, Time) K.Fairbairn 43 yd. Field Goal (14-62, 6:58) K.Fairbairn 24 yd. Field Goal (4-0, 1:25)	Saints 0 6 6 6 12 12 15 21 Texans 3 6	Titans 3 3 6 13 20 20 23 23 23 Titans 0 0
Game 10 Team Titans Gaints Titans Gaints Titans Gaints	: Saints @ T Qtr 1 2 2 2 3 3 4 4 4 5: Texans @ T Qtr 1 2 2 2 3 3 4 4 4 4 2 2 4 4 4 4 4 6: Texans @ T 2 2 2 2 3 3 4 4 4 4 4 4 4 4 6: Texans @ T 2 2 2 2 3 4 4 4 4 4 4 4 4 4 6: Texans @ T 2 2 2	7:43 7:43 7:44 7:43 7:44 7:45 7:45 7:45 7:45 7:45 7:45 7:43	Play Description (Drive Plays-Yards, Time) R.Bullock 28 yd. Field Goal (8-70, 3:38) T.Smith 11 yd. pass from T.Siemian (kick failed, wl) (6-75, 2:53) R.Bullock 36 yd. Field Goal (10-59, 5:15) R.Tannehill 1 yd. run (R.Bullock kick) (8-56, 3:23) M.Pruitt 2 yd. pass from R.Tannehill (R.Bullock kick) (5-19, 2:51) M.Ingram 13 yd. run (kick failed, wl) (11-87, 5:11) R.Bullock 36 yd. Field Goal (11-55, 6:23) B.Johnson 20 yd. Field Goal (8-67, 4:28) M.Callaway 15 yd. pass from T.Siemian (pass failed) (7-71, 2:18) 1, 2021 Play Description (Drive Plays-Yards, Time) K.Fairbairn 43 yd. Field Goal (14-62, 6:58) K.Fairbairn 24 yd. Field Goal (4-0, 1:25) T.Taylor 7 yd. run (kick failed, wl) (9-76, 4:39)	Saints 0 6 6 6 6 12 12 15 21 Texans 3 6 12	Titans 3 3 6 13 20 20 23 23 23 23 Titans 0 0
Game 10 Feam Fitans Saints Fitans Fit	: Saints @ T Qtr 1 2 2 2 3 3 4 4 4 5: Texans @ T Qtr 1 2 2 3 3 3 4 4 4 4 3 5: Texans @ T 3 4 4 4 4 5: Texans @ T 3 6 7 8 8 8 8 8 8 8 8 8 8 8 8 8 8 8 8 8 8	7:43 7:00 7:44 7:45 7:45 7:45 7:45 7:45 7:45 7:45	Play Description (Drive Plays-Yards, Time) R.Bullock 28 yd. Field Goal (8-70, 3:38) T.Smith 11 yd. pass from T.Siemian (kick failed, wl) (6-75, 2:53) R.Bullock 36 yd. Field Goal (10-59, 5:15) R.Tannehill 1 yd. run (R.Bullock kick) (8-56, 3:23) M.Pruitt 2 yd. pass from R.Tannehill (R.Bullock kick) (5-19, 2:51) M.Ingram 13 yd. run (kick failed, wl) (11-87, 5:11) R.Bullock 36 yd. Field Goal (11-55, 6:23) B.Johnson 20 yd. Field Goal (8-67, 4:28) M.Callaway 15 yd. pass from T.Siemian (pass failed) (7-71, 2:18) 1, 2021 Play Description (Drive Plays-Yards, Time) K.Fairbairn 43 yd. Field Goal (14-62, 6:58) K.Fairbairn 24 yd. Field Goal (4-0, 1:25) T.Taylor 7 yd. run (kick failed, wl) (9-76, 4:39) T.Taylor 5 yd. run (K.Fairbairn kick) (3-5, 0:36)	Saints 0 6 6 6 6 12 12 15 21 Texans 3 6 12 19	Titans 3 3 6 13 20 20 23 23 23 23 0 0 0 0
Game 10 Feam Fitans Saints Fitans Fitans Saints Fitans Saints Gaints Feam Fexans	: Saints @ T Qtr 1 2 2 3 3 4 4 4 5: Texans @ T Qtr 1 2 2 3 3 3 4 4 4 4 3 5: Texans @ T 1 2 2 3 3 3	7:43 7:00 2:24	Play Description (Drive Plays-Yards, Time) R.Bullock 28 yd. Field Goal (8-70, 3:38) T.Smith 11 yd. pass from T.Siemian (kick failed, wl) (6-75, 2:53) R.Bullock 36 yd. Field Goal (10-59, 5:15) R.Tannehill 1 yd. run (R.Bullock kick) (8-56, 3:23) M.Pruitt 2 yd. pass from R.Tannehill (R.Bullock kick) (5-19, 2:51) M.Ingram 13 yd. run (kick failed, wl) (11-87, 5:11) R.Bullock 36 yd. Field Goal (11-55, 6:23) B.Johnson 20 yd. Field Goal (8-67, 4:28) M.Callaway 15 yd. pass from T.Siemian (pass failed) (7-71, 2:18) 1, 2021 Play Description (Drive Plays-Yards, Time) K.Fairbairn 43 yd. Field Goal (14-62, 6:58) K.Fairbairn 24 yd. Field Goal (4-0, 1:25) T.Taylor 7 yd. run (kick failed, wl) (9-76, 4:39) T.Taylor 5 yd. run (K.Fairbairn kick) (3-5, 0:36) D.Fitzpatrick 18 yd. pass from R.Tannehill (kick failed, wl) (13-78, 4:36)	Saints 0 6 6 6 12 12 15 21 Texans 3 6 12 19 19	Titans 3 3 6 13 20 20 23 23 23 23 Titans 0 0 0 0 6
Game 10 Feam Fitans Saints Fitans Saints Fitans Saints Saints Fitans Saints Feam Fexans Fexans Fexans Fexans Fexans Fitans Fitans Fitans Fitans Fitans Fitans	: Saints @ T Qtr 1 2 2 3 3 4 4 4 5: Texans @ ' Qtr 1 2 2 3 3 4 4 4 4 4 5: Texans @ ' 4 4 4 4 6: Texans @ ' 4 7 1 2 2 3 3 4 4 4 4 4 6: Texans @ ' 4 4 4 4 4 6: Texans @ ' 4 4 4 4 4 6: Texans @ ' 4 4 4 4 4 4 6: Texans @ ' 4 4 4 4 4 4 4 6: Texans @ ' 4 4 4 4 4 4 4 4 4 4 4 4 4 4 4 4 4 4 4	7:44 7:00 7:47 7:47 7:47 7:47 7:47	Play Description (Drive Plays-Yards, Time) R.Bullock 28 yd. Field Goal (8-70, 3:38) T.Smith 11 yd. pass from T.Siemian (kick failed, wl) (6-75, 2:53) R.Bullock 36 yd. Field Goal (10-59, 5:15) R.Tannehill 1 yd. run (R.Bullock kick) (8-56, 3:23) M.Pruitt 2 yd. pass from R.Tannehill (R.Bullock kick) (5-19, 2:51) M.Ingram 13 yd. run (kick failed, wl) (11-87, 5:11) R.Bullock 36 yd. Field Goal (11-55, 6:23) B.Johnson 20 yd. Field Goal (8-67, 4:28) M.Callaway 15 yd. pass from T.Siemian (pass failed) (7-71, 2:18) 1, 2021 Play Description (Drive Plays-Yards, Time) K.Fairbairn 43 yd. Field Goal (14-62, 6:58) K.Fairbairn 24 yd. Field Goal (4-0, 1:25) T.Taylor 7 yd. run (kick failed, wl) (9-76, 4:39) T.Taylor 5 yd. run (K.Fairbairn kick) (3-5, 0:36) D.Fitzpatrick 18 yd. pass from R.Tannehill (kick failed, wl) (13-78, 4:36) A.Firkser fumble recovery in end zone (R.Bullock kick) (6-36, 2:15)	Saints 0 6 6 6 12 12 15 21 Texans 3 6 12 19 19	Titans 3 3 6 13 20 20 23 23 23 Titans 0 0 0 6 13
Game 10 Feam Fitans Saints Fitans Saints Fitans Saints Saints Fitans Saints Feam Fexans Fexans Fexans Fexans Fexans Fitans Fitans Fitans Fitans Fitans Fitans	: Saints @ T Qtr 1 2 2 3 3 4 4 4 5: Texans @ T Qtr 1 2 2 3 3 3 4 4 4 4 3 5: Texans @ T 1 2 2 3 3 3	7:43 7:00 2:24	Play Description (Drive Plays-Yards, Time) R.Bullock 28 yd. Field Goal (8-70, 3:38) T.Smith 11 yd. pass from T.Siemian (kick failed, wl) (6-75, 2:53) R.Bullock 36 yd. Field Goal (10-59, 5:15) R.Tannehill 1 yd. run (R.Bullock kick) (8-56, 3:23) M.Pruitt 2 yd. pass from R.Tannehill (R.Bullock kick) (5-19, 2:51) M.Ingram 13 yd. run (kick failed, wl) (11-87, 5:11) R.Bullock 36 yd. Field Goal (11-55, 6:23) B.Johnson 20 yd. Field Goal (8-67, 4:28) M.Callaway 15 yd. pass from T.Siemian (pass failed) (7-71, 2:18) 1, 2021 Play Description (Drive Plays-Yards, Time) K.Fairbairn 43 yd. Field Goal (14-62, 6:58) K.Fairbairn 24 yd. Field Goal (4-0, 1:25) T.Taylor 7 yd. run (kick failed, wl) (9-76, 4:39) T.Taylor 5 yd. run (K.Fairbairn kick) (3-5, 0:36) D.Fitzpatrick 18 yd. pass from R.Tannehill (kick failed, wl) (13-78, 4:36)	Saints 0 6 6 6 12 12 15 21 Texans 3 6 12 19 19	Titans 3 3 6 13 20 20 23 23 23 Titans 0 0 0 0 6
Game 10 Feam Fitans Gaints Fitans	E Saints @ T Qtr 1 2 2 2 3 3 4 4 4 7 Texans @ T 2 2 3 3 4 4 4 5 Texans @ T 1 2 2 3 3 4 4 4 4 5 Texans @ T 1 2 2 3 3 4 4 4 4 4 Texans @ T 1 2 2 3 3 4 4 4 4 Texans @ T 1 2 2 3 3 4 4 4 Texans @ T 1 2 2 3 3 4 4 4 Texans @ T 1 2 2 3 3 4 4 4 Texans @ T 1 2 2 3 3 4 4 4 Texans @ T 1 2 2 3 3 4 4 4 Texans @ T 1 2 2 3 3 4 4 4 Texans @ T 1 4 Texans @ T 1 Texans @ T	7:44 1:38 12:02 3:54 10:01 5:33 1:16 7:40 4:04 13:35 7:43 7:00 2:24 7:47 3:26	Play Description (Drive Plays-Yards, Time) R.Bullock 28 yd. Field Goal (8-70, 3:38) T.Smith 11 yd. pass from T.Siemian (kick failed, wl) (6-75, 2:53) R.Bullock 36 yd. Field Goal (10-59, 5:15) R.Tannehill 1 yd. run (R.Bullock kick) (8-56, 3:23) M.Pruitt 2 yd. pass from R.Tannehill (R.Bullock kick) (5-19, 2:51) M.Ingram 13 yd. run (kick failed, wl) (11-87, 5:11) R.Bullock 36 yd. Field Goal (11-55, 6:23) B.Johnson 20 yd. Field Goal (8-67, 4:28) M.Callaway 15 yd. pass from T.Siemian (pass failed) (7-71, 2:18) 1, 2021 Play Description (Drive Plays-Yards, Time) K.Fairbairn 43 yd. Field Goal (14-62, 6:58) K.Fairbairn 24 yd. Field Goal (4-0, 1:25) T.Taylor 7 yd. run (kick failed, wl) (9-76, 4:39) T.Taylor 5 yd. run (K.Fairbairn kick) (3-5, 0:36) D.Fitzpatrick 18 yd. pass from R.Tannehill (kick failed, wl) (13-78, 4:36) A.Firkser fumble recovery in end zone (R.Bullock kick) (6-36, 2:15) K.Fairbairn 37 yd. Field Goal (44, 0:16)	Saints 0 6 6 6 6 12 12 15 21 Texans 3 6 12 19 19 19 22	Titans 3 3 6 13 20 20 23 23 23 Titans 0 0 0 6 13 13
Game 10 Team Titans Saints Titans Titans Titans Saints Titans Saints Titans Saints Saints Saints Feam Texans	: Saints @ T Qtr 1 2 2 2 3 3 4 4 4 7 : Texans @	Time 0:52 12:59 7:44 1:38 12:02 3:54 10:01 5:33 1:16 Titans, Nov. 2 Time 4:04 13:35 7:43 7:00 2:24 7:47 3:26 atriots, Nov. 2 Time	Play Description (Drive Plays-Yards, Time) R.Bullock 28 yd. Field Goal (8-70, 3:38) T.Smith 11 yd. pass from T.Siemian (kick failed, wl) (6-75, 2:53) R.Bullock 36 yd. Field Goal (10-59, 5:15) R.Tannehill 1 yd. run (R.Bullock kick) (8-56, 3:23) M.Pruitt 2 yd. pass from R.Tannehill (R.Bullock kick) (5-19, 2:51) M.Ingram 13 yd. run (kick failed, wl) (11-87, 5:11) R.Bullock 36 yd. Field Goal (11-55, 6:23) B.Johnson 20 yd. Field Goal (8-67, 4:28) M.Callaway 15 yd. pass from T.Siemian (pass failed) (7-71, 2:18) 1, 2021 Play Description (Drive Plays-Yards, Time) K.Fairbairn 43 yd. Field Goal (14-62, 6:58) K.Fairbairn 24 yd. Field Goal (4-0, 1:25) T.Taylor 7 yd. run (kick failed, wl) (9-76, 4:39) T.Taylor 5 yd. run (K.Fairbairn kick) (3-5, 0:36) D.Fitzpatrick 18 yd. pass from R.Tannehill (kick failed, wl) (13-78, 4:36) A.Firkser fumble recovery in end zone (R.Bullock kick) (6-36, 2:15) K.Fairbairn 37 yd. Field Goal (44, 0:16) 28, 2021 Play Description (Drive Plays-Yards, Time)	Saints 0 6 6 6 12 12 15 21 Texans 3 6 12 19 19 19 22 Titans	Titans 3 3 6 13 20 20 23 23 23 Titans 0 0 0 13 13 13
Game 10 Feam Fittans Saints Fittans Saints Fittans Saints Fittans Feam Fexans	: Saints @ T Qtr 1 2 2 2 3 3 4 4 4 4 : Texans @ T 2 2 3 3 4 4 4 : Titans @ P Qtr 1	7:43 7:00 2:24 7:47 3:26 7:37	Play Description (Drive Plays-Yards, Time) R.Bullock 28 yd. Field Goal (8-70, 3:38) T.Smith 11 yd. pass from T.Siemian (kick failed, wl) (6-75, 2:53) R.Bullock 36 yd. Field Goal (10-59, 5:15) R.Tannehill 1 yd. run (R.Bullock kick) (8-56, 3:23) M.Pruitt 2 yd. pass from R.Tannehill (R.Bullock kick) (5-19, 2:51) M.Ingram 13 yd. run (kick failed, wl) (11-87, 5:11) R.Bullock 36 yd. Field Goal (11-55, 6:23) B.Johnson 20 yd. Field Goal (8-67, 4:28) M.Callaway 15 yd. pass from T.Siemian (pass failed) (7-71, 2:18) 1, 2021 Play Description (Drive Plays-Yards, Time) K.Fairbairn 43 yd. Field Goal (14-62, 6:58) K.Fairbairn 24 yd. Field Goal (4-0, 1:25) T.Taylor 7 yd. run (kick failed, wl) (9-76, 4:39) T.Taylor 5 yd. run (K.Fairbairn kick) (3-5, 0:36) D.Fitzpatrick 18 yd. pass from R.Tannehill (kick failed, wl) (13-78, 4:36) A.Firkser fumble recovery in end zone (R.Bullock kick) (6-36, 2:15) K.Fairbairn 37 yd. Field Goal (44, 0:16) 28, 2021 Play Description (Drive Plays-Yards, Time) K.Bourne 4 yd. pass from M.Jones (N.Folk kick) (9-37, 4:46)	Saints 0 6 6 6 6 12 12 15 21 Texans 3 6 12 19 19 22 Titans 0	Titans 3 3 6 13 20 20 23 23 23 23 Titans 0 0 0 6 13 13 13 Patriots 7
Game 10 Feam Fitans Saints Fitans Fit	: Saints @ T Qtr 1 2 2 3 3 4 4 4 5: Texans @ T Qtr 1 2 2 3 3 4 4 4 : Titans @ P Qtr 1 2 2 3 3 4 4 4 4	itans, Nov. 14 Time 0:52 12:59 7:44 1:38 12:02 3:54 10:01 5:33 1:16 Fitans, Nov. 2 Time 4:04 13:35 7:43 7:00 2:24 7:47 3:26 atriots, Nov. 2 Time 7:37 14:28	Play Description (Drive Plays-Yards, Time) R.Bullock 28 yd. Field Goal (8-70, 3:38) T.Smith 11 yd. pass from T.Siemian (kick failed, wl) (6-75, 2:53) R.Bullock 36 yd. Field Goal (10-59, 5:15) R.Tannehill 1 yd. run (R.Bullock kick) (8-56, 3:23) M.Pruitt 2 yd. pass from R.Tannehill (R.Bullock kick) (5-19, 2:51) M.Ingram 13 yd. run (kick failed, wl) (11-87, 5:11) R.Bullock 36 yd. Field Goal (11-55, 6:23) B.Johnson 20 yd. Field Goal (8-67, 4:28) M.Callaway 15 yd. pass from T.Siemian (pass failed) (7-71, 2:18) 1, 2021 Play Description (Drive Plays-Yards, Time) K.Fairbairn 43 yd. Field Goal (14-62, 6:58) K.Fairbairn 24 yd. Field Goal (4-0, 1:25) T.Taylor 7 yd. run (kick failed, wl) (9-76, 4:39) T.Taylor 5 yd. run (K.Fairbairn kick) (3-5, 0:36) D.Fitzpatrick 18 yd. pass from R.Tannehill (kick failed, wl) (13-78, 4:36) A.Firkser fumble recovery in end zone (R.Bullock kick) (6-36, 2:15) K.Fairbairn 37 yd. Field Goal (44, 0:16) 28, 2021 Play Description (Drive Plays-Yards, Time) K.Bourne 4 yd. pass from M.Jones (N.Folk kick) (9-37, 4:46) N.Westbrook-Ikhine 1 yd. pass from R.Tannehill (kick failed, hru) (14-74, 8:09)	Saints	Titans 3 3 6 13 20 20 23 23 23 23 Titans 0 0 0 6 13 13 Patriots 7
Game 10 Feam Fitans Saints Fitans Fitans Fitans Fitans Fitans Fitans Fitans Fitans Fitans Feam Feam Feam Feans Fexans	: Saints @ T Qtr 1 2 2 3 3 4 4 4 5: Texans @ T Qtr 1 2 2 3 3 4 4 4 :: Titans @ P Qtr 1 2 2 3 3 4 4 4 2 2 3 3 4 4 4 4 2 3 3 4 4 4 4	itans, Nov. 14 Time 0:52 12:59 7:44 1:38 12:02 3:54 10:01 5:33 1:16 Titans, Nov. 2 Time 4:04 13:35 7:43 7:00 2:24 7:47 3:26 attriots, Nov. 2 Time 7:37 14:28 9:50	Play Description (Drive Plays-Yards, Time) R.Bullock 28 yd. Field Goal (8-70, 3:38) T.Smith 11 yd. pass from T.Siemian (kick failed, wl) (6-75, 2:53) R.Bullock 36 yd. Field Goal (10-59, 5:15) R.Tannehill 1 yd. run (R.Bullock kick) (8-56, 3:23) M.Pruitt 2 yd. pass from R.Tannehill (R.Bullock kick) (5-19, 2:51) M.Ingram 13 yd. run (kick failed, wl) (11-87, 5:11) R.Bullock 36 yd. Field Goal (11-55, 6:23) B.Johnson 20 yd. Field Goal (8-67, 4:28) M.Callaway 15 yd. pass from T.Siemian (pass failed) (7-71, 2:18) 1, 2021 Play Description (Drive Plays-Yards, Time) K.Fairbairn 43 yd. Field Goal (14-62, 6:58) K.Fairbairn 24 yd. Field Goal (4-0, 1:25) T.Taylor 7 yd. run (kick failed, wl) (9-76, 4:39) T.Taylor 5 yd. run (K.Fairbairn kick) (3-5, 0:36) D.Fitzpatrick 18 yd. pass from R.Tannehill (kick failed, wl) (13-78, 4:36) A.Firkser fumble recovery in end zone (R.Bullock kick) (6-36, 2:15) K.Fairbairn 37 yd. Field Goal (44, 0:16) 28, 2021 Play Description (Drive Plays-Yards, Time) K.Bourne 4 yd. pass from M.Jones (N.Folk kick) (9-37, 4:46) N.Westbrook-Ikhine 1 yd. pass from R.Tannehill (kick failed, hru) (14-74, 8:09) N.Folk 22 yd. Field Goal (8-75, 4:38)	Saints	Titans 3 3 6 13 20 20 23 23 23 23 Titans 0 0 0 6 13 13 13 Patriots 7 7 10
Game 10: Team Titans Gaints Titans Gaints Titans Gaints Ga	: Saints @ T Qtr 1 2 2 3 3 4 4 4 5: Texans @ ** Qtr 1 2 2 3 3 4 4 4 : Titans @ P Qtr 1 2 2 3 3 4 4 4 2 2 3 3 4 4 4 4 5: Titans @ P Qtr 1 2 2 2 2 2 2	7:43 7:40 7:40 7:40 7:44 7:45 7:44 7:45 7:45 7:45 7:45 7:45	Play Description (Drive Plays-Yards, Time) R.Bullock 28 yd. Field Goal (8-70, 3:38) T.Smith 11 yd. pass from T.Siemian (kick failed, wl) (6-75, 2:53) R.Bullock 36 yd. Field Goal (10-59, 5:15) R.Tannehill 1 yd. run (R.Bullock kick) (8-56, 3:23) M.Pruitt 2 yd. pass from R.Tannehill (R.Bullock kick) (5-19, 2:51) M.Ingram 13 yd. run (kick failed, wl) (11-87, 5:11) R.Bullock 36 yd. Field Goal (11-55, 6:23) B.Johnson 20 yd. Field Goal (8-67, 4:28) M.Callaway 15 yd. pass from T.Siemian (pass failed) (7-71, 2:18) 1, 2021 Play Description (Drive Plays-Yards, Time) K.Fairbairn 43 yd. Field Goal (14-62, 6:58) K.Fairbairn 24 yd. Field Goal (4-0, 1:25) T.Taylor 7 yd. run (kick failed, wl) (9-76, 4:39) T.Taylor 5 yd. run (K.Fairbairn kick) (3-5, 0:36) D.Fitzpatrick 18 yd. pass from R.Tannehill (kick failed, wl) (13-78, 4:36) A.Firkser fumble recovery in end zone (R.Bullock kick) (6-36, 2:15) K.Fairbairn 37 yd. Field Goal (44, 0:16) 28, 2021 Play Description (Drive Plays-Yards, Time) K.Bourne 4 yd. pass from M.Jones (N.Folk kick) (9-37, 4:46) N.Westbrook-lkhine 1 yd. pass from R.Tannehill (kick failed, hru) (14-74, 8:09) N.Folk 22 yd. Field Goal (8-75, 4:38) N.Folk 37 yd. Field Goal (6-47, 2:57)	Saints	Titans 3 3 6 13 20 20 23 23 23 23 Titans 0 0 0 6 13 13 Patriots 7 7
Game 10 Feam Fitans Feam Feam Fexans	: Saints @ T Qtr 1 2 2 3 3 4 4 4 5: Texans @ ** Qtr 1 2 2 3 3 4 4 4 :: Titans @ P Qtr 1 2 2 3 3 4 4 4 2 2 2 3 3 4 4 4 2 2 2 3 3 4 4 4 2 2 2 2	itans, Nov. 14 Time 0:52 12:59 7:44 1:38 12:02 3:54 10:01 5:33 1:16 Titans, Nov. 2 Time 4:04 13:35 7:43 7:00 2:24 7:47 3:26 attriots, Nov. 2 Time 7:37 14:28 9:50	Play Description (Drive Plays-Yards, Time) R.Bullock 28 yd. Field Goal (8-70, 3:38) T.Smith 11 yd. pass from T.Siemian (kick failed, wl) (6-75, 2:53) R.Bullock 36 yd. Field Goal (10-59, 5:15) R.Tannehill 1 yd. run (R.Bullock kick) (8-56, 3:23) M.Pruitt 2 yd. pass from R.Tannehill (R.Bullock kick) (5-19, 2:51) M.Ingram 13 yd. run (kick failed, wl) (11-87, 5:11) R.Bullock 36 yd. Field Goal (11-55, 6:23) B.Johnson 20 yd. Field Goal (8-67, 4:28) M.Callaway 15 yd. pass from T.Siemian (pass failed) (7-71, 2:18) 1, 2021 Play Description (Drive Plays-Yards, Time) K.Fairbairn 43 yd. Field Goal (14-62, 6:58) K.Fairbairn 24 yd. Field Goal (4-0, 1:25) T.Taylor 7 yd. run (kick failed, wl) (9-76, 4:39) T.Taylor 5 yd. run (K.Fairbairn kick) (3-5, 0:36) D.Fitzpatrick 18 yd. pass from R.Tannehill (kick failed, wl) (13-78, 4:36) A.Firkser fumble recovery in end zone (R.Bullock kick) (6-36, 2:15) K.Fairbairn 37 yd. Field Goal (44, 0:16) 28, 2021 Play Description (Drive Plays-Yards, Time) K.Bourne 4 yd. pass from M.Jones (N.Folk kick) (9-37, 4:46) N.Westbrook-Ikhine 1 yd. pass from R.Tannehill (kick failed, hru) (14-74, 8:09) N.Folk 22 yd. Field Goal (8-75, 4:38)	Saints	Titans 3 3 6 13 20 20 23 23 23 23 Titans 0 0 0 6 13 13 13 Patriots 7 7 10
Game 10 Feam Fitans Fit	: Saints @ T Qtr 1 2 2 3 3 4 4 4 5: Texans @ ** Qtr 1 2 2 3 3 4 4 4 : Titans @ P Qtr 1 2 2 3 3 4 4 4 2 2 3 3 4 4 4 4 5: Titans @ P Qtr 1 2 2 2 2 2 2	7:43 7:40 7:40 7:40 7:44 7:45 7:44 7:45 7:45 7:45 7:45 7:45	Play Description (Drive Plays-Yards, Time) R.Bullock 28 yd. Field Goal (8-70, 3:38) T.Smith 11 yd. pass from T.Siemian (kick failed, wl) (6-75, 2:53) R.Bullock 36 yd. Field Goal (10-59, 5:15) R.Tannehill 1 yd. run (R.Bullock kick) (8-56, 3:23) M.Pruitt 2 yd. pass from R.Tannehill (R.Bullock kick) (5-19, 2:51) M.Ingram 13 yd. run (kick failed, wl) (11-87, 5:11) R.Bullock 36 yd. Field Goal (11-55, 6:23) B.Johnson 20 yd. Field Goal (8-67, 4:28) M.Callaway 15 yd. pass from T.Siemian (pass failed) (7-71, 2:18) 1, 2021 Play Description (Drive Plays-Yards, Time) K.Fairbairn 43 yd. Field Goal (14-62, 6:58) K.Fairbairn 24 yd. Field Goal (4-0, 1:25) T.Taylor 7 yd. run (kick failed, wl) (9-76, 4:39) T.Taylor 5 yd. run (K.Fairbairn kick) (3-5, 0:36) D.Fitzpatrick 18 yd. pass from R.Tannehill (kick failed, wl) (13-78, 4:36) A.Firkser fumble recovery in end zone (R.Bullock kick) (6-36, 2:15) K.Fairbairn 37 yd. Field Goal (44, 0:16) 28, 2021 Play Description (Drive Plays-Yards, Time) K.Bourne 4 yd. pass from M.Jones (N.Folk kick) (9-37, 4:46) N.Westbrook-lkhine 1 yd. pass from R.Tannehill (kick failed, hru) (14-74, 8:09) N.Folk 22 yd. Field Goal (8-75, 4:38) N.Folk 37 yd. Field Goal (6-47, 2:57)	Saints	Titans 3 3 6 13 20 20 23 23 23 23 Titans 0 0 0 6 13 13 13 Patriots 7 7 10 13
Game 10 Feam Fitans Gaints Fitans Fitans Fitans Fitans Gaints Fitans Gaints Fitans Foam Fexam Fexans	: Saints @ T Qtr 1 2 2 3 3 4 4 4 5: Texans @ ** Qtr 1 2 2 3 3 4 4 4 :: Titans @ P Qtr 1 2 2 3 3 4 4 4 2 2 2 3 3 4 4 4 2 2 2 3 3 4 4 4 2 2 2 2	7:44 7:40 7:40 7:40 7:40 7:40 7:40 7:40	Play Description (Drive Plays-Yards, Time) R.Bullock 28 yd. Field Goal (8-70, 3:38) T.Smith 11 yd. pass from T.Siemian (kick failed, wl) (6-75, 2:53) R.Bullock 36 yd. Field Goal (10-59, 5:15) R.Tannehill 1 yd. run (R.Bullock kick) (8-56, 3:23) M.Pruitt 2 yd. pass from R.Tannehill (R.Bullock kick) (5-19, 2:51) M.Ingram 13 yd. run (kick failed, wl) (11-87, 5:11) R.Bullock 36 yd. Field Goal (11-55, 6:23) B.Johnson 20 yd. Field Goal (8-67, 4:28) M.Callaway 15 yd. pass from T.Siemian (pass failed) (7-71, 2:18) 1, 2021 Play Description (Drive Plays-Yards, Time) K.Fairbairn 43 yd. Field Goal (4-0, 1:25) T.Taylor 7 yd. run (kick failed, wl) (9-76, 4:39) T.Taylor 7 yd. run (kick failed, wl) (9-76, 4:39) T.Taylor 5 yd. run (K.Fairbairn kick) (3-5, 0:36) D.Fitzpatrick 18 yd. pass from R.Tannehill (kick failed, wl) (13-78, 4:36) A.Firkser fumble recovery in end zone (R.Bullock kick) (6-36, 2:15) K.Fairbairn 37 yd. Field Goal (44, 0:16) 28, 2021 Play Description (Drive Plays-Yards, Time) K.Bourne 4 yd. pass from M.Jones (N.Folk kick) (9-37, 4:46) N.Westbrook-Ikhine 1 yd. pass from R.Tannehill (kick failed, hru) (14-74, 8:09) N.Folk 22 yd. Field Goal (6-47, 2:57) N.Folk 37 yd. Field Goal (6-42, 0:53)	Saints	Titans 3 3 6 13 20 20 23 23 23 23 Titans 0 0 0 6 13 13 13 Patriots 7 10 13 16
Game 10 Feam Fitans Faints Fitans Fit	: Saints @ T Qtr 1 2 2 3 3 4 4 4 4 : Texans @ T Qtr 1 2 3 3 4 4 4 : Titans @ P Qtr 1 2 2 3 3 4 4 4 3 3 4 4 4 3 3 4 4 4 3 3 4 4 4 3 3 4 4 4 3 3 4 4 4 3 3 4 4 4 3 3 4 4 4 3 3 4 4 4 3 3 4 4 4 3 3 3 3 4 4 4 3 3 3 3 4 4 4 4 3 3 3 3 4 4 4 4 3 3 3 3 4 4 4 3 3 3 3 4 4 4 4 4 8 3 3 3 3	itans, Nov. 14 Time 0:52 12:59 7:44 1:38 12:02 3:54 10:01 5:33 1:16 Fitans, Nov. 2 Time 4:04 13:35 7:43 7:00 2:24 7:47 3:26 Fatriots, Nov. 2 Time 7:37 14:28 9:50 3:04 0:58 0:37 11:13	Play Description (Drive Plays-Yards, Time) R. Bullock 28 yd. Field Goal (8-70, 3:38) T. Smith 11 yd. pass from T. Siemian (kick failed, wl) (6-75, 2:53) R. Bullock 36 yd. Field Goal (10-59, 5:15) R. Tannehill 1 yd. run (R. Bullock kick) (8-56, 3:23) M. Pruitt 2 yd. pass from R. Tannehill (R. Bullock kick) (5-19, 2:51) M. Ingram 13 yd. run (kick failed, wl) (11-87, 5:11) R. Bullock 36 yd. Field Goal (11-55, 6:23) B. Johnson 20 yd. Field Goal (8-67, 4:28) M. Callaway 15 yd. pass from T. Siemian (pass failed) (7-71, 2:18) 1, 2021 Play Description (Drive Plays-Yards, Time) K. Fairbairn 43 yd. Field Goal (4-62, 6:58) K. Fairbairn 24 yd. Field Goal (4-0, 1:25) T. Taylor 7 yd. run (kick failed, wl) (9-76, 4:39) T. Taylor 5 yd. run (K. Fairbairn kick) (3-5, 0:36) D. Fitzpatrick 18 yd. pass from R. Tannehill (kick failed, wl) (13-78, 4:36) A. Firkser fumble recovery in end zone (R. Bullock kick) (6-36, 2:15) K. Fairbairn 37 yd. Field Goal (44, 0:16) 28, 2021 Play Description (Drive Plays-Yards, Time) K. Bourne 4 yd. pass from M. Jones (N. Folk kick) (9-37, 4:46) N. Westbrook-Ikhine 1 yd. pass from R. Tannehill (kick failed, hru) (14-74, 8:09) N. Folk 22 yd. Field Goal (6-47, 2:57) N. Folk 44 yd. Field Goal (6-47, 0:53) D. Hilliard 68 yd. run (R. Bullock kick) (3-75, 0:21) N. Folk 28 yd. Field Goal (8-39, 3:47)	Saints	Titans 3 3 6 13 20 20 23 23 23 Titans 0 0 0 0 6 13 13 13 Patriots 7 7 10 13 16 16 16 19
Game 10 Feam Fitans	: Saints @ T Qtr 1 2 2 3 3 4 4 4 5: Texans @ T Qtr 1 2 2 3 3 4 4 4 5: Titans @ F Qtr 1 2 2 3 3 4 4 4 2 2 3 3 4 4 4 2 2 3 3 4 4 4 2 2 2 2	itans, Nov. 14 Time 0:52 12:59 7:44 1:38 12:02 3:54 10:01 5:33 1:16 Titans, Nov. 2 Time 4:04 13:35 7:43 7:00 2:24 7:47 3:26 atriots, Nov. 2 Time 7:37 14:28 9:50 3:04 0:58 0:37	Play Description (Drive Plays-Yards, Time) R. Bullock 28 yd. Field Goal (8-70, 3:38) T. Smith 11 yd. pass from T. Siemian (kick failed, wl) (6-75, 2:53) R. Bullock 36 yd. Field Goal (10-59, 5:15) R. Tannehill 1 yd. run (R. Bullock kick) (8-56, 3:23) M. Pruitt 2 yd. pass from R. Tannehill (R. Bullock kick) (5-19, 2:51) M. Ingram 13 yd. run (kick failed, wl) (11-87, 5:11) R. Bullock 36 yd. Field Goal (11-55, 6:23) B. Johnson 20 yd. Field Goal (8-67, 4:28) M. Callaway 15 yd. pass from T. Siemian (pass failed) (7-71, 2:18) 1, 2021 Play Description (Drive Plays-Yards, Time) K. Fairbairn 43 yd. Field Goal (4-62, 6:58) K. Fairbairn 24 yd. Field Goal (4-0, 1:25) T. Taylor 7 yd. run (kick failed, wl) (9-76, 4:39) T. Taylor 5 yd. run (K. Fairbairn kick) (3-5, 0:36) D. Fitzpatrick 18 yd. pass from R. Tannehill (kick failed, wl) (13-78, 4:36) A. Firkser fumble recovery in end zone (R. Bullock kick) (6-36, 2:15) K. Fairbairn 37 yd. Field Goal (44, 0:16) 28, 2021 Play Description (Drive Plays-Yards, Time) K. Bourne 4 yd. pass from M. Jones (N. Folk kick) (9-37, 4:46) N. Westbrook-likhine 1 yd. pass from R. Tannehill (kick failed, hru) (14-74, 8:09) N. Folk 22 yd. Field Goal (6-47, 2:57) N. Folk 44 yd. Field Goal (6-42, 0:53) D. Hilliard 68 yd. run (R. Bullock kick) (3-75, 0:21)	Saints	Titans 3 3 6 13 20 20 23 23 23 23 Titans 0 0 0 6 13 13 13 Patriots 7 7 10 13 16 16

_	_	_		_					_	_	_		_		_					
- 1		L				I NII					-	•					1		м	

Same 13: Team	Qtr	Time	Play Description (Drive Plays-Yards, Time)	Jaguars	Titans
ītans	1	10:03	D.Foreman 5 yd. run (R.Bullock kick) (10-74, 4:57)	0	7
ïtans	2	3:10	R.Bullock 44 yd. Field Goal (15-62, 8:04)	0	10
itans	3	2:51	R.Tannehill 5 yd. run (R.Bullock kick) (11-69, 5:10)	0	17
ītans	4	2:20	R.Bullock 29 yd. Field Goal (4-3, 1:12)	0	20
Same 14:	Titans @ S	teelers, Dec. 1	7, 2021		
Геат	Qtr	Time	Play Description (Drive Plays-Yards, Time)	Titans	Steelers
Γitans	1	7:41	R.Tannehill 1 yd. run (R.Bullock kick) (6-25, 2:29)	7	0
Γitans	1	1:13	R.Bullock 26 yd. Field Goal (11-45, 4:54)	10	0
Steelers	2	10:35	C.Boswell 36 yd. Field Goal (5-18, 2:11)	10	3
Titans	2	0:18	R.Bullock 32 yd. Field Goal (19-64,10:17)	13	3
Steelers	3	3:08	B.Roethlisberger 1 yd. run (C.Boswell kick) (8-63, 3:59)	13	10
Steelers	4	13:24	C.Boswell 28 yd. Field Goal (7-31, 2:26)	13	13
Steelers	4	7:20	C.Boswell 46 yd. Field Goal (4-4, 1:56)	13	16
Steelers	4	4:29	C.Boswell 48 yd. Field Goal (4-5, 2:07)	13	19
		tans, Dec. 23,			
<u>Feam</u>	Qtr	Time	Play Description (Drive Plays-Yards, Time)	49ers	Titans
19ers	1	9:57	J.Wilson 1 yd. run (R.Gould kick) (9-75, 5:03)	7	0
19ers	2	8:31	R.Gould 48 yd. Field Goal (11-33, 6:19)	10	0
Fitans	3	8:45	R.Bullock 38 yd. Field Goal (13-55, 6:15)	10	3
Γitans	3	7:13	D.Foreman 3 yd. run (R.Bullock kick) (4-18, 1:23)	10	10
Fitans	4	13:02	A.Brown 18 yd. pass from R.Tannehill (R.Bullock kick) (7-59, 3:51)	10	17
l9ers	4	2:20	B.Aiyuk 2 yd. pass from J.Garoppolo (R.Gould kick) (8-95, 2:58) R.Bullock 44 yd. Field Goal (8-49, 2:16)	17 17	17 20
	4	0:04		17	20
Game 16: Feam	Dolphins @ Qtr	Titans, Jan. 2	2, 2021 Play Description (Drive Plays-Yards, Time)	Dolphins	Titans
Game 16: Team Titans	Dolphins @ Qtr 1	Titans, Jan. 2 Time 1:24	2, 2021 Play Description (Drive Plays-Yards, Time) G.Swaim 1 yd. pass from R.Tannehill (R.Bullock kick) (8-46, 4:11)	Dolphins 0	Titans
Game 16: Team Titans Titans	Dolphins @ Qtr 1 2	Titans, Jan. 2 Time 1:24 14:15	2, 2021 Play Description (Drive Plays-Yards, Time) G.Swaim 1 yd. pass from R.Tannehill (R.Bullock kick) (8-46, 4:11) R.Bullock 23 yd. Field Goal (4-9, 1:50)	Dolphins 0 0	Titans 7 10
Game 16: Feam Titans Titans Oolphins	Dolphins @ Qtr 1 2 2	Titans, Jan. 2 Time 1:24 14:15 9:43	Play Description (Drive Plays-Yards, Time) G.Swaim 1 yd. pass from R.Tannehill (R.Bullock kick) (8-46, 4:11) R.Bullock 23 yd. Field Goal (4-9, 1:50) J.Sanders 39 yd. Field Goal (10-54, 4:32)	Dolphins 0 0 3	Titans 7 10 10
Game 16: Feam Titans Titans Oolphins Titans	Dolphins @ Qtr 1 2 2 2 2	Titans, Jan. 2 Time 1:24 14:15 9:43 3:18	Play Description (Drive Plays-Yards, Time) G.Swaim 1 yd. pass from R.Tannehill (R.Bullock kick) (8-46, 4:11) R.Bullock 23 yd. Field Goal (4-9, 1:50) J.Sanders 39 yd. Field Goal (10-54, 4:32) D.Foreman 21 yd. run (R.Bullock kick) (11-75, 6:25)	Dolphins 0 0 3 3	Titans 7 10 10 17
Team Titans Titans Oolphins Titans Titans	Dolphins @ Qtr 1 2 2 2 4	Titans, Jan. 2 Time 1:24 14:15 9:43 3:18 7:42	Play Description (Drive Plays-Yards, Time) G.Swaim 1 yd. pass from R.Tannehill (R.Bullock kick) (8-46, 4:11) R.Bullock 23 yd. Field Goal (4-9, 1:50) J.Sanders 39 yd. Field Goal (10-54, 4:32) D.Foreman 21 yd. run (R.Bullock kick) (11-75, 6:25) A.Firkser 15 yd. pass from R.Tannehill (R.Bullock kick) (5-58, 2:38)	Dolphins 0 0 3 3 3	Titans 7 10 10 17 24
Game 16: Feam Fitans Fitans Oolphins Fitans Fitans Fitans	Dolphins @ Qtr 1 2 2 2 2	Titans, Jan. 2 Time 1:24 14:15 9:43 3:18	Play Description (Drive Plays-Yards, Time) G.Swaim 1 yd. pass from R.Tannehill (R.Bullock kick) (8-46, 4:11) R.Bullock 23 yd. Field Goal (4-9, 1:50) J.Sanders 39 yd. Field Goal (10-54, 4:32) D.Foreman 21 yd. run (R.Bullock kick) (11-75, 6:25)	Dolphins 0 0 3 3	Titans 7 10 10 17
Game 16: Feam Fitans Fitans Colphins Fitans Fitans Fitans Fitans Fitans	Dolphins @ Qtr	2 Titans, Jan. 2 Time 1:24 14:15 9:43 3:18 7:42 2:58 1:53	Play Description (Drive Plays-Yards, Time) G.Swaim 1 yd. pass from R.Tannehill (R.Bullock kick) (8-46, 4:11) R.Bullock 23 yd. Field Goal (4-9, 1:50) J.Sanders 39 yd. Field Goal (10-54, 4:32) D.Foreman 21 yd. run (R.Bullock kick) (11-75, 6:25) A.Firkser 15 yd. pass from R.Tannehill (R.Bullock kick) (5-58, 2:38) R.Bullock 44 yd. Field Goal (7-18, 2:46) D.Hilliard 39 yd. run (R.Bullock kick) (3-38, 0:56)	Dolphins 0 0 3 3 3 3	Titans 7 10 10 17 24 27
Game 16: Feam Titans Titans Oolphins Titans Titans Titans Titans Titans	Dolphins @ Qtr	Titans, Jan. 2 Time 1:24 14:15 9:43 3:18 7:42 2:58	Play Description (Drive Plays-Yards, Time) G.Swaim 1 yd. pass from R.Tannehill (R.Bullock kick) (8-46, 4:11) R.Bullock 23 yd. Field Goal (4-9, 1:50) J.Sanders 39 yd. Field Goal (10-54, 4:32) D.Foreman 21 yd. run (R.Bullock kick) (11-75, 6:25) A.Firkser 15 yd. pass from R.Tannehill (R.Bullock kick) (5-58, 2:38) R.Bullock 44 yd. Field Goal (7-18, 2:46) D.Hilliard 39 yd. run (R.Bullock kick) (3-38, 0:56)	Dolphins 0 0 3 3 3 3	Titans 7 10 10 17 24 27
Game 16: Feam Titans Titans Colphins Titans Titans Titans Titans Titans Titans Titans Titans Titans	Dolphins @ Qtr 1 2 2 2 4 4 4 4 4 Titans @ Te	Titans, Jan. 2 Time 1:24 14:15 9:43 3:18 7:42 2:58 1:53 exans, Jan. 9,	Play Description (Drive Plays-Yards, Time) G.Swaim 1 yd. pass from R.Tannehill (R.Bullock kick) (8-46, 4:11) R.Bullock 23 yd. Field Goal (4-9, 1:50) J.Sanders 39 yd. Field Goal (10-54, 4:32) D.Foreman 21 yd. run (R.Bullock kick) (11-75, 6:25) A.Firkser 15 yd. pass from R.Tannehill (R.Bullock kick) (5-58, 2:38) R.Bullock 44 yd. Field Goal (7-18, 2:46) D.Hilliard 39 yd. run (R.Bullock kick) (3-38, 0:56)	Dolphins 0 0 3 3 3 3 3 3	7 10 10 17 24 27 34
Game 16: Feam Titans Titans Tolphins Titans Titans Titans Titans Titans Titans Titans Titans Titans	Dolphins @ Qtr	1:24 14:15 9:43 3:18 7:42 2:58 1:53 exans, Jan. 9, Time 7:40 1:34	Play Description (Drive Plays-Yards, Time) G.Swaim 1 yd. pass from R.Tannehill (R.Bullock kick) (8-46, 4:11) R.Bullock 23 yd. Field Goal (4-9, 1:50) J.Sanders 39 yd. Field Goal (10-54, 4:32) D.Foreman 21 yd. run (R.Bullock kick) (11-75, 6:25) A.Firkser 15 yd. pass from R.Tannehill (R.Bullock kick) (5-58, 2:38) R.Bullock 44 yd. Field Goal (7-18, 2:46) D.Hilliard 39 yd. run (R.Bullock kick) (3-38, 0:56) 2021 Play Description (Drive Plays-Yards, Time) A.Firkser 5 yd. pass from R.Tannehill (R.Bullock kick) (11-94, 6:31) A.Brown 14 yd. pass from R.Tannehill (R.Bullock kick) (9-85, 2:46)	Dolphins 0 0 3 3 3 3 3 7 Titans 7	Titans 7 10 10 17 24 27 34 Texans 0 0
Game 16: Feam Titans	Dolphins @ Qtr	2 Titans, Jan. 2 Time 1:24 14:15 9:43 3:18 7:42 2:58 1:53 exans, Jan. 9, Time 7:40	Play Description (Drive Plays-Yards, Time) G.Swaim 1 yd. pass from R.Tannehill (R.Bullock kick) (8-46, 4:11) R.Bullock 23 yd. Field Goal (4-9, 1:50) J.Sanders 39 yd. Field Goal (10-54, 4:32) D.Foreman 21 yd. run (R.Bullock kick) (11-75, 6:25) A.Firkser 15 yd. pass from R.Tannehill (R.Bullock kick) (5-58, 2:38) R.Bullock 44 yd. Field Goal (7-18, 2:46) D.Hilliard 39 yd. run (R.Bullock kick) (3-38, 0:56) 2021 Play Description (Drive Plays-Yards, Time) A.Firkser 5 yd. pass from R.Tannehill (R.Bullock kick) (11-94, 6:31) A.Brown 14 yd. pass from R.Tannehill (R.Bullock kick) (9-85, 2:46) N.Westbrook-Ikhine 4 yd. pass from R.Tannehill (R.Bullock kick) (5-64, 0:33)	Dolphins 0 0 3 3 3 3 3 7 Titans 7 14 21	Titans 7 10 10 17 24 27 34 Texans 0 0 0
Game 16: Feam Fitans	Dolphins @ Qtr	1:24 14:15 9:43 3:18 7:42 2:58 1:53 exans, Jan. 9, Time 7:40 1:34 0:11 9:46	Play Description (Drive Plays-Yards, Time) G.Swaim 1 yd. pass from R.Tannehill (R.Bullock kick) (8-46, 4:11) R.Bullock 23 yd. Field Goal (4-9, 1:50) J.Sanders 39 yd. Field Goal (10-54, 4:32) D.Foreman 21 yd. run (R.Bullock kick) (11-75, 6:25) A.Firkser 15 yd. pass from R.Tannehill (R.Bullock kick) (5-58, 2:38) R.Bullock 44 yd. Field Goal (7-18, 2:46) D.Hilliard 39 yd. run (R.Bullock kick) (3-38, 0:56) 2021 Play Description (Drive Plays-Yards, Time) A.Firkser 5 yd. pass from R.Tannehill (R.Bullock kick) (11-94, 6:31) A.Brown 14 yd. pass from R.Tannehill (R.Bullock kick) (9-85, 2:46) N.Westbrook-Ikhine 4 yd. pass from R.Tannehill (R.Bullock kick) (5-64, 0:33) C.Moore 28 yd. pass from D.Mills (K.Fairbairn kick) (8-72, 3:42)	Dolphins 0 0 3 3 3 3 3 7 Titans 7 14 21 21	Titans 7 10 10 17 24 27 34 Texans 0 0 7
Game 16: Feam Fitans	Dolphins @ Qtr	1:24 14:15 9:43 3:18 7:42 2:58 1:53 exans, Jan. 9, Time 7:40 1:34 0:11	Play Description (Drive Plays-Yards, Time) G.Swaim 1 yd. pass from R.Tannehill (R.Bullock kick) (8-46, 4:11) R.Bullock 23 yd. Field Goal (4-9, 1:50) J.Sanders 39 yd. Field Goal (10-54, 4:32) D.Foreman 21 yd. run (R.Bullock kick) (11-75, 6:25) A.Firkser 15 yd. pass from R.Tannehill (R.Bullock kick) (5-58, 2:38) R.Bullock 44 yd. Field Goal (7-18, 2:46) D.Hilliard 39 yd. run (R.Bullock kick) (3-38, 0:56) 2021 Play Description (Drive Plays-Yards, Time) A.Firkser 5 yd. pass from R.Tannehill (R.Bullock kick) (11-94, 6:31) A.Brown 14 yd. pass from R.Tannehill (R.Bullock kick) (9-85, 2:46) N.Westbrook-Ikhine 4 yd. pass from R.Tannehill (R.Bullock kick) (5-64, 0:33) C.Moore 28 yd. pass from D.Mills (K.Fairbairn kick) (8-72, 3:42) K.Fairbairn 31 yd. Field Goal (8-52, 4:04)	Dolphins 0 0 3 3 3 3 3 Titans 7 14 21 21 21	Titans 7 10 10 17 24 27 34 Texans 0 0 7 10
Game 16: Team Titans Team Titans Titans Titans Titans Titans Titans	Dolphins @ Qtr	2 Titans, Jan. 2 Time 1:24 14:15 9:43 3:18 7:42 2:58 1:53 exans, Jan. 9, Time 7:40 1:34 0:11 9:46 2:14 11:40	Play Description (Drive Plays-Yards, Time) G.Swaim 1 yd. pass from R.Tannehill (R.Bullock kick) (8-46, 4:11) R.Bullock 23 yd. Field Goal (4-9, 1:50) J.Sanders 39 yd. Field Goal (10-54, 4:32) D.Foreman 21 yd. run (R.Bullock kick) (11-75, 6:25) A. Firkser 15 yd. pass from R.Tannehill (R.Bullock kick) (5-58, 2:38) R.Bullock 44 yd. Field Goal (7-18, 2:46) D.Hilliard 39 yd. run (R.Bullock kick) (3-38, 0:56) 2021 Play Description (Drive Plays-Yards, Time) A.Firkser 5 yd. pass from R.Tannehill (R.Bullock kick) (11-94, 6:31) A.Brown 14 yd. pass from R.Tannehill (R.Bullock kick) (9-85, 2:46) N.Westbrook-Ikhine 4 yd. pass from R.Tannehill (R.Bullock kick) (5-64, 0:33) C.Moore 28 yd. pass from D.Mills (K.Fairbairn kick) (8-72, 3:42) K.Fairbairn 31 yd. Field Goal (8-52, 4:04) D.Amendola 7 yd. pass from D.Mills (D.Mills-D.Amendola pass) (8-82, 4:01)	Dolphins 0 0 3 3 3 3 3 7 Titans 7 14 21 21 21 21	Titans 7 10 10 17 24 27 34 Texans 0 0 7 10 18
Game 16: Team Titans Team Titans	Dolphins @ Qtr	© Titans, Jan. 2 Time 1:24 14:15 9:43 3:18 7:42 2:58 1:53 exans, Jan. 9, Time 7:40 1:34 0:11 9:46 2:14 11:40 7:00	Play Description (Drive Plays-Yards, Time) G.Swaim 1 yd. pass from R.Tannehill (R.Bullock kick) (8-46, 4:11) R.Bullock 23 yd. Field Goal (4-9, 1:50) J.Sanders 39 yd. Field Goal (10-54, 4:32) D.Foreman 21 yd. run (R.Bullock kick) (11-75, 6:25) A. Firkser 15 yd. pass from R.Tannehill (R.Bullock kick) (5-58, 2:38) R.Bullock 44 yd. Field Goal (7-18, 2:46) D.Hilliard 39 yd. run (R.Bullock kick) (3-38, 0:56) 2021 Play Description (Drive Plays-Yards, Time) A.Firkser 5 yd. pass from R.Tannehill (R.Bullock kick) (11-94, 6:31) A.Brown 14 yd. pass from R.Tannehill (R.Bullock kick) (9-85, 2:46) N.Westbrook-Ikhine 4 yd. pass from R.Tannehill (R.Bullock kick) (5-64, 0:33) C.Moore 28 yd. pass from D.Mills (K.Fairbairn kick) (8-72, 3:42) K.Fairbairn 31 yd. Field Goal (8-52, 4:04) D.Amendola 7 yd. pass from D.Mills (D.Mills-D.Amendola pass) (8-82, 4:01) J.Jones 3 yd. pass from R.Tannehill (R.Bullock kick) (8-75, 4:40)	Dolphins 0 0 3 3 3 3 3 3 Titans 7 14 21 21 21 21 21 21 21 28	Titans 7 10 10 17 24 27 34 Texans 0 0 7 10 18 18
Game 16: Team Titans Titans Colphins Titans	Dolphins @ Qtr	2 Titans, Jan. 2 Time 1:24 14:15 9:43 3:18 7:42 2:58 1:53 exans, Jan. 9, Time 7:40 1:34 0:11 9:46 2:14 11:40	Play Description (Drive Plays-Yards, Time) G.Swaim 1 yd. pass from R.Tannehill (R.Bullock kick) (8-46, 4:11) R.Bullock 23 yd. Field Goal (4-9, 1:50) J.Sanders 39 yd. Field Goal (10-54, 4:32) D.Foreman 21 yd. run (R.Bullock kick) (11-75, 6:25) A. Firkser 15 yd. pass from R.Tannehill (R.Bullock kick) (5-58, 2:38) R.Bullock 44 yd. Field Goal (7-18, 2:46) D.Hilliard 39 yd. run (R.Bullock kick) (3-38, 0:56) 2021 Play Description (Drive Plays-Yards, Time) A.Firkser 5 yd. pass from R.Tannehill (R.Bullock kick) (11-94, 6:31) A.Brown 14 yd. pass from R.Tannehill (R.Bullock kick) (9-85, 2:46) N.Westbrook-Ikhine 4 yd. pass from R.Tannehill (R.Bullock kick) (5-64, 0:33) C.Moore 28 yd. pass from D.Mills (K.Fairbairn kick) (8-72, 3:42) K.Fairbairn 31 yd. Field Goal (8-52, 4:04) D.Amendola 7 yd. pass from D.Mills (D.Mills-D.Amendola pass) (8-82, 4:01)	Dolphins 0 0 3 3 3 3 3 7 Titans 7 14 21 21 21 21	Titans 7 10 10 17 24 27 34 Texans 0 0 7 10 18
Game 16: Feam Fitans Fexans	Dolphins @ Qtr	2 Titans, Jan. 2 Time 1:24 14:15 9:43 3:18 7:42 2:58 1:53 exans, Jan. 9, Time 7:40 1:34 0:11 9:46 2:14 11:40 7:00 4:04 Titans, Jan. 2	Play Description (Drive Plays-Yards, Time) G.Swaim 1 yd. pass from R.Tannehill (R.Bullock kick) (8-46, 4:11) R.Bullock 23 yd. Field Goal (4-9, 1:50) J.Sanders 39 yd. Field Goal (10-54, 4:32) D.Foreman 21 yd. run (R.Bullock kick) (11-75, 6:25) A.Firkser 15 yd. pass from R.Tannehill (R.Bullock kick) (5-58, 2:38) R.Bullock 44 yd. Field Goal (7-18, 2:46) D.Hilliard 39 yd. run (R.Bullock kick) (3-38, 0:56) 2021 Play Description (Drive Plays-Yards, Time) A.Firkser 5 yd. pass from R.Tannehill (R.Bullock kick) (11-94, 6:31) A.Brown 14 yd. pass from R.Tannehill (R.Bullock kick) (9-85, 2:46) N.Westbrook-Ikhine 4 yd. pass from R.Tannehill (R.Bullock kick) (5-64, 0:33) C.Moore 28 yd. pass from D.Mills (K.Fairbairn kick) (8-72, 3:42) K.Fairbairn 31 yd. Field Goal (8-52, 4:04) D.Amendola 7 yd. pass from D.Mills (D.Mills-D.Amendola pass) (8-82, 4:01) J.Jones 3 yd. pass from R.Tannehill (R.Bullock kick) (7-75, 2:56)	Dolphins 0 0 3 3 3 3 3 Titans 7 14 21 21 21 21 21 221 28 28	Titans 7 10 10 17 24 27 34 Texans 0 0 7 10 18 18 25
Game 16: Feam Fitans Fexans	Dolphins @ Qtr	2 Titans, Jan. 2 Time 1:24 14:15 9:43 3:18 7:42 2:58 1:53 exans, Jan. 9, Time 7:40 1:34 0:11 9:46 2:14 11:40 7:00 4:04 Titans, Jan. 2 Time	Play Description (Drive Plays-Yards, Time) G.Swaim 1 yd. pass from R.Tannehill (R.Bullock kick) (8-46, 4:11) R.Bullock 23 yd. Field Goal (4-9, 1:50) J.Sanders 39 yd. Field Goal (10-54, 4:32) D.Foreman 21 yd. run (R.Bullock kick) (11-75, 6:25) A.Firkser 15 yd. pass from R.Tannehill (R.Bullock kick) (5-58, 2:38) R.Bullock 44 yd. Field Goal (7-18, 2:46) D.Hilliard 39 yd. run (R.Bullock kick) (3-38, 0:56) 2021 Play Description (Drive Plays-Yards, Time) A.Firkser 5 yd. pass from R.Tannehill (R.Bullock kick) (11-94, 6:31) A.Brown 14 yd. pass from R.Tannehill (R.Bullock kick) (9-85, 2:46) N.Westbrook-Ikhine 4 yd. pass from R.Tannehill (R.Bullock kick) (5-64, 0:33) C.Moore 28 yd. pass from D.Mills (K.Fairbairn kick) (8-72, 3:42) K.Fairbairn 31 yd. Field Goal (8-52, 4:04) D.Amendola 7 yd. pass from D.Mills (D.Mills-D.Amendola pass) (8-82, 4:01) J.Jones 3 yd. pass from R.Tannehill (R.Bullock kick) (7-75, 2:56) 2, 2021 Play Description (Drive Plays-Yards, Time)	Dolphins 0 0 3 3 3 3 3 Titans 7 14 21 21 21 21 21 22 28 28 Bengals	Titans 7 10 10 17 24 27 34 Texans 0 0 7 10 18 18 25
Game 16: Feam Fitans Fexans Fexans Fexans Fexans Fexans Fexans Fexans Fexans Fexans	Dolphins @ Qtr	2 Titans, Jan. 2 Time 1:24 14:15 9:43 3:18 7:42 2:58 1:53 exans, Jan. 9, Time 7:40 1:34 0:11 9:46 2:14 11:40 7:00 4:04 Titans, Jan. 2 Time 12:03	Play Description (Drive Plays-Yards, Time) G.Swaim 1 yd. pass from R.Tannehill (R.Bullock kick) (8-46, 4:11) R.Bullock 23 yd. Field Goal (4-9, 1:50) J.Sanders 39 yd. Field Goal (10-54, 4:32) D.Foreman 21 yd. run (R.Bullock kick) (11-75, 6:25) A.Firkser 15 yd. pass from R.Tannehill (R.Bullock kick) (5-58, 2:38) R.Bullock 44 yd. Field Goal (7-18, 2:46) D.Hilliard 39 yd. run (R.Bullock kick) (3-38, 0:56) 2021 Play Description (Drive Plays-Yards, Time) A.Firkser 5 yd. pass from R.Tannehill (R.Bullock kick) (11-94, 6:31) A.Brown 14 yd. pass from R.Tannehill (R.Bullock kick) (9-85, 2:46) N.Westbrook-Ikhine 4 yd. pass from R.Tannehill (R.Bullock kick) (5-64, 0:33) C.Moore 28 yd. pass from D.Mills (K.Fairbairn kick) (8-72, 3:42) K.Fairbairn 31 yd. Field Goal (8-52, 4:04) D.Amendola 7 yd. pass from D.Mills (D.Mills-D.Amendola pass) (8-82, 4:01) J.Jones 3 yd. pass from R.Tannehill (R.Bullock kick) (7-75, 2:56) 2, 2021 Play Description (Drive Plays-Yards, Time) E.McPherson 38 yd. Field Goal (6-22, 2:50)	Dolphins 0 0 3 3 3 3 3 Titans 7 14 21 21 21 21 21 22 28 28 Bengals 3	Titans 7 10 10 17 24 27 34 Texans 0 0 7 10 18 18 25 Titans
Game 16: Feam Fitans Feam Fitans Fexans	Dolphins @ Qtr	2 Titans, Jan. 2 Time 1:24 14:15 9:43 3:18 7:42 2:58 1:53 exans, Jan. 9, Time 7:40 1:34 0:11 9:46 2:14 11:40 7:00 4:04 Titans, Jan. 2 Time 12:03 2:11	Play Description (Drive Plays-Yards, Time) G.Swaim 1 yd. pass from R. Tannehill (R.Bullock kick) (8-46, 4:11) R.Bullock 23 yd. Field Goal (4-9, 1:50) J.Sanders 39 yd. Field Goal (10-54, 4:32) D.Foreman 21 yd. run (R.Bullock kick) (11-75, 6:25) A.Firkser 15 yd. pass from R. Tannehill (R.Bullock kick) (5-58, 2:38) R.Bullock 44 yd. Field Goal (7-18, 2:46) D.Hilliard 39 yd. run (R.Bullock kick) (3-38, 0:56) 2021 Play Description (Drive Plays-Yards, Time) A.Firkser 5 yd. pass from R. Tannehill (R.Bullock kick) (11-94, 6:31) A.Brown 14 yd. pass from R. Tannehill (R.Bullock kick) (9-85, 2:46) N.Westbrook-Ikhine 4 yd. pass from R.Tannehill (R.Bullock kick) (6-64, 0:33) C.Moore 28 yd. pass from D.Mills (K.Fairbairn kick) (8-72, 3:42) K.Fairbairn 31 yd. Field Goal (8-52, 4:04) D.Amendola 7 yd. pass from D.Mills (D.Mills-D.Amendola pass) (8-82, 4:01) J.Jones 3 yd. pass from R. Tannehill (R.Bullock kick) (7-75, 2:56) 2, 2021 Play Description (Drive Plays-Yards, Time) E.McPherson 38 yd. Field Goal (6-62, 2:50) E.McPherson 45 yd. Field Goal (6-61, 3:41)	Dolphins 0 0 3 3 3 3 3 3 Titans 7 14 21 21 21 21 22 28 28 28 Bengals 3 6	Titans 7 10 10 17 24 27 34 Texans 0 0 7 10 18 18 25 Titans 0 0
Game 16: Feam Fitans Fexans	Dolphins @ Qtr	2 Titans, Jan. 2 Time 1:24 14:15 9:43 3:18 7:42 2:58 1:53 exans, Jan. 9, Time 7:40 1:34 0:11 9:46 2:14 11:40 7:00 4:04 Titans, Jan. 2 Time 12:03 2:11 6:07	Play Description (Drive Plays-Yards, Time) G.Swaim 1 yd. pass from R. Tannehill (R.Bullock kick) (8-46, 4:11) R.Bullock 23 yd. Field Goal (4-9, 1:50) J.Sanders 39 yd. Field Goal (10-54, 4:32) D.Foreman 21 yd. run (R.Bullock kick) (11-75, 6:25) A. Firkser 15 yd. pass from R. Tannehill (R.Bullock kick) (5-58, 2:38) R.Bullock 44 yd. Field Goal (7-18, 2:46) D.Hilliard 39 yd. run (R.Bullock kick) (3-38, 0:56) 2021 Play Description (Drive Plays-Yards, Time) A. Firkser 5 yd. pass from R. Tannehill (R.Bullock kick) (11-94, 6:31) A. Brown 14 yd. pass from R. Tannehill (R.Bullock kick) (9-85, 2:46) N. Westbrook-Ikhine 4 yd. pass from R. Tannehill (R.Bullock kick) (5-64, 0:33) C.Moore 28 yd. pass from D.Mills (K.Fairbairn kick) (8-72, 3:42) K. Fairbairn 31 yd. Field Goal (8-52, 4:04) D. Amendola 7 yd. pass from D.Mills (D.Mills-D.Amendola pass) (8-82, 4:01) J. Jones 3 yd. pass from R. Tannehill (R.Bullock kick) (7-75, 2:56) 2, 2021 Play Description (Drive Plays-Yards, Time) E.McPherson 38 yd. Field Goal (6-61, 3:41) D.Henry 3 yd. run (run failed) (9-84, 5:10)	Dolphins	Titans 7 10 10 17 24 27 34 Texans 0 0 7 10 18 18 25 Titans 0 0 6
Game 16: Feam Fitans Fexans	Dolphins @ Qtr	2 Titans, Jan. 2 Time 1:24 14:15 9:43 3:18 7:42 2:58 1:53 exans, Jan. 9, Time 7:40 1:34 0:11 9:46 2:14 11:40 7:00 4:04 Titans, Jan. 2 Time 12:03 2:11 6:07 1:35	Play Description (Drive Plays-Yards, Time) G.Swaim 1 yd. pass from R.Tannehill (R.Bullock kick) (8-46, 4:11) R.Bullock 23 yd. Field Goal (4-9, 1:50) J.Sanders 39 yd. Field Goal (10-54, 4:32) D.Foreman 21 yd. run (R.Bullock kick) (11-75, 6:25) A. Firkser 15 yd. pass from R.Tannehill (R.Bullock kick) (5-58, 2:38) R.Bullock 44 yd. Field Goal (7-18, 2:46) D.Hilliard 39 yd. run (R.Bullock kick) (3-38, 0:56) 2021 Play Description (Drive Plays-Yards, Time) A.Firkser 5 yd. pass from R.Tannehill (R.Bullock kick) (9-85, 2:46) N.Westbrook-Ikhine 4 yd. pass from R.Tannehill (R.Bullock kick) (9-85, 2:46) N.Westbrook-Ikhine 4 yd. pass from R.Tannehill (R.Bullock kick) (5-64, 0:33) C.Moore 28 yd. pass from D.Mills (K.Fairbairn kick) (8-72, 3:42) K.Fairbairn 31 yd. Field Goal (8-52, 4:04) D.Amendola 7 yd. pass from D.Mills (D.Mills-D.Amendola pass) (8-82, 4:01) J.Jones 3 yd. pass from R.Tannehill (R.Bullock kick) (7-75, 2:56) 2, 2021 Play Description (Drive Plays-Yards, Time) E.McPherson 38 yd. Field Goal (6-61, 3:41) D.Henry 3 yd. run (run failed) (9-84, 5:10) E.McPherson 54 yd. Field Goal (11-39, 4:32)	Dolphins	Titans 7 10 10 17 24 27 34 Texans 0 0 7 10 18 18 25 Titans 0 0 6 6
Game 16: Team Titans Texans	Dolphins @ Qtr	2 Titans, Jan. 2 Time 1:24 14:15 9:43 3:18 7:42 2:58 1:53 2:58 1:53 2:40 7:40 1:34 0:11 9:46 2:14 11:40 7:00 4:04 Titans, Jan. 2 Time 12:03 2:11 6:07 1:35 9:34	Play Description (Drive Plays-Yards, Time) G.Swaim 1 yd. pass from R.Tannehill (R.Bullock kick) (8-46, 4:11) R.Bullock 23 yd. Field Goal (4-9, 1:50) J.Sanders 39 yd. Field Goal (10-54, 4:32) D.Foreman 21 yd. run (R.Bullock kick) (11-75, 6:25) A. Firkser 15 yd. pass from R.Tannehill (R.Bullock kick) (5-58, 2:38) R.Bullock 44 yd. Field Goal (7-18, 2:46) D.Hilliard 39 yd. run (R.Bullock kick) (3-38, 0:56) 2021 Play Description (Drive Plays-Yards, Time) A.Firkser 5 yd. pass from R.Tannehill (R.Bullock kick) (11-94, 6:31) A.Brown 14 yd. pass from R.Tannehill (R.Bullock kick) (9-85, 2:46) N.Westbrook-Ikhine 4 yd. pass from R.Tannehill (R.Bullock kick) (5-64, 0:33) C.Moore 28 yd. pass from D.Mills (K.Fairbairn kick) (8-72, 3:42) K.Fairbairn 31 yd. Field Goal (8-52, 4:04) D.Amendola 7 yd. pass from D.Mills (D.Mills-D.Amendola pass) (8-82, 4:01) J.Jones 3 yd. pass from R.Tannehill (R.Bullock kick) (7-75, 2:56) 2, 2021 Play Description (Drive Plays-Yards, Time) E.McPherson 38 yd. Field Goal (6-22, 2:50) E.McPherson 45 yd. Field Goal (6-61, 3:41) D.Henry 3 yd. run (run failed) (9-84, 5:10) E.McPherson 54 yd. Field Goal (11-39, 4:32) J.Mixon 16 yd. run (E.McPherson kick) (9-65, 5:26)	Dolphins	Titans 7 10 10 17 24 27 34 Texans 0 0 7 10 18 18 25 Titans 0 0 6 6
Game 16: Feam Fitans	Dolphins @ Qtr	2 Titans, Jan. 2 Time 1:24 14:15 9:43 3:18 7:42 2:58 1:53 2:58 1:53 2:40 7:40 1:34 0:11 9:46 2:14 11:40 7:00 4:04 Titans, Jan. 2 Time 12:03 2:11 6:07 1:35 9:34 1:36	Play Description (Drive Plays-Yards, Time) G.Swaim 1 yd. pass from R.Tannehill (R.Bullock kick) (8-46, 4:11) R.Bullock 23 yd. Field Goal (4-9, 1:50) J.Sanders 39 yd. Field Goal (10-54, 4:32) D.Foreman 21 yd. run (R.Bullock kick) (11-75, 6:25) A.Firkser 15 yd. pass from R.Tannehill (R.Bullock kick) (5-58, 2:38) R.Bullock 44 yd. Field Goal (7-18, 2:46) D.Hilliard 39 yd. run (R.Bullock kick) (3-38, 0:56) 2021 Play Description (Drive Plays-Yards, Time) A.Firkser 5 yd. pass from R.Tannehill (R.Bullock kick) (11-94, 6:31) A.Brown 14 yd. pass from R.Tannehill (R.Bullock kick) (9-85, 2:46) N.Westbrook-Ikhine 4 yd. pass from R.Tannehill (R.Bullock kick) (5-64, 0:33) C.Moore 28 yd. pass from D.Mills (K.Fairbairn kick) (8-72, 3:42) K.Fairbairn 31 yd. Field Goal (8-52, 4:04) D.Amendola 7 yd. pass from D.Mills (D.Mills-D.Amendola pass) (8-82, 4:01) J.Jones 3 yd. pass from R.Tannehill (R.Bullock kick) (8-75, 4:40) D.Amendola 26 yd. pass from D.Mills (K.Fairbairn kick) (7-75, 2:56) 2, 2021 Play Description (Drive Plays-Yards, Time) E.McPherson 38 yd. Field Goal (6-61, 3:41) D.Henry 3 yd. run (run failed) (9-84, 5:10) E.McPherson 54 yd. Field Goal (11-39, 4:32) J.Mixon 16 yd. run (E.McPherson kick) (9-65, 5:26) R.Bullock 34 yd. Field Goal (7-56, 3:24)	Dolphins 0 0 3 3 3 3 3 3 Titans 7 14 21 21 21 21 21 22 22 22 21 21 26 28 28 Bengals 3 6 6 9 16 16	Titans 7 10 10 17 24 27 34 Texans 0 0 0 7 10 18 18 25 Titans 0 6 6 6 9
Game 16: Team Titans Texans	Dolphins @ Qtr	2 Titans, Jan. 2 Time 1:24 14:15 9:43 3:18 7:42 2:58 1:53 2:58 1:53 2:40 7:40 1:34 0:11 9:46 2:14 11:40 7:00 4:04 Titans, Jan. 2 Time 12:03 2:11 6:07 1:35 9:34	Play Description (Drive Plays-Yards, Time) G.Swaim 1 yd. pass from R.Tannehill (R.Bullock kick) (8-46, 4:11) R.Bullock 23 yd. Field Goal (4-9, 1:50) J.Sanders 39 yd. Field Goal (10-54, 4:32) D.Foreman 21 yd. run (R.Bullock kick) (11-75, 6:25) A. Firkser 15 yd. pass from R.Tannehill (R.Bullock kick) (5-58, 2:38) R.Bullock 44 yd. Field Goal (7-18, 2:46) D.Hilliard 39 yd. run (R.Bullock kick) (3-38, 0:56) 2021 Play Description (Drive Plays-Yards, Time) A.Firkser 5 yd. pass from R.Tannehill (R.Bullock kick) (11-94, 6:31) A.Brown 14 yd. pass from R.Tannehill (R.Bullock kick) (9-85, 2:46) N.Westbrook-Ikhine 4 yd. pass from R.Tannehill (R.Bullock kick) (5-64, 0:33) C.Moore 28 yd. pass from D.Mills (K.Fairbairn kick) (8-72, 3:42) K.Fairbairn 31 yd. Field Goal (8-52, 4:04) D.Amendola 7 yd. pass from D.Mills (D.Mills-D.Amendola pass) (8-82, 4:01) J.Jones 3 yd. pass from R.Tannehill (R.Bullock kick) (7-75, 2:56) 2, 2021 Play Description (Drive Plays-Yards, Time) E.McPherson 38 yd. Field Goal (6-22, 2:50) E.McPherson 45 yd. Field Goal (6-61, 3:41) D.Henry 3 yd. run (run failed) (9-84, 5:10) E.McPherson 54 yd. Field Goal (11-39, 4:32) J.Mixon 16 yd. run (E.McPherson kick) (9-65, 5:26)	Dolphins	Titans 7 10 10 17 24 27 34 Texans 0 0 7 10 18 18 25 Titans 0 0 6 6

2021 TITANS GAME-BY-GAME SUMMARIES



Week 1: Titans 13, Cardinals 38 Sunday, Sept. 12, 2021 • 12:00 p.m. CT • Nissan Stadium



In Week 1 of the 2021 season, the Titans hosted Arizona for the third-ever matchup between the two clubs at Nissan Stadium. Tennessee fell 38-13 to the Cardinals in the team's home opener.

Arizona built a 10-point lead in the first quarter and never relinquished the advantage. First, Cardinals K **Matt Prater** converted a 34-yard field goal for a 3-0 lead. On the ensuing Tennessee possession, QB **Ryan Tannehill** was strip-sacked by Cardinals OLB **Chandler Jones** and the ball was recovered by Cardinals DL **Corey Peters** and returned to the Titans' one-yard line. Cardinals QB **Kyler Murray** eventually tossed a five-yard touchdown pass to Cardinals WR **DeAndre Hopkins**, as Arizona went ahead, 10-0.

In the second quarter, Murray connected with Hopkins for a 17-yard touchdown as the Cardinals extended the lead, 17-0. However, the Titans responded and got on the board with an 11-play, 75-yard scoring drive. Tannehill connected with WR **A.J. Brown** and **TE Anthony Firkser** for first-down receptions, and also tossed a 39-yard pass to WR **Chester Rogers** on a flea flicker playcall to move the sticks. Ultimately, Tannehill ran the ball into the end zone for a one-yard touchdown, but the extra point attempt failed, 17-6.

Before the first half concluded, Arizona found the end zone on a 12-play scoring drive that saw Murray toss first-down passes to Cardinals WRs Rondale Moore and Christian Kirk. The drive culminated in Murray running in a two-yard touchdown as Arizona took a 24-6 lead into halftime.

Tennessee opened up the second half by capitalizing on a turnover. S **Kevin Byard** intercepted Murray and returned the ball 12 yards to give the Titans possession at the Arizona 32-yard line. Tannehill tossed a 19-yard pass to Brown, which was followed by a 13-yard touchdown to Brown, as Tennessee cut the lead, 24-13.

Arizona replied on their following possession with a six-play scoring drive that included first-down catches by Moore and Hopkins. Ultimately, Murray connected with

Kirk for a 26-yard strike and a 31-13 Arizona advantage. Later in the third quarter, Tannehill was strip sacked by Jones and the ball was recovered by Cardinals LB **Markus Golden**. Arizona capitalized on the turnover as Murray linked up with Kirk for an 11-yard touchdown to make it 38-13. The Titans were unable to mount a comeback in their home opener and fell to the Cardinals by a score of 38-13 in their first loss of 2021

SCORING						
	1	2	3	4	Final	
Arizona	10	14	14	0	38	
Tennessee	0	6	7	0	13	

TEAM	SCORING PLAY	TIME
Cardinals	M.Prater 34 yd. Field Goal	1-9:22
Cardinals	D.Hopkins 5 yd. pass from K.Murray (M.Prater kick)	1-8:11
Cardinals	D.Hopkins 17 yd. pass from K.Murray (M.Prater kick)	2-10:59
Titans	R.Tannehill 1 yd. run (kick failed, wl)	2-6:50
Cardinals	K.Murray 2 yd. run (M.Prater kick)	2-1:44
Titans	A.Brown 13 yd. pass from R.Tannehill (M.Badgley kick)	3-12:55
Cardinals	C.Kirk 26 yd. pass from K.Murray (M.Prater kick)	3-10:40
Cardinals	C.Kirk 11 vd. pass from K.Murray (M.Prater kick)	3-3:06

Missed FGs: M. Badgley 46WL, M. Prater 43WL

Attendance: 67,216

Time of Game: 3:12

Weather: 78°, Sunny, Wind SSW 6 mph

Referee: Jerome Boger



TEAM STATISTICS

	Cardinals	Titans
TOTAL FIRST DOWNS	22	17
THIRD DOWN EFFICIENCY	7-13-53.8%	5-14-35.7%
FOURTH DOWN EFFICIENCY	0-0-0.0%	1-3-33.3%
TOTAL NET YARDS	416	248
Plays - Avg.	67-6.2	64-3.9
NET YARDS RUSHING	136	86
Rushes - Avg.	33-4.1	22-3.9
NET YARDS PASSING	280	162
Sacks - Yards Lost	2-9	6-56
PASS ATT-COMP-INT	32-21-1	36-22-1
PUNTS - Avg.	3-48.0	3-50.3
Net Punting Average	41.3	42.3
PUNT RETURNS - Yards	2-24	0-0
KICKOFF RETURNS - Yards	1-22	1-14
INTERCEPTIONS - Yards	13	1-12
PENALTIES Number and Yards	8-59	7-57
FUMBLES Number and Lost	1-0	2-2
TOUCHDOWNS	5	2
EXTRA POINTS Made-Attempts	5-5	1-2
RED ZONE EFFICIENCY	4-5-80%	2-2-100%
GOAL TO GO EFFICIENCY	2-3-67%	1-1-100%
SAFETIES	0	0
GIVEAWAYS	1	3
TAKEAWAYS	3	1
TIME OF POSSESSION	33:21	26:39

CAF	RDIN	ALS STARTER	RS			TITA	NS:	STARTERS			
OFF	ENS	Ε	DEFE	ENSE		OFF	ENS	E	DEFE	NSE	
WR	10	D.Hopkins	DT	94	Z.Allen	WR	2	J.Jones	DT	98	J.Simmons
LT	74	D.Humphries	NT	90	R.Lawrence	LT	77	T.Lewan	NT	93	T.Tart
LG	67	J.Pugh	DE	99	J.Watt	LG	76	R.Saffold	DE	91	L.Murchison
C	61	R.Hudson	LB	58	J.Hicks	С	60	B.Jones	LB	55	J.Brown
RG	79	J.Jones	ILB	25	Z.Collins	RG	64	N.Davis	LB	54	R.Evans
RT	68	K.Beachum	ILB	9	I.Simmons	RT	72	D.Quessenberry	/OLB	58	H.Landry
TE	87	M.Williams	OLB	55	C.Jones	TE	87	G.Swaim	OLB	48	B.Dupree
TE	86	D.Harris	CB	7	B.Murphy	TE	85	M.Pruitt	CB	26	K.Fulton
WR	4	R.Moore	CB	20	M.Wilson	WR	11	A.Brown	CB	20	J.Jenkins
QB	1	K.Murray	S	34	J.Thompson	QB	17	R.Tannehill	S	37	A.Hooker
RB	2	C.Edmonds	S	3	B.Baker	RB	22	D.Henry	S	31	K.Byard

CARDINALS	INDIVIDUAL	STATISTICS

Rushing		Att	Yds	Avg		Lg	TD
C.Edmonds		12	63	5.3		16	0
J.Conner		16	53	3.3		8	0
K.Murray		5	20	4.0		8	1
Total		33	136	4.1		16	1
Passing	Att	Cmp	Yds	TD	Lg	IN	Rt
K.Murray	32	21	289	4	38	1	121.0
Total	32	21	289	4	38	1	121.0
Receiving		No	Yds	Avg		Lg	TD
D.Hopkins		6	83	13.8		38	2
C.Kirk		5	70	14.0		26	2
R.Moore		4	68	17.0		29	0
C.Edmonds		4	43	10.8		36	0
A.Green		2	25	12.5		21	0
Total		21	289	13.8		38	4
Interceptions		No	Yds	Avg		Lg	TD
I.Simmons		1	-3	-3.0		-3	0
Total		1	-3	-3.0		-3	0

Leading Tacklers (Press Box Totals)

I. Simmons 9-7-2; B. Baker 8-5-3; C. Jones 6-6-0

Sacks: C. Jones 5; M. Dogbe 1

FF: C. Jones 2

FR: C. Peters 1; M. Golden 1

TITANS INDIVIDUAL STATISTICS

Rushing		Att	Yds	Avg		Lg	TD
D.Henry		17	58	3.4		19	0
R.Tannehill		2	17	8.5		16	1
J.McNichols		2	9	4.5		8	0
M.Sargent		1	2	2.0		2	0
Total		22	86	3.9		19	1
Passing	Att	Cmp	Yds	TD	Lg	IN	Rt
D Toppobill	25	21	212	- 1	20	- 1	740

R.Tannehill	35	21	212	1	39	1	74.9
M.Farley	1	1	6	0	6	0	91.7
Total	36	22	218	1	39	1	75.9
Desciving		N	V-I	A		۱	TD

C.Rogers	4	62	15.5	39	(
A.Brown	4	49	12.3	19	1
J.Jones	3	29	9.7	10	(
J.McNichols	3	24	8.0	9	(
D.Henry	3	19	6.3	8	(
A.Firkser	3	19	6.3	11	(
N.Westbrook-Ikh	ine 1	10	10.0	10	(
A.Hooker	1	6	6.0	6	(
Total	22	218	9.9	39	1

Interceptions	No	Yds	Avg	Lg	TD
K.Byard	1	12	12.0	12	0
Total	1	12	12.0	12	0

Leading Tacklers (Press Box Totals)

J. Jenkins 8-8-0; R. Evans 6-6-0; A. Hooker 6-5-1;

J. Brown 6-5-1

Sacks: J. Simmons 1; H. Landry 1

FF: None FR: None

2021 TITANS GAME-BY-GAME SUMMARIES



Week 2: Titans 33, Seahawks 30 (OT) Sunday, Sept. 19, 2021 • 1:25 p.m. PT • Lumen Field



In Week Two of the 2021 season, the Titans traveled to Seattle to face the Seahawks and won in overtime by a score of 33-30. Tennessee overcame a double-digit deficit to tie the contest with under a minute to play to force an additional stanza of football. RB **Derrick Henry** rushed for 182 yards and scored three touchdowns while K **Randy Bullock**, in his Titans debut, made the game-winning field goal in overtime.

In the first quarter, both Tennessee and Seattle converted one field goal apiece to make it a 3-3 game. In the second quarter, the Titans tacked on another field goal on a seven-play scoring drive that saw QB Ryan Tannehill connect with WR Julio Jones for a 51-yard pass. Tennessee took a 6-3 lead as Bullock converted a 30-yard attempt. However, Seattle then scored on back-to-back possessions. First, Seahawks QB Russell Wilson connected with Seahawks WR Tyler Lockett for a 63-yard touchdown. On the following Titans drive, Tannehill was strip-sacked by Seahawks DE Alton Robinson and the ball was recovered by Seahawks DE Kerry Hyder Jr. at the Tennessee six-yard line. Seattle capitalized on the turnover as ultimately Seahawks RB Chris Carson ran in a two-yard touchdown to make it a 17-6 game.

Later in the second quarter, Tannehill orchestrated a 63-yard scoring drive with first-down receptions by Henry and Jones. The possession culminated in a 24-yard field goal by Bullock, as the Titans cut the lead 17-9. Seattle took the field with just over a minute left in the half, and promptly moved down the field for a 75-yard scoring drive as Carson scored his second touchdown of the day on a one-yard run. Seattle took a 24-9 advantage into halftime.

The Titans began the second half with possession of the ball and swiftly scored a touchdown. Tannehill connected with WR **A.J. Brown** and TE **MyCole Pruitt** for a pair of 15-yard passes, with the drive culminating in a nine-yard touchdown run by Henry, 24-16.

Seattle began the fourth quarter with a touchdown as Wilson threw a 68-yard score to Seahawks WR **Freddie Swain**. However, the extra point attempt was no good, as Seattle increased the lead 30-16. Tennessee responded with a two-play scoring drive of their own, as Henry took the handoff and raced 60 yards for his second score of the day to make it 30-23.

Later in the fourth quarter with the Titans trailing by seven points, Tennessee engineered a 12-play scoring drive. With under a minute remaining in regulation, Henry scored his third touchdown of the day, a game-tying one-yard rush to make it 30-30 and force overtime.

Tennessee punted on their first possession in overtime, pinning the Seahawks at their

own 13-yard line. After Wilson threw two incomplete passes, OLB **Ola Adeniyi** sacked Wilson for a loss of 12 to make it fourth down. Beginning the drive at the Seattle 39-yard line, Henry tallied four consecutive rushes for 21 yards. Then, on fourth down, Bullock converted a game-winning 36-yard field goal to give the Titans a 33-30 walk-off victory in Seattle.

SCORING							
	1	2	3	4	ОТ	Final	
Tennessee	3	6	7	14	3	33	
Seattle	3	21	0	6	0	30	

l	TEAM	SCORING PLAY	TIME
l	Seahawks	J.Myers 31 yd. Field Goal	1-9:25
l	Titans	R.Bullock 33 yd. Field Goal	1-2:45
l	Titans	R.Bullock 30 yd. Field Goal	2-8:18
l	Seahawks	T.Lockett 63 yd. pass from R.Wilson (J.Myers kick)	2-6:34
l	Seahawks	C.Carson 2 yd. run (J.Myers kick)	2-5:20
l	Titans	R.Bullock 24 yd. Field Goal	2-1:05
l	Seahawks	C.Carson 1 yd. run (J.Myers kick)	2-0:17
l	Titans	D.Henry 9 yd. run (R.Bullock kick)	3-10:37
l	Seahawks	F.Swain 68 yd. pass from R.Wilson (kick failed, hru)	4-13:06
l	Titans	D.Henry 60 yd. run (R.Bullock kick)	4-12:17
l	Titans	D.Henry 1 yd. run (R.Bullock kick)	4-0:29
l	Titans	R.Bullock 36 yd. Field Goal	5-4:45

Missed FGs: R. Bullock 44WR

Attendance: 68,585 Time of Game: 3:27

Weather: 61°, Cloudy, Wind S 12 mph

Referee: John Hussey



TEAM STATISTICS

	Titans	Seahawks
TOTAL FIRST DOWNS	33	17
THIRD DOWN EFFICIENCY	6-14-42.9%	4-12-33.3%
FOURTH DOWN EFFICIENCY	0-1-0.0%	0-0-0.0%
TOTAL NET YARDS	532	397
Plays - Avg.	83-6.4	52-7.6
NET YARDS RUSHING	212	77
Rushes - Avg.	40-5.3	18-4.3
NET YARDS PASSING	320	320
Sacks - Yards Lost	3-27	3-23
PASS ATT-COMP-INT	40-27-0	31-22-0
PUNTS - Avg.	2-47.0	6-51.7
Net Punting Average	47.0	39.7
PUNT RETURNS - Yards	3-32	0-0
KICKOFF RETURNS - Yards	6-100	3-30
INTERCEPTIONS - Yards	0-0	0-0
PENALTIES Number and Yards	5-45	10-100
FUMBLES Number and Lost	1-1	0-0
TOUCHDOWNS	3	4
EXTRA POINTS Made-Attempts	3-3	3-4
RED ZONE EFFICIENCY	2-6-33%	2-3-67%
GOAL TO GO EFFICIENCY	2-3-67%	2-2-100%
SAFETIES	0	0
GIVEAWAYS	1	0
TAKEAWAYS	0	1
TIME OF POSSESSION	42:33	22:42

TITANS S	TITANS STARTERS					SEAHAWKS STARTERS				
OFFENSE		DEFE	NSE		OFFENSE			DEFENSE		
WR 2	J.Jones	DE	91	L.Murchison	WR	14	D.Metcalf	EDGE	10	B.Mayowa
TE 87	G.Swaim	NT	93	T.Tart	LT	76	D.Brown	DE	51	K.Hyder
LT 70	T.Sambrailo	DT	98	J.Simmons	LG	68	D.Lewis	NT	97	P.Ford
LG 76	R.Saffold	OLB	48	B.Dupree	С	61	K.Fuller	DT	99	A.Woods
		ILB	51	D.Long	RG	66	G.Jackson	OLB	94	R.Green
RG 64	N.Davis	ILB	54	R.Evans	RT	72	B.Shell	MLB	54	B.Wagner
RT 72	D.Quessenberry	OLB	58	H.Landry	TE	81	G.Everett	OLB	56	J.Brooks
FB 41	K.Blasingame	CB	20	J.Jenkins	WR	16	T.Lockett	LCB	2	D.Reed
WR 11	A.Brown	S	31	K.Byard	QB	3	R.Wilson	RCB	21	T.Flowers
QB 17	R.Tannehill	S	30	B.McDougald	FB	89	W.Dissly	SS	33	J.Adams
RB 22	D.Henry	CB	26	K.Fulton	RB	32	C.Carson	FS	6	Q.Diggs

Total

Total

TITANS INDIVIDUAL STATISTICS

Rushing		Att	Yds	Avg		Lg	TD
D.Henry		35	182	5.2		60	3
R.Tannehill		4	27	6.8		19	0
J.McNichols		1	3	3.0		3	0
Total		40	212	5.3		60	3
Passing	Att	Cmp	Yds	TD	Lg	IN	Rt
R.Tannehill	40	27	347	0	51	0	94.5
Total	40	27	347	0	51	0	94.5
Receiving		No	Yds	Avg		Lg	TD
J.Jones		6	128	21.3		51	0
D.Henry		6	55	9.2		15	0
A.Brown		3	43	14.3		15	0
M.Pruitt		3	43	14.3		22	0
J.McNichols		3	26	8.7		12	0
C.Rogers		2	22	11.0		12	0
G.Swaim		2	10	5.0		5	0
T.Hudson		1	14	14.0		14	0
N.Westbrook-II	chine	e 1	6	6.0		6	0
Total		27	347	12.9		51	0
Interceptions		No	Yds	Avg		Lg	TD

Leading Tacklers (Press Box Totals)

H.Landry 7-4-3; C. Jackson 6-5-1; J. Jenkins 6-4-2

Sacks: D. Autry 1.5; O. Adeniyi 1; J. Simmons 0.5 FF: None FR: None

SEAHAWKS INDIVIDUAL STATISTICS

Rushing	Att	Yds	Avg	Lg	TD
C.Carson	13	31	2.4	8	2
A.Collins	1	25	25.0	25	0
R.Wilson	3	16	5.3	12	0
F.Swain	1	5	5.0	5	0
Total	18	77	4.3	25	2
Passing	Att Cm	p Yds	TD	Lg IN	Rt
R.Wilson	31 2	2 343	2	68 0	128.8

Receiving	No	Yds	Avg	Lg	TD
T.Lockett	8	178	22.3	63	1
D.Metcalf	6	53	8.8	16	0
F.Swain	5	95	19.0	68	1
T.Homer	2	14	7.0	11	0
G.Everett	1	3	3.0	3	0

2 68 0 128.8

2

Interceptions	No	Yds	Avg	Lg	TD
None					

Leading Tacklers (Press Box Totals)

B. Wagner 20-16-4; Q. Diggs 10-5-5-; D. Reed 9-5-

Sacks: A. Robinson 1; B. Wagner 1; A. Woods 1 FF: A. Robinson 1 FR: K. Hyder 1

2021 TITANS GAME-BY-GAME SUMMARIES



Week 3: Titans 25, Colts 16 Sunday, Sept. 26, 2021 • 12:00 p.m. CT • Nissan Stadium



2-0:00

3-6:26

4-12:56

4-10:20

0 0 0

0

2 0

28

lα TD

2.0

4.9

Δva

4-2:58

In Week 3 of the 2021 season, the Titans hosted the Colts for a divisional matchup at home. Tennessee won by a score of 25-16.

The Titans got on the board in the first quarter with an 11-play, 71-yard scoring drive. QB Ryan Tannehill ran for a 17-yard first down, connected with WR Julio Jones for a 15-yard reception on fourth down, and RB Derrick Henry added a 19-yard carry to move the chains. The drive culminated in Tannehill hitting WR Chester Rogers for a six-yard score and an early 7-0 Titans lead.

Later in the first quarter, Tannehill was intercepted by Colts LB Darius Leonard who returned the ball four yards to the Indianapolis 47-yard line. Indianapolis capitalized on the turnover as Colts RB Nvheim Hines ran in a nine-vard score. 7-7.

On the ensuing Titans possession, Jones contributed two catches for 32 yards, and Henry added three carries for 20 yards, moving the sticks and allowing Tannehill to toss an 18-yard touchdown pass to WR Nick Westbrook-Ikhine. The Titans pulled ahead, 14-7. Later in the second quarter, the Titans committed a second turnover as Tannehill was intercepted by Colts CB Kenny Moore II who returned the ball 32 yards. Indianapolis capitalized on the interception and tacked on a 43-yard field goal to make it a 14-10 game heading into halftime.

In the third quarter, Indianapolis drove into the red zone but the Titans defense held the Colts to a 28-yard field goal to make it a 14-13 game.

Leading by one point in the fourth quarter, the Titans constructed a five-play, 59-yard scoring drive that culminated in Tannehill throwing a 10-yard touchdown pass to RB Jeremy McNichols on third-and-goal. Head Coach Mike Vrabel elected to go for two to make it a two-score game, and the attempt was successful as Henry barreled into the end zone for a 22-13 advantage. On the ensuing Indianapolis possession, Colts QB Carson Wentz connected with Colts WR Zach Pascal for a 27-yard gain, and Hines for a 36-yard pass, to put Indianapolis in field goal range. Colts K Rodrigo Blankenship converted a 24-yard field goal to bring it back to a one-score game, 22-16.

The Titans took over and strung together a 14-play, 67-yard scoring drive that elapsed over seven minutes. Henry accounted for 27 all-purpose yards, and Westbrook-Ikhine and TE MyCole Pruitt contributed first-down receptions. Ultimately, K Randy Bullock successfully made a 32-yard field goal to make it 25-16, and Tennessee preserved the score to seal a division win at home

	SCORING								
)		•	1	2	3	4	Final		
1	Indianapo	lis ()	10	3	3	16		
	Tennessee	9 7	7	7	0	11	25		
ł									
3	TEAM	SCORING		TIME					
,	Titans	C.Rogers	Bullock kick)	1-6:34					
I	Colts	lts N.Hines 9 yd. run (R.Blankenship kick)							
-	Titans	N.Westbroo	k-Ikhine	18 yd. pa	ss from R.	Tannehi	II (R.Bullock kick)	2-5:56	

J.McNichols 10 yd. pass from R.Tannehill (D.Henry run)

Missed FGs: R. Blankenship 51WR

Attendance: 67,914 Time of Game: 3:01

Colts

Colts

Titans

Colts

Titans

Weather: 72°, Sunny, Wind SW 2 mph

Referee: Bill Vinovich



TEAM STATISTICS

	Colts	Titans
TOTAL FIRST DOWNS	19	24
THIRD DOWN EFFICIENCY	3-12-25.0%	6-12-50.0%
FOURTH DOWN EFFICIENCY	2-2-100.0%	1-1-100.0%
TOTAL NET YARDS	265	368
Plays - Avg.	57-4.6	65-5.7
NET YARDS RUSHING	87	180
Rushes - Avg.	18-4.8	37-4.9
NET YARDS PASSING	178	188
Sacks - Yards Lost	2-16	1-9
PASS ATT-COMP-INT	37-19-0	27-18-2
PUNTS - Avg.	4-49.3	1-42.0
Net Punting Average	38.3	42.0
PUNT RETURNS - Yards	0-0	3-44
KICKOFF RETURNS - Yards	2-33	2-31
INTERCEPTIONS - Yards	2-36	0-0
PENALTIES Number and Yards	4-66	4-24
FUMBLES Number and Lost	1-0	1-1
TOUCHDOWNS	1	3
EXTRA POINTS Made-Attempts	1-1	3-3
RED ZONE EFFICIENCY	1-3-33%	3-5-60%
GOAL TO GO EFFICIENCY	0-2-0%	2-2-100%
SAFETIES	0	0
GIVEAWAYS	0	3
TAKEAWAYS	3	0
TIME OF POSSESSION	25:54	34:06

COLTS	STARTERS		TITA	NS	STARTERS					
OFFEN	ISE	DEFE	NSE		OFF	ENS	E	DEFE	ENSE	
WR 1	P.Campbell	DE	51	K.Paye	WR	2	J.Jones	DE	96	D.Autry
TE 84		NT	90	G.Stewart	TE	87	G.Swaim	NT	93	T.Tart
LT 79	E.Fisher	DT	99	D.Buckner	LT	77	T.Lewan	DT	98	J.Simmons
LG 56	Q.Nelson	DE	97	A.Muhammad	LG	76	R.Saffold	DB	35	C.Jackson
C 78	R.Kelly	WLB	53	D.Leonard	С	60	B.Jones	ILB	51	D.Long
RG 64	M.Glowinski	MLB	58	B.Okereke	RG	64	N.Davis	ILB	54	R.Evans
RT 73	3 J.Davenport	CB	27	X.Rhodes	RT	72	D.Quessenberry	/OLB	58	H.Landry
WR 14	I Z.Pascal	CB	26	R.Ya-Sin	WR	11	A.Brown	CB	20	J.Jenkins
WR 11	M.Pittman	FS	32	J.Blackmon	QB	17	R.Tannehill	S	31	K.Byard
QB 2	C.Wentz	SS	37	K.Willis	RB	22	D.Henry	CB	26	K.Fulton
RB 28	3 J.Taylor	CB	23	K.Moore	WR	15	N.Westbrook-Ikhine	S	29	D.Cruikshank

R.Blankenship 43 yd. Field Goal

R.Blankenship 28 yd. Field Goal

R.Blankenship 24 yd. Field Goal

R.Bullock 32 yd. Field Goal

COLTS	SIND	IVIE)U	AL S	TATIS	STIC	S	
Rushing	,	Att	Υ	'ds	Avc	1	Lq	TD
J.Taylor		10		64	6.4	1	23	(
N.Hines		6		25	4.2	2	9	1
M.Pittman		1		5	5.0)	5	(
A.Dulin		1		-7	-7.0)	-7	(
Total		18		87	4.8	3	23	1
Passing	Att	Cm	р	Yds	TD	Lg	IN	R
C.Wentz	37	1	9	194	0	36	0	66.7
Total	37	1	9	194	0	36	0	66.7
Receiving		No	Υ	'ds	Avg	1	Lg	TE
M.Pittman		6		68	11.3	3	18	(
N.Hines		5		54	10.8	3	36	(
Z.Pascal		2		31	15.5	5	27	(
M.Alie-Cox		2		14	7.0)	11	C
P.Campbell		2		9	4.5	5	5	C
J.Doyle		1		10	10.0)	10	(
J.Taylor		1		8	8.0)	8	C
Total		19	1	194	10.2	2	36	C
Interceptions	ı	No	Υ	'ds	Αvg	1	Lg	TE
K.Moore		1		32	32.0)	32	(
D.Leonard		1		4	4.0)	4	(
Total		2		36	18.0)	32	(

J. Blackmon 11-11-0; B. Okereke 8-6-2; K. Moore 7-7-0

Sacks: B. Okereke 1 FF: R. Ya-Sin 1 FR: R. Ya-Sin 1

TITANS	INDIVII	DUAL S	TATIST	ICS
Rushing	Att	Yds	Avg	Lg
D.Henry	28	113	4.0	19
R.Tannehill	5	56	11.2	28
J.McNichols	2	6	3.0	5
A.Brown	1	3	3.0	3

Passing	Att	Cmp	Yds	TD	Lg	IN	Rt
R.Tannehill	27	18	197	3	26	2	94.2
Total	27	18	197	3	26	2	94.2

180

Yds

N.Westbrook-Ikhine	4	53	13.3	18	1
J.Jones	3	47	15.7	25	0
D.Henry	3	31	10.3	14	0
G.Swaim	3	27	9.0	26	0
C.Batson	1	13	13.0	13	0
J.McNichols	1	10	10.0	10	1
M.Pruitt	1	7	7.0	7	0
C.Rogers	1	6	6.0	6	1
T.Hudson	1	3	3.0	3	0
Total	18	197	10.9	26	3

Interceptions

M.Sargent

Receiving

Total

Leading Tacklers (Press Box Totals)

D. Long 8-5-3; R. Evans 8-4-4; D. Cruikshank 6-4-2

No Yds Avg

Sacks: O. Adeniyi 1.5; H. Landry 0.5

FF: None FR: None

2021 TITANS GAME-BY-GAME SUMMARIES



Week 4: Titans 24, Jets 27 (OT) Sunday, Oct. 3, 2021 • 1:00 p.m. ET • MetLife Stadium



In Week 4 of the 2021 season, the Titans traveled to New York to face the Jets and lost in overtime by a score of 27-24.

Tennessee got on the board first and scored three consecutive field goals on the offense's first three possessions. K Randy Bullock converted a 44-yard kick, a 46-yard try, and then after CB Kristian Fulton intercepted Jets QB Zach Wilson to give the Titans the ball at the Jets' 32-yard line, Tennessee capitalized on the turnover and Bullock added a 36-yard field goal for a 9-0 Titans lead.

The Jets got on the board in the second quarter with an 11-play scoring drive that included two receptions for 43 yards by Jets WR Corey Davis. The drive culminated in a two-yard rushing score by Jets RB **Michael Carter** to make it a 9-7 contest.

In the third quarter, New York took the lead on a 78-yard scoring drive that included a 54-yard pass from Wilson to Jets WR **Keelan Cole**. Ultimately, Jets K **Matt Ammendola** converted a 27-yard field goal to make it 10-9, Jets. However, the Titans responded on their ensuing possession and took the lead back. QB **Ryan Tannehill** orchestrated a 75-yard scoring drive that featured RB **Derrick Henry** rushing for 50 yards and one touchdown on four carries. Tennessee elected to go for two, and the attempt was successful as Tannehill connected with TE **MyCole Pruitt** in the end zone for a 17-10 Titans advantage. However, New York knotted the score on their following possession. A defensive pass interference call gave the Jets a first down at the Tennessee 34-yard line, and Wilson went on to toss a three-yard touchdown to Jets WR **Jamison Crowder** to make it a 17-17 contest. Later in the fourth quarter, the Jets took the lead as Wilson threw a 53-yard touchdown pass to Davis. New York went ahead 24-17 with under 10 minutes remaining in regulation.

The score was tied again in the fourth quarter as Tannehill engineered an 11-play scoring drive that saw first-down receptions by RB Jeremy McNichols, WR Josh Reynolds and TE Anthony Firkser, before Tannehill connected with WR Cameron Batson in the end zone for a two-yard score with 19 seconds remaining in regulation. The extra point attempt was successful, and the Titans and Jets headed to overtime tied at 24.

New York opened the overtime stanza with possession of the ball and successfully converted a 22-yard field goal to take the lead 27-24. Despite Tennessee driving into Jets territory on the team's ensuing possession, Bullock's 49-yard field goal try was unsuccessful and the Titans fell to the Jets in overtime.

SCORING							
	1	2	3	4	ОТ	Final	
Tennessee	3	6	0	15	0	24	
New York Jets	0	7	3	14	3	27	

TEAM	SCORING PLAY	TIME
Titans	R.Bullock 44 yd. Field Goal	1-7:06
Titans	R.Bullock 46 yd. Field Goal	2-12:53
Titans	R.Bullock 36 yd. Field Goal	2-10:29
Jets	Mi.Carter 2 yd. run (M.Ammendola kick)	2-4:49
Jets	M.Ammendola 27 yd. Field Goal	3-0:19
Titans	D.Henry 1 yd. run (R.Tannehill-M.Pruitt pass)	4-13:14
Jets	J.Crowder 3 yd. pass from Z.Wilson (M.Ammendola kick)	4-11:30
Jets	C.Davis 53 yd. pass from Z.Wilson (M.Ammendola kick)	4-9:06
Titans	C.Batson 2 yd. pass from R.Tannehill (R.Bullock kick)	4-0:16
Jets	M. Ammendola 22 yd. Field Goal	5-4:31

Missed FGs: R. Bullock 49WL

Attendance: 70,232 Time of Game: 3:48

Weather: 78°, Mostly Sunny, Wind SSW 10 mph

Referee: Adrian Hill



TEAM STATISTICS

	Titans	Jets
TOTAL FIRST DOWNS	30	16
THIRD DOWN EFFICIENCY	5-19-26.3% 6	5-14-42.9%
FOURTH DOWN EFFICIENCY	2-3-66.7%	0-0-0.0%
TOTAL NET YARDS	430	355
Plays - Avg.	93-4.6	60-5.9
NET YARDS RUSHING	177	66
Rushes - Avg.	37-4.8	25-2.6
NET YARDS PASSING	253	289
Sacks - Yards Lost	7-45	1-8
PASS ATT-COMP-INT	49-30-0	34-21-1
PUNTS - Avg.	5-37.6	6-46.2
Net Punting Average	31.2	38.8
PUNT RETURNS - Yards	3-44	2-32
KICKOFF RETURNS - Yards	0-0	4-81
INTERCEPTIONS - Yards	1-13	0-0
PENALTIES Number and Yards	8-98	6-65
FUMBLES Number and Lost	1-0	3-0
TOUCHDOWNS	2	3
EXTRA POINTS Made-Attempts	2-2	3-3
RED ZONE EFFICIENCY	2-5-40%	2-4-50%
GOAL TO GO EFFICIENCY	2-2-100%	2-3-67%
SAFETIES	0	0
GIVEAWAYS	0	1
TAKEAWAYS	1	0
TIME OF POSSESSION	40:42	29:03

OFFENSE DEFENSE OFFENSE DEFENSE TE 86 A.Firkser DL 96 D.Autry WR 84 C.Davis DL 91 J.Frankli TE 85 M.Pruitt NT 93 T.Tart TE 86 R.Griffin DL 95 Q.Willia LT 77 T.Lewan DT 98 J.Simmons LT 76 G.Fant DL 94 F.Fatuk	-Myers
TE 85 M.Pruitt NT 93 T.Tart TE 86 R.Griffin DL 95 Q.Willia	-Myers
12 00 11.01mm	
LT 77 T.Lewan DT 98 J.Simmons LT 76 G.Fant DL 94 F.Fatuk	ms
	ısi
LG 76 R.Saffold DE 94 A.Bledsoe LG 75 A.Vera-Tucker DL 47 B.Huff	
C 60 B.Jones ILB 51 D.Long C 60 C.McGovern LB 57 C.Mosli	y
RG 64 N.Davis ILB 54 R.Evans RG 62 G.Van Roten LB 56 Qu.Will	ams
RT 72 D.Quessenberry OLB 58 H.Landry RT 78 M.Moses LB 44 J.Sherv	ood
TE 87 G.Swaim CB 20 J.Jenkins WR 88 K.Cole CB 37 B.Hall	
WR 15 N.Westbrook-lkhine CB 26 K.Fulton TE 85 T.Wesco CB 26 B.Echo	3
QB 17 R.Tannehill S 29 D.Cruikshank QB 2 Z.Wilson S 33 A.Colbe	rt
RB 22 D.Henry S 31 K.Byard RB 32 Mi.Carter S 39 J.Wilso	ı

TITANS INDIVIDUAL STATISTICS

D.Henry		33		157	4.8		22	1
J.McNichols		1		11	11.0		11	0
R.Tannehill		3		9	3.0		7	0
Total		37		177	4.8		22	1
Passing	Att	Cr	np	Yds	TD	Lg	IN	Rt
R.Tannehill	49		30	298	1	27	0	85.2
Total	49		30	298	1	27	0	85.2
Receiving		No		Yds	Avg		Lg	TD
J.McNichols		8		74	9.3		27	0
J.Reynolds		6		59	9.8		12	0
C.Rogers		5		63	12.6		20	0
N.Westbrook-Ik	hine	3		29	9.7		18	0
A.Firkser		3		23	7.7		10	0
D.Henry		2		20	10.0		16	0
T.Hudson		1		14	14.0		14	0
M.Pruitt		1		14	14.0		14	0
C.Batson		1		2	2.0		2	1
Total		30		298	9.9		27	1
Interceptions		No		Yds	Avg		Lg	TD
K. Fulton		1		13	13.0		13	0
Total		1		13	13.0		13	0

Leading Tacklers (Press Box Totals)

H.Landry 7-5-2; R. Evans 6-6-0; K. Byard 6-3-3

Sacks: H. Landry 1 FF: J. Jenkins 1 FR: None

Rushing

JETS INDIVIDUAL STATISTICS

0	0		, .L O			•	
Rushina		Att	Yds	Ava		Lq	TD
Mi.Carter		13	38	2.9		13	1
B.Berrios		2	15	7.5		9	0
T.Coleman		4	14	3.5		8	0
T.Johnson		3	1	0.3		2	0
Z.Wilson		3	-2	-0.7		2	0
Total		25	66	2.6		13	1
Passing	Att	Cmp	Yds	TD	Lg	IN	Rt
Z.Wilson	34	21	297	2	54	1	97.3
Total	34	21	297	2	54	1	97.3
Receiving		No	Yds	Avg		Lg	TD
J.Crowder		7	61	8.7		29	1
0.5				~- ~			

Receiving	No	Yds	Avg	Lg	TD
J.Crowder	7	61	8.7	29	1
C.Davis	4	111	27.8	53	1
K.Cole	3	92	30.7	54	0
T.Coleman	2	17	8.5	9	0
T.Johnson	2	12	6.0	6	0
R.Griffin	1	8	8.0	8	0
B.Berrios	1	0	0.0	0	0
Mi.Carter	1	-4	-4.0	-4	0
Total	21	297	14.1	54	2

Interceptions No Yds Avg Lg TD

Leading Tacklers (Press Box Totals)

C. Mosley 13-10-3; Qu. Williams 12-10-2; J. Guidry 10-9-1

Sacks: Q. Williams 2; B. Huff 1.5; J. Franklin-Myers 1; C. Mosley 1; Qu. Williams 1; B. Hall 0.5 FF: None FR: None

2021 TITANS GAME-BY-GAME SUMMARIES



Week 5: Titans 37, Jaguars 19 Sunday, Oct. 10, 2021 • 1:00 p.m. ET • TIAA Bank Field



In Week 5 of the 2021 season, the Titans traveled to Jacksonville to face the Jaguars and won by a score of 37-19.

On Jacksonville's opening possession, Jaguars TE Dan Arnold caught a pass from Jaguars QB Trevor Lawrence, but CB Elijah Molden forced a fumble that was recovered by S Kevin Byard. Byard returned the ball for a 30-yard touchdown and an early 7-0 Titans lead. The Jacksonville offense took the field and replied with a touchdown of their own, as Jacquars RB James Robinson broke free for a 58-yard gain to flip field position. Ultimately, Robinson ran in a one-yard touchdown, but the extra point attempt was unsuccessful, 7-6.

Tennessee increased the lead in the second quarter, as an 11-play, 79-yard scoring drive was capped off with a one-yard touchdown plunge by RB Derrick Henry for a 14-6 Titans lead. However, Jacksonville responded on their ensuing possession with a 70-yard scoring drive that included a 25-yard reception by Jaguars WR Marvin Jones Jr. and a 22-yard catch by Jaguars WR Tavon Austin. The drive concluded with Lawrence tossing a one-yard touchdown pass to Jaguars TE Jacob Hollister to make it 14-13. The Titans came right back on their next possession with another score. WR Marcus Johnson caught a 22-yard pass, WR Cameron Batson took a direct snap for 11 yards and a first down, and then Tannehill connected with TE MyCole Pruitt for a 14-yard touchdown to make it a 21-13 Titans lead.

Later in the second quarter, K Randy Bullock tacked on a 34-yard field goal as Tennessee took a 24-13 advantage into halftime.

Tennessee began the second half with another score by Henry, who accounted for seven carries for 42 yards and one touchdown on the drive to make it a 31-13 game

In the fourth quarter, Jacksonville cut Tennessee's lead as Lawrence led the Jaguars on a 10-play, 80-yard drive that included two first-down rushes by Robinson. Lawrence eventually ran in a four-yard touchdown, but the two-point conversion attempt failed, 31-19. On Jacksonville's next offensive series, facing a first down at the Tennessee five-yard line, the Titans defense produced a goal line stand. Lawrence threw two incomplete passes and rushed for a gain of four to produce a fourth down at the one-yard line. Jaguars RB Carlos Hyde took the handoff, but DT Teair Tart provided penetration and forced Hyde back where he was tackled by DB Chris Jackson for a loss of three.

Later in the fourth quarter, the Titans took over on downs at the Jacksonville 39-vard line. Henry rushed four consecutive times for 29 yards, before running in his third touchdown of the day on a 10-yard score. The extra point attempt failed, but Tennessee sealed a 37-19 divisional road win

SCORING						
	1	2	3	4	Final	
Tennessee	7	17	7	6	37	
Jacksonville	6	7	0	6	19	

TEAM	SCORING PLAY	TIME
Titans	K.Byard 30 yd. fumble return (R.Bullock kick)	1-14:00
Jaguars	J.Robinson 1 yd. run (kick failed, hru)	1-11:21
Titans	D.Henry 1 yd. run (R.Bullock kick)	2-14:56
Jaguars	J.Hollister 1 yd. pass from T.Lawrence (M.Wright kick)	2-9:55
Titans	M.Pruitt 14 yd. pass from R.Tannehill (R.Bullock kick)	2-5:49
Titans	R.Bullock 34 yd. Field Goal	2-0:31
Titans	D.Henry 9 yd. run (R.Bullock kick)	3-9:48
Jaguars	T.Lawrence 4 yd. run (pass failed)	4-13:50
Titans	D.Henry 10 yd. run (kick failed, wr)	4-1:54

Missed FGs: M. Wright 53CR

Attendance: 58,282

Time of Game: 3:07

Weather: 78°, Partly Cloudy, Wind NE 13 mph

Referee: Alex Kemp



TEAM STATISTICS

	Titans	Jaguars
TOTAL FIRST DOWNS	23	24
THIRD DOWN EFFICIENCY	5-11-45.5%	3-10-30.0%
FOURTH DOWN EFFICIENCY	1-1-100.0%	1-3-33.3%
TOTAL NET YARDS	368	454
Plays - Avg.	61-6.0	66-6.9
NET YARDS RUSHING	184	198
Rushes - Avg.	36-5.1	31-6.4
NET YARDS PASSING	184	256
Sacks - Yards Lost	3-13	2-17
PASS ATT-COMP-INT	22-14-0	33-23-1
PUNTS - Avg	4-42.5	2-40.0
Net Punting Average	37.5	40.0
PUNT RETURNS - Yards	0-0	0-0
KICKOFF RETURNS - Yards	0-0	4-85
INTERCEPTIONS - Yards	1-0	0-0
PENALTIES Number and Yards	7-44	4-33
FUMBLES Number and Lost	0-0	1-1
TOUCHDOWNS	5	3
EXTRA POINTS Made-Attempts	4-5	1-3
RED ZONE EFFICIENCY	4-5-80%	3-5-60%
GOAL TO GO EFFICIENCY	3-3-100%	3-5-60%
SAFETIES	0	0
GIVEAWAYS	0	2
TAKEAWAYS	2	0
TIME OF POSSESSION	31:30	28:30

TITANS	TITANS STARTERS						JAGUARS STARTERS					
OFFENS	OFFENSE DEFENSE		OFF	OFFENSE			DEFENSE					
WR 11	A.Brown	DL	96	D.Autry	WR	10	L.Shenault	DT	90	M.Brown		
LT 77	T.Lewan	NT	93	T.Tart	LT	74	C.Robinson	NT	52	D.Hamilton		
LG 76	R.Saffold	DT	98	J.Simmons	LG	68	A.Norwell	DE	96	A. Gotsis		
C 60	B.Jones	DE	94	A. Bledsoe	С	65	B.Linder	OLB	41	J.Allen		
RG 64	N.Davis	ILB	54	R.Evans	RG	78	B.Bartch	MIKE	54	D.Wilson		
RT 72	D.Quessenberr	y OLB	58	H.Landry	RT	75	J.Taylor	WILL	44	M.Jack		
WR 88	M.Johnson	LB	51	D.Long	TE	84	C.Manhertz	OLB	45	K.Chaisson		
TE 87	G.Swaim	CB	20	J.Jenkins	WR	11	M.Jones	CB	26	S.Griffin		
QB 17	R.Tannehill	S	31	K.Byard	TE	86	J.Hollister	FS	2	R.Jenkins		
FB 41	K.Blasingam	eS	29	D.Cruikshank	QB	16	T.Lawrence	SS	42	A.Wingard		
RB 22	D.Henry	СВ	26	K.Fulton	RB	25	J.Robinson	СВ	27	C.Claybrooks		

TITANS	INDIVIDITAL	STATISTICS
IIIANS	INDIVIDUAL	. STATISTICS

Rushing		Att	Yds	Avg		Lg	TD
D.Henry		29	130	4.5		15	3
R.Tannehill		3	21	7.0		8	0
C.Batson		2	15	7.5		11	0
C.Rogers		1	9	9.0		9	0
J.McNichols		1	9	9.0		9	0
Total		36	184	5.1		15	3
Passing	Att	Cmp	Yds	TD	Lg	IN	Rt
R.Tannehill	22	14	1 197	1	26	0	107.6
Total	22	14	1 197	1	26	0	107.6
Receiving		No	Yds	Avg		Lg	TD
M.Johnson		3	52	17.3		22	0
A.Brown		3	38	12.7		22	0
A.Firkser		3	33	11.0		14	0
J.McNichols		2	26	13.0		25	0
C.Rogers		1	26	26.0		26	0
M.Pruitt		1	14	14.0		14	1
J.Reynolds		1	8	8.0		8	0
Total		14	197	14.1		26	1
Interceptions		No	Yds	Avg		Lg	TD
K.Byard		1	0	0.0		0	0
Total		1	0	0.0		0	0

Leading Tacklers (Press Box Totals)

D. Long 12-10-2; K. Byard 10-8-2; H. Landry 7-6-1; D. Cruikshank 7-6-1

Sacks: H. Landry 2 FF: E. Molden 1 FR: K. Byard 1

JAGUARS INDIVIDUAL STATISTICS

Rushing	A	\tt	Yds	Avg		Lg	TD
J.Robinson		18	149	8.3		58	1
T.Lawrence		7	28	4.0		8	1
C.Hyde		5	13	2.6		7	0
J.Agnew		1	8	8.0		8	0
Total	;	31	198	6.4		58	2
Passing	Att	Cmp	Yds	TD	Lg	IN	Rt
TLawrence	33	23	273	1	58	1	92 1

23 273 Total

Receiving	No	Yds	Avg	Lg	TD
D.Arnold	6	64	10.7	18	0
J.Agnew	6	41	6.8	8	0
T.Austin	5	54	10.8	22	0
L.Shenault	1	58	58.0	58	0
M.Jones	1	25	25.0	25	0
D.Ogunbowale	1	19	19.0	19	0
L.Farrell	1	13	13.0	13	0
J.Hollister	1	1	1.0	1	1
J.Robinson	1	-2	-2.0	-2	0
Total	23	273	11.9	58	1
Interceptions	No	Yds	Avg	Lg	TD

None

Leading Tacklers (Press Box Totals)

J. Allen 7-5-2; D. Hamilton 7-5-2; K. Chaisson 6-3-3

Sacks: D. Smoot 1.5; K. Chaisson 1; J. Allen 0.5 FF: None FR: None

2021 TITANS GAME-BY-GAME SUMMARIES



Week 6: Titans 34, Bills 31 Monday, Oct. 18, 2021 • 7:15 p.m. CT • Nissan Stadium



In Week 6 of the 2021 season, the Titans hosted the Bills for a Monday Night Football contest and won by a score of 34-31. RB **Derrick Henry** totaled three touchdowns as the Titans offense put up 362 total yards and 146 rushing yards against a Buffalo defense that was ranked first overall (251.8 yards allowed per game) and third against the run (78.4) entering the contest

Buffalo built a 6-0 lead with a field goal in each of the first two quarters. The matchup featured seven lead changes, and in the second quarter, Tennessee took the lead on a one-play scoring drive as Henry broke free for a 76-yard touchdown, 7-6 Titans. On the ensuing Buffalo possession, Bills QB **Josh Allen** led his team on a 72-yard scoring drive that resulted in a 14-yard touchdown pass from Allen to Bills WR **Stefon Diggs**, 13-7 Buffalo. On the Titans following possession, QB **Ryan Tannehill** connected with WR **Julio Jones** for a 43-yard pass to move the sticks before K **Randy Bullock** converted a 43-yard field goal. 13-10, Buffalo. On the Bills' first play of their next drive, Allen was intercepted by S **Kevin Byard** who returned the ball to the Buffalo 11-yard line. Henry rushed the ball seven yards before Tannehill took it into the end zone on a four-yard rushing score, and the Titans took the lead, 17-13.

Before the end of the first half, Buffalo tacked on another touchdown on a 10-play scoring drive. Diggs added two catches for 29 yards, as Allen ultimately connected with Bills WR Cole Beasley for a 29-yard touchdown on third-and-12. Buffalo took a 20-17 advantage into halftime.

The Bills opened up the second half with a 52-yard field goal to make it a 23-17 contest. However, Tennessee took the lead back on their next drive with a 12-play scoring possession. Henry rushed five times for 29 yards and one three-yard rushing touchdown as the Titans retook the lead, 24-23. Next, Buffalo recorded the sixth lead change of the game with a 75-yard scoring drive that culminated in a one-yard touchdown pass by Allen to Bills TE **Tommy Sweeney**. 31-24, Bills.

In the fourth quarter, with help from a 20-yard reception by WR **A.J. Brown**, the Titans moved into field goal range and Bullock converted a 38-yard kick to make it 31-27, Bills. Later in the fourth quarter, the Titans took the lead and didn't relinquish it as Henry tallied his third rushing score of the day. A 13-yard touchdown put the Titans ahead, 34-31. Despite Buffalo

driving into the red zone with under a minute to play, the Tennessee defense halted their opponent with a late-game stand and a fourth-and-one stop to deny Buffalo a first down inside the Titans five-yard line. Tennessee won at home by a final score of 34-31.

١	SCORING										
		1		2	3	4	F	inal			
٠	Buffalo	3		17	11	0		31			
П	Tennessee	. 0		17	7	10		34			
Ч	TEAM	SCORING	PLAY							TIME	
	Bills	T.Bass 24 y	/d. Fiel	d Goal						1-6:07	
	Bills	T.Bass 28 y	/d. Fiel	d Goal						2-11:36	
	Titans	D.Henry 76 yd. run (R.Bullock kick)									
	Bills S.Diggs 14 yd. pass from J.Allen (T.Bass kick)							2-7:54			
	Titans	R.Bullock 4	3 yd. F	Field Go	al					2-5:04	
٠	Titans	R.Tannehill	4 yd.	run (R.B	Bullock	kick)				2-4:23	
	Bills	C.Beasley	29 yd.	pass fro	m J.A	llen (T.E	Bass	kick)		2-0:40	
П	Bills	T.Bass 52 y	/d. Fiel	d Goal						3-10:49	
	Titans	D.Henry 3	yd. run	(R.Bulle	ock kid	ck)				3-4:23	
٠	Bills	T.Sweeney	1 yd. ¡	oass fro	m J.Al	llen (D.k	(nox-	J.Allen	pass)	3-0:27	
٠	Titans	R.Bullock 3	88 yd. F	Field Go	al					4-9:45	
۱	Titans	D.Henry 13	yd. ru	n (R.Bu	llock k	(ick)				4-3:05	
٠ ا											

Missed FGs: None Attendance: 69,419 Time of Game: 3:08

Weather: 65°, Clear, Wind N 0 mph

Referee: Clete Blakeman



TEAM STATISTICS

	Bills	Titans
TOTAL FIRST DOWNS	28	16
THIRD DOWN EFFICIENCY	7-13-53.8%	4-10-40.0%
FOURTH DOWN EFFICIENCY	0-1-0.0%	1-1-100.0%
TOTAL NET YARDS	417	362
Plays - Avg.	73-5.7	51-7.1
NET YARDS RUSHING	82	146
Rushes - Avg.	23-3.6	22-6.6
NET YARDS PASSING	335	216
Sacks - Yards Lost	3-18	0-0
PASS ATT-COMP-INT	47-35-1	29-18-1
PUNTS - Avg	2-46.5	2-53.5
Net Punting Average	46.5	50.5
PUNT RETURNS - Yards	2-6	1-0
KICKOFF RETURNS - Yards	3-77	7-132
INTERCEPTIONS - Yards	1-17	1-16
PENALTIES Number and Yards	8-60	7-91
FUMBLES Number and Lost	1-0	0-0
TOUCHDOWNS	3	4
EXTRA POINTS Made-Attempts	3-3	4-4
RED ZONE EFFICIENCY	2-5-40%	3-3-100%
GOAL TO GO EFFICIENCY	1-2-50%	1-1-100%
SAFETIES	0	0
GIVEAWAYS	1	1
TAKEAWAYS	1	1
TIME OF POSSESSION	32:50	27:10

BII	BILLS STARTERS							TITANS STARTERS				
OF	OFFENSE		DEFENSE			OFFENSE			DEFENSE			
WF	R 14	S.Diggs	LDE	50	G.Rousseau	WR	80	C.Rogers	DL	96	D.Autry	
TE	88	D.Knox	DT	91	E.Oliver	TE	87	G.Swaim	NT	93	T.Tart	
LT	73	D.Dawkins	DT	98	S.Lotulelei	WR	11	A.Brown	DT	98	J.Simmons	
LG	76	J.Feliciano	RDE	55	J.Hughes	LT	77	T.Lewan	ILB	54	R.Evans	
C	60	M.Morse	MLB	49	T.Edmunds	LG	76	R.Saffold	OLB	58	H.Landry	
RG	75	D.Williams	LB	58	M.Milano	С	60	B.Jones	ILB	51	D.Long	
RT	79	S.Brown	NCB	24	T.Johnson	RG	64	N.Davis	CB	20	J.Jenkins	
WF	R 11	C.Beasley	CB	27	T.White	RT	72	D.Quessenberry	S	31	K.Byard	
WF	R 1	E.Sanders	CB	39	L.Wallace	WR	2	J.Jones	CB	3	C.Farley	
QE	17	J.Allen	S	21	J.Poyer	QB	17	R.Tannehill	CB	24	E.Molden	
RB	26	D.Singletary	S	23	M.Hyde	RB	22	D.Henry	S	37	A.Hooker	

Total

RB 26 D.Sir	ngletary	S 2	23 M	.Hyde	
BILLS	INDIVIE	DUAL ST	TATIST	TICS	
Rushing	Att	Yds	Avg	Lg	TD
D.Singletary	5	27	5.4	14	0
J.Allen	9	26	2.9	7	0
Z.Moss	8	24	3.0	7	0
I.McKenzie	1	5	5.0	5	0
Total	23	82	3.6	14	0
Passing	Att Cm	p Yds	TD	Lg IN	Rt
J.Allen	47 3	35 353	3	31 1	107.8
Total	47 3	353	3	31 1	107.8
B		W.L.			
Receiving	No	Yds	Avg	Lg	TD
S.Diggs	9	89	9.9	17	1
C.Beasley	7	88	12.6	29	1
E.Sanders	5	91	18.2	31	0
D.Singletary	5	16	3.2	6	0
D.Knox	3	25	8.3	11	0
G.Davis	2	25	12.5	20	0
Z.Moss	2	15	7.5	12	0
I.McKenzie	1	3	3.0	3	0
T.Sweeney		1	1.0	1	1
Total	35	353	10.1	31	3
Interceptions	No	Yds	Avg	Lg	TD
J. Poyer	1	17	17.0	17	0
Total	1	17	17.0	17	0
Leading Tackl	ers (Pre	ss Box	Totals	s)	

Iotai		17	17.0	17
Leading Tacklers	s (Press	s Box	Totals)	
T. Edmunds 10-8- 4-3-1	-2; T. Jo	hnson	6-4-2; J	. Poyer
Sacks: None				

Rushing Att Yds Avg Lg D.Henry 20 143 7.2 76 R.Tannehill 2 3 1.5 4

22

 Passing
 Att
 Cmp
 Yds
 TD
 Lg
 IN
 Rt

 R.Tannehill
 29
 18
 216
 0
 48
 1
 70.5

 Total
 29
 18
 216
 0
 48
 1
 70.5

146

6.6

TITANS INDIVIDUAL STATISTICS

3

4

Receiving	No	Yds	Avg	Lg	טו
A.Brown	7	91	13.0	22	0
J.Jones	3	59	19.7	48	0
N.Westbrook-Ikhi	ne 3	27	9.0	14	0
D.Henry	2	13	6.5	9	0
A.Firkser	1	11	11.0	11	0
G.Swaim	1	8	8.0	8	0
C.Rogers	1	7	7.0	7	0
Total	18	216	12.0	48	0

Interceptions	No	Yds	Avg	Lg	TD
K. Byard	1	16	16.0	16	0
Total	1	16	16.0	16	0

Leading Tacklers (Press Box Totals)
D. Long 14-9-5; A. Hooker 9-6-3; E. Molden 8-6-2

Sacks: H. Landry 2; J. Simmons 1

FF: A. Hooker 1 FR: None

FF: None FR: None

2021 TITANS GAME-BY-GAME SUMMARIES



Week 7: Titans 27, Chiefs 3 Sunday, Oct. 24, 2021 • 12:00 p.m. CT • Nissan Stadium



In Week 7 of the 2021 season, the Titans hosted the Chiefs and won by a score of 27-3. Tennessee's defense limited Kansas City to 334 total yards, including just 67 yards in the first half, and tallied four sacks and three takeaways in the victory. Offensively, the Titans converted eight-of-12 third down chances (66.7 percent) and possessed the ball for 36 minutes and 21 seconds.

Tennessee put together two touchdown drives in the first quarter to take an early 14-0 lead. On the opening drive, WRs A.J. Brown and Julio Jones caught first-down passes, and RB Derrick Henry added 20 total yards, before Henry took the direct snap and threw a five-yard touchdown pass to TE MyCole Pruitt. On the ensuing Kansas City possession, OLB Bud Dupree sacked Chiefs QB Patrick Mahomes on third down to force Kansas City to punt. Beginning the possession at their own three-yard line, Tennessee constructed a 97-yard scoring drive that included a 46-yard pass from QB Ryan Tannehill to Brown. Ultimately, Tannehill threw a 24-yard touchdown pass to Brown for a 14-0 Titans advantage.

In the second quarter, Tennessee extended the lead to 27-0 after scoring 13 points. The Titans took six minutes and 39 seconds off the clock with their first scoring drive that resulted in a 34-yard field goal by K Randy Bullock. On the first play of the following Chiefs possession, Mahomes' pass was broken up by LB David Long Jr. and intercepted by LB Rashaan Evans to give Tennessee possession at the Kansas City 46-yard line. Tennessee capitalized on the turnover with an eight-play scoring drive that included an 11-yard first-down rush by Henry and a 20-yard first-down catch by Jones. The possession was capped off with a two-yard rushing touchdown by Tannehill to make it 24-0, Titans.

On the Chiefs following possession, with under two minutes remaining in the half, Mahomes scrambled up the middle for 13 yards but S Kevin Byard flew in and forced him to fumble the football. S Matthias Farley recovered the ball to give the Titans pos-

session at the Tennessee 49-yard line. Bullock then converted a 51-yard field goal to give the Titans a 27-0 advantage heading into halftime.

In the third quarter, Kansas City put up their lone score of the day on a 51-yard drive that resulted in Chiefs K Harrison Butker converting a 42-yard field goal. The Tennessee defense did not allow Kansas City to score another point, as the Titans sealed their third consecutive victory with a 27-3 home win over the Chiefs.

SCORING						
	1	2	3	4	Final	
Kansas City	0	0	3	0	3	
Tennessee	14	13	0	0	27	

TEAM	SCORING PLAY	TIME	
Titans	M.Pruitt 5 yd. pass from D.Henry (R.Bullock kick)	1-10:50	
Titans	A.Brown 24 yd. pass from R.Tannehill (R.Bullock kick)	1-0:42	
Titans	R.Bullock 34 yd. Field Goal	2-8:07	
Titans	R.Tannehill 2 yd. run (R.Bullock kick)	2-2:48	
Titans	R.Bullock 51 yd. Field Goal	2-0:03	
Chiefs	H.Butker 42 yd. Field Goal	3-11:00	

Missed FGs: H. Butker 57WR Attendance: 69,484 Time of Game: 2:58

Weather: 70°, Cloudy, Wind N 12 mph

Referee: Brad Allen



TEAM STATISTICS

	Chiefs	Titans
TOTAL FIRST DOWNS	22	24
THIRD DOWN EFFICIENCY	4-11-36.4% 8	3-12-66.7%
FOURTH DOWN EFFICIENCY	2-3-66.7%	0-0-0.0%
TOTAL NET YARDS	334	369
Plays - Avg.	68-4.9	64-5.8
NET YARDS RUSHING	77	103
Rushes - Avg.	13-5.9	35-2.9
NET YARDS PASSING	257	266
Sacks - Yards Lost	4-31	1-9
PASS ATT-COMP-INT	51-31-1	28-22-1
PUNTS - Avg	2-46.5	2-47.0
Net Punting Average	46.5	47.0
PUNT RETURNS - Yards	0-0	0-0
KICKOFF RETURNS - Yards	0-0	1-17
INTERCEPTIONS - Yards	1-1	1-0
PENALTIES Number and Yards	9-77	6-31
FUMBLES Number and Lost	3-2	0-0
TOUCHDOWNS	0	3
EXTRA POINTS Made-Attempts	0-0	3-3
RED ZONE EFFICIENCY	0-3-0%	2-4-50%
GOAL TO GO EFFICIENCY	0-0-0%	2-2-100%
SAFETIES	0	0
GIVEAWAYS	4	1
TAKEAWAYS	1	4
TIME OF POSSESSION	23:39	36:21

CHIEFS	CHIEFS STARTERS						STARTERS			
OFFENS	SE	DEFE	NSE		OFF	ENS	E	DEFE	NSE	
WR 17	M.Hardman	LB	50	W.Gay	WR	2	J.Jones	DE	96	D.Autry
WR 10	T.Hill	LDT	90	J.Reed	LT	71	K.Lamm	NT	93	T.Tart
TE 87	T.Kelce	DT	95	C.Jones	LG	76	R.Saffold	DT	98	J.Simmons
LT 57	O.Brown	RDT	91	D.Nnadi	С	60	B.Jones	ILB	54	R.Evans
LG 62	J.Thuney	RDE	55	F.Clark	RG	64	N.Davis	OLB	58	H.Landry
C 52	C.Humphrey	LB	54	N. Bolton	RT	72	D.Quessenberry	ILB	51	D.Long
RG 65	T.Smith	LB	56	B.Niemann	TE	87	G.Swaim	СВ	20	J.Jenkins
RT 75	M.Remmers	RCB	38	L.Sneed	WR	11	A.Brown	S	31	K.Byard
WR 19	J.Gordon	LCB	27	R.Fenton	QB	17	R.Tannehill	CB	24	E.Molden
QB 15	P.Mahomes	S	22	J.Thornhill	FB	41	K.Blasingame	CB	30	G.Mabin
RB 31	Da.Williams	S	32	T.Mathieu	RB	22	D.Henry	S	29	D.Cruikshank

CHIEFS INDIVIDUAL STATISTICS							
CHIEF	2 IN	טועוט	UAL 5	IAIIS	HIC	.5	
Rushing		Att	Yds	Avg		Lg	TD
P.Mahomes		6	35	5.8		13	0
Da.Williams		5	20	4.0		11	0
T.Hill		1	18	18.0		18	0
C.Henne		1	4	4.0		4	0
Total		13	77	5.9		18	0
Passing	Att	Cmp	Yds	TD	Lq	IN	Rt
P.Mahomes	35	20		0	25	1	62.3
C.Henne	16	11	82	0	17	0	80.7
Total	51	31	288	Õ	25	1	68.1
Receiving		No	Yds	Avg		Lg	TD
T.Kelce		7	65	9.3		24	0
T.Hill		6	49	8.2		17	0
B.Pringle		5	73	14.6		25	0
M.Hardman		4	28	7.0		9	0
Da.Williams		3	30	10.0		14	0
J.McKinnon		2	17	8.5		9	0
M.Kemp		1	8	8.0		8	0
D.Robinson		1	7	7.0		7	0
D.Gore		1	7	7.0		7	0
N.Gray		1	4	4.0		4	0
Total		31	288	9.3		25	0
Interceptions		No	Yds	Avg		Lg	TD
W. Gay		1	1	1.0		1	0
Total		1	1	1.0		1	0
Leading Tacklers (Press Box Totals)							

N. Bolton 15-9-6; J. Thornhill 9-7-2; L. Sneed 7-5-2 Sacks: B. Niemann 1

Rushing		Att	Yds	Avg		Lg	TD
D.Henry		29	86	3.0		11	0
D.Evans		2	7	3.5		5	0
R.Tannehill		2	6	3.0		4	1
M.Johnson		1	5	5.0		5	0
L.Woodside		1	-1	-1.0		-1	0
Total		35	103	2.9		11	1
Passing	Att	Cmp		TD	Lg	IN	Rt
R.Tannehill	27	21	270	1	46	-	105.2
D.Henry	1	1	5	1	5	0 .	127.1
Total	28	22	275	2	46	11	16.5
Receiving		No	Yds	Avg		Lg	TD
A.Brown		8	133	16.6		46	1
J.Reynolds		3	23	7.7		11	0
J.Jones		2	38	19.0		20	0
M.Pruitt		2	27	13.5		22	1
D.Henry		2	16	8.0		13	0
D.Evans		2	11	5.5		6	0
J.McNichols		1	10	10.0		10	0
A.Firkser		1	9	9.0		9	0
G.Swaim		1	8	8.0		8	0
Total		22	275	12.5		46	2
Interceptions		No	Yds	Avg		Lg	TD
R. Evans		1	0	0.0		0	0
Total		1	0	0.0		0	0

TITANS INDIVIDUAL STATISTICS

Leading Tacklers (Press Box Totals) D. Cruikshank 8-7-1; D. Long 8-6-2; E. Molden 8-6-

Sacks: D. Autry 2; B. Dupree 1; H. Landry 1 FF: K. Byard 1; M. Farley 1; B. Dupree 1

FR: R. Evans 1; M. Farley 1

FF: None

FR: None

2021 TITANS GAME-BY-GAME SUMMARIES



Week 8: Titans 34, Colts 31 (OT) Sunday, Oct. 31, 2021 • 1:00 p.m. ET • Lucas Oil Stadium



In Week 8 of the 2021 season, the Titans traveled to Indianapolis and beat the Colts in overtime by a score of 34-31. It marked Tennessee's fourth consecutive win, and a season sweep of Indianapolis for the third time since the formation of the AFC South in 2002.

Tennessee fell behind 14-0 in the first quarter. Colts QB Carson Wentz led his team on an 82-yard scoring drive that included a 37-yard reception by Colts RB Jonathan Taylor, as the drive culminated in a two-yard touchdown pass by Wentz to Colts WR Michael Pittman Jr. On the ensuing Titans possession, QB Ryan Tannehill was intercepted by Colts CB Kenny Moore II, who returned the ball 32 yards to the Tennessee seven-yard line. Wentz connected with Pittman Jr. again for a seven-yard touchdown and an early 14-0 Indianapolis lead.

After forcing a fourth-down stop, the Titans took over on downs at their own 40-yard line and constructed an 11-play scoring drive to get on the board. Tannehill contributed a 13-yard rush for a first down before connecting with TE **Geoff Swaim** for a six-yard touchdown to make it 14-7. Later in the first quarter with the Titans driving, Tannehill was intercepted by Colts DE **Tyquan Lewis**. However, Lewis fumbled on the return and the ball was recovered by TE **Anthony Firkser** to give the Titans possession. Tennessee capitalized as Tannehill quickly hit WR **A.J. Brown** for a 57-yard touchdown to knot the score, 14-14.

Indianapolis tacked on a 34-yard field goal before the end of the second quarter to take a 17-14 lead into halftime.

Tennessee opened up the second half with a 75-yard scoring drive. Brown caught four passes for 41 yards and three first downs to move the sticks, before Tannehill threw a five-yard touchdown pass to WR **Nick Westbrook-lkhine**. Tennessee went ahead, 21-17. Later in the third quarter, Indianapolis took the lead back. With chain-moving help from a 41-yard defensive pass interference call, Wentz connected with Colts TE **Jack Doyle** for a five-yard score, 24-21 Indianapolis.

In the fourth quarter, Tennessee tied the game 24-24 as K Randy Bullock made a 46-yard field goal.

With a tie game and under two minutes left in regulation, P **Brett Kern** punted the ball and pinned Indianapolis at their own eight-yard line. On the first play of the drive, Wentz was pressured in the end zone by OLB **Bud Dupree**, and threw a pick six to CB **Elijah Molden**. The Titans took a 31-24 lead with a minute and a half remaining. However, Indianapolis moved down the field quickly with help from a defensive pass interference call that advanced the ball

42 yards. Ultimately, Taylor ran into the end zone on a one-yard rush to tie the game 31-31 and force overtime.

Indianapolis won the coin toss but both teams punted on their first possession. On the Colts' second drive, Wentz was intercepted by S **Kevin Byard** who returned the ball 14 yards to the Indianapolis 32-yard line. Tennessee advanced the ball to the 27-yard line, as Bullock converted a 44-yard game-winning field goal to give the Titans a 34-31 win in overtime.

SCORING						
	1	2	3	4	ОТ	Final
Tennessee	0	14	7	10	3	34
Indianapoli	s 14	3	7	7	0	31
TEAM	SCORING	PLAY				TIME
Colts	M.Pittman 2	2 yd. pass fr	om C.W	entz (M.Ba	adgley kick)	1-8:41
Colts	M.Pittman 7	7 yd. pass fr	om C.W	entz (M.Ba	adgley kick)	1-7:44
Titans	G.Swaim 6	2-12:07				
Titans	A.Brown 57	yd. pass fro	om R.Tai	nnehill (R.I	Bullock kick)	2-4:13
Colts	M.Badgley	34 yd. Field	Goal			2-0:00
Titans	N.Westbrook	-Ikhine 5 yd. p	ass from	R.Tannehill	(R.Bullock kick	() 3-7:42
Colts	J.Doyle 5 y	d. pass from	C.Went	z (M.Bado	ley kick)	3-1:21
Titans	R.Bullock 4	6 yd. Field (Goal	` .	,	4-11:15
Titans	E.Molden 2	yd. intercep	otion retu	ırn (R.Bulle	ock kick)	4-1:26
Colts	J.Taylor 1 y	d. run (M.Ba	adgley ki	ck)	•	4-0:22
Titans	R.Bullock 4	4 yd. Field (Goal	,		5-4:03

Missed FGs: None Attendance: 59,175 Time of Game: 3:33

Weather: 56°, Sunny, Wind WSW 5 mph

Referee: Carl Cheffers



TEAM STATISTICS

	Titans	Colts
TOTAL FIRST DOWNS	18	24
THIRD DOWN EFFICIENCY	8-17-47.1%	7-16-43.8%
FOURTH DOWN EFFICIENCY	2-2-100.0%	2-3-66.7%
TOTAL NET YARDS	340	307
Plays - Avg.	68-5.0	72-4.3
NET YARDS RUSHING	93	83
Rushes - Avg.	31-3.0	20-4.2
NET YARDS PASSING	247	224
Sacks - Yards Lost	3-18	1-7
PASS ATT-COMP-INT	34-23-2	51-27-2
PUNTS - Avg.	4-47.0	4-45.5
Net Punting Average	40.3	40.3
PUNT RETURNS - Yards	2-21	2-27
KICKOFF RETURNS - Yards	0-0	3-76
INTERCEPTIONS - Yards	2-16	2-40
PENALTIES Number and Yards	11-161	9-75
FUMBLES Number and Lost	1-0	2-1
TOUCHDOWNS	4	4
EXTRA POINTS Made-Attempts	4-4	4-4
RED ZONE EFFICIENCY	2-2-100%	4-5-80%
GOAL TO GO EFFICIENCY	0-0-0%	4-4-100%
SAFETIES	0	0
GIVEAWAYS	2	3
TAKEAWAYS	3	2
TIME OF POSSESSION	34:59	30:58

TITANS STARTERS		COLTS STARTERS						
OFFENSE DE	FENSE		OFF	ENS	E	DEFE	NSE	
WR 88 M.Johnson DE	96	D.Autry	WR	11	M.Pittman	DE	51	K.Paye
LT 77 T.Lewan NT	95	E.Ankou	TE	84	J.Doyle	DT	99	D.Buckner
LG 76 R.Saffold DT	98	J.Simmons	LT	79	E.Fisher	NT	90	G.Stewart
C 60 B.Jones ILE	51	D.Long	LG	56	Q.Nelson	DE	97	A.Muhammad
RG 64 N.Davis ILE	3 56	M.Rice	С	78	R.Kelly	WLB	53	D.Leonard
RT 72 D.Quessenberry OL	B 58	H.Landry	RG	62	C.Reed	MLB	58	B.Okereke
TE 85 M.Pruitt CE	20	J.Jenkins	RT	72	B.Smith	CB	23	K.Moore
TE 87 G.Swaim S	31	K.Byard	WR	14	Z.Pascal	CB	27	X.Rhodes
WR 11 A.Brown S	37	A.Hooker	WR	13	T.Hilton	CB	26	R.Ya-Sin
QB 17 R.Tannehill CE	30	G.Mabin	QB	2	C.Wentz	FS	42	A.Sendejo
RB 22 D.Henry CE	24	E.Molden	RB	28	J.Taylor	SS	37	K.Willis

112 22 21110	,		-							
TITANS INDIVIDUAL STATISTICS										
Rushing		Att	Yds	Avg		Lg	TD			
D.Henry		28	68	2.4		9	0			
R.Tannehill		2	26	13.0		13	0			
L.Woodside		1	-1	-1.0		-1	0			
Total		31	93	3.0		13	0			
Passing	Att	Cmp	Yds	TD	Lg	IN	Rt			
R.Tannehill	33	23	3 265	3	57	2	98.7			
A.Brown	1	(0	0	0	0	39.6			
Total	34	23	265	3	57	2	95.8			
Receiving		No	Yds	Avq		Lq	TD			
A.Brown		10	155	15.5		57	1			
G.Swaim		4	23	5.8		7	1			
J.McNichols		3	33	11.0		13	0			
M.Pruitt		2	22	11.0		14	0			
N.Westbrook-lk	hine		16	8.0		11	1			
M.Johnson		1	8	8.0		8	0			
A.Firkser		1	8	8.0		8	0			
Total		23	265	11.5		57	3			
iotai		23	203	11.5		31	3			
Interceptions		No	Yds	Avg		Lg	TD			
K.Byard		1	14	14.0		14	0			
E.Molden		1	2	2.0		2	1			
Total		2	16	8.0		14	1			
			_	_						

<u>Leading Tacklers (Press Box Totals)</u>
D. Long 9-6-3; M. Rice 7-5-2; H. Landry 5-4-1; G. Mabin 5-4-1

Sacks: H. Landry 1 FF: H. Landry 1 FR: None

Rushing		Att	Yds	Avg		Lg	TD
J.Taylor		16	70	4.4		12	1
C.Wentz		3	11	3.7		6	0
N.Hines		1	2	2.0		2	0
Total		20	83	4.2		12	1
		_					
Passing	Att			TD	Lg	IN	Rt
C.Wentz	51	27		3	38	2	
Total	51	27	231	3	38	2	68.3
Receiving		No	Yds	Avg		Lg	TD
M Pittman		10	86	8.6		38	2
Z.Pascal		5	43	8.6		11	0
N.Hines		4	22	5.5		9	0
J.Taylor		3	52	17.3		37	0
T.Hilton		2	16	8.0		10	0
J.Doyle		2	12	6.0		7	1
K.Granson		1	0	0.0		0	0
Total		27	231	8.6		38	3
Interceptions		No	Yds	Avg		Lq	TD
K.Moore		1	32	32.0		32	0
T.Lewis		1	8	8.0		8	Ō
Total		2	40	20.0		32	0

COLTS INDIVIDUAL STATISTICS

Leading Tacklers (Press Box Totals)

B. Okereke 12-10-2; K. Moore 9-7-2; A. Sendejo

0-0-2

Sacks: D. Buckner 1; T. Lewis 1; K. Turay 1 FF: A. Sendejo 1 FR: None

2021 TITANS GAME-BY-GAME SUMMARIES



Week 9: Titans 28, Rams 16 Sunday, Nov. 7, 2021 • 5:20 p.m. PT • SoFi Stadium



In Week 9 of the 2021 season, the Titans traveled to Los Angeles for a Sunday Night Football matchup against the Rams and won by a score of 28-16. The win marked the team's fifth consecutive victory as Tennessee tallied five sacks and two takeaways in the contest.

Los Angeles got on the board first in the opening stanza as QB Ryan Tannehill's pass was intercepted by Rams CB Jalen Ramsey to give Los Angeles possession at their own 35-yard line. Rams QB Matthew Stafford threw a first-down pass to Rams WR Cooper Kupp, and added a first down rush on the ground, before Rams K Matt Gay converted a 34-yard field goal for an early 3-0 lead.

Tennessee scored 21 points in the second quarter and never relinquished the lead. First, with Los Angeles backed up inside their own 10-yard line, Stafford was pressured in the end zone by DT **Jeffery Simmons** and subsequently threw an interception to LB **David Long Jr.** who returned the ball to the Rams two-yard line. Tannehill swiftly threw a two-yard touchdown pass to TE **Geoff Swaim** for a 7-3 lead. Then, on the first play of the ensuing Rams possession, Stafford threw a 24-yard pick six to S **Kevin Byard** to make it 14-3. Titans.

Later in the second quarter, the Titans constructed a 14-play scoring drive that saw first-down catches by WRs **Julio Jones** and **Nick Westbrook-Ikhine**, and a first-down scramble by Tannehill. Ultimately, Tannehill ran into the end zone for a one-yard touchdown on first-and-goal to increase the lead, 21-3.

In the third quarter, Los Angeles had a first down at the Tennessee four-yard line, but the Titans surrendered only a 22-yard field goal to make it 21-6. Later, OLB **Harold Landry III** and **DE Denico Autry** combined to deliver a third-down sack of Stafford to force Los Angeles to settle for a 54-yard field goal, 21-9.

In the fourth quarter, Tennessee extended the lead with a seven-play, 59-yard scoring drive that resulted in RB **Adrian Peterson** finding the end zone for a one-yard rushing score. The Titans took a 28-7 lead with three minutes remaining in regulation. The

Rams then scored their lone touchdown of the day, as a 14-play scoring drive resulted in a three-yard touchdown pass from Stafford to Rams RB **Sony Michel**. However, Tennessee preserved their lead and sealed a primetime road victory by a score of 28-16

SCORING						
	1	2	3	4	Final	
Tennessee	0	21	0	7	28	
Los Angeles	3	0	3	10	16	

TEAM	SCORING PLAY	TIME	
Rams	M.Gay 34 yd. Field Goal	1-3:46	
Titans	G.Swaim 2 yd. pass from R.Tannehill (R.Bullock kick)	2-12:21	
Titans	K.Byard 24 yd. interception return (R.Bullock kick)	2-12:10	
Titans	R.Tannehill 1 yd. run (R.Bullock kick)	2-2:10	
Rams	M.Gay 22 yd. Field Goal	3-8:15	
Rams	M.Gay 54 yd. Field Goal	4-14:55	
Titans	A.Peterson 1 yd. run (R.Bullock kick)	4-3:00	
Rams	S.Michel 3 yd. pass from M.Stafford (M.Gay kick)	4-0:24	

Missed FGs: None Attendance: 71,785 Time of Game: 3:08

Weather: 59°, Cloudy, Wind WSW 6 mph

Referee: Brad Rogers



TEAM STATISTICS

	Titans	Rams
TOTAL FIRST DOWNS	16	22
THIRD DOWN EFFICIENCY	4-12-33.3%	4-15-26.7%
FOURTH DOWN EFFICIENCY	2-2-100.0%	2-3-66.7%
TOTAL NET YARDS	194	347
Plays - Avg.	56-3.5	74-4.7
NET YARDS RUSHING	69	94
Rushes - Avg.	26-2.7	21-4.5
NET YARDS PASSING	125	253
Sacks - Yards Lost	3-18	5-41
PASS ATT-COMP-INT	27-19-1	48-31-2
PUNTS - Avg.	5-43.4	4-49.8
Net Punting Average	42.0	42.0
PUNT RETURNS - Yards	1-11	1-7
KICKOFF RETURNS - Yards	2-50	2-34
INTERCEPTIONS - Yards	2-30	1-6
PENALTIES Number and Yards	4-19	12-115
FUMBLES Number and Lost	0-0	0-0
TOUCHDOWNS	4	1
EXTRA POINTS Made-Attempts	4-4	1-1
RED ZONE EFFICIENCY	3-3-100%	1-3-33%
GOAL TO GO EFFICIENCY	3-3-100%	1-2-50%
SAFETIES	0	0
GIVEAWAYS	1	2
TAKEAWAYS	2	1
TIME OF POSSESSION	27:39	32:21

TITA	NS:	STARTERS				RAN	IS S	TARTERS			
OFFENSE DEFENS		ENSE	iΕ		ENS	E	DEFENSE				
WR	2	J.Jones	DE	96	D.Autry	WR	10	C.Kupp	DE	94	A.Robinson
TE	85	M.Pruitt	NT	93	T.Tart	WR	12	V.Jefferson	NT	91	G.Gaines
LT	68	B.Hart	DT	98	J.Simmons	LT	77	A.Whitworth	DT	99	A.Donald
LG	76	R.Saffold	ILB	55	J.Brown	LG	73	D.Edwards	OLB	52	T.Lewis
С	60	B.Jones	ILB	51	D.Long	С	55	B.Allen	OLB	54	L.Floyd
RG	62	A.Brewer	OLB	58	H.Landry	RG	63	A.Corbett	ILB	51	T.Reeder
RT	72	D.Quessenberry	/CB	20	J.Jenkins	RT	79	R.Havenstein	ILB	50	E.Jones
TE	87	G.Swaim	CB	24	E.Molden	TE	89	T.Higbee	LCB	31	R.Rochell
WR	11	A.Brown	CB	35	C.Jackson	WR	2	R.Woods	RCB	5	J.Ramsey
QB	17	R.Tannehill	S	31	K.Byard	QB	9	M.Stafford	SS	4	J.Fuller
RB	8	A.Peterson	S	37	A.Hooker	RB	27	D.Henderson	FS	24	T.Rapp

TITANI	NIDD/II		T. T.O.	TIOO	
IIIANS	SINDIVIE	JUAL 5	IAIIS	1105	
Rushing	Att	Yds	Avg	Lg	TD
D.Foreman	5	29	5.8	11	0
J.McNichols	7	24	3.4	14	0
A.Peterson	10	21	2.1	6	1
R.Tannehill	2	3	1.5	2	1
L.Woodside	1	-1	-1.0	-1	0
M.Johnson	1	-7	-7.0	-7	0
Total	26	69	2.7	14	2
Passing	Att Cm	p Yds	TD	Lq IN	Rt
R.Tannehill		9 143	1		79.7
Total	27 1	9 143	1	16 1	79.7
Receiving	No	Yds	Avg	Lg	TD
A.Brown	5	42	8.4	16	0
A.Brown J.Jones	5 4	42 35	8.4 8.8	16 13	0
A.Brown J.Jones G.Swaim	5 4 4	42 35 29	8.4 8.8 7.3	16 13 11	0 0 1
A.Brown J.Jones G.Swaim J.McNichols	5 4 4 3	42 35 29 11	8.4 8.8 7.3 3.7	16 13 11 9	0 0 1 0
A.Brown J.Jones G.Swaim J.McNichols N.Westbrook-Ik	5 4 4 3 shine 1	42 35 29 11 14	8.4 8.8 7.3 3.7 14.0	16 13 11 9 14	0 0 1 0 0
A.Brown J.Jones G.Swaim J.McNichols N.Westbrook-lk A.Firkser	5 4 4 3 shine 1	42 35 29 11 14 7	8.4 8.8 7.3 3.7 14.0 7.0	16 13 11 9 14 7	0 0 1 0 0
A.Brown J.Jones G.Swaim J.McNichols N.Westbrook-lk A.Firkser A.Peterson	5 4 4 3 shine 1 1 1	42 35 29 11 14 7 5	8.4 8.8 7.3 3.7 14.0 7.0 5.0	16 13 11 9 14 7 5	0 0 1 0 0 0
A.Brown J.Jones G.Swaim J.McNichols N.Westbrook-lk A.Firkser	5 4 4 3 shine 1	42 35 29 11 14 7	8.4 8.8 7.3 3.7 14.0 7.0	16 13 11 9 14 7	0 0 1 0 0
A.Brown J.Jones G.Swaim J.McNichols N.Westbrook-lk A.Firkser A.Peterson	5 4 4 3 shine 1 1 1	42 35 29 11 14 7 5	8.4 8.8 7.3 3.7 14.0 7.0 5.0	16 13 11 9 14 7 5	0 0 1 0 0 0
A.Brown J.Jones G.Swaim J.McNichols N.Westbrook-lk A.Firkser A.Peterson Total Interceptions K.Byard	5 4 4 3 3 4 3 1 1 1 1 1 19 No	42 35 29 11 14 7 5 143 Yds	8.4 8.8 7.3 3.7 14.0 7.0 5.0 7.5 Avg 24.0	16 13 11 9 14 7 5 16 Lg	0 0 1 0 0 0 0 0
A.Brown J.Jones G.Swaim J.McNichols N.Westbrook-lk A.Firkser A.Peterson Total	5 4 4 3 3 4 1 1 1 1 19 No	42 35 29 11 14 7 5 143	8.4 8.8 7.3 3.7 14.0 7.0 5.0 7.5	16 13 11 9 14 7 5 16	0 0 1 0 0 0 0 1 TD
A.Brown J.Jones G.Swaim J.McNichols N.Westbrook-lk A.Firkser A.Peterson Total Interceptions K.Byard	5 4 4 3 3 4 3 1 1 1 1 1 19 No	42 35 29 11 14 7 5 143 Yds	8.4 8.8 7.3 3.7 14.0 7.0 5.0 7.5 Avg 24.0	16 13 11 9 14 7 5 16 Lg	0 0 1 0 0 0 0 1 TD

Leading	rackiers	(P	ress	BOX	IOta	แร)
A 111	- 40 0 4.1	_	N 4 - I -I	0	C 0.	_	

A. Hooker 12-8-4; E. Molden 8-6-2; J. Brown 7-7-0

Sacks: J. Simmons 3; D. Autry 1.5; H. Landry 0.5 FF: None

RAMS INDIV	/IDUAL	STATISTICS

Rushing	-	4tt	Yds	Avg		Lg	TD
D.Henderson		11	55	5.0		14	0
S.Michel		7	20	2.9		8	0
M.Stafford		2	13	6.5		12	0
R.Woods		1	6	6.0		6	0
Total		21	94	4.5		14	0
Passing	Att	Cmp	Yds	TD	Lg	IN	Rt
M.Stafford	48	31	294	1	26	2	71.0
Total	48	31	294	1	26	2	71.0

Receiving	No	Yds	Avg	Lg	TD
C.Kupp	11	95	8.6	17	0
R.Woods	7	98	14.0	22	0
T.Higbee	5	51	10.2	26	0
V.Jefferson	3	41	13.7	20	0
D.Henderson	3	3	1.0	2	0
S.Michel	2	6	3.0	3	1
Total	31	294	9.5	26	1

Interceptions	No	Yds	Avg	Lg	TD
J.Ramsey	1	6	6.0	6	0
Total	1	6	6.0	6	0

<u>Leading Tacklers (Press Box Totals)</u>
J. Fuller 7-3-4; A. Robinson 6-5-1; L. Floyd 5-3-2

Sacks: A. Donald 1; L. Floyd 1; G. Gaines 0.5; O. Okoronkwo 0.5 FF: None FR: None

FR: None

2021 TITANS GAME-BY-GAME SUMMARIES



Week 10: Titans 23, Saints 21 Sunday, Nov. 14, 2021 • 12:00 p.m. CT • Nissan Stadium



In Week 10 of the 2021 season, the Titans hosted the Saints and won by a score of 23-21. This marked Tennessee's sixth consecutive win, as they became the second team in NFL history to win five straight contests with each of the wins coming at the expense of a participant in the previous year's postseason.

The Titans got on the board in the first quarter with a 70-yard scoring drive that included a 50-yard pass from QB **Ryan Tannehill** to WR **Marcus Johnson**. K **Randy Bullock** converted a 28-yard field goal to give Tennessee an early 3-0 lead.

In the second quarter, New Orleans strung together a 75-yard scoring drive that incorporated a 46-yard pass from Saints QB **Trevor Siemian** to Saints WR **Deonte Harris** to move the chains. Ultimately, Siemian threw an 11-yard touchdown to Saints WR **Tre'Quan Smith**, but the extra point attempt failed as New Orleans took a 6-3 lead. On the ensuing Tensesee possession, Tannehill completed first-down-converting passes to TE **Geoff Swaim** and Johnson to extend the drive, before Bullock tied the score at 6-6 with a 36-yard field goal.

Later in the second quarter, Tennessee pulled ahead with a 56-yard scoring possession. WR **A.J. Brown** contributed a first-down catch and a first-down carry, which then allowed Tannehill to rush for a one-yard score. The Titans went ahead 13-6.

On New Orleans' opening kick return of the second half, LB **Dylan Cole** forced Harris to fumble the ball. FB **Tory Carter** recovered it to give Tennessee possession at the New Orleans 19-yard line. Johnson contributed a 10-yard catch, as Tannehill then connected with TE **MyCole Pruitt** for a two-yard touchdown. The Titans increased the lead, 20-6. Later in the third quarter, New Orleans scored their first of two touchdowns on the day as RB **Mark Ingram II** ran in a 13-yard score. However, Saints K **Brian Johnson** missed his second extra point of the day, as New Orleans made it a 20-12 contest.

In the fourth quarter, Tennessee tacked on another score on an 11-play possession that included a 39-yard screen pass from Tannehill to RB **D'Onta Foreman**. Bullock converted his third field goal of the day on a successful 36-yard kick, 23-12 Titans. On the following possesion, New Orleans responded with a field goal of their own. Siemian connected with Ingram for a 34-yard pass, as Johnson completed the drive with a 20-yard field goal to make it 23-15.

Later in the fourth quarter, New Orleans constructed a 71-play scoring drive that culmi-

nated in a 15-yard touchdown pass from Siemian to Saints WR **Marquez Callaway**. New Orleans attempted a two-point conversion, but a false start penalty forced the Saints to go for two from the seven-yard line. New Orleans' attempt was unsuccessful as LB **Jayon Brown** successfully defended the pass and Tennessee preserved a 23-21 victory.

ı	SCORING						
		1	2	3	4	Final	
	New Orleans	0	6	6	9	21	
	Tennessee	3	10	7	3	23	

TEAM	SCORING PLAY	TIME
Titans	R.Bullock 28 yd. Field Goal	1-0:52
Saints	T.Smith 11 yd. pass from T.Siemian (kick failed, wl)	2-12:59
Titans	R.Bullock 36 yd. Field Goal	2-7:44
Titans	R.Tannehill 1 yd. run (R.Bullock kick)	2-1:38
Titans	M.Pruitt 2 yd. pass from R.Tannehill (R.Bullock kick)	3-12:02
Saints	M.Ingram 13 yd. run (kick failed, wl)	3-3:54
Titans	R.Bullock 36 yd. Field Goal	4-10:01
Saints	B.Johnson 20 yd. Field Goal	4-5:33
Saints	M.Callaway 15 yd. pass from T.Siemian (pass failed)	4-1:16

Missed FGs: None Attendance: 69,414 Time of Game: 3:02

Weather: 55°, Cloudy, Wind SW 12 mph

Referee: Jerome Boger



TEAM STATISTICS

	Saints	Titans
TOTAL FIRST DOWNS	22	17
THIRD DOWN EFFICIENCY	5-12-41.7% 3	3-12-25.0%
FOURTH DOWN EFFICIENCY	0-0-0.0%	0-0-0.0%
TOTAL NET YARDS	373	264
Plays - Avg.	61-6.1	58-4.6
NET YARDS RUSHING	86	66
Rushes - Avg.	21-4.1	29-2.3
NET YARDS PASSING	287	198
Sacks - Yards Lost	4-22	2-15
PASS ATT-COMP-INT	36-21-0	27-19-0
PUNTS - Avg.	5-40.4	5-41.0
Net Punting Average	34.6	40.2
PUNT RETURNS - Yards	1-4	1-9
KICKOFF RETURNS - Yards	6-127	3-54
INTERCEPTIONS - Yards	0-0	0-0
PENALTIES Number and Yards	9-65	8-49
FUMBLES Number and Lost	1-1	1-0
TOUCHDOWNS	3	2
EXTRA POINTS Made-Attempts	0-3	2-2
RED ZONE EFFICIENCY	3-4-75%	2-5-40%
GOAL TO GO EFFICIENCY	0-1-0%	2-3-67%
SAFETIES	0	0
GIVEAWAYS	1	0
TAKEAWAYS	0	1
TIME OF POSSESSION	28:33	31:27

SAINTS STARTERS								TITANS STARTERS				
OFF	ENS	E	DEFE	NSE		OFF	ENS	E	DEFE	NSE		
WR	10	T.Smith	DE	92	M.Davenport	WR	11	A.Brown	DT	90	N.Jones	
TE	82	A.Trautman	DT	99	S.Tuttle	WR	15	N.Westbrook-Ikhine	DL	91	L.Murchison	
LT	74	J.Hurst	DT	93	D.Onyemata	TE	85	M.Pruitt	DE	96	D.Autry	
LG	76	C.Throckmorton	DE	94	C.Jordan	LT	77	T.Lewan	DT	98	J.Simmons	
С	78	E.McCoy	LB	56	D.Davis	LG	76	R.Saffold	LB	55	J.Brown	
RG	51	C.Ruiz	LB	55	K.Elliss	С	60	B.Jones	LB	56	M.Rice	
RT	71	R.Ramczyk	LB	20	P.Werner	RG	64	N.Davis	OLB	58	H.Landry	
WR	1	M.Callaway	LCB	29	P.Adebo	RT	72	D.Quessenberry	CB	20	J.Jenkins	
QB	15	T.Siemian	SS	27	M.Jenkins	TE	87	G.Swaim	CB	26	K.Fulton	
FB	40	A.Armah	FS	43	M.Williams	QB	17	R.Tannehill	S	31	K.Byard	
RB	14	M.Ingram	RCB	23	M.Lattimore	RB	7	D.Foreman	S	37	A.Hooker	

SAINTS INDIVIDUAL STATISTICS								
Rushing	Att	Yds	Avg	Lg	TD			
M.Ingram	14	47	3.4	13	1			
T.Hill	3	23	7.7	10	0			
D.Washington	2	8	4.0	4	0			
D.Harris	1	6	6.0	6	0			
T.Montgomery	1	2	2.0	2	0			
Total	21	86	4.1	13	1			

Passing	Att	Cmp	Yds	TD	Lg	IN	Rt
T.Siemian	34	19	298	2	46	0	104.8
T.Hill	2	2	11	0	8	0	89.6
Total	36	21	309	2	46	0	105.0

Receiving	No	Yds	Avg	Lg	TD
A.Trautman	5	32	6.4	8	0
M.Ingram	4	61	15.3	34	0
T.Smith	4	44	11.0	21	1
D.Harris	3	84	28.0	46	0
M.Callaway	2	37	18.5	22	1
J.Johnson	2	36	18.0	26	0
T.Hill	1	15	15.0	15	0
Total	21	309	14.7	46	2
Interceptions	No	Yds	Avg	Lg	TD

40110

Leading Tacklers (Press Box Totals)
M. Lattimore 6-6-0; D. Davis 6-5-1; C. Jordan 5-5-0

Sacks: M. Davenport 2 FF: None FR: None

TITANS	ΙΝΟΙΝΙΟΠΑΙ	STATISTICS
IIIANS	INDIVIDUAL	. JIMIIJIICJ

Rushing	Att	Yds	Avg	Lg	TD
D.Foreman	11	30	2.7	6	0
A.Peterson	8	21	2.6	6	0
J.McNichols	4	7	1.8	4	0
A.Brown	1	7	7.0	7	0
R.Tannehill	5	1	0.2	2	1
Total	29	66	2.3	7	1

Passing	Att	Cmp	Yds	TD	Lg	IN	Rt
R.Tannehill	27	19	213	1	50	0	105.9
Total	27	19	213	1	50	0	105.9

Receiving	NO	tus	Avg	Lg	Iυ
M.Johnson	5	100	20.0	50	0
G.Swaim	4	26	6.5	16	0
D.Foreman	2	48	24.0	39	0
A.Brown	1	16	16.0	16	0
N.Westbrook-Ikhir	ne 1	10	10.0	10	0
C.Rogers	1	9	9.0	9	0
A.Firkser	1	2	2.0	2	0
M.Pruitt	1	2	2.0	2	1
J.McNichols	1	1	1.0	1	0
D.Fitzpatrick	1	0	0.0	0	0
A.Peterson	1	-1	-1.0	-1	0
Total	19	213	11.2	50	1

Interceptions None

Pecalvina

Leading Tacklers (Press Box Totals)

J. Brown 10-8-2; M. Rice 10-7-3; K. Byard 6-3-3

No Yds Avg Lg TD

Sacks: J. Simmons 2; N. Jones 1; H. Landry 1 FF: None

FR: None

2021 TITANS GAME-BY-GAME SUMMARIES



Week 11: Titans 13, Texans 22 Sunday, Nov. 21, 2021 • 12:00 p.m. CT • Nissan Stadium



matchup. Despite limiting Houston's offense to just 190 yards, including 107 net passing yards, the Titans fell to the Texans at home by a score of 22-13.

Houston built a 12-0 lead in the first half of the game. In the first quarter, Texans QB Tyrod Taylor engineered a 14-play scoring drive that included receptions by five different Houston players. Ultimately, the drive culminated in a 43-yard field goal by Texans K Ka'imi Fairbairn for an early 3-0 lead. On the ensuing Tennessee possession, QB Ryan Tannehill was intercepted at the Houston 12-yard line by Texans LB Kamu Grugier-Hill, who returned the ball 82 yards to the Tennessee six-yard line. The Texans capitalized and tacked on a 24-yard field goal to double their lead, 6-0.

In the second quarter, Houston constructed a nine-play scoring drive that began at their own 24-yard line. Taylor guided the Texans into the red zone before he ran in a seven-yard touchdown. However, the extra point attempt failed, as Houston took a 12-0 lead.

In the third quarter, the Titans defense forced Houston to punt on their opening possession. However, WR Chester Rogers muffed the punt, and the Texans recovered the ball at the Tennessee five-yard line. Houston capitalized on the turnover as Taylor added his second rushing score of the day on a five-yard touchdown carry. The Texans extended the lead, 19-0.

The Titans got on the board later in the third quarter as Tannehill guided the Titans on a 13-play, 78-yard possession. WR A.J. Brown, WR Nick Westbrook-Ikhine, and RB Dontrell Hilliard all contributed first-down catches before Tannehill connected with WR Dez Fitzpatrick for an 18-yard touchdown strike. However, the extra point attempt was no good, 19-6 Texans.

In the fourth quarter, with the Titans facing a first-and-goal at the Houston sevenyard line, Tannehill threw a four-yard pass to Hilliard who fumbled the ball. However, TE Anthony Firkser recovered it in the end zone for a score to make it 19-13, Houston.

In Week 11 of the 2021 season, the Titans hosted the Texans for an AFC South Later in the fourth quarter, Houston tacked on a 37-yard field goal to increase the lead to 22-13 and put the game out of reach for Tennessee. The Titans ran out of time to mount a comeback and fell to the Texans at home.

SCORING						
	1	2	3	4	Final	
Houston	3	9	7	3	22	
Tennessee	0	0	6	7	13	

TEAM	SCORING PLAY	TIME
Texans	K.Fairbairn 43 yd. Field Goal	1-4:04
Texans	K.Fairbairn 24 yd. Field Goal	2-13:35
Texans	T.Taylor 7 yd. run (kick failed, wl)	2-7:43
Texans	T.Taylor 5 yd. run (K.Fairbairn kick)	3-7:00
Titans	D.Fitzpatrick 18 yd. pass from R.Tannehill (kick failed, wl)	3-2:24
Titans	A.Firkser fumble recovery in end zone (R.Bullock kick)	4-7:47
Texans	K.Fairbairn 37 yd. Field Goal	4-3:26

Missed FGs: None Attendance: 67.395 Time of Game: 3:06

Weather: 56°, Cloudy, Wind N 10 mph

Referee: Tony Corrente



TEAM STATISTICS

	Texans	Titans
TOTAL FIRST DOWNS	15	26
THIRD DOWN EFFICIENCY	6-17-35.3%	6-15-40.0%
FOURTH DOWN EFFICIENCY	1-1-100.0%	2-4-50.0%
TOTAL NET YARDS	190	420
Plays - Avg.	62-3.1	79-5.3
NET YARDS RUSHING	83	103
Rushes - Avg.	38-2.2	25-4.1
NET YARDS PASSING	107	317
Sacks - Yards Lost	0-0	2-6
PASS ATT-COMP-INT	24-14-0	52-35-4
PUNTS - Avg.	7-43.9	2-40.0
Net Punting Average	41.0	35.0
PUNT RETURNS - Yards	1-10	4-20
KICKOFF RETURNS - Yards	1-17	5-88
INTERCEPTIONS - Yards	4-129	0-0
PENALTIES Number and Yards	7-50	5-52
FUMBLES Number and Lost	1-0	4-1
TOUCHDOWNS	2	2
EXTRA POINTS Made-Attempts	1-2	1-2
RED ZONE EFFICIENCY	2-4-50%	2-3-67%
GOAL TO GO EFFICIENCY	2-3-67%	1-1-100%
SAFETIES	0	0
GIVEAWAYS	0	5
TAKEAWAYS	5	0
TIME OF POSSESSION	29:38	30:22

TEXANS STARTERS				TITA	NS S	TARTERS				
OFFENSE		DEFE	NSE		OFF	ENS	E	DEFE	NSE	
WR 18 C	Conley	DL	55	D.Walker	WR	88	M.Johnson	DT	93	T.Tart
TE 85 P.	.Brown	DE	54	J.Martin	LT	77	T.Lewan	DL	91	L.Murchison
LT 72 G	Christian	DT	91	R.Lopez	LG	76	R.Saffold	DE	96	D.Autry
LG 71 T.	Howard	DT	97	M.Collins	С	60	B.Jones	DT	98	J.Simmons
C 79 J.	.Morrissey	SLB	41	Z.Cunningham	RG	62	A.Brewer	LB	55	J.Brown
RG 64 J.	.McCray	LB	43	N.Hewitt	RT	72	D.Quessenberry	LB	56	M.Rice
RT 67 C	:Heck	WLB	51	K.Grugier-Hill	TE	85	M.Pruitt	OLB	58	H.Landry
WR 13 B	.Cooks	CB	25	D.King	WR	11	A.Brown	CB	26	K.Fulton
TE 9 B	.Jordan	CB	39	T.Mitchell	QB	17	R.Tannehill	S	31	K.Byard
QB 5 T.	Taylor	S	23	E.Murray	FB	44	T.Carter	S	37	A.Hooker
RB 31 D	.Johnson	S	20	Ju.Reid	RB	8	A.Peterson	CB	35	C.Jackson

TEXAN	S IN	DIVID	DUAL S	STATIS	STIC	cs	
Rushing		Att	Yds	Avg		Lg	TD
R.Burkhead		18	40	2.2		9	0
T.Taylor		6	28	4.7		7	2
D.Johnson		13	18	1.4		5	0
P.Lindsay		1	-3	-3.0		-3	0
Total		38	83	2.2		9	2
Passing	Att	Cmr	Yds	TD	Lg	IN	Rt
T.Taylor	24	14		0	13	0	69.3
Total	24	14	1 107	0	13	0	69.3
Receiving		No	Yds	Avg		Lg	TD
C.Conley		4	37	9.3		13	0
D.Johnson		3	16	5.3		8	0
B.Cooks		2	18	9.0		10	0
P.Brown		2	10	5.0		8	0
C.Moore		1	10	10.0		10	0
N.Collins		1	9	9.0		9	0
B.Jordan		1	7	7.0		7	0
Total		14	107	7.6		13	0
Interceptions		No	Yds	Avg		Lq	TD
D.King		2	25	12.5		25	0
K.Grugier-Hill		1	82	82.0		82	0
T.Mitchell		1	22	22.0		22	0
Total		4	129	32.3		82	0
Leading Tacklers (Press Box Totals)							

K. Grugier-Hill 12-6-6; Z. Cunningham 11-6-5; E. Murray 11-6-5 Sacks: R. Blacklock 1; J. Martin 1

FF: Z. Cunningham 1; J. Martin 1 FR: None

TITAN	S INI	DIVID	JAL S	TATIS	TIC	S	
D		A 44	V-I-	A			TD
Rushing		Att	Yds	Avg		Lg	<u>TD</u>
A.Peterson		9	40	4.4		16	0
D.Hilliard		7	35	5.0		16	0
D.Foreman		7	25	3.6		9	0
R.Tannehill		2	3	1.5		3	0
Total		25	103	4.1		16	0
Passing	Att	Cmp	Yds	TD	Lg	IN	Rt
R.Tannehill	52	35	323	1	46	4	58.4
Total	52	35	323	1	46	4	58.4
						-	00.1
				-		•	00.4
Receiving		No	Yds	Avg		Lg	TD
Receiving D.Hilliard		No 8	Yds 47	Avg 5.9			
		8				Lg	TD
D.Hilliard		8	47	5.9		Lg	TD 0
D.Hilliard N.Westbrook-		8 e 7	47 107	5.9 15.3		Lg 10 46	TD 0 0
D.Hilliard N.Westbrook-l A.Brown		8 9 7 5	47 107 48	5.9 15.3 9.6		Lg 10 46 11	TD 0 0 0
D.Hilliard N.Westbrook-l A.Brown A.Firkser		8 7 5 5	47 107 48 26	5.9 15.3 9.6 5.2		10 46 11 7	TD 0 0 0 0
D.Hilliard N.Westbrook-l A.Brown A.Firkser C.Rogers		8 7 5 5 4	47 107 48 26 41	5.9 15.3 9.6 5.2 10.3		Lg 10 46 11 7 12	TD 0 0 0 0 0 0
D.Hilliard N.Westbrook-I A.Brown A.Firkser C.Rogers D.Fitzpatrick		8 7 5 5 4 3	47 107 48 26 41 35	5.9 15.3 9.6 5.2 10.3 11.7		10 46 11 7 12 18	TD 0 0 0 0 0

Leading Tacklers (Press Box Totals) J. Brown 14-6-8; M. Rice 7-3-4; K. Byard 7-3-4

No

Yds

Avg

Lg TD

Sacks: None FF: None FR: None

Interceptions

2021 TITANS GAME-BY-GAME SUMMARIES



Week 12: Titans 13, Patriots 36 Sunday, Nov. 28, 2021 • 1:00 p.m. ET • Gillette Stadium



In Week 12 of the 2021 season, the Titans traveled to New England to face the Patriots. Despite Tennessee racking up 270 rushing yards, marking the organization's 10th-highest rushing yardage total in franchise history, and the Titans defense limiting New England to two touchdowns on five total trips inside the red zone, Tennessee fell on the road to the Patriots by a score of 36-13.

New England got on the board in the first quarter on a nine-play scoring drive that began at the Titans' 37-yard line. Patriots QB **Mac Jones** connected with Patriots WR **Kendrick Bourne** for a four-yard touchdown and an early 7-0 lead.

In the second quarter, Tennessee constructed a 14-play scoring drive that included first-down receptions by TE **MyCole Pruitt**, WR **Cody Hollister**, and two first-down scrambles by QB **Ryan Tannehill**. Ultimately, Tannehill found WR **Nick Westbrook-lkhine** for a one-yard touchdown, but the extra point attempt was no good, 7-6 New England.

Later in the second quarter, Patriots K **Nick Folk** converted field goals of 22, 37, and 44 yards to make it a 16-6 game. However, Tennessee responded just before the end of the first half, as RB **Dontrell Hilliard** took a third-down handoff and raced 68 yards into the end zone for a touchdown. Tennessee cut the lead to 16-13 heading into halftime.

In the third quarter, New England tacked on 10 points to increase the lead. First, Folk converted a 28-yard field goal attempt for a 19-13 game. Next, Jones connected with Bourne for a 41-yard touchdown pass and his second score of the day to make it 26-13.

In the fourth quarter, the Patriots added another 10 points to put the game out of reach for Tennessee. Folk converted a 52-yard field goal to increase the lead to 29-13. Next, Tennessee turned the ball over on downs at their own 21-yard line with five and a half minutes remaining in regulation. Patriots RB **Damien Harris** rushed for seven yards, and then ran for a 14-yard touchdown, as New England sealed a 36-13 victory.

SCORING						
	1	2	3	4	Final	
Tennessee	0	13	0	0	13	
New England	7	9	10	10	36	

TEAM	SCORING PLAY	TIME
Patriots	K.Bourne 4 yd. pass from M.Jones (N.Folk kick)	1-7:37
Titans	N.Westbrook-Ikhine 1 yd. pass from R.Tannehill (kick failed, hru)	2-14:28
Patriots	N.Folk 22 yd. Field Goal	2-9:50
Patriots	N.Folk 37 yd. Field Goal	2-3:04
Patriots	N.Folk 44 yd. Field Goal	2-0:58
Titans	D.Hilliard 68 yd. run (R.Bullock kick)	2-0:37
Patriots	N.Folk 28 yd. Field Goal	3-11:13
Patriots	K.Bourne 41 yd. pass from M.Jones (N.Folk kick)	3-5:01
Patriots	N.Folk 52 yd. Field Goal	4-6:09
Patriots	D.Harris 14 yd. run (N.Folk kick)	4-4:38

Missed FGs: R. Bullock 44RU; N. Folk 53WR

Attendance: 65,878 Time of Game: 2:57

Weather: 37°, Cloudy, Wind WSW 7 mph

Referee: Alex Kemp



TEAM STATISTICS

	Titans	Patriots
TOTAL FIRST DOWNS	18	23
THIRD DOWN EFFICIENCY	5-11-45.5% 4	-10-40.0%
FOURTH DOWN EFFICIENCY	1-3-33.3%	0-0-0.0%
TOTAL NET YARDS	355	394
Plays - Avg.	62-5.7	58-6.8
NET YARDS RUSHING	270	105
Rushes - Avg.	39-6.9	24-4.4
NET YARDS PASSING	85	289
Sacks - Yards Lost	2-8	2-21
PASS ATT-COMP-INT	21-11-1	32-23-0
PUNTS - Avg.	2-47.5	1-48.0
Net Punting Average	36.0	48.0
PUNT RETURNS - Yards	0-0	2-23
KICKOFF RETURNS - Yards	4-88	3-84
INTERCEPTIONS - Yards	0-0	1-0
PENALTIES Number and Yards	5-50	4-35
FUMBLES Number and Lost	5-3	0-0
TOUCHDOWNS	2	3
EXTRA POINTS Made-Attempts	1-2	3-3
RED ZONE EFFICIENCY	1-2-50%	2-5-40%
GOAL TO GO EFFICIENCY	1-2-50%	1-2-50%
SAFETIES	0	0
GIVEAWAYS	4	0
TAKEAWAYS	0	4
TIME OF POSSESSION	31:02	28:58

TITAN	IS ST	ARTERS				PATI	RIOT	S STARTERS			
OFFEI	NSE		DEFE	NSE		OFF	ENS	E	DEFE	NSE	
TE 8	37 G	3.Swaim	DE	96	D.Autry	WR	16	J.Meyers	DL	92	D.Godchaux
LT 7	7 T	.Lewan	DT	95	K.Peko	TE	81	J.Smith	LE	98	Ca. Davis
LG 7	'6 F	R.Saffold	DT	98	J.Simmons	LT	76	I.Wynn	RE	93	L.Guy
C 6	0 E	3.Jones	OLB	58	H.Landry	LG	67	T.Karras	LB	9	M.Judon
RG 6	2 A	A.Brewer	LB	55	J.Brown	С	60	D.Andrews	LB	54	D.Hightower
RT 7	'2 D	O.Quessenberry	LB	56	M.Rice	RG	69	S.Mason	LB	8	J.Bentley
WR 1	5 N	I.Westbrook-Ikhine	CB	26	K.Fulton	RT	77	T.Brown	LB	53	K.Van Noy
WR 1	6 C	C.Hollister	CB	24	E.Molden	WR	15	N.Agholor	LCB	27	J.Jackson
QB 1	7 R	R.Tannehill	CB	20	J.Jenkins	WR	84	K.Bourne	RCB	2	J.Mills
FB 4	4 T	.Carter	S	31	K.Byard	QB	10	M.Jones	S	23	K.Dugger
RB 4	10 D	D.Hilliard	S	37	A.Hooker	RB	37	D.Harris	S	32	D.McCourty

QB 17 R.Tai	nnehill ter		20 J. 31 K							
RB 40 D.Hil				.Hooker						
TITANS INDIVIDUAL STATISTICS										
			.,							
Rushing	Att	Yds	Avg	Lg	TD					
D.Hilliard	12	131	10.9	68	1					
D.Foreman	19	109	5.7	30	0					
R.Tannehill	5	24	4.8	11	0					
K.Blasingame	3	6	2.0	3	0					
Total	39	270	6.9	68	1					
Passing	Att Cm	p Yds	TD	Lg IN	Rt					
R.Tannehill	21 1	11 93	1	24 1	60.2					
Total	21 1	1 93	1	24 1	60.2					
Dessiring	No	Yds	A	۱	TD					
Receiving N.Westbrook-lkhi		25	Avg 12.5	<u>Lg</u> 24	1 1 1					
C.Hollister	2	22	11.0	14	0					
D.Fitzpatrick	1	14	14.0	14	0					
M.Pruitt	1	10	10.0	10	0					
G.Swaim	1	8	8.0	8	0					
A.Firkser	1	7	7.0	7	0					
D.Foreman	1	3	3.0	3	0					
C.Rogers	1	2	2.0	2	0					
D.Hilliard	1	2	2.0	2	0					
Total	11	93	8.5	24	1					
Interceptions	No	Yds	Avg	Lg	TD					
None										
Leading Tackl	ers (Pre	ss Roy	Totals	4						
K. Byard 12-9-3					6-4-2					
Sacks: K. Byar	d 1: N. J	ones 0.	5: D. F	Robersor	0.5					
FF: None	,		.,							
FR: None										

60.2	T
TD 1 0 0 0 0 0 0 0 0	R J. K B J. N H D T
TD_	<u>In</u> J. Te
-4-2	<u>L</u> J. 7-
0.5	S F Ja

Rushing	At	+	Yds	Avg		Lq	TD				
R.Stevenson		9	46	5.1		19	0				
D.Harris	1	-	40	3.6		14	1				
M.Jones	-	2	11	5.5		7	0				
J.Smith		1	9	9.0		9	0				
B.Hoyer		1	-1	-1.0		-1	0				
Total	2	4	105	4.4		19	1				
Passing	Att C	mp	Yds	TD	Lg	IN	Rt				
M.Jones	32	23	310	2	41	01	23.2				
Total	32	23	310	2	41	01	23.2				
Receiving	N ₀	o	Yds	Avg		Lg	TD				
J.Meyers		5	98	19.6		38	0				
K.Bourne		5	61	12.2		41	2				
B.Bolden		4	54	13.5		21	0				
J.Smith		3	49	16.3		20	0				
N.Agholor		3	20	6.7		10	0				
H.Henry		2	16	8.0		9	0				
D.Harris		1	12	12.0		12	0				
Total	2	3	310	13.5		41	2				
Intonocutions		_	V-I-	A			TD				
Interceptions	N		Yds	Avg		Lg	TD				
J.Jackson		1	0	0.0		0	0				
Total		1	0	0.0		0	0				
Leading Tackl	Leading Tacklers (Press Box Totals)										

PATRIOTS INDIVIDUAL STATISTICS

J. Bentley 10-5-5; K. Dugger 8-5-3; D. Godchaux 7-6-1

Sacks: J. Bentley 1; M. Judon 1 FF: J. Bentley 2; D. Godchaux 1; K. Van Noy 1; J.

FF: J. Bentley 2; D. Godchaux 1; K. Van Noy 1; J. Jackson 1

FR: K. Dugger 1; J. Mills 1; J. Tavai 1

2021 TITANS GAME-BY-GAME SUMMARIES



Week 14: Titans 20, Jaguars 0 Sunday, Dec. 12, 2021 • 12:00 p.m. CT • Nissan Stadium



In Week 14 of the 2021 season, the Titans hosted the Jaguars and recorded the 17th shutout in franchise history after securing a 20-0 victory. Tennessee's defense recorded four interceptions, limited Jacksonville to just nine first downs, and held their opponent to eight rushing yards. With the team's ninth win of 2021, the Titans secured a winning record for the sixth consecutive season.

Tennessee got on the board on their opening possession with a 10-play, 74-yard scoring drive. RB **D'Onta Foreman**, WR **Cody Hollister** and QB **Ryan Tannehill** all contributed first-down plays, as the possession culminated in a five-yard rushing score by Foreman. The Titans took an early 7-0 lead.

In the second quarter, Tennessee constructed a 15-play scoring drive. TE **Anthony Firkser** contributed two first-down receptions, WR **Julio Jones** added a 12-yard catch, and Foreman accounted for five carries for 22 yards to move the chains. Ultimately, K **Randy Bullock** converted a 44-yard field goal for a 10-0 Titans lead.

In the third stanza, Tennessee increased it's lead with an 11-play possession. TE **Geoff Swaim** contributed a 24-yard catch to move the Titans down the field before Tannehill ran into the end zone on a five-yard touchdown carry. Tennessee went ahead, 17-0.

In the fourth quarter, with under four minutes remaining in regulation, Jaguars QB Trevor Lawrence's pass was intercepted by CB Buster Skrine and returned it 17 yards to the Jacksonville 14-yard line. Tennessee's offense took over in the red zone, and Bullock converted his second field goal of the day on a 29-yard kick. The Titans went ahead 20-0, and sealed a home shutout victory.

SCORING						
	1	2	3	4	Final	
Jacksonville	0	0	0	0	0	
Tennessee	7	3	7	3	20	

TEAM	SCORING PLAY	TIME
Titans	D.Foreman 5 yd. run (R.Bullock kick)	1-10:03
Titans	R.Bullock 44 yd. Field Goal	2-3:10
Titans	R.Tannehill 5 yd. run (R.Bullock kick)	3-2:51
Titans	R.Bullock 29 yd. Field Goal	4-2:20

Missed FGs: R. Bullock 47WR Attendance: 67,808

Time of Game: 2:56

Weather: 44°, Sunny, Wind E 4 mph

Referee: Bill Vinovich



TEAM STATISTICS

	Jaguars	Titans
TOTAL FIRST DOWNS	9	22
THIRD DOWN EFFICIENCY	5-13-38.5% 6	3-15-40.0%
FOURTH DOWN EFFICIENCY	1-2-50.0%	0-0-0.0%
TOTAL NET YARDS	192	263
Plays - Avg.	51-3.8	69-3.8
NET YARDS RUSHING	8	102
Rushes - Avg.	8-1.0	34-3.0
NET YARDS PASSING	184	161
Sacks - Yards Lost	3-37	4-30
PASS ATT-COMP-INT	40-24-4	31-20-0
PUNTS - Avg.	5-45.0	5-38.4
Net Punting Average	42.4	38.4
PUNT RETURNS - Yards	0-0	3-13
KICKOFF RETURNS - Yards	1-16	1-25
INTERCEPTIONS - Yards	0-0	4-20
PENALTIES Number and Yards	9-79	2-15
FUMBLES Number and Lost	0-0	1-0
TOUCHDOWNS	0	2
EXTRA POINTS Made-Attempts	0-0	2-2
RED ZONE EFFICIENCY	0-0-0%	2-3-67%
GOAL TO GO EFFICIENCY	0-0-0%	2-2-100%
SAFETIES	0	0
GIVEAWAYS	4	0
TAKEAWAYS	0	4
TIME OF POSSESSION	23:03	36:57

JAGUARS STARTERS	STARTERS								
OFFENSE	DEFEN	NSE		OFFENSE			DEFENSE		
WR 10 L.Shenault	DE 9	95	R.Robertson-Harris	WR	15	N.Westbrook-Ikhine	DE	96	D.Autry
WR 7 T.Austin	DL S	91	D.Smoot	TE	87	G.Swaim	DT	90	N.Jones
TE 80 J.O'Shaughness	DT 9	90	M.Brown	LT	77	T.Lewan	DT	98	J.Simmons
LT 74 C.Robinson	OLB 4	41	J.Allen	LG	76	R.Saffold	OLB	58	H.Landry
LG 68 A.Norwell	ILB :	54	D.Wilson	С	60	B.Jones	LB	55	J.Brown
C 69 T.Shatley	ILB 4	44	M.Jack	RG	64	N.Davis	LB	54	R.Evans
RG 78 B.Bartch	CB 2	26	S.Griffin	RT	72	D.Quessenberry	CB	26	K.Fulton
RT 75 J.Taylor	CB :	32	T.Campbell	WR	2	J.Jones	CB	24	E.Molden
WR 11 M.Jones	S :	2	R.Jenkins	QB	17	R.Tannehill	CB	38	B.Skrine
QB 16 T.Lawrence	S :	5	R.Ford	RB	7	D.Foreman	S	31	K.Byard
RB 25 J.Robinson	S 4	42	A.Wingard	RB	40	D.Hilliard	S	37	A.Hooker

RB 25 J.RODIN	SOI1 3) 4	Z A.	vvingar	J
JAGUARS	INDIVII	DUAL :	STATIS	STICS	
Duching	A 44	Vda	A	۱	TD
Rushing J.Robinson	Att 6	Yds 4	Avg 0.7	Lg 5	<u>TD</u>
C.Hyde	1	2	2.0	2	0
T.Lawrence	1	2	2.0	2	0
Total	8	8	1.0	5	0
Total	Ū	·	1.0	J	٠
Passing At	t Cmp		TD I	Lg IN	Rt
T.Lawrence 40) 24	221	0 -		35.5
Total 40	24	221	0	41 4	35.5
Receiving	No	Yds	Avg	Lq	TD
M.Jones	6	70	11.7	31	0
L.Treadwell	4	68	17.0	41	0
L.Shenault	4	34	8.5	14	0
J.O'Shaughnessy	4	21	5.3	7	0
T.Austin	3	17	5.7	7	0
D.Ogunbowale	2	5	2.5	3	0
C.Hyde	1	6	6.0	6	0
Total	24	221	9.2	41	0
Interceptions	No	Yds	Avg	Lg	TD
None	140	Tus	Avg	Lg	
140110					
Leading Tacklers					
D. Wilson 10-6-4; 8-5-3	M. Jacl	k 10-6-	4; A. W	/ingard	
Sacks: D. Wilson	,	oberts	on-Har	ris 1; D	
Smoot 1; J. Ward	1				
FF: None					
FR: None					

TITANS	INE	DIVID	JAL S	TATIS	TIC	S	
Rushing		Att	Yds	Avq		Lg	TD
D.Foreman		13	47	3.6		8	1
R.Tannehill		4	29	7.3		17	1
J.McNichols		8	16	2.0		12	0
D.Hilliard		6	13	2.2		4	0
L.Woodside		3	-3	-1.0		-1	0
Total		34	102	3.0		17	2
Passing	Att	Cmp	Yds	TD	Lg	IN	Rt
R.Tannehill	31	20	191	0	24	0	81.5
Total	31	20	191	0	24	0	81.5
Receiving	-	No	Yds	Avg		Lg	TD
A.Firkser		4	34	8.5		11	0
J.Jones		4	33	8.3		16	0
G.Swaim		3	45	15.0		24	0
N.Westbrook-lkh	nine	-	31	10.3		15	0
D.Foreman		2	15	7.5		11	0
C.Rogers		1	13	13.0		13	0
R.McMath		1	9	9.0		9	0
C.Hollister		1	6	6.0		6	0
M.Pruitt		1	5	5.0		5	0
Total		20	191	9.6		24	0
Interceptions		No	Yds	Avg		Lg	TD
B.Skrine		1	17	17.0		17	0
J.Brown		1	2	2.0		2	0
R.Evans		1	1	1.0		1	0
K.Fulton		1	0	0.0		0	0
Total		4	20	5.0		17	0
Leading Tackle	rs (Press	Box	Fotals	5)		

R. Evans 6-1-5; K. Byard 5-2-3; E. Molden 5-2-3

Sacks: D. Autry 1; H. Landry 1; D. Roberson 1

FF: None FR: None

2021 TITANS GAME-BY-GAME SUMMARIES



Week 15: Titans 13, Steelers 19 Sunday, Dec. 19, 2021 • 1:00 p.m. ET • Heinz Field



In Week 15 of the 2021 season, the Titans traveled to Pittsburgh and lost by a score of 19-13. Despite limiting the Steelers' offense to just 168 total yards and 12 first downs, Tennessee was unable to win the contest.

Tennessee built a 10-0 first quarter lead with two scoring drives. First, WR Chester Rogers returned a punt 55 yards, and after an additional 10-yard penalty the Titans began with field possession at the Pittsburgh 25-yard line. RB Jeremy McNichols contributed an 11-yard catch as QB Ryan Tannehill ultimately ran in a one-yard touchdown for a 7-0 lead. On the next offensive series, Tennessee began the drive at their own 47-yard line. First-down contributions from WR Nick Westbrook-Ikhine, RB D'Onta Foreman, and from Tannehill allowed K Randy Bullock to convert a 26-yard field goal as the Titans took a 10-0 lead.

In the second quarter, Pittsburgh got on the board after capitalizing on a Titans turnover. Tannehill connected on a pass with TE **Anthony Firkser**, but Steelers CB **Arthur Maulet** forced a fumble and the ball was recovered by Steelers S **Minkah Fitzpatrick**. Pittsburgh took over at the Tennessee 36-yard line, and ultimately converted a 36-yard field goal to make it 10-3.

On the ensuing Titans possession, Tennessee constructed a season-high 19-play scoring drive that consumed over 10 minutes of clock. Foreman racked up 36 scrimmage yards, while WR **Cody Hollister**, McNichols, and Firkser all contributed first-down catches. The drive culminated in a 32-yard field goal, as Tennessee went ahead, 13-3.

Pittsburgh scored 16 points in the second half of the contest to pull ahead of the Titans. In the third quarter, Steelers QB **Ben Roethlisberger** engineered a 63-yard scoring drive. Facing a third-and-goal at the Tennessee one-yard line, Roethlisberger rushed the ball into the end zone to inch the score closer, 13-10 Tennessee. Later in the third quarter, Pittsburgh tied the score after capitalizing on another Titans turnover. WR **Racey McMath** caught a pass from Tannehill, but Steelers CB **Cameron Sutton** forced a fumble which was recovered by Steelers **CB Joe Haden**. Pittsburgh took possession of the ball at the Tennessee 41-yard line, as Steelers K **Chris Boswell** converted a 28-yard field goal to knot the score, 13-13.

On the ensuing Titans possession, Tannehill's pass was intercepted by Schobert and

returned 24 yards to the Tennessee 31-yard line. However, the Titans defense forced Pittsburgh to settle for a field goal, with help from a third-down sack by DL **Denico Autry**. The Steelers converted a 46-yard kick to take the lead, 16-13.

Later in the fourth quarter, trailing by three points, Tannehill fumbled the ball on the quarterback-center exchange and it was recovered by Steelers LB **T.J. Watt** at the Tennessee 35-yard line. Boswell connected on a 48-yard field goal to put Pittsburgh ahead, 19-13. Despite late-game efforts to mount a comeback, Tennessee was unable to do so and fell to the Steelers on the road.

SCORING					
	1	2	3	4	Final
Tennessee	10	3	0	0	13
Pittsburgh	0	3	7	9	19

TEAM	SCORING PLAY	TIME
Titans	R.Tannehill 1 yd. run (R.Bullock kick)	1-7:41
Titans	R.Bullock 26 yd. Field Goal	1-1:13
Steelers	C.Boswell 36 yd. Field Goal	2-10:35
Titans	R.Bullock 32 yd. Field Goal	2-0:18
Steelers	B.Roethlisberger 1 yd. run (C.Boswell kick)	3-3:08
Steelers	C.Boswell 28 yd. Field Goal	4-13:24
Steelers	C.Boswell 46 yd. Field Goal	4-7:20
Steelers	C.Boswell 48 yd. Field Goal	4-4:29

Missed FGs: C. Boswell 56SH

Attendance: 59,521 Time of Game: 3:09

Weather: 34°, Cloudy, Wind N 10 mph

Referee: Brad Rogers



TEAM STATISTICS

	Titans	Steelers
TOTAL FIRST DOWNS	22	12
THIRD DOWN EFFICIENCY	8-18-44.4%	2-11-18.2%
FOURTH DOWN EFFICIENCY	1-2-50.0%	0-0-0.0%
TOTAL NET YARDS	318	168
Plays - Avg.	78-4.1	45-3.7
NET YARDS RUSHING	201	35
Rushes - Avg.	42-4.8	17-2.1
NET YARDS PASSING	117	133
Sacks - Yards Lost	4-36	3-15
PASS ATT-COMP-INT	32-23-1	25-16-0
PUNTS - Avg.	3-47.7	5-39.8
Net Punting Average	34.7	30.2
PUNT RETURNS - Yards	2-48	3-39
KICKOFF RETURNS - Yards	2-40	2-38
INTERCEPTIONS - Yards	0-0	1-23
PENALTIES Number and Yards	7-68	5-30
FUMBLES Number and Lost	5-3	0-0
TOUCHDOWNS	1	1
EXTRA POINTS Made-Attempts	1-1	1-1
RED ZONE EFFICIENCY	1-4-25%	1-3-33%
GOAL TO GO EFFICIENCY	1-2-50%	1-1-100%
SAFETIES	0	0
GIVEAWAYS	4	0
TAKEAWAYS	0	4
TIME OF POSSESSION	39:08	20:52

TITANS STARTERS			STE	ELE	RS STARTERS	<u>S</u>		
OFFENSE	DEFENSE		OFF	ENS	E	DEFE	NSE	
WR 2 J.Jones	DT 95	K.Peko	WR	18	D.Johnson	DT	97	C.Heyward
TE 85 M.Pruitt	NT 90	N.Jones	WR	11	C.Claypool	DE	95	C.Wormley
LT 77 T.Lewan	DT 98	J.Simmons	LT	65	D.Moore	NT	99	H.Mondeaux
LG 62 A.Brewer	OLB 58	H.Landry	LG	77	J.Leglue	LOLB	90	T.Watt
C 60 B.Jones	OLB 48	B.Dupree	С	53	K.Green	LILB	55	D.Bush
RG 64 N.Davis	ILB 54	R.Evans	RG	51	T.Turner	RILB	93	J.Schobert
RT 72 D.Quessenberry	LB 41	Z.Cunningham	RT	76	C.Okorafor	ROLE	356	A.Highsmith
TE 87 G.Swaim	CB 26	K.Fulton	TE	81	Z.Gentry	LCB	23	J.Haden
WR 15 N.Westbrook-lkhine	CB 38	B.Skrine	TE	88	P.Freiermuth	RCB	20	C.Sutton
QB 17 R.Tannehill	S 31	K.Byard	QB	7	B.Roethlisberger	SS	34	Te.Edmunds
RB 40 D.Hilliard	S 37	A.Hooker	RB	22	N.Harris	FS	39	M.Fitzpatrick

TITANS INDIVIDUAL STATISTICS										
Rushing	Att	Yds	Avg	Lg	TD					
D.Foreman	22	108	4.9	20	0					
D.Hilliard	9	49	5.4	15	0					
J.McNichols	6	26	4.3	9	0					
R Tannehill	5	18	3.6	11	1					

Passing	Att	Cmp	Yds	TD	Lg	IN	Rt
R.Tannehill	32	23	153	0	18	1	68.9
Total	32	23	153	0	18	1	68.9

Total

Receiving	No	Yds	Avg	Lg	TD
N.Westbrook-lkh	ine 4	32	8.0	12	0
C.Rogers	4	30	7.5	13	0
D.Hilliard	4	10	2.5	5	0
J.McNichols	3	25	8.3	11	0
D.Foreman	2	27	13.5	18	0
A.Firkser	2	19	9.5	11	0
G.Swaim	1	5	5.0	5	0
C.Hollister	1	5	5.0	5	0
M.Pruitt	1	1	1.0	1	0
R.McMath	1	-1	-1.0	-1	0
Total	23	153	6.7	18	0

Interceptions No Yds Avg None

<u>Leading Tacklers (Press Box Totals)</u> Z. Cunningham 6-4-2; R. Evans 5-3-2

Sacks: N. Jones 1; B. Dupree 1; D. Autry 1 FF: None

STEELERS INDIVIDUAL	STATISTICS

Rushing	Att	Yds	Avg	Lg	TD
N.Harris	12	18	1.5	7	0
D.Johnson	1	10	10.0	10	0
C.Claypool	1	7	7.0	7	0
B.Roethlisberger	3	0	0.0	1	1
Total	17	35	2.1	10	1

Passing	Att	Cmp	Yds	TD	Lg	IN	R
B.Roethlisberge	er 25	16	148	0	19	0	80.1
Total	25	16	148	0	19	0	80.1

Receiving	No	Yds	Avg	Lg	TD
D.Johnson	5	38	7.6	16	0
P.Freiermuth	4	37	9.3	14	0
J.Washington	3	36	12.0	19	0
N.Harris	2	8	4.0	5	0
Z.Gentry	1	17	17.0	17	0
R.McCloud	1	0	0.0	0	0
C.Claypool	0	12	0.0	12	0
Total	16	148	9.3	19	0
1.4		V I.			

Interceptions	No	Yds	Avg	Lg	TD
J.Schobert	1	23	23.0	23	0
Total	1	23	23.0	23	0

Leading Tacklers (Press Box Totals)

M. Fitzpatrick 14-12-2; Te. Edmunds 10-7-3; J. Schobert 7-4-3

Sacks: T. Watt 1.5; C. Wormley 1; D. Tuszka 1; C. Heyward 0.5

FF: A. Maulet 1; C. Sutton 1; D. Tuszka 1 FR: M. Fitzpatrick 1; T. Watt 1; J. Haden 1

FR: None

2021 TITANS GAME-BY-GAME SUMMARIES



Week 16: Titans 20, 49ers 17 Thursday, Dec. 23, 2021 • 7:20 p.m. CT • Nissan Stadium



In Week 16 of the 2021 season, the Titans hosted the San Francisco 49ers on Thursday Night Football and won by a score of 20-17. WR **A.J. Brown** returned to the lineup and led the team with a career-best 11 receptions for 145 yards and a touchdown, while the defense recorded two takeaways on interceptions.

San Francisco jumped out to an early 10-0 lead in the first half. On their opening possession, 49ers QB **Jimmy Garoppolo** led his team on a nine-play, 75-yard scoring drive that featured first-down receptions by 49ers WRs **Deebo Samuel** and **Brandon Aiyuk**. The drive culminated in a one-yard rushing score by 49ers RB **Jeff Wilson Jr**. for a 7-0 advantage.

In the second quarter San Francisco added an 11-play scoring drive that included 22 total yards by Wilson. However, the Tennessee defense forced the 49ers to settle for a 48-yard field goal to make it 10-0, San Francisco.

The Titans opened up the second half with a 13-play scoring drive to get on the board. On third-and-15, QB Ryan Tannehill connected with WR Nick Westbrook-Ikhine for a 24-yard first down pass, and Tannehill also hit Brown for two first downs that totaled 31 yards. Ultimately K Randy Bullock converted a 38-yard field goal to make it 10-3. On the first play of the ensuing San Francisco possession, S Amani Hooker picked off Garoppolo and returned the ball 21 yards to the 49ers 18-yard line. RB Jeremy McNichols then moved the ball 15 yards on two carries before RB D'Onta Foreman rushed in a three-yard touchdown to tie the game, 10-10.

After forcing San Francisco to turn the ball over on downs at Tennessee's 41-yard line, the Titans strung together another scoring drive that included a 42-yard bomb from Tannehill to Brown on third-and-23. The possession culminated in an 18-yard touchdown by Brown, as the Titans pulled ahead 17-10.

Later in the fourth quarter, the 49ers tied the game on a scoring drive that featured a field-flipping 56-yard pass from Garoppolo to Samuel. With just under three minutes remaining in regulation, Garoppolo connected with Aiyuk for a two-yard score that tied

the game, 17-17.

Tennessee's offense took possession of the ball, beginning the drive at their own 25-yard line and in need of a score. Tannehill contributed a 23-yard rush to help drive the Titans into 49ers territory. With four seconds remaining in regulation, Bullock successfully kicked a 44-yard game-winner as the Titans sealed a 20-17 home primetime victory

SCORING						
	1	2	3	4	Final	
San Francisco	7	3	0	7	17	
Tennessee	0	0	10	10	20	

TEAM	SCORING PLAY	TIME
49ers	J.Wilson 1 yd. run (R.Gould kick)	1-9:57
49ers	R.Gould 48 yd. Field Goal	2-8:31
Titans	R.Bullock 38 yd. Field Goal	3-8:45
Titans	D.Foreman 3 yd. run (R.Bullock kick)	3-7:13
Titans	A.Brown 18 yd. pass from R.Tannehill (R.Bullock kick)	4-13:02
49ers	B.Aiyuk 2 yd. pass from J.Garoppolo (R.Gould kick)	4-2:20
Titans	R.Bullock 44 yd. Field Goal	4-0:04

Missed FGs: None Attendance: 69,361 Time of Game: 3:50

Weather: 54°, Clear, Wind S 6 mph

Referee: Shawn Hochuli



TEAM	STAT	ISTI	ICS

	49ers	Titans
TOTAL FIRST DOWNS	22	16
THIRD DOWN EFFICIENCY	3-8-37.5% 9	9-16-56.3%
FOURTH DOWN EFFICIENCY	1-2-50.0%	0-0-0.0%
TOTAL NET YARDS	389	278
Plays - Avg.	58-6.7	58-4.8
NET YARDS RUSHING	83	90
Rushes - Avg.	21-4.0	24-3.8
NET YARDS PASSING	306	188
Sacks - Yards Lost	2-16	4-21
PASS ATT-COMP-INT	35-26-2	30-22-0
PUNTS - Avg.	2-35.0	5-46.0
Net Punting Average	35.0	39.6
PUNT RETURNS - Yards	1-12	0-0
KICKOFF RETURNS - Yards	0-0	2-57
INTERCEPTIONS - Yards	0-0	2-21
PENALTIES Number and Yards	5-41	6-57
FUMBLES Number and Lost	3-0	0-0
TOUCHDOWNS	2	2
EXTRA POINTS Made-Attempts	2-2	2-2
RED ZONE EFFICIENCY	2-4-50%	2-2-100%
GOAL TO GO EFFICIENCY	2-3-67%	1-1-100%
SAFETIES	0	0
GIVEAWAYS	2	0
TAKEAWAYS	0	2
TIME OF POSSESSION	30:31	29:29

49ERS STARTERS		TITANS STARTERS		
OFFENSE	DEFENSE	OFFENSE	DEFENS	SE
WR 11 B.Aiyuk	LDE 56 S.Ebukam	WR 11 A.Brown	DT 93	3 T.Tart
TE 85 G.Kittle	LDT 91 A.Armstead	WR 2 J.Jones	NT 90	N.Jones
LT 71 T.Williams	RDT 93 D.Jones	LT 75 D.Radunz	DT 98	3 J.Simmons
LG 75 L.Tomlinso	n RDE 97 N.Bosa	LG 62 A.Brewer	OLB 58	B H.Landry
C 50 A.Mack	SAM 51 A.Al-Shaair	C 60 B.Jones	OLB 48	B.Dupree
RG 60 D.Brunskill	MIKE 54 F.Warner	RG 64 N.Davis	ILB 54	R.Evans
RT 66 T.Compton	WILL 36 M.Harris	RT 72 D.Quessenberr	y LB 41	I Z.Cunningham
WR 19 D.Samuel	LCB 20 A.Thomas	TE 87 G.Swaim	CB 26	6 K.Fulton
QB 10 J.Garoppol	o RCB 26 J.Norman	TE 85 M.Pruitt	CB 38	B.Skrine
FB 44 K.Juszczyk	FS 1 J.Ward	QB 17 R.Tannehill	S 31	I K.Byard
RB 22 J.Wilson	SS 3 J.Tartt	RB 40 D.Hilliard	S 37	7 A.Hooker

49ERS	S INC	DIVIDU	JAL ST	TATIS	TIC	S	
Rushing		Att	Yds	Avg		Lg	TD
J.Wilson		14	45	3.2		9	1
D.Samuel		5	32	6.4		12	0
J.Hasty		1	3	3.0		3	0
J.Garoppolo		1	3	3.0		3	0
Total		21	83	4.0		12	1
Passing	Att	Cmp	Yds	TD	Lg	IN	Rt
J.Garoppolo	35	26	322	1	56	2	88.0
Total	35	26	322	1	56	2	88.0
Receiving		No	Yds	Ava		١	TD
						Lg	עו
D.Samuel		9	159	17.7		5 6	0
D.Samuel B.Aiyuk		9 4					
D.Camao.			159	17.7		56	0
B.Aiyuk		4	159 40	17.7 10.0		56 17	0
B.Aiyuk K.Juszczyk		4	159 40 45	17.7 10.0 15.0		56 17 26	0 1 0
B.Aiyuk K.Juszczyk J.Hasty		4 3 3	159 40 45 26	17.7 10.0 15.0 8.7		56 17 26 12	0 1 0 0
B.Aiyuk K.Juszczyk J.Hasty J.Wilson		4 3 3 3	159 40 45 26 12	17.7 10.0 15.0 8.7 4.0		56 17 26 12 11	0 1 0 0
B.Aiyuk K.Juszczyk J.Hasty J.Wilson G.Kittle		4 3 3 3 2	159 40 45 26 12 21	17.7 10.0 15.0 8.7 4.0 10.5		56 17 26 12 11 16	0 1 0 0 0
B.Aiyuk K.Juszczyk J.Hasty J.Wilson G.Kittle J.Jennings		4 3 3 3 2 2	159 40 45 26 12 21 19	17.7 10.0 15.0 8.7 4.0 10.5 9.5		56 17 26 12 11 16 11	0 1 0 0 0 0

Leading Tacklers	(Press Box Totals)
	Tartt 6-5-1: A Al-Shaair 6-1-5

Sacks: S. Ebukam 1.5; K. Street 1; J. Willis 1; A. Al-Shaair 0.5 FF: None FR: None

TITANS INDIVIDUAL STATISTICS Rushing Att Yds Avg Lg TD

	7	31	4.4		10	0
	3	22	7.3		23	0
	5	20	4.0		9	0
	9	17	1.9		8	1
	24	90	3.8		23	1
Att	Cmp	Yds	TD	Lg	IN	Rt
~~	00	200	4	40	0.4	06.8
		5 9 24 Att Cmp	3 22 5 20 9 17 24 90 Att Cmp Yds	3 22 7.3 5 20 4.0 9 17 1.9 24 90 3.8 Att Cmp Yds TD	3 22 7.3 5 20 4.0 9 17 1.9 24 90 3.8 Att Cmp Yds TD Lg	3 22 7.3 23 5 20 4.0 9 9 17 1.9 8 24 90 3.8 23 Att Cmp Yds TD Lg IN

0

22 209

0

0 39.6

0103.3

Receiving	No	Yds	Avg	Lg	TD
A.Brown	11	145	13.2	42	1
G.Swaim	3	10	3.3	6	0
N.Westbrook-Ikhine	2	38	19.0	24	0
D.Hilliard	2	-6	-3.0	2	0
A.Firkser	1	13	13.0	13	0
J.Jones	1	7	7.0	7	0
C.Rogers	1	3	3.0	3	0
K.Blasingame	1	-1	-1.0	-1	0
Total	22	209	9.5	42	1

Interceptions	No	Yds	Avg	Lg	TD
A.Hooker	1	21	21.0	21	0
J.Jenkins	1	0	0.0	0	0
Total	2	21	10.5	21	0

Leading Tacklers (Press Box Totals)

R. Evans 7-5-2; B. Skrine 7-4-3; K. Byard 6-4-2

Sacks: B. Dupree 1; D. Autry 1 FF: R. Evans 1; K. Byard 1

FR: None

A.Brown

Total

2021 TITANS GAME-BY-GAME SUMMARIES



Week 17: Titans 34, Dolphins 3 Sunday, Jan. 2, 2022 • 12:00 p.m. CT • Nissan Stadium



In Week 17 of the regular season, the Titans secured the AFC South crown for the second consecutive year after hosting the Miami Dolphins and winning by a score of 34-3. It marked the organization's first back-to-back division titles since the Oilers won the first three AFL Eastern Division titles from 1960 to 1962.

Tennessee got on the board in the first quarter with an eight-play scoring drive that began at the Miami 43-yard line. The possession featured a 25-yard pass from QB Ryan Tannehill to WR A.J. Brown on second-and-15, a fourth-down quarterback sneak by Tannehill to keep the chains moving, and a 14-yard carry by RB D'Onta Foreman that gave the Titans a first down at the Miami one-yard line. Ultimately, Tannehill connected with TE Geoff Swaim in the end zone for a one-vard touchdown and a 7-0 lead. On the ensuing Miami possession, Dolphins QB Tua Tagovailoa fumbled the ball and it was recovered by CB Elijah Molden at the Miami 14-yard line. Tennessee capitalized on the turnover as K Randy Bullock tacked on a 23-yard field goal to extend the lead, 10-0.

Later in the second quarter, Miami recorded their lone score of the day as a 10-play possession culminated in a 39-yard field goal by Dolphins K Jason Sanders, 10-3.

However, on the following drive Tennessee replied with another score. Foreman accounted for five carries for 40 yards and one touchdown on the possession, and his 21-yard rushing score put the Titans ahead, 17-3.

The Titans tacked on 17 points in the fourth quarter, registering a touchdown, field goal, and another touchdown on three consecutive offensive series. First, on a five-play drive, Foreman helped move the sticks by taking a direct snap and rushing for 35 yards. Ultimately, Tannehill tossed a 15-yard touchdown to TE Anthony Firkser, 24-3. Next, the Titans punted on fourth down, but Miami was called for roughing the kicker which provided a fresh set of downs for Tennessee. The Titans capitalized with a 44-yard field goal by Bullock, 27-3. Lastly, Tagovailoa threw an interception to LB David Long Jr., who gave the offense the ball back at the Miami 38-yard line. RB Dontrell Hilliard tacked on a 39-yard rushing score as the Titans sealed their second consecutive AFC South title with a 34-3 home victory over the Dolphins

SCORING					
	1	2	3	4	Final
Miami	0	3	0	0	3
Tennessee	7	10	0	17	34

TEAM	SCORING PLAY	TIME
Titans	G.Swaim 1 yd. pass from R.Tannehill (R.Bullock kick)	1-1:24
Titans	R.Bullock 23 yd. Field Goal	2-14:15
Dolphins	J.Sanders 39 yd. Field Goal	2-9:43
Titans	D.Foreman 21 yd. run (R.Bullock kick)	2-3:18
Titans	A.Firkser 15 yd. pass from R.Tannehill (R.Bullock kick)	4-7:42
Titans	R.Bullock 44 yd. Field Goal	4-2:58
Titans	D.Hilliard 39 yd. run (R.Bullock kick)	4-1:53

Missed FGs: J. Sanders 53CR

Attendance: 69,091 Time of Game: 2:59

Weather: 36°, Cloudy, Wind N 11 mph

Referee: Shawn Smith



TEAM STATISTICS

	Dolphins	Titans
TOTAL FIRST DOWNS	16	17
THIRD DOWN EFFICIENCY	3-12-25.0%	7-15-46.7%
FOURTH DOWN EFFICIENCY	1-3-33.3%	1-1-100.0%
TOTAL NET YARDS	256	308
Plays - Avg.	59-4.3	59-5.2
NET YARDS RUSHING	74	198
Rushes - Avg.	16-4.6	40-5.0
NET YARDS PASSING	182	110
Sacks - Yards Lost	4-23	1-10
PASS ATT-COMP-INT	39-18-1	18-13-0
PUNTS - Avg.	4-36.8	4-44.3
Net Punting Average	29.8	40.5
PUNT RETURNS - Yards	2-15	3-28
KICKOFF RETURNS - Yards	2-34	1-24
INTERCEPTIONS - Yards	0-0	1-0
PENALTIES Number and Yards	5-55	6-70
FUMBLES Number and Lost	4-1	1-0
TOUCHDOWNS	0	4
EXTRA POINTS Made-Attempts	0-0	4-4
RED ZONE EFFICIENCY	0-0-0%	2-3-67%
GOAL TO GO EFFICIENCY	0-0-0%	1-1-100%
SAFETIES	0	0
GIVEAWAYS	2	0
TAKEAWAYS	0	2
TIME OF POSSESSION	26:48	33:12

DOLPHIN	IS STARTERS	3			TITA	NS S	STARTERS			
OFFENSI	E	DEFE	NSE		OFF	ENS	E	DEFE	NSE	
WR 11	D.Parker	DT	92	Z.Sieler	WR	15	N.Westbrook-Ikhine	NT	90	N.Jones
TE 81	D.Smythe	DL	91	E.Ogbah	TE	85	M.Pruitt	DT	98	J.Simmons
LT 74	L.Eichenberg	NT	98	R.Davis	TE	87	G.Swaim	OLB	58	H.Landry
LG 73	A.Jackson	DL	94	C.Wilkins	LT	77	T.Lewan	OLB	48	B.Dupree
C 63	M.Deiter	LB	55	J.Baker	LG	76	R.Saffold	ILB	54	R.Evans
RG 68	R.Hunt	LB	52	E.Roberts	С	60	B.Jones	LB	41	Z.Cunningham
RT 77	J.Davis	LB	43	A.Van Ginkel	RG	64	N.Davis	CB	26	K.Fulton
WR 87	I.Ford	CB	24	By.Jones	RT	72	D.Quessenberry	CB	20	J.Jenkins
WR 17	J.Waddle	CB	25	X.Howard	WR	11	A.Brown	DB	24	E.Molden
QB 1	T.Tagovailoa	S	29	Br.Jones	QB	17	R.Tannehill	S	31	K.Byard
RB 28	D.Johnson	S	8	J.Holland	RB	40	D.Hilliard	S	37	A.Hooker

Rushing

D.Hilliard

D.Foreman

DOLPHI	INS I	וטא	עוע	UAL	SIAI	151	ICS	
Rushing		Att	Υ	'ds	Avg		Lg	TE
D.Johnson		7		49	7.0		16	(
M.Gaskin		5		23	4.6		8	(
P.Lindsay		2		1	0.5		1	(
T.Tagovailoa		2		1	0.5		1	
Total		16		74	4.6		16	(
Passing	Att	Cm	ıр	Yds	TD	Lg	IN	R
T.Tagovailoa	38	•	18	205	0	45	1	53.
M.Gesicki	1		0	0	0	0	0	39.
Total	39	1	18	205	0	45	1	51.
Receiving		No	Υ	'ds	Avg		Lg	TI
M.Gesicki		4		51	12.8		15	
D.Parker		4		46	11.5		20	
J.Waddle		3		47	15.7		45	
D.Smythe		3		37	12.3		21	
D.Johnson		2		16	8.0		10	
P.Lindsay		1		8	8.0		8	
I.Ford		1		0	0.0		0	
Total		18	2	205	11.4		45	
Interceptions		No	Υ	'ds	Avg		Lg	TI

C. Wilkins 11-6-5; E. Roberts 8-5-3; Z. Sieler 8-4-4 Sacks: J. Baker 1 FF: None

FR: None

|--|

Att

26

Yds

132

45

Avg

5.1

5.6

J.McNichols		2	14	7.0		12	0
R.Tannehill		4	7	1.8		5	0
Total		40	198	5.0		39	2
Passing	Att	Стр	Yds	TD	Lg	IN	Rt
R.Tannehill	18	13		2	28		27.1
Total	18	13	120	2	28	01	27.1
Receiving		No	Yds	Avq		Lq	TD
D.Hilliard		3	33	11.0		28	0
A.Firkser		3	24	8.0		15	1
G.Swaim		3	9	3.0		5	1
A.Brown		2	41	20.5		25	0
C.Rogers		2	13	6.5		7	0
Total		13	120	9.2		28	2
Interceptions		No	Yds	Avg		Lg	TD
D.Long		1	0	0.0		0	0
Total		4	0	0.0		0	Λ.

Leading Tacklers (Press Box Totals)

Z. Cunningham 6-4-2; A. Hooker 6-3-3; J. Jenkins

Sacks: D. Autry 1; H. Landry 1; K. Peko 1; Team 1 FF: K. Peko 1 FR: E. Molden 1

2021 TITANS GAME-BY-GAME SUMMARIES



Week 18: Titans 28, Texans 25 Sunday, Jan. 9, 2022 • 12:00 p.m. CT • NRG Stadium

SCORING

Texans



In Week 18 of the 2021 season, the Titans traveled to Houston to face the Texans and won by a score of 28-25. In doing so, Tennessee finished the season with a 12-5 record to clinch the No. 1 seed in the AFC playoffs, providing homefield advantage and a first-round bye. QB Ryan Tannehill threw four touchdowns as the offense totaled 405 yards, including 124 rushing yards and 281 net passing yards.

The Titans jumped out to a 21-0 lead in the second quarter, scoring touchdowns on three consecutive possessions and never relinquishing the lead. On the first scoring possession, Tannehill completed a 19-yard pass to WR Julio Jones, a 17-yard toss to TE Anthony Firkser, and a 15-yard ball to RB D'Onta Foreman. Ultimately, Tannehill connected with Firkser for a five-yard touchdown pass, capping a 94-yard drive with a 7-0 lead. After forcing Houston to punt, the Tennessee offense took possession at their own 15-yard line. WR A.J. Brown caught three passes for 52 yards and one touchdown on the drive, as his 14-yard strike from Tannehill doubled Tennessee's lead, 14-0. Next, the Titans defense forced a three-and-out to get the ball back with under a minute remaining in the half. A pass interference call on Houston gave Tennessee a first down at the Houston four-yard line, and Tannehill quickly found WR Nick Westbrook-Ikhine in the end zone for a four-yard touchdown. The Titans took a 21-0 lead into halftime.

Houston got on the board in the third quarter with two scoring drives on consecutive possessions. First, a 72-yard drive was ushered along by a 20-yard pass from Texans QB Davis Mills to Texans RB Rex Burkhead, before Mills connected with Texans WR Chris Moore for a 28-yard touchdown on a flea-flicker, 21-7 Titans. On their next possession with Houston facing a first down at the Tennessee 15-yard line, DT Jeffery Simmons sacked Mills for a loss of nine. The Texans couldn't overcome the down and distance deficit and were forced to settle for a 31-yard field goal, 21-10 Titans.

In the fourth quarter, Houston tacked on another score to pull within three points of the Titans. Texans WR Danny Amendola caught a 37-yard pass and Texans WR Nico Collins added a 30-yard reception to move the sticks, before Mills connected with Amendola for a seven-yard touchdown. Houston elected to go for two, and the conversion attempt was successful as Mills connected with Amendola for an extra two points,

However, the Titans responded on the ensuing possession with a 75-yard scoring drive that saw Tannehill acrobatically evade a third-down sack to complete a 36-yard pass to Westbrook-Ikhine and then toss a 24-yard completion to Firkser on third down. Ultimately, Tannehill threw his fourth touchdown pass of the day, as a three-yard score to Jones put the Titans ahead, 28-18.

Houston added an additional touchdown on a 26-yard pass from Mills to Amendola to make it 28-25, but Tennessee was able to control the clock for the remainder of the fourth quarter, as the Titans preserved a 28-25 road win and locked up the AFC's No. 1 seed.

Houston	0	0	10	15	25	
TEAM	SCORING PLA	Υ				TIME
Titans	A.Firkser 5 yd.	pass fr	om R.Tan	nehill (R.B	Bullock kick)	2-7:40
Titans	A.Brown 14 yd.	pass f	rom R.Taı	nnehill (R.f	Bullock kick)	2-1:34
Titans	N.Westbrook-Ikhi	ne 4 yd.	pass from	R.Tannehill	(R.Bullock kid	ck) 2-0:11
Texans	C.Moore 28 yd	pass f	rom D.Mil	ls (K.Fairb	airn kick)	3-9:46
Texans	K.Fairbairn 31	d. Fiel	d Goal			3-2:14
Texans	D.Amendola 7 yo	l. pass fi	rom D.Mills	(D.Mills-D.	Amendola pa	ss) 4-11:40
Titans	J.Jones 3 yd. p	ass fro	m R.Tann	ehill (R.Bu	Illock kick)	4-7:00

D.Amendola 26 yd. pass from D.Mills (K.Fairbairn kick)

Missed FGs: R. Bullock 42WL

Attendance: 66,722 Time of Game: 3:02

Weather: 73°, Cloudy, Wind WSW 7 mph

Referee: Land Clark



TEAM STATISTICS

	Titans	Texans
TOTAL FIRST DOWNS	23	18
THIRD DOWN EFFICIENCY	8-13-61.5%	4-11-36.4%
FOURTH DOWN EFFICIENCY	0-0-0.0%	1-1-100.0%
TOTAL NET YARDS	405	353
Plays - Avg.	65-6.2	56-6.3
NET YARDS RUSHING	124	64
Rushes - Avg.	32-3.9	21-3.0
NET YARDS PASSING	281	289
Sacks - Yards Lost	1-6	2-12
PASS ATT-COMP-INT	32-23-0	33-23-0
PUNTS - Avg.	4-49.3	5-42.6
Net Punting Average	43.3	38.0
PUNT RETURNS - Yards	4-23	3-24
KICKOFF RETURNS - Yards	3-58	3-58
INTERCEPTIONS - Yards	0-0	0-0
PENALTIES Number and Yards	5-42	4-65
FUMBLES Number and Lost	2-0	0-0
TOUCHDOWNS	4	3
EXTRA POINTS Made-Attempts	4-4	3-3
RED ZONE EFFICIENCY	4-4-100%	1-2-50%
GOAL TO GO EFFICIENCY	3-3-100%	1-1-100%
SAFETIES	0	0
GIVEAWAYS	0	0
TAKEAWAYS	0	0
TIME OF POSSESSION	33:34	26:26

TITANS STARTERS TEX							TEXANS STARTERS				
OFFENSE DEFENSE		OFF	OFFENSE			DEFENSE					
WR	11	A.Brown	DT	98	J.Simmons	WR	12	N.Collins	DE	54	J.Martin
TE	87	G.Swaim	DT	95	K.Peko	TE	85	P.Brown	DT	91	R.Lopez
LT	77	T.Lewan	DL	91	L.Murchison	LT	71	T.Howard	DT	97	M.Collins
LG	76	R.Saffold	OLB	58	H.Landry	LG	65	L.Taylor	DE	52	J.Greenard
С	60	B.Jones	OLB	48	B.Dupree	С	68	J.Britt	MLB	58	C.Kirksey
RG	64	N.Davis	LB	51	D.Long	RG	64	J.McCray	SLB	51	K.Grugier-Hill
RT	72	D.Quessenberry	/LB	41	Z.Cunningham	RT	67	C.Heck	CB	1	L.Johnson
WR	80	C.Rogers	CB	26	K.Fulton	TE	83	A.Auclair	CB	37	T.Thomas
WR	2	J.Jones	CB	20	J.Jenkins	WR	13	B.Cooks	CB	25	D.King
QB	17	R.Tannehill	S	31	K.Byard	QB	10	D.Mills	S	23	E.Murray
RB	7	D.Foreman	S	37	A.Hooker	RB	28	R.Burkhead	S	8	T.Brooks

TITANS INDIVIDUAL STATISTICS

Rushing		Att	Yds	Avg		Lg	TD
D.Foreman		21	69	3.3		16	0
D.Hilliard		9	57	6.3		16	0
R.Tannehill		2	-2	-1.0		-1	0
Total		32	124	3.9		16	0
Passing	Att	Cmp	Yds	TD	Lg	IN	Rt
R.Tannehill	32	23		4	36	01	38.9
Total	32	23	287	4	36	01	38.9
Receiving		No	Yds	Avg		Lg	TD
J.Jones		5	58	11.6		19	1
N.Westbrook-II	khine	e 4	78	19.5		36	1
A.Brown		4	68	17.0		24	1
A.Firkser		4	56	14.0		24	1
C.Rogers		2	4	2.0		4	0
D.Foreman		1	15	15.0		15	0
K.Blasingame		1	5	5.0		5	0
G.Swaim		1	2	2.0		2	0
D.Hilliard		1	1	1.0		1	0
Total		23	287	12.5		36	4

Lg TD Interceptions No Yds Avg

Leading Tacklers (Press Box Totals)

Z. Cunningham 9-6-3; E. Molden 6-6-0; D. Long

Sacks: K. Peko 1; J. Simmons 1

FF: None FR: None

TEXANS INDIVIDUAL STATISTICS

Rushing	Att	Yds	Avg	Lg	TD
D.Johnson	5	28	5.6	15	0
R.Burkhead	12	24	2.0	6	0
D.Mills	4	12	3.0	11	0
Total	21	64	3.0	15	0

Passing	Att	Cmp	Yds	TD	Lg	IN	Rt
D.Mills	33	23	301	3	37	01	28.5
Total	33	23	301	3	37	01	28.5

Receiving	No	Yds	Avg	Lg	TD
D.Amendola	7	113	16.1	37	2
N.Collins	3	67	22.3	30	0
R.Burkhead	3	42	14.0	20	0
C.Moore	3	38	12.7	28	1
B.Cooks	3	26	8.7	25	0
D.Johnson	3	8	2.7	7	0
A.Auclair	1	7	7.0	7	0
Total	23	301	13.1	37	3

Interceptions	No	Yds	Avg	Lg	TD
NI					

Leading Tacklers (Press Box Totals)

T. Brooks 8-6-2; C. Kirksey 8-4-4; T. Thomas 7-5-2; K. Grugier-Hill 7-5-2

Sacks: M. Collins 1 FF: None

FR: None

2021 TITANS GAME-BY-GAME SUMMARIES



Divisional Round: Titans 16, Bengals 19 Saturday, Jan. 22, 2022 • 3:30 p.m. CT • Nissan Stadium



In the Divisional Round of the 2021 playoffs, the Titans hosted the Cincinnati Bengals and lost by a score of 19-16. Despite the Titans defense tallying a NFL postseason record nine sacks, and limiting the Bengals offense to 64 rushing yards on 18 attempts, Cincinnati's game-winning field goal as time expired proved to be the difference as Tennessee was handed a home playoff loss.

On the first play of the contest, QB Ryan Tannehill's pass was intercepted by Bengals S Jessie Bates III to give Cincinnati possession at the Tennessee 42-yard line. Tennessee's defense was able to hold the Bengals to a field goal, as a 38-yard kick gave Cincinnati an early 3-0 lead. Later in the first quarter, the Bengals doubled their lead with a six play, 61-yard scoring drive that featured a 57-yard pass from Bengals QB Joe Burrow to Bengals WR Ja'Marr Chase. Cincinnati was again forced to settle for a field goal as Bengals K Evan McPherson tacked on a 45-yarder, 6-0.

Tennessee tied the score in the second quarter with a nine play, 84-yard scoring possession. Tannehill connected with WR A.J. Brown for a 41-yard bomb on the first play of the drive, and WR Julio Jones contributed a 13-yard catch to give the Titans a first down in the red zone. Then, while in the Wildcat formation, RB Derrick Henry took the direct snap and ran in a three-yard touchdown. However, Cincinnati was penalized for having 12 men on the field for the extra point, and the Titans elected to enforce the opportunity to go for a two-point conversion. Henry's carry was short of the goal line, 6-6.

On the ensuing Bengals possession, facing a third-and-14 at the Tennessee 24-yard line, Burrow was sacked by DT Jeffery Simmons for a loss of 12. Cincinnati was forced to kick a 54-yard field goal to make it 9-6 heading into halftime.

Cincinnati pulled ahead in the third quarter on the Bengals' lone touchdown score of the day. Burrow connected with Bengals WR Tee Higgins for a 12-yard pass, and Bengals RB Joe Mixon accounted for 41 total yards, including a 16-yard rushing touchdown that made it 16-6. Cincinnati.

Later in the third quarter, Tennessee constructed two scoring drives on consecutive possessions to tie the score. First, with help from a 40-yard pass from Tannehill to Brown, K Randy Bullock was able to convert a 34-yard field goal to make it 16-9,

Bengals. Next, as Cincinnati took the field, S Amani Hooker intercepted Burrow on the first play of the drive to give Tennessee possession at the Bengals 27-yard line. Tannehill connected with Brown for a 33-yard touchdown, as the Titans tied the score

With under a minute remaining in regulation, as the Titans were driving, Tannehill's pass was intercepted by Bengals LB Logan Wilson at the Cincinnati 47-yard line. Burrow quickly moved the ball with a 19-yard pass to Chase. With four seconds remaining, McPherson successfully kicked a 52-yard field goal to seal a victory by a final score of 19-16.

Final

Cincinna	ti 6	3	7	3	19	
Tennesse	e 0	6	10	0	16	
TEAM	SCORING PL	AY				TIME
Bengals	E.McPherson	38 yd. F	ield Goal			1-12:03
Bengals	E.McPherson	45 yd. F	ield Goal			1-2:11
Titans	D.Henry 3 yd.	run (run	failed)			2-6:07
Bengals	E.McPherson	54 yd. F	ield Goal			2-1:35
Bengals	J.Mixon 16 yd.	run (E.I	McPhersor	r kick)		3-9:34
Titans	R.Bullock 34 y	d. Field	Goal	,		3-1:36
Titans	A.Brown 33 yd	l. pass fr	om R.Tanı	nehill (R.	Bullock kick)	3-0:15
Bengals	E.McPherson	52 yd. F	ield Goal	•	,	4-0:00

Missed FGs: None Attendance: 69 242 Time of Game: 2:59

SCORING

Weather: 34°, Sunny, Wind 0 mph Referee: Clete Blakeman



TEAM STATISTICS

	Bengals	Titans
TOTAL FIRST DOWNS	17	16
THIRD DOWN EFFICIENCY	7-15-46.7%	1-8-12.5%
FOURTH DOWN EFFICIENCY	0-0-0.0%	0-1-0.0%
TOTAL NET YARDS	345	353
Plays - Avg.	64-5.4	52-6.8
NET YARDS RUSHING	65	140
Rushes - Avg.	18-3.6	27-5.2
NET YARDS PASSING	280	213
Sacks - Yards Lost	9-68	1-7
PASS ATT-COMP-INT	37-28-1	24-15-3
PUNTS - Avg.	5-40.6	4-41.5
Net Punting Average	39.6	41.5
PUNT RETURNS - Yards	0-0	3-5
KICKOFF RETURNS - Yards	3-82	1-26
INTERCEPTIONS - Yards	3-19	1-15
PENALTIES Number and Yards	6-46	2-15
FUMBLES Number and Lost	0-0	0-0
TOUCHDOWNS	1	2
EXTRA POINTS Made-Attempts	1-1	1-2
RED ZONE EFFICIENCY	1-2-50%	1-3-33%
GOAL TO GO EFFICIENCY	0-0-0%	1-2-50%
SAFETIES	0	0
GIVEAWAYS	1	3
TAKEAWAYS	3	1
TIME OF POSSESSION	33:25	26:35

BENGAL	S STARTERS	3			TITA	NS:	STARTERS			
OFFENSE DEFENSE		OFFENSE			DEFENSE					
WR 85	T.Higgins	LDE	94	S.Hubbard	TE	83	R.Izzo	DT	98	J.Simmons
TE 87	C.Uzomah	DT	68	J.Tupou	TE	87	G.Swaim	DT	90	N.Jones
LT 73	J.Williams	NT	98	D.Reader	LT	77	T.Lewan	DL	96	D.Autry
LG 67	Q.Spain	DT	92	B.Hill	LG	76	R.Saffold	OLB	58	H.Landry
C 66	T.Hopkins	RDE	91	T.Hendrickson	С	60	B.Jones	LB	51	D.Long
RG 77	H.Adeniji	LB	55	L.Wilson	RG	64	N.Davis	LB	41	Z.Cunningham
RT 75	I.Prince	LB	57	G.Pratt	RT	72	D.Quessenberry	CB	26	K.Fulton
WR 83	T.Boyd	CB	20	E.Apple	WR	11	A.Brown	CB	24	E.Molden
WR 1	J.Chase	CB	22	C.Awuzie	WR	2	J.Jones	CB	20	J.Jenkins
QB 9	J.Burrow	S	24	V.Bell	QB	17	R.Tannehill	S	31	K.Byard
HB 28	J.Mixon	S	30	J.Bates III	RB	22	D.Henry	S	37	A.Hooker

Rushina

BENGALS INDIVIDUAL STATIS	TICS

Rushing		Att	Yds	Avg		Lg	TD
J.Mixon		14	54	3.9		16	1
J.Burrow		2	5	2.5		7	0
C.Evans		1	4	4.0		4	0
J.Chase		1	2	2.0		2	0
Total		18	65	3.6		16	1
Passing	Att	Cm		TD	Lg	IN	Rt
J.Burrow	37	28	8 348	0	57	1	93.1
Total	37	28	8 348	0	57	1	93.1
Receiving		No	Yds	Avg		Lg	TD
T.Higgins		7	96	13.7		22	0
C.Uzomah		7	71	10.1		32	0
J.Mixon		6	51	8.5		21	0
J.Chase		5	109	21.8		57	0
T.Boyd		2	17	8.5		10	0
S.Perine		1	4	4.0		4	0
Total		28	348	12.4		57	0
Interceptions		No	Yds	Avg		Lg	TD
M.Hilton		1	19	19.0		19	0
J.Bates III		1	0	0.0		0	0
L.Wilson		1	0	0.0		0	0
Total		3	19	6.3		19	0

Leading Tacklers (Press Box Totals)

L. Wilson 8-6-2; V. Bell 6-5-1; D. Reader 6-5-1

Sacks: V. Bell 1 FF: None FR: None

TITANS INDIVIDUAL STATISTICS

Yds

Ava

	4	00	10.5		40	U
	20	62	3.1		9	1
	3	12	4.0		8	0
	27	140	5.2		45	1
Att	Cmp	Yds	TD	Lq	IN	Rt
24	15	220	1	41	3	66.7
24	15	220	1	41	3	66.7
	No	Yds	Avg		Lg	TD
	6	62	10.3		16	0
	5	142	28.4		41	1
	3	13	4.3		5	0
	1	3	3.0		3	0
	15	220	14.7		41	1
	No	Vde	Δνα		Ια	TD
						0
	•					0
		15	13.0		13	U
	24 24	20 3 27 Att Cmp 24 15 24 15 No 6 5 3 1	20 62 3 12 27 140 Att Cmp Yds 24 15 220 No Yds 6 62 5 142 3 13 1 3 15 220 No Yds 1 15	20 62 3.1 3 12 4.0 27 140 5.2 Att Cmp Yds TD 24 15 220 1 24 15 220 1 No Yds Avg 6 62 10.3 5 142 28.4 3 13 4.3 1 3 3.0 15 220 14.7 No Yds Avg 1 15 15.0	20 62 3.1 3 12 4.0 27 140 5.2 Att Cmp Yds TD Lg 24 15 220 1 41 24 15 220 1 41 No Yds Avg 6 62 10.3 5 142 28.4 3 13 4.3 1 3 3.0 15 220 14.7 No Yds Avg 1 15 15.0	20 62 3.1 9 3 12 4.0 8 27 140 5.2 45 Att Cmp Yds TD Lg IN 24 15 220 1 41 3 24 15 220 1 41 3 No Yds Avg Lg 6 6 62 10.3 16 5 142 28.4 41 3 13 4.3 5 1 3 3.0 3 15 220 14.7 41 No Yds Avg Lg 1 15 15.0 15

Leading Tacklers (Press Box Totals)

Z. Cunningham 10-8-2; J. Simmons 8-7-1; D. Long

Sacks: J. Simmons 3; D. Autry 1.5; H. Landry 1.5; B. Dupree 1; D. Long 1; N. Jones 0.5; K. Peko 0.5 FF: None FR: None



TENNESSEE TITANS RECORDS

ALL-PRO AND PRO BOWL LEADERS

Most Associated Press All-Pro Seasons

Bruce Matthews, 7
Tony Banfield, 3
Charlie Hennigan, 3
Al Jamison, 3
Bob Talamini, 3
George Webster, 3
Robert Brazile, 2
Kevin Byard, 2
Miller Farr, 2
Don Floyd, 2
Leon Gray, 2
Albert Haynesworth, 2
Mike Munchak. 2

Most Pro Bowl Seasons

Bruce Matthews, 14

(AFL All-Star Game 1962-70; AFC-NFC Pro Bowl 1971-present)

Mike Munchak, 9 Elvin Bethea, 8 Robert Brazile, 7 Warren Moon, 6 Bob Talamini, 6 Earl Campbell, 5 Jurrell Casey, 5 Ray Childress, 5 Charlie Hennigan, 5 Ken Houston, 5 Blaine Bishop, 4 Curley Culp, 4 Eddie George, 4 Tony Banfield, 3 George Blanda, 3 Miller Farr, 3 Fred Glick, 3 Ed Husmann, 3 Haywood Jeffires, 3 Chris Johnson, 3 Jevon Kearse, 3 Brett Kern, 3 Taylor Lewan, 3 Steve McNair, 3 Jim Norton, 3 Bob Schmidt, 3 Delanie Walker, 3 George Webster, 3 Frank Wycheck, 3

Most Consecutive Pro Bowl Seasons

(AFL All-Star Game 1962-70; AFC-NFC Pro Bowl 1971-present)

Bruce Matthews, 14 Robert Brazile, 7 Mike Munchak, 7 Warren Moon, 6 Bob Talamini, 6 Jurrell Casey, 5 Charlie Hennigan, 5 Earl Campbell, 4 Ray Childress, 4 Curley Culp, 4 Eddie George, 4 Tony Banfield, 3 Blaine Bishop, 3 George Blanda, 3 Miller Farr, 3 Fred Glick, 3 Ed Husmann, 3 Haywood Jeffires, 3 Chris Johnson, 3 Jevon Kearse, 3 Brett Kern, 3 Taylor Lewan, 3 Bob Schmidt, 3 Delanie Walker, 3 George Webster, 3 Frank Wycheck, 3

ALL-TIME REGULAR SEASON LEAGUE LEADERS

Rushing Yards

2020: **Derrick Henry**, 378-2,027 2019: **Derrick Henry**, 303-1,540 2009: Chris Johnson, 358-2,006 1980: Earl Campbell, 373-1,934 1979: Earl Campbell, 368-1,697 1978: Earl Campbell*, 302-1,450 1961: Billy Cannon, 200-948

Passing Touchdowns

1990: Warren Moon, 33 1961: George Blanda, 36

Passer Rating

2019: **Ryan Tannehill**, 117.5 2003: Steve McNair, 100.4

Receptions

1991: Haywood Jeffires, 100 1964: Charlie Hennigan, 101

Receiving Yards

1975: Ken Burrough, 1,063 1964: Charlie Hennigan, 1,546 1961: Charlie Hennigan, 1,746

Touchdowns

1979: Earl Campbell, 19 (19r) 1961: Bill Groman, 18 (1r, 17p)

Interceptions

2017: **Kevin Byard**, 8 1979: Mike Reinfeldt, 12 1967: Miller Farr, 10 1965: W.K. Hicks, 9 1963: Fred Glick, 12

Punting (Gross Avg.)

2017: **Brett Kern**, 49.7 1998: Craig Hentrich, 47.2 1993: Greg Montgomery, 45.6 1992: Greg Montgomery, 46.9

Punt Returns

2006: Pacman Jones, 12.9 1977: Billy Johnson, 15.4 1975: Billy Johnson, 15.3 1964: Bobby Jancik, 18.3

Kickoff Returns

2018: Darius Jennings, 31.7 1967: Zeke Moore*, 28.9 1963: Bobby Jancik, 29.3 1962: Bobby Jancik*, 30.3 1960: Ken Hall, 31.3

* Rookie

ALL-TIME TEAM LEADERS BY CATEGORY

CAR	EER RU	SHING	3 YARD	s				SEA	SON	RUSHING	YAR	DS		_
Player	Years	Att	Yds	Avg	Lg	TD	Player	0_/	Year	Att	Yds	Avg	Lg	TD
Eddie George	1996-03	2,733	10,009	3.7	76	64	1. Derrick H	lenry	2020	378	2,027	5.4	94t	17
Earl Campbell	1978-84	1,979	8,574	4.3	81t	73	2. Chris Joh		2009	358	2,006	5.6	91t	14
Chris Johnson	2008-13	1,742	7,965	4.6	94t	50	3. Earl Cam		1980	373	1,934	5.2	55t	13
4. Derrick Henry	2016-21	1,401	6,797	4.9	99t	65	4. Earl Cam		1979	368	1,697	4.6	61t	19
5. Lorenzo White	1988-94	1,000	4,079	4.1	44 69t	29 18	5. Derrick H	•	2019	303	1,540	5.1	74t 35t	16
 Hoyle Granger Steve McNair (QB) 	1966-70,72	773 614	3,514 3,439	4.5 5.6	71t	36	Eddie GeEarl Cam	•	2000 1978	403 <i>30</i> 2	1,509 1,450	3.7 <i>4.8</i>	งอเ 81t	14 13
8. Mike Rozier	1985-90	910	3,426	3.8	41	27	8. Eddie Ge		1997	357	1,399	3.9	30	6
9. Charles Tolar	1960-66	907	3,277	3.6	40	21	9. Earl Cam	U	1981	361	1,376	3.8	43	10
10. Ronnie Coleman	1974-81	700	2,769	4.0	46t	16	10. Eddie Ge		1996	335	1,368	4.1	76	8
11. Chris Brown	2003-07	643	2,757	4.3	52	16	11. Chris Joh	•	2010	316	1,364	4.3	76t	11
12.LenDale White	2006-09	628	2,349	3.7	80t	24	12. Eddie Ge	orge	1999	320	1,304	4.1	40	9
13. Allen Pinkett	1986-91	561	2,324	4.1	60	21	13. Earl Cam	pbell	1983	322	1,301	4.0	42	12
14. Gary Brown	1991-95	477	2,115	4.4	39t	12	14. Eddie Ge		1998	348	1,294	3.7	37t	5
15. Fred Willis	1972-76	603	2,114	3.5	44	11	15. DeMarco		2016	293	1,287	4.4	75t	9
16. Billy Cannon	1960-63	512	2,111	4.1	64	14	16. Chris Joh		2012	276	1,243	4.5	94t	6
DeMarco Murray	2016-17	477	1,946	4.1	75t	15	17. Chris Joh		2008	251	1,228	4.9	66t	9
18. Rodney Thomas	1995-00	495	1,847	3.7	74t	12	18. Lorenzo V		1992	265	1,226	4.6	44	7
19. Rob Carpenter	1977-81	433	1,788	4.1	77	12	19. Travis He	•	2006	270	1,211	4.5	70t	7
20. Larry Moriarty	1983-86	415	1,624	3.9	80	13	20. Hoyle Gra	anger	1967	236	1,194	5.1	67	6
			(SING YA	RDS						
Player	Years	Att	Cmp		Pct	Yd		TD	Int	Lg	Sk	Lst	Rat	
 Warren Moon 	1984-93	4,546	2,632		7.9	33,68		196	166	87t	315	2,403	80.	
Steve McNair	1995-05	3,871	2,305		9.5	27,14		156	103	83t	229	1,398	83.	
George Blanda	1960-66	2,784	1,347		8.4	19,14		165	189	95	-		62.	
4. Dan Pastorini	1971-79	2,768	1,426		1.5	16,86		96	139	85t	222	1,977	61.	
5. Marcus Mariota	2015-19	1,765	1,110		2.9	13,20		76 7 0	44	75	155	992	89.	
6. Ryan Tannehill	2019-21	1,298	873		7.3	10,29		76	27	91t	102	712	102.	
7. Vince Young	2006-10 2006-10	1,190 1,081	689 613		57.9 56.7	8,09 6,80		42 33	42 29	73 80t	75 36	415 253	75. 74.	
Kerry Collins Ken Stabler	1980-81	742	458		61.7	5,19		27	46	79t	56	518	69.	
10. Pete Beathard	1967-69	822	379		6.1	5,19		26	51	86t	-	510	51.	
11. Jake Locker	2011-14	709	408		7.5	4,96		27	22	71t	60	378	79.	
12. Matt Hasselbeck	2011-12	739	457		1.8	4,93		25	19	80t	33	256	82.	
13. Chris Chandler	1995-96	676	409		0.5	4,55		33	21	76t	46	326	83.	
14. Cody Carlson	1988-94	659	370	5	6.1	4,46		21	28	81	54	374	70.	.0
15. Don Trull	1964-69	556	249	4	4.8	3,53	8 6.36	29	21	-	-	-	67.	.6
16. Billy Volek	2001-05	517	312	6	0.3	3,50	5 6.78	26	13	55t	45	306	86.	.9
17. Jacky Lee	1960-67	409	210	5	1.3	3,29	1 8.05	25	30	98t	-	-	68.	.2
18. Gifford Nielsen	1978-83	498	273	5	4.8	3,25	5 6.54	20	22	48	47	354	70.	.0
19. Neil O'Donnell	1999-03	367	215		8.6	2,66		16	11	67	18	144	83.	
Oliver Luck	1983-86	413	233	5	6.4	2,54	4 6.16	13	21	66	33	261	64.	.1
							SING YA							
Player	Year	Att	Cmp		Pct	Yd		TD_	Int	Lg	Sk	Lst	Rat	
Warren Moon Warren Moon	1991	655	404		1.7	4,69		23	21	61t	23	174	81.	
 Warren Moon Ryan Tannehill 	1990 2020	584 481	362 315		2.0 5.5	4,68		33 33	13 7	87t 75	36 24	252 173	96. 106 .	
4. Ryan Tannehill	2020	531	357		57.2	3,81 3,73		33 21	14	75 57t	47	327	89.	
5. Warren Moon	1989	464	280		0.3	3,63		23	14	55	35	267	88.	
6. Matt Hasselbeck	2011	518	319		1.6	3,57		18	14	80t	19	153	82.	
7. Warren Moon	1986	488	256		2.5	3,48		13	26	81t	41	332	62.	
8. Warren Moon	1993	520	303		8.3	3,48		21	21	80t	34	218	75.	
Marcus Mariota	2016	451	276		1.2	3,42		26	9	60	23	156	95.	
10. Steve McNair	2002	492	301		1.2	3,38		22	15	55	21	121	84.	
11. Steve McNair	2001	431	264		1.3	3,35		21	12	71t	37	251	90.	
12. Warren Moon	1984	450	259		7.6	3,33		12	14	76	47	371	76.	
13. George Blanda	1961	362	187	5	1.7	3,33	0 9.20	36	22	-	-	-	91.	.3
14. George Blanda	1964	505	262		1.9	3,28	7 6.51	17	27	-	-	-	61.	
15. Marcus Mariota	2017	453	281		2.0	3,23		13	15	75t	27	173	79.	
16. Steve McNair	1998	492	289		8.7	3,22		15	10	47	33	176	80.	
17. Steve McNair	2003	400	250		2.5	3,21		24	7	73	19	108	100.	
18. Ken Stabler	1980	457	293		4.1	3,20		13	28	79t	27	264	68.	
19. Steve McNair	2005	476	292		1.3	3,16		16	11	57	20	134	82.	
20. George Blanda	1963	423	224	5	3.0	3,00	3 7.10	24	25	-	-	-	70.	.1

ALL-TIME TEAM LEADERS BY CATEGORY

CAREER RECEPTIONS							05	A C O L I	DECE	TION	<u> </u>		
_		_	Yds	_	l m	TD	_		RECEF	_	_	۱	TD
Player 1. Ernest Givins	Years 1986-94	No 542	7,935	Avg 14.6	Lg 83t	46	Player 1. Charlie Hennigan	Year 1964	No 101	<u>Yds</u> 1,546	Avg 15.3	Lg 53	<u>TD</u> 8
Haywood Jeffires	1987-95	515	6,119	11.9	87t	47	Charlie Herlingan Haywood Jeffires	1904	100	1,181	11.8	44	7
3. Frank Wycheck (T		482	4,958	10.3	42	27	Derrick Mason	2004	96	1,168	12.2	37t	7
4. Drew Hill	1985-03	480	7,477	15.6	81t	47	Derrick Mason Derrick Mason	2004	95	1,303	13.7	50t	8
5. Derrick Mason	1903-91	453	6,114	13.5	71t	37	5. Delanie Walker	2005	94	1,088	11.6	61t	6
	1997-04	410	6.823	16.6	80t	51		2013	94	1,000	11.5	45	2
 Charlie Hennigan Ken Burrough 	1960-66	408	6,907	16.9	85t	47	Kendall Wright 7. Drew Hill	1991	94	1,079	12.3	45 61t	4
8. Delanie Walker (Ti			,	11.6		28		1991	90	913	10.1		9
		381 322	4,423	12.2	68 72	20	Haywood Jeffires 9. Tim Smith	1982	83	1,176	14.2	47 47t	6
9. Curtis Duncan	1987-93		3,935										
10. Nate Washington	2009-14	307	4,591	15.0	80t	28	10. Curtis Duncan	1992	82	954	11.6	72	1
11. Kendall Wright	2012-16	280	3,244	11.6	52t	18	Charlie Hennigan	1961	82	1,746	21.3	80	12
12. Drew Bennett	2001-06	273	4,033	14.8	55	25	12. Drew Bennett	2004	80	1,247	15.6	48t	11
13. Chris Johnson (RE	,	272	2,003	7.4	69t	8	Butch Woolfolk	1985	80	814	10.2	80t	4
14. Eddie George (RB	,	259	2,144	8.3	54	10	14. Derrick Mason	2002	79	1,012	12.8	40	5
15. Bo Scaife (TE)	2005-10	251	2,383	9.5	44	12	15. Webster Slaughter	1993	77	904	11.7	41	5
16. Corey Davis	2017-20	207	2,851	13.8	75t	11	16. Delanie Walker	2017	74	807	10.9	42	3
17. Tim Smith	1980-86	206	3,107	15.1	75t	12	Drew Hill	1990	74	1,019	13.8	57	5
18. Alvin Reed (TE)	1967-72	199	2,818	14.2	60	11	Haywood Jeffires	1990	74	1,048	14.2	87t	8
19. A.J. Brown	2019-21	185	2,995	16.2	91t	24	Nate Washington	2011	74	1,023	13.8	57	7
Webster Slaughter Lorenzo White (RE		184 184	2,236 1.674	12.2 9.1	57 69t	11 6	20. Derrick Mason	2001	73	1,128	15.5	71t	9
CAR	EER RE	CEIVIN	IG YAI	RDS			SFAS	ON RE	ECEIVIN	IG YA	RDS		
Player	Years	No	Yds	Avg	Lg	TD	Player	Year	No	Yds	Avg	Lg	TD
Ernest Givins	1986-94	542	7,935	14.6	83t	46	Charlie Hennigan	1961	82	1,746	21.3	80	12
2. Drew Hill	1985-91	480	7,477	15.6	81t	47	Charlie Hennigan	1964	101	1,546	15.3	53	8
3. Ken Burrough	1971-81	408	6,906	16.9	85t	47	3. Bill Groman	1960	72	1,473	20.5	_	12
4. Charlie Hennigan	1960-66	410	6,823	16.6	83	51	Derrick Mason	2003	95	1,303	13.7	50t	8
5. Haywood Jeffires	1987-95	515	6,119	11.9	87t	47	5. Drew Bennett	2004	80	1,247	15.6	48t	11
6. Derrick Mason	1997-04	453	6,114	13.5	71t	37	6. Haywood Jeffires	1991	100	1,181	11.8	44	7
7. Frank Wycheck	1995-03	482	4,958	10.3	42	27	7. Tim Smith	1983	83	1,176	14.2	47t	6
8. Nate Washington	2009-14	307	4,591	15.0	80t	28	8. Bill Groman	1961	50	1,175	23.5	80	17
9. Delanie Walker	2013-19	381	4,423	11.6	68	28	9. Drew Hill	1985	64	1,169	18.3	57t	9
10. Drew Bennett	2001-06	273	4.033	14.8	55t	25	10. Derrick Mason	2004	96	1,168	12.2	37t	7
11. Curtis Duncan	1987-93	322	3,935	12.2	72	20	11. Drew Hill	1988	72	1,141	15.8	57t	10
12. Chris Sanders	1995-01	177	3,285	18.6	83t	17	Tim Smith	1984	69	1,141	16.5	75t	4
13. Kendall Wright	2012-16	280	3,244	11.6	52t	18	13. Charley Frazier	1966	57	1,129	19.8	79	12
14. Tim Smith	1980-86	206	3,107	15.1	75t	12	14. Derrick Mason	2001	73	1,128	15.5	71t	9
15. Charley Frazier	1962-68	179	3,060	17.1	80	22	15. Drew Hill	1986	65	1,112	17.1	81t	5
16. A.J. Brown	2019-21	185	2,995	16.2	91t	24	16. Drew Hill	1991	90	1,112	12.3	61t	4
17. Bill Groman	1960-62	143	2,993	20.8	80	32	17. Delanie Walker	2015	94	1,109	11.6	61t	6
18. Corey Davis	2017-20	207	2,976	13.8	75t	32 11	18. Kendall Wright	2013	94	1,000	11.5	45	2
19. Alvin Reed	1967-72	199	2,818	14.2	60	11	19. A.J. Brown	2013	70	1,079	15.4	73t	11
	2009-13	157	2,450	15.6	80t	19	20. Ken Burrough	1975	53	1,073	20.1	73t 77t	8
20. Kenny Britt	2009-13	137	2,430	13.0	ουι	19	ZU. Nen bullough	1975	55	1,003	∠∪. I	111	0

CAREER SCORING

Player	Years	TD	Rush	Rec	Ret	XPM	FGM	2PT	Points
 Al Del Greco 	1991-00	0	0	0	0	322	246	0	1,060
Rob Bironas	2005-13	0	0	0	0	315	239	0	1,032
George Blanda	1960-66	4	4	0	0	301	91	0	598
Tony Zendejas	1985-90	0	0	0	0	197	117	0	548
Ryan Succop	2014-19	0	0	0	0	178	117	0	529
Eddie George	1996-03	74	64	10	0	0	0	3	450
Earl Campbell	1978-84	73	73	0	0	0	0	0	438
8. Derrick Henry	2016-21	68	65	3	0	0	0	2	412
Toni Fritsch	1977-81	0	0	0	0	149	81	0	392
10. Chris Johnson	2008-13	58	50	8	0	0	0	1	350
Skip Butler	1972-77	0	0	0	0	122	70	0	332
12. Charlie Hennigan	1960-66	51	0	51	0	0	0	0	306
13. Ken Burrough	1971-81	48	1	47	0	0	0	0	288
Ernest Givins	1986-94	48	1	46	1	0	0	0	288
Haywood Jeffires	1987-95	47	0	47	0	0	0	3	288
16. Drew Hill	1985-91	47	0	47	0	0	0	0	282
17. Derrick Mason	1997-04	40	0	37	3	0	0	1	242
18. Steve McNair	1995-05	36	36	0	0	0	0	3	222
19. Lorenzo White	1988-94	36	29	6	1	0	0	0	216
20. Billy Cannon	1960-63	35	14	20	1	0	0	1	212

ALL-TIME TEAM LEADERS BY CATEGORY

	SEASON SCORING												
Player	Year	TD	Rush	Rec	Ret	XPM	FGM	2PT	Points				
 Ryan Succop 	2017	0	0	0	0	31	35	0	136				
Al Del Greco	1998	0	0	0	0	28	36	0	136				
Rob Bironas	2007	0	0	0	0	28	35	0	133				
Al Del Greco	1996	0	0	0	0	35	32	0	131				
Rob Bironas	2008	0	0	0	0	40	29	0	127				
Al Del Greco	1993	0	0	0	0	39	29	0	126				
Gary Anderson	2003	0	0	0	0	42	27	0	123				
Rob Bironas	2011	0	0	0	0	34	29	0	121				
9. Randy Bullock	2021	0	0	0	0	42	26	0	120				
10. Rob Bironas	2009	0	0	0	0	37	27	0	118				
Al Del Greco	2000	0	0	0	0	37	27	0	118				
12. Rob Bironas	2013	0	0	0	0	41	25	0	116				
13. George Blanda	1960	4	4	0	0	46	15	0	115				
Tony Zendejas	1989	0	0	0	0	40	25	0	115				
15. Earl Campbell	1979	19	19	0	0	0	0	0	114				
Al Del Greco	1995	0	0	0	0	33	27	0	114				
Tony Zendejas	1988	0	0	0	0	48	22	0	114				
18. Al Del Greco	1997	0	0	0	0	32	27	0	113				
19. George Blanda	1961	0	0	0	0	64	16	0	112				
20. Joe Nedney	2002	0	0	0	0	36	25	0	111				

CAREER I	KICKOFF	RE	TURNS	(YAR	DS)		SEASON	I KICK	OFF R	ETURN	NS (A\	/G.)	
Player	Years	No	Yds	Avg	Lg	TD	Player	Year	No	Yds	Avg	Ĺg	TD
 Bobby Jancik 	1962-67	158	4,185	26.5	61	0	 Darius Jennings 	2018	22	698	31.7	94t	1
Derrick Mason	1997-04	156	3,496	22.4	101t	1	Ken Hall	1960	19	594	31.3	104t	1
Carl Roaches	1980-84	150	3,276	21.8	97t	2	3. Bobby Jancik	1962	24	726	30.3	61	0
Billy Johnson	1974-80	121	2,902	24.0	81t	2	Bobby Jancik	1963	45	1,317	29.3	53	0
Marc Mariani	2010-13,16	118	2,838	24.1	98t	1	Chris Carr	2008	35	984	28.1	52	0
Mel Gray	1995-97	111	2,592	23.4	88	0	Carl Roaches	1981	28	769	27.5	96t	1
Adam Jones	2005-06	63	1,648	26.2	85	0	7. Billy Johnson	1974	29	785	27.1	67	0
Zeke Moore	1967-77	64	1,618	25.3	92t	1	8. Derrick Mason	2000	42	1,132	27.0	66	0
Darius Reynaud	2012-13	68	1,595	23.5	105t	1	9. Bob Gresham	1973	27	723	26.8	103t	1
10. Willie Drewrey	1985-93	75	1,581	21.1	50	0	10. Adam Jones	2005	43	1,127	26.2	85	0
Allen Pinkett	1986-91	80	1,577	19.7	48	0	11. Linzy Cole	1971	32	834	26.1	45	0
12. Jerry LeVias	1969-70	64	1,538	24.0	87	0	12. Adam Jones	2006	20	521	26.1	70	0
13. Bobby Wade	2005-06	50	1,194	23.9	48	0	13. Bobby Jancik	1966	34	875	25.7	53	0
14. Billy Cannon	1960-63	46	1,186	25.8	88t	1	14. Steve Brown	1983	31	795	25.6	93t	1
15. Leonard Harris	1987-93	53	1,130	21.3	63	0	15. Marc Mariani	2010	60	1,530	25.5	98t	1
16. Leon Washington	2013-14	47	1,219	25.9	95	0	16. Billy Johnson	1977	25	630	25.2	76t	1
17. Chris Carr	2008	35	984	28.1	52	0	17. Alvin Haymond	1973	28	703	25.1	47	0
18. Mike Archie	1996-98	46	961	20.9	50	0	18. Jerry LeVias	1969	38	940	24.7	87	0
19. Bob Gresham	1973-74	36	903	25.1	103t	1	19. Willie Drewrey	1985	26	642	24.7	50	0
20. Willie Tullis	1981-84	38	886	23.3	95t	1	20. Zeke Moore	1968	32	787	24.6	45	0

CAREER PUNT RETURNS (YARDS)								SEASON PUNT RETURNS (AVG.)							
Player	Years	No	FC	Yds	Avg	Ĺg	TD	Player	Year	No	FC	Yds	Avg	Lg	TD
 Billy Johnson 	1974-80	155	21	2,040	13.2	87t	5	 Billy Johnson 	1977	35	8	539	15.4	87t	2
Derrick Mason	1997-04	182	94	1,590	8.7	69t	2	Billy Johnson	1975	40	1	612	15.3	83t	3
Carl Roaches	1980-84	151	31	1,095	7.3	68	0	Billy Johnson	1974	30	3	409	13.6	49	0
Marc Mariani	2010-13,16	102	57	1,054	10.3	87t	2	Darius Reynaud	2012	31	17	410	13.2	81t	2
Willie Drewrey	1985-93	104	45	771	7.4	25	0	Derrick Mason	2000	51	17	662	13.0	69t	1
Adam Jones	2005-06	63	11	712	11.3	90t	4	Adam Jones	2006	34	3	440	12.9	90t	3
Mel Gray	1995-97	69	45	652	9.4	40	0	7. Marc Mariani	2010	27	17	329	12.2	87t	1
Bobby Jancik	1962-67	67	-	647	9.7	82	1	Justin McCareins	2003	29	17	330	11.4	58t	1
Darius Reynaud	2012-13	49	25	545	11.1	81t	2	Marc Mariani	2011	46	18	490	10.7	79t	1
10. Jerry LeVias	1969-70	60	19	505	8.4	46	0	10. Billy Johnson	1976	38	9	403	10.6	46	0
11. Kenny Johnson	1986-89	73	32	488	6.7	26	0	11. Mel Gray	1995	30	20	303	10.1	20	0
12. Adoree' Jackson	2017-20	53	19	464	8.8	46	0	12. Chris Carr	2008	32	20	323	10.1	44	0
13. Justin McCareins	2001-08	37	21	403	10.9	58t	1	13. Chester Rogers	2021	30	20	293	9.8	55	0
14. Ernest Givins	1986-94	56	-	397	7.1	78t	1	14. Chris Davis	2007	31	12	293	9.5	39	0
15. Larry Carwell	1967-68	36	6	381	10.6	54	0	15. Adam Jones	2005	29	8	272	9.4	52t	1
Dexter McCluster	2014-15	46	29	372	8.1	48	0	16. Mel Gray	1996	22	15	205	9.3	40	0
17. Fred Glick	1961-66	44	-	326	7.4	-	0	Adoree' Jackson	2018	16	9	148	9.3	26	0
18. Chris Carr	2008	32	20	323	10.1	44	0	18. Dexter McCluster	2015	24	15	217	9.0	37	0
19. Chris Davis	2007-08	33	13	299	9.1	39	0	19. Fred Glick	1963	19	-	171	9.0	22	0
20. Chester Rogers	2021	30	20	293	9.8	55	0	20. Willie Drewrey	1985	24	10	215	9.0	23	0

ALL-TIME TEAM LEADERS BY CATEGORY

	CAREER PUNTING (PUNTS)											
Player	Years	Punt	Blk	Yds	Avg	TB	In20	Lg	NetAvg			
1. Brett Kern	2009-21	923	5	42,333	45.9	48	373	79	40.8			
Craig Hentrich	1998-09	861	1	36,926	42.9	95	295	78	37.2			
3. Jim Norton	1960-68	522	7	21,961	42.1	-	-	79	-			
 Cliff Parsley 	1977-82	431	3	17,136	39.8	33	85	62	32.3			
Dan Pastorini	1971-79	316	1	12,530	39.7	-	-	74	-			
Greg Montgomery	1988-93	310	6	13,529	43.6	35	74	77	36.6			
Lee Johnson	1985-87	212	0	8,739	41.2	20	53	66	35.1			
8. John James	1982-84	198	1	7,878	39.8	15	36	56	32.4			
Rich Camarillo	1994-95	173	1	7,280	42.1	17	61	60	35.7			
10. Reggie Roby	1996-97	140	1	6,022	43.0	8	50	68	36.7			

SEASON PUNTING (AVERAGE)

Player	Year	Punt	Blk	Yds	Avg	TB	In20	Lg	NetAvg
1. Brett Kern	2017	75	0	3,728	49.7	5	28	74	44.6
2. Brett Kern	2012	81	2	3,855	47.6	5	30	71	40.4
3. Brett Kern	2015	88	0	4,175	47.4	1	34	61	40.3
Craig Hentrich	1998	69	0	3,258	47.2	11	18	71	39.2
5. Brett Kern	2019	78	0	3,672	47.1	2	37	70	43.1
Brett Kern	2018	74	1	3,483	47.1	3	39	62	41.7
Greg Montgomery	1992	53	2	2,487	46.9	9	14	66	37.3
8. Brett Kern	2014	88	1	4,118	46.8	7	28	79	40.8
9. Brett Kern	2020	37	0	1,695	45.8	3	22	66	41.5
10. Greg Montgomery	1993	54	0	2,462	45.6	5	13	77	39.1

CAREER INTERCEPTIONS												
Player	Years	No	Yds	Avg	Lg	TD						
1. Jim Norton	1960-68	45	592	13.2	56	1						
2. Cris Dishman	1988-96	31	348	11.2	43	1						
Fred Glick	1961-66	30	390	13.0	45	1						
Tony Banfield	1960-65	27	224	8.3	58	0						
W.K. Hicks	1964-69	27	457	16.9	62	0						
Darryll Lewis	1991-98	27	540	20.0	98t	5						
Mike Reinfeldt	1976-83	26	375	14.4	39	0						
Michael Griffin	2007-15	25	328	13.1	83t	1						
Ken Houston	1967-72	25	650	26.0	78	9						
10. Zeke Moore	1967-77	24	444	18.5	74	2						
11. Kevin Byard	2016-21	23	276	12.0	33	1						
Willie Alexander	1971-79	23	379	16.5	95t	1						
Samari Rolle	1998-04	23	349	15.2	81t	1						
14. Marcus Robertson	1991-00	22	428	19.5	69	0						
15. Gregg Bingham	1973-84	21	279	13.3	54	0						
16. Keith Bulluck	2000-09	19	192	10.1	35	1						
Miller Farr	1967-69	19	416	21.9	67	5						
18. Steve Brown	1983-90	18	264	14.7	44t	1						
19. Andre Dyson	2001-04	16	260	16.3	51t	3						
Bubba McDowell	1989-94	16	190	11.9	26t	1						
Chris Hope	2006-11	16	266	16.6	61t	1						

SEA	SON	INTER	CEPT	IONS		
Player	Year	No	Yds	Avg	Lg	TD
Fred Glick	1963	12	180	15.0	45	1
Mike Reinfeldt	1979	12	205	17.1	39	0
Miller Farr	1967	10	264	26.4	67	3
4. W.K. Hicks	1965	9	156	17.3	31	0
Ken Houston	1971	9	220	24.4	48t	4
Jim Norton	1961	9	150	16.7	36	0
7. Kevin Byard	2017	8	130	16.3	33	0
Tony Banfield	1961	8	136	17.0	58	0
Pete Jaquess	1964	8	141	17.6	98t	1
Richard Johnson	1990	8	100	12.5	35	1
Jim Norton	1962	8	75	9.4	36	0
12. Tony Banfield	1963	7	21	3.0	14	0
Michael Griffin	2008	7	172	24.6	83t	1
Jim Norton	1965	7	52	7.4	18	0
Marcus Robertson	1993	7	137	19.6	69	0
Samari Rolle	2000	7	140	20.0	81t	1
Jack Tatum	1980	7	100	14.3	35	0
18.(15 tied with 6)						

	CAREER SA	CKS
Player	Years	No
 Elvin Bethea 	1968-83	105.0
Ray Childress	1985-95	75.5
Jesse Baker	1979-87	66.0
William Fuller	1986-93	59.0
Sean Jones	1988-93	57.5
Jevon Kearse	1999-03, 08-09	52.0
7. Jurrell Casey	2011-19	51.0
8. Robert Brazile	1975-84	48.0
9. Ted Washington	1973-82	45.0
10. Derrick Morgan	2010-18	44.5
11. Kyle Vanden Bosch	2005-09	38.5
12. Harold Landry III	2018-21	31.0
Curley Culp	1974-80	31.0

		SEASON	SACKS
Pla	ayer	Year	No
1.	Elvin Bethea	1973	17.0
2.	Jesse Baker	1979	15.5
3.	William Fuller	1991	15.0
4.	Elvin Bethea	1976	14.5
	Jevon Kearse	1999	14.5
6.	Elvin Bethea	1971	13.0
	Ray Childress	1992	13.0
	Sean Jones	1993	13.0
9.	Jason Babin	2010	12.5
	Sean Jones	1990	12.5
	Kyle Vanden Bosch	2005	12.5

ALL-TIME TEAM LEADERS BY CATEGORY

CAREER TACKLES (SINCE 1974)

SEASON TACKLES (SINCE 1974)

	CAILLI	IACKELS	
Play	er	Years	No
1. G	Gregg Bingham	1973-84	1,970
2. R	Robert Brazile	1975-84	1,281
3. K	eith Bulluck	2000-09	1,265
4. N	lichael Griffin	2007-15	912
5. T	ed Washington	1973-82	907
6. A	I Smith	1987-96	877
7. J	ohn Grimsley	1984-90	836
8. B	laine Bishop	1993-01	788
9. R	Ray Childress	1985-95	784
10.S	steve Kiner	1974-78	738

OLAGOII	IACKELS	(01140
Player	Year	` No
Gregg Bingham	1978	223
Gregg Bingham	1980	212
Gregg Bingham	1974	206
Gregg Bingham	1979	203
John Grimsley	1986	199
Robert Abraham	1984	198
Gregg Bingham	1976	191
Gregg Bingham	1977	190
Gregg Bingham	1975	185
Robert Brazile	1978	185

				Y	EAR-E	Y-YE	AR LI	EADERS							
		RUS	HING				Year	Player	At		Yds	Avg	L		TD
Year	Player	Att	Yds	Avg	Lg	TD	2014	Bishop Sankey	152		569	3.7	2.		2
1960	Billy Cannon	152	644	4.2	 39	1	2015	Antonio Andrews	143	3	520	3.6	3	8	3
1961	Billy Cannon	200	948	4.7	61t	6	2016	DeMarco Murray	293	3 1,	287	4.4	75		9
1962	Charles Tolar	244	1,012	4.1	25	7	2017	Derrick Henry	176	6	744	4.2	75	it	5
1963	Charles Tolar	194	659	3.4	33	3	2018	Derrick Henry	215	51,	059	4.9	99	t	12
1964	Sid Blanks	145	756	5.2	91t	6	2019	Derrick Henry	303	31,	540	5.1	74	t	16
1965	Ode Burrell	130	528	4.1	63	3	2020	Derrick Henry	378	3 2,	027	5.4	94	t	17
1966	Ode Burrell	122	406	3.3	45	0	2021	Derrick Henry	219)	937	4.3	76	t	10
1967	Hoyle Granger	236	1,194	5.1	67t	6									
1968	Hoyle Granger	202	848	4.2	47	7			PΔ	SSI	NG				
1969	Hoyle Granger	186	740	4.0	23	3	Year	Player		Cmp	Yds	Pct	TD	Int	Avg
1970	Joe Dawkins	124	517	4.2	49t	2	1960	George Blanda	363	169	2,413	46.6	24	22	6.7
1971	Robert Holmes	112	323	2.9	31	4	1961	George Blanda	362	187	3,330	51.7	36	22	9.2
1972	Fred Willis	134	461	3.4	43	0	1962	George Blanda	418	197	2,810	47.1	27	42	6.7
1973	Fred Willis	171	579	3.4	25	4	1963	George Blanda	423	224	3,003	52.9	24	25	7.0
1974	Willie Rodgers	122	413	3.4	20	5	1963	George Blanda	505	262	3,282	52.9 51.9	17	27	6.4
1975	Ronnie Coleman	175	790	4.5	46t	5	1965	George Blanda	442	186	2,542	42.1	20	30	5.8
1976	Ronnie Coleman	171	684	4.0	39	2	1966	George Blanda	271	122	1,764	45.0	17	21	6.4
1977	Ronnie Coleman	185	660	3.6	22	5	1967	Pete Beathard	231	94	1,704	40.7	9	14	4.8
1978	Earl Campbell	302	1,450	4.8	81t	13	1968	Pete Beathard	223		,			16	6.9
1979	Earl Campbell	368	1,697	4.6	61t	19	1966		223 370	105	1,559	47.1	7 10	21	6.4
1980	Earl Campbell	373	1,934	5.2	55t	13		Pete Beathard		180	2,455	48.6			5.9
1981	Earl Campbell	361	1,376	3.9	43	10	1970 1971	Charley Johnson	281 <i>270</i>	144	1,652	51.2	7 7	12 21	6.3
1982	Earl Campbell	157	538	3.4	22	2	1971	Dan Pastorini	299	127	<i>1,702</i> 1,711	47.0	7		5.7
1983	Earl Campbell	322	1,301	4.0	42	12	1972	Dan Pastorini	299	144	,	48.2		11 17	5. <i>1</i>
1984	Larry Moriarty	189	785	4.2	51	6	1973	Dan Pastorini	290 247	154	1,482	53.1	5 10	10	6.4
1985	Mike Rozier	133	462	3.5	30	8		Dan Pastorini		140	1,571	56.7			6.0
1986	Mike Rozier	199	662	3.3	19t	4	1975 1976	Dan Pastorini	342 309	163	2,053	47.7	14 10	16 10	5.7
1987	Mike Rozier	229	957	4.2	41	3	1976	Dan Pastorini		167	1,785	53.5		18	6.2
1988	Mike Rozier	251	1,002	4.0	28	10	1977	Dan Pastorini	319 368	169	1,987	53.0	13 16		6.7
1989	Alonzo Highsmith	128	531	4.1	25	4	1978	Dan Pastorini	324	199 163	2,473 2,090	54.1	14	17 18	6.5
1990	Lorenzo White	168	702	4.2	22	8		Dan Pastorini			,	50.3			
1991	Allen Pinkett	171	720	4.2	32	9	1980	Ken Stabler	454	293	3,202	64.5	13	28 18	7.0 6.9
1992	Lorenzo White	265	1,226	4.6	44	7	1981	Ken Stabler	285	165	1,988 877	57.9	14	6	7.0
1993	Gary Brown	195	1,002	5.1	26	6	1982	Archie Manning	125	66		52.8	6		
1994	Lorenzo White	191	757	4.0	33	3	1983 <i>1984</i>	Oliver Luck Warren Moon	217	124 259	1,375	57.1	8 12	13 <i>14</i>	6.3 <i>7.4</i>
1995	Rodney Thomas	251	947	3.8	74t	5			450 277		3,338	57.6	15		7.4
1996	Eddie George	335	1.368	4.1	76	8	1985	Warren Moon	377 488	200	2,709	53.1	13	19 26	
1997	Eddie George	357	1,399	3.9	30	6	1986	Warren Moon	400 368	256	3,489	52.5	21	18	7.2 7.6
1998	Eddie George	348	1,294	3.7	37t	5	1987 1988	Warren Moon	294	184	2,806	50.0	21 17	8	
1999	Eddie George	320	1,304	4.1	40	9		Warren Moon	294 464	160 280	2,327	54.4	23	0 14	7.9 7.8
2000	Eddie George	403	1,509	3.7	35t	14	1989	Warren Moon			3,631	60.3			
2001	Eddie George	315	939	3.0	27	5	1990	Warren Moon	584	362	4,689	62.0	33 23	13 21	8.0
2002	Eddie George	343	1,165	3.4	35	12	1991	Warren Moon	655	404	4,690	61.7			7.2
2002	Eddie George	312	1,103	3.3	27	5	1992	Warren Moon	346	224	2,521	64.7	18	12	7.3
2003	Chris Brown	220	1,067	4.9	52	6	1993	Warren Moon	520	303	3,485	58.3	21	21	6.7
2005	Chris Brown	224	851	3.8	38t	5	1994	Billy Joe Tolliver	240	121	1,287	50.4	6	7	5.4
2006	Travis Henry	270	1,211	4.5	70t	7	1995	Chris Chandler	356	225	2,460	63.2	17	10	6.9
2007	LenDale White	303	1,110	3.7	28	7	1996	Chris Chandler	320	184	2,099	57.5	16	11	6.6
2007	Chris Johnson	251	1,110	4.9	66t	9	1997	Steve McNair	415	216	2,665	52.0	14	13	6.4
2008			2,006		91t	14	1998	Steve McNair	492	289	3,228	58.7	15	10	6.5
2009	Chris Johnson Chris Johnson	358 316	1,364	5.6 4.3	76t	11	1999	Steve McNair	331	187	2,179	56.5	12	8	6.6
2010		262	1,364		48t		2000	Steve McNair	396	248	2,847	62.6	15	13	7.2
	Chris Johnson			4.0		4	2001	Steve McNair	431	264	3,350	61.3	21	12	7.8
2012	Chris Johnson	276	1,243	4.5	94t	6	2002	Steve McNair	492	301	3,387	61.2	22	15	6.9
2013	Chris Johnson	279	1,077	3.9	30t	6	2003	Steve McNair	400	250	3,215	62.5	24	7	8.0

YEAR-BY-YEAR LEADERS **Player** Cmp Yds Pct TD Year **Player** No Yds TD Year Att Int Avg Avg Lg 2,486 61.1 7.0 Drew Bennett 16.0 Billy Volek Steve McNair 3,161 61.3 6.6 Justin Gage 13.6 Vince Young 2,199 51.5 Roydell Williams 6.2 13.1 Vince Young 2,546 62.3 6.7 Bo Scaife (TE) 9.7 Kerry Collins 2,676 58.3 Chris Johnson (RB) 69t 6.5 10.1 Vince Young 1,879 58.7 7.3 Chris Johnson (RB) 5.6 Kerry Collins 1,823 57.6 6.6 Nate Washington 1,023 13.8 6.9 Kendall Wright Matt Hasselbeck 3,571 61.6 9.8 Jake Locker 2,176 56.4 6.9 Kendall Wright 1,079 11.5 Ryan Fitzpatrick 2,454 62.0 7.0 Delanie Walker 14 1 Zach Mettenberger 1,412 59.8 7.9 Delanie Walker 1,088 11.6 61t Marcus Mariota 2,818 62.2 7.6 Rishard Matthews 14.5 Marcus Mariota 3,426 61.2 7.6 Delanie Walker 12.3 Marcus Mariota 3.232 62.0 7.1 Delanie Walker 10.9 Marcus Mariota 2,528 68.9 7.6 Corev Davis 13.7 **Rvan Tannehill** 2,742 70.3 9.6 A.J. Brown 1,051 20.2 91t Ryan Tannehill 3,819 65.5 7.9 A.J. Brown 1,075 15.4 73t Ryan Tannehill 3,734 67.2 7.0 A.J. Brown 13.8 57t RECEIVING SCORING <u>Year</u> Player No Yds TD Year **Player** TD PAT FG Tot Avg Lg Bill Groman 1.473 20.5 80t George Blanda Charlie Hennigan 1,746 21.3 80t George Blanda 75t Charlie Hennigan 16.1 George Blanda Charlie Hennigan 1,051 17.2 83t George Blanda Charlie Hennigan 1,546 15.3 53t George Blanda Ode Burrell (RB) 11 8 52t George Blanda Charles Frazier 1,129 19.8 79t George Blanda Hoyle Granger (RB) 9.6 John Wittenborn Alvin Reed (TE) 16.2 Wavne Walker Alvin Reed (TE) 13.0 Roy Gerela 12.9 Roy Gerela Alvin Reed (TE) Mark Moseley Jim Beirne 14.5 Fred Willis (RB) 6.6 Skip Butler Fred Willis (RB) 6.5 Skip Butler Ken Burrough 13 7 Skip Butler Ken Burrough 1,063 20.1 77t Skip Butler Ken Burrough 18.2 Skip Butler Ken Burrough 19.0 85t Toni Fritsch Earl Campbell (RB) Ken Burrough 13.3 Ken Burrough 18.8 55t Earl Campbell (RB) Mike Barber (TE) 12.1 79t Toni Fritsch 71t Ken Burrough 16.7 Toni Fritsch Dave Casper (TE) 15.9 Dave Casper (TE) Tim Smith 1,176 14.2 47t Florian Kempf Tim Smith 1,141 16.5 75t Joe Cooper Butch Woolfolk (RB) 10.2 80t Tony Zendejas Drew Hill 1,112 17.1 81t Tony Zendejas **Ernest Givins** Tony Zendejas 17.6 83t Drew Hill Tony Zendejas 1,141 15.8 57t Drew Hill 14.2 Tony Zendejas Havwood Jeffires 1.048 14.2 87t Lorenzo White (RB) Drew Hill 1,019 13.8 Ian Howfield Al Del Greco Haywood Jeffires 1,181 11.8 Haywood Jeffires 10.1 Al Del Greco Webster Slaughter 11.7 Al Del Greco Webster Slaughter Al Del Greco Haywood Jeffires 11.5 Al Del Greco Haywood Jeffires 11.2 35t Al Del Greco Frank Wycheck (TE) Al Del Greco n Frank Wycheck (TE) 11.9 Al Del Greco Frank Wycheck (TE) 11.0 Al Del Greco Frank Wycheck (TE) 9.3 Joe Nedney Frank Wycheck (TE) 9.1 Joe Nedney 15.5 Derrick Mason 1,128 71t Gary Anderson Gary Anderson Derrick Mason 1,012 12.8 Derrick Mason 1,303 13.7 50t Rob Bironas 1,168 37t Rob Bironas n Derrick Mason **Drew Bennett** 12.7 55t Rob Bironas

				`	YEAR-E	3Y-YE	AR L	EADERS					
Year	Plaver	TD	PAT	FG	Tot		Year	Player	No	Yds	Avq	Lg	TD
2008	Rob Bironas	0	40	29	127		2011	Marc Mariani	32	748	23.4	49	0
2009	Rob Bironas	0	37	27	118		2012	Darius Reynaud	53	1,240	23.4	105t	1
2010	Rob Bironas	0	38	24	110		2013	Leon Washington	16	481	30.1	95	0
2011	Rob Bironas	0	34	29	121		2014	Leon Washington	31	738	23.8	52	0
2012	Rob Bironas	0	35	25	110		2015	Dexter McCluster	13	285	21.9	32	0
2013	Rob Bironas	0	41	25	116		2016	Marc Mariani	26	560	21.5	37	0
2014	Ryan Succop	0	27	19	84		2017	Adoree' Jackson	25	578	23.1	57	0
2015 2016	Ryan Succop Ryan Succop	0 0	29 39	14 22	71 105		2018 2019	Darius Jennings Kalif Raymond	22 18	698 403	31.7 22.4	94t 45	1 0
2017	Ryan Succop	0	31	35	136		2019	Kalif Raymond	15	275	18.3	30	0
2018	Ryan Succop	0	28	26	106		2021	Chester Rogers	14	282	20.1	37	0
2019	Derrick Henry	18	0	0	108			3					
2020	Derrick Henry	17	0	0	104			Pl	JNT R	ETURI	NS		
2021	Randy Bullock	0	42	26	120		Year	Player	No	Yds	Avg	Lg	TD
	KIC	KOFF	RETU	RNS			<i>1960</i> 1961	Billy Cannon Billy Cannon	<i>4</i> 9	96 70	24.0 7.8	<i>51</i> 20	<i>0</i> 0
Year	Player	No	Yds	Avg	Lg	TD	1962	Bobby Jancik	14	164	11.7	21	0
1960	Ken Hall	19	594	31.3	104t	1	1963	Bobby Jancik	13	145	11.2	56	0
1961	Billy Cannon	18	439	24.4	47	0	1964	Bobby Jancik	14	220	15.7	82t	1
1962	Bobby Jancik	24	726	30.3	61	0	1965	Bobby Jancik	12	85	7.1	25	0
1963	Bobby Jancik	45	1,315	29.3	53	0	1966	Ode Burrell	8	76	9.5	29	0
1964 1965	Ode Burrell	17	449	26.4	93t	1	1967	Larry Carwell	9	154	17.1 8.1	54	0
1966	Bobby Jancik Bobby Jancik	18 34	430 875	23.9 25.7	43 53	0 0	1968 1969	Sid Blanks Jerry LeVias	22 35	179 292	6. I 8.3	39 46	0
1967	Zeke Moore	14	405	28.9	92	1	1970	Jerry LeVias	25	213	8.5	33	0
1968	Zeke Moore	32	787	24.6	45	0	1971	Linzy Cole	14	107	7.6	31	0
1969	Jerry LeVias	38	940	24.7	87	0	1972	Ken Houston	25	148	5.9	33	0
1970	Jerry LeVias	26	598	23.0	37	0	1973	Jeff Severson	16	126	7.9	74	0
1971	Linzy Cole	32	834	26.1	45	0	1974	Billy Johnson	30	409	13.6	49	0
1972	Willie Rodgers	17	335	19.7	31	0	1975	Billy Johnson	40	612	15.3	83t	3
1973 <i>1974</i>	Bob Gresham	27	723	26.8	103t <i>67</i>	1	1976 1977	Billy Johnson	39	397	10.2 15.4	46 87t	0
1974	Billy Johnson Billy Johnson	29 33	<i>785</i> 798	27.1 24.2	87 81t	<i>0</i> 1	1977	Billy Johnson Ronnie Coleman	35 16	539 142	8.9	32	2
1976	Billy Johnson	26	579	22.2	53	0	1979	Richard Ellender	31	203	6.5	36	0
1977	Billy Johnson	25	630	25.2	76t	1	1980	Carl Roaches	47	384	8.2	68	0
1978	Johnnie Dirden	32	780	24.4	60	0	1981	Carl Roaches	39	296	7.6	40	0
1979	Richard Ellender	24	514	21.4	35	0	1982	Carl Roaches	19	104	5.5	25	0
1980	Carl Roaches	37	746	20.2	46	0	1983	Carl Roaches	20	159	8.0	23	0
1981	Carl Roaches	28	769	27.5	96t	1	1984	Carl Roaches	26	152	5.8	18	0
1982 <i>198</i> 3	Carl Roaches Steve Brown	21 31	441 <i>7</i> 95	21.0 25.6	45 93t	0 1	<i>1985</i> 1986	Willie Drewrey Willie Drewrey	2 <i>4</i> 25	215 262	9.0 7.7	23 25	<i>0</i> 0
1984	Carl Roaches	30	679	22.6	49	0	1987	Kenny Johnson	24	196	8.2	26	0
1985	Willie Drewrey	26	642	24.7	52	Ö	1988	Kenny Johnson	30	170	5.7	16	0
1986	Willie Drewrey	25	500	20.0	32	0	1989	Kenny Johnson	19	122	6.4	19	0
	Allen Pinkett	26	519	20.0	48	0	1990	Gerald McNeil	30	172	5.7	26	0
1987	Curtis Duncan	28	546	19.5	62	0	1991	Pat Coleman	22	138	6.3	24	0
1988	Leonard Harris	34	678	19.9	56	0	1992	Webster Slaughter	20	142	7.1	20	0
1989 1990	Kenny Johnson Gerald McNeil	21 27	372 551	17.7 20.4	39 64	0 0	1993 1994	Willie Drewrey Ernest Givins	41 37	275 210	6.7 5.7	18 78t	0 1
1991	Allen Pinkett	26	508	19.5	41	0	1995	Mel Gray	30	303	10.1	20	0
1992	Pat Coleman	14	290	20.7	28	0	1996	Mel Gray	22	205	9.3	40	0
1993	Willie Drewrey	15	293	19.5	34	0	1997	Mel Gray	17	144	8.5	30	0
1994	Todd McNair	23	481	20.9	44	0	1998	Derrick Mason	31	228	7.4	25	0
1995	Mel Gray	53	1,183	22.3	54	0	1999	Derrick Mason	26	225	8.7	65t	1
1996	Mel Gray	50	1,224	24.5	88 54	0	2000	Derrick Mason	51	662	13.0	69t	1
<i>1997</i> 1998	Derrick Mason Mike Archie	26 42	<i>551</i> 913	21.2 21.7	<i>54</i> 50	<i>0</i> 0	2001 2002	Derrick Mason John Simon	20 13	128 <i>113</i>	6.4 <i>8.7</i>	20 30	0 <i>0</i>
1999	Derrick Mason	41	805	19.6	41	0	2002	Justin McCareins	29	330	11.4	58t	1
2000	Derrick Mason	42	1,132	27.0	66	0	2004	Derrick Mason	24	93	3.9	13	0
2001	Derrick Mason	34	748	22.0	101t	1	2005	Pacman Jones	29	272	9.4	52t	1
2002	John Simon	20	371	18.6	29	0	2006	Pacman Jones	34	440	12.9	90t	3
2003	Jake Schifino	35	703	20.1	39	0	2007	Chris Davis	31	293	9.5	39	0
2004	Jason McAddley	38	849	22.3	45	0	2008	Chris Carr	32	323	10.1	44	0
2005	Pacman Jones	<i>4</i> 3	1,127 1 104	26.2	85 49	<i>0</i> 0	2009	Alvin Pearman	11 27	112	10.2	18 97t	0 1
2006 2007	Bobby Wade Michael Griffin	50 18	1,194 <i>4</i> 22	23.9 23.4	48 <i>48</i>	0	2010 2011	<i>Marc Mariani</i> Marc Mariani	27 46	329 490	<i>12.2</i> 10.7	<i>87t</i> 79t	1
2007	Chris Carr	35	984	28.1	52	0	2011	Darius Reynaud	31	410	13.2	81t	2
2009	Kenny Britt	24	523	21.8	56	0	2013	Darius Reynaud	18	135	7.5	35	0
2010	Marc Mariani	60	1,530	25.5	98t	1	2014	Dexter McCluster	22	155	7.0	48	0
							1						

				Y	EAR-B	Y-YE	AR L	EADERS					
Year	Player	No	Yds	Avg	Lg	TD	Year	Player	No	Yds	Avq	Lq	TD
2015	Dexter McCluster	24	217	9.0	37	0	2008	Michael Griffin (S)	7	172	24.6	83t	1
2016	Marc Mariani	29	235	8.1	18	0	2009	Cortland Finnegan (CB)	5	194	38.8	80	1
2017	Adoree' Jackson	34	290	8.5	46	0	2010	Michael Griffin (S)	4	50	12.5	28	0
2018	Adoree' Jackson	16	148	9.3	26	0	2011	Michael Griffin (S)	2	0	0.0	0	0
2019	Adam Humphries	12	78	6.5	21	0		Jason McCourty (CB)	2	52	26.0	30	0
2020	Kalif Raymond	23	208	9.0	40	0	2012	Michael Griffin (S)	4	59	14.8	33	0
2021	Chester Rogers	30	293	9.8	55	0	0010	Jason McCourty (CB)	4	29	7.3	28	0
							2013 2014	Alterraun Verner (CB) Jason McCourty (CB)	5 3	68 0	13.6 0.0	34 0	1 0
			PTION				2014	Zach Brown (LB)	2	45	22.5	45	0
Year	Player	No	Yds	Avg	Lg	TD	2010	Coty Sensabaugh (CB)	2	42	21.0	26t	1
1960	Mark Johnston (CB)	4	42	10.5	33	0	2016	Perrish Cox (CB)	3	3	1.0	3	0
	Dennit Morris (LB) Julian Spence (S)	4 4	32 5	8.0 1.3	26 5	0 0	2017	Kevin Byard (S)	8	130	16.3	33	0
1961	Jim Norton (S)	9	150	16.7	36	0	2018	Kevin Byard (S)	4	1	0.3	1	0
1962	Jim Norton (S)	8	75	9.4	36	0	2019	Kevin Byard (S)	5	79	15.8	28	0
1963	Fred Glick (S)	12	180	15.0	40	1	2020	Malcolm Butler (CB)	4	111	27.8	68	0
1964	Pete Jaquess (CB)	8	141	17.6	98t	1	2021	Amani Hooker (S) Kevin Byard (S)	4 5	11 66	2.8 13.2	6 24t	0 1
1965	W.K. Hicks (CB)	9	156	17.3	31	0	2021	Reviii Byaiu (3)	3	00	13.2	241	'
1966	Jim Norton (S)	4	125	31.3	56	0				VC.			
1067	Fred Glick (S)	4	47	11.8	41	0	Vaar		SAC				
1967 1968	Miller Farr (CB) Ken Houston (S)	10 5	264 160	26.4 32.0	67 66t	3 2	<u>Year</u> 1960	Player Don Floyd (DE)		Total 4			
1969	Miller Farr (CB)	6	48	8.0	35	0	1961	Doug Cline (LB)		6			
1970	Zeke Moore (CB)	6	85	14.2	32	0	1962	Ed Husmann (DT)		10			
1971	Ken Houston (S)	9	220	24.4	48t	4	1963	Ed Husmann (DT)		5			
1972	Bob Atkins (S)	2	37	18.5	34	0		Gary Cutsinger (DE)		5			
	John Charles (S)	2	6	3.0	6	0	1964	Ed Husmann (DT)		4			
1973	Guy Roberts (LB)	4	55	13.8	27	0		Don Floyd (DE)		4			
	Jeff Severson (S)	4	24	6.0	19	0	1965	Gary Cutsinger (DE)		7			
1974	Bob Atkins (S)	6	85 127	14.2	36	0	1966	Gary Cutsinger (DE)		5 6			
1975 1976	Zeke Moore (CB) C.L. Whittington (S)	5 5	137 103	27.4 20.6	74 50	0	1967 1968	George Rice (DT) Pat Holmes (DE)		6			
1977	Mike Reinfeldt (S)	5	78	15.6	30	0	1969	Elvin Bethea (DE)		14			
1978	Willie Alexander (CB)	5	51	10.2	29	0	1970	Elvin Bethea (DE)		9.5			
1979	Mike Reinfeldt (S)	12	205	17.1	39	0	1971	Elvin Bethea (DE)		13			
1980	Jack Tatum (S)	7	100	14.3	35	0	1972	Mike Tilleman (DT)		12			
1981	Greg Stemrick (CB)	3	94	31.3	38	0	1973	Elvin Bethea (DE)		17			
4000	Carter Hartwig (DB)	3	78	26.0	36	0	1974	Ted Washington (LB)		11			
1982	Robert Brazile (LB) Gregg Bingham (LB)	1 1	31 8	31.0 8.0	31 8	0	1975 1976	Curly Culp (DT) Elvin Bethea (DE)		11.5 14.5			
	Vernon Perry (S)	1	8	8.0	8	0	1977	James Young (DE)		7.5			
1983	Willie Tullis (DB)	5	65	13.0	44	0	1978	Elvin Bethea (DE)		8			
1984	Willie Tullis (DB)	4	48	12.0	22	0	1979	Jesse Baker (DE)		15.5			
1985	Steve Brown (CB)	5	41	8.2	22	0	1980	Mike Stensrud (DE)		7			
1986	Allen Lyday (S)	3	24	8.0	24	0	1981	Jesse Baker (DE)		10			
400=	Patrick Allen (CB)	3	20	6.7	18	0	1982	Jesse Baker (DE)		7.5			
1987	Keith Bostic (S)	6	-14	-2.3	7	0	1983	Jesse Baker (DE)		5.5			
1988 1989	Jeff Donaldson (S) Steve Brown (CB)	4 5	29 54	7.3 10.8	23 41	0	1984 1985	Jesse Baker (DE) Jesse Baker (DE)		11 5.5			
1990	Richard Johnson (CB)		100	12.5	35	1	1986	Ray Childress (DE)		5			
1991	Cris Dishman (CB)	6	61	10.2	43	0	1987	Ray Childress (DE)		6			
1992	Jerry Gray (CB)	6	24	4.0	22	0	1988	Ray Childress (DE)		8.5			
1993	Marcus Robertson (S)		137	19.6	69	0		William Fuller (DE)		8.5			
1994	Darryll Lewis (CB)	5	57	11.4	20	0	1989	Ray Childress (DE)		8.5			
1995	Darryll Lewis (CB)	6	145	24.2	98t	1	1990	Sean Jones (DE)		12.5			
1996	Darryll Lewis (CB)	5	103	20.6	53	1	1991	William Fuller (DE)		15			
1997	Darryll Lewis (CB) Marcus Robertson (S)	5 5	115 127	23.0 25.4	47t 48	1 0	1992 1993	Ray Childress (DE) Sean Jones (DE)		13 13			
1998	Darryll Lewis (CB)	4	40	10.0	33	0	1993	Lamar Lathon (DE)		8.5			
1999	Samari Rolle (CB)	4	65	16.3	30	0	1995	Anthony Cook (DE)		4.5			
2000	Samari Rolle (CB)	7	140	20.0	81t	1		Henry Ford (DE)		4.5			
2001	Andre Dyson (CB)	3	36	12.0	36	0	1996	Anthony Cook (DE)		7.5			
	Samari Rolle (CB)	3	3	1.0	3	0	1997	Kenny Holmes (DE)		7			
2002	Lance Schulters (S)	6	56	9.3	28	0		Gary Walker (DT)		7			
2003	Samari Rolle (CB)	6	141	23.5	52	0	1998	Lonnie Marts (LB)		4			
2004	Andre Dyson (CB)	6	135	22.5	44	0	1999	Jevon Kearse (DE)		14.5			
2005 2006	Reynaldo Hill (CB) Chris Hope (S)	3 5	<i>88</i> 105	29.3 21.0	<i>52t</i> 61t	<i>1</i> 1	2000 2001	Jevon Kearse (DE) Jevon Kearse (DE)		11.5 10.0			
2007	Keith Bulluck (LB)	5	63	12.6	35	0	2001	Kevin Carter (DE)		10.0			
_001	Zanaon (LD)	•	30	0	50	J	-002	54.67 (51)					

YEAR-BY-YEAR LEADERS

0000	(DE)	0.5	
2003	Jevon Kearse (DE)	9.5	
2004	Kevin Carter (DE)	6.0	
2005	Kyle Vanden Bosch (DE)	12.5	
2006	Kyle Vanden Bosch (DE)	6.5	
2007	Kyle Vanden Bosch (DE)	12	
2008	Albert Haynesworth (DT)	8.5	
2009	Jacob Ford (DE)	5.5	
2010	Jason Babin (DE)	12.5	
2011	Karl Klug (DT)	7.0	
2012	Derrick Morgan (DE)	6.5	
2013	Jurrell Casey (DT)	10.5	
2014	Derrick Morgan (OLB)	6.5	
2015	Jurrell Casey (DT)	7.0	
	Brian Orakpo (OLB)	7.0	
2016	Brian Orakpo (OLB)	10.5	
2017	Derrick Morgan (OLB)	7.5	
2018	Jurrell Casey (DT)	7.0	
2019	Harold Landry III (OLB)	9.0	
2020	Harold Landry III (OLB)	5.5	
2021	Harold Landry III (OLB)	12.0	
	- , ,		

TACKLES (SINCE 1974)

Year	Player	Solo	Assist	Total	
1974	Gregg Bingham (LB)	128	78	206	
1975	Gregg Bingham (LB)	110	75	185	
1976	Gregg Bingham (LB)	100	91	191	
1977	Gregg Bingham (LB)	95	95	190	
1978	Gregg Bingham (LB)	109	114	223	
1979	Gregg Bingham (LB)	100	103	203	
1980	Gregg Bingham (LB)	112	100	212	
1981	Gregg Bingham (LB)	112	60	172	
1982	Daryl Hunt (LB)	61	24	85	
1983	Gregg Bingham (LB)	87	48	135	
1984	Robert Abraham (LB)	106	92	198	
1985	Avon Riley (LB)	80	67	147	
1986	John Grimsley (LB)	112	87	199	
1987	Al Smith (LB)	46	56	102	
1988	John Grimsley (LB)	70	45	115	
1989	John Grimsley (LB)	73	30	103	
1990	Al Smith (LB)	78	26	104	
1991	Al Smith (LB)	101	45	146	
1992	Al Smith (LB)	70	52	122	
1993	Al Smith (LB)	67	28	95	
1994	Al Smith (LB)	97	45	142	

Year	Player	Solo	Assist	Total
1995	Blaine Bishop (S)	75	22	97
1996	Blaine Bishop (S)	73	36	100
1997	Barron Wortham (LB)	61	36	97
1998	Joe Bowden (LB)	88	57	145
1999	Blaine Bishop (S)	83	30	113
	Eddie Robinson (LB)	64	49	113
2000	Randall Godfrey (LB)	97	72	169
2001	Randall Godfrey (LB)	79	32	111
2002	Keith Bulluck (LB)	116	64	180
2003	Keith Bulluck (LB)	110	61	171
2004	Keith Bulluck (LB)	108	63	171
2005	Keith Bulluck (LB)	106	44	150
2006	Keith Bulluck (LB)	107	54	161
2007	David Thornton (LB)	97	43	140
2008	Keith Bulluck (LB)	83	37	120
2009	Stephen Tulloch (LB)	95	37	132
2010	Stephen Tulloch (LB)	121	48	169
2011	Jordan Babineaux (S)	81	36	117
2012	Akeem Ayers (LB)	79	31	110
2013	Bernard Pollard (S)	93	49	142
2014	Wesley Woodyard (LB)	66	68	134
2015	Avery Williamson (LB)	79	58	137
2016	Avery Williamson (LB)	76	73	149
2017	Wesley Woodyard (LB)	104	68	172
2018	Wesley Woodyard (LB)	85	39	124
2019	Rashaan Evans (LB)	84	55	139
2020	Kevin Byard (S)	79	32	111
2021	Kevin Byard (S)	58	30	88

INDIVIDUAL RECORDS: SERVICE

Number of Games Played in Regular Season 1960–1977: 14 games 1978–1981,1983–1986, 1988–2020: 16 games 1982: 9 games 1987: 15 games 2021–present: 17 games Most Seasons 19 Bruce Matthews, 1983-2001

16	Elvin Bethea, 1968-83
13	Brad Hopkins, 1993-2005
13	Brett Kern, 2009-21
12	Gregg Bingham, 1973-84
12	Mike Munchak, 1982-93
12	Craig Hentrich, 1998-09

Most Seasons, Active

13	Brett Kern, 2009-21
8	Taylor Lewan, 2014-21

Most Games Played

296	Bruce Matthews, 1983-2001
210	Elvin Bethea, 1968-83
197	Brett Kern, 2009-21
194	Brad Hopkins, 1993-2005
177	Craig Hentrich, 1998-2009
173	Gregg Bingham, 1973-84
160	Ray Childress, 1985-95

159	Mike Munchak, 1982-93
157	Keith Bulluck, 2000-09

152	Benji Olson, 1998-2007
151	Al Del Greco, 1991-2000

151 Al Del Greco, 1991-2000148 Michael Roos, 2005-14

148 Michael Roos, 2005-14 147 Robert Brazile, 1975-84

146 Ted Thompson, 1975-84145 Zeke Moore, 1967-77

144 Rob Bironas, 2005-13
144 Ken Burrough, 1971-81
141 Michael Griffin, 2007-15

141 Warren Moon, 1984-93

Most Games Played, Active

197 **Brett Kern**, 2009-21

Most Consecutive Games Played

St Cons	seculive Gailles Flayeu
232	Bruce Matthews, 1987-2001
177	Brett Kern, 2009-21
147	Robert Brazile, 1975-84
146	Craig Hentrich, 1998-2007
144	Rob Bironas, 2005-13
135	Beau Brinkley, 2012-20
135	Elvin Bethea, 1968-77
135	Keith Bulluck, 2000-09
134	Gregg Bingham, 1973-81

Most Consecutive Games Played, Active

	necedante Camer i layea, me
97	Kevin Byard, 2016-21
64	Harold Landry III, 2018-21
44	Ryan Tannehill, 2019-21
40	Ben Jones. 2019-21

Most Consecutive Games Started

229	Bruce Matthews, 1987-2001
147	Robert Brazile, 1975-84
135	Elvin Bethea, 1968-77
134	Gregg Bingham, 1973-81
128	Eddie George, 1996-2003
127	Keith Bulluck, 2001-09

Most Consecutive Games Started, Active

88	Kevin Byard, 2016-21
52	Harold Landry III, 2018-21
43	Ryan Tannehill, 2019-21
40	Ben Jones, 2019-21

INDIVIDUAL RECORDS: SCORING

Eddie George, 1996-2003

Most Seasons Leading Team

Rob Bironas, 2005-13
Al Del Greco, 1992-2000
George Blanda, 1960-66
Ryan Succop, 2014-18
Tony Zendejas, 1985-90

Most Consecutive Seasons Leading Team

9	Rob Bironas, 2005-13
9	Al Del Greco, 1992-2000
7	George Blanda, 1960-66
5	Ryan Succop, 2014-18
5	Tony Zendejas, 1985-89

POINTS

Al Del Greco, 1991-2000 (322 PAT,

Eddie George, 1996-2003 (74 TD, 3

Earl Campbell, 1978-84 (73 TD)

Career 1,060

1,032	Rob Bironas, 2005-13 (315 PAT,
	239 FG)
598	George Blanda, 1960-66 (4 TD, 301
	PAT, 91 FG)
548	Tony Zendejas, 1985-90 (197 PAT,
	117 FG)
529	Ryan Succop, 2014-19 (178 PAT,
	117 FG)

two-point)

438 **Season**

450

eason	
136	Ryan Succop, 2017 (31 PAT, 35 FG)
136	Al Del Greco, 1998 (28 PAT, 36 FG)
133	Rob Bironas, 2007 (28 PAT, 35 FG)
131	Al Del Greco, 1996 (35 PAT, 32 FG)
127	Rob Bironas, 2008 (40 PAT, 29 FG)

126	Al Del Greco, 1993 (39 PAT, 29 FG
123	Gary Anderson, 2003 (42 PAT, 27
	FG)

Most Seasons, 100 or More Points

	,
8	Al Del Greco, 1992-93, 1995-2000
7	Rob Bironas, 2007-13
3	Ryan Succop, 2016-18
2	George Blanda, 1960-61
2	Tony Zendejas, 1988-89
2	Derrick Henry, 2019-20
	•

Season, Rookie

128

92	Tony Zendejas, 1985 (29 PAT, 21
	FG)
86	Roy Gerela, 1969 (29 PAT, 19 FG)
72	Bill Groman, 1960 (12 TD)

Game

00	Billy Garrison, & Tt. 1. Thans,
	12/10/61 (5 TD)
26	Rob Bironas, @ Hou., 10/21/07 (8
	FG, 2 PAT)
26	George Blanda, vs. L.A. Chargers,

Billy Cannon @ N Y Titans

9/18/60 (3 TD, 5 PAT, 1 FG)

Art Powell, @ Oakland, 12/22/63

Game, Opponent

24	Corey Dillon, @ Cincinnati, 12/4/97
19	Robbie Gould, @ San Francisco,
	12/17/17
19	Cody Parkey, @ Philadelphia,

19 Cody Parkey, @ Philadelphia 11/23/14

19 Horst Muhlmann, vs. Cincinnati, 12/17/72

Most Consecutive Games Scoring

67	Al Del Greco, 1994-00
46	Rob Bironas, 2006-08

TOUCHDOWNS

Career

74	Eddie George, 1996-2003
73	Earl Campbell, 1978-84
68	Derrick Henry, 2016-21
58	Chris Johnson, 2008-13
51	Charlie Hennigan, 1960-66
48	Kenny Burrough, 1971-81
	Ernest Givins, 1986-94

Season

19	Earl Campbell, 1979
18	Derrick Henry, 2019
18	Bill Groman, 1961

Game 5

Billy Cannon, @ N.Y. Titans, 12/10/61

Game, Opponent

4 Art Powell, @ Oakland, 12/22/63
 4 Bob Hayes, @ Dallas, 12/20/70
 4 Corey Dillon, @ Cincinnati, 12/4/97

3 21 times, last by Antonio Brown, @ Pittsburgh, 11/16/17

Most Consecutive Team Games Scoring TD

8 Bill Groman, 1961
6 DeMarco Murray, 2016
5 Derrick Henry, 2020

5 **Derrick Henry**, 2019 5 Hoyle Granger, 1967

INDIVIDUAL RECORDS: SCORING

- 5 Ken Burrough, 1977 5 Earl Campbell, 1979
- 5 Earl Campbell, 1983
- 5 Chris Sanders, 1995
- 5 Eddie George, 1998-99
- 5 Kenny Britt, 2010

POINTS AFTER TOUCHDOWNS

^-		
ωa	ree	г

Al Del Greco, 1991-2000 322 315 Rob Bironas, 2005-13 301 George Blanda, 1960-66 Tony Zendejas, 1985-90 197 178 Rvan Succop. 2014-19 149 Toni Fritsch, 1977-81

Season

64 George Blanda, 1961 48 George Blanda, 1962 Tony Zendejas, 1988

Game

- George Blanda, vs. N.Y. Titans, 8 10/14/62
- 7 George Blanda, @ Denver, 11/5/61
- 7 George Blanda, vs. N.Y. Titans, 11/19/61
- 7 George Blanda, @ Oakland, 12/22/63
- 7 Teddy Garcia, vs. Cleveland, 12/9/90

Most Made, Opponent, Game

- Stephen Gostkowski, @ New England, 10/18/09
- 7 Mason Crosby, @ Green Bay, 12/23/12
- 7 Cotton Davidson, @ Oakland, 12/22/63
- 7 Horst Muhlmann, vs. Cincinnati, 12/17/72
- 7 Jim Breech, @ Cincinnati, 12/17/89
- 7 Sebastian Janikowski, @ Oakland,
- 7 Lawrence Tynes, vs. Kansas City, 12/13/04

Most Consecutive PATs

Rob Bironas, 2006-13 285 Al Del Greco, 1993-2000 229 79 Gary Anderson, 2003-04 Al Del Greco, 1991-93 76 Skip Butler, 1972-76 75

Most Two-Point Conversions, Career

- Eddie George, 1996-2003 3 3 Haywood Jeffires, 1987-95 Steve McNair, 1995-2005 3
- 3 Ryan Tannehill, 2019-2021

Most Two-Point Conversions, Season

Haywood Jeffires, 1994

Most Two-Point Conversions, Game

1 36 times, last by MyCole Pruitt at N.Y. Jets, 10/3/21 (pass)

Most Two-Point Conversions, Opponent, Game

Charles Johnson @ Pittsburgh, 2 11/1/98 (pass, pass)

FIELD GOALS

Most Attempted, Career

295	Al Del Greco, 1991-2000
279	Rob Bironas, 2005-13
187	George Blanda, 1960-66
163	Tony Zendejas, 1985-90
140	Ryan Succop, 2014-19
122	Skip Butler, 1972-77

Most Attempted, Season

Ryan Succop, 2017 Roy Gerela, 1969 40 39 Al Del Greco, 1998 39 Rob Bironas, 2007 38 Al Del Greco, 1996 37 Tony Zendejas, 1989 35 Al Del Greco, 1997

Most Attempted, Game

- Rob Bironas, @ Houston, 10/21/07 8 George Blanda, vs. N.Y. Titans, 6
- 6 George Blanda, vs. Denver, 9/14/63
- Skip Butler, @ Cleveland, 10/12/75 6
- 6 Al Del Greco, vs. Atlanta, 12/5/93
- 6 Stephen Gostkowski, @ Minnesota, 9/27/20

Most Attempted, Opponent, Game

- Tom Dempsey, Philadelphia, 11/12/72
- Roy Gerela, Pittsburgh, 12/9/73 6
- 6 Jim Breech, @ Cincinnati, 11/1/87
- John Carney, @ San Diego, 9/19/93 6 6 Sebastian Janikowski, @ Oakland,
- 11/24/13 6 Robbie Gould, @ San Francisco,
- 12/17/17 6 Cody Parkey, @ Philadelphia, 11/23/14
- 6 Blair Walsh, Minnesota, 9/11/16

Most Made, Career

246	Al Del Greco, 1991-2000
239	Rob Bironas, 2005-13
117	Ryan Succop, 2014-19
117	Tony Zendejas,1985-90
91	George Blanda, 1960-66
81	Toni Fritsch, 1977-81

Most Made, Season

36	Al Del Greco, 1998
35	Ryan Succop, 2017
35	Rob Bironas, 2007
32	Al Del Greco, 1996
29	Al Del Greco, 1993
29	Rob Bironas, 2008
29	Rob Bironas, 2011

Most Made, Game

- * 8 Rob Bironas, @ Houston, 10/21/07
- 6 Stephen Gostkowski, @ Minnesota,
- 5 Ryan Succop, vs. Indianapolis,

- 10/16/17
- 5 Al Del Greco, @ Philadelphia, 12/3/2000
- Roy Gerela, vs. Miami, 9/28/69 5
- * Denotes NFL Record

Most Made, Opponent, Game

- Robbie Gould, @ San Francisco, 12/17/17
- 6 Tom Dempsey, vs. Philadelphia, 11/12/72
- 6 John Carney, @ San Diego, 9/19/93
- 5 9 times, last by Nick Folk, @ New England, 11/28/21

Most Consecutive Field Goals Made

- Al Del Greco, 1998-99 Rob Bironas, 2007-08 20
- 20 Rob Bironas, 2010
- 20 Rob Bironas, 2011-12
- Ryan Succop, 2016-17 19 19 Rob Bironas, 2007
- 18 Al Del Greco, 1995-96 16 Ryan Succop, 2017
- 15 Ryan Succop, 2014-15
- Al Del Greco, 1999-2000 14
- 14 Rob Bironas, 2011

Most Consecutive Games With Field Goal Made

- 20 Rob Bironas, 2009-10
- Rob Bironas, 2006-07 19
- 13 Rob Bironas, 2011-12
- 12 Al Del Greco, 1998
- 12 Gary Anderson, 2003
- 12 Rob Bironas, 2008
- George Blanda, 1964-65 10
- 10 George Blanda, 1966
- 10 Ryan Succop, 2016-17

Longest Field Goal

- 60 Rob Bironas, vs. Indianapolis, 12/3/06
- Al Del Greco, vs. San Francisco, 56 10/27/96
- Rob Bironas, @ Denver, 11/19/07 56 55
 - Stephen Gostkowski, @ Minnesota, 9/27/20
- 55 Rob Bironas, vs. Denver, 10/3/10
- 55 Rob Bironas, vs. Houston, 12/29/13
- 55 George Blanda, vs. San Diego, 12/3/61
- 54 Stephen Gostkowski,
 - @ Minnesota, 9/27/20
- George Blanda, @ Oakland, 54 11/11/62
- Skip Butler, @ Buffalo, 9/19/76 54
- Al Del Greco, vs. Kansas City, 54 9/20/92
- 54 Ryan Succop, @ Buffalo, 10/7/18

Longest Field Goal, Opponent

- 64 Matt Prater, @ Denver, 12/8/13
- 56 Jason Myers, @ Jacksonville, 12/24/16
- 56 Jason Elam, Denver, 11/26/95
- 55 Chris Bahr, @ Cincinnati, 9/23/79
- Matt Stover, Cleveland, 11/17/91 55
- 54 (six times, last by Jason Myers, N.Y. Jets, 12/2/18)

INDIVIDUAL RECORDS: SCORING

Highest Field Goal Percentage, Career (100 made)

85.7 Rob Bironas, 2005-13, (239 of 279) 836 Ryan Succop, 2014-19 (117 of 140) Al Del Greco, 1991-2000, (246 of 83.4 295)

Season

Al Del Greco, 1998 (36 of 39) 92.3 92.3 Rob Bironas, 2010 (24 of 26) 91.7 Ryan Succop, 2016 (22 of 24) 90.6 Rob Bironas, 2011 (29 of 32) 89.7 Rob Bironas, 2007 (35 of 39) 87.9 Rob Bironas, 2008 (29 of 33)

87.5 Ryan Succop, 2015 (14 of 16)

87.1 Gary Anderson, 2003 (27 of 31)

87.1 Al Del Greco, 1995 (27 of 31)

86.7 Ryan Succop, 2018 (26 of 30)

SAFETIES

Most Safeties, Career

2 Elvin Bethea (1968-83) 2 James Young (1977-79)

Most Safeties, Game

41 times, last by Cameron Wake at Cleveland (9/8/19), sack in end zone

INDIVIDUAL RECORDS: RUSHING

Most Seasons Leading Team

Eddie George, 1996-2003 8 6 Earl Campbell, 1978-84 6 Chris Johnson, 2008-13 5 Derrick Henry, 2017-21 4 Mike Rozier, 1985-90

Most Consecutive Seasons Leading Team

8 Eddie George, 1996-2003 6 Earl Campbell, 1978-83 Chris Johnson, 2008-13 6 5 Derrick Henry, 2017-21 Mike Rozier, 1985-88

ATTEMPTS

Eddie George, 1996-2003

Career

2,733

Earl Campbell, 1978-84 1.979 1,742 Chris Johnson, 2008-13 1,401 Derrick Henry, 2016-21 1.000 Lorenzo White, 1988-94 910 Mike Rozier, 1985-90 907 Charles Tolar, 1960-66 Hoyle Granger, 1966-70, 72 773

Season 403

37

Eddie George, 2000 Derrick Henry, 2020 378 373 Earl Campbell, 1980 368 Earl Campbell, 1979 361 Earl Campbell, 1981 Game

Earl Campbell, vs. Seattle, 10/11/81 39

38 Earl Campbell, @ Kansas City, 10/12/80

> Earl Campbell, vs. Cincinnati, 10/4/81

Game, Opponent

39 Corey Dillon, @ Cincinnati, 12/4/97 34 Rodney Hampton, N.Y. Giants,

33 Le'Veon Bell, Pittsburgh, 11/17/14

32 Greg Pruitt, Cleveland, 12/3/81

32 Tony Collins, @ New England, 11/28/82

32 Melvin Gordon, @ San Diego, 11/6/16

YARDS GAINED

Career

10,009 Eddie George, 1996-2003 8,574 Earl Campbell, 1978-84 7,965 Chris Johnson, 2008-13 6,797 Derrick Henry, 2016-21 4,079 Lorenzo White, 1988-94 3.514 Hovle Granger, 1966-70, 72 3,439 Steve McNair, 1995-05 Mike Rozier, 1985-90 3,426

Season

2 027 Derrick Henry, 2020 2,006 Chris Johnson, 2009 Earl Campbell, 1980 1,934 1.697 Earl Campbell, 1979 1,540 Derrick Henry, 2019 1,509 Eddie George, 2000 1,450 Earl Campbell, 1978

Season, Rookie

Earl Campbell, 1978 1,450 1,368 Eddie George, 1996 Chris Johnson, 2008 1.228 947 Rodney Thomas, 1995 756 Sid Blanks, 1964 652 Rob Carpenter, 1977

Game

250 Derrick Henry @ Houston, 1/3/21 238 Derrick Henry vs. Jacksonville,

12/6/18

228 Chris Johnson vs. Jacksonville, 11/1/09

216 Billy Cannon, @ N.Y. Titans, 12/10/61

216 Eddie George, vs. Oakland, 8/31/97

215 Derrick Henry, at Jacksonville, 12/13/20

212 Derrick Henry, vs. Houston, 10/18/20

211 Derrick Henry, @ Houston, 12/29/19

206 Earl Campbell, @ Chicago, 11/16/80

Game, Opponent

Corey Dillon, @ Cincinnati, 12/4/97 246 215 Eric Dickerson, @ L.A. Rams,

12/9/84

204 Le'Veon Bell, Pittsburgh, 11/17/14 201 James Brooks, @ Cincinnati, 12/23/90

Longest Run

99 Derrick Henry vs. Jacksonville, 12/6/18 (TD)

94 Derrick Henry vs. Houston, 10/18/20 (TD)

94 Chris Johnson vs. N.Y. Jets, 12/17/12 (TD)

91 Chris Johnson vs. Houston, 9/20/09

91 Sid Blanks vs. N.Y. Jets, 12/13/64 (TD) 89 Chris Johnson vs. Jacksonville,

11/1/09 (TD)

87 Marcus Mariota vs. Jacksonville, 12/6/15 (TD)

Chris Johnson vs. Arizona, 11/29/09 85 (TD)

Chris Johnson @ Buffalo, 10/21/12 83

81 Earl Campbell vs. Miami, 11/20/78 (TD)

Longest Run, Opponent

97 Lamar Miller, @ Houston, 11/26/18 (TD)

91 Wilbert Montgomery, @ Philadelphia, 12/19/82 (TD)

80 Donald Brown, @ Indianapolis, 12/18/11 (TD)

80 Corey Dillon at Cincinnati, 10/8/2000 (TD)

80 Wray Carlton, vs. Buffalo, 12/5/65 (TD)

79 Bill Mathis, @ N.Y. Jets, 11/21/65

Most Seasons, 1,000 or More Yards

Eddie George, 1996-2000, 2002-03 7

6 Chris Johnson, 2008-13 5 Earl Campbell, 1978-81, 1983

3 Derrick Henry, 2018-20

1

Nine players, last by DeMarco Murray in 2016

Most Consecutive Seasons, 1,000 or More Yards

6 Chris Johnson, 2008-13

5 Eddie George, 1996-2000 4 Earl Campbell, 1978-81

INDIVIDUAL RECORDS: RUSHING

3 2	Derrick Henry , 2018-20 Eddie George, 2002-03	4.33 4.08	Earl Campbell (1978-84) Lorenzo White (1988-94)	4 Lorenzo White, vs. Cleveland, 12/9/90
Most Ga	ames, 200 or More Yards, Season	Season		Game, Opponent
4	Earl Campbell, 1980	5.60	Chris Johnson, 2009	4 Corey Dillon, @ Cincinnati, 12/4/97
3	Derrick Henry, 2020	5.36 5.21	Derrick Henry , 2020 Sid Blanks, 1964	3 12 times, last by Marshall Faulk, @ Ind., 9/4/94
Most Ga	ames, 100 or More Yards, Career	5.18	Earl Campbell, 1980	,
39	Earl Campbell, 1978-84	5.14	Gary Brown, 1993	Most Consecutive Games, Rushing
36	Eddie George, 1996-03	5.08	Derrick Henry, 2019	Touchdown
35	Chris Johnson, 2008-13	5.05	Hoyle Granger, 1967	6 Earl Campbell, 9/4/83–10/16/83
25	Derrick Henry, 2016-21		,	5 Derrick Henry , 9/27/20–11/1/20
11 8	Hoyle Granger, 1966-70, 1972 Mike Rozier, 1985-90		TOUCHDOWNS	5 Derrick Henry , 11/3/19–12/8/19 5 Earl Campbell, 9/16/79–10/14/79
12 11 10 10 8 8 7	Ames, 100 or More Yards, Season Chris Johnson, 2009 Earl Campbell, 1979 Earl Campbell, 1980 Derrick Henry, 2020 Chris Johnson, 2010 Eddie George, 1997 Hoyle Granger, 1967 Earl Campbell, 1978, 1983	73 65 64 50 36 29 27 Season	Earl Campbell, 1978-84 Derrick Henry, 2016-21 Eddie George, 1996-2003 Chris Johnson, 2008-13 Steve McNair, 1995-2005 Lorenzo White, 1988-94 Mike Rozier, 1985-90	5 DeMarco Murray, 10/16/16–11/13/16 4 (Eight times, last by Ryan Tannehill , 12/20/20–9/12/21)
Most Co 12 7 6 5	Chris Johnson, 2009-10 Earl Campbell, 1979 Earl Campbell, 1980 Eddie George, 1998 Derrick Henry, 2021	19 17 16 15 14	Earl Campbell, 1979 Derrick Henry, 2020 Derrick Henry, 2019 LenDale White, 2008 Eddie George, 2000 Chris Johnson, 2009	

Chris Johnson (2008-13) Hoyle Granger (1966-70, 1972)

Derrick Henry, 2021

Career (Minimum 750 attempts)

AVERAGE GAIN

Derrick Henry (2016-21)

4.85

4.57

4.56

Game 4

13

Season, Rookie

Derrick Henry, vs. Jacksonville,

Earl Campbell, 1978

4 Earl Campbell, vs. Miami, 11/20/78

INDIVIDUAL RECORDS: PASSING

Most Seasons Leading Team Season **COMPLETIONS** Warren Moon, 1984-93 655 Warren Moon, 1991 10 9 Dan Pastorini, 1971-79 584 Warren Moon, 1990 Career 8 Steve McNair, 1997-2003, 2005 531 Ryan Tannehill, 2021 2,632 Warren Moon, 1984-93 520 Warren Moon, 1993 2,305 Steve McNair, 1995-2005 **Most Consecutive Seasons Leading Team** 518 Matt Hasselbeck. 2011 1.426 Dan Pastorini, 1971-79 10 Warren Moon, 1984-93 505 George Blanda, 1964 1,347 George Blanda, 1960-66 9 Dan Pastorini, 1971-79 492 Steve McNair, 1998 1,110 Marcus Mariota, 2015-19 7 George Blanda, 1960-66 492 Steve McNair, 2002 873 Ryan Tannehill, 2019-21 7 Steve McNair, 1997-2003 689 Vince Young, 2006-10 Game 613 Kerry Collins, 2006-10 George Blanda, @ Buffalo, 11/1/64 68 **ATTEMPTS** 458 Ken Stabler, 1980-81 60 George Blanda, vs. Oakland, 11/7/65 Season Career 60 Billy Volek, @ Oakland, 12/19/04 404 Warren Moon, 1991 4,546 Warren Moon, 1984-93 Warren Moon, 1990 3,871 Steve McNair, 1995-2005 362 Game, Opponent 357 Ryan Tannehill, 2021 2,784 George Blanda, 1960-66 Colt McCoy, @ Cleveland, 10/2/11 319 Matt Hasselbeck, 2011 2,767 Dan Pastorini, 1971-79 Peyton Manning, @ Denver, 12/8/13 59 315 Ryan Tannehill, 2020 1,765 Marcus Mariota, 2015-19 54 Matt Barkley, @ Chicago, 11/27/16 303 Warren Moon, 1993 1,298 Ryan Tannehill, 2019-21 54 Blake Bortles, Jacksonville, 10/27/16 301 Steve McNair, 2002 1,190 Vince Young, 2006-10 54 Matt Schaub, Houston, 12/19/10 293 Ken Stabler, 1980 1,081 Kerry Collins, 2006-10 54 Eric Zeier, @ Cleveland, 11/5/95 824 Pete Beathard, 1967-69 53 (four times, last by Matt Ryan, @ Game 739 Ken Stabler, 1980-81 Atlanta, 9/29/19) 41 Warren Moon, vs. Dallas, 11/10/91 40 Billy Volek, @ Oakland, 12/19/04

INDIVIDUAL RECORDS: PASSING

- 39 Billy Volek. @ San Diego. 10/3/04 37 George Blanda, @ Buffalo, 11/1/64 36 Ryan Fitzpatrick, vs. Arizona, 12/15/13
- 36 Warren Moon, vs. Seattle, 11/7/93

Game, Opponent

- Colt McCoy, @ Cleveland, 10/2/11 Peyton Manning, @ Denver, 12/8/13 39 Peyton Manning, @ Indianapolis, 37
- 36 Tim Couch, Cleveland, 9/22/02 36 Peyton Manning, Indianapolis,
- 10/11/09
- 36 Drew Brees, New Orleans, 12/11/11 36 Patrick Mahomes, Kansas City, 11/10/19
- 36 Nick Foles, Chicago, 11/8/20

Consecutive Completions in a Game (Since

- Marcus Mariota, @ Houston, 19 11/26/18
- 15 Marcus Mariota, vs. Philadelphia, 9/30/18

Consecutive Completions to Begin a Game (Since 1997)

- Marcus Mariota, @ Houston, 19 11/26/18
- 10 Marcus Mariota, vs. Green Bay,
- 10 Steve McNair, @ New England,

COMPLETION PERCENTAGE

Career (Minimum 1,500 attempts)

- Marcus Mariota, 2015-19 (1,110 of 629
- 59.5 Steve McNair, 1995-2005 (2,305 of
- 57.9 Warren Moon, 1984-93 (2,632 of 4.546)
- Dan Pastorini, 1971-79 (1,426 of 51.5
- 48.4 George Blanda, 1960-66 (1,347 of 2,784)

Season

- 70.3 Ryan Tannehill, 2019 (201 of 286) 68.9 Marcus Mariota, 2018 (228 of 331)
- 67.2 Ryan Tannehill, 2021 (357 of 531)
- 65.6 Cody Carlson, 1992 (149 of 227)
- 65.5 Ryan Tannehill, 2020 (315 of 481)
- Warren Moon, 1992 (224 of 346) 64.7
- Ken Stabler, 1980 (293 of 454) 64.5
- 63.2 Chris Chandler, 1995 (225 of 356)
- 62.6 Steve McNair, 2000 (248 of 396)
- 62.5 Steve McNair, 2003 (250 of 400)

Game (Min. 20 attempts)

- Marcus Mariota, @ Houston, 95.7 11/26/18 (22 of 23)
- 88.5 Chris Chandler, @ Cincinnati, 9/24/95 (23 of 26)
- 85.7 Ken Stabler, vs. Baltimore, 9/21/80 (18 of 21)

- 82.6 Steve McNair, vs. Indianapolis, 12/8/02 (19 of 23)
- 82.6 Warren Moon, vs. Miami, 10/1/89 (19 of 23)
- 82.1 Ken Stabler, @ Cleveland, 9/15/80 (23 of 28)
- 81.8 Marcus Mariota, vs. Jacksonville, 10/27/16 (18 of 22)
- 0.08 Chris Chandler, @ Cleveland, 11/5/95 (16 of 20)

YARDS GAINED

Career

- 33,685 Warren Moon, 1984-93
- 27,141 Steve McNair, 1995-2005
- 19,149 George Blanda, 1960-66
- 16,846 Dan Pastorini, 1971-79
- 13,207 Marcus Mariota, 2015-19
- 10,295 Ryan Tannehill, 2019-21
- 8,098 Vince Young, 2006-10
- Kerry Collins, 2006-10 6,804
- 5,190 Ken Stabler, 1980-81
- 5,128 Pete Beathard, 1967-69
- Season
 - 4,690 Warren Moon, 1991
 - 4.689 Warren Moon, 1990
 - 3,819 Ryan Tannehill, 2020
 - Ryan Tannehill, 2021 3,734
 - Warren Moon, 1989 3,631
 - 3,571 Matt Hasselbeck, 2011
 - Warren Moon, 1986 3 489
 - 3,485 Warren Moon, 1993

Game

- Warren Moon, @ Kansas City, 527 12/16/90
- 492 Billy Volek, @ Oakland, 12/19/04
- 464 George Blanda, @ Buffalo, 10/29/61
- 457 Jacky Lee, @ Boston, 10/13/61
- 432 Warren Moon, vs. Dallas, 11/10/91

Game, Opponent

- Patrick Mahomes, Kansas City, 446 11/10/19
- Peyton Manning, @ Indianapolis, 425
- 407 Tom Flores, @ Oakland, 12/22/63
- 406 Tony Romo, @ Dallas, 10/10/10
- 397 Peyton Manning, @ Denver, 12/8/13
- 397 Matt Ryan, @ Atlanta, 9/29/19
- 393 Andrew Luck, @ Indianapolis,
- 9/28/14
- 389 Drew Brees, @ New Orleans,
- 389 Jim McMahon, @ San Diego, 9/17/89

Most Seasons, 3,000 or More Passing Yards

- Warren Moon, 1984-93 6
- 5 Steve McNair, 1998, 2001-03, 2005
- 3 George Blanda, 1961, 1963-64

Most Games, 400 or More Passing Yards, Career

- Warren Moon, 1984-93
- 2 Billy Volek, 2000-06
- 2 George Blanda, 1960-66

- 1 Rvan Fitzpatrick, 2013 Jacky Lee, 1960-63; 1966-67
- Steve McNair, 1995-2005 1

Most Games, 400 or More Passing Yards, Season

- 2 Billy Volek, 2004
- 2 George Blanda, 1961
- 2 Warren Moon, 1991

Most Games, 300 or More Passing Yards, Career

- Warren Moon, 1984-93
 - 15 George Blanda, 1960-66

Most Games, 300 or More Passing Yards, Season

- Warren Moon, 1990 9
- 6 Warren Moon, 1991

Most Consecutive Games, 300 or More Passing Yards

- 4 Warren Moon, 1990
- 3 George Blanda, 1964
- Warren Moon, 1985 3
- Warren Moon, 1991

Longest Pass Completion (All TDs)

- Jacky Lee (to Willard Dewyeall), vs. 98
 - S.D., 11/25/62
- 95 George Blanda (to Dick Compton),
 - vs. Buffalo, 12/5/65
- 92 Jacky Lee (to Bill Groman), vs.
 - Denver, 11/20/60

Longest Pass Completion, Opponent (All TDs)

- 94 Jack Kemp (to Glenn Bass), Buffalo,
 - 10/11/64
- 90 John McCormick (to Bob Scarpitto),
 - @ Den 10/17/65

TOUCHDOWN PASSES

Career

- 196 Warren Moon, 1984-93 165 George Blanda, 1960-66
- 156 Steve McNair, 1995-2005
- 96 Dan Pastorini, 1971-79

Season

- George Blanda, 1961 36
- 33 Warren Moon, 1990
- Ryan Tannehill, 2020 33
- 27 George Blanda, 1962
- 26 Marcus Mariota, 2016 24 Steve McNair, 2003
- 24 George Blanda, 1963
- 24
- George Blanda, 1960 Game 7* George Blanda, vs. N.Y. Titans,
 - 11/19/61 George Blanda, vs. N.Y. Titans, 6
 - 10/14/62 5 Steve McNair, vs. Jacksonville, 12/26/99
 - 5 Warren Moon, at Cincinnati, 10/11/92

INDIVIDUAL RECORDS: PASSING

- 5 Warren Moon, at Cleveland. 11/18/90
- 5 Warren Moon, vs. Cincinnati, 10/14/90
- * Tied for NFL record

Game, Opponent

- Tom Flores, @ Oakland, 12/22/63 Tom Brady, @ New England, 6
- 10/18/09
- 6 Ryan Fitzpatrick, @ Houston, 11/30/14
- 5 Joe Namath, @ N.Y. Jets, 9/18/66
- 5 Craig Morton, @ Dallas, 12/20/70
- 5 Jim Kelly, Buffalo, 9/24/89
- 5 Kerry Collins,@ Oakland, 12/19/04
- 5 Ben Roethlisberger, @ Pittsburgh,
- 5 Blake Bortles, Jacksonville, 12/6/15

Most Consecutive Games, Touchdown Pass

- Steve McNair, 2001-2002
- 21 Warren Moon, 1990-91
- 17 Warren Moon, 1992-93
- 15 George Blanda, 1963-64
- 14 George Blanda, 1964-65
- 14 Ryan Tannehill, 2020-21

HAD INTERCEPTED

Career

189 George Blanda, 1960-66 Warren Moon, 1984-93 166 139 Dan Pastorini, 1971-79

Season

George Blanda, 1962 42 28 Ken Stabler, 1980 26 Warren Moon, 1986

Game

6 George Blanda, @ Buffalo, 9/9/62 6 George Blanda, vs. Denver. 11/14/65

Game, Opponent

- 6 Joe Namath, @ N.Y. Jets, 10/15/67 6 Bobby Hebert, Atlanta, 12/5/93
- 5 Rick Norton, @ Miami, 11/23/69
- 5 Keith Null, St. Louis, 12/13/09
- 4 8 times, last by Mark Sanchez, N.Y.
 - Jets, 12/17/12

Most Consecutive Passes Attempted, No INT's

205 Marcus Mariota, 2018-19 Kerry Collins, 2008 161 159 Jake Locker, 2012-13 154 Billy Joe Tolliver, 1994

Most Attempts, No Interceptions, Game

56 Warren Moon, vs. Dallas, 11/10/91

PASSER RATING

Career (minimum 1,500 attempts)

- Marcus Mariota, 2015-19 896
- 83.3 Steve McNair. 1995-05
- 80.4 Warren Moon, 1984-93
- 62.5 George Blanda, 1960-66
- 61.0 Dan Pastorini, 1971-79

Season (minimum 14 att. per team game)

- Ryan Tannehill, 2019 117.5
- 106.5 Ryan Tannehill, 2020
- 100.4 Steve McNair, 2003
- 96.8 Warren Moon, 1990
- 95.6 Marcus Mariota, 2016 92.3 Marcus Mariota, 2018
- 91.5 Marcus Mariota, 2015
- 91.3 George Blanda, 1961
- Steve McNair, 2001 90.2

Game (minimum 20 attempts)

- 158.3 Chris Chandler, @ Cincinnati, 9/24/95
- 149.8 Marcus Mariota, vs. Green Bay, 11/13/16
- Marcus Mariota, vs. Jacksonville, 148 1 10/27/16
- 147.7 Marcus Mariota, @ Houston, 11/26/18
- 146.8 Steve McNair, vs. Houston, 10/12/03
- Warren Moon, @ Cleveland, 146.1 11/18/90
- 145.8 Ryan Tannehill, vs. Detroit, 12/20/20
- 145.7 Ryan Tannehill, vs. Jacksonville, 9/20/20
- Warren Moon, vs. Buffalo, 11/26/90 145 1
- 143.1 Chris Chandler, vs. Denver, 11/26/95

INDIVIDUAL RECORDS: PASS RECEIVING

RECEPTIONS

Most Seasons Leading Team

- Ken Burrough, 1971-81 5 Haywood Jeffires, 1987-95
- 5 Frank Wycheck, 1996-2000

Most Consecutive Seasons Leading Team

- Ken Burrough, 1974-79 6
- 5 Frank Wycheck, 1996-2000 Delanie Walker, 2014-2017 4
- 4
- Charlie Hennigan, 1961-64
- 4 Derrick Mason, 2001-04
- 3 A.J. Brown, 2019-21
- 3 Alvin Reed, 1968-70

Career

- 542 Ernest Givins, 1986-94
- 515 Haywood Jeffires, 1987-95
- Frank Wycheck, 1995-2002 482

- 480 Drew Hill, 1985-91
- 453 Derrick Mason, 1997-2004
- 410 Charlie Hennigan, 1960-66
- 408 Ken Burrough, 1971-81

Season

- 101 Charlie Hennigan, 1964
- 100 Haywood Jeffires, 1991
- Derrick Mason, 2004 96
- 95 Derrick Mason, 2003
- 94 Delanie Walker, 2015
- 94 Kendall Wright, 2013
- 90 Drew Hill, 1991
- 90 Haywood Jeffires, 1992

Game

- 13 Charlie Hennigan, @ Boston, 10/13/61
- 13 Haywood Jeffires, @ N.Y. Jets,

10/13/91

- 13 Drew Bennett, @ Oakland, 12/19/04 12 Sid Blanks, @ San Diego, 9/12/64
- 12 Charlie Hennigan, @ Buffalo, 11/1/64
- 12 Charlie Hennigan, vs. Boston, 11/29/64
- 12 Derrick Mason, vs. Baltimore, 11/12/01
- 12 Derrick Mason, @ NYG, 12/1/02
- 12 Derrick Mason, @ San Diego, 10/3/04
- 12 Drew Bennett, vs. KC, 12/13/04
- 12 Kendall Wright, vs. Arizona, 12/15/13

Game, Opponent

- 12 Cris Carter, @ Minnesota, 10/8/95
- 12 Brian Westbrook, @ Philadelphia, 11/19/06

INDIVIDUAL RECORDS: PASS RECEIVING

- 12 Chad Johnson, @ Cincinnati,
- 12 Reggie Wayne, @ Indianapolis, 12/30/07
- 12 Jordy Nelson, @ Green Bay, 11/13/16
- 12 Michael Thomas, New Orleans, 12/22/19
- 12 times, last by Cooper Kupp, at 11 L.A. Rams, 11/7/21

Most Consecutive Games, Pass Reception

Frank Wycheck, 1996-2002 83 Delanie Walker, 2013-19 82 Ernest Givins, 1988-93 82 Charlie Hennigan, 1960-66 Ken Burrough, 1971-78 80 Drew Hill, 1986-91 76 71 Nate Washington, 2009-13 63 Kendall Wright, 2012-16 58 Bob McLeod, 1961-66

Most Seasons, 50 or More Pass Receptions

Charley Frazier, 1962-68

- Ernest Givins, 1986-93 8
- Drew Hill, 1985-86, 1988-91 6
- Haywood Jeffires, 1990-95 6
- 6 Frank Wycheck, 1996-2001
- 5 Delanie Walker, 2013-17
- 5 Derrick Mason, 2000-04
- 4 Charlie Hennigan, 1961-64
- 3 A.J. Brown, 2019-21
- 3 Curtis Duncan, 1990-92
- 3 Kendall Wright, 2012-14

YARDS

Career

55

7.935 Ernest Givins, 1986-94 7,477 Drew Hill, 1985-91 6,907 Ken Burrough, 1971-81 6,823 Charlie Hennigan, 1960-66 Haywood Jeffires, 1987-95 6,119

Season

1,746 Charlie Hennigan, 1961 Charlie Hennigan, 1964 1,561

Game

- 272 Charlie Hennigan, @ Boston, 10/13/61 Haywood Jeffires, @ Kansas 245
- City, 12/16/90
- 233 Drew Bennett, vs. Kansas City, 12/13/04
- Charlie Hennigan, @ Buffa-232 lo,10/29/61
- 225 Kenny Britt, vs. Philadelphia,
- 210 Drew Hill, @ Indianapolis, 12/22/85

Game, Opponent

- 247 Art Powell, @ Oakland, 12/22/63 238 DeAndre Hopkins, @ Houston, 212 Don Maynard, @ N.Y. Jets, 10/20/69
- 210
- Bake Turner, N.Y. Jets, 11/10/63

Longest Pass Reception (All TDs)

- 98 Willard Dewveall, vs. San Diego, 11/25/62
- Dick Compton, vs. Buffalo, 12/5/65 95
- 92 Bill Groman, vs. Denver, 11/20/60

Longest Pass Reception, Opponent (All TDs)

Glenn Bass, Buffalo, 10/11/64 90 Bob Scarpitto, @ Denver 10/17/65 86 Warrick Dunn, @ Atlanta, 11/23/03

Most Seasons, 1,000 or More Yds. Pass Receiving, Career

- 4 Derrick Mason, 2001-04 3 Charlie Hennigan, 1960-66
- 3 Drew Hill, 1985-91

Most Cons. Seasons, 1,000 or More Yds. Pass Rec., Career

- Derrick Mason, 2001-04 2 A.J. Brown, 2019-20
- 2 Charlie Hennigan, 1963-64
- 2 Tim Smith, 1983-84

Most Games, 100 or More Yards Pass Receiving, Career

26 Charlie Hennigan, 1960-66 24 Drew Hill, 1985-91 18 Ernest Givins, 1986-94

Most Games, 100 or More Yards Pass Receiving, Season

Charlie Hennigan, 1964 9

TOUCHDOWNS

Career

Charlie Hennigan, 1960-66 51 47 Ken Burrough, 1971-81 47 Drew Hill, 1985-91 47 Haywood Jeffires, 1987-95 46 Ernest Givins, 1986-94

Season

Bill Groman, 1961 17 12 Bill Groman, 1960 12 Charlie Hennigan, 1961 12 Charles Frazier, 1966

Game

3 17 times, last by Kenny Britt, vs. Philadelphia, 10/24/10

Game, Opponent

- Art Powell, @ Oakland, 12/22/63 4
- 4 Bob Hayes, @ Dallas, 12/20/70
- 3 12 times, last by Davante Adams, @ Green Bay, 12/27/20

Most Consecutive Games Catching TD Pass

- Bill Groman, 10/1/1961-11/19/1961 8
- 6 Bill Groman, 10/16/1960-11/25/1960
- A.J. Brown, 10/13/2020-11/8/2020 5
- 5 Kenny Britt. 9/26/2010-10/24/2010
- 5 Chris Sanders, 11/12/1995-
- 12/10/1995
- 5 Ken Burrough, 11/6/1977-12/4/1977
- 4 Kenny Britt, 12/26/2010-9/18/2011

- Justin McCareins, 11/9/2003-4 12/1/2003
- Kevin Dyson, 11/4/2001-11/25/2001 4
 - Willie Davis, 9/1/1996-09/29/1996
- 4 Curtis Duncan, 10/25/1987-11/15/1987

4

- 4 Dave Casper, 9/19/1982-12/5/1982
- Charlie Hennigan, 11/19/1961-4 12/10/1961

RECEIVING AVERAGE

Career (minimum 200 receptions)

- Ken Burrough, 1971-81 16.9
- 16.6 Charlie Hennigan, 1960-66
- Drew Hill, 1985-91 15.6 15.1 Tim Smith, 1980-86
- 15.0 Nate Washington, 2009-14
- 14.8 Drew Bennett, 2001-06
- 14.6 Ernest Givins, 1986-94
- 13.8 Corey Davis, 2017-20 Derrick Mason, 1997-04 13.5

Season (minimum 32 receptions per 16 games)

- 23.5 Chris Sanders, 1995
- 23.5 Bill Groman, 1961
- 22.0 Charlie Joiner, 1971
- 21.3 Charlie Hennigan, 1961
- 20.5 Bill Groman, 1960
- A.J. Brown, 2019 20.2
- 20.2 Drew Hill, 1987 20.1
- Ken Burrough, 1975 19.8 Charley Frazier, 1966

Game (minimum 3 receptions)

- 60.7 Bill Groman, vs. Den, 11/20/60 (3 rec.)
- 46.3 Willard Dewveall, at SD, 11/25/62 (3
- 44.7 Bill Groman, vs. Den, 11/05/61 (3 rec.)
- Ernest Givins, at Cle, 11/22/87 (3 42.0 rec.)
- 41.3 Drew Bennett, at Ind, 12/05/04 (3
- 40.7 Derrick Mason, vs. Cle, 12/02/01 (3
- 40.0 Butch Woolfolk, vs. Mia, 09/08/85 (3 rec.)

INDIVIDUAL RECORDS: PUNTING

PUNTS

areer	
923	Brett Kern, 2009-21
861	Craig Hentrich, 1998-09
522	Jim Norton, 1960-68
431	Cliff Parsley, 1977-82
316	Dan Pastorini, 1971-79
310	Greg Montgomery, 1988-93
0000n	

Season

C

96	Rich Camarillo, 199
93	Cliff Parsley, 1979
91	Cliff Parsley, 1978

Game

11	Rich Camarillo, vs. Pittsburgh,
	11/6/94

11 Rich Camarillo, @ Pittsburgh, 12/3/95

10 10 times, last by Brett Kern, at Miami, 10/8/17

Game, Opponent

11	Wayne Crow, @ Oakland, 9/11/60
11	Bob Parsons, Chicago, 11/6/77
11	Mark Royals, Pittsburgh, 11/6/94
10	7 times, last by Donnie Jones,
	Houston,12/2/12

Longest Punt 70

79	Brett Kern, vs. Indianapolis,
	12/28/14
79	Jim Norton, vs. Kansas City,
	11/22/64
78	Craig Hentrich, @ Pittsburgh,
	1/2/2000
77	Greg Montgomery, @ San Diego,
	9/19/93

Longest Punt, Opponent

78	Paul Maguire, @Buffalo, 9/21/69
78	Marv Bateman,@Buffalo, 9/19/76
74	Chris Hanson, Jacksonville,
	11/20/05

AVERAGE GROSS YARDS

Career (minimum 250 attempts)

45.9	Brett Kern, 2009-21
43.6	Greg Montgomery, 1988-93
42.9	Craig Hentrich, 1998-2009
42.1	Jim Norton, 1960-68

Season		
49.7	Brett Kern	2017

		,	
47.6	Brett	Kern.	2012

- 47.4 Brett Kern, 2015
- 47.2 Craig Hentrich, 1998 Brett Kern, 2019 47.1
- 47.1 Brett Kern, 2018
- Greg Montgomery, 1992 46.9
- 46.8 Brett Kern. 2014
- 45.8 Brett Kern, 2020
- Greg Montgomery, 1993 45.0 Greg Montgomery, 1990

Game (4 punts)

45.6

- Brett Kern, vs. Pittsburgh, 10/25/20 60.5 59.2 Greg Montgomery vs. Buffalo, 12/27/92
- 57.6 Greg Montgomery @ San Diego, 9/19/93
- 57.5 Craig Hentrich vs. Jacksonville, 11/4/01
- 56.8 Brett Kern vs. Seattle, 9/24/17
- 56.5 Brett Kern vs. Cincinnati, 11/12/17
- 55.3 Craig Hentrich vs. Pittsburgh, 11/15/98
- 54.9 Brett Kern @ Miami, 10/8/17
- 54.7 Brett Kern vs. Indianapolis, 12/28/14
- 54.4 Brett Kern @ New England, 12/20/15

Game, Opponent (4 punts)

58.3	Rohn	Stark, @	Indianapolis,	9/13/92

- 55.4 Brad Maynard, vs. N.Y. Giants, 10/1/00
- 55.3 Dave Jennings, @ N.Y. Giants, 12/5/82
- 55 1 Paul Maguire, @ Buffalo, 9/21/69
- 55.0 Lee Johnson, vs. Cincinnati, 10/24/93
- 55.0 Chris Jones, vs. Dallas, 9/14/14

AVERAGE NET YARDS (SINCE 1976)

Career (minimum 250 attempts)

40.8	Brett Kern, 2009-21
37.2	Craig Hentrich, 1998-09
36.6	Grea Montgomery 1988-9

32.3 Cliff Parsley, 1977-82

Season (minimum 40 attempts per 16 games)

Brett Kern. 2017 44.6 43.1 Brett Kern, 2019 41.7 Brett Kern, 2018 40.8 Brett Kern, 2014 40.4 Brett Kern, 2021 Brett Kern, 2012 40.4 Brett Kern, 2015 40.3 39.7 Brett Kern, 2013 Brett Kern, 2011 394 39.2 Craig Hentrich, 1998

Game (minimum 4 punts)

39.1

•	. ,
50.2	Brett Kern @ Miami, 10/8/17
49.8	Brett Kern vs. Kansas City,
	11/10/19

498 Greg Montgomery vs. San Diego,

Greg Montgomery, 1993

- 49.4 Greg Montgomery vs. Buffalo, 12/27/92
- 49.2 Brett Kern vs. Buffalo, 10/6/19
- Brett Kern @ Jacksonville, 11/25/12 49.0
- 48.8 Brett Kern @ Baltimore, 11/9/14
- 48.7 Brett Kern vs. Houston, 10/26/14
- 48.6 Brett Kern @ San Diego, 9/16/12
- 48.5 Craig Hentrich vs. Jacksonville, 11/4/01
- 48 2 Brett Kern vs. Seattle, 9/24/17

Game, Opponent (minimum 4 punts)

59.5	Rohn Stark, @ Indianapolis, 9/13/92
50.0	Pat McAfee, vs. Indianapolis,

- 9/27/15
- 49.8 Pat McAfee, @ Indianapolis, 12/9/12
- 49.5 Shane Lechler, vs. Oakland, 9/12/10
- 49.4 Matt Haack, @ Miami, 10/8/17
- 49.3 Josh Miller, vs. Pittsburgh, 11/21/99 49.0 Kevin Huber, @ Cincinnati, 9/21/14
- Ben Graham, vs. Arizona, 11/29/09 48 0
- 48.0 Brian Hansen, vs. N.Y. Jets, 12/24/94
- 47.8 Bryan Anger, @ Houston, 12/29/19

INDIVIDUAL RECORDS: PUNT RETURNS

Most Seasons Leading Team

- Carl Roaches, 1980-84 5
- 5 Derrick Mason, 1998-2001, 2004
- 4 Billy Johnson, 1974-80
- 4 Bobby Jancik, 1962-67

Most Consecutive Seasons Leading Team

- 5 Carl Roaches, 1980-84
- 4 Billy Johnson, 1974-80
- 4 Bobby Jancik, 1962-67

4 Derrick Mason, 1998-2001

PUNT RETURNS

Career

- Derrick Mason, 1997-2004 182 155 Billy Johnson, 1974-80
- 151 Carl Roaches, 1980-84
- 104 Willie Drewrey, 1985-88, 1993

102 Marc Mariani, 2010-11, 2016

Season

- Derrick Mason, 2000 51 47 Carl Roaches, 1980 46 Marc Mariani, 2011 Willie Drewrey, 1993 41 40 Billy Johnson, 1975
- 39 Carl Roaches, 1981
- 38 Billy Johnson, 1976

INDIVIDUAL RECORDS: PUNT RETURNS

		104	Carl Roaches, @ Cincinnati, 9/28/80	Season	
Game		103	Billy Johnson, vs. N.Y. Jets, 9/18/77	15.4	Billy Johnson, 1977
8	Pacman Jones, @ Miami, 12/24/05	103	Marc Mariani, @ Carolina, 11/13/11		
7	Billy Johnson, vs. Tampa Bay, 9/12/76	101	Pacman Jones, vs. New England, 12/31/06		TOUCHDOWNS
7	Willie Drewrey, vs. Indianapolis,			Career	
	11/23/86	Game, O		5	Billy Johnson, 1974-80
		161	Pete Athas, New Orleans, 10/3/76	4	Pacman Jones, 2005-06
Game, Op	•	154	Travis Benjamin, @ Cleveland,	7	1 acman oones, 2005-00
7	Mike Fuller, San Diego, 12/17/78		9/20/15	Season	
7	Ron Fellows, Dallas, 12/13/82	133	Bruce Taylor, San Francisco,	3	Billy Johnson, 1975
7	Eric Metcalf, Cleveland, 11/8/92	400	11/15/70	3	Pacman Jones, 2006
6	6 times, last by Travis Benjamin, @	126	Billy Johnson, Boston, 11/5/67		
	Cleveland, 9/20/15	105	Dennis Northcutt, Cleveland,	Game	
		400	9/22/02	2	Darius Reynaud, vs. Jacksonville
	YARDS GAINED	102	R.W. McQuarters, Chicago, 11/14/04		(69 and 81 yards), 12/30/12
		100	Jon Staggers, Green Bay, 11/19/72	1	19 times, last by Tommie Campbell
Career					(65 yds), vs. Detroit, 9/23/12
2,040	Billy Johnson, 1974-80	Longost	Punt Return (All TDs)		
1,590	Derrick Mason, 1997-2004	90	Pacman Jones, @ Philadelphia,	Game, O	pponent
1,095	Carl Roaches, 1980-84	90	11/19/06	1	15 times, last by Jakeem Grant (74
1,054	Marc Mariani, 2010-11, 2016	87	Billy Johnson, vs. Cleveland,		yds), @ Miami, 10/9/16
771	Willie Drewrey, 1985-88, 1993	07	10/16/77		
		87	Marc Mariani, vs. Washington,		
Season		0.	11/21/10		
662	Derrick Mason, 2000	83	Billy Johnson, vs. Miami, 11/16/75		
612	Billy Johnson, 1975		2, com.co, vora,,,		
539	Billy Johnson, 1977	Longest I	Return, Opponent (All TDs)		
0		93	Bill Baird, N.Y. Jets,11/10/63		
Game	Danius Daymayd yn Jaskaanyilla	85	Jon Staggers, Green Bay, 11/19/72		
160	Darius Reynaud, vs. Jacksonville, 12/30/12	83	Phillip Buchanan, @ Oakland,		
127	Billy Johnson, vs. Cincinnati,		9/29/02		
127	10/5/75	82	Keith Moody, Buffalo, 10/15/78		
117	Derrick Mason, vs. Cleveland,	82	Corey Sawyer, Cincinnati, 9/25/94		
117	11/19/2000				
113	Billy Johnson, @ San Francisco,	Y	ARDAGE AVERAGE		
110	12/7/75				
110	Billy Johnson, vs. Cleveland,	Career			
110	10/16/77	13.2	Billy Johnson, 1974-80		
104	Billy Johnson, @ Cleveland, 9/22/74		,,		
	, , , , , , , , , , , , , , , , , , , ,	I		l .	

INDIVIDUAL RECORDS: KICKOFF RETURNS

KICKOFF RETURNS

Most Seasons Leading Team

- 4 Billy Jancik, 1962-67 4 Billy Johnson, 1974-80
- 4 Carl Roaches, 1980-84

Most Consecutive Seasons Leading Team

4 Billy Johnson, 1974-77

Career

- Bobby Jancik, 1962-67 158 156 Derrick Mason, 1997-2004 150 Carl Roaches, 1980-84 Billy Johnson, 1974-80 121 Marc Mariani, 2010-11, 2016 118
- 111 Mel Gray, 1995-97

Season

60 Marc Mariani, 2010 53 Darius Reynaud, 2012

- 53 Mel Gray, 1995
- 50 Mel Gray, 1996
- 50 Bobby Wade, 2006
- 45 Bobby Jancik, 1963
- 43 Pacman Jones, 2005
- 42 Mike Archie, 1998
- 42 Derrick Mason, 2000

Game

- 8 Bobby Jancik, vs. Boston, 12/8/63 8 Bobby Jancik, @ Oakland, 12/22/63
- 8 Jason McAddley, vs. Denver, 12/25/04

Game, Opponent

- 8 Brian Baschnagel, Chicago, 11/6/77
- 8 Antonio Chatman, @ Green Bay, 12/12/04
- 7 Bo Roberson, @ Oakland, 12/22/63
- 7 Glyn Milburn, Denver, 11/26/95
- 7 David Dunn, @ Cincinnati, 9/24/95
- 7 Aveion Cason, @ Detroit, 11/27/08

- Deji Karim, @ Jacksonville, 10/18/10
- 7 Michael Walker, vs. Jacksonville, 11/24/19

YARDS GAINED

Career

- Bobby Jancik, 1962-67 4,185
- 3,496 Derrick Mason, 1997-2004
- Carl Roaches, 1980-84 3,276
- 2.902 Billy Johnson, 1974-80
- 2,838 Marc Mariani, 2010-11, 2016
- 2,592 Mel Gray, 1995-97

Season

- 1,530 Marc Mariani, 2010
- Bobby Jancik, 1963 1,317
- 1,240 Darius Reynaud, 2012
- Mel Gray, 1996 1.224
- 1,194 Bobby Wade, 2006

INDIVIDUAL RECORDS: KICKOFF RETURNS

1,183	Mel Gray, 1995	Longest	Kickoff Return, Opponent (All TDs)		
1,132	Derrick Mason, 2000	107	Josh Huff, @ Philadelphia, 11/23/14	Season	
1,127	Pacman Jones, 2005	102	Jakeem Grant, @ Miami, 9/9/18	1	18 times, last
		101	Eric Metcalf, Cleveland, 12/9/90		
Game		100	Art Baker, @ Buffalo, 9/9/62	Game	
240	Bobby Jancik, @ Oakland, 12/22/63	100	Goldie Sellers, @ Denver, 10/2/66	1	18 times, last
221	Bobby Jancik, vs. Boston, 12/8/63	99	Tremain Mack, @ Cincinnati,		Indianapolis,
209	Leon Washington, @ Denver,		11/14/99		
	12/8/13	99	LaRod Stephens-Howling, Arizona,		
			11/29/09	Game, O	pponent
Game, Op	ponent	98	Alvis Whitted, Jacksonville, 12/26/99	1	13 times, last
185	Brian Baschnagel, Chicago, 11/6/77	97	Marc Logan, Miami, 10/1/89		Miami, 9/9/18
178	Glyn Milburn, Denver, 11/26/95		-		

AVERAGE YARDAGE

Career (75 returns) 26.5

26.5	Bobby Jancik, 1962-67
24.1	Marc Mariani, 2010-11, 2016
24.0	Billy Johnson, 1974-80
23.4	Mel Gray, 1995-97
22.4	Derrick Mason, 1997-2004
21.8	Carl Roaches, 1980-84

Season

31.7	Darius Jennings, 2018
31.3	Ken Hall, 1960
30.3	Bobby Jancik, 1962

TOUCHDOWNS

Career

2 Billy Johnson, 1974-80 2 Carl Roaches, 1980-84 st by A.J. Brown, 2020

st by A.J. Brown, @ s, 11/29/20

st by Jakeem Grant, @

INDIVIDUAL RECORDS: COMBINED YARDS

7,643 Derrick Henry, 2016-21 (6,797

Combined Yards = Rushing + Receiving + Interception Returns + Kickoff Returns + Punt Returns + Fumble Returns

Deji Karim, @ Jacksonville,

LaRod Stephens-Howling, Arizona,

Darius Reynaud, vs. Detroit, 9/23/12

Ken Hall, @ N.Y. Titans, 10/23/60

Marc Mariani (16 yards) & Tommie Campbell (84 yards), vs. Tampa

Marc Mariani, vs. Denver, 10/3/10

Carl Roaches, vs. Pittsburgh,

Carl Roaches, vs. Cincinnati,

Bob Gresham, @ Cincinnati,

Derrick Mason, @ Cincinnati,

10/18/10

11/29/09

9/23/73

11/18/01

9/18/83

10/4/81

Bay, 11/27/11

Longest Kickoff Return (All TDs)

Career

168

167

105

104

103

101

100

98

97

96

12,153	Eddie George, 1996-03 (10,009
	rushing, 2,144 receiving)
11,202	Derrick Mason, 1997-2004 (6,114
	rec., 3,496 KO returns, 1,590 PR, 2
	rushing)
9,985	Chris Johnson, 2008-2013 (7,966
	rushing, 2,003 receiving, 17 KO
	returns)

9,292 Earl Campbell, 1978-84 (8,574 rushing, 718 receiving) 8,704 Ernest Givins, 1986-94 (7,935 receiving, 397 PR, 345 rushing, 27 KO returns)

•	rushing, 846 receiving)
7,500	Drew Hill, 1985-91 (1 rushing, 7,477
	receiving, 22 KO returns)
7,421	Ken Burrough, 1971-81 (6,907 re-
	ceiving, 455 KO returns, 59 rushing)
Season	
2,690	Derrick Mason, 2000 (1 rushing, 895
	receiving, 1,132 kickoff returns, 662
0.500	punt returns)
2,509	Chris Johnson, 2009 (2,006 rushing, 503 receiving)
2,141	Derrick Henry , 2020 (2,027 rush-
	ing, 114 receiving)
2,043	Billy Cannon, 1961, (948 rushing,
	586 receiving, 70 punt returns, 439
	kickoff returns)

2,004	ing, 748 kick returns, 128 punt returns)
1,981	Earl Campbell, 1980, (1,934 rushing, 47 rec.)
1,962	Eddie George, 2000 (1,509 rushing 453 rec.)
Game 373	Billy Cannon, @ N.Y. Titans, 12/10/61

Derrick Mason 2001 (1.128 receiv-

INDIVIDUAL RECORDS: YARDS FROM SCRIMMAGE

Scrimmage Yards = Rushing + Receiving

Career

12,153 Eddie George, 1996-2003 (10,009 rushing, 2,144 receiving) Chris Johnson, 2008-2013 (7,966 9,968 rushing, 2,003 receiving) Earl Campbell, 1978-1984 (8,574 9,292 rushing, 718 receiving) 8,280 Ernest Givins, 1986-1994 (345 rushing, 7,935 receiving) **Derrick Henry**, 2016-21 (6,797 rushing, 846 receiving) 7,478 Drew Hill, 1985-1991 (1 rushing,

Season

- *2,509 Chris Johnson, 2009 (2,006 rushing, 503 receiving)
- 2,141 Derrick Henry, 2020 (2,027 rushing, 114 receiving)
- Earl Campbell, 1980 (1,934 rushing, 1,981 47 receiving)
- Eddie George, 2000 (1,509 rushing, 1.962 453 receiving)
- * Denotes NFL Record

Game

- Billy Cannon, @ N.Y. Titans, 330
 - 12/10/61
- 284 Chris Johnson, vs. Houston, 9/20/09

- 272 Charlie Hennigan, @ Boston, 10/13/61
- 264 Derrick Henry, at Houston, 1/3/21 250
 - Derrick Henry, vs. Houston, 10/18/20
- 249 Eddie George, vs. Oakland, 12/9/99
- 245 Haywood Jeffires, @ Kansas City,
- 239 Chris Johnson, vs. Jacksonville, 11/1/09
- 238 Derrick Henry, vs. Jacksonville, 12/6/18
- 237 Derrick Henry, at Seattle, 9/19/21

INDIVIDUAL RECORDS: INTERCEPTIONS

Most Seasons Leading Team

5 Darryll Lewis, 1991-98

7,477 receiving)

- 4 Kevin Byard, 2017-19, 2021
- 4 Michael Griffin, 2008, 2010-12
- 4 Samari Rolle, 1998-04
- 3 Jason McCourty, 2011-12, 2014
- 3 Jim Norton, 1960-68

Most Consecutive Seasons Leading Team

5 Darryll Lewis, 1994-98

Career

- Jim Norton, 1960-68 45
- 31 Cris Dishman, 1988-96
- 30 Freddy Glick, 1961-66
- 27 Tony Banfield, 1960-65
- 27 W.K. Hicks, 1964-69
- 27 Darryll Lewis, 1991-98
- 26 Mike Reinfeldt, 1976-83
- 25 Ken Houston, 1967-72
- 25 Michael Griffin, 2007-15 24 Zeke Moore, 1967-77
- 23 Kevin Byard, 2016-21
- 23 Willie Alexander, 1971-79
- 23 Samari Rolle, 1998-2004

Season

- Freddy Glick, 1963 12
- 12 Mike Reinfeldt, 1979
- 10 Miller Farr, 1967

Game

Nine players, last by Kevin Byard, @ Cleveland, 10/22/17

Game, Opponent

- Bobby Hunt, @ Kansas City, 10/4/64 4
- 3 Eight times, last by Glover Quin, @ Houston, 11/28/10

Consecutive Games Intercepted By

- Pete Jaquess, 1964 5
- 4 Freddy Glick, 1963
- 4 Jim Norton, 1967
- 4 Miller Farr, 1967
- 4 Cris Dishman, 1991, 1993
- 4 Bo Orlando, 1991
- 4 Michael Griffin, 2010

YARDS GAINED

Career

- 650 Ken Houston, 1967-72
- Jim Norton, 1960-68 592
- 540 Darryll Lewis, 1991-98
- 457 W.K. Hicks, 1964-69

Season

- Miller Farr, 1967 264 220 Ken Houston, 1971
- 205 Mike Reinfeldt, 1979

Game

- 128 Miller Farr, @ N.Y. Jets, 10/15/67
- Michael Griffin, vs. Pittsburgh, 115 12/21/08
- 109 Zach Brown, vs. Jacksonville, 12/30/12

Game, Opponent

- Charlie McNeil, @ San Diego, 177
 - 9/24/61
- 108 Bobby Hunt, @ Kansas City, 10/4/64
- 100 Rod Woodson, @ Oakland, 9/29/02

Longest Interception Returns (All TDs)

- 99 Cortland Finnegan, vs. Houston, 9/21/08
- 98 Pete Jaquess, @ Oakland, 9/19/64
- 98 Darryll Lewis, @ Chicago, 10/22/95
- 97 Jordan Babineaux, @ Cleveland, 10/2/11
- 95 Willie Alexander, @ Green Bay, 9/25/77

Longest Interception Returns, Opponent

- 98 Bob Suci, @ Boston, 11/1/63 (TD)
- 95 Marlon McCree, @ Houston, 12/21/03 (TD)
- 91 Booker Edgerson, @ Buffalo, 11/1/64 (TD)
- 86 Glen Edwards, Pittsburgh, 9/30/73
- 86 Whitney Mercilus, Houston, 12/15/19

- Adam Archuleta, @ St. Louis, 85 9/25/05 (TD)
- 82 Rod Woodson, @ Oakland, 9/29/02 (TD)
- 82 Kamu Grugier-Hill, Houston, 11/21/21

TOUCHDOWNS

Career

- Ken Houston, 1967-72 9
- 5 Miller Farr. 1967-69
- 5 Darryll Lewis, 1991-98

Season

4 Ken Houston, 1971

Game

- 2 Zach Brown, vs. Jacksonville, 12/30/12
- 2 Miller Farr, vs. Buffalo, 12/7/68
- 2 Ken Houston, vs. San Diego, 12/19/71

Game, Opponent

- Lemar Parrish, Cincinnati, 12/17/72 2
- 1 many times, last by Trumaine John
 - son, vs. N.Y. Jets, 12/2/18

INDIVIDUAL RECORDS: SACKS

Career 3.5 Jason Jones, vs. Pittsburgh, 105.0 Elvin Bethea, 1968-83 12/21/08 74.5 Ray Childress, 1985-95 3.0 35 times, last by Jeffery Simmons, 66.0 Jesse Baker, 1979-87 at L.A. Rams, 11/7/21 Consecutive Games, One or More Sacks Season 17.0 Elvin Bethea, 1973 Curley Culp, 1974-75 Jesse Baker, 1979 Jevon Kearse, 1999 15.5 8 15.0 William Fuller, 1991 7 Sean Jones, 1990 14.5 Jevon Kearse, 1999 6 Jesse Baker, 1979 6 Jesse Baker, 1981-82 Game 6 Jevon Kearse, 2003 Harold Landry III, 2021 4.0 Ed Hussmann, vs. Dallas, 11/4/62 5 Ed Hussmann, vs. N.Y. Jets, 5 Harold Landry III, 2019 4.0 11/14/62 5 Brian Orakpo, 2016 4.0 Elvin Bethea, @ San Diego, 5 Sean Jones, 1992 10/17/76 5 William Fuller, 1991 4.0 Jesse Baker, vs. Kansas City, Most Games with Two or More Sacks, Career 9/16/79 William Fuller, vs. Pittsburgh, 4.0 26 Elvin Bethea, 1968-83 11/28/93 13 Jesse Baker, 1979-87

13	Ray Childress, 1985-95
12	Sean Jones, 1988-93
10	Jevon Kearse, 1999-2003

INDIVIDUAL RECORDS: FUMBLE RETURNS

Opponents' Fumble Returned for TD's, Career

- 4 Keith Bulluck, 2000-09
- 3 Doug Cline, 1960-66
- 3 Marcus Robertson, 1991-2000
- 2 Johnny Peacock, 1969-70
- 2 Robert Lyles, 1984-90
- 2 Ray Childress, 1985-95
- 2 Cris Dishman, 1988-96
- 2 Antwan Odom, 2004-07
- 2 Jason McCourty, 2009-16 2
 - Wesley Woodyard, 2014-19

Opponents' Fumble Returned for TD's, Season

- 2 Doug Cline, 1961
- 2 Marcus Robertson, 1997

2 Antwan Odom, 2005

Opponents' Fumble Returned for TD's, Game

60 times, last by Kevin Byard at Jacksonville, 10/10/21

Longest Fumble Return (All TDs)

- C.L. Whittington, @ New Orleans,
- 93 Robert Lyles, @ Cincinnati, 10/19/86
- Cortland Finnegan, vs. Jacksonville, 92 12/17/06

INDIVIDUAL RECORDS: BLOCKED KICKS

Blocked Punts Returned for Touchdowns, Career

Cris Dishman, 1988-96

Blocked Punts Returned for Touchdowns, Game

1 13 times, last by Jason McCourty, vs. Indianapolis. 10/30/11

Blocked Field Goals Returned for Touchdowns, Game

Mark Johnston, 62 yards (11/26/61 vs. Denver)

- 1 Tony Banfield, 50 yards (12/9/62 vs. Oak.)
 - Ken Houston, 71 yards (10/15/67 @ N.Y. Jets)
- Donald Mitchell, 69 yards (10/21/01 1 @ Detroit)
- Tye Smith, 63 yards (12/1/19 @ 1 Indianapolis)

Blocked Field Goal, Last Time

1

Denico Autry, vs. Miami, 1/2/22

Blocked Punt, Last time

Tim Shaw vs. Pittsburgh, 10/11/12

TEAM RECORDS: GAMES WON & LOST

GAMES WON

Most Consecutive Games Won

13 (Dec. 16, 2007-Nov. 16, 2008) 11 (Oct. 17, 1993-Jan. 2, 1994)

Most Consecutive Games Without Defeat

13 (Dec. 16, 2007-Nov. 16, 2008) 11 (Oct. 13, 1961-Sept. 9, 1962) 11 (Oct. 17, 1993-Jan. 2, 1994)

Most Games Won, Season

13 (1999, 2000, 2008) 12 (1993, 2003, 2021)

11 (1962, 1979, 1980, 1991, 2002, 2020)

Most Consecutive Games Won, Season

11 (Oct. 17, 1993-Jan. 2, 1994)

Most Consecutive Games Won, Start of Season

10 (Sept. 7-Nov. 16, 2008) 5 (Sept. 14-Oct. 18, 2020) 3 (Sept. 12-Sept. 26, 1999) 3 (Sept. 1-Sept. 16, 1991)

Most Consecutive Games Won, End of Season

11 (Oct. 17, 1993-Jan. 2, 1994)

Most Consecutive Games Without Defeat, Season

11 (Oct. 17, 1993-Jan. 2, 1994)

Most Consecutive Games w/out Defeat, Start of Season

10 (Sept. 7-Nov. 16, 2008) 5 (Sept. 14-Oct. 18, 2020) 3 (Sept. 12-Sept. 26, 1999) 3 (Sept. 1-Sept. 16, 1991)

Most Consecutive Games w/out Defeat, End of Season

11 (Oct. 17, 1993-Jan. 2, 1994)

Most Home Games Won, Season

8 (1999) 7 (1988, 1991, 1993, 2000, 2003, 2008, 2021)

Most Consecutive Home Games Won

12 (Sept. 12, 1999-Nov. 5, 2000) 10 (Oct. 6, 2002-Nov. 16, 2003) 9 (Dec. 6, 1987-Nov. 20, 1988) 9 (Nov. 26, 1990-Nov. 17, 1991)

Most Consecutive Home Games Without Defeat

12 (Sept. 12, 1999-Nov. 5, 2000) 10 (Oct. 6, 2002-Nov. 16, 2003) 9 (Dec. 6, 1987-Nov. 20, 1988) 9 (Nov. 26, 1990-Nov. 17, 1991)

Most Road Games Won, Season

6 (1996, 2000, 2008, 2020)

Most Consecutive Road Games Won

8 (Dec. 16, 2007-Nov. 27, 2008) 5 (Dec. 1, 2019-Sept. 27, 2020) 5 (Nov. 19, 2006-Sept. 24, 2007) 5 (Oct. 17-Dec. 25, 1993) 5 (Oct. 29, 1961-Sept. 9, 1962)

Most Consecutive Road Games Without Defeat

8 (Dec. 16, 2007-Nov. 27, 2008) 6 (Oct. 13, 1961-Sept. 9, 1962)

Most Shutout Games Won or Tied, Season

2 (1966, 1977, 1993)

Overtime Wins, Regular Season

(@ Cincinnati, 9/23/79) 30-27 27-24 (vs. N.Y. Jets. 10/28/79) 23-20 (vs. Pittsburgh, 12/2/84) 17-14 (@ Indianapolis, 9/4/88) (vs. Dallas, 11/10/91) 26-23 (vs. Kansas City, 9/20/92) 23-20 (@ Cincinnati, 10/6/96) 30-27 24-21 (vs. Oakland, 8/31/97) 17-14 (vs. Kansas City, 9/10/00) 31-28 (vs. Tampa Bay, 10/14/01) 32-29 (@ N.Y. Giants, 12/1/02) (@ Houston, 12/10/06) 26-20 19-16 (vs. Green Bay, 11/2/08) 27-24 (vs. Miami, 12/20/09) 44-41 (vs. Detroit, 9/23/12) 34-28 (@ New Orleans, 11/8/15) (@ Cleveland, 10/22/17) 12-9

26-23 (vs. Philadelphia, 9/30/18) 42-36 (vs. Houston, 10/18/20)

30-24 (@ Baltimore, 11/22/20) 33-30 (@ Seattle, 9/19/21) 34-31 (@Indianapolis, 10/31/21)

GAMES LOST

Most Consecutive Games Lost

18 (Oct. 9, 1972-Oct. 28, 1973)

Most Consecutive Games Without a Victory

18 (Oct. 9, 1972-Oct. 28, 1973)

Most Games Lost, Season

14 (1983, 1994, 2014)

Most Consecutive Games Lost, Season

11 (Oct. 9-Dec. 17, 1972)

Most Consecutive Games Lost, Start of Season

10 (Sept. 4-Nov. 6, 1983)

Most Consecutive Games Lost, End of Season

11 (Oct. 9-Dec. 17, 1972)

Most Consecutive Games Without Victory, Season

11 (Oct. 9-Dec. 17, 1972)

Most Consecutive Games Without Victory, Start of Season

10 (Sept. 4-Nov. 6, 1983)

Most Consecutive Games Without Victory, End of Season

11 (Oct. 9-Dec. 17, 1972)

Most Consecutive Home Games Lost

13 (Oct. 9, 1972-Dec. 16, 1973)

Most Consecutive Home Games Without Victory

13 (Oct. 9, 1972-Dec. 16, 1973)

Most Consecutive Road Games Lost

23 (Sept. 27, 1981-Nov. 4, 1984)

Most Consecutive Road Games Without Victory

23 (Sept. 27, 1981-Nov. 4, 1984)

Most Shutout Games Lost or Tied, Season

2 (1972, 1985)

TIE GAMES

Ties

31-31 (@ Boston, 10/13/61) 28-28 (@ N.Y. Jets, 10/15/67) 31-31 (vs. Cincinnati, 11/9/69) 20-20 (@ Denver, 11/16/69) 31-31 (@ San Diego, 10/25/70) 13-13 (vs. New Orleans, 10/3/71)

Most Tie Games, Season

2 (1969)

TEAM RECORDS: SCORING

Most Points, Season 21 (@ Tampa Bay, 9/13/15) Most Two-Point Conversions, Game (1961)21 (vs. Houston, 12/19/10) 513 2 (vs. N.Y. Jets, 9/10/06) 491 (2020)21 (@ Detroit, 11/27/08) (34 times, last at N.Y. Jets, 10/3/21) (vs. St. Louis, 10/31/99) (2003)21 435 (1988)424 Most Two-Point Conversions, Opponent, Most Points, Second Quarter Game **Fewest Points, Season** 31 (vs. Cleveland, 12/9/90) 3 (@ Pittsburgh, 11/1/98) (1982, nine games) 28 (vs. Cincinnati, 11/18/79) 136 (1967) 199 Most Two-Point Conversion Attempts, Most Points, Third Quarter Season Most Points, Game (vs. Jacksonville, 11/24/19) (2020)(vs. Cleveland, 12/9/90) 28 (vs. San Diego, 12/19/71) (1994)58 (vs. Kansas City, 10/24/65) 56 (vs. N.Y. Titans, 10/14/62) 28 55 (vs. Oakland, 9/9/61) Most Two-Point Conversion Attempts, Opp., 55 (at Denver, 11/5/61 Most Points, Fourth Quarter Season (vs. San Diego, 12/19/71) (vs. Philadelphia, 10/24/10) 49 27 8 (2020)(at Oakland, 12/22/63) 24 6 49 (vs. Denver, 11/26/61) (1999)49 (vs. N.Y. Titans, 11/19/61) 24 (vs. N.Y. Giants, 11/26/06) 48 (vs. Cincinnati, 10/14/90) 24 (vs. Buffalo, 11/15/09) **FIELD GOALS** 48 (at N.Y. Titans, 12/10/61) 48 (at Green Bay, 10/11/04) Most Consecutive Games Scoring (Nov. 14, 1999 - Dec. 21, 2008) 160 Most Field Goals Attempted, Season Most Points, Both Teams, Game 155 (Dec. 3, 1989 - Oct. 31, 1999) 42 (2017)(Oakland 52. Oilers 49. @ Oakland. 121 (1977-85)40 (1969)101 12/22/63) 39 (2007)88 (Buffalo 47, Oilers 41, @ Houston, 38 (1996)TOUCHDOWNS 9/24/89) 37 (1989)Most Touchdowns, Season Fewest Points, Game Most Field Goals Attempted, Game (1961)(21 times, last at Denver, 10/13/19) (at Houston, 10/21/07) 6 (five times, last @ Minnesota, Fewest Touchdowns, Season Fewest Points, Both Teams, Game 9/27/20) (1967)(Oilers 6, Pittsburgh 0, @ Houston, 12/4/80) Most Field Goals Attempted, Both Teams, Game Most Points, Shutout Victory, Game 10 (Buffalo 7, @ Oilers 3, 12/5/65) Most Touchdowns, Game (Oilers vs. Oakland, 9/9/61) 9 (Tennessee 6, @ New England 3, (Oilers vs. N.Y. Titans, 10/14/62; Oilers vs. Clev., 12/9/90) (Washington 6, @ Tennessee 3, Fewest Points, Shutout Victory, Game 9 (Oilers vs. Pittsburgh, 12/4/80) 11/21/10) Most Touchdowns, Both Teams, Game 9 (Detroit 4, @ Tennessee 5, 9/23/12) (Oilers 7, Oakland 7, @ Oakland, Largest Margin of Victory, Game q (Tennessee 3, @ Oakland 6, 12/22/63) (Oilers 55, Oakland 0, @ Houston, 11/24/13) 55 9/9/61) 9 (Tennessee 3, @ San Francisco 6, POINTS AFTER TOUCHDOWN 12/17/17) Largest Margin of Defeat, Game 59 (Titans 0 at New England 59, Most PATs, Season Most Field Goals, Season 10/18/09) (1961)36 (1998)65 54 (Oilers 7 at Cincinnati 61, 12/17/89) 35 (2017)Most PATs, Game 35 (2007)Smallest Margin of Victory, Game 32 (Oilers vs. N.Y. Titans, 10/14/62) (1996)8 (14 times, last Titans 31, Vikings 30, (four times, last vs. Cleveland, 29 (1993, 2008, 2011) @ Min., 9/27/20) 12/9/90) Fewest Field Goals, Season Smallest Margin of Defeat, Game Most PATs, Both Teams, Game (2019)(22 times, last Titans 19 @ Chargers (Oilers 7, Oakland 7, @ Oakland, 8 (1968)1 14 20, 10/21/18) 12/22/63) Most Field Goals, Game (@ Houston, 10/21/07) Most Points Overcome to Win Game 8 TWO-POINT CONVERSIONS (at Cincinnati, 9/23/79) 6 (@ Minnesota, 9/27/20) 24 23 (at New England, 11/12/78) 5 (vs. Miami, 9/28/69; @Philadelphia, Most Two-Point Conversions, Season 21 (at Atlanta, 11/23/03) 12/3/00) 4 (2020)21 (vs. N.Y. Giants, 11/26/06) 4 (1994)Most Field Goals, Both Teams, Game Most Points, One Half (Tennessee 3, @ San Francisco 6, Most Two-Point Conversions, Opponent, (vs. Cleveland, 12/9/90) 12/17/17) Season

(1999)

(1998)

4

4

Most Points, First Quarter

(@ Indianapolis, 12/5/04)

(vs. Green Bay, 11/13/16)

24

21

8

8

(Tennessee 3, @ Buffalo 5,

(Tennessee 8, @ Houston 0,

12/24/06)

10/21/07)

TEAM RECORDS: SCORING

8 (Indianapolis 3, @ Tennessee 5, 10/16/17

7 (19 times, last Tennessee 6, @ Minnesota 1, 9/27/20)

TEAM RECORDS: FIRST DOWNS

Most First Downs, Season

381 (2020)376 (1990)

Fewest First Downs, Season

(1982, nine games) 138

199 (1976)

Most First Downs, Game

(vs. Cleveland, 12/9/90) 34

Fewest First Downs, Game

(at Cleveland, 10/21/73) 5 (vs. Jacksonville, 12/17/06)

Most First Downs, Both Teams, Game

(Tennessee 21, Detroit 36, @ Tennessee, 9/23/12, OT)

56 (Tennessee 31, Houston 25, @ Ten-

nessee, 10/18/20, OT)

(Tennessee 32, Arizona 24, @ 56

Tennessee, 12/15/13, OT)

(Houston 33, Buffalo 23, @ 56

Houston, 9/24/89, OT)

55 (Three times, last Tennessee 28,

Detroit 27, @ Tennessee, 12/20/20)

Most First Downs Rushing, Season

155 (1980)

Fewest First Downs Rushing, Season

(1982, nine games)

62 (1971)

Most First Downs Rushing, Game

(three times, last @ Houston,

1/3/21)

Fewest First Downs Rushing, Game

(six times, last @ Denver, 10/13/19)

Most First Downs Passing, Season

251 (1990)

Fewest First Downs Passing, Season

81 (1982, nine games)

86 (1967)

Most First Downs Passing, Game

(@ Oakland, 12/19/04)

Fewest First Downs Passing, Game

(twice, last @ Buffalo, 11/10/85)

Most First Downs By Penalty, Season

37 (2015)

36 (2020)36 (2019)

36 (2017)

36 (2013)34 (2021)

32 (2016)

Fewest First Downs By Penalty, Season

(1982, nine games) 5

10 (1967)

Most First Downs By Penalty, Game

(vs. Indianapolis, 11/12/20)

7 (@ Atlanta, 9/9/90)

TEAM RECORDS: NET YARDS GAINED

Most Yards Gained, Season

6,343 (2020) 6,288 (1961)

6,222

(1990)Fewest Yards Gained, Season

2,373 (1982, nine games)

3,191 (1972)

Most Yards Gained, Game

607 (vs. Houston, 10/18/20, overtime) 583 (vs. Dallas, 11/10/91, overtime)

Fewest Yards Gained, Game

(vs. Dallas, 11/24/74)

TEAM RECORDS: RUSHING

Most Rushing Attempts, Season

616 (1979)605 (1978)

Fewest Rushing Attempts, Season

225 (1982, nine games)

324 (1965)

Most Rushing Attempts, Game

56 (vs. San Diego, 9/28/75) 55 (vs. Oakland, 9/9/61)

Fewest Rushing Attempts, Game

7 (vs. N.Y. Giants, 12/8/85) 9 (vs. Cincinnati, 10/24/76) 10 (@ San Diego, 9/16/12)

Most Yards Gained Rushing, Season

2,690 (2020)2,635 (1980)2.592 (2009)2,571 (1979) Fewest Yards Gained Rushing, Season

799 (1982, nine games)

1,106 (1971)

Most Yards Gained Rushing, Game

332 (@ Kansas City, 10/19/08) 305 (vs. Jacksonville, 11/1/09)

296 (vs. Kansas City, 11/27/77)

292 (@ Detroit, 11/27/08)

TEAM RECORDS: RUSHING

Fewest Yards Gained Rushing, Game

19 (twice, last vs. San Diego, 12/12/65)

Highest Average Gain Rushing, Season

5.2 (2009) 5.2 (2020) 5.0 (2019) 4.7 (2006)

4.6 (three times, last in 2016)

Most Touchdowns Rushing, Season

26 (2020) 26 (1988)

Fewest Touchdowns Rushing, Season

5 (1982, nine games)

6 (2014) 6 (1976) Most Touchdowns Rushing, Game

(vs. L.A. Chargers, 9/18/60)

TEAM RECORDS: PASSING

Most Passes Attempted, Season

667 (1991)

Fewest Passes Attempted, Season

287 (1982, nine games)

333 (1967)

Most Passes Attempted, Game

8 (@ Buffalo, 11/1/64 — 37 complet-

61 (vs. Oakland, 11/7/65 — 27 com-

pleted) 61 (@ Oakland, 12/19/04 — 40 com-

pleted)

Fewest Passes Attempted, Game

6 (vs. Cincinnati, 10/4/81)

Most Passes Attempted, Both Teams

98 (Titans 61, Oakland 37, @ Oakland, 12/19/04)

97 (Oilers 44, Denver 53, @ Houston, 12/2/62)

97 (Titans 42, Detroit 55, @ Tennessee, 9/23/12)

Most Passes Completed, Season

411 (1991)

Fewest Passes Completed, Season

144 (1967)

Most Passes Completed, Game

41 (vs. Dallas, 11/10/91 — overtime)

Fewest Passes Completed, Game

1 (vs. Cincinnati, 10/4/81)

Most Yards Gained Passing, Season

4,805 (1990)

Fewest Yards Gained Passing, Season

1,381 (1967)

Most Yards Gained Passing, Game

527 (@ Kansas City, 12/16/90)

Fewest Yards Gained Passing, Game

-7 (@ New England, 10/18/09)

Most Times Sacked, Season

65 (1994) 58 (1985)

Fewest Times Sacked, Season

11 (1962) 12 (2008)

Most Times Sacked, Game

12 (vs. Dallas, 9/29/85)

Most Times Sacked, Both Teams, Game

14 (Oilers 12, Dallas 2, @ Houston, 9/29/85)

Most Touchdowns Passing, Season

48 (1961)

Fewest Touchdowns Passing, Season

9 (2007)

Most Touchdowns Passing, Game

7 (twice, last vs. N.Y. Titans, 10/14/62)

Most Touchdowns Passing, Both Teams, Game

11 (Oilers 5, Oakland 6, @ Oakland,

12/22/63)

Most Passes Had Intercepted, Season

48 (1962)*

Fewest Passes Had Intercepted, Season

7 (2020) 8 (2019) 9 (2003, 2008)

10 (1998)

Most Passes Had Intercepted, Game

6 (six times, last @ Cleveland, 11/30/86)

* Denotes League Record

TEAM RECORDS: PUNTING

Most Punts, Season

100 (1976) 96 (1994) 93 (1979)

Fewest Punts, Season

34 (1990)

Most Punts, Game

11 (three times, last @ Pittsburgh, 12/3/95)

Fewest Punts, Game

0 (five times, last vs. Cincinnati, 10/27/91)

Highest Average Distance, Punting, Season

49.7 (2017)47.4 (2015)47.2 (1998)47.1 (2019)46.8 (2014)46.4 (2018)45.3 (1993)45 2 (1992)

Highest Average Distance, Punting, Game

60.5 (vs. Pittsburgh, 10/25/20) 59.2 (vs. Buffalo, 12/27/92) Highest Net Average, Punting, Season 44.6 (2017)

43.1 (2019)417 (2018)40.8 (2014)40.3 (2015)40.1 (2020)39.8 (2021)39.4 (2012)39.4 (2011)

TEAM RECORDS: PUNT RETURNS & KICKOFF RETURNS

PUNT RETURNS

Most Punt Returns, Season

53 (2000)52 (1968)

Fewest Punt Returns, Season

(1960)

Most Punt Returns, Game

(vs. Tampa Bay, 9/12/76) 10

Most Yards, Punt Returns, Season

671 (2000)(1975)620

Fewest Yards, Punt Returns, Season

104 (1982, 9 games)

118 (1961)

Highest Average, Punt Returns, Season

15.3 (2012)15.0 (1977)

Most Touchdowns, Punt Returns, Season

(1975, 2006 and 2012)

Most Touchdowns, Punt Returns, Game (vs. Jacksonville, 12/30/12) 2

1 (19 times, last vs. Detroit, 9/23/12)

KICKOFF RETURNS

Most Kickoff Returns, Season

83 (1983)

Fewest Kickoff Returns, Season

23 (2018)28 (2017)30 (2019)31 (1993)32 (2011)33 (2016)

33

(2015)Most Kickoff Returns, Game

> (twice, last at Cincinnati, 12/17/89) 10

Most Yards, Kickoff Returns, Season

1,835 (2006)1,721 (1981)

Fewest Yards, Kickoff Returns, Season

589 (1993)

(2017)618 629 (2016)638 (2019)680 (2015)737 (2018)767 (2020)

Highest Average, Kickoff Returns, Season

32.0 $(2018)^*$ 26.1 (2000)26.0 (2011)25.9 (1962)

Most Touchdowns, Kickoff Returns, Season

(three times, last in 1983)

Most Touchdowns, Kickoff Returns, Game

> (18 times, last @ Indianapolis, 11/29/20)

TEAM RECORDS: FUMBLES

Most Fumbles, Season

42 (1994)41 (1985)

Fewest Fumbles, Season

10 (2017)

14 (1982, nine games)

15 (2020)

(1962, 1999, 2011 and 2016) 17

Most Fumbles, Game

(@ Pittsburgh, 12/9/73)

Most Fumbles Lost, Season

25 (1994) Fewest Fumbles Lost, Season

5 (2020)6 (2018)

(1967, 2006 and 2016) 7 8 (2008, 2011 and 2017)

Most Fumbles Lost, Game (twice, last vs. Philadelphia, 12/2/91)

Most Opponents' Fumbles Recovered,

Season

28 (1977) Most Opponents' Fumbles Recovered, Game

(@ Kansas City, 10/12/69)

Fewest Opponents' Fumbles Recovered, Season

4 (2014)5 (2012)

(2016, 2018, 2021) 6

7 (2009)

8 (five times, last in 2020)

TEAM RECORDS: BLOCKED KICKS

Most Blocked Field Goals, Season

(1961)

Most Blocked Field Goals, Game

2 (at Indianapolis, 12/1/19) 2 (at Baltimore, 12/14/97)

2 (at Cleveland, 9/13/81) 2 (vs. Denver, 11/26/61)

Most Blocked Extra Points, Season

(1975)

Most Blocked Extra Points, Game

2 (at Cincinnati, 12/23/90)

2 (vs. Miami, 11/16/75) Most Blocked Punts, Season

(1988)

Most Blocked Punts, Game

2 (at Pittsburgh, 10/16/88)

2 (at Philadelphia, 10/2/88)

TEAM RECORDS: PENALTIES

Fewest Penalties, Season (any)

52 (1982, nine games)

58 (1963)

Fewest Penalties, 16-Game Season

82 (2018) 84 (1983)

Most Penalties, Season

148 (1989)

Fewest Penalties, Game

0 (vs. Jacksonville, 12/24/11)

0 (@ Cincinnati, 10/29/72) 0 (@ Buffalo, 11/1/64)

0 (vs. Kansas City, 10/27/63)

0 (vs. Oakland, 12/9/62)

Most Penalties, Game

18 (@ Jacksonville, 1/1/06)

Fewest Yards Penalized, Season (any)

424 (1982, nine games)

Fewest Yards Penalized, 16-Game Season

727 (2018)

773 (2007)

Most Yards Penalized, Season

1,150 (twice, last in 1988)

Most Yards Penalized, Game

212 (vs. Baltimore, 10/10/99)

TEAM RECORDS: DEFENSE

SCORING

Fewest Points Allowed, Season

191 (2000) 199 (1967) 226 (1975)

Most Points Allowed, Season

471 (2012) 460 (1983) 447 (1973)

Fewest Points Allowed, Game

0 (17 times, last vs. Jacksonville, 12/12/21)

Most Points Allowed, Game

61 (twice, last @ Cincinnati, 12/17/89)

Fewest Touchdowns Allowed, Season

18 (1967)

Most Touchdowns Allowed, Season

55 (2012) 55 (2020) 53 (1983)

FIRST DOWNS

Fewest First Downs Allowed, Season

183 (1969)

Most First Downs Allowed, Season

391 (2020) 358 (2012) 357 (2014) 356 (1985) 356 (2010)

Most First Downs Allowed, Game (since

1991)39
36

34

(@ Denver, 12/8/13) (vs. Detroit, 9/23/12) (@ Cincinnati, 12/4/97)

33 (@ Houston, 10/1/17)

Fewest First Downs Allowed, Rushing, Season

62 (2000)

Most First Downs Allowed, Rushing, Season 147 (1972)

Fewest First Downs Allowed, Passing,

Season

89 (1976)

Most First Downs Allowed, Passing, Season

247 (2020) 231 (2017) 227 (2016) 214 (2010) 213 (2019)

Fewest First Downs Allowed, Penalty, Season

13 (twice, last in 1969)

Most First Downs Allowed, Penalty, Season

48 (1985)

NET YARDS

Fewest Yards Allowed, Season

3,375 (1968)

Most Yards Allowed, Season

6,372 (2020) 6,155 (1985)

Fewest Yards Allowed, Game

26 (vs. Denver, 9/3/66)

Most Yards Allowed, Game

619 (@ New England, 10/18/09) 584 (@ Cincinnati, 12/17/89) 583 (vs. Detroit, OT, 9/23/12)

Fewest Total Plays Allowed, Season

610 (1982, nine games)

840 (1970)

Most Total Plays Allowed, Season

1,139 (2010) 1,099 (2014) 1,091 (1985)

Fewest Total Plays Allowed, Game

36 (vs. Denver, 9/3/66)

Most Total Plays Allowed, Game

92 (vs. Detroit, OT, 9/23/12)

(@ Philadelphia, 11/19/06)

91 (@ Denver, 12/8/13)

87 (@ Cleveland, 10/2/11)

86 (vs. Washington, 11/21/10)

85 (three times, last @ Cleveland,

11/30/86, OT)

RUSHING

Fewest Yards Allowed, Rushing, Season

1,027 (1960)

91

Most Yards Allowed, Rushing, Season

2,814 (1985)

Fewest Yards Allowed, Rushing, Game

4 (vs. Buffalo, 11/23/97)5 (at San Francisco, 12/7/75)

8 (vs. Jacksonville, 12/12/21)

8 (at Boston, 11/25/60)

6 (at boston, 11/25/00)

Most Yards Allowed, Rushing, Game

398 (@ Dallas Texans, 10/1/61) 302 (vs. Kansas City, 10/24/65)

Fewest Touchdowns Allowed, Rushing, Season

5 (1996 and 2017)

Most Touchdowns Allowed, Rushing, Season

27 (1984)

Fewest Attempts Allowed, Rushing, Season

298 (1982, nine games)

356 (2016)

362 (1962)

Most Attempts Allowed, Rushing, Season

596 (1984)

Fewest Attempts Allowed, Rushing, Game

8 (vs. Jacksonville, 12/12/21) 9 (vs. Denver, 12/11/16)

10 (@ Indianapolis, 12/30/07)

11 (vs. Miami, 10/1/89)

Most Attempts Allowed, Rushing, Game

56 (@ Dallas Texans, 10/1/61)

TEAM RECORDS: DEFENSE

PASSING

Fewest Net Yards Allowed, Passing, Season 1,671 (1968)

Most Net Yards Allowed, Passing, Season

4.439 (2020)4,307 (2016)(2009)4.139 4,169 (2021)4,084 (2001)

Fewest Net Yards Allowed, Passing, Game

(vs. Cincinnati, 10/31/71) -52 -16 (vs. Chicago, 11/6/77)

Most Net Yards Allowed, Passing, Game

442 (vs. Detroit, OT, 9/23/12) 433 (vs. Kansas City, 11/10/19) 426 (@ New England, 10/18/09) 425 (@ Indianapolis, 12/5/04) (@ Oakland, 12/22/63) 407 405 (vs. Buffalo, 10/11/64)

Fewest Touchdowns Allowed, Passing, Season

10 (1967, 2000)

Most Touchdowns Allowed, Passing, Season 36 (2020)35 (1966)

Fewest Attempts Allowed, Passing, Season

284 (1982, nine games)

324 (1972)

Most Attempts Allowed, Passing, Season

(2016)635 630 (2020)628 (2021)625 (2010)605 (2017)604 (2009)598 (2019)591 (2011)

Fewest Attempts Allowed, Passing, Game

(@ Pittsburgh, 9/11/05)

Most Attempts Allowed, Passing, Game

61 (@ Cleveland, 10/2/11) 59 (@ Denver, 12/8/13) 57 (@ Pittsburgh, 12/19/93)

Fewest Completions Allowed, Season

158 (1968)

Most Completions Allowed, Season

(2020)423 410 (2010)404 (2009)395 (2021)388 (2016)386 (2019)374 (2012)369 (2011)369 (2017) **Fewest Completions Allowed, Game**

(vs. Denver, 9/3/66)

Most Completions Allowed, Game

43 (vs. Detroit, OT, 9/23/12) 40 (@ Cleveland, 10/2/11) 39 (@ Denver, 12/8/13) 38 (@ New England, 10/18/09) 37 (@ Indianapolis, 11/3/02) 36 (six times, last vs. Chicago, 11/8/20)

SACKS

Most Sacks, Season

(2000)55 (1999)54 52 (1993)51 (1979)

Fewest Sacks, Season

19 (2020)21 (1966)

Most Sacks, Game

vs. N.Y. Titans, 10/14/62 9 9 vs. Cincinnati, 10/31/71 8 at Arizona, 12/10/17 8 at Indianapolis, 11/26/17 8 at San Diego, 10/17/76 8 at Buffalo, 11/10/85 8 at Cincinnati, 9/12/82

INTERCEPTIONS

Most Interceptions, Season

36 (1963)

Fewest Interceptions, Season

(1982, nine games)*

6 (1972)

Most Interceptions, Game

(six times, last vs. Atlanta, 12/5/93)

Most Interceptions, Both Teams, Game

(Oilers 5, Denver 8, @ Houston, 13 12/2/62)

Most Yards Returning Interceptions, Season

676 (1962)

Most Yards Returning Interceptions, Game

(@ N.Y. Jets, 10/15/67)

Most TDs, Returning Interceptions, Season 7

(1967)

3

Most TDs, Returning Interceptions, Game

(vs. San Diego, 12/19/71)

PUNT RETURNS

Fewest Opponent Punt Returns, Season

20 (2020)20 (1961)22 (2021)23 (1990) Most Opponent Punt Returns, Season

60 (twice, last in 1976)

Fewest Yards Allowed, Punt Returns, Season

144 (2005)160 (2000)171 (2020)186 (1990)

Most Yards Allowed, Punt Returns, Season

748 (1979)668 (1976)

Lowest Average Allowed, Punt Returns, Season

4.5 (2005)(1969)5.3

Highest Average Allowed, Punt Returns, Season

13.9 (2002)13.6 (1961)

Most Touchdowns Allowed, Punt Returns, Season

3 (2002)

(1962, 1965 and 2016) 2

KICKOFF RETURNS

Fewest Opponent Kickoff Returns, Season

(2016)21 22 (2015)25 (2018)

(1982, nine games) 26

30 (2011)31 (2014)

(1970, 1986, 2017)

Most Opponent Kickoff Returns, Season

81 (2003)78 (1995, 1996)76 (1999, 2000)74 (2002)71 (1990, 1997, 2009)

Fewest Yards Allowed, Kickoff Returns,

Season 462

(2016)564 (1982, nine games)

599 (2015)680 (2011)

695 (1986)

Most Yards Allowed, Kickoff Returns, Season

1,714 (2009)1.675 (1996)1,596 (1999)1,587 (2000)1,528 (1997)

Lowest Average Allowed, Kickoff Returns, Season

15.7 (1992)

Highest Average Allowed, Kickoff Returns, Season

27.8 (2018)

TEAM RECORDS: DEFENSE

27.6 (2014) 27.2 (2015) 26.1 (2012) 25.0 (2008) 24.9 (1985, 2001)

Most Touchdowns Allowed, Kickoff Returns, Season

2 (1966, 1999)

PUNTING

Most Punts Forced, Season

105 (2000) 96 (1976)

Fewest Punts Forced, Season

38 (1982, 9 games)

45 (2020)

56 (1964, 1989)

Most Punts Forced, Game

11 (five times, last vs. Pittsburgh, 11/6/94)

Fewest Punts Forced, Game

5 times (11/12/78 at New England;
 11/5/95 at Cleveland; 12/5/04 at
 Indianapolis; 9/26/10 at N.Y. Giants;
 12/27/20 at Green Bay)

Lowest Punting Average Allowed (Gross), Season

37.1 (1960)

* Denotes League Record

ALL-TIME TWO-POINT CONVERSIONS

TITANS

1994 Oilers: 4-7		Run 0-0, Pass 4-7
9/4/94 vs. Ind	Bucky Richardson to Reggie Brov	
3/4/34 V3. IIIu	Bucky Richardson to Haywood Je	
10/13/94 vs. Cle	Billy Joe Tolliver to Haywood Jeffr	
12/11/94 vs. Sea	Billy Joe Tolliver to Haywood Jeffr	
,.,,.	Billy Joe Tolliver to Todd McNair	NG
12/18/94 vs. KC	Billy Joe Tolliver to Webster Slaug	ihter NG
12/24/94 vs. NYJ	Bucky Richardson to Haywood Je	
	,	
1995 Oilers: 2-5		Run 2-3, Pass 0-2
10/8/95 vs. Min	Rodney Thomas run	Good
10/22/95 vs. Chi	Chris Chandler run	Good
11/12/95 vs. Cin	Will Furrer to Haywood Jeffires	NG
11/19/95 vs. KC	Rich Camarillo to Bruce Matthews	s NG
12/24/95 vs. Buf	Rodney Thomas run	NG
1996 Oilers: 0-0		No Attempts
None		
1997 Oilers: 2-4		Run 1-3, Pass 1-1
8/31/97 vs. Oak	Eddie George Run	Good
9/28/97 vs. Pitt	Steve McNair to Frank Wycheck	Good
11/16/97 vs. Jax	Rodney Thomas run	NG
12/14/97 vs. Bal	Steve McNair run	NG
,,	0.070	
1998 Oilers: 1-4		Pass 0-0, Run 1-4
9/27/98 vs. Jax	Eddie George run	NG
10/11/98 vs. Bal	Eddie George run	NG
11/29/98 vs. Sea	Eddie George run	NG
12/20/98 vs. GB	Eddie George run	Good
4000 Titana 4 0		D 4.4 D 0.0
1999 Titans: 1-3 10/3/99 vs. SF	Eddie Coorne min	Pass 1-1, Run 0-2 NG
10/3/99 vs. Sr 11/28/99 vs. Cle	Eddie George run Frank Wycheck run	NG NG
12/5/99 vs. Bal	Steve McNair to Jackie Harris	Good
12/3/99 VS. Dai	Steve Michail to Jackie Harris	Good
2000 Titans: 0-0		No Attempts
None		•
2001 Titans: 3-4		Pass 3-4, Run 0-0
10/14/01 vs. TB	Steve McNair to Kevin Dyson	Good
	-	

10/21/01 vs. Det 12/16/01 vs. GB	Steve McNair to Drew Bennett Steve McNair to Kevin Dyson Steve McNair to Derrick Mason	Good NG Good
2002 Titans: 2-6		Pass 0-2, Run 2-4
9/8/02 vs. Phi	Steve McNair run	NG
	Eddie George run	Good
9/29/02 vs. Oak	Steve McNair to Derrick Mason	NG
	Steve McNair to Frank Wycheck	NG
	Eddie George Run	NG
12/1/02 vs. NYG	Steve McNair run	Good
2003 Titans: 3-4		Pass 1-2, Run 2-2
10/5/03 vs. NE	Steve McNair to Tyrone Calico	Good
12/7/03 vs. Ind	Steve McNair Run	Good
	Steve McNair to Derrick Mason	NG
12/14/03 vs. Buf	Robert Holcombe run	Good
2004 Titans: 1-2		Pass 0-1, Run 1-1
9/26/04 vs. Jax	Steve McNair to Derrick Mason	NG
11/21/04 vs. Jax	Steve McNair run	Good
11/21/04 V3. Oax	Oteve Mervan Fun	0000
2005 Titans: 0-1		Pass 0-1, Run 0-0
10/30/05 vs. Oak	Steve McNair to Chris Brown	NG
2006 Titans: 3-3		Run 2-2, Pass 1-1
9/10/06 vs. NYJ	Travis Henry run	Good
	Kerry Collins pass to Drew Benne	
10/1/06 vs. Dal	Vince Young run	Good
2007 Titans: 0-0		No Attompto
None		No Attempts
None		
2008 Titans: 1-1		Run 0-0, Pass 1-1
10/27/08 vs. Ind	Kerry Collins pass to Ahmard Ha	II Good
2009 Titans: 1-2		Run 1-1, Pass 0-1
10/4/09 at Jax	Kerry Collins pass to Nate Washi	•
	Chris Johnson run	Good

ALL-TIME TWO-POINT CONVERSIONS

TITANS

2010 Titans: 1-2	Run 0-0, Pass 1-2	2018 Titans: 0-1
9/19/10 vs. Pit	Kerry Collins pass to Kenny Britt Good	10/21/18 at LAC
10/31/10 at SD	Vince Young pass incomplete to Chris Johnson NG	
		2019 Titans: 1-2
2011 Titans: 0-0	No Attempts	11/3/19 at Car
None		11/10/19 vs. KC
2012 Titans: 1-1	Run 0-0, Pass 1-1	2020 Titans: 4-7
11/4/12 vs. Chi	Matt Hasselbeck pass to Kenny Britt Good	9/27/20 at Min
0040 Titana 0 0	No Assessed	10/18/20 vs. Hou
2013 Titans: 0-0 None	No Attempts	11/1/20 at Cin 11/22/20 at Bal
None		11/22/20 at Bai 12/6/20 vs. Cle
2014 Titans: 0-1	Run 0-1, Pass 0-0	12/6/20 at Cle
10/26/14 vs.Hou	Leon Washington run NG	12/20/20 vs. Det
2015 Titans: 3-5	Run 0-1, Pass 3-4	2021 Titans: 2-2
9/27/15 vs. Ind	Jalston Fowler run NG	9/26/21 vs. Ind
11/8/15 at NO	Marcus Mariota pass to Delanie Walker Good	10/3/21 at NYJ
11/29/15 vs. Oak	Marcus Mariota pass to Dorial Green-Beckham Good	
	s Marcus Mariota pass to Dexter McCluster Good	
12/27/15 vs. Hou	Zach Mettenberger pass to Anthony Fasano NG	Titans Overall Two
2016 Titans: 0-5	Run 0-0, Pass 0-5	
9/11/16 vs. Min	Marcus Mariota pass to DeMarco Murray NG	
9/18/16 at Det	Marcus Mariota sacked NG	
10/23/16 vs. Ind	Aborted play, Brett Kern pass to Ryan Succop NG	
11/13/16 vs. GB	Marcus Mariota pass to Rishard Matthews NG	
12/18/16 at KC	Marcus Mariota pass incomplete NG	
2017 Titans: 0-0	Run 0-0, Pass 0-0	
None		

2018 Titans: 0-1	Run 0-0, Pa	ss 0-1
10/21/18 at LAC	Marcus Mariota pass to Taywan Taylor	NG
2019 Titans: 1-2	Run 1-1, Pa	ss 0-1
11/3/19 at Car	Ryan Tannehill pass to Adam Humphries	NG
11/10/19 vs. KC	Ryan Tannehill run	Good
2020 Titans: 4-7	Run 3-4, Pa	ss 1-3
9/27/20 at Min	Ryan Tannehill pass to Jonnu Smith	NG
10/18/20 vs. Hou	Ryan Tannehill pass to Nick Westbrook-Ikhine	Good
11/1/20 at Cin	Brett Kern pass intercepted by Josh Bynes	NG
11/22/20 at Bal	Ryan Tannehill run	Good
12/6/20 vs. Cle	Derrick Henry run	NG
12/6/20 at Cle	Ryan Tannehill run	Good
12/20/20 vs. Det	Derrick Henry run	Good
	·	
2021 Titans: 2-2	Run 1-1, Pa	ss 1-1
9/26/21 vs. Ind	Derrick Henry run	Good
10/3/21 at NYJ	Ryan Tannehill pass to MyCole Pruitt	Good
	The state of the s	

Titans Overall Two-Point Statistics: 36-72 (50.0%)

OPPONENTS

1994 Opponents:	2-2	Run 2-2, Pass 0-0
10/13/94 vs. Cle	Tom Tupa Run	Good
12/4/94 vs. Ari	Ronald Moore Run	Good
1995 Opponents:	0-2	Run 0-0, Pass 0-2
11/26/95 vs. Den	John Elway to Shannon Sharpe	NG
12/17/95 vs. NYJ	Boomer Esiason to Fred Baxter	NG
1996 Opponents:	1-3	Run 1-1, Pass 0-2
9/15/96 vs. Bal	Vinny Testaverde pass	NG
11/10/96 at NO	Michael Haynes run	Good
10/13/96 at Atl	Bobby Hebert pass to Roell Prest	on NG
1997 Opponents:	0-1	Run 0-0, Pass 0-1
10/5/97 vs. Sea	Rick Tuten (kicking form.) bad sna	ap, inc. pass NG
1998 Opponents:		Run 0-0, Pass 4-5
1998 Opponents: 11/1/98 vs. Pit	Kordell Stewart to Charles Johnson	on Good
	Kordell Stewart to Charles Johnson Mike Tomczak to Charles Johnson	on Good n Good
11/1/98 vs. Pit	Kordell Stewart to Charles Johnson Mike Tomczak to Charles Johnson Mike Tomczak to Will Blackwell	on Good Good
11/1/98 vs. Pit 11/8/98 vs. TB	Kordell Stewart to Charles Johnson Mike Tomczak to Charles Johnson Mike Tomczak to Will Blackwell Trent Dilfer to Bert Emanuel	on Good Good Good NG
11/1/98 vs. Pit	Kordell Stewart to Charles Johnson Mike Tomczak to Charles Johnson Mike Tomczak to Will Blackwell	on Good Good Good NG
11/1/98 vs. Pit 11/8/98 vs. TB 12/26/98 vs. Min	Kordell Stewart to Charles Johnson Mike Tomczak to Charles Johnson Mike Tomczak to Will Blackwell Trent Dilfer to Bert Emanuel Randall Cunningham to Randy Me	on Good Good Good NG oss Good
11/1/98 vs. Pit 11/8/98 vs. TB 12/26/98 vs. Min 1999 Opponents:	Kordell Stewart to Charles Johnson Mike Tomczak to Charles Johnson Mike Tomczak to Will Blackwell Trent Dilfer to Bert Emanuel Randall Cunningham to Randy Me	on Good Good Good NG oss Good Run 0-1, Pass 4-5
11/1/98 vs. Pit 11/8/98 vs. TB 12/26/98 vs. Min	Kordell Stewart to Charles Johnson Mike Tomczak to Charles Johnson Mike Tomczak to Will Blackwell Trent Dilfer to Bert Emanuel Randall Cunningham to Randy Me 4-6 Jeff Blake to Willie Jackson	on Good Good NG oss Good Run 0-1, Pass 4-5 Good
11/1/98 vs. Pit 11/8/98 vs. TB 12/26/98 vs. Min 1999 Opponents:	Kordell Stewart to Charles Johnson Mike Tomczak to Charles Johnson Mike Tomczak to Will Blackwell Trent Dilfer to Bert Emanuel Randall Cunningham to Randy Me 4-6 Jeff Blake to Willie Jackson Ki-Jana Carter run	on Good Good NG oss Good Run 0-1, Pass 4-5 Good NG
11/1/98 vs. Pit 11/8/98 vs. TB 12/26/98 vs. Min 1999 Opponents: 9/12/99 vs. Cin	Kordell Stewart to Charles Johnson Mike Tomczak to Charles Johnson Mike Tomczak to Will Blackwell Trent Dilfer to Bert Emanuel Randall Cunningham to Randy Me 4-6 Jeff Blake to Willie Jackson Ki-Jana Carter run Jeff Blake to Brian Milne	on Good Good NG oss Good Run 0-1, Pass 4-5 Good NG Good
11/1/98 vs. Pit 11/8/98 vs. TB 12/26/98 vs. Min 1999 Opponents: 9/12/99 vs. Cin 9/19/99 vs. Cle	Kordell Stewart to Charles Johnson Mike Tomczak to Charles Johnson Mike Tomczak to Will Blackwell Trent Dilfer to Bert Emanuel Randall Cunningham to Randy Me 4-6 Jeff Blake to Willie Jackson Ki-Jana Carter run Jeff Blake to Brian Milne Tim Couch Pass incomplete	on Good Good NG oss Good Run 0-1, Pass 4-5 Good NG Good NG
11/1/98 vs. Pit 11/8/98 vs. TB 12/26/98 vs. Min 1999 Opponents: 9/12/99 vs. Cin 9/19/99 vs. Cle 10/17/99 vs. NO	Kordell Stewart to Charles Johnson Mike Tomczak to Charles Johnson Mike Tomczak to Will Blackwell Trent Dilfer to Bert Emanuel Randall Cunningham to Randy Me 4-6 Jeff Blake to Willie Jackson Ki-Jana Carter run Jeff Blake to Brian Milne Tim Couch Pass incomplete B.J. Tolliver to Brett Bech	on Good n Good NG oss Good NG MO Oss Good NG Oss Good NG Oss NG Osod NG Osod NG Osod NG Osod
11/1/98 vs. Pit 11/8/98 vs. TB 12/26/98 vs. Min 1999 Opponents: 9/12/99 vs. Cin 9/19/99 vs. Cle	Kordell Stewart to Charles Johnson Mike Tomczak to Charles Johnson Mike Tomczak to Will Blackwell Trent Dilfer to Bert Emanuel Randall Cunningham to Randy Me 4-6 Jeff Blake to Willie Jackson Ki-Jana Carter run Jeff Blake to Brian Milne Tim Couch Pass incomplete	on Good Good NG oss Good Run 0-1, Pass 4-5 Good NG Good NG

2000 Opponents: None	0-0	No Attempts
2001 Opponents:	1-2	Run 1-1, Pass 0-1
10/7/01 vs. Bal	Elvis Grbac to Brandon Stokley	NG
12/2/01 vs. Cle	Jamel White run	Good
2002 Opponents:	3-4	Run 0-0, Pass 3-4
11/3/02 vs. Ind	Peyton Manning to Marvin Harriso	on Good
11/17/02 vs. Pit	Kordell Stewart to Dan Kreider	Good
	Antwaan Randle El to Hines Ward	d Good
12/1/02 vs. NYG	Kerry Collins to Jeremy Shockey	NG
2003 Opponents:	0-1	Run 0-0, Pass 0-1
12/14/03 vs. Buf	Drew Bledsoe to Bernard Shaw	NG
2004 Opponents:	1-2	Run 0-0, Pass 1-2
9/26/04 vs. Jax	Byron Leftwich to Reggie Williams	s Good
1/2/05 vs. Det	Joey Harrington to Roy Williams	NG
2005 Opponents:	2-2	Run 0-0, Pass 2-2
10/11/05 vs. Hou	David Carr to Corey Bradford	Good
11/27/05 vs. SF	Ken Dorsey to Terry Jackson	Good
2006 Opponents:	1-2	Run 0-0, Pass 1-2
10/22/06 at Was	Mark Brunell to Santana Moss	Good
10/29/06 vs. Hou	Sage Rosenfels to Andre Johnson	n NG
2007 Opponents:	1-1	Run 0-0, Pass 1-1
10/21/07 at Hou	Sage Rosenfels to Andre Davis	Good

ALL-TIME TWO-POINT CONVERSIONS

OPPONENTS

2008 Opponents:		Run 0-1, Pass 0-0	2018 Opponents:	0-0	No Attempts
9/21/08 vs. Hou	Aborted kick, Matt Turk run	NG	None		
2009 Opponents:	1-1	Run 1-1, Pass 0-0	2019 Opponents:	2-4 Run	0-0, Pass 2-4
9/20/09 vs. Mia	Ricky Williams run	Good	10/27/19 vs. TB	Jameis Winston pass incomplete	NG
0,20,00 101	. a.e.ty	0004	10/27/19 vs. TB	Jameis Winston pass to Chris Godwin	Good
2010 Opponents:	0-2	Run 0-2, Pass 0-0	11/24/19 vs. Jax	Nick Foles pass to DJ Chark	Good
10/31/10 at SD	Aborted kick, Kris Brown run	NG	11/24/19 vs. Jax	Nick Foles pass incomplete	NG
11/14/10 at Mia	Ronnie Brown run	NG			
			2020 Opponents:	1-8 Run	0-2, Pass 1-6
2011 Opponents:	0-2	Run 0-2, Pass 0-0	9/27/20 at Min	Kirk Cousins pass to Adam Thielen	NG
12/11/11 vs. NO	Pierre Thomas run	NG	10/13/20 vs. Buf	Josh Allen pass to Cole Beasley	NG
1/1/12 at Hou	Snap over Jake Delhomme's hea	ad, rec. by Ten. NG	10/18/20 vs. Hou	Deshaun Watson pass to Randall Cobb	NG
	·	·	11/22/20 at Bal	Lamar Jackson pass to J.K. Dobbins	Good
2012 Opponents:	1-2	Run 0-0, Pass 1-2	11/29/20 at Ind	Jacoby Brissett run	NG
9/23/12 vs. Det	Matthew Stafford pass to Nate B	urleson Good	11/29/20 at Ind	Philip Rivers pass to Zach Pascal	NG
12/30/12 vs. Jax	Chad Henne pass incomplete	NG	12/27/20 at GB	Aaron Jones run	NG
			1/3/21 at Hou	Deshaun Watson pass to Chad Hanser	n NG
2013 Opponents:	1-1	Run 1-1, Pass 0-0			
9/15/13 at Hou	Arian Foster run	Good	2021 Opponents:	2-4 Run	0-0, Pass 2-4
			10/10/21 at Jax	Trevor Lawrence pass to Jamal Agnew	NG
2014 Opponents:		Run 0-0, Pass 0-0	10/18/21 vs Buf	Dawson Knox pass to Josh Allen	Good
12/14/14 vs. NYJ	Geno Smith pass incomplete	NG	11/14/21 vs NO	Trevor Siemian pass to Mark Ingram II	NG
			1/9/22 at Hou	Davis Mills pass to Danny Amendola	Good
2015 Opponents:		Run 0-0, Pass 0-1			
12/6/15 vs. Jax	Blake Bortles pass incomplete	NG	Opponents Overa	II Statistics: 29-65 (44.6%)	
2016 Opponents:		Run 1-2, Pass 0-1			
10/16/16 vs. Cle	Cody Kessler pass incomplete	NG			
10/27/16 vs. Jax	Blake Bortles run	Good			
11/13/16 vs. GB	James Starks run	NG			
0047 0	0.0	D 0.0 D 0.0			
2017 Opponents:		Run 0-0, Pass 0-2			
9/17/17 at Jax	Blake Bortles pass incomplete	NG			
9/24/17 vs. Sea	Russell Wilson pass incomplete	NG			

ALL-TIME SHUTOUTS

ALL-TIME DEFENSIVE SHUTOUTS					
Date	Opponent	Score			
9/9/61	Oakland	55-0			
9/10/66	Oakland	31-0			
10/16/66	New York	24-0			
10/13/68	at Boston	16-0			
9/21/75	at New England	7-0			
9/12/76	Tampa Bay	20-0			
9/18/77	NY Jets	20-0			
11/6/77	Chicago	47-0			
12/4/80	Pittsburgh	6-0			
10/22/89	Pittsburgh	27-0			
9/27/92	San Diego	27-0			
9/12/93	Kansas City	30-0			
1/2/94	NY Jets	24-0			
12/17/00	at Cleveland	24-0			
12/25/00	Dallas	31-0			
12/16/18	at NY Giants	17-0			
12/12/21	Jacksonville	20-0			

ALL-TIME OPPONENT SHUTOUTS					
Date	Opponent	Score			
12/4/60	at Dallas	0-24			
12/1/63	at San Diego	0-27			
10/12/69	at Kansas City	0-24			
11/2/69	at Boston	0-24			
11/1/70	at St. Louis	0-44			
9/19/71	at Cleveland	0-31			
10/9/72	Oakland	0-34			
11/5/72	at Cleveland	0-20			
11/25/73	New England	0-32			
11/24/74	Dallas	0-10			
12/11/76	Pittsburgh	0-21			
9/22/85	at Pittsburgh	0-20			
11/10/85	at Buffalo	0-20			
12/7/86	at San Diego	0-27			
11/26/89	at Kansas City	0-34			
11/7/99	at Miami	0-17			
12/28/08	at Indianapolis	0-23			
10/18/09	at New England	0-59			
11/28/10	at Houston	0-20			
10/14/18	Baltimore	0-21			
10/13/19	at Denver	0-16			

GAME-WINNING FIELD GOALS

The franchise has totaled 53 game-winning field goals since 1960, including three playoff game winners. **Rob Bironas** leads the franchise with 11 game-winning field goals, followed by the 10 by former Oiler/Titan **AI Del Greco** (1991-00). Bironas' 60-yard field goal vs. Indianapolis (12/3/06) ranks as the longest game-winning field goal in franchise history. A game-winning field goal is defined as one that was the final score of the game and gave the kicker's team the lead at any time in the fourth quarter or overtime.

Date	Opp.	Kicker	Length	Final Score
10/24/65	Kansas City	Spikes	15	38-36
10/31/65	at Buffalo	Blanda	8	19-17
10/26/69	Denver	Gerela	22	24-21
12/1/74	at Pittsburgh	Butler	34	13-10
9/17/78	San Francisco	Fritsch	19	20-19
10/1/78	at Cleveland	Fritsch	19	16-13
9/23/79	at Cincinnati	Fritsch	29	30-27*
10/28/79	N.Y. Jets	Fritsch	35	27-24*
9/28/80	at Cincinnati	Fritsch	29	13-10
12/2/84	Pittsburgh	Cooper	30	23-20*
11/3/85	Kansas City	Zendejas	38	23-20
11/24/85	San Diego	Zendejas	51	37-35
1/3/88	Seattle	Zendejas	42	23-20*
9/4/88	at Indianapolis	Zendejas	35	17-14*
11/13/89	Cincinnati	Zendejas	28	26-24
11/10/91	Dallas	Del Greco	23	26-23*
9/20/92	Kansas City	Del Greco	39	23-20*
12/12/93	Cleveland	Del Greco	25	19-17
10/6/96	at Cincinnati	Del Greco	49	30-27*
8/31/97	Oakland	Del Greco	33	24-21*
12/13/98	at Jacksonville	Del Greco	41	16-13
9/12/99	Cincinnati	Del Greco	33	36-35
9/10/00	Kansas City	Del Greco	36	17-14*
11/5/00	Pittsburgh	Del Greco	29	9-7
12/3/00	at Philadelphia	Del Greco	50	15-13
10/14/01	Tampa Bay	Nedney	49	31-28*
10/21/01	at Detroit	Nedney	46	27-24
12/22/01	at Oakland	Nedney	21	13-10
12/01/02	at N.Y. Giants	Nedney	38	32-29*
1/11/03	Pittsburgh	Nedney	26	34-31*
1/3/04	at Baltimore	Anderson	46	20-17
12/11/05	Houston	Bironas	21	13-10

Date	Орр.	Kicker	Length	Final Score
10/15/06	at Washington	Bironas	30	25-22
11/26/06	N.Y. Giants	Bironas	49	24-21
12/3/06	Indianapolis	Bironas	60	20-17
12/24/06	at Buffalo	Bironas	30	30-29
10/21/07	at Houston	Bironas	29	38-36
11/2/08	Green Bay	Bironas	41	19-16*
11/23/09	at Houston	Bironas	53	20-17
12/20/09	Miami	Bironas	46	27-24*
9/23/12	Detroit	Bironas	26	44-41*
10/11/12	Pittsburgh	Bironas	40	26-23
1218/16	at Kansas City	Succop	53	19-17
10/22/17	at Cleveland	Succop	47	12-9*
9/16/18	Houston	Succop	31	20-17
9/23/18	at Jacksonville	Succop	28	9-6
9/14/20	at Denver	Gostkowski	25	16-14
9/20/20	Jacksonville	Gostkowski	49	33-30
9/27/20	at Minnesota	Gostkowski	55	31-30
1/3/21	at Houston	Sloman	37	41-38
9/19/21	at Seattle	Bullock	36	33-30*
10/31/21	at Indianapolis	Bullock	44	34-31*
12/23/21	San Francisco	Bullock	44	20-17

^{*}Overtime games Playoff games in **bold**

ALL-TIME RETURN TOUCHDOWNS

INTERCEPTION RETURN TOUCHDOWNS

Yards	Player	Date	Орр	Result
99	Cortland Finnegan	9/21/2008	Hou	W, 31-12
98	Darryll Lewis	10/22/1995	@ Chi	L, 32-35
97	Jordan Babineaux	10/2/2011	@ Cle	W, 31-13
95	Willie Alexander	9/25/1977	@ GB	W, 16-10
95	Pete Jaquess	9/19/1964	Oak	W, 42-28
90	Mark Johnston	10/27/1963	KC	W, 28-7
87	Perry Phenix	11/12/2000	Bal	L, 23-24
83	Michael Griffin	12/21/2008	Pit	W, 31-14
83	Adam Jones	12/17/2006	Jax	W, 24-17
81	Samari Rolle	10/30/2000	@ Was	W, 27-21
79	Zach Brown	12/30/2012	Jax	W, 38-20
76	Vincent Fuller	10/7/2007	Atl	W, 20-13
75	Vernon Perry	1/6/1980	@ Pit *	L, 13-27
73	Eugene Seale	10/4/1987	@ Den	W, 40-10
66	Ken Houston	9/14/1968	@ Mia	W, 24-10
62	Blaine Bishop	11/5/1995	@ Cle	W, 37-10
62	Miller Farr	11/26/1967	NE	W, 27-6
61	Chris Hope	12/17/2006	Jax	W, 24-17
61	Vincent Fuller	9/24/2007	@ NO	W, 31-14
60	Rocky Boiman	9/28/2003	@ Pit	W, 30-13
58	Bubba McDowell	1/3/1993	@ Buf *	L, 38-41
56	Malcolm Butler	12/22/2018	Was	W, 25-16
52	Lamar Lathon	9/8/1991	@ Cin	W, 30-7
52	Miller Farr	12/7/1968	Buf	W, 35-6
52	Reynaldo Hill	10/30/2005	Oak	L, 25-34
51	Andre Dyson	10/12/2003	Hou	W, 38-17

Yards	Player	Date	Орр	Result
51	Ken Houston	10/5/1969	Buf	W, 28-14
51	Miller Farr	10/15/1967	@ NYJ	T, 28-28
51	Zeke Moore	10/20/1969	@ NYJ	L, 17-26
49	Eddie Robinson	11/12/1995	Cin	L, 25-32
49	Colin McCarthy	11/11/2012	@ Mia	W, 37-3
48	Ken Houston	10/31/1971	Cin	W, 10-6
47	Darryll Lewis	9/19/1993	@ SD	L, 17-18
47	Darryll Lewis	11/2/1997	Jax	L, 24-30
45	Benny Nelson	9/19/1964	Oak	W, 42-28
45	Vincent Fuller	12/13/2009	STL	W, 47-7
44	Steve Brown	9/4/1988	@ Ind	W, 17-14
43	Ken Houston	10/15/1967	@ NYJ	T, 28-28
42	Donald Mitchell	10/17/1999	@ NO	W, 24-21
41	Cortland Finnegan	10/24/2010	Phi	W, 37-19
40	Will Witherspoon	12/9/2012	@ Ind	L, 23-27
40	Larry Carwell	11/17/1968	Den	W, 38-17
40	Miller Farr	12/7/1968	Buf	W, 35-6
39	Denard Walker	10/26/1997	@ Ari	W, 41-14
39	Cortland Finnegan	11/8/2009	@ SF	W, 34-27
39	Miller Farr	10/1/1967	Den	W, 10-6
38	Malcolm Butler	9/8/2019	@ Cle	W, 43-13
38	Bo Orlando	12/19/1993	@ Pit	W, 26-17
37	Lamont Thompson	9/11/2004	@ Mia	W, 17-7
36	Cris Dishman	12/4/1994	Ari	L, 12-30
36	Darryll Lewis	9/29/1996	@ Pit	L, 16-30
36	Domingo Bryant	12/18/1988	@ Cle	L, 23-28
35	Ken Houston	12/19/1971	SD	W, 49-33
34	J.C. Wilson	9/30/1979	Cle	W, 31-10

ALL-TIME RETURN TOUCHDOWNS

Yards	Player	Date	Орр	Result
33	Darryll Lewis	10/20/1991	@ Mia	W, 17-13
32	Peter Sirmon	12/22/2002	@ Jax	W, 28-10
31	Roderick Hood	11/15/2009	Buf	W, 41-17
31	Gene Babb	11/11/1962	@ Oak	W, 28-20
30	Zach Brown	12/30/2012	Jax	W, 38-20
30	Richard Johnson	10/14/1990	Cin	W, 48-17
30	Ken Houston	12/23/1967	@ Mia	W, 41-10
29	Ken Houston	12/19/1971	SD	W, 49-33
28	Don Floyd	12/2/1962	Den	W, 34-17
27	Lonnie Marts	11/1/1998	@ Pit	W, 41-31
26	Coty Sensabaugh	9/13/2015	@ TB	W, 42-14
26	Vincent Fuller	11/15/2009	Buf	W, 41-17
26	Bubba McDowell	12/7/1992	Chi	W, 24-7
25	Bob Atkins	12/19/1971	SD	W, 49-33
24	Kevin Byard	11/7/2021	@LAR	W, 28-16
24	Randall Godfrey	10/22/2000	@ Bal	W, 14-6
24	Rich Coady	12/16/2002	NE	W, 24-7
23	Jim Norton	10/22/1967	@ KC	W, 24-19
23	Marqueston Huff	12/7/2014	NYG	L, 7-36
23	Alterraun Verner	9/15/2013	@ Hou	L, 24-30
22	Ken Houston	12/15/1968	NE	W, 45-17
22	Zeke Moore	11/3/1974	@ NYJ	W, 27-22
22	Steve Jackson	10/17/1993	@ NE	W, 28-14
22	Jayon Brown	12/30/2018	Ind	L, 17-33
21	Brad Kassell	9/18/2005	Bal	W, 25-10
20	Chuck Cecil	10/8/1995	@ Min	L, 17-23
17	Ken Houston	12/12/1971	@ Buf	W, 20-14
17	Johnny Baker	9/27/1964	@ Den	W, 38-17
16	Andre Dyson	9/22/2002	Cle	L, 28-31
15	Fred Glick	9/14/1963	Den	W, 20-14
15	Dave Ball	11/27/2008	@ Det	W, 47-10
11	Andre Dyson	11/9/2003	Mia	W, 31-7
9	Logan Ryan	1/4/20	@ NE*	W, 20-14
8	Keith Bulluck	12/25/2000	Dal	W, 31-0
2	Elijah Molden	10/31/2021	@ Ind	W, 34-31
1	Joe Bowden	11/8/1998	@ TB	W, 31-22

^{*} Postseason

FUMBLE RETURN TOUCHDOWNS

Yards	Player	Date	Орр	Result
96	C.L. Whittington	10/3/1976	@ NO	W, 31-26
93	Robert Lyles	10/19/1986	@ Cin	L, 28-31
92	Cortland Finnegan	12/17/2006	Jax	W, 24-17
83	Denard Walker	1/2/2000	@ Pit	W, 47-36
80	Marcus Robertson	9/5/1993	@ NO	L, 21-33
77	Jason McCourty	10/13/2013	@ Sea	L, 13-20
72	Alterraun Verner	9/23/2012	Det	W, 44-41
72	Terry Kinard	12/9/1990	Cle	W, 58-14
70	Al Smith	12/8/1991	Pit	W, 31-6
68	Ken Houston	9/26/1971	KC	L, 16-20
66	Zeke Moore	11/13/1977	@ Oak	L, 29-34
63	Desmond King II	11/8/2020	Chi	W, 24-17
62	Jason McCourty	11/30/2014	@ Hou	L, 21-45
61	Keith Bulluck	11/3/2002	@ Ind	W, 23-15
61	Samari Rolle	12/21/2003	@ Hou	W, 27-24
58	Cris Dishman	9/12/1993	KC	W, 30-0
55	Robert Lyles	12/6/1987	SD	W, 33-18
53	Rashaan Evans	11/10/2019	KC	W, 35-32
48	Willie Germany	9/21/1975	@ NE	W, 7-0
46	Jayon Brown	12/8/2019	@ Oak	W, 42-21
43	John Corker	12/14/1980	@ GB	W, 22-3
42	Marcus Robertson	11/27/1997	@ Dal	W, 27-14
41	Johnny Peacock	12/20/1970	@ Dal	L, 10-52
40	Tony Brown	10/29/2006	Hou	W, 28-22
39	Keith Bulluck	1/2/2005	Det	W, 24-19
38	Curley Culp	9/28/1975	SD	W, 33-17
38	Elvin Bethea	10/27/1974	@ Cin	W, 34-21
38	Tom Domres	11/16/1969	@ Den	T, 20-20
34	Gregg Bingham	11/6/1977	Chi	W, 47-0

Yards	Player	Date	Орр	Result
32	Keith Bulluck	10/19/2003	@ Car	W, 37-17
30	Kevin Byard	10/10/2021	@ Jax	W, 37-19
30	Henry Ford	12/25/2000	Dal	W, 31-0
27	Marcus Robertson	11/23/1997	Buf	W, 31-14
27	Antwan Odom	11/20/2005	Jax	L, 28-31
27	Johnny Peacock	12/6/1969	NYJ	L, 26-34
25	Antwan Odom	9/25/2005	@ STL	L, 27-31
25	Keith Bostic	11/25/1984	@ Cle	L, 10-27
20	Jesse Baker	10/14/1979	@ Bal	W, 28-16
19	Garland Boyette	11/28/1971	Cle	L, 24-37
19	Cris Dishman	10/6/1991	Den	W, 42-14
19	Mike Dumas	9/1/1991	Oak	W, 47-17
16	Keith Bulluck	11/19/2006	@ Phi	W, 31-13
15	Johnny Meads	9/6/1992	Pit	L, 24-29
14	Jevon Kearse	1/2/2000	@ Pit	W, 47-36
14	Bobby Myers	9/9/2001	Mia	L, 23-31
12	Doug Cline	11/12/1961	NE	W, 27-15
12	Joe Bowden	10/18/1998	Cin	W, 44-14
10	William Fuller	11/26/1992	@ Det	W, 24-21
8#	Mike Munchak	9/14/1986	Cle	L, 20-23
8	Ray Childress	11/1/1992	@ Pit	L, 20-21
7	Doug Cline	9/10/1966	Oak	W, 31-0
5	Greg Stemrick	10/9/1977	Pit	W, 27-10
4	Wesley Woodyard	12/24/2017	LAR	L, 23-27
3#	MyCole Pruitt	12/6/2020	Cle	L, 35-41
3	Wesley Woodyard	12/6/2015	Jax	W, 42-39
0#	Anthony Firkser	11/21/2021	Hou	L, 13-22
0	DaQuan Jones	1/1/2017	Hou	W, 24-17
0	Karl Klug	9/29/2013	NYJ	W, 38-13
0#	Erron Kinney	12/28/2003	TB	W, 33-13
0	Michael Roan	11/15/1998	Pit	W, 23-14
0	Ray Childress	12/5/1993	Atl	W, 33-17
0	Jeff Donaldson	9/21/1986	@ KC	L, 13-27
0	Mike Reinfeldt	9/19/1982	Sea	W, 23-21
0	Doug Cline	11/26/1961	Den	W, 45-14

Own fumble recovery (all others opponent fumble recoveries)

PUNT RETURN TOUCHDOWNS

Yards	Player	Date	Орр	Result
90	Adam Jones	11/19/2006	@ Phi	W, 31-13
87	Billy Johnson	10/16/1977	Cle	L, 23-24
87	Marc Mariani	11/21/2010	Was	L, 16-19
83	Billy Johnson	11/16/1975	Mia	W, 20-19
82	Bobby Jancik	12/20/1964	Den	W, 34-15
81	Adam Jones	12/31/2006	NE	L, 23-40
81	Darius Reynaud	12/30/2012	Jax	W, 38-20
79	Marc Mariani	11/13/2011	@ Car	W, 30-3
78	Ernest Givins	12/11/1994	Sea	L, 14-16
72	Billy Johnson	12/11/1977	@ Cle	W, 19-15
69	Darius Reynaud	12/30/2012	Jax	W, 38-20
69	Ronnie Coleman	10/24/1976	Cin	L, 7-27
69	Derrick Mason	10/30/2000	@ Was	W, 27-21
65	Tommie Campbell	9/23/2012	Det	W, 44-41
65	Derrick Mason	11/28/1999	@ Cle	W, 33-21
63	Billy Johnson	10/5/1975	Cin	L, 19-21
58	Justin McCareins	11/23/2003	@ Atl	W, 38-31
53	Adam Jones	10/29/2006	Hou	W, 28-22
52	Billy Johnson	10/26/1975	Det	W, 24-8
52	Adam Jones	12/11/2005	Hou	W, 13-10
23	Don Floyd	12/13/1964	NYJ	W, 33-17

KICKOFF RETURN TOUCHDOWNS

Yards	Player	Date	Орр	Result
105	Darius Reynaud	9/23/2012	Det	W, 44-41
104	Ken Hall	10/23/1960	@ NYJ	W, 42-28
103	Bob Gresham	9/23/1973	@ Cin	L, 10-24
101	Derrick Mason	11/18/2001	@ Cin	W, 20-7

ALL-TIME RETURN TOUCHDOWNS

					_
Yards	Player	Date	Орр	Result	
98	Marc Mariani	10/3/2010	Den	L, 20-26	
97	Carl Roaches	9/18/1983	Pit	L, 28-40	
96	Carl Roaches	10/4/1981	Cin	W, 17-10	
95	Willie Tullis	9/6/1981	@ LAR	W, 27-20	
94	Darius Jennings	9/9/2018	@ Mia	L, 20-27	
93	Steve Brown	12/11/1983	Cle	W, 34-27	
93	Ode Burrell	11/29/1964	NE	L, 17-34	
92	Zeke Moore	10/22/1967	@ KC	W, 24-19	
90	Lorenzo White	12/4/1988	Pit	L, 34-37	
88	Billy Cannon	12/18/1960	NE	W, 37-21	
84	Tommie Campbell	11/27/2011	TB	W, 23-17	
81	Billy Johnson	10/12/1975	@ Cle	W, 40-10	
80	Derrick Mason	1/23/2000	@ Jax *	W, 33-14	
75	Billy Johnson	11/6/1977	Chi	W, 47-0	
75	Kevin Dyson	1/8/2000	Buf *	W, 22-16	
42	A J Brown	11/29/2020	@ Ind	W. 45-26	

^{*} Postseason

BLOCKED PUNTS RETURNED FOR TOUCHDOWNS

Yards	Player	Date	Орр	Result
26	Donald Mitchell	10/7/2001	@ Bal	L, 7-26
20	Mike Akiu	10/27/1985	@ STL	W, 20-10
14	Larry Eaglin	10/7/1973	LAR	L, 26-31
10	Cris Dishman	10/2/1988	@ Phi	L, 23-32
7	Cris Dishman	9/24/1989	Buf	L, 41-47
0	Norm Evans	11/28/1965	@ KC	L, 21-52
0	Larry Onesti	12/18/1965	@ NE	L, 14-42

Yards	Player	Date	Орр	Result
0	Ward Walsh	10/15/1972	@ Pit	L, 7-24
0	Eugene Seale	11/13/1989	Cin	W, 26-24
0	Bubba McDowell	10/6/1991	Den	W, 42-14
0	Keith Bulluck	9/14/2008	@ Cin	W, 24-7
0	Patrick Bailey	10/30/2011	Ind	W, 27-10

BLOCKED/MISSED FIELD GOALS RETURNED FOR TOUCHDOWNS

Yards	Player	Date	Opp	Result
71	Ken Houston	10/15/1967	@ NYJ	T, 28-28
69	Donald Mitchell	10/21/2001	@ Det	W, 27-24
63	Tye Smith	12/1/2019	@ Ind	W, 31-17
62	Mark Johnston	11/26/1961	Den	W, 45-14
58	Tony Banfield	12/9/1962	Oak	W. 32-17

TOP PERFORMANCES: 100-YARD RUSHING GAMES

Yards	Player	Date	Орр	Att	Avg	TD	Yards	Player	Date	Орр	Att	Avg	TD
250	Derrick Henry	01/03/21	Hou	34	7.4	2	168	Chris Johnson	10/19/08	KC	18	9.3	1
238	Derrick Henry	12/06/18	Jac	17	14.0	4	167	Eddie George	10/16/00	Jac	29	5.8	1
228	Chris Johnson	11/01/09	Jac	24	9.5	2	166	Gary Brown	11/14/93	Cin	26	6.4	1
216	Billy Cannon	12/10/61	NYT	25	8.6	3	166	Earl Campbell	09/02/79	Was	32	5.2	2
216	Eddie George	08/31/97	Oak	35	6.2	1	160	Hoyle Granger	12/23/67	Mia	21	7.6	1
215	Derrick Henry	12/13/20	Jax	26	8.3	2	159	Derrick Henry	11/24/19	Jax	19	8.5	2
212	Derrick Henry	10/18/20	Hou	22	9.6	2	158	Earl Campbell	09/23/79	Cin	34	4.6	1
211	Derrick Henry	12/29/19	Hou	32	6.6	3	157	Earl Campbell	11/02/80	Den	36	4.4	2
206	Earl Campbell	11/16/80	Chi	31	6.6	0	157	Derrick Henry	10/03/21	NYJ	33	4.8	1
203	Earl Campbell	10/19/80	TB	33	6.2	0	156	Lorenzo White	11/21/94	NYG	27	5.8	0
203	Earl Campbell	12/21/80	Min	29	7.0	1	155	Eddie George	10/17/99	NO	28	5.5	0
202	Earl Campbell	10/26/80	Cin	27	7.5	2	154	Chris Johnson	11/29/09	Ari	18	8.6	1
199	Earl Campbell	11/20/78	Mia	28	7.1	4	153	Eddie George	11/01/98	Pit	34	4.5	1
199	Eddie George	12/09/99	Oak	28	7.1	2	153	Chris Johnson	12/04/11	Buf	23	6.7	2
197	Chris Johnson	09/20/09	Hou	16	12.3	2	152	Chris Brown	09/19/04	Ind	26	5.8	1
195	Earl Campbell	11/22/79	Dal	33	5.9	2	152	Eddie George	10/06/96	Cin	26	5.8	1
195	Chris Johnson	10/21/12	Buf	18	10.8	2	151	Chris Johnson	11/23/09	Hou	29	5.2	0
194	Gary Brown	11/21/93	Cle	34	5.7	1	150	Chris Johnson	11/03/13	StL	23	6.5	2
190	Chris Johnson	11/27/11	TB	23	8.3	0	150	Mike Rozier	09/20/87	Buf	29	5.2	1
188	Derrick Henry	11/10/19	KC	23	8.2	2	149	Derrick Henry	12/01/19	Ind	26	5.7	1
186	Earl Campbell	10/11/81	Sea	39	4.8	2	149	Earl Campbell	10/14/79	Bal	22	6.8	3
183	Hoyle Granger	12/04/66	SD	19	9.6	0	149	Rob Carpenter	11/27/77	KC	14	10.6	0
182	Earl Campbell	10/04/81	Cin	37	4.9	1	149	LenDale White	10/19/08	KC	17	8.8	3
182	Derrick Henry	09/19/21	Sea	35	5.2	3	149	Lorenzo White	10/11/92	Cin	25	6.0	0
181	Earl Campbell	12/14/80	GB	36	5.0	2	148	Chris Brown	10/11/04	GB	27	5.5	2
181	Eddie George	10/08/00	Cin	36	5.0	1	147	Chris Brown	10/31/04	Cin	32	4.6	1
179	Sid Blanks	12/13/64	NYJ	21	8.5	3	147	Derrick Henry	12/20/20	Det	24	6.1	1
178	Earl Campbell	10/12/80	KC	38	4.7	1	145	Billy Cannon	12/17/61	Oak	21	6.9	1
178	Derrick Henry	11/29/20	Ind	27	6.6	3	144	Allen Pinkett	09/01/91	LAA	26	5.5	1
178	Travis Henry	10/15/06	Was	32	5.6	1	144	Mike Rozier	10/25/87	Atl	29	5.0	1
176	Eddie George	12/17/00	Cle	34	5.2	3	143	Joe Dawkins	11/22/70	Cle	22	6.5	2
175	Chris Brown	09/09/07	Jac	19	9.2	0	143	Eddie George	09/08/96	Jac	17	8.4	1
170	Derrick Henry	12/16/18	NYG	33	5.2	2	143	Derrick Henry	10/18/21	Buf	20	7.2	3

TOP PERFORMANCES: 100-YARD RUSHING GAMES

Years														
Leaf Campbell 09/18/98 Sus 30 4.7 1 19 Fred Willis 11/12/72 Phi 21 5.7 0 1 142 Earl Campbell 09/18/98 Sus 30 4.7 1 19 Fred Willis 11/12/72 Phi 21 5.7 0 1 142 14994 Sus 5.7 0 117 Chris Johnson 11/14/10 Mai 77 6.9 1 142 14994 Sus 14	<u>Yards</u>	Player	Date	Орр	Att		TD	Yards	Player		Орр	Att	Avg	TD
Agriculture		•		Phi			1		Derrick Henry			26		
March Marc		Earl Campbell							Fred Willis		Phi			
142 Skiph Kinds 12/16/10 GB 17 8.4 1 17 Larry Moriarty 11/18/8 Kin 29 4.0 0 0 0 0 0 0 0 0 0		•							•					
Skip Hicks														
142 Chris Johnson 12/25/09 Sub 21 6.8 1 116 Eddie George 10/05/87 Sea 26 4.5 0		, ,												
August A									, ,					
Angle Angl									•					
Miss									•					
Eddie George 1201/98 NVJ 28		,												
Mike Rozier		• •						-						
141 Chris Johnson 09/30/12 Hou 25 5.6 0 15 Lorenzo While 12/03/99 Pit 23 5.0 1		•							•					
141 Chris Johnson 1/104/12 Chi 16 8.8 1 114 Gay Brown 12/25/93 SF 19 6.0 0 10									•					
Hoyle Granger 1214/89 BPA 25 6.6 0 114 Rob Carpenter 09/21/80 Ball 24 4.8 1														
188 Beyle Granger 1001/167 Den 20 6.9 0 114 Ronnic Coleman 10/23/77 Pit 26 4.4 0 0 138 Hayle Granger 1001/167 Den 20 6.9 0 114 Dave Smith 10/14/62 NYT 20 5.7 1 138 Larry Moriarty 11/18/84 NYJ 23 6.0 1 114 Dave Smith 10/14/62 NYT 20 5.7 1 137 Earl Campbell 0903/78 All 15 9.1 113 Eddie George 11/28/96 Cle 26 4.3 2 2 2 2 2 2 3 3 3									•					
Noyle Granger 10/01/67 Den 20 6.9 0 1144 DeMarco Murray 09/25/16 Oak 16 7.1 1 1318 Larry Mornistry 1118/84 NYJ 23 6.0 1 114 Demarks 10/14/66 Oak 16 7.1 1 137 Eddie George 10/13/002 Oze 0.4 3.0 1 137 Eddie George 10/13/002 Oze 0.4 3.0 3.1 3.6 1 137 Eddie George 10/13/002 Oze 0.4 3.0 3.1 3.6 1 135 Travis Henry 12/24/06 Buf 25 5.4 0 113 Derrick Henry 09/26/21 Ind 28 4.0 0 0 135 Travis Henry 12/24/06 Buf 25 5.4 0 113 Derrick Henry 09/26/21 Ind 27 4.2 0 0 135 Travis Henry 11/26/06 Oze 0.4 0.1 0		, ,												
138														
Earl Campbell 09003/78		, ,							•					
Eddie George 10/25/98 Chi 21 6.5 0 113 Eddie George 10/13/02 Jac 31 3.6 1		, ,												
186 Chris Johnson 1207/08 Cle 19 7.2 1 113 Derrick Henry 026/26/1 Ind 28 4.0 0 0 135 Chris Johnson 11/08/09 SF 25 5.4 2 113 Chris Johnson 12/08/09 SD 30 3.8 1 144 Earl Campbell 11/18/09 SF 25 5.4 2 113 Chris Johnson 12/08/09 SD 30 3.8 1 144 Earl Campbell 11/18/09 Cle 36 3.7 3 112 Carl Campbell 11/18/09 Cln 19 5.9 2 144 Eddie George 11/19/00 Cle 36 3.7 3 112 Earl Campbell 11/18/09 Cln 19 5.9 2 144 Eddie George 11/19/00 Cle 36 3.7 3 112 Earl Campbell 11/18/09 Cln 19 5.9 2 144 Eddie George 11/19/00 Cle 36 3.7 2 112 Derrick Henry 11/19/02 Cln 18 6.2 1 134 Chris Johnson 01/03/10 Sea 36 3.7 2 112 Derrick Henry 11/19/20 Cln 18 6.2 1 133 Derrick Henry 11/19/20 Cln 28 28 4.8 1 112 Derrick Henry 11/19/20 Cln 18 6.2 1 133 Derrick Henry 11/19/20 Cln 26 5.1 2 111 Chris Johnson 11/15/109 Suf 26 5.1 2 111 Chris Johnson 11/15/109 Chris Jo		•							•					
135		O .							•					
135 Chris Johnson 11/08/09 SF 25 5.4 2 113 LenDale White 12/09/07 SD 30 3.8 1 134 Eadic George 11/19/00 Cle 36 3.7 3 112 Earl Campbell 11/28/65 SC 14 13 134 Eddic George 11/19/00 Cle 36 3.7 3 112 Earl Campbell 11/28/65 SD 16 7.0 1 134 Chris Johnson 01/03/10 Sea 36 3.7 2 112 Derrick Henry 11/01/20 Cin 18 6.2 1 135 Derrick Henry 11/22/20 Bal 28 4.8 1 112 Derrick Henry 11/01/20 Cin 18 6.2 1 136 LenDale White 10/28/07 Oak 25 5.3 0 112 Mic Rogier 11/15/87 Pit 29 3.9 0 137 Derrick Henry 11/20/20 Buf 26 5.1 1 111 Hoyle Granger 12/03/15 Jax 9 12.4 1 132 D'Onta Foreman 01/16/17 Ind 19 6.9 1 111 Chris Johnson 10/16/10 Jax 26 4.3 1 131 Derrick Henry 10/16/17 Ind 19 6.9 1 111 Chris Johnson 10/16/10 Jax 26 4.3 1 131 Derrick Henry 10/16/17 Ind 19 6.9 1 111 Chris Johnson 10/16/10 Jax 26 4.3 1 131 Chris Johnson 01/01/10 Dal 19 6.9 2 110 Ronnie Coleman 10/12/75 Cle 14 7.9 0 131 Chris Johnson 04/16/79 KC 32 4.1 1 109 Carley Tolar 11/04/62 DLT 24 4.6 0 130 Earl Campbell 12/11/83 Cle 32 4.1 1 109 Carley Tolar 11/04/62 DLT 24 4.6 0 130 Earl Campbell 12/11/83 Cle 30 4.1 1 109 Carley Tolar 11/04/62 DLT 24 4.6 0 130 Earl Campbell 12/11/83 Cle 36 5.0 2 109 DOTRA Foreman 11/28/21 NE 19 5.7 0 130 Derrick Henry 10/16/13 Mic 29 4.5 1 109 Carlegropell 11/10/79 Pit 33 3.3 0 131 Earl Campbell 12/11/83 Cle 27 4.8 1 109 Earl Campbell 11/10/79 Pit 33 3.3 0 132 Eddie George 12/30/10 Cle 26 5.0 2 109 DOTRA Foreman 11/28/21 NE 19 5.7 0 133 Chris Johnson 11/13/11 Car 7 4.8 1 109 Carlegropell 11/13/80 Cle 27 4.0 1 134 Eddie Ge									•					
Earl Campbell 12/16/79 Phi 16		•												
Eddle George														
Eddic George		•												
134 Chris Johnson 01/03/10 Sea 36 3.7 2 112 Merck Henry 11/01/20 Cin 18 6.2 1 133 Derrick Henry 11/01/20 Cin 18 6.2 1 133 Derrick Henry 11/01/20 Cin 18 6.2 1 134 Chris Johnson 11/12/20 Chris Johnson 11/12/20 Chris Johnson 11/15/09 Buf 26 5.1 2 111 Chris Johnson 12/03/67 Mia 26 4.3 1 111 Chris Johnson 10/18/10 Jax 26 4.3 3 1 111 Chris Johnson 10/18/10 Jax 26 4.3 3 1 111 Chris Johnson 10/18/10 Jax 26 4.3 3 1 111 Chris Johnson 10/18/10 Jax 26 4.3 3 3 3 1 1 111 Chris Johnson 10/18/10 Jax 26 4.3 3 3 3 3 3 3 3 3 3		•												
133		•												
133 LenDale White 10/28/07 Oak 25 5.3 0 112 Marcus Mariota 12/6/15 Jax 9 12.4 1									•					
132 D'Onta Foreman 01/02/22 Mia 26 5.1 2 111 Hoyle Granger 12/03/67 Mia 25 4.4 1 132 Chris Johnson 11/15/09 Buf 26 5.1 2 111 Chris Johnson 10/16/11 Aux 26 4.3 1 131 Derrick Henry 10/16/17 Ind 19 6.9 1 111 Chris Johnson 12/09/10 Hou 22 5.0 1 131 Dortrel Hilliard 11/28/21 NE 12 10.9 1 110 Ronnie Coleman 10/12/75 Cle 14 7.9 0 131 Chris Johnson 10/10/10 Dal 19 6.9 2 110 Edide George 11/27/97 Dal 34 3.2 0 131 Earl Campbell 11/10/80 NE 30 4.1 1 110 Charley Tolar 11/04/62 DLT 24 4.6 0 0 0 0 0 0 0 0 0		•												
132 Chris Johnson 11/15/09 Buf 26 5.1 2 111 Chris Johnson 10/18/10 Jax 26 4.3 1														
									, ,					
131		•												
Bart Campbell 09/16/79 KC 32 4.1 1 110 Charley Tolar 11/04/62 DLT 24 4.6 0 0 0 0 0 0 0 0 0								-						
Barl Campbell 11/10/80 NE 30 4.3 2 109 Gary Brown 12/12/93 Cle 23 4.7 0 0 130 Earl Campbell 12/11/83 Cle 32 4.1 1 109 Earl Campbell 12/10/79 Pit 33 3.3 0 130 Earl Campbell 10/16/83 Min 29 4.5 1 109 Earl Campbell 11/30/80 Cle 27 4.0 1 130 Eddie George 12/30/01 Cle 26 5.0 2 109 D'Onta Foreman 11/28/21 NE 19 5.7 0 0 0 0 0 0 0 0 0									•					
Earl Campbell 12/11/83 Cle 32 4.1 1 109 Earl Campbell 12/10/79 Pit 33 3.3 0		•							•					
Earl Campbell 10/16/83 Min 29 4.5 1 109 Earl Campbell 11/30/80 Cle 27 4.0 1									•					
Eddie George 12/30/01 Cle 26 5.0 2 109 D'Onta Foreman 11/28/21 NE 19 5.7 0		•												
130		•							•					
130		-												
130		•							•					
130									•					
128														
128									•					-
127 Sid Blanks 09/19/64 Oak 6 21.2 0 108 Rodney Thomas 11/05/95 Cle 17 6.4 0		•							•					
127														•
126														
126 Chris Johnson 11/11/12 Mia 23 5.5 1 107 Earl Campbell 11/13/83 Det 28 3.8 0 125 Chris Johnson 09/26/10 NYG 32 3.9 2 107 Eddie George 10/18/98 Cin 25 4.3 0 125 Eddie George 10/01/00 NYG 35 3.6 1 107 Hoyle Granger 12/16/67 SD 27 4.0 1 125 Eddie George 10/19/97 Was 31 4.0 2 107 Don Hardeman 09/28/75 SD 27 4.0 1 125 Chris Johnson 11/27/08 Det 16 7.8 2 107 Travis Henry 11/12/06 Bal 27 4.0 1 125 Lorenzo White 11/26/90 Buf 18 6.9 1 107 Roy Hopkins 10/26/69 Den 14 7.6 2 124 Hoyle Granger 11/26/67 BPA 22 5.6 1 107 DeMarco Murray 10/23/16 Ind 25 4.3 1 123 Earl Campbell 09/04/83 GB 27 4.6 3 107 Deventor Murray 10/23/16 Ind 25 4.3 1 123 Eddie George 11/14/99 Cin 29 4.2 2 106 Earl Campbell 09/15/80 Cle 18 5.9 0 123 Travis Henry 10/08/06 Ind 19 6.5 0 106 Eddie George 09/07/97 Mia 23 4.6 1 123 DeMarco Murray 10/27/16 Jax 21 5.9 1 106 Eddie George 09/07/97 Mia 23 4.6 1 124 Earl Campbell 09/06/81 LAN 27 4.5 0 106 Eddie George 10/12/97 Cin 30 3.5 0 125 Earl Campbell 11/26/78 Cin 27 4.5 0 106 Earl Campbell 11/27/08 Det 23 4.6 2 125 Earl Campbell 11/26/78 Cin 27 4.5 0 105 Earl Campbell 10/15/78 Buf 19 5.5 0 126 Earl George 11/19/97 NYG 32 3.8 1 105 Billy Cannon 11/06/60 Den 16 6.6 0 127 Eddie George 10/11/98 Bal 30 4.0 0 104 Earl Campbell 10/08/78 Oak 25 4.2 0 128 Eddie George 10/11/98 Bal 30 4.0 0 104 Earl Campbell 10/08/78 Oak 25 4.2 0 129 Earl Campbell 10/11/97 Nid 27 4.5 0 104 Hoyle Granger 11/09/69 Cin 15 6.9 0 120 Earl Campbell 10/19/16 Mia 27 4.5 0 104 Hoyle Granger 11/0														
125 Chris Johnson 09/26/10 NYG 32 3.9 2 107 Eddie George 10/18/98 Cin 25 4.3 0 125 Eddie George 10/01/00 NYG 35 3.6 1 107 Hoyle Granger 12/16/67 SD 27 4.0 1 125 Eddie George 10/19/7 Was 31 4.0 2 107 Don Hardeman 09/28/75 SD 27 4.0 1 125 Chris Johnson 11/27/08 Det 16 7.8 2 107 Travis Henry 11/12/06 Bal 27 4.0 1 125 Lorenzo White 11/26/67 BPA 22 5.6 1 107 DeMarco Murray 10/23/16 Ind 25 4.3 1 123 Earl Campbell 09/04/83 GB 27 4.6 3 107 Dave Smith 10/30/60 Buf 12 8.9 0 123														
125 Eddie George 10/01/00 NYG 35 3.6 1 107 Hoyle Granger 12/16/67 SD 27 4.0 1 125 Eddie George 10/19/97 Was 31 4.0 2 107 Don Hardeman 09/28/75 SD 27 4.0 1 125 Chris Johnson 11/27/08 Det 16 7.8 2 107 Travis Henry 11/12/06 Bal 27 4.0 1 125 Lorenzo White 11/26/90 Buf 18 6.9 1 107 Roy Hopkins 10/26/69 Den 14 7.6 2 124 Hoyle Granger 11/26/67 BPA 22 5.6 1 107 DeMarco Murray 10/26/69 Den 14 7.6 2 124 Hoyle Granger 11/26/67 BPA 22 5.6 1 107 DeMarco Murray 10/23/16 Ind 2 4.2 2 10 Earl Ca														
125 Eddie George 10/19/97 Was 31 4.0 2 107 Don Hardeman 09/28/75 SD 27 4.0 1 125 Chris Johnson 11/27/08 Det 16 7.8 2 107 Travis Henry 11/12/06 Bal 27 4.0 1 125 Lorenzo White 11/26/90 Buf 18 6.9 1 107 Roy Hopkins 10/26/69 Den 14 7.6 2 124 Hoyle Granger 11/26/67 BPA 22 5.6 1 107 DeMarco Murray 10/23/16 Ind 25 4.3 1 123 Earl Campbell 09/04/83 GB 27 4.6 3 107 Dave Smith 10/30/60 Buf 12 8.9 0 123 Earl Campbell 09/15/74 SD 21 5.9 0 107 Charley Tolar 12/15/62 NYT 29 3.7 1 123														
125 Chris Johnson 11/27/08 Det 16 7.8 2 107 Travis Henry 11/12/06 Bal 27 4.0 1 125 Lorenzo White 11/26/90 Buf 18 6.9 1 107 Roy Hopkins 10/26/69 Den 14 7.6 2 124 Hoyle Granger 11/26/67 BPA 22 5.6 1 107 DeMarco Murray 10/23/16 Ind 25 4.3 1 123 Earl Campbell 09/04/83 GB 27 4.6 3 107 Dave Smith 10/30/60 Buf 12 8.9 0 123 Ronnie Coleman 09/15/74 SD 21 5.9 0 107 Charley Tolar 12/15/62 NYT 29 3.7 1 123 Eddie George 11/14/99 Cin 29 4.2 2 106 Earl Campbell 09/15/80 Cle 18 5.9 0 123 Travis Henry 10/08/06 Ind 19 6.5 0 106 Eddie George 10/27/02 Cin 21 5.0 0 123 DeMarco Murray 10/27/16 Jax 21 5.9 1 106 Eddie George 09/07/97 Mia 23 4.6 1 123 DeMarco Murray 11/13/16 GB 17 7.2 1 106 Eddie George 10/12/97 Cin 30 3.5 0 122 Earl Campbell 09/06/81 LAN 27 4.5 0 106 LenDale White 11/27/08 Det 23 4.6 2 122 Earl Campbell 11/26/78 Cin 27 4.5 0 105 Earl Campbell 10/15/78 Buf 19 5.5 0 122 Eddie George 11/09/97 NYG 32 3.8 1 105 Billy Cannon 11/06/60 Den 16 6.6 0 122 Mike Rozier 11/29/87 Ind 26 4.7 0 105 Charley Tolar 11/11/62 Oak 28 3.8 1 122 Chris Johnson 12/17/12 NYJ 21 5.8 1 104 Chris Brown 12/05/04 Ind 19 5.5 0 121 Eddie George 10/11/98 Bal 30 4.0 0 104 Earl Campbell 10/08/78 Oak 25 4.2 0 121 Eddie George 10/11/97 Cin 27 4.5 0 104 Hoyle Granger 11/09/69 Cin 15 6.9 0 121 DeMarco Murray 10/09/16 Mia 27 4.5 0 104 Hoyle Granger 11/09/69 Cin 15 6.9 0 121 DeMarco Murray 10/09/16 Mia 27 4.5 0 104 Hoyle Granger 12/15/68 BPA 18 5.8 2 120 Earl Campbell 11/05/79 Mia 32 3.8 0 104 Chris Johnson 12/20/09 Mia 29 3.6 0 12/20/09		•												
125 Lorenzo White 11/26/90 Buf 18 6.9 1 107 Roy Hopkins 10/26/69 Den 14 7.6 2 124 Hoyle Granger 11/26/67 BPA 22 5.6 1 107 DeMarco Murray 10/23/16 Ind 25 4.3 1 123 Earl Campbell 09/04/83 GB 27 4.6 3 107 Dave Smith 10/30/60 Buf 12 8.9 0 123 Ronnie Coleman 09/15/74 SD 21 5.9 0 107 Charley Tolar 12/15/62 NYT 29 3.7 1 123 Eddie George 11/14/99 Cin 29 4.2 2 106 Earl Campbell 09/15/80 Cle 18 5.9 0 123 Travis Henry 10/08/06 Ind 19 6.5 0 106 Eddie George 10/27/02 Cin 21 5.0 123 DeMarco														
124 Hoyle Granger 11/26/67 BPA 22 5.6 1 107 DeMarco Murray 10/23/16 Ind 25 4.3 1 123 Earl Campbell 09/04/83 GB 27 4.6 3 107 Dave Smith 10/30/60 Buf 12 8.9 0 123 Ronnie Coleman 09/15/74 SD 21 5.9 0 107 Charley Tolar 12/15/62 NYT 29 3.7 1 123 Eddie George 11/14/99 Cin 29 4.2 2 106 Earl Campbell 09/15/80 Cle 18 5.9 0 123 Travis Henry 10/08/06 Ind 19 6.5 0 106 Eddie George 10/27/02 Cin 21 5.0 0 123 DeMarco Murray 10/27/16 Jax 21 5.9 1 106 Eddie George 09/07/97 Mia 23 4.6 0 123 <td></td> <td>_</td> <td></td> <td></td> <td></td>											_			
123 Earl Campbell 09/04/83 GB 27 4.6 3 107 Dave Smith 10/30/60 Buf 12 8.9 0 123 Ronnie Coleman 09/15/74 SD 21 5.9 0 107 Charley Tolar 12/15/62 NYT 29 3.7 1 123 Eddie George 11/14/99 Cin 29 4.2 2 106 Earl Campbell 09/15/80 Cle 18 5.9 0 123 Travis Henry 10/08/06 Ind 19 6.5 0 106 Eddie George 10/27/02 Cin 21 5.0 0 123 DeMarco Murray 10/27/16 Jax 21 5.9 1 106 Eddie George 09/07/97 Mia 23 4.6 1 123 DeMarco Murray 10/13/16 GB 17 7.2 1 106 Eddie George 10/12/97 Cin 30 3.5 0 122														
Ronnie Coleman O9/15/74 SD 21 5.9 O 107 Charley Tolar 12/15/62 NYT 29 3.7 1 123 Eddie George 11/14/99 Cin 29 4.2 2 106 Earl Campbell O9/15/80 Cle 18 5.9 O 123 Travis Henry 10/08/06 Ind 19 6.5 O 106 Eddie George 10/27/02 Cin 21 5.0 O 123 DeMarco Murray 10/27/16 Jax 21 5.9 1 106 Eddie George O9/07/97 Mia 23 4.6 1 123 DeMarco Murray 11/13/16 GB 17 7.2 1 106 Eddie George 10/12/97 Cin 30 3.5 O 122 Earl Campbell O9/06/81 LAN 27 4.5 O 106 LenDale White 11/27/08 Det 23 4.6 2 122 Earl Campbell 11/26/78 Cin 27 4.5 O 105 Earl Campbell 10/15/78 Buf 19 5.5 O 122 Eddie George 11/09/97 NYG 32 3.8 1 105 Billy Cannon 11/06/60 Den 16 6.6 O 122 Chris Johnson 12/17/12 NYJ 21 5.8 1 104 Chris Brown 12/05/04 Ind 19 5.5 O 121 Eddie George 10/11/98 Bal 30 4.0 O 104 Earl Campbell 10/08/78 Oak 25 4.2 O 121 DeMarco Murray 10/09/16 Mia 27 4.5 O 104 Hoyle Granger 11/09/69 Cin 15 6.9 O 120 Earl Campbell 11/05/79 Mia 32 3.8 O 104 Chris Johnson 12/20/09 Mia 29 3.6 O 104									•					
123 Eddie George 11/14/99 Cin 29 4.2 2 106 Earl Campbell 09/15/80 Cle 18 5.9 0 123 Travis Henry 10/08/06 Ind 19 6.5 0 106 Eddie George 10/27/02 Cin 21 5.0 0 123 DeMarco Murray 10/27/16 Jax 21 5.9 1 106 Eddie George 09/07/97 Mia 23 4.6 1 123 DeMarco Murray 11/13/16 GB 17 7.2 1 106 Eddie George 10/12/97 Cin 30 3.5 0 122 Earl Campbell 09/06/81 LAN 27 4.5 0 106 LenDale White 11/27/08 Det 23 4.6 2 122 Earl Campbell 11/26/78 Cin 27 4.5 0 105 Earl Campbell 10/15/78 Buf 19 5.5 0 122 </td <td></td>														
123 Travis Henry 10/08/06 Ind 19 6.5 0 106 Eddie George 10/27/02 Cin 21 5.0 0 123 DeMarco Murray 10/27/16 Jax 21 5.9 1 106 Eddie George 09/07/97 Mia 23 4.6 1 123 DeMarco Murray 11/13/16 GB 17 7.2 1 106 Eddie George 10/12/97 Cin 30 3.5 0 122 Earl Campbell 09/06/81 LAN 27 4.5 0 106 LenDale White 11/27/08 Det 23 4.6 2 122 Earl Campbell 11/26/78 Cin 27 4.5 0 105 Earl Campbell 10/15/78 Buf 19 5.5 0 122 Eddie George 11/09/97 NYG 32 3.8 1 105 Billy Cannon 11/06/60 Den 16 6.6 0 122 <td></td>														
123 DeMarco Murray 10/27/16 Jax 21 5.9 1 106 Eddie George 09/07/97 Mia 23 4.6 1 123 DeMarco Murray 11/13/16 GB 17 7.2 1 106 Eddie George 10/12/97 Cin 30 3.5 0 122 Earl Campbell 09/06/81 LAN 27 4.5 0 106 LenDale White 11/27/08 Det 23 4.6 2 122 Earl Campbell 11/26/78 Cin 27 4.5 0 105 Earl Campbell 10/15/78 Buf 19 5.5 0 122 Eddie George 11/09/97 NYG 32 3.8 1 105 Billy Cannon 11/06/60 Den 16 6.6 0 122 Mike Rozier 11/29/87 Ind 26 4.7 0 105 Charley Tolar 11/11/62 Oak 28 3.8 1 122 <td></td> <td>•</td> <td></td> <td></td> <td></td> <td></td> <td></td> <td></td> <td>•</td> <td></td> <td></td> <td></td> <td></td> <td></td>		•							•					
123 DeMarco Murray 11/13/16 GB 17 7.2 1 106 Eddie George 10/12/97 Cin 30 3.5 0 122 Earl Campbell 09/06/81 LAN 27 4.5 0 106 LenDale White 11/27/08 Det 23 4.6 2 122 Earl Campbell 11/26/78 Cin 27 4.5 0 105 Earl Campbell 10/15/78 Buf 19 5.5 0 122 Eddie George 11/09/97 NYG 32 3.8 1 105 Billy Cannon 11/06/60 Den 16 6.6 0 122 Mike Rozier 11/29/87 Ind 26 4.7 0 105 Charley Tolar 11/11/62 Oak 28 3.8 1 122 Chris Johnson 12/17/12 NYJ 21 5.8 1 104 Chris Brown 12/05/04 Ind 19 5.5 0 121		•												
122 Earl Campbell 09/06/81 LAN 27 4.5 0 106 LenDale White 11/27/08 Det 23 4.6 2 122 Earl Campbell 11/26/78 Cin 27 4.5 0 105 Earl Campbell 10/15/78 Buf 19 5.5 0 122 Eddie George 11/09/97 NYG 32 3.8 1 105 Billy Cannon 11/06/60 Den 16 6.6 0 122 Mike Rozier 11/29/87 Ind 26 4.7 0 105 Charley Tolar 11/11/62 Oak 28 3.8 1 122 Chris Johnson 12/17/12 NYJ 21 5.8 1 104 Chris Brown 12/05/04 Ind 19 5.5 0 121 Eddie George 10/11/98 Bal 30 4.0 0 104 Earl Campbell 10/08/78 Oak 25 4.2 0 121 Herman Hunter 10/11/87 Cle 28 4.3 0 104 Hoyl		•							•					
122 Earl Campbell 11/26/78 Cin 27 4.5 0 105 Earl Campbell 10/15/78 Buf 19 5.5 0 122 Eddie George 11/09/97 NYG 32 3.8 1 105 Billy Cannon 11/06/60 Den 16 6.6 0 122 Mike Rozier 11/29/87 Ind 26 4.7 0 105 Charley Tolar 11/11/62 Oak 28 3.8 1 122 Chris Johnson 12/17/12 NYJ 21 5.8 1 104 Chris Brown 12/05/04 Ind 19 5.5 0 121 Eddie George 10/11/98 Bal 30 4.0 0 104 Earl Campbell 10/08/78 Oak 25 4.2 0 121 Herman Hunter 10/11/87 Cle 28 4.3 0 104 Hoyle Granger 11/09/69 Cin 15 6.9 0 121		•												
122 Eddie George 11/09/97 NYG 32 3.8 1 105 Billy Cannon 11/06/60 Den 16 6.6 0 122 Mike Rozier 11/29/87 Ind 26 4.7 0 105 Charley Tolar 11/11/62 Oak 28 3.8 1 122 Chris Johnson 12/17/12 NYJ 21 5.8 1 104 Chris Brown 12/05/04 Ind 19 5.5 0 121 Eddie George 10/11/98 Bal 30 4.0 0 104 Earl Campbell 10/08/78 Oak 25 4.2 0 121 Herman Hunter 10/11/87 Cle 28 4.3 0 104 Hoyle Granger 11/09/69 Cin 15 6.9 0 121 DeMarco Murray 10/09/16 Mia 27 4.5 0 104 Hoyle Granger 12/15/68 BPA 18 5.8 2 120 <td></td> <td>•</td> <td></td>		•												
122 Mike Rozier 11/29/87 Ind 26 4.7 0 105 Charley Tolar 11/11/62 Oak 28 3.8 1 122 Chris Johnson 12/17/12 NYJ 21 5.8 1 104 Chris Brown 12/05/04 Ind 19 5.5 0 121 Eddie George 10/11/98 Bal 30 4.0 0 104 Earl Campbell 10/08/78 Oak 25 4.2 0 121 Herman Hunter 10/11/87 Cle 28 4.3 0 104 Hoyle Granger 11/09/69 Cin 15 6.9 0 121 DeMarco Murray 10/09/16 Mia 27 4.5 0 104 Hoyle Granger 12/15/68 BPA 18 5.8 2 120 Earl Campbell 11/05/79 Mia 32 3.8 0 104 Chris Johnson 12/20/09 Mia 29 3.6 0									•		_			
122 Chris Johnson 12/17/12 NYJ 21 5.8 1 104 Chris Brown 12/05/04 Ind 19 5.5 0 121 Eddie George 10/11/98 Bal 30 4.0 0 104 Earl Campbell 10/08/78 Oak 25 4.2 0 121 Herman Hunter 10/11/87 Cle 28 4.3 0 104 Hoyle Granger 11/09/69 Cin 15 6.9 0 121 DeMarco Murray 10/09/16 Mia 27 4.5 0 104 Hoyle Granger 12/15/68 BPA 18 5.8 2 120 Earl Campbell 11/05/79 Mia 32 3.8 0 104 Chris Johnson 12/20/09 Mia 29 3.6 0														
121 Eddie George 10/11/98 Bal 30 4.0 0 104 Earl Campbell 10/08/78 Oak 25 4.2 0 121 Herman Hunter 10/11/87 Cle 28 4.3 0 104 Hoyle Granger 11/09/69 Cin 15 6.9 0 121 DeMarco Murray 10/09/16 Mia 27 4.5 0 104 Hoyle Granger 12/15/68 BPA 18 5.8 2 120 Earl Campbell 11/05/79 Mia 32 3.8 0 104 Chris Johnson 12/20/09 Mia 29 3.6 0														
121 Herman Hunter 10/11/87 Cle 28 4.3 0 104 Hoyle Granger 11/09/69 Cin 15 6.9 0 121 DeMarco Murray 10/09/16 Mia 27 4.5 0 104 Hoyle Granger 12/15/68 BPA 18 5.8 2 120 Earl Campbell 11/05/79 Mia 32 3.8 0 104 Chris Johnson 12/20/09 Mia 29 3.6 0														
121 DeMarco Murray 10/09/16 Mia 27 4.5 0 104 Hoyle Granger 12/15/68 BPA 18 5.8 2 120 Earl Campbell 11/05/79 Mia 32 3.8 0 104 Chris Johnson 12/20/09 Mia 29 3.6 0														
120 Earl Campbell 11/05/79 Mia 32 3.8 0 104 Chris Johnson 12/20/09 Mia 29 3.6 0									, ,					
·														
120 Rob Carpenter 11/13/77 Oak 19 6.3 0 104 Dave Smith 09/11/60 Oak 19 5.5 1								-						
	120	Rob Carpenter	11/13/77	Oak	19	6.3	0	104	Dave Smith	09/11/60	Oak	19	5.5	1

TOP PERFORMANCES: 100-YARD RUSHING GAMES

Yards	Player	Date	Орр	Att	Avg	TD
104	Rodney Thomas	11/26/95	Den	13	8.0	1
104	LenDale White	10/21/07	Hou	27	3.9	1
103	Derrick Henry	11/12/20	Ind	19	5.4	0
103	Derrick Henry	12/08/19	Oak	18	5.7	2
103	Billy Cannon	12/15/62	NYT	9	11.4	1
103	Mike Rozier	12/27/87	Cin	20	5.2	0
103	LenDale White	12/23/07	NYJ	23	4.5	0
102	Earl Campbell	10/29/78	Cin	18	5.7	0
102	Eddie George	12/26/99	Jac	26	3.9	0
102	Eddie George	12/29/02	Hou	25	4.1	1
102	Travis Henry	12/31/06	NE	21	4.9	0
102	Larry Moriarty	12/09/84	LAN	24	4.3	1
101	Chris Brown	09/26/04	Jac	23	4.4	1
101	Gary Brown	09/03/95	Jac	29	3.5	0
101	Earl Campbell	10/09/83	Den	19	5.3	1
101	Woody Campbell	11/12/67	Den	16	6.3	1
101	Ronnie Coleman	11/27/77	KC	15	6.7	0
101	Eddie George	12/03/00	Phi	32	3.2	0
101	Eddie George	12/16/02	NE	31	3.3	0
101	Hoyle Granger	09/09/67	KC	13	7.8	1
101	Chris Johnson	10/02/11	Cle	23	4.4	0
101	Allen Pinkett	09/08/91	Cin	21	4.8	1
101	Charley Tolar	09/09/61	Oak	18	5.6	1
101	Butch Woolfolk	11/03/85	KC	14	7.2	1
100	Chris Brown	09/11/04	Mia	16	6.3	0

Yards	Player	Date	Орр	Att	Avg	TD
100	Gary Brown	12/19/93	Pit	20	5.0	0
100	Eddie George	09/21/03	NO	29	3.4	1
100	Eddie George	09/20/98	NE	23	4.3	0
100	Derrick Henry	09/29/19	Atl	27	3.7	0
100	Paul Robinson	12/16/73	Cin	20	5.0	1
100	Mike Rozier	09/04/88	Ind	25	4.0	1
100	LenDale White	11/04/07	Car	31	3.2	1
100	Lorenzo White	09/06/92	Pit	13	7.7	0

TOP PERFORMANCES: 300-YARD PASSING GAMES

Yard	s Player	Date	Орр	Att	Cmp	Pct	TD	Int	Rate
527	Warren Moon	12/16/90	KC	45	27	60.0	3	0	123.1
492	Billy Volek	12/19/04	Oak	60	40	66.7	4	1	107.1
464	George Blanda	10/29/61	Buf	32	18	56.3	4	4	101.0
457	Jacky Lee	10/13/61	BPA	41	27	65.9	2	2	99.3
432	Warren Moon	11/10/91	Dal	56	41	73.2	0	0	95.2
426	Billy Volek	12/13/04	KC	43	29	67.4	4	0	130.6
423	Warren Moon	10/13/91	NYJ	50	35	70.0	2	2	92.3
421	Steve McNair	10/12/03	Hou	27	18	66.7	3	0	146.8
418	George Blanda	11/19/61	NYT	32	20	62.5	7	1	132.8
414	Warren Moon	12/23/89	Cle	51	32	62.7	2	1	93.1
413	Pete Beathard	09/09/68	KC	48	23	47.9	2	3	65.7
402	Ryan Fitzpatrick	12/15/13	Ari	58	36	62.1	4	2	91.3
399	Warren Moon	11/17/91	Cle	44	31	70.5	3	1	111.8
398	Steve McNair	09/29/02	Oak	46	32	69.6	2	4	74.4
398	Warren Moon	10/05/86	Det	38	21	55.3	1	3	67.7
397	Warren Moon	09/09/90	Atl	52	31	59.6	4	2	93.2
393	George Blanda	11/01/64	Buf	68	37	54.4	1	3	58.0
391	Ryan Tannehill	12/08/19	Oak	27	21	77.8	3	1	140.4
389	Ryan Tannehill	12/06/20	Cle	45	29	64.4	3	1	104.8
388	Ken Stabler	11/23/80	NYJ	51	33	64.7	4	4	81.2
387	Vince Young	11/29/09	Ari	43	27	62.8	1	0	99.7
386	George Blanda	09/16/62	BPA	36	20	55.6	3	4	81.3
381	Warren Moon	10/28/90	NYJ	43	30	69.8	1	0	104.9
378	Jake Locker	09/23/12	Det	42	29	69.0	2	0	113.0
377	Gifford Nielsen	12/20/81	Pit	37	24	64.9	3	2	103.1
371	Marcus Mariota	11/08/15	NO	39	28	71.8	4	0	135.7
369	Warren Moon	10/14/90	Cin	33	21	63.6	5	1	128.7
369	Warren Moon	11/07/93	Sea	55	36	65.5	2	2	81.6
367	Marcus Mariota	09/27/15	Ind	44	27	61.4	2	2	84.2
366	George Blanda	11/13/60	LAC	55	31	56.4	3	4	64.7
366	Ryan Tannehill	10/18/20	Hou	41	30	73.2	4	1	122.6
365	Warren Moon	09/09/84	Ind	43	23	53.5	0	0	82.0
364	Warren Moon	12/22/85	Ind	40	22	55.0	2	2	81.7
361	Warren Moon	09/13/92	Ind	39	29	74.4	2	0	119.7
360	Steve McNair	10/05/03	NE	45	23	51.1	0	1	68.8
358	Matt Hasselbeck	09/18/11	Bal	42	30	71.4	1	1	95.1
356	Warren Moon	10/21/84	SF	33	25	75.8	2	2	105.1
355	Warren Moon	09/30/90	SD	46	27	58.7	2	1	88.6
355	Neil O'Donnell	10/03/99	SF	40	20	50.0	2	1	87.0
354	Dan Pastorini	10/20/74	StL	40	26	65.0	1	0	101.5
352	Chris Chandler	09/24/95	Cin	26	23	88.5	4	0	158.3
351	George Blanda	12/03/61	SD	33	20	60.6	4	1	123.9
350	George Blanda	12/17/61	Oak	31	18	58.1	4	2	110.2
	5								

Yard	sPlayer	Date	Орр	Att	Cmp	Pct	TD	Int	Rate
350	Matt Hasselbeck	12/24/11	Jac	40	24	60.0	1	2	76.0
348	Archie Manning	09/04/83	GB	34	22	64.7	1	2	83.9
347	Ryan Tannehill	09/19/21	Sea	40	27	67.5	0	0	94.5
345	Zach Mettenberge	r11/23/14	Phi	39	20	51.3	2	1	88.1
345	Warren Moon	11/05/89	Det	38	30	78.9	2	1	111.1
344	Marcus Mariota	09/30/18	Phi	43	30	69.8	2	1	99.4
343	Steve McNair	11/27/05	SF	41	23	56.1	3	1	97.9
343	Warren Moon	11/04/90	LAN	43	26	60.5	1	2	74.1
342	George Blanda	12/22/63	Oak	32	20	62.5	5	2	112.2
342	Warren Moon	10/25/92	Cin	40	27	67.5	2	1	100.2
342	Warren Moon	12/05/93	Atl	42	24	57.1	1	0	91.6
341	Steve McNair	09/12/99	Cin	32	21	65.6	3	1	119.4
340	Lynn Dickey	11/04/73	Bal	32	22	68.8	3	2	108.9
339	Warren Moon	12/15/85	Cle	48	22	45.8	2	2	66.2
338	Pete Beathard	11/16/69	Den	41	20	48.8	1	1	75.1
338	Cody Carlson	11/26/92	Det	33	24	72.7	1	2	90.2
338	Warren Moon	09/24/89	Buf	42	28	66.7	1	2	79.3
334	Steve McNair	11/25/01	Pit	37	23	62.2	2	2	87.0
334	Steve McNair	12/01/02	NYG	43	30	69.8	3	0	115.8
334	Warren Moon	10/06/91	Den	31	19	61.3	2	1	106.1
334	Billy Volek	11/14/04	Chi	44	27	61.4	2	1	90.5
331	Jacky Lee	11/25/60	BPA	38	21	55.3	1	0	93.2
331	Ryan Tannehill	11/03/19	Car	39	27	69.2	1	2	82.3
330	Cody Carlson	12/13/92	GB	36	25	69.4	0	2	75.0
330	Warren Moon	12/08/85	NYG	47	26	55.3	2	2	73.9
330	Warren Moon	09/06/92	Pit	45	29	64.4	2	5	61.6
329	Dan Pastorini	10/17/76	SD	39	25	64.1	3	1	105.6
329	Don Trull	11/13/66	BPA	45	23	51.1	3	0	97.4
328	George Blanda	11/06/64	BPA	44	20	45.5	2	1	76.7
327	Warren Moon	11/29/87	Ind	44	24	54.5	3	2	82.3
326	Jake Locker	10/20/13	SF	41	25	61.0	2	1	92.1
324	Warren Moon	11/24/91	Pit	48	24	50.0	2	5	46.2
323	Ryan Tannehill	11/21/21	Hou	52	35	67.3	1	4	58.4
322	Warren Moon	11/18/90	Cle	32	24	75.0	5	0	146.1
321	Warren Moon	10/18/92	Den	39	23	59.0	2	1	91.9
321	Ryan Tannehill	09/27/20	Min	37	23	62.2	0	1	78.8
320	Ryan Fitzpatrick	11/24/13	Oak	42	30	71.4	2	0	109.2
317	Warren Moon	10/15/89	Chi	26	16	61.5	2	2	97.8
315	Warren Moon	09/08/91	Cin	37	22	59.5	1	1	84.9
315	Jerry Rhome	12/13/70	Cin	54	27	50.0	2	2	65.0
314	Pete Beathard	10/20/69	NYJ	47	23	48.9	1	3	51.2
313	Marcus Mariota	11/06/16	SD	43	27	62.8	3	2	88.6
312	George Blanda	10/25/64	SD	37	22	59.5	1	2	73.3

TOP PERFORMANCES: 300-YARD PASSING GAMES

			_	•	_				
Yards	s Player	Date	Opp	Att	Cmp	Pct	TD	Int	Rate
312	Ryan Tannehill	10/20/19	LAC	29	23	79.3	2	1	120.1
311	Matt Hasselbeck	09/25/11	Den	36	27	75.0	2	0	119.1
310	Steve McNair	12/18/05	Sea	38	23	60.5	2	0	104.1
310	Warren Moon	11/09/86	Cin	44	25	56.8	1	0	86.4
310	Warren Moon	09/26/93	LAN	42	19	45.2	1	2	58.6
310	Warren Moon	09/13/87	LAN	43	21	48.8	2	2	68.9
310	Neil O'Donnell	09/19/99	Cle	40	31	77.5	1	0	107.3
309	Jake Locker	12/02/12	Hou	45	21	46.7	1	3	49.2
308	George Blanda	09/22/63	NYJ	37	25	67.6	1	2	79.6
308	George Blanda	11/07/65	Oak	60	27	45.0	2	3	51.3
308	Steve McNair	12/08/96	Jac	37	24	64.9	1	1	88.6
308	Warren Moon	09/23/90	Ind	39	29	74.4	3	1	111.9
306	Marcus Mariota	11/16/17	Pit	33	22	66.7	1	4	66.8
306	Marcus Mariota	10/16/17	Ind	32	23	71.9	1	1	99.2
306	Warren Moon	12/16/84	Cle	31	19	61.3	0	0	94.3
305	Vince Young	11/19/07	Den	41	26	63.4	1	2	73.7
304	George Blanda	10/24/65	KC	33	19	57.6	5	0	128.0
304	Marcus Mariota	09/19/19	Jax	40	23	57.5	0	0	81.7
304	Warren Moon	10/26/86	LAA	46	18	39.1	0	4	26.0

Yard	s Player	Date	Орр	Att	Cmp	Pct	TD	Int	Rate
303	George Blanda	09/25/66	Buf	54	23	42.6	2	5	34.7
303	Marcus Mariota	11/26/18	Hou	23	22	95.7	2	0	147.7
303	Warren Moon	12/02/84	Pit	45	27	60.0	1	3	59.8
302	Steve McNair	12/09/01	Min	33	25	75.8	2	0	123.5
300	George Blanda	10/02/66	Den	37	15	40.5	5	2	86.7
300	Archie Manning	09/18/83	Pit	35	16	45.7	1	4	45.8
300	Warren Moon	11/26/90	Buf	22	16	72.7	2	0	145.1
300	Kerry Collins	01/02/11	Ind	39	28	71.8	2	0	111.1

TOP PERFORMANCES: 100-YARD RECEIVING GAMES

Yards	Player	Date	Орр	Rec	Avg	TD	Yards	Player	Date	Орр	Rec	Avg	TD
272	Charlie Hennigan	10/13/61	BPA	13	20.9	1	148	Drew Bennett	11/14/04	Chi	6	24.7	1
245	Haywood Jeffires	12/16/90	KC	9	27.2	1	148	Drew Hill	10/30/88	Was	9	16.4	3
233	Drew Bennett	12/13/04	KC	12	19.4	3	147	Justin Gage	11/16/08	Jac	4	36.8	2
232	Charlie Hennigan	10/29/61	Buf	9	25.8	2	147	Chris Sanders	11/26/95	Den	5	29.4	2
225	Kenny Britt	10/24/10	Phi	7	32.1	3	147	Tim Smith	09/25/83	Buf	11	13.4	0
214	Charlie Hennigan	12/03/61	SD	10	21.4	3	145	A.J. Brown	12/23/21	SF	11	13.2	1
210	Drew Hill	12/22/85	Ind	9	23.3	2	145	Ken Burrough	11/03/74	NYJ	7	20.7	0
202	Charlie Hennigan	09/16/62	BPA	8	25.3	2	145	Charlie Hennigan	09/09/62	Buf	10	14.5	2
197	Tim Smith	09/04/83	GB	8	24.6	1	145	Charlie Hennigan	10/25/64	SD	8	18.1	2
188	Charlie Hennigan	09/27/64	Den	11	17.1	0	144	Drew Hill	11/17/91	Cle	11	13.1	2
186	Charlie Hennigan	09/22/63	NYJ	9	20.7	1	143	Kenny Britt	12/09/12	Ind	8	17.9	0
186	Haywood Jeffires	10/13/91	NYJ	13	14.3	0	143	Charley Frazier	11/06/64	BPA	9	15.9	1
186	Derrick Mason	01/06/02	Cin	9	20.7	2	143	Charlie Joiner	12/13/70	Cin	6	23.8	2
185	Drew Hill	11/09/86	Cin	10	18.5	0	143	Yancey Thigpen	10/03/99	SF	6	23.8	1
182	Corey Davis	12/06/20	Cle	11	16.5	1	142	Delanie Walker	09/14/14	Dal	10	14.2	1
182	Charley Frazier	09/19/65	BPA	6	30.3	2	141	Drew Hill	12/23/89	Cle	10	14.1	2
182	Bill Groman	11/20/60	Den	3	60.7	2	140	Bill Groman	10/16/60	DLT	10	14.0	1
181	Charlie Hennigan	11/29/64	BPA	12	15.1	0	139	Dave Casper (TE)	12/20/81	Pit	6	23.2	3
180	Ken Burrough	11/06/77	Chi	6	30.0	2	139	Willard Dewveall (TE)	11/25/62	SD	3	46.3	2
179	Mike Montgomery	10/20/74	StL	9	19.9	1	139	Drew Hill	11/13/88	Sea	8	17.4	1
177	Ken Burrough	11/02/75	KC	7	25.3	2	139	Haywood Jeffires	11/28/93	Pit	7	19.9	1
177	Derrick Mason	10/12/03	Hou	6	29.5	3	138	Charlie Hennigan	10/17/64	NYJ	8	17.3	1
171	Bill Groman	11/25/60	BPA	9	19.0	1	138	Drew Hill	10/26/86	LAA	7	19.7	0
169	Jared Cook (TE)	12/24/11	Jac	8	21.1	1	138	Billy Johnson	12/18/77	Cin	6	23.0	1
167	Tim Smith	12/16/84	Cle	7	23.9	0	137	Willard Dewveall (TE)	12/22/63	Oak	7	19.6	2
162	Kevin Dyson	09/12/99	Cin	9	18.0	2	137	Derrick Mason	12/14/03	Buf	9	15.2	0
161	Corey Davis	09/30/18	Phi	9	17.9	1	136	Kenny Britt	09/11/11	Jax	5	27.2	2
160	Drew Bennett	12/19/04	Oak	13	12.3	2	136	Ken Burrough	10/17/76	SD	5	27.2	2
160	Charlie Hennigan	11/01/64	Buf	12	13.3	0	135	A.J. Brown	11/24/19	Jax	4	33.8	1
159	Tim Smith	09/16/84	SD	5	31.8	1	135	Kenny Britt	09/18/11	Bal	9	15.0	1
158	Charley Frazier	11/13/66	BPA	6	26.3	2	135	Webster Slaughter	11/07/93	Sea	9	15.0	1
156	Ernest Givins	11/16/86	Pit	8	19.5	1	134	Bill Groman	11/05/61	Den	3	44.7	2
155	A.J. Brown	10/31/21	Ind	10	15.5	1	134	Drew Hill	11/29/87	Ind	7	19.1	2
155	Delanie Walker	11/23/14	Phi	5	31.0	0	133	A.J. Brown	10/24/21	KC	8	16.6	1
155	Ernest Givins	10/05/86	Det	5	31.0	0	133	Curtis Duncan	10/24/21	Den	5	26.6	Ó
155	Bill Groman	11/06/60	Den	7	22.1	2	133	Charlie Hennigan	09/14/63	Den	4	33.3	0
154	Charley Frazier	10/02/66	Den	5	30.8	3	133	Derrick Mason	12/01/03	NYJ	11	12.1	1
153	A.J. Brown	10/25/20	Pit	6	25.5	1	132	Drew Hill	10/27/85	StL	6	22.0	1
153	A.J. Brown	12/08/19	Oak	5	30.6	2	132	Alvin Reed (TE)	10/27/68	Buf	4	33.0	2
152	Bill Groman	11/19/61	NYT	5	30.4	3	132	Kendall Wright	11/30/14	Hou	7	18.9	1
151	A.J. Brown	01/03/21	Hou	10	15.1	1	131	Sid Blanks (RB)	09/12/64	SD	13	10.3	0
151	Ernest Givins	10/06/91	Den	5	30.2	0	131	Nate Washington	09/12/04	SD	8	16.4	0
150	Dave Casper (TE)	11/30/80	Cle	7	21.4	1	130	Curtis Duncan	11/18/90	Cle	7	18.6	1
150	Bill Groman	12/18/60	BPA	7	21.4	0	130	Charlie Hennigan	10/17/65	Den	7	18.6	0
150	Jerry LeVias	12/16/60	Den	7	21.4	1	130	Butch Woolfolk (RB)	12/01/85	Cin	9	14.4	1
150	Tim Smith	12/11/83	Cle	7	21.4	2	130	Nate Washington	12/01/65	NO	9 6	21.7	1
150				, 12	12.5	0	129	0		Cle	5		1
150	Kendall Wright	12/15/13	Ari	12	12.5	U	129	Ken Burrough	12/21/75	Cie	5	25.8	ı

TOP PERFORMANCES: 100-YARD RECEIVING GAMES

Mac Halk 1207/68 Buf 6 21.5 1 113 Drew Bennett 121000 60 18.8 0 0 18.8 0 0 18.8 0 0 18.8 0 0 18.8 0 0 18.8 0 0 18.8 0 0 18.8 0 0 18.8 0 0 18.8 0 0 18.8 0 0 18.8 0 0 18.8 0 0 18.8 0 0 18.8 0 0 0 18.8 0 0 0 18.8 0 0 0 18.8 0 0 0 0 0 0 0 0 0	Yards	Player	Date	Орр	Rec	Avg	TD	Yards	Player	Date	Орр	Rec	Avg	TD
Development 1027/91 Columber 1027/91 Columber 103 Columber	129		12/07/68		6		1	113		12/10/06		6		0
Dew Hill	129	Drew Hill	12/01/85		7	18.4	0	113	Corey Davis	11/22/20	Bal	5	22.6	0
Remy Britt	129	Drew Hill	10/27/91	Cin	6	21.5	1	113	•	10/18/20	Hou	8	14.1	1
128 Kenny Britt														
128 Corey Davis 1101/20 Cin 8 160 1 113 Chartle Hennigan 11/23/80 BPA 7 161 0 128 Chartle Frazior Gasta September 12/23/80 September 12/23/80		,												
128 Emes Givines 109889 NE 6 21.3 1 113 Drew Hell 1124/848 Dal 9 12.6 1 128 Emes Givines 109890 NE 5 25.6 0 112 AJ. Brown 12/13/20 Jack 4 22.0 2 2 2 2 2 2 2 2 2		•							O O					
Emest Givins		•							0					
		•												
Mike Holston														
128									•					
Billy Parks												4		
1272 Chris Sanders 12/08/96 Jac. 7 18.1 0 112 Nate Washington 09/23/12 Det 3 37.3 1									,					
Emest Givins		•							` '					
125		Ernest Givins		Cle					•					
125 Tim Smith	125	Corey Davis	11/11/18	NE	7	17.9	1	111	•	11/22/64	KC	8	13.9	2
124 A.J. Brown 12/29/19 Hou 4 31.0 1 110 Chartie Hennigan 11/13/60 LAC 8 13.8 0 124 Delanic Walker 11/13/16 S 9 13.8 1 110 Derny LeVisa 12/06/60 NJ 9 12.1 0 12/14 Royled Williams 10/18/87 NE 9 13.8 1 110 Webster Slaughter 09/18/94 But 4 27.5 0 0 12/14 Royled Williams 10/18/87 NE 9 13.8 1 110 Webster Slaughter 09/18/94 But 4 27.5 0 0 0 0 0 0 0 0 0	125	•	12/15/85	Cle	7	17.9	1	110	•	12/20/20	Det	4	27.5	1
124 A.J. Brown 12/29/19 Hou 4 31.0 1 110 Chartie Hennigan 11/13/60 LAC 8 13.8 0 124 Delanic Walker 11/13/16 S 9 13.8 1 110 Jerry LeVisa 12/06/60 S 12.1 0 12/14 Royled Williams 10/18/87 NE 9 13.8 1 110 Webster Slaughter 99/18/94 Buf 4 27.5 0 12/14 Royled Williams 10/18/87 NE 9 13.8 1 110 Webster Slaughter 99/18/94 Buf 4 27.5 0 12/14 Royled Williams 10/18/87 NE 15.5 1 109 Ken Burrough 11/19/70 Jac 7 15.6 0 12/13 Royled Williams 10/18/87 NE 15.5 1 109 Ken Burrough 11/29/00 Jac 7 15.6 0 12/13 Ne 11/29/10 Jac 7 15.6 0 12/13 Ne 11/29/10 Jac 7 15.6 0 12/13 Ne 11/29/10 Jac 7 15.6 0 12/13 Ne 15.5 Ne 10/19/10 Jac 7 15.6 0 12/13 Ne 15.5 Ne 15.5 Ne 10/19/10 Jac 7 15.6 0 12/13 Ne 15.5 Ne Ne 15.5 Ne 15.5 Ne Ne 15.5	124	Drew Bennett	12/05/04	Ind	3	41.3		110	•	12/02/01	Cle	6	18.3	0
124 Oilero Williams 101/8107 New Permitter 101/8107 New Permitt	124	A.J. Brown	12/29/19	Hou	4	31.0	1	110	,	11/13/60	LAC	8	13.8	0
124 Nover Williams							1		•					
1248	124	Oliver Williams	10/18/87	NE	9	13.8	1	110	•	09/18/94	Buf	4	27.5	0
Bufch Woorlfork (RB) 10/06/65 Den 8 15.5 1 109 Memburough 11/11/79 Oak 3 36.3 2			10/21/07		5		0		· ·			9		0
123 Bill Groman 11/18/79 Cin 6 20.5 0 109 Eddie George (RB) 11/28/00 Jacc 7 15.6 0 2 3 3 3 2 109 Emest Givins 09/09/90 All 4 27.3 2 2 2 2 2 2 2 2 2		•					1					3		2
Bill Groman 10/22/61 DLT 4 30.8 2 109 Emest Givins 09/09/09 All 4 2.73 2 2 2 2 2 2 Charlie Hennigan 11/19/61 NYT 8 15.4 1 109 Charlie Hennigan 09/24/61 SD 6 18.2 0 0 2 2 2 2 2 2 2		, ,							•					
123 Charlie Hennigan 121/17/61 Oak 5 24.6 0 109 Charlie Hennigan 101/13/61 SD 6 18.2 0		•							• ,					
Charlie Hennigan														
Charlie Hennigan 09 28/83 Buf 8 15.4 3 109 Charlie Hennigan 10/08/61 Buf 4 27.3 0														
Drew Hill		•							-					
Webster Slaughter 12/24/94 NYJ 8 15,4 0 109 Drew Hill 12/27/87 Cin 6 18.2 0		•							•					
122 Ren Burrough 12/19/71 SD 4 30.5 1 109														
Billy Cannon (RB)		-												
Charlie Hennigan 12/08/63 BPA 9 13.6 2 109 Delanie Walker 11/19/15 Jac 8 13.6 0 122 Haywood Jeffires 11/12/191 Pit 8 15.3 1 108 Willard Deweal (TE) 12/17/16 Oak 3 36.0 2 122 Jerrick Mason 10/26/69 Den 4 30.5 1 108 Ernest Givins 09/11/88 LAA 9 12.0 1 122 Interview 11/20/16 Ind 9 13.6 0 108 Ronnie Harmon (RB) 11/10/96 NO 7 15.4 1 122 Rishard Matthews 11/20/16 Ind 9 13.6 0 108 Ronnie Harmon (RB) 11/10/96 NO 7 15.4 1 122 Rishard Matthews 11/20/16 Oak 8 15.3 0 108 Charlie Hennigan 10/22/61 DLT 4 27.0 1 1 1 1 1 1 1 1 1		<u> </u>												
Haywood Jeffres		• • •												
		•												
Derrick Mason 12/02/01 Cile 3 40,7 2 108 Ernesti Givins 12/14/86 Min 6 18.0 1 122 Alvin Read (TE) 09/29/68 Oak 8 15.3 0 108 Charlie Harmon (RB) 11/10/96 NO 7 15.4 1 122 Alvin Read (TE) 09/29/68 Oak 8 15.3 0 108 Charlie Harmon (RB) 11/10/96 NO 7 15.4 1 122 Alvin Read (TE) 09/29/68 Oak 8 15.3 0 108 Charlie Harmon (RB) 11/10/96 NO 7 15.4 1 120 Dave Casper (TE) 12/21/80 Min 7 17.1 1 108 Webster Slaughter 12/05/93 Atl 8 13.5 1 102 Dave Casper (TE) 12/21/80 Min 7 17.1 1 107 Ken Burrough 10/10/76 Den 5 21.4 0 0 0 0 0 0 0 0 0		•		_					` '					
Rishard Matthews	122	•	12/02/01	Cle	3	40.7	2	108	Ernest Givins	12/14/86	Min	6	18.0	1
Alvin Reed (TE)				Ind								7		1
121	122	Alvin Reed (TE)	09/29/68	Oak	8	15.3	0	108	Charlie Hennigan	10/22/61	DLT	4	27.0	1
Tim Smith 12/08/85 NYG 7 17.1 1 107 Ken Burrough 10/10/76 Den 5 21.4 0	121	, ,	12/19/04	Oak	9	13.4	1	108	-	12/05/93	Atl	8	13.5	1
120	120	Dave Casper (TE)	12/21/80	Min	7	17.1	1	108	•	12/02/84	Pit	7		0
119	120	Tim Smith	12/08/85	NYG	7	17.1	1	107	Ken Burrough	10/10/76	Den	5	21.4	0
119	120	Butch Woolfolk (RB)	09/08/85	Mia	3	40.0	1	107	Billy Cannon (RB)	12/02/62	Den	5	21.4	2
119	119	Charley Frazier	11/20/66	Buf	4	29.8	1	107	Ernest Givins	09/26/93	LAN	3	35.7	1
119	119	Ernest Givins	12/18/88	Cle	6	19.8	0	107	Drew Hill	11/15/87	Pit	4	26.8	1
119	119	Dorial Green-Beckham	12/06/15	Jax	5	23.8	1	107	Derrick Mason	12/16/01	GB	8	13.4	1
118 Ernest Givins 11/20/88 Pho 5 23.6 2 107 Nick Westbrook-Ikhine 11/21/21 Hou 7 15.3 0 118 Derrick Mason 09/15/02 Dal 7 16.9 0 107 Damian Williams 11/13/11 Car 5 21.4 1 118 Kalif Raymond 09/27/20 Min 3 39.3 0 106 Drew Bennett 09/10/06 NYJ 8 13.3 0 117 Ken Burrough 11/04/73 Bal 7 16.7 0 106 Ken Burrough 12/03/72 Atl 4 26.5 0 117 Ernest Givins 09/13/87 LAN 6 19.5 1 106 Charley Frazier 10/20/63 Buf 3 35.3 1 117 Bill Groman 11/12/61 BPA 6 19.5 1 106 Bill Groman 10/09/60 NYT 6 17.7 0 117 Haywood Jeffires 09/06/92 Pit 7 16.7 0 106 Gary Wellman 01/02/94 NYJ 8 13.3 0 117 Nate Washington 12/22/13 Jac 6 19.5 1 106 Lorenzo White (RB) 09/13/92 Ind 4 26.5 1 117 Nate Washington 11/21/10 Was 5 23.4 0 105 Mike Barber (TE) 11/10/80 NE 3 35.0 1 117 Nate Washington 10/31/10 SD 4 29.3 1 105 Drew Bennett 09/21/03 NO 8 13.1 1 116 Derrick Mason 12/01/02 NYG 12 9.7 1 105 Kenny Britt 10/04/09 Jac 7 15.0 0 116 Ben Troupe (TE) 12/18/05 Sea 6 19.3 0 105 Chris Brown (RB) 11/27/05 SF 3 35.0 1 115 Drew Bennett 11/12/06 Bal 6 19.2 0 105 Rishard Matthews 12/18/16 KC 4 26.3 0 115 Bill Groman 09/11/60 Oak 6 19.2 1 105 Carl Pickens 09/24/00 Pit 2 52.5 0 114 Jim Beirne 11/09/69 Cin 6 19.0 2 105 Nate Washington 09/29/13 NYJ 4 26.3 2 114 A.J. Brown 12/15/19 Hou 8 14.3 1 105 Lorenzo White (RB) 12/20/92 Cle 6 17.5 0 114 Drew Hill 12/21/86 Buf 5 22.8 0 104 Kevin Dyson 09/10/00 KC 6 17.3 1 114 Drerick Mason 11/26/01 Pit 7 16.3 0 104 Ernest Givins 10/11/87 Cle 6 17.3 0 114 Rishard Matthews 01/01/17 Pit 5 22.6 1	119	Charlie Hennigan	09/19/64	Oak	7	17.0	1	107	Alvin Reed (TE)	09/09/68	KC	4	26.8	0
118 Derrick Mason 09/15/02 Dal 7 16.9 0 107 Damian Williams 11/13/11 Car 5 21.4 1 118 Kalif Raymond 09/27/20 Min 3 39.3 0 106 Drew Bennett 09/10/06 NYJ 8 13.3 0 117 Ken Burrough 11/04/73 Bal 7 16.7 0 106 Ken Burrough 12/03/72 Atl 4 26.5 0 117 Ernest Givins 09/13/87 LAN 6 19.5 1 106 Charley Frazier 10/20/63 Buf 3 35.3 1 117 Bill Groman 11/12/61 BPA 6 19.5 1 106 Bill Groman 10/09/60 NYT 6 17.7 0 117 Haywood Jeffires 09/06/92 Pit 7 16.7 0 106 Gary Wellman 01/02/94 NYJ 8 13.3 0 117 Nate Washington 12/22/13 Jac 6 19.5 1 106 Lorenzo White (RB) 09/13/92 Ind 4 26.5 1 117 Nate Washington 11/21/10 Was 5 23.4 0 105 Mike Barber (TE) 11/10/80 NE 3 35.0 1 117 Nate Washington 10/31/10 SD 4 29.3 1 105 Drew Bennett 09/21/03 NO 8 13.1 1 116 Derrick Mason 12/01/02 NYG 12 9.7 1 105 Kenny Britt 10/04/09 Jac 7 15.0 0 116 Ben Troupe (TE) 12/18/05 Sea 6 19.3 0 105 Chris Brown (RB) 11/27/05 SF 3 35.0 1 15 Drew Bennett 11/12/06 Bal 6 19.2 0 105 Rishard Matthews 12/18/16 KC 4 26.3 0 115 Nate Washington 11/20/11 Atl 9 12.8 2 105 Bo Scaife (TE) 09/07/08 Jac 6 17.5 0 114 Jim Beirne 11/09/69 Cin 6 19.0 2 105 Nate Washington 09/29/13 NYJ 4 26.3 2 105 Nate Wash	119	Alvin Reed (TE)	10/20/69	NYJ	7	17.0	0	107	Tim Smith	11/11/84	KC	8	13.4	0
118 Kalif Raymond 09/27/20 Min 3 39.3 0 106 Drew Bennett 09/10/06 NYJ 8 13.3 0 117 Ken Burrough 11/04/73 Bal 7 16.7 0 106 Ken Burrough 12/03/72 Atl 4 26.5 0 117 Ernest Givins 09/13/87 LAN 6 19.5 1 106 Charley Frazier 10/20/63 Buf 3 35.3 1 117 Bill Groman 11/12/61 BPA 6 19.5 1 106 Bill Groman 10/09/60 NYT 6 17.7 0 117 Haywood Jeffires 09/06/92 Pit 7 16.7 0 106 Gary Wellman 01/02/94 NYJ 8 13.3 0 117 Nate Washington 11/2/10 Was 5 23.4 0 105 Mike Barber (TE) 11/10/80 NE 3 35.0 1 1	118	Ernest Givins	11/20/88	Pho	5	23.6	2	107	Nick Westbrook-Ikhine	11/21/21	Hou	7	15.3	0
117 Ken Burrough 11/04/73 Bal 7 16.7 0 106 Ken Burrough 12/03/72 Atl 4 26.5 0 117 Ernest Givins 09/13/87 LAN 6 19.5 1 106 Charley Frazier 10/20/63 Buf 3 35.3 1 117 Bill Groman 11/12/61 BPA 6 19.5 1 106 Bill Groman 10/09/60 NYT 6 17.7 0 107 Nate Washington 12/22/13 Jac 6 19.5 1 106 Corenzo White (RB) 09/13/92 Ind 4 26.5 1 117 Nate Washington 11/21/10 Was 5 23.4 0 105 Mike Barber (TE) 11/10/80 NE 3 35.0 1 117 Nate Washington 10/31/10 SD 4 29.3 1 105 Drew Bennett 09/21/03 NO 8 13.1 1 116 Derrick Mason 12/01/02 NYG 12 9.7 1 105 Kenny Britt 10/04/09 Jac 7 15.0 0 115 Drew Bennett 11/12/06 Bal 6 19.2 0 105 Rishard Matthews 12/18/16 KC 4 26.3 0 115 Nate Washington 11/20/11 Atl 9 12.8 2 105 Bo Scaife (TE) 09/07/08 Jac 6 17.5 0 114 Drew Hill 12/21/86 Buf 5 22.8 0 104 Kevin Dyson 09/10/00 KC 6 17.3 0 114 Drew Hill 12/208/13 Den 4 28.5 1 104 Charlie Hennigan 11/15/64 Oak 6 17.3 0 104 Rishard Matthews 11/16/17 Pit 5 22.6 1 104 Charlie Hennigan 11/15/64 Oak 6 17.3 0 104 Rishard Matthews 11/15/64 Oak 6 17.3 0	118	Derrick Mason	09/15/02	Dal	7	16.9	0	107	Damian Williams	11/13/11	Car	5	21.4	1
117 Ernest Givins 09/13/87 LAN 6 19.5 1 106 Charley Frazier 10/20/63 Buf 3 35.3 1 117 Bill Groman 11/12/61 BPA 6 19.5 1 106 Bill Groman 10/09/60 NYT 6 17.7 0 117 Haywood Jeffires 09/06/92 Pit 7 16.7 0 106 Gary Wellman 01/02/94 NYJ 8 13.3 0 117 Nate Washington 11/21/10 Was 5 23.4 0 105 Mike Barber (TE) 11/10/80 NE 3 35.0 1 117 Nate Washington 11/21/10 Was 5 23.4 0 105 Mike Barber (TE) 11/10/80 NE 3 35.0 1 117 Nate Washington 11/21/10 Was 5 23.4 0 105 Mike Barber (TE) 11/10/80 Na 33.5 1 116	118	Kalif Raymond	09/27/20	Min	3	39.3	0	106	Drew Bennett	09/10/06	NYJ	8	13.3	0
117 Bill Groman 11/12/61 BPA 6 19.5 1 106 Bill Groman 10/09/60 NYT 6 17.7 0 117 Haywood Jeffires 09/06/92 Pit 7 16.7 0 106 Gary Wellman 01/02/94 NYJ 8 13.3 0 117 Nate Washington 12/22/13 Jac 6 19.5 1 106 Lorenzo White (RB) 09/13/92 Ind 4 26.5 1 117 Nate Washington 11/21/10 Was 5 23.4 0 105 Mike Barber (TE) 11/10/80 NE 3 35.0 1 117 Nate Washington 10/31/10 SD 4 29.3 1 105 Drew Bennett 09/21/03 NO 8 13.1 1 116 Derrick Mason 12/01/02 NYG 12 9.7 1 105 Kenny Britt 10/04/09 Jac 7 15.0 0	117	Ken Burrough	11/04/73	Bal	7	16.7	0	106	Ken Burrough	12/03/72	Atl	4	26.5	0
117 Haywood Jeffires 09/06/92 Pit 7 16.7 0 106 Gary Wellman 01/02/94 NYJ 8 13.3 0 117 Nate Washington 12/22/13 Jac 6 19.5 1 106 Lorenzo White (RB) 09/13/92 Ind 4 26.5 1 117 Nate Washington 11/21/10 Was 5 23.4 0 105 Mike Barber (TE) 11/10/80 NE 3 35.0 1 116 Derrick Mason 12/01/02 NYG 12 9.7 1 105 Drew Bennett 09/21/03 NO 8 13.1 1 116 Ben Troupe (TE) 12/18/05 Sea 6 19.3 0 105 Chris Brown (RB) 11/27/05 SF 3 35.0 1 115 Drew Bennett 11/12/06 Bal 6 19.2 1 105 Chris Brown (RB) 11/27/05 SF 3 35.0 1 <t< td=""><td>117</td><td>Ernest Givins</td><td>09/13/87</td><td>LAN</td><td>6</td><td>19.5</td><td>1</td><td>106</td><td></td><td>10/20/63</td><td>Buf</td><td>3</td><td>35.3</td><td>1</td></t<>	117	Ernest Givins	09/13/87	LAN	6	19.5	1	106		10/20/63	Buf	3	35.3	1
117 Nate Washington 12/22/13 Jac 6 19.5 1 106 Lorenzo White (RB) 09/13/92 Ind 4 26.5 1 117 Nate Washington 11/21/10 Was 5 23.4 0 105 Mike Barber (TE) 11/10/80 NE 3 35.0 1 117 Nate Washington 10/31/10 SD 4 29.3 1 105 Drew Bennett 09/21/03 NO 8 13.1 1 116 Derrick Mason 12/01/02 NYG 12 9.7 1 105 Kenny Britt 10/04/09 Jac 7 15.0 0 116 Ben Troupe (TE) 12/18/05 Sea 6 19.3 0 105 Chris Brown (RB) 11/27/05 SF 3 35.0 1 115 Drew Bennett 11/12/06 Bal 6 19.2 0 105 Rishard Matthews 12/18/16 KC 4 26.3 0	117	Bill Groman	11/12/61	BPA	6	19.5	1	106	Bill Groman	10/09/60	NYT	6	17.7	0
117 Nate Washington 11/21/10 Was 5 23.4 0 105 Mike Barber (TE) 11/10/80 NE 3 35.0 1 117 Nate Washington 10/31/10 SD 4 29.3 1 105 Drew Bennett 09/21/03 NO 8 13.1 1 116 Derrick Mason 12/01/02 NYG 12 9.7 1 105 Kenny Britt 10/04/09 Jac 7 15.0 0 116 Ben Troupe (TE) 12/18/05 Sea 6 19.3 0 105 Chris Brown (RB) 11/27/05 SF 3 35.0 1 115 Drew Bennett 11/12/06 Bal 6 19.2 0 105 Rishard Matthews 12/18/16 KC 4 26.3 0 115 Bill Groman 09/11/60 Oak 6 19.2 1 105 Carl Pickens 09/24/00 Pit 2 52.5 0 <t< td=""><td>117</td><td>Haywood Jeffires</td><td>09/06/92</td><td>Pit</td><td>7</td><td>16.7</td><td>0</td><td>106</td><td></td><td>01/02/94</td><td>NYJ</td><td>8</td><td>13.3</td><td>0</td></t<>	117	Haywood Jeffires	09/06/92	Pit	7	16.7	0	106		01/02/94	NYJ	8	13.3	0
117 Nate Washington 10/31/10 SD 4 29.3 1 105 Drew Bennett 09/21/03 NO 8 13.1 1 116 Derrick Mason 12/01/02 NYG 12 9.7 1 105 Kenny Britt 10/04/09 Jac 7 15.0 0 116 Ben Troupe (TE) 12/18/05 Sea 6 19.3 0 105 Chris Brown (RB) 11/27/05 SF 3 35.0 1 115 Drew Bennett 11/12/06 Bal 6 19.2 0 105 Rishard Matthews 12/18/16 KC 4 26.3 0 115 Bill Groman 09/11/60 Oak 6 19.2 1 105 Carl Pickens 09/24/00 Pit 2 52.5 0 115 Nate Washington 11/20/11 Atl 9 12.8 2 105 Bo Scaife (TE) 09/07/08 Jac 6 17.5 0 <td< td=""><td>117</td><td>Nate Washington</td><td>12/22/13</td><td>Jac</td><td>6</td><td>19.5</td><td>1</td><td>106</td><td>Lorenzo White (RB)</td><td>09/13/92</td><td>Ind</td><td>4</td><td>26.5</td><td>1</td></td<>	117	Nate Washington	12/22/13	Jac	6	19.5	1	106	Lorenzo White (RB)	09/13/92	Ind	4	26.5	1
116 Derrick Mason 12/01/02 NYG 12 9.7 1 105 Kenny Britt 10/04/09 Jac 7 15.0 0 116 Ben Troupe (TE) 12/18/05 Sea 6 19.3 0 105 Chris Brown (RB) 11/27/05 SF 3 35.0 1 115 Drew Bennett 11/12/06 Bal 6 19.2 0 105 Rishard Matthews 12/18/16 KC 4 26.3 0 115 Bill Groman 09/11/60 Oak 6 19.2 1 105 Carl Pickens 09/24/00 Pit 2 52.5 0 115 Nate Washington 11/20/11 Atl 9 12.8 2 105 Bo Scaife (TE) 09/07/08 Jac 6 17.5 0 114 Jim Beirne 11/09/69 Cin 6 19.0 2 105 Nate Washington 09/29/13 NYJ 4 26.3 2 <td< td=""><td>117</td><td></td><td>11/21/10</td><td>Was</td><td>5</td><td>23.4</td><td>0</td><td>105</td><td>Mike Barber (TE)</td><td>11/10/80</td><td>NE</td><td>3</td><td>35.0</td><td>1</td></td<>	117		11/21/10	Was	5	23.4	0	105	Mike Barber (TE)	11/10/80	NE	3	35.0	1
116 Ben Troupe (TE) 12/18/05 Sea 6 19.3 0 105 Chris Brown (RB) 11/27/05 SF 3 35.0 1 115 Drew Bennett 11/12/06 Bal 6 19.2 0 105 Rishard Matthews 12/18/16 KC 4 26.3 0 115 Bill Groman 09/11/60 Oak 6 19.2 1 105 Carl Pickens 09/24/00 Pit 2 52.5 0 115 Nate Washington 11/20/11 Atl 9 12.8 2 105 Bo Scaife (TE) 09/07/08 Jac 6 17.5 0 114 Jim Beirne 11/09/69 Cin 6 19.0 2 105 Nate Washington 09/29/13 NYJ 4 26.3 2 114 A.J. Brown 12/15/19 Hou 8 14.3 1 105 Lorenzo White (RB) 12/20/92 Cle 6 17.5 0	117	Nate Washington	10/31/10	SD	4	29.3	1	105	Drew Bennett	09/21/03	NO	8	13.1	1
115 Drew Bennett 11/12/06 Bal 6 19.2 0 105 Rishard Matthews 12/18/16 KC 4 26.3 0 115 Bill Groman 09/11/60 Oak 6 19.2 1 105 Carl Pickens 09/24/00 Pit 2 52.5 0 115 Nate Washington 11/20/11 Atl 9 12.8 2 105 Bo Scaife (TE) 09/07/08 Jac 6 17.5 0 114 Jim Beirne 11/09/69 Cin 6 19.0 2 105 Nate Washington 09/29/13 NYJ 4 26.3 2 114 A.J. Brown 12/15/19 Hou 8 14.3 1 105 Lorenzo White (RB) 12/20/92 Cle 6 17.5 0 114 Billy Cannon (RB) 12/10/61 NYT 5 22.8 2 104 Kevin Dyson 09/10/00 KC 6 17.3 1 <t< td=""><td>116</td><td>Derrick Mason</td><td>12/01/02</td><td>NYG</td><td>12</td><td>9.7</td><td>1</td><td>105</td><td>Kenny Britt</td><td>10/04/09</td><td>Jac</td><td>7</td><td>15.0</td><td>0</td></t<>	116	Derrick Mason	12/01/02	NYG	12	9.7	1	105	Kenny Britt	10/04/09	Jac	7	15.0	0
115 Bill Groman 09/11/60 Oak 6 19.2 1 105 Carl Pickens 09/24/00 Pit 2 52.5 0 115 Nate Washington 11/20/11 Atl 9 12.8 2 105 Bo Scaife (TE) 09/07/08 Jac 6 17.5 0 114 Jim Beirne 11/09/69 Cin 6 19.0 2 105 Nate Washington 09/29/13 NYJ 4 26.3 2 114 A.J. Brown 12/15/19 Hou 8 14.3 1 105 Lorenzo White (RB) 12/20/92 Cle 6 17.5 0 114 Billy Cannon (RB) 12/10/61 NYT 5 22.8 2 104 Kevin Dyson 09/10/00 KC 6 17.3 1 114 Drew Hill 12/21/86 Buf 5 22.8 0 104 Justin Gage 12/30/07 Ind 7 14.9 0 114 </td <td>116</td> <td>Ben Troupe (TE)</td> <td>12/18/05</td> <td>Sea</td> <td>6</td> <td>19.3</td> <td>0</td> <td>105</td> <td>Chris Brown (RB)</td> <td>11/27/05</td> <td>SF</td> <td>3</td> <td>35.0</td> <td>1</td>	116	Ben Troupe (TE)	12/18/05	Sea	6	19.3	0	105	Chris Brown (RB)	11/27/05	SF	3	35.0	1
115 Nate Washington 11/20/11 Atl 9 12.8 2 105 Bo Scaife (TE) 09/07/08 Jac 6 17.5 0 114 Jim Beirne 11/09/69 Cin 6 19.0 2 105 Nate Washington 09/29/13 NYJ 4 26.3 2 114 A.J. Brown 12/15/19 Hou 8 14.3 1 105 Lorenzo White (RB) 12/20/92 Cle 6 17.5 0 114 Billy Cannon (RB) 12/10/61 NYT 5 22.8 2 104 Kevin Dyson 09/10/00 KC 6 17.3 1 114 Drew Hill 12/21/86 Buf 5 22.8 0 104 Justin Gage 12/30/07 Ind 7 14.9 0 114 Derrick Mason 11/25/01 Pit 7 16.3 0 104 Ernest Givins 10/16/88 Pit 5 20.8 1 11	115	Drew Bennett	11/12/06	Bal	6	19.2	0	105	Rishard Matthews	12/18/16	KC	4	26.3	0
114 Jim Beirne 11/09/69 Cin 6 19.0 2 105 Nate Washington 09/29/13 NYJ 4 26.3 2 114 A.J. Brown 12/15/19 Hou 8 14.3 1 105 Lorenzo White (RB) 12/20/92 Cle 6 17.5 0 114 Billy Cannon (RB) 12/10/61 NYT 5 22.8 2 104 Kevin Dyson 09/10/00 KC 6 17.3 1 114 Drew Hill 12/21/86 Buf 5 22.8 0 104 Justin Gage 12/30/07 Ind 7 14.9 0 114 Derrick Mason 11/25/01 Pit 7 16.3 0 104 Ernest Givins 10/16/88 Pit 5 20.8 1 114 Rishard Matthews 01/01/17 Hou 9 12.7 1 104 Leonard Harris 10/11/87 Cle 6 17.3 0 1	115	Bill Groman	09/11/60	Oak	6	19.2	1	105	Carl Pickens	09/24/00	Pit	2	52.5	0
114 A.J. Brown 12/15/19 Hou 8 14.3 1 105 Lorenzo White (RB) 12/20/92 Cle 6 17.5 0 114 Billy Cannon (RB) 12/10/61 NYT 5 22.8 2 104 Kevin Dyson 09/10/00 KC 6 17.3 1 114 Drew Hill 12/21/86 Buf 5 22.8 0 104 Justin Gage 12/30/07 Ind 7 14.9 0 114 Justin Hunter 12/08/13 Den 4 28.5 1 104 Justin Gage 12/21/08 Pit 5 20.8 1 114 Derrick Mason 11/25/01 Pit 7 16.3 0 104 Ernest Givins 10/16/88 Pit 5 20.8 1 114 Rishard Matthews 01/01/17 Hou 9 12.7 1 104 Leonard Harris 10/11/87 Cle 6 17.3 0 114 Rishard Matthews 11/16/17 Pit 5 22.6 1 104	115	Nate Washington	11/20/11	Atl	9	12.8	2	105	Bo Scaife (TE)	09/07/08	Jac	6	17.5	0
114 Billy Cannon (RB) 12/10/61 NYT 5 22.8 2 104 Kevin Dyson 09/10/00 KC 6 17.3 1 114 Drew Hill 12/21/86 Buf 5 22.8 0 104 Justin Gage 12/30/07 Ind 7 14.9 0 114 Justin Hunter 12/08/13 Den 4 28.5 1 104 Justin Gage 12/21/08 Pit 5 20.8 1 114 Derrick Mason 11/25/01 Pit 7 16.3 0 104 Ernest Givins 10/16/88 Pit 5 20.8 1 114 Rishard Matthews 01/01/17 Hou 9 12.7 1 104 Leonard Harris 10/11/87 Cle 6 17.3 0 114 Rishard Matthews 11/16/17 Pit 5 22.6 1 104 Charlie Hennigan 11/15/64 Oak 6 17.3 0	114	Jim Beirne	11/09/69	Cin	6	19.0	2	105	Nate Washington	09/29/13	NYJ	4	26.3	2
114 Drew Hill 12/21/86 Buf 5 22.8 0 104 Justin Gage 12/30/07 Ind 7 14.9 0 114 Justin Hunter 12/08/13 Den 4 28.5 1 104 Justin Gage 12/21/08 Pit 5 20.8 1 114 Derrick Mason 11/25/01 Pit 7 16.3 0 104 Ernest Givins 10/16/88 Pit 5 20.8 1 114 Rishard Matthews 01/01/17 Hou 9 12.7 1 104 Leonard Harris 10/11/87 Cle 6 17.3 0 114 Rishard Matthews 11/16/17 Pit 5 22.6 1 104 Charlie Hennigan 11/15/64 Oak 6 17.3 0	114	A.J. Brown	12/15/19	Hou	8	14.3	1	105	Lorenzo White (RB)	12/20/92	Cle	6	17.5	0
114 Drew Hill 12/21/86 Buf 5 22.8 0 104 Justin Gage 12/30/07 Ind 7 14.9 0 114 Justin Hunter 12/08/13 Den 4 28.5 1 104 Justin Gage 12/21/08 Pit 5 20.8 1 114 Derrick Mason 11/25/01 Pit 7 16.3 0 104 Ernest Givins 10/16/88 Pit 5 20.8 1 114 Rishard Matthews 01/01/17 Hou 9 12.7 1 104 Leonard Harris 10/11/87 Cle 6 17.3 0 114 Rishard Matthews 11/16/17 Pit 5 22.6 1 104 Charlie Hennigan 11/15/64 Oak 6 17.3 0	114	Billy Cannon (RB)	12/10/61	NYT	5	22.8	2	104	Kevin Dyson	09/10/00	KC	6	17.3	1
114 Derrick Mason 11/25/01 Pit 7 16.3 0 104 Ernest Givins 10/16/88 Pit 5 20.8 1 114 Rishard Matthews 01/01/17 Hou 9 12.7 1 104 Leonard Harris 10/11/87 Cle 6 17.3 0 114 Rishard Matthews 11/16/17 Pit 5 22.6 1 104 Charlie Hennigan 11/15/64 Oak 6 17.3 0	114		12/21/86	Buf	5	22.8	0	104	Justin Gage	12/30/07	Ind	7	14.9	0
114 Rishard Matthews 01/01/17 Hou 9 12.7 1 104 Leonard Harris 10/11/87 Cle 6 17.3 0 114 Rishard Matthews 11/16/17 Pit 5 22.6 1 104 Charlie Hennigan 11/15/64 Oak 6 17.3 0	114	Justin Hunter	12/08/13	Den	4	28.5	1	104	Justin Gage	12/21/08	Pit	5	20.8	1
114 Rishard Matthews 01/01/17 Hou 9 12.7 1 104 Leonard Harris 10/11/87 Cle 6 17.3 0 114 Rishard Matthews 11/16/17 Pit 5 22.6 1 104 Charlie Hennigan 11/15/64 Oak 6 17.3 0	114	Derrick Mason		Pit	7	16.3	0	104		10/16/88	Pit	5	20.8	1
114 Rishard Matthews 11/16/17 Pit 5 22.6 1 104 Charlie Hennigan 11/15/64 Oak 6 17.3 0	114	Rishard Matthews	01/01/17	Hou	9	12.7	1	104	Leonard Harris	10/11/87	Cle	6	17.3	0
114 Bob McLeod (TE) 12/09/62 Oak 5 22.8 1 104 Billy Johnson 11/28/76 Atl 5 20.8 1	114	Rishard Matthews		Pit	5	22.6	1	104	Charlie Hennigan	11/15/64	Oak	6	17.3	0
	114	Bob McLeod (TE)	12/09/62	Oak	5	22.8	1	104	Billy Johnson	11/28/76	Atl	5	20.8	1

TOP PERFORMANCES: IOO-YARD RECEIVING GAMES Yards Player Date Opp Rec Avg TD Yards **Player** Date Opp Rec Avg TD Drew Hill 11/08/87 104 Derrick Mason 09/19/04 8 13.0 0 101 SF 25.3 Ind 4 0 104 **Chris Sanders** 09/24/95 Cin 2 52.0 2 101 Mike Holston 11/29/81 Atl 8 12.6 1 Roy Hopkins (RB) 104 Taywan Taylor 12/02/18 NYJ 3 34.7 0 101 11/08/70 KC 6 16.8 0 103 4 25.8 101 Buf 5 20.2 Jim Beirne 11/28/68 KC 1 **Brandon Jones** 12/24/06 1 103 Drew Hill 12/08/85 NYG 6 17.2 0 101 Jerry LeVias 11/29/70 Den 3 33.7 2 Haywood Jeffires 103 09/11/94 Dal 6 17.2 0 101 Jerry LeVias 11/23/69 Mia 4 25.3 1 103 Derrick Mason 10/01/00 NYG 6 17.2 101 **Chris Sanders** 10/18/98 Cin 3 33.7 n 1 103 Jared Cook (TE) 12/18/11 9 11.4 0 101 Tajaé Sharpe 10/21/18 LAC 7 14.4 0 Ind 103 Kendall Wright 11/24/13 6 17.2 101 Tim Smith 10/21/84 SF 6 16.8 Oak 1 1 Dave Casper (TE) 102 12/19/82 Phi 5 20.4 101 Kendall Wright 09/13/15 TB 4 25.3 1 1 102 Willie Frazier (TE) 11/06/64 **BPA** 2 51.0 1 100 Dave Casper (TE) 11/28/82 NE 6 16.7 7 **Ernest Givins** 100 102 11/23/86 Ind 14.6 0 Curtis Duncan 12/13/92 GB 6 16.7 0 10/23/60 5 20.4 100 Charley Frazier 102 Bill Groman NYT 3 09/03/66 Den 6 16.7 3 6 102 Drew Hill 11/26/90 Buf 17.0 0 100 A.J. Brown 09/08/19 Cle 3 33.3 0 12/13/87 25.5 0 100 8 102 Drew Hill NO 4 **Ernest Givins** 10/25/92 Cin 12.5 1 102 **Chris Sanders** 12/01/96 NYJ 3 34.0 1 100 **Ernest Givins** 11/26/92 Det 4 25.0 0 2 102 Tim Smith 09/09/84 Ind 6 17.0 0 100 Bill Groman 10/29/61 Buf 50.0 2 102 Yancey Thigpen 09/27/98 Jac 6 17.0 2 100 Drew Hill 11/20/88 Pho 5 20.0 1 102 Nate Washington 12/14/14 NYJ 6 17.0 0 100 Chris Johnson (RB) 11/15/09 Buf 9 11.1 0 5 A.J. Brown 11/08/20 4 100 20.0 101 Chi 25.3 1 Marcus Johnson 11/14/21 NO 0 7 5 101 Corey Davis 09/14/20 Den 14.4 0 100 Charlie Joiner 10/25/70 SD 20.0 1 101 **Ernest Givins** 10/14/90 Cin 6 16.8 100 **Chris Sanders** 12/19/99 Atl 5 20.0 1 101 Bill Groman 12/10/61 NYT 5 20.2 0 100 **Chris Sanders** 12/14/97 Bal 7 14.3 0 100 101 Bill Groman 12/11/60 Buf 3 33.7 1 **Chris Sanders** 10/13/96 Atl 4 25.0 1 101 Charlie Hennigan 10/01/61 DLT 3 33.7 1 100 Frank Wycheck (TE) 10/21/01 Det 7 14.3 1 7 101 Oak Charlie Hennigan 09/07/63 14.4 1 11/05/89 9

101

Drew Hill

Det

11.2

1

CAREER 100-YARD RECEIVING GAMES

No.	Player	W-L-T
26	Charlie Hennigan	12-14-0
24	Drew Hill	15-9-0
18	Ernest Givins	7-11-0
14	Ken Burrough	12-2-0
13	Derrick Mason	7-6-0
12	A.J. Brown	10-2-0
10	Tim Smith	3-7-0
9	Drew Bennett	3-6-0
9	Nate Washington	4-5-0
8	Charles Frazier	3-5-0
8	Bill Groman	8-0-0
8	Chris Sanders	6-2-0
7	Kenny Britt	4-3-0
7	Corey Davis	5-2-0
6	Haywood Jeffires	3-3-0
5	Jerry LeVias	3-1-1
5	Kendall Wright	3-2-0
4	Kevin Dyson	3-1-0
4	Rishard Matthews	2-2-0
4	Alvin Reed	1-3-0
4	Webster Slaughter	2-2-0
4	Delanie Walker Curtis Duncan	1-3-0
3	· ··· · · · · · · · · · · · · · · · ·	1-2-0
3	Justin Gage Mike Barber	3-0-0
2	Jim Bierne	2-0-0
2	Jared Cook	0-1-1 1-1-0
2	Willard Dewveall	1-1-0
2	Dorial Green-Beckham	1-1-0
2	Justin Hunter	1-1-0
2	Billy Johnson	2-0-0
2	Charlie Joiner	0-1-1
2	Yancey Thigpen	0-2-0
2	Lorenzo White	2-0-0
2	Butch Woolfolk	1-1-0
1	Sid Blanks	0-1-0
1	Chris Brown	1-0-0
1	Pat Coleman	1-0-0
1	Anthony Firkser	1-0-0
1	Willie Fraizer	1-0-0
1	Eddie George	0-1-0
1	Mac Haik	1-0-0
1	Ronnie Harmon	1-0-0
1	Leonard Harris	1-0-0
1	Mike Holston	0-1-0
1	Roy Hopkins	0-1-0
1	Chris Johnson	1-0-0
1	Marcus Johnson	1-0-0
1	Brandon Jones	1-0-0
1	Julio Jones	1-0-0
1	Mike Montgomery	0-1-0
1	Dave Parks	1-0-0
1	Carl Pickens	1-0-0
1	Kalif Raymond	1-0-0
1	Bo Scaife	1-0-0
1 1	Tajaé Sharpe	0-1-0
1	Taywan Taylor	1-0-0
1	Ben Troupe	0-1-0 1-0-0
1	Gary Wellman Nick Westbrook-Ikhine	1-0-0 0-1-0
1	John White	0-1-0
1	Damian Williams	1-0-0
1	Oliver Williams	0-1-0
1	Roydell Williams	1-0-0
1	Frank Wycheck	1-0-0
•		. • •

CAREER 100-YARD RUSHING GAMES

No.	Player	W-L-T
39	Earl Campbell	28-11-0
36	Eddie George	30-6-0
35	Chris Johnson	26-9-0
25	Derrick Henry	22-3-0
11	Hoyle Granger	8-2-1
8	Mike Rozier	6-2-0
7	Chris Brown	4-3-0
7	LenDale White	6-1-0
7	Lorenzo White	4-3-0
6	Gary Brown	6-0-0
6	Ronnie Coleman	5-1-0
6	DeMarco Murray	4-2-0
6	Charlie Tolar	6-0-0
6	Travis Henry	3-3-0
5	Billy Cannon	5-0-0
3	Rob Carpenter	2-1-0
3 3 2 2 2 2	D'Onta Foreman	1-2-0
3	Larry Moriarty	2-1-0
3	Dave Smith	3-0-0
2	Sid Blanks	2-0-0
2	Woody Campbell	2-0-0
2	Allen Pinkett	2-0-0
	Rodney Thomas	2-0-0
1	Ode Burrell	0-1-0
1	Joe Dawkins	0-1-0
1	Don Hardeman	1-0-0
1	Dontrell Hilliard	0-1-0
1	Skip Hicks	1-0-0
1	Roy Hopkins	1-0-0
1	Marcus Mariota	1-0-0
1	Paul Robinson	0-1-0
1	Fred Willis	0-1-0
1	Butch Woolfolk	1-0-0

CAREER 300-YARD PASSING GAMES

No.	Player	W-L-T
38	Warren Moon	20-18-0
15	George Blanda	5-10-0
10	Steve McNair	4-6-0
8	Ryan Tannehill	6-2-0
8	Marcus Mariota	3-5-0
3	Matt Hasselbeck	3-0-0
3	Jake Locker	1-2-0
3	Billy Volek	0-3-0
3	Dan Pastorini	0-3-0
2	Cody Carlson	1-1-0
2	Ryan Fitzpatrick	1-1-0
2	Jacky Lee	1-0-1
2	Archie Manning	0-2-0
2	Neil O'Donnell	1-1-0
2	Vince Young	1-1-0
1	Pete Beathard	0-0-1
1	Chris Chandler	1-0-0
1	Kerry Collins	0-1-0
1	Lynn Dickey	1-0-0
1	Zach Mettenberger	0-1-0
1	Gifford Nielsen	1-0-0
1	Jerry Rhome	0-1-0
1	Ken Stabler	0-1-0
1	Don Trull	0-1-0

TOP PERFORMANCES BY TEAMMATES

GAMES WITH MORE THAN ONE 100-YARD RUSHER

Dec. 15, 1962	@ New York, Billy Cannon (9-103) and Charlie Tolar (29-107)
Nov. 12, 1967	@ Denver, Woody Campbell (16-101) and Hoyle Granger (22-142)
Dec. 3, 1967	vs. Miami, Woody Campbell (18-141) and Hoyle Granger (25-111)
Sep. 28, 1975	vs. San Diego, Ronnie Coleman (16-112) and Don Hardeman (27-107)
Nov. 27, 1977	vs. Kansas City, Rob Carpenter (14-149) and Ronnie Coleman (15-101)
Oct. 19, 2008	@ Kansas City, Chris Johnson (18-168) and LenDale White (17-149)
Nov. 27, 2008	@ Detroit, Chris Johnson (16-125) and LenDale White (23-106)
Nov. 28, 2021	@ New England, Dontrell Hilliard (12-131) and D'Onta Foreman (19-109)

GAMES WITH MORE THAN ONE 100-YARD RECEIVER

Nov. 25, 1960	@ Boston, Bill Groman (9-171) and Charlie Hennigan (7-113)
Sep. 24, 1961	@ San Diego, Charlie Hennigan (6-109) and John White (6-112)
Oct. 13, 1961	@ Boston, Bill Groman (8-148) and Charlie Hennigan (13-272)
Oct. 22, 1961	vs. Dallas, Bill Groman (4-123) and Charlie Hennigan (4-108)
Sep. 12, 1964	@ San Diego, Sid Banks (12-131) and Charlie Hennigan (7-104)
Nov. 6, 1964	@ Boston, Charles Frazier (9-143) and Willie Frazier (2-102)
Nov. 4, 1973	@ Baltimore, Ken Burrough (7-117) and Dave Parks (5-127)
Nov. 20, 1978	vs. Miami, Mike Barber (4-112) and Ken Burrough (6-103)
Nov. 20, 1988	vs. Phoenix, Ernest Givens (5-118) and Drew Hill (5-100)
Nov. 25, 2001	vs. Pittsburgh, Kevin Dyson (4-112) and Derrick Mason (7-114)
Dec. 2, 2001	@ Cleveland, Kevin Dyson (6-110) and Derrick Mason (3-122)
Dec. 19, 2004	@ Oakland, Derrick Mason (9-121) and Drew Bennett (13-160)
Nov. 24, 2013	@ Oakland, Justin Hunter (6-109) and Kendall Wright (6-103)

GAMES WITH 300-YARD PASSER, TWO 100-YARD RECEIVERS

Nov. 25, 1960	at Boston, Jackie Lee (331 yards passing), Bill Groman (171 receiving), Charlie Hennigan (113 receiving)
Oct. 13, 1961	at Boston, Jacky Lee (457 yards passing), Charlie Hennigan (272 receiving), Bill Groman (148 receiving)
Nov. 6, 1964	at Boston, George Blanda (328 yards passing), Charles Frazier (143 receiving), Willie Frazier (102 receiving)
Nov. 4, 1973	at Baltimore, Lynn Dickey (340 yards passing), Dave Parks (127 receiving), Ken Burrough (117 receiving)
Nov. 25, 2001	vs. Pittsburgh, Steve McNair (334 yards passing), Derrick Mason (114 receiving), Kevin Dyson (112 receiving)
Dec. 19, 2004	at Oakland, Billy Volek (492 yards passing), Drew Bennett (160 receiving), Derrick Mason (121 receiving)
Nov. 24, 2013	at Oakland, Ryan Fitzpatrick (320 yards passing), Justin Hunter (109 receiving), Kendall Wright (103 receiving)

GAMES WITH 100-YARD RUSHER, 100-YARD RECEIVER & 300-YARD PASSER

Dec. 17, 1961	at Oakland, George Blanda (350 yards passing), Billy Cannon (145 rushing), Charlie Hennigan (123 receiving), Willard Dewveall (108 receiving)
Sep. 4, 1983	vs. Green Bay, Archie Manning (348 yards passing), Earl Campbell (123 rushing), Tim Smith (197 receiving)
Nov. 29, 1987	at Indianapolis, Warren Moon (327 yards passing), Mike Rozier (122 rushing), Drew Hill (134 receiving)
Nov. 26, 1990	vs. Buffalo, Warren Moon (300 yards passing), Lorenzo White (125 rushing), Drew Hill (102 receiving)
Sep. 6, 1992	vs. Pittsburgh, Warren Moon (330 yards passing), Lorenzo White (100 rushing) and Haywood Jeffires (117 receiving)
Nov. 29, 2009	vs. Arizona, Vince Young (387 yards passing), Chris Johnson (154 rushing) and Kenny Britt (128 receiving)
Dec. 8, 2019	at Oakland, Ryan Tannehill (391 yards passing), Derrick Henry (103 rushing) and A.J. Brown (153 receiving)
Sept. 27, 2020	at Minnesota, Ryan Tannehill (321 yards passing), Derrick Henry (119 rushing) and Kalif Raymond (118 receiving)
Oct. 18, 2020	vs. Houston, Ryan Tannehill (366 yards passing), Derrick Henry (212 rushing) and Anthony Firkser (113 receiving)
Sept. 19, 2021	at Seattle, Ryan Tannehill (347 yards passing), Derrick Henry (182 rushing) and Julio Jones (128 receiving)

LARGEST WIN/LOSS MARGINS

LARGEST MARC	SIN OF VICTOR	Y		LARGEST MARG	GIN OF DEFEAT	•	
MARGIN	SCORE	DATE	OPPONENT	MARGIN	SCORE	DATE	OPPONENT
1. 55 points	55-0	9/9/61	OAKLAND	1. 59 points	59-0	10/18/09	at New England
2. 47 points	47-0	11/6/77	CHICAGO	2. 54 points	61-7	12/17/89	at Cincinnati
3. 44 points	58-14	12/9/90	CLEVELAND	3. 48 points	55-7	12/23/12	at Green Bay
4. 42 points	55-13	11/5/61	at Denver	4. 44 points	44-0	11/1/70	at St. Louis
5. 40 points	47-7	12/13/09	ST. LOUIS	44 points	61-17	12/17/72	CINCINNATI
6. 39 points	56-17	10/14/62	N.Y. TITANS	6. 43 points	57-14	10/1/17	at Houston
7. 38 points	45-7	9/3/66	DENVER	7. 42 points	45-3	11/1/63	at Boston
8. 37 points	47-10	11/27/08	at Detroit	42 points	52-10	12/20/70	at Dallas
9. 36 points	49-13	11/19/61	N.Y. TITANS	42 points	45-3	9/18/88	at N.Y. Jets
10.35 points	41-6	12/11/88	CINCINNATI	10.41 points	55-14	11/6/83	CINCINNATI
35 points	38-3	11/14/93	at Cincinnati	41 points	51-10	10/13/74	at Minnesota
12.34 points	37-3	11/11/12	at Miami	12.39 points	52-13	9/18/66	at N.Y. Jets
34 points	44-10	12/15/62	at N.Y. Titans	13.34 points	34-0	10/9/72	OAKLAND
13.32 points	35-3	12/10/00	CINCINNATI	34 points	34-0	11/26/89	at Kansas City
32 points	35-3	10/27/91	CINCINNATI	34 points	41-7	10/23/11	HOUSTON
32 points	39-7	10/1/89	MIAMI	16.33 points	40-7	11/22/87	CLEVELAND
				33 points	40-7	9/17/06	at San Diego



TENNESSEE TITANS HISTORY

2021 SEASON (12-5 REGULAR SEASON, O-1 PLAYOFFS) • IST PLACE AFC SOUTH

5.0

0

0

14

TD

2

0

0

3

0

0

Ω

0

0

0

0

0

22

24

TD

0

Ω

0

0 0

0

TD

0

0 **TD** 0

0 0

0

0

0

0

0/0

1/1

3/9

63 0

A.J. Brown

DATE	OPPONENT	SCORE	W/L	ATT
Sept. 12	ARIZONA	13-38	L	67,216
Sept. 19	at Seattle	33-30	W (OT)	68,585
Sept. 26	INDIANAPOLIS	25-16	W	67,914
Oct. 3	at N.Y. Jets	24-27	L (OT)	70,232
Oct. 10	at Jacksonville	37-19	W	58,282
Oct. 18	BUFFALO	34-31	W	69,419
Oct. 24	KANSAS CITY	27-3	W	69,484
Oct. 31	at Indianapolis	34-31	W (OT)	59,175
Nov. 7	at L.A. Rams	28-16	W	71,785
Nov. 14	NEW ORLEANS	23-21	W	69,414
Nov. 21	HOUSTON	13-22	L	67,395
Nov. 28	at New England	13-36	L	65,878
Dec. 12	JACKSONVILLE	20-0	W	67,808
Dec. 19	at Pittsburgh	13-19	L	59,521
Dec. 23	SAN FRANCISCO	20-17	W	69,361
Jan. 2	MIAMI	34-3	W	69,091
Jan. 9	at Houston	28-25	W	66,722
Jan. 22	Cincinnati	16-19	L	69,242
		TITA	NS	OPP

	TITANS	OPP
Total First Downs	362	331
Rushing	134	90
Passing	194	204
Penalty	34	37
3rd Down: Made/Att	103/236	77/210
3rd Down Pct.	43.6	36.7
4th Down: Made/Att	15/24	14/24
4th Down Pct.	62.5	58.3
Possession Avg.	32:40	27:20
Total Net Yards	5,822	5,607
Avg. Per Game	342.5	329.8
Total Plays	1133	1039
Avg. Per Play	5.1	5.4
Net Yards Rushing	2,404	1,438
Avg. Per Game	141.4	84.6
Total Rushes	551	368
Net Yards Passing	3,418	4,169
Avg. Per Game	201.1	245.2
Sacked/Yards Lost	47/327	43/316
Gross Yards	3745	4485
Att./Completions	535/359	628/395
Completion Pct.	67.1	62.9
Had Intercepted	14	16
Punts/Average	58/44.3	67/44.6
Net Punting Avg.	58/39.8	67/38.7
Penalties/Yards	103/973	118/1,070
Fumbles/Ball Lost	25/11	21/6
Touchdowns	49	38
Rushing	23	14
Passing	22	24
Returns	4	0

BY PERIODS		1	2		3	4 (T	PTS
Team		61	167	6	5 12	0	6	419
Opponents		56	112	8	4 9	9	3	354
SCORING	TD	RU	PA	RT	PAT	FG	S	TP
Bullock	0	0	0	0	42/45	26/31	0	120
Henry	10	10	0	0			0	62
Tannehill	7	7	0	0			0	42
A.J. Brown	5	0	5	0			0	30
Westbrook-Ikhine	4	0	4	0			0	24
Pruitt	3	0	3	0			0	20
Firkser	3	0	2	1			0	18
Foreman	3	3	0	0			0	18
Swaim	3	0	3	0			0	18
Byard	2	0	0	2			0	12
Hilliard	2	2	0	0			0	12
Batson	1	0	1	0			0	6
Fitzpatrick	1	0	1	0			0	6
Ju. Jones	1	0	1	0			0	6
McNichols	1	0	1	0			0	6
Molden	1	0	0	1			0	6
Peterson	1	1	0	0			0	6
Rogers	1	0	1	0			0	6
Badgley	0	0	0	0	1/2	0/1	0	1
Team	49	23	22	4	43/47	26/32	0	419
Opponents	38	14	24	0	29/34	31/38	0	354

2-Pt Conversions: Henry, Pruitt, TM 2-2; OP 2-4

FUM/Lost: Tannehill 10/4, Rogers 4/1, Firkser 2/1, Foreman 2/1, Hilliard 2/1, Blasingame 1/1, Brewer 1/0, Henry 1/0, McMath 1/1, Westbrook-Ikhine 1/1

No	Yds	Avg	Lg	TD
219	937	4.3	76t	10
133	566	4.3	35	3
56	350	6.3	68t	2
55	270	4.9	28	7
41	156	3.8	14	0
27	82	3.0	16	1
2	15	7.5	11	0
	219 133 56 55 41 27	219 937 133 566 56 350 55 270 41 156 27 82	219 937 4.3 133 566 4.3 56 350 6.3 55 270 4.9 41 156 3.8 27 82 3.0	219 937 4.3 76t 133 566 4.3 35 56 350 6.3 68t 55 270 4.9 28 41 156 3.8 14 27 82 3.0 16

A.J. Brown			2	10	5.0	7	
Rogers			1	9	9.0	9	
D. Evans			2	7	3.5	5	
			3	6			
Blasingame					2.0	3	
Sargent			2	4	2.0	2	
M. Johnson			2	-2	-1.0	5	
Woodside			6	-6	-1.0	-1	
Team			551	2.404	4.4	76t	:
Opponents			368	1,438	3.9	58	
				.,			
RECEIVING			No	Yds	Avg	Lg	
A.J. Brown			63	869	13.8	57t	
Westbrook-lkh	nine		38	476	12.5	46	
Firkser	IIIIC		34	291	8.6	24	
Ju. Jones			31	434	14.0	51	
Swaim			31	210	6.8	26	
Rogers			30	301	10.0	39	
McNichols			28	240	8.6	27	
Hilliard			19	87	4.6	28	
Henry			18	154	8.6	16	
Pruitt			14	145	10.4	22	
Reynolds			10	90	9.0	12	
M. Johnson			9	160	17.8	50	
Foreman			9	123	13.7	39	
Fitzpatrick			5	49	9.8	18t	
Hollister			4	33	8.3	14	
Peterson			4	8	2.0	5	
Hudson			3	31	10.3	14	
Batson			2	15	7.5	13	
D. Evans			2	11	5.5	6	
McMath			2	8	4.0	9	
Blasingame			2	4	2.0	5	
			1	-		-	
Hooker			359	6 3,745	6.0	57t	
Team				4,485	10.4 11.4		
						68t	
Opponents			000	4,400			
	ONE					La	
INTERCEPTION	ONS		No	Yds	Avg	Lg	
INTERCEPTION Byard	ONS		No 5	Yds 66	Avg 13.2	24t	
INTERCEPTION Byard Fulton	ONS		No 5 2	Yds 66 13	Avg 13.2 6.5	24t 13	
INTERCEPTION Byard Fulton Long	ONS		No 5 2 2	Yds 66 13 6	Avg 13.2 6.5 3.0	24t 13 6	
INTERCEPTION Byard Fulton Long R. Evans	ONS		No 5 2 2 2 2	Yds 66 13 6 1	Avg 13.2 6.5 3.0 0.5	24t 13 6 1	
INTERCEPTION Byard Fulton Long R. Evans Hooker	ONS		No 5 2 2 2 1	Yds 66 13 6 1 21	Avg 13.2 6.5 3.0 0.5 21.0	24t 13 6 1 21	:
INTERCEPTION Byard Fulton Long R. Evans Hooker Skrine	ONS		No 5 2 2 2 1 1 1	Yds 66 13 6 1 21 17	13.2 6.5 3.0 0.5 21.0 17.0	24t 13 6 1 21	
INTERCEPTION Byard Fulton Long R. Evans Hooker	ONS		No 5 2 2 2 1	Yds 66 13 6 1 21	Avg 13.2 6.5 3.0 0.5 21.0	24t 13 6 1 21	
INTERCEPTION Byard Fulton Long R. Evans Hooker Skrine	ONS		No 5 2 2 2 1 1 1	Yds 66 13 6 1 21 17	13.2 6.5 3.0 0.5 21.0 17.0	24t 13 6 1 21	
INTERCEPTION Byard Fulton Long R. Evans Hooker Skrine J. Brown Molden	ONS		No 5 2 2 2 1 1 1 1	Yds 66 13 6 1 21 17 2	Avg 13.2 6.5 3.0 0.5 21.0 17.0 2.0	24t 13 6 1 21 17 2	
INTERCEPTION Byard Fulton Long R. Evans Hooker Skrine J. Brown Molden	ONS		No 5 2 2 2 1 1 1 1 1 1	Yds 66 13 6 1 21 17 2 2	Avg 13.2 6.5 3.0 0.5 21.0 17.0 2.0 2.0 0.0	24t 13 6 1 21 17 2 2t	
INTERCEPTION Byard Fulton Long R. Evans Hooker Skrine J. Brown Molden Jenkins Team	ONS		No 5 2 2 2 1 1 1 1 1 1 1 1	Yds 66 13 6 1 21 17 2 2 0	13.2 6.5 3.0 0.5 21.0 17.0 2.0	24t 13 6 1 21 17 2 2t 0	
INTERCEPTION Byard Fulton Long R. Evans Hooker Skrine J. Brown Molden	ONS		No 5 2 2 2 1 1 1 1 1 1 1 1 1 1 1 1 1 1 1 1	Yds 66 13 6 1 21 17 2 2 0 128	Avg 13.2 6.5 3.0 0.5 21.0 17.0 2.0 2.0 0.0	24t 13 6 1 21 17 2 2t 0	
INTERCEPTION Byard Fulton Long R. Evans Hooker Skrine J. Brown Molden Jenkins Team Opponents		Yds	No 5 2 2 2 1 1 1 1 1 1 1 1 1 1 1 1 1 1 1 1	Yds 66 13 6 1 21 17 2 2 0 128 252	Avg 13.2 6.5 3.0 0.5 21.0 17.0 2.0 2.0 0.0	24t 13 6 1 21 17 2 2t 0 24t 82	
INTERCEPTION Byard Fulton Long R. Evans Hooker Skrine J. Brown Molden Jenkins Team Opponents PUNTING	No 47	Yds 2,105	No 5 2 2 2 1 1 1 1 1 1 1 1 1 1 1 1 1 1 1 1	Yds 66 13 6 1 21 17 2 2 0 128 252 Net	Avg 13.2 6.5 3.0 0.5 21.0 17.0 2.0 2.0 0.0 8.0 18.0	24t 13 6 1 21 17 2 2t 0	
INTERCEPTION Byard Fulton Long R. Evans Hooker Skrine J. Brown Molden Jenkins Team Opponents PUNTING Kern	No	2,105	No 5 2 2 2 1 1 1 1 1 1 1 1 1 1 1 1 1 1 1 1	Yds 66 13 6 1 21 17 2 2 0 128 252 Net 3 40.4	Avg 13.2 6.5 3.0 0.5 21.0 17.0 2.0 2.0 0.0 8.0 18.0	24t 13 6 1 21 17 2 2t 0 24t 82	Lg 59
INTERCEPTION Byard Fulton Long R. Evans Hooker Skrine J. Brown Molden Jenkins Team Opponents PUNTING Kern Townsend	No 47 11	2,105 465	No 5 2 2 2 1 1 1 1 1 1 1 1 1 1 1 1 1 1 1 1	Yds 66 13 6 1 21 17 2 0 128 252 Net 3 40.4 3 37.0	Avg 13.2 6.5 3.0 0.5 21.0 17.0 2.0 2.0 0.0 18.0 TB	24t 13 6 1 21 17 2 2t 0 24t 82	Lg 59 63
INTERCEPTIC Byard Fulton Long R. Evans Hooker Skrine J. Brown Molden Jenkins Team Opponents PUNTING Kern Townsend Team Team	No 47 11 58	2,105 465 2,570	No 5 2 2 2 1 1 1 1 1 1 1 1 1 1 1 1 1 1 1 4 4 4 4	Yds 66 13 6 1 1 21 17 2 2 0 128 252 Net 3 37.0 3 39.8	Avg 13.2 6.5 3.0 0.5 21.0 17.0 2.0 2.0 0.0 8.0 18.0 TB 1	24t 13 6 1 21 17 2 2t 0 24t 82	Lg 59
INTERCEPTION Byard Fulton Long R. Evans Hooker Skrine J. Brown Molden Jenkins Team Opponents PUNTING Kern Townsend	No 47 11	2,105 465	No 5 2 2 2 1 1 1 1 1 1 1 1 1 1 1 1 1 1 1 1	Yds 66 13 6 1 17 21 17 2 2 0 128 252 Net 3 37.0 3 39.8	Avg 13.2 6.5 3.0 0.5 21.0 17.0 2.0 2.0 0.0 18.0 TB	24t 13 6 1 21 17 2 2t 0 24t 82 In	Lg 59 63 63
INTERCEPTION Byard Fulton Long R. Evans Hooker Skrine J. Brown Molden Jenkins Team Opponents PUNTING Kern Townsend Team Opponents	No 47 11 58 67	2,105 465 2,570 2,986	No 5 2 2 2 1 1 1 1 1 1 1 1 1 1 1 1 1 1 1 1	Yds 66 13 6 1 21 17 2 2 0 128 252 Net 3 40.4 3 37.0 3 39.8 6 38.7	Avg 13.2 6.5 3.0 0.5 21.0 17.0 2.0 0.0 8.0 18.0 TB 1 1	24t 13 6 1 21 17 20 24t 82 In 18 2 20 27	Lg 59 63 66
INTERCEPTIC Byard Fulton Long R. Evans Hooker Skrine J. Brown Molden Jenkins Team Opponents PUNTING Kern Townsend Team Opponents PUNT RETUR	No 47 11 58 67	2,105 465 2,570 2,986	No 5 2 2 2 1 1 1 1 1 1 1 1 1 1 1 1 1 1 1 1	Yds 66 13 6 1 17 21 17 2 0 128 252 Net 3 37.0 3 39.8 6 38.7 Yds	Avg 13.2 6.5 3.0 0.5 21.0 17.0 2.0 0.0 8.0 18.0 TB 1 1 2 5	24t 13 6 1 21 17 22 0 24t 82 In 18 2 20 27	Lg 59 63 63 66
INTERCEPTION Byard Fulton Long R. Evans Hooker Skrine J. Brown Molden Jenkins Team Opponents PUNTING Kern Townsend Team Opponents PUNT RETUE Rogers	No 47 11 58 67	2,105 465 2,570 2,986 No 30	No 5 2 2 2 1 1 1 1 1 1 1 1 1 1 1 1 1 1 1 1	Yds 66 13 6 1 21 17 2 2 0 128 252 Net 3 40.4 3 37.0 3 37.0 5 38.7 Yds 293	Avg 13.2 6.5 3.0 0.5 21.0 17.0 2.0 0.0 8.0 18.0 TB 1 1	24t 13 6 1 21 17 20 24t 82 In 18 2 20 27	Lg 59 63 63 66
INTERCEPTIC Byard Fulton Long R. Evans Hooker Skrine J. Brown Molden Jenkins Team Opponents PUNTING Kern Townsend Team Opponents PUNT RETUR Rogers Kinsey	No 47 11 58 67	2,105 465 2,570 2,986 No 30 0	No 5 2 2 2 2 1 1 1 1 1 1 1 1 1 1 1 1 1 1 1	Yds 66 13 6 1 21 17 2 0 128 252 2 3 40.4 3 37.0 3 39.8 6 38.7 Yds 293 0	Avg 13.2 6.5 6.5 21.0 0.5 21.0 17.0 2.0 0.0 8.0 18.0 TB 1 1 2 5 Avg 9.8	241 13 6 11 211 17 2 21 0 241 82 In 18 2 20 27	Lg 59 63 63 66
INTERCEPTIC Byard Fulton Long R. Evans Hooker Skrine J. Brown Molden Jenkins Team Opponents PUNTING Kern Townsend Team Opponents PUNT RETUR Rogers Kinsey Team	No 47 11 58 67	2,105 465 2,570 2,986 No 30 0	No 5 2 2 2 2 1 1 1 1 1 1 1 1 1 1 1 1 1 1 1	Yds 66 13 6 1 21 17 2 2 0 128 252 Net 3 40.4 3 37.0 3 39.8 6 38.7 Yds 293 0 292	Avg 13.2 6.5 3.0 0.5 21.0 2.0 2.0 0.0 8.0 18.0 TB 1 1 2 5 Avg 9.8	24t 13 6 1 17 21 17 2 2t 0 24t 82 In 18 2 20 27	Lg 59 63 63 66
INTERCEPTIC Byard Fulton Long R. Evans Hooker Skrine J. Brown Molden Jenkins Team Opponents PUNTING Kern Townsend Team Opponents PUNT RETUR Rogers Kinsey	No 47 11 58 67	2,105 465 2,570 2,986 No 30 0	No 5 2 2 2 2 1 1 1 1 1 1 1 1 1 1 1 1 1 1 1	Yds 66 13 6 1 21 17 2 0 128 252 2 3 40.4 3 37.0 3 39.8 6 38.7 Yds 293 0	Avg 13.2 6.5 6.5 21.0 0.5 21.0 17.0 2.0 0.0 8.0 18.0 TB 1 1 2 5 Avg 9.8	241 13 6 11 211 17 2 21 0 241 82 In 18 2 20 27	Lg 59 63 63 66
INTERCEPTIC Byard Fulton Long R. Evans Hooker Skrine J. Brown Molden Jenkins Team Opponents PUNTING Kern Townsend Team Opponents PUNT RETUR Rogers Kinsey Team Opponents	No 47 11 58 67	2,105 465 2,570 2,986 No 30 0 30 22	No 5 2 2 2 2 1 1 1 1 1 1 1 1 1 1 44.8 44.8 44.6 1 1 1 1 1 1 1 1 1 1 1 1 1 1 1 1 1 1 1	Yds 66 13 6 1 21 17 2 2 0 128 252 Net 3 3 37.0 3 39.8 6 38.7 Yds 293 0 292 223	Avg 13.2 2 5 Avg 9.8 9.8 10.1	24t 133 6 11 21 17 2 20 24t 82 In 18 2 20 27 Lg 555 18	Lg 59 63 66
INTERCEPTIC Byard Fulton Long R. Evans Hooker Skrine J. Brown Molden Jenkins Team Opponents PUNTING Kern Townsend Team Opponents PUNT RETUR Rogers Kinsey Team Opponents KICKOFF RE	No 47 11 58 67	2,105 465 2,570 2,986 No 30 0 30 22	No 5 2 2 2 1 1 1 1 1 1 1 1 1 1 1 1 1 1 1 1	Yds 66 13 6 1 21 17 2 2 0 128 252 3	Avg 13.2 6.5 3.0 0.5 5.0 17.0 2.0 0.0 8.0 18.0 1 1 1 2 5 Avg 9.8 10.1 Avg	24t 133 6 6 1 1 21 17 2 2 2 2 2 2 2 4 8 2 2 1 1 18 2 2 0 2 2 7 1 8 2 1 5 5 5 1 8 1 1 1 1 1 1 1 1 1 1 1 1 1 1	Lg 59 63 63 66
INTERCEPTION Byard Fulton Long R. Evans Hooker Skrine J. Brown Molden Jenkins Team Opponents PUNTING Kern Townsend Team Opponents PUNT RETUR Rogers Kinsey Team Opponents KickOff RE Rogers Rogers Rogers	No 47 11 58 67	2,105 465 2,570 2,986 No 30 0 30 22	No 5 2 2 2 1 1 1 1 1 1 1 1 1 1 44.8 44.8 44.6 1 1 1 1 1 1 1 1 1 1 1 1 1 1 1 1 1 1 1	Yds 66 13 6 1 21 17 2 2 2 0 128 252 3 Net 3 40.4 3 37.0 3 39.8 6 38.7 Yds 293 0 292 223 Yds 282	Avg 20.1 Avg 20.1	24t 133 6 6 1 21 177 2 21 0 0 24t 81 82 20 27 Lg 555 18 Lg 37	Lg 59 63 66
INTERCEPTIC Byard Fulton Long R. Evans Hooker Skrine J. Brown Molden Jenkins Team Opponents PUNTING Kern Townsend Team Opponents PUNT RETUR Rogers Kinsey Team Opponents KICKOFF RE Rogers N. Johnson	No 47 11 58 67	2,105 465 2,570 2,986 No 30 0 30 22	No 5 2 2 2 1 1 1 1 1 1 1 1 1 1 1 1 1 1 1 1	Yds 66 13 6 1 21 17 2 2 0 128 252 3 Net 3 40.4 3 37.0 3 39.8 6 38.7 Yds 293 0 292 223 Yds 282 179	Avg 9.8 10.1 19.9	24t4 133 66 1 1 21 17 2 2 21 2 22 24t	Lg 59 63 66 66
INTERCEPTIC Byard Fulton Long R. Evans Hooker Skrine J. Brown Molden Jenkins Team Opponents PUNTING Kern Townsend Team Opponents PUNT RETUR Rogers Kinsey Team Opponents KICKOFF RE Rogers M. Johnson Hilliard	No 47 11 58 67	2,105 465 2,570 2,986 No 30 0 30 22	No 5 2 2 2 1 1 1 1 1 1 1 1 1 1 1 1 44.3 44.3 44.6 PC 20 1 1 1 1 1 1 1 1 1 1 1 1 1 1 1 1 1 1	Yds 66 13 6 1 21 17 2 2 0 128 252 3 40.4 3 39.8 6 38.7 Yds 293 0 292 223 Yds 282 179	13.2 6.5 3.0 0.5 21.0 17.0 2.0 0.0 8.0 18.0 1 1 1 2 5 5 4vg 9.8 10.1 19.9 9.8 10.1	24t1 133 6 6 1 211 77 2 21 20 24t1 82 20 27 Lg 55 18 Lg 37 31 26	Lg 59 63 63 66
INTERCEPTION Byard Fulton Long R. Evans Hooker Skrine Jenkins Team Opponents PUNTING Kern Townsend Team Opponents PUNT RETUE Rogers Kinsey Team Opponents Kickoff RE Rogers M. Johnson Hilliard Batson	No 47 11 58 67	2,105 465 2,570 2,986 No 30 0 30 22	No 5 2 2 2 1 1 1 1 1 1 1 1 1 1 1 1 1 1 1 1	Yds 66 13 6 1 21 17 2 2 2 0 128 252 3 Net 3 40.4 3 37.0 3 39.8 6 38.7 Yds 293 0 292 223 Yds 282 179 177 80	13.2 6.5 3.0 0.5 221.0 2.0 0.0 8.0 18.0 TB 1 1 2 5 Avg 9.8 10.1 Avg 22.1 16.0	24td 133 6 6 6 6 6 6 6 6 6 6 6 6 6 6 6 6 6 6	Lg 59 63 63 66
INTERCEPTIC Byard Fulton Long R. Evans Hooker Skrine J. Brown Molden Jenkins Team Opponents PUNTING Kern Townsend Team Opponents PUNT RETUR Rogers Kinsey Team Opponents KICKOFF RE Rogers M. Johnson Hilliard Batson McNichols	No 47 11 58 67	2,105 465 2,570 2,986 No 30 0 30 22	No 5 2 2 1 1 1 1 1 1 1 1 1 1 1 1 1	Yds 66 13 6 1 21 17 2 2 0 128 252 3 Net 3 37.0 3 37.0 3 39.8 5 38.7 Yds 293 0 292 223 Yds 282 179 177 80 31	13.2 6.5 3.0 0.5 21.0 2.0 0.0 8.0 18.0 1 1 1 2 2 5 4 4 9.8 9.8 10.1 19.9 22.1 19.9 19.9 11.0	24t1 133 66 11 211 177 2 22 22 24t 82 20 27 Lg 37 31 266 20 20 266 20 266 20 266 20 266 266	Lg 59 63 63 66
INTERCEPTIC Byard Fulton Long R. Evans Hooker Skrine J. Brown Molden Jenkins Team Opponents PUNTING Kern Townsend Team Opponents PUNT RETUR Rogers Kinsey Team Opponents KICKOFF RE Rogers M. Johnson Hilliard Batson McNichols Blasingame	No 47 11 58 67	2,105 465 2,570 2,986 No 30 0 30 22	No 5 2 2 2 1 1 1 1 1 16 14 44.8 44.8 FC 20 1 1 21 16 No 14 9 8 5 2 1 1	Yds 66 13 6 1 21 17 2 2 0 128 252 3 40.4 3 39.8 6 38.7 Yds 293 0 292 223 Yds 282 179 80 31 12	13.2 6.5 3.0 0.5 21.0 2.0 2.0 2.0 18.0 1 1 1 2 5 4vg 9.8 10.1 4vg 20.1 16.0 2.0 18.0 19.8 10.1	24t1 133 16 11 211 17 2 2 21 21 82 21 18 2 20 27 Lg 55 18 26 20 20 16 12 11 12 12 13 13 14 15 15 15 15 16 16 16 17 17 17 17 17 17 17 17 17 17 17 17 17	Lg 59 63 63 66
INTERCEPTION Byard Fulton Long R. Evans Hooker Skrine J. Brown Molden Jenkins Team Opponents PUNTING Kern Townsend Team Opponents PUNT RETUR Rogers Kinsey Team Opponents Kickoff RE Rogers M. Johnson Hilliard Batson McNichols Blasingame D. Evans	No 47 11 58 67	2,105 465 2,570 2,986 No 30 0 30 22	No 5 2 2 2 1 1 1 1 1 1 1 1 1 1 1 1 1 1 1 1	Yds 66 13 6 1 21 17 2 2 2 0 128 252 3 Net 3 40.4 3 37.0 3 39.8 5 38.7 Yds 293 0 292 223 Yds 282 179 177 80 31 12 17	13.2 6.5 3.0 0.5 21.0 17.0 0.0 2.0 2.0 2.0 18.0 1 1 1 2 2 5 Avg 9.8 	24t4 82 20 27 Lg 21 18 22 20 18 27 27 18 27 27 18 27 27 27 27 27 27 27 27 27 27 27 27 27	Lg 59 63 63 66
INTERCEPTIC Byard Fulton Long R. Evans Hooker Skrine J. Brown Molden Jenkins Team Opponents PUNTING Kern Townsend Team Opponents PUNT RETUR Rogers Kinsey Team Opponents KICKOFF RE Rogers M. Johnson Hilliard Batson McNichols Blasingame	No 47 11 58 67	2,105 465 2,570 2,986 No 30 0 30 22	No 5 2 2 2 1 1 1 1 1 16 14 44.8 44.8 FC 20 1 1 21 16 No 14 9 8 5 2 1 1	Yds 66 13 6 1 21 17 2 2 0 128 252 3 40.4 3 39.8 6 38.7 Yds 293 0 292 223 Yds 282 179 80 31 12	13.2 6.5 3.0 0.5 21.0 2.0 2.0 2.0 18.0 1 1 1 2 5 4vg 9.8 10.1 4vg 20.1 16.0 2.0 18.0 19.8 10.1	24t1 133 16 11 211 17 2 2 21 21 82 18 2 20 27 Lg 55 18 Lg 37 31 26 20 16 12 11 11 12 12 13 14 15 15 16 16 16 16 16 16 16 17 16 17 17 18 18 18 18 2 2 20 16 16 17 18 18 18 18 18 18 18 18 18 18 18 18 18	Lg 59 63 63 66

Bullock: () (33G.30G.24G.44N.36G) (32G) (44G.46G.36G.49N) (34G) (43G,38G) (34G,51G) (46G,44G) () (28G,36G,36G) () (44N) (47N,44G,29G) (26G,32G) (38G,44G) (23G,44G) (42N) TM: (46N) (33G,30G,24G,44N,36G) (32G) (44G,46G,36G,49N) (34G) (43G,38G) (34G,51G) (46G,44G) () (28G,36G, 36G) () (44N) (47N,44G,29G) (26G,32G) (38G,44G) (23G, 44G) (42N) **OPP:** (34G,43N) (31G) (43G,28G,24G,51N) (27G,22G) (53N) (24G,28G,52G) (42G,57N) (34G) (34G,22G,54G) (20G) (43G,24G,37G) (22G,37G,44G,53N,28G,52G) () (36G,56N,28G,46G,48G) (48G)(39G,53N) (31G)

40

0/0

በ/በ

0/0

812

5/5 12/12

0/0

12/12

20.3

12/12

9/9

37

8/13

8/14

7/8

Opponents

Badgley

Opponents

FIELD GOALS Bullock

SACKS
Landry 12, Autry 9, Simmons 8.5, Dupree 3, Adeniyi 2.5, N. Jones 2.5, Peko 2, Roberson 1.5, Byard 1, (group) 1 TM 43, OPP 47

PASSING Sk/Yds Int Rating 7.03 531 357 67.2 3,734 21 14 57t 47/327 89.6 A.J. Brown 0 0.0 0 0.00 0 0 0/0 39.6 100.0 0/0 M. Farley Henry 100.0 5.00 0/0 535 359 67.1 3,745 22 57t 47/327 90.0 Opponents 628 395 62.9 4.485 7.14 24 16 68t 43/316 86.4

TACKLES (Total-Assists-Solo)Byard (88-57-31), Landry (75-52-23), Long (75-46-29), Hooker (62-38-24), Molden (60-42-18), R. Evans (57-35-22), Jenkins (55-39-16), J. Brown (55-36-19), Simmons (54-42-12), Fulton (40-30-10), Cruikshank (38-27-11), Jackson (33-28-5), Autry (32-25-7), Rice (30-15-15), N. Jones (29-18-11), Cunningham (25-18-7), Dupree (17-13-4), Skrine (17-11-6), Tart (16-10-6), Adeniyi (11-8-3), Mabin (10-9-1), Peko (10-7-3), Roberson (10-6-4), Murchison (8-4-4), C. Jones (6-5-1), Simon (6-4-2), Cole (6-2-4), M. Farley (5-4-1), C. Farley (4-4-0), Borders (4-3-1), Dzubnar (4-1-3), McDougald (3-3-0), Strong (3-1-2), Ankou (3-3-0), Weaver (2-0-2), Bledsoe (1-1-0), A.J. Brown (1-1-0), Jo. Jones (1-0-1)

USUAL STARTING LINEUP

OFFENSE
WR A.J. Brown (11)
TE Geoff Swaim (87) Taylor Lewan (77) LG Rodger Saffold III (76) C RG Ben Jones (60) Nate Davis (64) David Quessenberry (72) RT WR Nick Westbrook-Ikhine (15) WR Julio Jones (2) Rvan Tannehill (17) QB

Derrick Henry (22)

DEFENSE

Denico Autry (96) DE Teair Tart (93)

Jeffery Simmons (98) OLB ILB Bud Dupree (48) David Long Jr. (51) II R Rashaan Evans (54) OLB Harold Landry III (58) Jackrabbit Jenkins (20) Amani Hooker (36) CB SS FS CB Kevin Byard (31) Kristian Fulton (26)

SPECIALISTS
K Randy Bullock (14)
P Brett Kern (6) PR Chester Rogers (80) Chester Rogers (80)

Pro Bowl All-Pro

GM: Jon Robinson; Head Coach: Mike Vrabel

Asst. Coaches: Shane Bowen (def. coordinator), Todd Downing (off. coordinator), Craig Aukerman (ST), Brian Bell (strength and conditioning assist.), Scott Booker (safeties), Keith Carter (OL), Ryan Crow (OLB), Tony Dews (RB), Matt Edwards (assist. ST), Erik Frazier (off. skill assist.), Mondray Gee (strength and conditioning assist.), Jim Haslett (ILB), Jason Houghtaling (assist. OL), Zak Kuhr (assist. ILB), Anthony Midget (secondary), Rob Moore (WR), Pat O'Hara (QB), Frank Piraino (strength and conditioning), Jim Schwartz (senior def, assist), Luke Steckel (TE), John Streicher (coordinator of football development), Mike Sullivan (assist. OL), Kenechi Udeze (assist. DL), Terrell Williams (DL)

AMERICAN FOOTBALL CONFERENCE STANDINGS

AFCEASI	w	L	T	Pct
Buffalo	11	6	0	.647
* New England	10	7	0	.588
Miami	9	8	0	.529
New York Jets	4	13	0	.235
AFC NORTH	W	L	T	Pct
Cincinnati	10	7	0	.588
* Pittsburgh	9	7	1	.559
Cleveland	8	9	0	.471
Baltimore	8	9	0	.471
AFC SOUTH	W	L	T	Pct
AFC SOUTH Tennessee	W 12	L 5	T 0	Pct .706
		L 5 8	T 0 0	
Tennessee	12	-	T 0 0 0	.706
Tennessee Indianapolis	12 9	8	T 0 0 0	.706 .529
Tennessee Indianapolis Houston	12 9 4	8 13	T 0 0 0 0 T	.706 .529 .235
Tennessee Indianapolis Houston Jacksonville	12 9 4 3	8 13	T 0 0 0 0 T 0	.706 .529 .235 .176
Tennessee Indianapolis Houston Jacksonville AFC WEST	12 9 4 3 W	8 13 14 L	T 0 0 0 0 T 0	.706 .529 .235 .176 Pct
Tennessee Indianapolis Houston Jacksonville AFC WEST Kansas City	12 9 4 3 W 12	8 13 14 L	T 0 0 0 T 0 0 0 0	.706 .529 .235 .176 Pct .706

NATIONAL FOOTBALL CONFERENCE STANDINGS

NFC EAST	W	L	T	Pct
Dallas	12	5	0	.706
* Philadelphia	9	8	0	.529
Washington	7	10	0	.412
New York Giants	4	13	0	.235
NFC NORTH	w	L	Т	Pct
Green Bay	13	4	0	.765
Minnesota	8	9	0	.471
Chicago	6	11	0	.353
Detroit	3	13	1	.206
NFC SOUTH	W	L	T	Pct
Tampa Bay	13	4	0	.765
New Orleans	9	8	0	.529
Atlanta	7	10	0	.412
Carolina	5	12	0	.294
NFC WEST	W	L	T	Pct
Los Angeles Rams	12	5	0	.706
* Arizona	11	6	0	.647
* San Francisco	10	7	0	.588
Seattle	7	10	0	.412

* Wild Card for Playoffs

2020 SEASON (II-5 REGULAR SEASON, O-1 PLAYOFFS) • IST PLACE AFC SOUTH

DATE	OPPONENT	SCORE	W/L	ATT
Sept. 14	at Denver	16-14	W	
Sept. 20	Jacksonville	33-30	W	
Sept. 27	at Minnesota	31-30	W	
Oct. 13	Buffalo	42-16	W	8,403
Oct. 18	Houston	42-36	W (OT)	10,166
Oct. 25	Pittsburgh	24-27	Ĺ	10,355
Nov. 1	at Cincinnati	20-31	L	9,712
Nov. 8	Chicago	24-17	W	13,871
Nov. 12	Indianapolis	17-34	L	13,949
Nov. 22	at Baltimore	30-24	W (OT)	
Nov. 29	at Indianapolis	45-26	W	12,464
Dec. 6	Cleveland	35-41	L	13,986
Dec. 13	at Jacksonville	31-10	W	15,896
Dec. 20	Detroit	46-25	W	13,797
Dec. 27	at Green Bay	14-40	L	
Jan. 3	at Houston	41-38	W	12,504
Jan. 10	Baltimore	13-20	L	14,029
		TITA	NC	OPP

	TITANS	OPP
Total First Downs	381	391
Rushing	142	113
Passing	203	247
Penalty	36	31
3rd Down: Made/Att	84/182	111/214
3rd Down Pct.	46.2	51.9
4th Down: Made/Att	10/16	15/26
4th Down Pct.	62.5	57.7
Possession Avg.	28:28	31:32
Total Net Yards	6343	6372
Avg. Per Game	396.4	398.3
Total Plays	1031	1076
Avg. Per Play	6.2	5.9
Net Yards Rushing	2690	1933
Avg. Per Game	168.1	120.8
Total Rushes	521	427
Net Yards Passing	3653	4439
Avg. Per Game	228.3	277.4
Sacked/Yards Lost	25/173	19/154
Gross Yards	3826	4593
Att./Completions	485/316	630/423
Completion Pct.	65.2	67.1
Had Intercepted	7	15
Punts/Average	50/45.1	45/47.7
Net Punting Avg.	50/40.1	45/41.8
Penalties/Yards	86/783	103/840
Fumbles/Ball Lost	15/5	21/8
Touchdowns	62	55
Rushing	26	18
Passing	33	36
Returns	3	1
DV DEDIODS 4 4) 3 /	OT DTS

			_		_			
BY PERIODS		1	2	- 40		4 01		PTS
Team		96	144	10			_	491
Opponents		77	143	ç	7 12	2 ()	439
SCORING	TD	RU	PA	RT	PAT	FG	s	TP
Henry	17	17	0	0			0	104
Gostkowski	0	0	0	0	46/48	18/26	0	100
A. Brown	12	0	11	1			0	72
J. Smith	9	1	8	0			0	54
Sloman	0	0	0	0	5/5	2/2	0	11
Tannehill	7	7	0	0			0	46
C. Davis	5	0	5	0			0	30
Pruitt	3	0	2	1			0	18
Humphries	2	0	2	0			0	12
Batson	1	0	1	0			0	6
D. Evans	1	0	1	0			0	6
Firkser	1	0	1	0			0	6
Foreman	1	0	1	0			0	6
King	1	0	0	1			0	6
McNichols	1	1	0	0			0	6
Swaim	1	0	1	0			0	6
Westbrook-Ikh	ine 0	0	0	0			0	2
Team	62	26	33	3	51/53	20/28	0	491
Opponents	55	18	36	1	42/47	21/23	1	439

2-Pt Conversions: Tannehill 2, Henry, Westbrook-Ikhine, TM 4-7,

FUM/Lost: Tannehill 6/1, Henry 3/2, A. Brown 2/1, Batson 1/0, Brinkley 1/0, C. Davis 1/1, Douglas 1/0

RUSHING	No	Yds	Avg	Lg	TD
Henry	378	2027	5.4	94t	17
Tannehill	43	266	6.2	45t	7
McNichols	47	204	4.3	20	1
Foreman	22	95	4.3	15	0
D. Evans	14	54	3.9	9	0
Batson	4	20	5.0	11	0
Woodside	7	10	1.4	18	0
Perry	2	9	4.5	6	0
Hooker	1	4	4.0	4	0
J. Smith	2	4	2.0	3	1
Humphries	0	0			0

L UII-3 KE	JUL	AK DE	HZUI	ו, ט־ו	PLA	COAP	י כ ד, וני
Raymond			1	-3	-3.0	-3	0
Team			521	2690	5.2	94t	26
Opponents			427	1933	4.5	59	18
RECEIVING			No	Yds	Avg	Lg	TD
A. Brown			70	1075	15.4	73t	11
C. Davis			65	984	15.1	75t	5
J. Smith			41	448	10.9	63	8
Firkser			39	387	9.9	45	1
Humphries			23	228	9.9	23	2
Henry			19	114	6.0	53	0
Batson			12	100	8.3	18	1
McNichols			12	55	4.6	9	0
Raymond			9	187	20.8	61	0
Swaim			9	83	9.2	16	1
Pruitt			5	49	9.8	22t	2
Blasingame			4	39	9.8	16	0
Westbrook-lkh	nine		3	33	11.0	19	0
D. Evans			2	27	13.5	24	1
Hollister			1	12	12.0	12	0
Foreman			1	5	5.0	5t	1
Tannehill			1	0	0.0	0	0
Team			316	3826	12.1	75t	33
Opponents			423	4593	10.9	75t	36
••							
INTERCEPTION	ONS		No	Yds	Avg	Lg	TD
Butler			4	111	27.8	68	0
Hooker			4	11	2.8	6	0
Fulton			1	44	44.0	44	0
Cruikshank			1	13	13.0	13	0
Joseph			1	5	5.0	5	0
Borders			1	0	0.0	0	0
J. Brown			1	0	0.0	0	0
Byard			1	0	0.0	0	0
Landry			1	0	0.0	0	0
T. Smith			0	5		5	0
Team			15	189	12.6	68	0
Opponents			7	81	11.6	25	0
PUNTING	No	Yds	Avg	Net	TB	In	Lg B
Kern	37	1695	45.8	41.5	3	22	66 0
Allen	8	404	50.5	40.0	1	0	65 0
Daniel	4	157	39.3	30.0	0	0	52 1
Team	50	2256	45.1	40.1	4	22	66 1
Opponents	45	2147	47.7	41.8	3	19	71 0
PUNT RETUR	NIC	No	FC	Yds	A	1.0	TD
Raymond	(NO	23	11	208	Avg 9.0	Lg 40	0
Batson		0	1	0	9.0		0
Team		23	12	208	9.0	40	0
Opponents		20	13	171	8.6	57	0
Opponents		20	13		0.0	31	U
VICKOEE DE	TUDA		NI-	V-I-	A	1.4	TD

Batson	0	1	0			0
Team	23	12	208	9.0	40	0
Opponents	20	13	171	8.6	57	0
KICKOFF RETU	DNC	No	Yds	Ava	l m	TD
KICKOFF KETU	KIVO		Tus		Lg	עו
Raymond		15	275	18.3	30	0
Batson		11	231	21.0	35	0
D. Evans		9	206	22.9	31	0
Blasingame		1	11	11.0	11	0
A. Brown		1	42	42.0	42t	1
Kalu		1	2	2.0	2	0
Team		38	767	20.2	42t	1
Opponents		37	823	22.2	49	0
FIELD GOALS		1-19	20-29	30-39	40-49	50+
Gostkowski		0/0	2/3	4/5	5/10	7/8
Sloman		0/0	0/0	1/1	1/1	0/0
Teem		0/0	2/2	EIG	6/11	7/0

Gostkowski: (47N,44B,42N,25G)(51G,49G)(39G,31G, 30G,51G,54G,55G)()(27B,37N)(51G,45N)(53N)(40G) (50G,44N) (40G,40G,22G)(49G)()(53G)(38G)()()

0/0

Sloman, Ten.: ()()()()()()()()()()()()()()()(47G,37G)

TM: (47N,44B,42N,25G)(51G,49G)(39G,31G,30G,51G, 54G,55G)() (27B,37N)(51G,45N)(53N)(40G)(50G,44N) (40G,40G,22G)(49G)() (53G)(38G)()(47G,37G)

OPP: ()(35G)(41G,49N)(43G)(38G)(38G,30G)(33G) (22G)(24G,43G) (30G,27G,29G)()(27G,43G)(53B,53G) (53G)()(24G,43G,28G,51G)

Opponents

Landry 5.5, Simmons 3, Crawford 2, D. Jones 2, King 1, J. Brown 1, Fulton 1, Ray 1, Reed 1, Vaccaro 1, R. Evans 0.5 TM 19, OPP 25

TACKLES (Solo-Assists-Total)
Byard (111-79-32), Butler (100-86-14), R. Evans (96-59-37), Vaccaro (83-62-21), Brown (76-45-31), Landry III (69-46-23), Long Jr. (50-28-22), Jones (49-29-20), Simmons (49-24-25), Hooker (44-30-14), King II (31-21-10), Joseph (29-25-4), Crawford (28-20-8), Borders (27-22-5), C. Jackson (21-12-9), Clowney (19-14-5), Fulton (16-14-2), T. Smith (14-10-4), Compton (14-8-6), A. Jackson (12-9-3), Dickerson (10-4-6), (14-10-4), Comping (14-0-4), Corr (5-5-0), Skipper (5-4-1), Tart (5-2-3), Murchison (5-1-4), Beasley Jr. (3-2-1), Reed (3-2-1), Correa (2-1-1), Mack (2-1-1), Dzubnar (1-1-0), Ray (1-1-0), Raymond (1-1-0)

PASSING	Att	Cmp	Pct	Yards	Yds/Att	TD	Int	Lg	Sk/Yds	Rating
Tannehill	481	315	65.5	3,819	7.94	33	7	75t	24/173	106.5
Woodside	3	1	33.3	7	2.33	0	0	7	0/0	42.4
Kern	1	0	0.0	0	0.0	0	0	0	0/0	39.6
Humphries	0	0		0		0	0		1/0	
Team	485	316	65.2	3,826	7.89	33	7	75t	25/173	105.9
Opponents	630	423	67.1	4,593	7.29	36	15	75t	19/154	97.5

USUAL STARTING LINEUP

OFFENSE WR Corey Davis (84)

TF Jonnu Smith (81)

Taylor Lewan (77)/Ty Sambrailo (70)/David Quessenberry (72)

Rodger Saffold III (76)

C RG Ben Jones (60) Nate Davis (64)

Dennis Kelly (70) RT TF Geoff Swaim (87) WR A.J. Brown (11)

Ryan Tannehill (17) RB Derrick Henry (22)

DE Jack Crawford (94) NT DaQuan Jones (90) Jeffery Simmons (98) DT OLB Jadeveon Clowney (99)

Rashaan Evans (54) Jayon Brown (55) ILB ILB

OLB Harold Landry III (58) CB Malcolm Butler (21)

SS Kenny Vaccaro (24) Kevin Byard (31)

Desmond King II (33)/Adoree' Jackson (25)

SPECIALISTS

Stephen Gostkowski (3) Brett Kern (6) Kalif Raymond (14) Kalif Raymond (14)

Pro Bowl All-Pro

GM: Jon Robinson; Head Coach: Mike Vrabel

Asst. Coaches: Arthur Smith (off. coordinator), Craig Aukerman (ST), Brian Bell (strength and conditioning assist.), Scott Booker (safeties), Shane Bowen (OLB), Keith Carter (OL), Ryan Crow (assist. ST), Tony Dews (RB), Todd Downing (TE), Matt Edwards (def. assist.), Mondray Gee (strength and conditioning assist.), Jim Haslett (ILB), Chandler Henley (quality control), Zak Kuhr (def. quality control), Anthony Midget (secondary), Rob Moore (WR), Pat O'Hara (QB), Frank Piraino (strength and conditioning), Luke Steckel (off. assist.), John Streicher (coordinator of football development), Mike Sullivan (assist. OL), Terrell Williams (DL)

AMERICAN FOOTBALL CONFERENCE STANDINGS

AFC EAST	w	L	Т	Pct
Buffalo	13	3	0	.813
Miami	10	6	0	.625
New England	7	9	0	.438
New York Jets	2	14	0	.125
AFC NORTH	W	L	Т	Pct
Pittsburgh	12	4	0	.750
* Baltimore	11	5	0	.688
* Cleveland	11	5	0	.688
Cincinnati	4	11	1	.281
AFC SOUTH	W	L	Т	Pct
Tennessee	11	5	0	.688
* Indianapolis	11	5	0	.688
Houston	4	12	0	.250
Jacksonville	1	15	0	.063
AFC WEST	W	L	Т	Pct
Kansas City	14	2	0	.875
Las Vegas	8	8	0	.500
Los Angeles Char	gers 7	9	0	.438

NATIONAL FOOTBALL CONFERENCE STANDINGS

11

0

.313

NFC EAST	W	L	Т	Pct
Washington	7	9	0	.438
New York Giants	6	10	0	.375
Dallas	6	10	0	.375
Philadelphia	4	11	1	.281
NFC NORTH	W	L	Т	Pct
Green Bay	13	3	0	.813
* Chicago	8	8	0	.500
Minnesota	7	9	0	.438
Detroit	5	11	0	.313
NFC SOUTH	W	L	Т	Pct
New Orleans	12	4	0	.750
* Tampa Bay	11	5	0	.688
Carolina	5	11	0	.313
Atlanta	4	12	0	.250
NFC WEST	W	L	Т	Pct
Seattle	12	4	0	.750
* Los Angeles Rams	10	6	0	.625
Arizona	8	8	0	.500
San Francisco	6	10	0	.375

* Wild Card for Playoffs

2019 SEASON PLACE AFC SOUTH

Sep. 19	at Jacksonville	7-20	Ĺ	58,613
Sep. 29	at Atlanta	24-10	W	72,108
Oct. 6	BUFFALO	7-14	L	66,910
Oct. 13	at Denver	0-16	L	75,815
Oct. 20	L.A. CHARGERS	23-20	W	62,431
Oct. 27	TAMPA BAY	27-23	W	62,073
Nov. 3	at Carolina	20-30	L	72,540
Nov. 10	KANSAS CITY	35-32	W	68,864
Nov. 24	JACKSONVILLE	42-20	W	60,926
Dec. 1	at Indianapolis	31-17	W	60,361
Dec. 8	at Oakland	42-21	W	52,760
Dec. 15	HOUSTON	21-24	L	65,265
Dec. 22	NEW ORLEANS	28-38	L	66,756
Dec. 29	at Houston	35-14	W	71,794
Jan. 4	at New England	20-13	W	65,878
Jan. 11	at Baltimore	28-12	W	71,254
Jan. 19	at Kansas City	24-35	L	73,656
		TITANS		OPP
Total First	Downs	317		335
Rushii	na	104		95
Passir		177		213
Penalt		36		27
3rd Do	own: Made/Att	70/185		74/204
	own Pct.	37.8		36.3
4th Do	own: Made/Att	4/14		10/25
4th Do	own Pct.	28.6		40.0
Possessio	n Avg.	28:31	31:29	
Total Net \	'ards	5,805	5,752	
Avg. F	Per Game	362.8	359.5	
Total F	Plays	949		1056
Avg. F	Per Play	6.1		5.4
Net Yards	Rushing	2,223		1,672
Avg. F	Per Game	138.9		104.5
Total F	Rushes	445		415
Net Yards	Passing	3,582		4,080
Avg. F	Per Game	223.9		255.0
Sacke	d/Yards Lost	56/374		43/276
Gross	Yards	3956		4356
Att./Co	ompletions	448/297		598/386
Comp	letion Pct.	66.3		64.5
Had Ir	ntercepted	8		14
Punts/Ave		78/47.1		71/46.5
Net P	unting Avg.	78/43.1		71/42.7
Penalties/	Yards	99/932		125/1025
Fumbles/E		21/9	16/9	
Touchdow		54		39
Rushii	ng	21		14
Rushii Passir Returr	ng ng			

DATE

Sep. 8

Sep. 15

OPPONENT

at Cleveland

INDIANAPOLIS

SCORE

17-19

67,431

62,849

BY PERIODS		1	2			4 0	т	PTS
Team		69	77	11			0	402
Opponents		74	99	8	7	1	0	331
SCORING	TD	RU	PA	RT	PAT	FG	s	TP
Henry	18	16	2	0			0	108
A. Brown	9	1	8	0			0	54
Succop	0	0	0	0	24/25	1/6	0	27
Tannehill	4	4	0	0			0	26
Santos	0	0	0	0	12/12	4/9	0	24
Sharpe	4	0	4	0			0	24
Jon. Smith	3	0	3	0			0	18
Parkey	0	0	0	0	5/6	3/3	0	14
C. Davis	2	0	2	0			0	12
Humphries	2	0	2	0			0	12
De. Walker	2	0	2	0			0	12
Joseph	0	0	0	0	9/9	0/0	0	9
J. Brown	1	0	0	1			0	6
Butler	1	0	0	1			0	6
Evans	1	0	0	1			0	6
Firkser	1	0	1	0			0	6
Kelly	1	0	1	0			0	6
D. Lewis	1	0	1	0			0	6
Pruitt	1	0	1	0			0	6
Quessenberry	1	0	1	0			0	6
Raymond	1	0	1	0			0	6
T. Smith	1	0	0	1			0	6
Wake	0	0	0	0			1	2
Team	54	21	29	4	50/52	8/18	1	402
Opponents	39	14	25	0	30/35	21/27	0	331

2-Pt Conversions: Tannehill, TM 1-2, OPP 2-4

FUM/Lost: Tannehill 6/3, Henry 5/3, Mariota 3/0, A. Brown 1/0, C. Davis 1/0, Humphries 1/0, Jackson 1/1, D. Lewis 1/1, Raymond 1/1, De. Walker 1/0

RUSHING	No	Yds	Avg	Lg	TD
Henry	303	1,540	5.1	74t	16
D. Lewis	54	209	3.9	17	0
Tannehill	43	185	4.3	25	4
Mariota	24	129	5.4	15	0

PASSING	Att	Cmp	Pct	Yards	Yds/Att	TD	Int	Lg	Sk/Yds	Rating
Tannehill	286	201	2,742	70.3	9.59	22	6	91t	31/212	117.5
Mariota	160	95	1,203	59.4	7.52	7	2	75t	25/162	92.3
Kern	2	1	11	50.0	5.50	0	0	11	0/0	66.7
Team	448	297	3,956	66.3	8.83	29	8	91t	56/374	108.3
Opponents	598	386	4,356	64.5	7.28	25	14	63t	43/276	90.4

(9-7 REGI	JLAR	SEA	KOZ	, 2- 1	PLAY	OFFS)	· 2ND
Jon, Smith			4	78	19.5	57	0
A. Brown			3	60	20.0	49t	1
Dawkins			11	26	2.4	14	Ó
Humphries			1	1	1.0	1	0
Kern			1	Ö	0.0	0	0
Raymond			1	-5	-5.0	-5	0
Team			445	2,223	5.0	74t	21
Opponents			415	1,672	4.0	69	14
RECEIVING			No	Yds	Avg	La	TD
A. Brown			52	1,051	20.2	91t	8
C. Davis			43	601	14.0	38	2
Humphries			37	374	10.1	30	2
Jon. Smith			35	439	12.5	57	3
Sharpe			25	329	13.2	47	4
D. Lewis			25	164	6.6	24	1
De. Walker			21	215	10.2	29	2
Henry			18	206	11.4	75t	2
Firkser			14	204	14.6	39	1
Raymond			9	170	18.9	52	1
Pruitt			6	90	15.0	42	1
Blasingame			4	54	13.5	24	0
Jennings			2	17	8.5	11	0
Hollister			2	13	6.5	11	0
R. Davis			1	16	16.0	16	0
Byard			1	11	11.0	11	0
Kelly			1	1	1.0	1t	1
Quessenberry			1	1	1.0	1t	1
Team			297 386	3,956 4.356	13.3 11.3	91t 63t	29 25
Opponents			386	4,356	11.3	631	25
INTERCEPTIO	NS		No	Yds	Avg	Lg	TD
Byard			5	79	15.8	28	0
Ryan			4	16	4.0	16	0
Butler			2	61	30.5	38t	1
Vaccaro			1	2	2.0	2	0
J. Brown			1	0	0.0	0	0
Landry			1 14	0	0.0	0	0
Team				158	11.3	38t	1
Opponents			8	204	25.5	86	0
PUNTING	No	Yds	Avg				Lg B
Kern		3,672	47.1				70 0
Team		3,672	47.1				70 0
Opponents	71	3,300	46.5	42.	7 5	32	64 0

Humphries	12	19	78	6.5	21	0
Raymond	4	7	45	11.3	14	0
Jackson	3	1	26	8.7	17	0
R. Davis	2	3	9	4.5	10	0
Sims	1	0	11	11.0	11	0
Team	22	30	169	7.7	21	0
Opponents	30	19	269	9.0	42	0
KICKOFF RETURNS		No	Yds	Avg	Lg	TD
Raymond		18	403	22.4	45	0
Jennings		9	196	21.8	26	0
Jackson		2	23	11.5	23	0
Jon. Smith		1	16	16.0	16	0
Team		30	638	21.3	45	0
Opponents		37	877	23.7	47	0
FIELD GOALS		1-19	20-29	30-39	40-49	50+
Santos		0/0	0/0	1/3	2/3	1/3
Succop		0/0	0/0	1/1	0/4	0/1
Parkey		0/0	0/0	0/0	2/2	1/1

FC

Yds

Avg

4/5 9/11

Lg

2/5

TEAM/Santos: (37G,53G) (49G,45N) () (45G) (50N,36N, 33B, 53N)

0/0

OPP: () () (40G,48G) (32N,42G) () (31G,53G,48G) (29G, 50G) (22G,48G,24G) (35G,49N) (30G,41G,43G,39G,52B) (49G,50G) (55N,53B,28G,46B) () (29G) (47G) ()

Opponents

Landry 9, Casey 5, Correa 5, Ryan 4.5, Roberson 3, Evans 2.5, Wake 2.5, Finch 2, Simmons 2, Mack 1.5, J. Brown 1, Gilbert 1, D. Jones 1, Vaccaro 1, Woodyard 1, (group) 1, Titans 43, Opponents 56

PUNT RETURNS No

TACKLES (Solo-Assists-Total)

Evans (139-84-55), Ryan (120-76-44), Brown (117-89-28), Vaccaro (104-62-42), Byard (91-57-34), Landry III (81-56-25), Casey (61-41-20), Jones (50-34-16), Woodyard (46-32-14), Jackson (40-36-4), Simmons (40-25-15), Correa (37-23-14), Sims (31-23-8), Butler (30-23-7), Johnson (29-16-13), Smith (24-19-5), Gilbert (24-15-9), Long Jr. (15-8-7), Brock Sr. (13-10-3), Finch (13-10-3), Hooker (13-8-5), Mack (11-6-5), Orr (9-7-2), Wake (5-3-2), Roberson (4-4-0), Urban (4-2-2), Dickerson (2-2-0), Kalu (2-2-0), Bates (1-1-0), Ivie (1-0-1)

	USUAL	STARTING	LINEUP
OFFENSE			

WR	Corey Davis (84)
TE	Jonnu Smith (81)
LT	Taylor Lewan (77)
LG	Rodger Saffold III (76)
С	Ben Jones (60)
RG	Nate Davis (64)
RT	Jack Conklin (78)
TE	MyCole Pruitt (85)
WR	A.J. Brown (11)
QB	Ryan Tannehill (17)
RB	Derrick Henry (22)

DEFENSE

DE Jeffery Simmons (98) DaQuan Jones (90) Jurrell Casey (99) NT DT Kamalei Correa (44)/Reggie Gilbert (93) OLB ILB Rashaan Evans (54) Jayon Brown (55) Harold Landry III (58) II B OLB Malcolm Butler (21)/Adoree' Jackson (25) SS FS Kenny Vaccaro (24) Kevin Byard (31) CB Logan Ryan (26)

SPECIALISTS

KR

Cairo Santos (7)/Cody Parkey (3)/Ryan Succop (4)/ Greg Joseph (7)

Brett Kern (6)
Adam Humphries (10) Kalif Raymond (14)

Pro Bowl All-Pro

GM: Jon Robinson; **Head Coach:** Mike Vrabel **Asst. Coaches:** Dean Pees (def. coordinator), Arthur Smith (off. coordinator), Craig Aukerman (ST), Brian Bell (strength and conditioning assist.), Scott Booker (def. assist.), Shane Bowen (OLB), Keith Carter (OL), Kerry Coombs (secondary), Ryan Crow (def. assist.), Tony Dews (RB), Todd Downing (TE), Matt Edwards (assist. ST), Mondray Gee (strength and conditioning assist.), Chandler Henley (quality control), Tyrone McKenzie (ILB), Rob Moore (WR), Pat O'Hara (QB), Matt Pees (quality control), Frank Piraino (strength and conditioning), Luke Steckel (off. assist.). John Streicher (Assistant to Head Coach), Mike Sullivan (off. assist.), Terrell Williams (DL)

AMERICAN FOOTBALL CONFERENCE STANDINGS AFC EAST w Pct

	New England	12	4	0	.750
	* Buffalo	10	6	0	.625
	New York Jets	7	9	0	.438
	Miami	5	11	0	.313
	AFC NORTH	W	L	Т	Pct
	Baltimore	14	2	0	.875
	Pittsburgh	8	8	0	.500
	Cleveland	6	10	0	.375
	Cincinnati	2	14	0	.125
	AFC SOUTH	W	L	Т	Pct
	Houston	10	6	0	.625
	* Tennessee	9	7	0	.563
	Indianapolis	7	9	0	.438
	Jacksonville	6	10	0	.375
	AFC WEST	W	L	Т	Pct
	Kansas City	12	4	0	.750
	Denver	7	9	0	.438
	Oakland	7	9	0	.438
ı	Los Angeles Chargers	5	11	0	.313

NATIONAL FOOTBALL CONFERENCE STANDINGS

NFC EAST	w	L	Т	Pct
Philadelphia	9	7	0	.563
Dallas	8	8	0	.500
New York Giants	4	12	0	.250
Washington	3	13	0	.188
NFC NORTH	W	L	Т	Pct
Green Bay	13	3	0	.813
* Minnesota	10	6	0	.625
Chicago	8	8	0	.500
Detroit	3	12	1	.219
NFC SOUTH	W	L	Т	Pct
New Orleans	13	3	0	.813
Atlanta	7	9	0	.438
Tampa Bay	7	9	0	.438
Carolina	5	11	0	.313
NFC WEST	W	L	Т	Pct
San Francisco	13	3	0	.813
* Seattle	11	5	0	.688
Los Angeles Rams	9	7	0	.563
Arizona	5	10	1	.344
* Wild Card for Playor	fs			

2018 SEASON (9-7 REGULAR SEASON, O-O PLAYOFFS) · 3RD PLACE AFC SOUTH

DATE	OPPONENT	SCORE	W/L	ATT
Sep. 9	at Miami	20-27	L	65,184
Sep. 16	HOUSTON	20-17	W	62,372
Sep. 23	at Jacksonville	9-6	W	64,015
Sep. 30	PHILADELPHIA	26-23*	W	69,013
Oct. 7	at Buffalo	12-13	L	68,202
Oct. 14	BALTIMORE	0-21	L	64,441
Oct. 21	at L.A. Chargers	19-20	L	84,301
Nov. 5	at Dallas	28-14	W	90,466
Nov. 11	NEW ENGLAND	34-10	W	69,363
Nov. 18	at Indianapolis	10-38	L	57,401
Nov. 26	at Houston	17-34	L	71,826
Dec. 2	N.Y. JETS	26-22	W	60,904
Dec. 6	JACKSONVILLE	30-9	W	60,344
Dec. 16	at N.Y. Giants	17-0	W	74,538
Dec. 22	WASHINGTON	25-16	W	60,746
Dec. 30	INDIANAPOLIS	17-33	L	68,978

verti

		TITA	NS		OPP
Total First Downs			289		298
Rushing			106		98
Passing			156		182
Penalty			27		18
3rd Down: Made/Att		82/	205		75/205
3rd Down Pct.		4	10.0		36.6
4th Down: Made/Att		7	7/12		11/20
4th Down Pct.			58.3		55.0
Possession Avg.		29	9:28		30:02
Total Net Yards		4,	998		5,334
Avg. Per Game		31	12.4		333.4
Total Plays			938		1001
Avg. Per Play			5.3		5.3
Net Yards Rushing		2,	023		1,863
Avg. Per Game		12	26.4		116.4
Total Rushes			454		429
Net Yards Passing		2,	975		3,471
Avg. Per Game		18	35.9		216.9
Sacked/Yards Lost		47/	280		39/248
Gross Yards		3	255		3719
Att./Completions		437/	293	5	33/337
Completion Pct.		6	37.0		63.2
Had Intercepted			12		11
Punts/Average		75/4	16.4	7	1/46.1
Net Punting Avg.		75/4	11.7		1/39.4
Penalties/Yards		82/	727	1:	20/984
Fumbles/Ball Lost		1	18/6		14/6
Touchdowns			34		32
Rushing			15		9
Passing			16		21
Returns			3		2
BY PERIODS 1	2	3	4	ОТ	PTS

BT PERIODS					<u>ა</u>	4 0		FIS
Team		76	58	6	9 10	1	6	310
Opponents		70	105	6	3 6	2	3	303
SCORING	TD	RU	PA	RT	PAT	FG	S	TP
Succop	0	0	0	0	28/31	26/30	0	106
Henry	12	12	0	0			0	72
C. Davis	4	0	4	0			0	24
J. Smith	3	0	3	0			0	18
D. Lewis	2	1	1	0			0	12
Mariota	2	2	0	0			0	12
Sharpe	2	0	2	0			0	12
Stocker	2	0	2	0			0	12
Brown	1	0	0	1			0	6
Butler	1	0	0	1			0	6
Cruikshank	1	0	1	0			0	6
Firkser	1	0	1	0			0	6
Jennings	1	0	0	1			0	6
Pruitt LG	1	0	1	0			0	6
Pruitt TM	1	0	1	0			0	6
Taylor	1	0	1	0			0	6
Team	34	15	16	3	28/31	26/30	0	310
Opponents	32	9	21	2	31/32	26/29	1	303

2-Pt Conversions: TM 0-1, OPP 0-0

FUM/Lost: Mariota 9/2, Jackson 3/1, Batson 1/0, C. Davis 1/0, Henry 1/1, D. Lewis 1/1, J. Smith 1/0, Taylor 1/1

RUSHING	No	Yds	Avg	Lg	TD
Henry	215	1,059	4.9	99t	12
D. Lewis	155	517	3.3	36	1
Mariota	64	357	5.6	27	2
Davis	6	55	9.2	39	0

Fluellen			4	16	4.0	1	3	0
Sharpe			1	16	16.0	1		0
Jennings			1	2	2.0		2	0
Batson			1	1	1.0		1	0
Gabbert			6	0	0.0		1	0
Stocker			1	0	0.0		0	0
Team			454	2,023	4.5	99	_	15
Opponents			429	1,863	4.3	97		9
Opponents			423	1,003	4.5	31		9
RECEIVING			No	Yds	Avg	L	g	TD
C. Davis			65	891	13.7	5	1	4
D. Lewis			59	400	6.8	3	7	1
Taylor			37	466	12.6	5	5	1
Sharpe			26	316	12.2	2	8	2
J. Smith			20	258	12.9	61	t	3
Firkser			19	225	11.8	2	8	1
Stocker			15	165	11.0	3	1	2
Henry			15	99	6.6	2	1	0
Jennings			11	101	9.2	3	6	0
Pruitt			9	102	11.3	2	7	1
Batson			8	82	10.3	2	6	0
Walker			4	52	13.0	1	6	0
Matthews			3	11	3.7		4	0
Cruikshank			1	66	66.0	66	St	1
Mariota			1	21	21.0	2	1	0
Team			293	3,255	11.1	66	it	16
Opponents			337	3,719	11.0	75	it	21
INTERCEPTI	ONS		No	Yds	Avg	L		TD
Byard			4	1	0.3		1	0
Butler			3	90	30.0	56		1
Jackson			2	7	3.5		7	0
Brown			1	22	22.0	22		1
Vaccaro			1	0	0.0		0	0
Team			11	120	10.9	56	-	2
Opponents			12	219	18.3	5	4	1
PUNTING	No	Yds	Avg	n Net	ТВ	In	Lg	В
Kern	74	3483	47.	1 41.7	3	39	62	1
Team	75	3483	46.4	4 41.7	3	39	62	1
Opponents	71	3275	46.	1 39.4	12	27	68	0
PUNT RETU	PNS	No	FC	Yds	Avg	L	a	TD
Jackson	VIVO	16	9	148	9.3	2		0
Jackson		10	9	140	9.3	2	U	U

Opponents 7	71 3275	46.1	39.4	12	27 68	0
PUNT RETURN	S No	FC	Yds	Avg	Lg	TD
Jackson	16	9	148	9.3	26	0
Matthews	4	0	38	9.5	18	0
Williams	4	1	47	11.8	38	0
Batson	3	1	4	1.3	5	0
Team	27	11	237	8.8	38	0
Opponents	33	16	296	9.0	51	0
KICKOFF RETU	JRNS	No	Yds	Avg	Lg	TD
Jennings		22	698	31.7	94t	1
Cruikshank		1	39	39.0	39	0
Team		23	737	32.0	94t	1
Opponents		25	696	27.8	102t	1

Opponents	23	030	21.0	1021	
FIELD GOALS	1-19	20-29	30-39	40-49	50+
Succop	0/0	5/6	13/13	5/7	3/4
Team	0/0	5/6	13/13	5/7	3/4
Opponents	0/0	6/6	8/9	8/8	4/6

TEAM/Succop: (47G,53G)(42G,31G)(39G,48N,36G,28G)(42G, 33G)(25G,54G,39G,50G)()(28G,33G,51N)(28N)(33G, 31G) (42G)(31G)(24G,33G)(33G)(48N,22G)(42G,33G) (38G) **OPP:** (27G,30G)(54N,34G)(46G,38G)(27G,30G,37G) (40G,46G)()(29G,28G)(38N)(52G,52N)(22G)(43G,47G) (54G,34G,43G,39G,39G)()()(50G,40G,46G)(53G,25G)

Casey 7, Brown 6, Landry 4.5, Woodyard 4.5, Ryan 4, Correa 3.5, Byard 2, Vaccaro 2, Finch 1.5, Orakpo 1.5, Butler 1, Johnson 1, D. Morgan 0.5 Titans 39, Opponents 47

 TACKLES (Solo-Assists-Total)

 Woodyard
 (124-85-39), Brown (107-76-31), Byard (96-64-32), Ryan (85-54-31), Casey (72-46-26), Vaccaro (70-45-25), Jackson (69-62-7), Evans (63-42-21), Butler

 (56-49-7), Landry (46-26-20), Orakpo (40-24-16), Jones (39-19-20), Morgan (37-25-12), Lewis (28-19-9), Correa (27-17-10), Johnson (25-16-9), Finch (22-16-6), Sims (21-15-6), Logan (16-8-8), Compton (11-7-4), Bates (6-3-3), Kilgo (5-3-2), Dickerson (3-2-1), Cruikshank (2-2-0), Wallace (1-0-1)

PASSING	Att	Cmp	Pct	Yards	Yds/Att	TD	Int	Lg	Sk/Yds	Rating
Mariota	331	228	68.9	2,528	7.64	11	8	61t	42/243	92.3
Gabbert	101	61	60.4	626	6.20	4	4	35	5/37	74.9
Henry	3	2	66.7	14	4.67	0	0	8	0/0	77.1
Byard	1	1	100.0	66	66.00	1	0	66t	0/0	158.3
Jennings	1	1	100.0	21	21.00	0	0	21	0/0	118.8
Team	437	293	67.0	3,255	7.45	16	12	66t	47/280	89.8
Opponents	533	337	63.2	3,719	6.98	21	11	75t	39/248	88.4

USUAL STARTING LINEUP

	,	USUA	_ 31/	CIVITING	LINEUL
FFENS	SE				
'R	Corey I	Davis ((84)		

ΤE Jonnu Smith (81) LT Taylor Lewan (77) Quinton Spain (67) C RG Ben Jones (60) Josh Kline (64) RT Jack Conklin (78) ΤE Luke Stocker (88) WR Tajaé Sharpe (19) QB Marcus Mariota (8) RB Derrick Henry (22)

DEFENSE

OI

DaQuan Jones (90) Austin Johnson (94) Jurrell Casey (99) NT DT Derrick Morgan (91) OLB ILB ILB Wesley Woodyard (59) Jayon Brown (55)/Rashaan Evans (54) OLB Brian Orakpo (98) СВ Logan Ryan (26)/Adoree' Jackson (25) SS Kenny Vaccaro (24) FS Kevin Byard (31) СВ Malcolm Butler (21)

SPECIALISTS

Ryan Succop (4) Brett Kern (6) PR Adoree' Jackson (25) Darius Jennings (15)

Pro Bowl All-Pro

GM: Jon Robinson; Head Coach: Mike Vrabel Asst. Coaches: Matt LaFleur (off. coordinator), Dean Pees (def. coordinator), Craig Aukerman (ST), Brian Bell (strength and conditioning assist.), Scott Booker (def. assist.), Shane Bowen (OLB), Keith Carter (OL), Kerry Coombs (secondary), Ryan Crow (def. assist.), Tony Dews (RB), Matt Edwards (assist. ST), Chandler Henley (quality control), Tom Kanavy (strength and conditioning), Tyrone McKenzie (ILB), Rob Moore (WR), Pat O'Hara (QB), Matt Pees (quality control), Taylor Porter (strength and conditioning assist.), Arthur Smith (TE), Luke Steckel (off. assist.), Mike Sullivan (off. assist.), Terrell Williams (DL)

AMERICAN FOOTBALL CONFERENCE STANDINGS

AFC EAST	VV			FUL
New England	11	5	0	.688
Miami	7	9	0	.438
Buffalo	6	10	0	.375
New York Jets	4	12	0	.250
AFC NORTH	W	L	Т	Pct
Baltimore	10	6	0	.625
Pittsburgh	9	6	1	.594
Cleveland	7	8	1	.469
Cincinnati	6	10	0	.375
AFC SOUTH	W	L	Т	Pct
Houston	11	5	0	.688
* Indianapolis	10	6	0	.625
Tennessee	9	7	0	.563
Jacksonville	5	11	0	.313
AFC WEST	W	L	Т	Pct
Kansas City	12	4	0	.750
 Los Angeles Charge 	rs 12	4	0	.750
Denver	6	10	0	.375
Oakland	4	12	0	.250

NATIONAL FOOTBALL CONFERENCE STANDINGS

NFC EAST	W	L	Т	Pct
Dallas	10	6	0	.625
* Philadelphia	9	7	0	.563
Washington	7	9	0	.438
New York Giants	5	11	0	.313
NFC NORTH	W	L	Т	Pct
Chicago	12	4	0	.750
Minnesota	8	7	1	.531
Green Bay	6	9	1	.406
Detroit	6	10	0	.375
NFC SOUTH	W	L	Т	Pct
New Orleans	13	3	0	.813
Atlanta	7	9	0	.438
Carolina	7	9	0	.438
Tampa Bay	5	11	0	.313
NFC WEST	W	L	Т	Pct
Los Angeles Rams	13	3	0	.813
* Seattle	10	6	0	.625
San Francisco	4	12	0	.250
Arizona	3	13	0	.188
+ 14/11 0 1 C DI				

* Wild Card for Plavoffs

2017 SEASON (9-7 REGULAR SEASON, 1-1 PLAYOFFS) · 2ND PLACE AFC SOUTH

DATE	OPPONENT	SCORE	W/L	ATT
Sep. 10	OAKLAND	16-26	L	69,089
Sep. 17	at Jacksonville	37-16	W	61,709
Sep. 24	SEATTLE	33-27	W	69,127
Oct. 1	at Houston	14-57	L	71,804
Oct. 8	at Miami	10-16	L	65,135
Oct. 16	INDIANAPOLIS	36-22	W	63,888
Oct. 22	at Cleveland	12-9*	W	59,061
Nov. 5	BALTIMORE	23-20	W	67,322
Nov. 12	CINCINNATI	24-20	W	67,432
Nov. 16	at Pittsburgh	17-40	L	60,703
Nov. 26	at Indianapolis	20-16	W	62,207
Dec. 3	HOUSTON	24-13	W	62,758
Dec. 10	at Arizona	7-12	L	64,153
Dec. 17	at San Francisco	23-25	L	70,133
Dec. 24	L.A. RAMS	23-27	L	60,097
Dec. 31	JACKSONVILLE	15-10	W	65,501
Jan. 6	at Kansas City	22-21	W	73,319
Jan. 13	at New England	14-35	L	65,878

* Overtime

	TITANS	OPP
Total First Downs	290	323
Rushing	97	68
Passing	157	231
Penalty	36	24
3rd Down: Made/Att	71/202	78/214
3rd Down Pct.	35.1	36.4
4th Down: Made/Att	5/10	10/16
4th Down Pct.	50.0	62.5
Possession Avg.	29:51	30:09
Total Net Yards	5024	5248
Avg. Per Game	314.0	328.0
Total Plays	974	1046
Avg. Per Play	5.2	5.0
Net Yards Rushing	1833	1420
Avg. Per Game	114.6	88.8
Total Rushes	443	398
Net Yards Passing	3191	3828
Avg. Per Game	199.4	239.3
Sacked/Yards Lost	35/203	43/272
Gross Yards	3394	4100
Att./Completions	496/306	605/369
Completion Pct.	61.7	61.0
Had Intercepted	17	12
Punts/Average	75/49.7	75/48.2
Net Punting Avg.	75/44.6	75/42.8
Penalties/Yards	85/785	119/942
Fumbles/Ball Lost	10/8	23/9
Touchdowns	33	36
Rushing	18	5
Passing	14	27
Returns	1	4

BY PERIODS	1	2	3	4	ОТ	PTS
Team	52	103	91	85	3	334
Opponents	71	98	49	138	0	356

SCORING	TD	RU	PA	RT	PAT	FG	s	TP
Succop	0	0	0	0	31/33	35/42	0	136
Murray	7	6	1	0			0	42
Henry	6	5	1	0			0	36
Mariota	5	5	0	0			0	30
Matthews	4	0	4	0			0	24
Walker	4	1	3	0			0	24
J. Smith	2	0	2	0			0	12
Decker	1	0	1	0			0	6
Fowler	1	1	0	0			0	6
Supernaw	1	0	1	0			0	6
Taylor	1	0	1	0			0	6
Woodyard	1	0	0	1			0	6
Team	33	18	14	1	31/33	35/42	0	334
Opponents	36	5	27	4	29/34	37/41	0	356

2-Pt Conversions: TM 0-0. OPP 0-2

FUM/Lost: Cassel 2/2, Walker 2/2, Mariota 2/1, Davis 1/1, Jackson 1/1, Murray 1/1, Henry 1/0

RUSHING	No	Yds	Avg	Lg	TD
Henry	176	744	4.2	75t	5
Murray	184	659	3.6	75t	6
Mariota	60	312	5.2	34t	5
Jackson	5	55	11.0	20	0
Taylor	8	43	5.4	17	0

			1	,				***
Fluellen			4	21	5.3	10)	0
Fowler			2	4	2.0	3		1
Weems			1	0	0.0	()	0
Walker			2	-2	-1.0	1	t	1
Matthews			1	-3	-3.0	-:	3	0
Team			443	1833	4.1	75	t	18
Opponents			398	1420	3.6	34	4	5
RECEIVING			No	Yds	Avg	Lg		TD
Walker			74	807	10.9	42	2	3
Decker			54	563	10.4	29	9	1
Matthews			53	795	15.0	75	t	4
Murray			39	266	6.8	18	3	1
Davis			34	375	11.0	37	7	0
J. Smith			18	157	8.7	32	t	2
Taylor			16	231	14.4	53		1
Henry			11	136	12.4	66		1
Supernaw			4	39	9.8	20	-	1
Stocker			1	12	12.0	1:	_	0
Douglas			1	8	8.0		3	0
Weems			1	5	5.0		5	0
Team			306	3394	11.1	75	-	14
Opponents			369	4100	11.1	80	t	27
INTERCEPTION	ONS		No	Yds	Avg	Lg		TD
Byard			8	130	16.3	33		0
T. Smith			1	14	14.0	14		0
Searcy			1	8	8.0		3	0
Riley			1	2	2.0		2	0
Sims			1	0	0.0)	0
Team			12	154	12.8	3		0
Opponents			17	262	15.4	4	I	2
PUNTING	No	Yds	۸۷۰	Net	тв	In	La	ь
Kern	75	3728	Avg 49.7		5	28	<u>Lg</u> 74	<u>B</u> 0
I/CIII	10	3120	49.7	44.0	ິ	20	14	

Kelli	75	3120	49.7	44.0	5	20	74	U
Team	75	3728	49.7	44.6	5	28	74	0
Opponents	75	3617	48.2	42.8	5	21	64	0
PUNT RETUR	RNS	No	FC	Yds	Avg	Lg	3	TD
Jackson		34	9	290	8.5	46	3	0
Weems		2	0	15	7.5	13	3	0
Team		36	9	305	8.5	46	3	0
Opponents		41	9	286	7.0	23	3	0
KICKOFF RE	TUR	NS	No	Yds	Avg	Lg	1	TD
Jackson			25	578	23.1	57	7	0
Weems			2	18	9.0	18	3	0
Decker			1	22	22.0	22	2	0
Team			28	618	22.1	57	7	0
Opponents			32	750	23.4	60)	0

FIELD GOALS	1-19	20-29	30-39	40-49	50+
Succop	0/0	10/10	7/7	16/20	2/5
Team	0/0	10/10	7/7	16/20	2/5
Opponents	0/0	9/10	7/8	14/16	7/7

TEAM/Succop: (23G,26G,52G,52N) (40G,41G,26G) (24G,37G,47G,35G) () (45G)(48G,32G,40G,48G,23G) (43G,23G,46G,53N,47G) (48G) (48N,44G) (48B,44G)(29G,45G) (40N,43G) (58N) (40G,31G,50G) (25G,37G,45N,27G) (25G,39G,38G)

OPP: (20G,52G,52G,43G) (43G) () (50G,40G,33G) (41G) (36G,25G,52G)(31G,47G,54G) (30G,49G) () (41G,28G,50G,26G) (26G,28G,42G)(23G,48N,27N,42G) (47G,23G,40N,32G,35G) (38G,48G,28G,50G,48G,45G) (36N)

SACKS

Morgan 7.5, Orakpo 7, Casey 6, Woodyard 5, Walden 4, D. Jones 3.5, Williamson 3, Brown 1.5, Klug 1.5, Cyprien 1, A. Johnson 1, King 1, (group) 1 Titans 43, Opponents 35

TACKLES (Solo-Assists-Total)Woodyard (104-68-172), Williamson (70-55-125), Byard (64-23-87), Ryan (54-19-73), Casey (60-12-72), Jackson (58-9-23-07), Kyan (54-19-73), Casey (60-12-72), Jackson (58-9-67), Brown (42-25-67), Cyprien (46-19-65), Orakpo (39-21-60), Walden (29-15-44), Morgan (23-17-40), Jones (24-12-36), Sims (28-5-33), Johnson (20-12-32), Searcy (22-5-27), Williams (16-10-26), Klug (15-11-26), Riley (8-5-13), Smith (10-1-11), Dodd (7-4-11), McCain (7-4-11), King (3-1-4), Palmer (1-2-3)

PASSING	Att	Cmp	Pct	Yards	Yds/Att	TD	Int	Lg	Sk/Yds	Rating
Mariota	453	281	62.0	3232	7.13	13	15	75t	27/173	79.3
Cassel	42	25	59.5	162	3.86	1	2	17	8/30	55.9
Decker	1	0	0.0	0	0.00	0	0		0/0	39.6
Team	496	306	61.7	3394	6.84	14	17	75t	35/203	77.1
Opponents	605	369	61.0	4100	6.78	27	12	80t	43/272	87.8

USUAL STARTING LINEUP

OI I LINE	/ _
WR	Rishard Matthews (18)
TE	Delanie Walker (82)
LT	Taylor Lewan (77)
LG	Quinton Spain (67)
С	Ben Jones (60)
RG	Josh Kline (64)
RT	Jack Conklin (78)

TE Jonnu Smith (81) WR Corey Davis (84)/Eric Decker (87) QB Marcus Mariota (8)

DeMarco Murray (29)

DEFENSE

DE DaQuan Jones (90) NT Sylvester Williams (96) Jurrell Casey (99) Derrick Morgan (91) DT OLB Wesley Woodyard (59) II B Avery Williamson (54) Brian Orakpo (98) OLB Logan Ryan (26) SS Johnathan Cyprien (37)/Da'Norris Searcy (21) FS CB Kevin Byard (31) Adoree' Jackson (25)

SPECIALISTS

Ryan Succop (4) Brett Kern (6) KR/PR Adoree' Jackson (25) Brynden Trawick (41)

Pro Bowl All-Pro

GM: Jon Robinson; Head Coach: Mike Mularkey

Asst. Coaches: Dick LeBeau (asst. HC/def. coord.), Terry Robiskie (off. coord.), Craig Aukerman (asst. ST), Brandon Blaney (def. asst.), Sylvester Croom (RB), Nick Eason (DL), Russ Grimm (OL), Steve Hoffman (ST), Frisman Jackson (WR), Steve Jackson (asst. secondary), Tom Kanavy (asst. strength and cond.), Jason Michael (QB), Taylor Porter (strength and cond. asst.), Arthur Smith (TE), Lou Spanos (LB), Luke Steckel (asst. WR), Mike Sullivan (asst. OL), Deshea Townsend (secondary), Steve Watterson (asst. HC/ strength and cond.), Keith Willis (asst. DL)

AMERICAN FOOTBALL CONFERENCE STANDINGS

AFC EAST	W	L	Т	Pct
New England	13	3	0	.813
* Buffalo	9	7	0	.563
Miami	6	10	0	.375
New York Jets	5	11	0	.313
AFC NORTH	W	L	Т	Pct
Pittsburgh	13	3	0	.813
Baltimore	9	7	0	.563
Cincinnati	7	9	0	.438
Cleveland	0	16	0	.000
AFC SOUTH	W	L	Т	Pct
Jacksonville	10	6	0	.625
* Tennessee	9	7	0	.563
Indianapolis	4	12	0	.250
Houston	4	12	0	.250
AFC WEST	W	L	Т	Pct
Kansas City	10	6	0	.625
Los Angeles Chargers	9	7	0	.563
Oakland	6	10	0	.375
Denver	5	11	0	.313

NATIONAL FOOTBALL CONFERENCE STANDINGS

NFC EAST	w	L	Т	Pct
Philadelphia	13	3	0	.813
Dallas	9	7	0	.563
Washington	7	9	0	.438
New York Giants	3	13	0	.188
NFC NORTH	W	L	Т	Pct
Minnesota	13	3	0	.813
Detroit	9	7	0	.563
Green Bay	7	9	0	.438
Chicago	5	11	0	.313
NFC SOUTH	W	L	Т	Pct
New Orleans	11	5	0	.688
* Carolina	11	5	0	.688
* Atlanta	10	6	0	.625
Tampa Bay	5	11	0	.313
NFC WEST	W	L	Т	Pct
Los Angeles Rams	11	5	0	.688
Seattle	9	7	0	.563
Arizona	8	8	0	.500
San Francisco	6	10	0	.375
* Wild Card for Playof	fs			

Wild Card for Playoffs

2016 SEASON (9-7 REGULAR SEASON, O-O PLAYOFFS) · 2ND PLACE AFC SOUTH

DATE	OPPONENT	SCORE	W/L	ATT
Sep. 11	MINNESOTA	16-25	L	63,816
Sep. 18	at Detroit	16-15	W	58,466
Sep. 25	OAKLAND	10-17	L	62,370
Oct. 2	at Houston	20-27	L	71,815
Oct. 9	at Miami	30-17	W	64,425
Oct. 16	CLEVELAND	28-26	W	60,897
Oct. 23	INDIANAPOLIS	26-34	L	65,470
Oct. 27	JACKSONVILLE	36-22	W	61,619
Nov. 6	at San Diego	35-43	L	52,281
Nov. 13	GREEN BAY	47-25	W	69,116
Nov. 20	at Indianapolis	17-24	L	65,048
Nov. 27	at Chicago	27-21	W	59,494
Dec. 11	DENVER	13-10	W	68,780
Dec. 18	at Kansas City	19-17	W	68,084
Dec. 24	at Jacksonville	17-38	L	59,621
Jan. 1	HOUSTON	24-17	W	65,205

Total First Downs 322 3 Rushing 115 115 Passing 175 2 Penalty 32 32 3rd Down: Made/Att 100/217 77/2 3rd Down Pct. 46.1 36 4th Down: Made/Att 4/11 12/ 4th Down Pct. 36.4 54 Possession Avg. 30:32 29: Total Net Yards 5728 57 Avg. Per Game 358.0 357 Total Plays 1008 10 Avg. Per Play 5.7 5 Net Yards Rushing 2187 14 Avg. Per Game 136.7 38 Net Yards Passing 3541 43 Avg. Per Game 221.3 266 Sacked/Yards Lost 28/179 40/2 Gross Yards 3720 45 Att./Completions 504/307 635/3 Completion Pct. 60.9 61 Had Intercepted 11	PP
Rushing 115 Passing 175 2 Penalty 32 32 3rd Down: Made/Att 100/217 77/2 3rd Down Pct. 46.1 36 4th Down: Made/Att 4/11 12/2 Possession Avg. 30:32 29: Total Net Yards 5728 57 Avg. Per Game 136.7 5 Avg. Per Game 136.7 86 Avg. Per Game 136.7 86 Net Yards Passing 3541 43 Avg. Per Game 221.3 266 Sacked/Yards Lost 28/179 40/2 Gross Yards 3720 45 Att./Completions 504/307	
Passing 175 2 Penalty 32 3 Penalty 32 77/2 3rd Down: Made/Att 100/217 77/2 3rd Down Pct. 46.1 36 4th Down: Made/Att 4/11 12/2 4th Down Pct. 36.4 52 Possession Avg. 30:32 29: Total Net Yards 5728 57 Avg. Per Game 358.0 357 Total Plays 1008 10 Avg. Per Game 2187 14 Avg. Per Game 136.7 86 Total Rushes 476 3 Net Yards Passing 3541 43 Avg. Per Game 221.3 266 Sacked/Yards Lost 28/179 40/2 Gross Yards 3720 45 Att./Completions 504/307 635/3 Completion Pct. 60.9 61 Had Intercepted 11 11	24
Penalty 32 3rd Down: Made/Att 100/217 77/2 3rd Down Pct. 46.1 36 4th Down: Made/Att 4/11 12/4 4th Down Pct. 36.4 5/2 Possession Avg. 30:32 29: Total Net Yards 5728 57 Avg. Per Game 358.0 357 Total Plays 1008 100 Avg. Per Play 5.7 5 Net Yards Rushing 2187 14 Avg. Per Game 136.7 86 Total Rushes 476 3 Net Yards Passing 3541 43 Avg. Per Game 221.3 266 Sacked/Yards Lost 28/179 40/2 Gross Yards 3720 45 Att./Completions 504/307 635/3 Completion Pct. 60.9 61 Had Intercepted 11 11	70
3rd Down: Made/Att 100/217 77/2 3rd Down Pct. 46.1 36 4th Down: Made/Att 4/11 12/2 4th Down Pct. 36.4 54 Possession Avg. 30:32 29: Total Net Yards 5728 57 Avg. Per Game 358.0 357 Total Plays 1008 10 Avg. Per Play 5.7 5 Net Yards Rushing 2187 14 Avg. Per Game 136.7 38 Total Rushes 476 3 Net Yards Passing 3541 43 Avg. Per Game 221.3 26 Sacked/Yards Lost 28/179 40/2 Gross Yards 3720 45 Att./Completions 504/307 635/3 Completion Pct. 60.9 61 Had Intercepted 11 11	27
3rd Down Pct. 46.1 36 4th Down: Made/Att 4/11 12/ 4th Down Pct. 36.4 54 Possession Avg. 30:32 29: Total Net Yards 5728 57 Avg. Per Game 358.0 357 Total Plays 1008 10 Avg. Per Play 5.7 5 Net Yards Rushing 2187 14 Avg. Per Game 136.7 86 Total Rushes 476 3 Net Yards Passing 3541 43 Avg. Per Game 221.3 266 Sacked/Yards Lost 28/179 40/2 Gross Yards 3720 45 Att./Completions 504/307 635/3 Completion Pct. 60.9 61 Had Intercepted 11 11	27
4th Down: Made/Att 4/11 12/4 4th Down Pct. 36.4 5/4 Possession Avg. 30:32 29: Total Net Yards 5728 57. Avg. Per Game 358.0 357. Total Plays 1008 100. Avg. Per Play 5.7 5 Net Yards Rushing 2187 14 Avg. Per Game 136.7 86 Total Rushes 476 3 Net Yards Passing 3541 43 Avg. Per Game 221.3 266 Sacked/Yards Lost 28/179 40/2 Gross Yards 3720 45 Att./Completions 504/307 635/3 Completion Pct. 60.9 61 Had Intercepted 11 11	
4th Down Pct. 36.4 54 Possession Avg. 30:32 29: Total Net Yards 5728 57 Avg. Per Game 358.0 357 Total Plays 1008 10 Avg. Per Play 5.7 5 Net Yards Rushing 2187 14 Avg. Per Game 136.7 88 Total Rushes 476 3 Net Yards Passing 3541 43 Avg. Per Game 221.3 266 Sacked/Yards Lost 28/179 40/2 Gross Yards 3720 45 Att./Completions 504/307 635/3 Completion Pct. 60.9 61 Had Intercepted 11 11	6.7
Possession Avg. 30:32 29: Total Net Yards 5728 57 Avg. Per Game 358.0 357 Total Plays 1008 10 Avg. Per Play 5.7 5 Net Yards Rushing 2187 14 Avg. Per Game 136.7 86 Total Rushes 476 3 Net Yards Passing 3541 43 Avg. Per Game 221.3 268 Sacked/Yards Lost 28/179 40/2 Gross Yards 3720 45 Att./Completions 504/307 635/3 Completion Pct. 60.9 61 Had Intercepted 11 11	
Total Net Yards 5728 57. Avg. Per Game 358.0 357. Total Plays 1008 10 Avg. Per Play 5.7 5 Net Yards Rushing 2187 14 Avg. Per Game 136.7 86 Total Rushes 476 3 Net Yards Passing 3541 43 Avg. Per Game 221.3 266 Sacked/Yards Lost 28/179 40/2 Gross Yards 3720 45 Att./Completions 504/307 635/3 Completion Pct. 60.9 61 Had Intercepted 11 11	4.5
Avg. Per Game 358.0 357. Total Plays 1008 10 Avg. Per Play 5.7 5 Net Yards Rushing 2187 14 Avg. Per Game 136.7 8 Total Rushes 476 3 Net Yards Passing 3541 43 Avg. Per Game 221.3 26 Sacked/Yards Lost 28/179 40/2 Gross Yards 3720 45 Att./Completions 504/307 635/3 Completion Pct. 60.9 61 Had Intercepted 11 11	
Total Plays 1008 10 Avg. Per Play 5.7 5 Net Yards Rushing 2187 14 Avg. Per Game 136.7 86 Total Rushes 476 3 Net Yards Passing 3541 43 Avg. Per Game 221.3 265 Sacked/Yards Lost 28/179 40/2 Gross Yards 3720 45 Att./Completions 504/307 635/3 Completion Pct. 60.9 61 Had Intercepted 11	
Avg. Per Play 5.7 5.8 Net Yards Rushing 2187 14 Avg. Per Game 136.7 86 Total Rushes 476 3 Net Yards Passing 3541 43 Avg. Per Game 221.3 268 Sacked/Yards Lost 28/179 40/2 Gross Yards 3720 45 Att./Completions 504/307 635/3 Completion Pct. 60.9 61 Had Intercepted 11	
Net Yards Rushing 2187 14 Avg. Per Game 136.7 88 Total Rushes 476 3 Net Yards Passing 3541 43 Avg. Per Game 221.3 266 Sacked/Yards Lost 28/179 40/2 Gross Yards 3720 45 Att./Completions 504/307 635/3 Completion Pct. 60.9 61 Had Intercepted 11	31
Avg. Per Game 136.7 88 Total Rushes 476 3 Net Yards Passing 3541 43 Avg. Per Game 221.3 26 Sacked/Yards Lost 28/179 40/2 Gross Yards 3720 45 Att./Completions 504/307 635/3 Completion Pct. 60.9 61 Had Intercepted 11	5.5
Total Rushes 476 3 Net Yards Passing 3541 43 Avg. Per Game 221.3 265 Sacked/Yards Lost 28/179 40/2 Gross Yards 3720 45 Att./Completions 504/307 635/3 Completion Pct. 60.9 61 Had Intercepted 11	13
Net Yards Passing 3541 43 Avg. Per Game 221.3 266 Sacked/Yards Lost 28/179 40/2 Gross Yards 3720 45 Att./Completions 504/307 635/3 Completion Pct. 60.9 61 Had Intercepted 11	8.3
Avg. Per Game 221.3 268 Sacked/Yards Lost 28/179 40/2 Gross Yards 3720 45 Att./Completions 504/307 635/3 Completion Pct. 60.9 61 Had Intercepted 11	56
Sacked/Yards Lost 28/179 40/2 Gross Yards 3720 45 Att./Completions 504/307 635/3 Completion Pct. 60.9 61 Had Intercepted 11	07
Gross Yards 3720 45 Att./Completions 504/307 635/3 Completion Pct. 60.9 61 Had Intercepted 11	9.2
Att./Completions 504/307 635/3 Completion Pct. 60.9 61 Had Intercepted 11	78
Completion Pct. 60.9 61 Had Intercepted 11	85
Had Intercepted 11	88
	1.1
	12
Punts/Average 77/44.2 72/46	6.7
Net Punting Avg. 77/38.6 72/40	0.9
Penalties/Yards 110/1012 137/11	91
Fumbles/Ball Lost 17/7 12	2/6
Touchdowns 46	43
Rushing 16	10
Passing 29	25
Returns 1	8
BY PERIODS 1 2 3 4 OT PT	гs

Team		77	149	5	9 9	6	0	381
Opponents		97	95	7	5 11	1	0	378
SCORING	TD	RU	PA	RT	PAT	FG	S	TP
Succop	0	0	0	0	39/41	22/24	0	105
Murray	12	9	3	0			0	72
Matthews	9	0	9	0			0	54
Walker	7	0	7	0			0	42
Henry	5	5	0	0			0	30
Wright	3	0	3	0			0	18
Fasano	2	0	2	0			0	12
An. Johnson	2	0	2	0			0	12
Mariota	2	2	0	0			0	12
Sharpe	2	0	2	0			0	12
D. Jones	1	0	0	1			0	6
Lewan	1	0	1	0			0	6
Team	46	16	29	1	39/41	22/24	0	381
Opponents	43	10	25	8	35/40	27/32	1	378

2-Pt Conversions: TM 0-5, OPP 1-3

FUM/Lost: Mariota 9/5, Murray 3/1, Mariani 2/0, Cassel 1/0, Matthews 1/1, Walker 1/0

RUSHING	No	Yds	Avg	Lg	TD
Murray	293	1287	4.4	75t	9
Henry	110	490	4.5	22	5
Mariota	60	349	5.8	41	2
Andrews	2	15	7.5	9	0
Mariani	1	15	15.0	15	0
Wright	1	15	15.0	15	0
Walker	2	11	5.5	8	0
Cassel	4	3	0.8	3	0
Fowler	1	3	3.0	3	0
Sharpe	1	1	1.0	1	0
Blake	1	-2	-2.0	-2	0
Team	476	2187	4.6	75t	16
Opponents	356	1413	4.0	68t	10

RECEIVING	No	Yds	Avg	Lg	TD
Matthews	65	945	14.5	60	9
Walker	65	800	12.3	47	7
Murray	53	377	7.1	35	3
Sharpe	41	522	12.7	34t	2
Wright	29	416	14.3	48t	3
Douglas	15	210	14.0	35	0
Henry	13	137	10.5	29	0
An. Johnson	9	85	9.4	20	2
Fasano	8	83	10.4	17	2
Supernaw	4	62	15.5	30	0
Amaro	3	59	19.7	26	0
Fowler	1	14	14.0	14	0
Lewan	1	10	10.0	10t	1_
Team	307	3720	12.1	60	29
Opponents	388	4585	11.8	58	25
INTERCEPTIONS	No	Yds	Avg	Lg	TD
Cox	3	3	1.0	3	0

INTERCEPTIONS	No	Yds	Avg	Lg	TD
Cox	3	3	1.0	3	0
McCain	2	33	16.5	33	0
McCourty	2	7	3.5	6	0
Woodyard	1	21	21.0	21	0
Stafford	1	4	4.0	4	0
Searcy	1	0	0.0	0	0
Sims	1	0	0.0	0	0
Williamson	1	0	0.0	0	0
Team	12	68	5.7	33	0
Opponents	11	203	18.5	77t	3

PUNTING	No	Yds	Avg	Net	TB	ln	Lg	В
Kern	77	3402	44.2	38.6	4	32	71	0
Team	77	3402	44.2	38.6	4	32	71	0
Opponents	72	3360	46.7	40.9	9	22	72	0

FC Yds Avg

Mariani	29	22	235	8.1	18	0
Blake	1	0	1	1.0	1	0
Team	30	22	236	7.9	18	0
Opponents	36	27	347	9.6	74t	2
KICKOFF RET	URNS	No	Yds	Avg	Lg	TD
Mariani		26	560	21.5	37	0
Andrews		4	37	9.3	17	0
Wright		3	32	10.7	15	0
Team		33	629	19.1	37	0
Opponents		21	462	22.0	61	0

Орронения		702		٠.	•
FIELD GOALS	1-19	20-29	30-39	40-49	50+
Succop	1/1	4/4	6/6	8/8	3/5
Team	1/1	4/4	6/6	8/8	3/5
Opponents	0/0	7/7	9/10	6/9	5/6

TEAM/Succop: (28G) (51N,46G) (34G) (48G,26G) (40G) (58N)

(48G,446) (32G,22G,33G) () (51G,23G) (47G) (19G,31G) (53G,41G) (39G,53G) (42G) (35G) (29G,37N,56N,50G,33G,45G,30G) (42G,27G) (52G,27G) (52G,38G) (42G) (42G,37G) (28G,33G) () (32G,23G,36G) (29G,38G) (42N,49G) () (34G) (34G) (29G,48G,56G,50G) (45N,26G)

SACKS
Orakpo 10.5, Morgan 9, Casey 5, Spence 3, Williamson 2, Woodyard 2, D. Jones 1.5, Klug 1.5, Byard 1, Dodd 1, Stafford 1, Wallace 1, (team) 1, Au. Johnson 0.5

Titans 40, Opponents 28

PUNT RETURNS No

TACKLES (Solo-Assists-Total)
Williamson (76-73-149), Woodyard (52-36-88), Spence (41-36-77), McCourty (56-8-64), Byard (42-21-63), Stafford (42-16-58), Orakpo (40-15-55), Searcy (39-12-51), Casey (38-13-51), Morgan (29-21-50), R. Johnson (33-15-48), McCain (37-7-44), Blake gan (29-21-50), K. Johnson (33-15-48), McCalli (37-7-44), Blake (32-5-37), Cox (33-3-36), Jones (18-11-29), Klug (14-11-25), Sims (17-1-18), Woods (11-6-17), Bass (8-8-16), Au. Johnson (13-2-15), Wallace (9-6-15), Blackson (7-7-14), Dodd (6-3-9), Palmer (2-0-2), An. Woods (2-0-2), Abdesmad (1-0-1), Reed (1-0-1), Team (1-0-1) Team Totals: 700-336-1.036

USUAL STARTING LINEUP OFFENSE

J <u>L</u>
Rishard Matthews (18)
Delanie Walker (82)
Taylor Lewan (77)
Quinton Spain (67)
Ben Jones (60)
Josh Kline (64)
Jack Conklin (78)
Anthony Fasano (80)
Tajaé Sharpe (19)
Marcus Mariota (8)
DeMarco Murray (29)

DaQuan Jones (90)

DEFENSE

DE

NT Al Woods (96) Jurrell Casey (99) DT Derrick Morgan (91)/David Bass (51) OLB Wesley Woodyard (59)/Sean Spence (55) II B Avery Williamson (54)

Brian Orakpo (98) OLB Jason McCourty (30) SS FS Da'Norris Searcy (21)

Rashad Johnson (25)/Kevin Byard (31)/Daimion Stafford (24)

СВ Brice McCain (23)/Perrish Cox (20)

SPECIALISTS

AFC FACT

TD

Lg

Ryan Succop (4) Brett Kern (6) KR/PR Marc Mariani (87)

Pro Bowl All-Pro

GM: Jon Robinson; Head Coach: Mike Mularkey

Asst. Coaches: Dick LeBeau (asst. HC/def. coord.), Terry Robiskie (off. coord.), Bobby April (ST coord.*), Brandon Blaney (def. asst.), Bob Bratkowski (WR), Sylvester Croom (RB), Nick Eason (DL), Russ Grimm (OL), Steve Hoffman (ST asst.*), Steve Jackson (asst. secondary), Jason Michael (QB), Arthur Smith (TE), Lou Spanos (LB), Luke Steckel (off. asst.), Mike Sullivan (asst. OL), Deshea Townsend (secondary), Jason Tucker (asst. WR), Steve Watterson (asst. HC/strength and cond.), Keith Willis (asst. DL)

* April - special teams coordinator first four games; Hoffman - special teams assistant first four games, special teams coordinator final 12 games

AMERICAN FOOTBALL CONFERENCE STANDINGS

AFC EAST	w	L	T	Pct
New England	14	2	0	.875
* Miami	10	6	0	.625
Buffalo	7	9	0	.438
New York Jets	5	11	0	.313
AFC NORTH	W	L	Т	Pct
Pittsburgh	11	5	0	.688
Baltimore	8	8	0	.500
Cincinnati	6	9	1	.406
Cleveland	1	15	0	.063
AFC SOUTH	W	L	Т	Pct
Houston	9	7	0	.563
Tennessee	9	7	0	.563
Indianapolis	8	8	0	.500
Jacksonville	3	13	0	.188
AFC WEST	W	L	Т	Pct
Kansas City	12	4	0	.750
* Oakland	12	4	0	.750
Denver	9	7	0	.563
San Diego	5	11	0	.313

NATIONAL FOOTBALL CONFERENCE STANDINGS

NFC EAST Dallas New York Giants Washington Philadelphia NFC NORTH Green Bay Detroit Minnesota Chicago NFC SOUTH Atlanta Tampa Bay New Orleans Carolina NFC WEST Seattle Arizona Los Angeles	W 13 11 8 7 W 10 9 8 3 W 11 9 7 6 W 10 7 4	L 3 5 7 9 L 6 7 8 13 L 5 7 9 10 L 5 8 11 2 10 10 10 10 10 10 10 10 10 10 10 10 10	T 0 0 1 0 T 0 0 0 0 T 1 1 0 0 0 0	Pct .813 .688 .531 .438 Pct .625 .563 .500 .188 Pct .688 .563 .375 Pct .656 .438 .375 Pct
Los Angeles San Francisco	4 2	12 14	0	.250 .125

PASSING	Att	Cmp	Pct	Yards	Yds/Att	TD	Int	Lg	Sk/Yds	Rating
Mariota	451	276	3426	61.2	7.60	26	9	60	23/156	95.6
Cassel	51	30	284	58.8	5.57	2	2	50	5/23	71.0
Murray	2	1	10	50.0	5.00	1	0	10t	0/0	104.2
Team	504	307	3720	60.9	7.38	29	11	60	28/179	93.7
Opponents	635	388	4585	61.1	7.22	25	12	58	40/278	88.3

2015 SEASON (3 TH PLACE AFC SOUTH

DATE	OPPONENT	SCORE	W/L	ATT
Sep. 13	at Tampa Bay	W	42-14	63,945
Sep. 20	at Cleveland	L	14-28	67,431
Sep. 27	INDIANAPOLIS	L	33-35	65,920
Oct. 11	BUFFALO	L	13-14	65,670
Oct. 18	MIAMI	L	10-38	62,342
Oct. 25	ATLANTA	L	7-10	63,329
Nov. 1	at Houston	L	6-20	71,630
Nov. 8	at New Orleans	W	34-28*	73,075
Nov. 15	CAROLINA	L	10-27	63,591
Nov. 19	at Jacksonville	L	13-19	60,121
Nov. 29	OAKLAND	L	21-24	58,075
Dec. 6	JACKSONVILLE	W	42-39	57,355
Dec. 13	at New York Jets	L	8-30	78,160
Dec. 20	at New England	L	16-33	66,829
Dec. 27	HOUSTON	L	6-34	62,153
Jan. 3	at Indianapolis	L	24-30	65,733
* Overtime				
		TITAN	NS	OPP
Total First [Downs	2	98	317

	TITANS	OPP
Total First Downs	298	317
Rushing	66	101
Passing	195	192
Penalty	37	24
3rd Down: Made/Att	64/201	92/216
3rd Down Pct.	31.8	42.6
4th Down: Made/Att	7/15	4/12
4th Down Pct.	46.7	33.3
Possession Avg.	29:25	30:35
Total Net Yards	4988	5475
Avg. Per Game	311.8	342.2
Total Plays	976	1003
Avg. Per Play	5.1	5.5
Net Yards Rushing	1485	1797
Avg. Per Game	92.8	112.3
Total Rushes	371	462
Net Yards Passing	3503	3678
Avg. Per Game	218.9	229.9
Sacked/Yards Lost	54/390	39/271
Gross Yards	3893	3949
Att./Completions	551/342	502/319
Completion Pct.	62.1	63.5
Had Intercepted	17	11
Punts/Average	88/47.4	74/48.2
Net Punting Avg.	88/40.3	74/43.0
Penalties/Yards	93/779	112/982
Fumbles/Ball Lost	25/16	16/8
Touchdowns	37	51
Rushing	10	11
Passing	25	34
Returns	2	6
BY PERIODS 1 2	3 1	OT PTS

BY PERIODS		1	2		3	4 01	г	PTS
Team		67	71	8	4 7	1 (ŝ	299
Opponents		96	127	7	5 12	5 ()	423
COORING		ъ.,		ВТ	DAT		_	TD
SCORING	TD	RU	PA	RT	PAT	FG	S	TP
Succop	0	0	0	0	29/31	14/16	0	71
Walker	6	0	6	0			0	38
Green-Beckha		0	4	0			0	26
Andrews	3	3	0	0			0	18
Mariota	3	2	1	0			0	18
Wright	3	0	3	0			0	18
McCluster	2	1	1	0			0	14
Douglas	2	0	2	0			0	12
Fasano	2	0	2	0			0	12
Fowler	2	1	1	0			0	12
Sankey	2	1	1	0			0	12
Stevens	2	0	2	0			0	12
Cobb	1	1	0	0			0	6
Hunter	1	0	1	0			0	6
McBride	1	0	1	0			0	6
Mettenberger	1	1	0	0			0	6
Sensabaugh	1	0	0	1a			0	6
Woodyard	1	0	0	1b			0	6
Team	37	10	25	2	29/31	14/16	Ö	299
Opponents	51	11	34	6	48/50	23/27	0	423

2-Pt Conversions: Green-Beckham, McCluster, Walker, TM

FUM/Lost: Mariota 10/6, Mettenberger 4/2, Douglas 2/1, McCluster 2/2, Sankey 2/1, West(TM) 2/2, Andrews 1/1, Gallik 1/0, Supernaw 1/1

RUSHING	No	Yds	Avg	Lg	TD
Andrews	143	520	3.6	38	3
Mariota	34	252	7.4	87t	2
McCluster	55	247	4.5	44	1
Sankey	47	193	4.1	16	1
Cobb	52	146	2.8	12	1

Cobb		52 146	2.8	12	1 Team	Totals: 692	-382-1,074
PASSING	Att	Cmp	Pct	Yards	Yds/Att	TD	Int
Mariota	370	230	62.2	2818	7.62	19	10
Mettenberger	166	101	60.8	935	5.63	4	7
Tanney	14	10	71.4	99	7.07	1	0
Andrews	1	1	100.0	41	41.00	1	0
Team	551	342	62.1	3893	7.07	25	17
Opponents	502	319	63.5	3949	7.87	34	11

3-13 REGU	LAR	SEA	SON.	0-0	PLAY	YOFFS)	• 4T
West			16	51	3.2	12	0
Walker			1	36	36.0	36	0
Wright			5	17	3.4	13	Ö
Fowler			7	13	1.9	3	1
McBride			1	8	8.0	8	0
Mettenberger			9	8	0.9	5t	1
Douglas			1 371	-6 1485	-6.0	-6 87t	<u>0</u>
Team Opponents			462	1797	4.0 3.9	32	11
RECEIVING			No	Yds	Avg	Lg	TD
Walker			94	1088	11.6	61t	6
Douglas			36	411	11.4	51	2
Wright			36	408	11.3	52t	3
Green-Beckha	am		32	549	17.2	47t	4
McCluster			31 26	260	8.4	35	1 2
Fasano Hunter			26 22	289 264	11.1 12.0	33 29	1
Andrews			21	174	8.3	23	0
Sankey			14	139	9.9	30	1
Stevens			12	121	10.1	27	2
Fowler			5	44	8.8	19	1
Coffman			4	42	10.5	16	0
Supernaw			3	32	10.7	16	0
Turzilli			2	25	12.5	18	0
McBride			2	8	4.0	7	1
Mariota			1	41	41.0	41t	1
Cobb			1	-2	-2.0	-2	0
Team			342	3893	11.4	61t	25
Opponents			319	3949	12.4	69t	34
INTERCEPTION	ONS		No	Yds	Avg	Lg	TD
Brown			2	45	22.5	45	0
Sensabaugh			2	42	21.0	26t	1
Griffin			1 1	29	29.0 27.0	29 27	0
Cox Bass			1	27 8	8.0	8	0
Mount			1	8	8.0	8	0
Searcy			1	5	5.0	5	0
Webb			1	0	0.0	0	0
Williamson			1	Ö	0.0	Ö	Ö
Team			11	164	14.9	45	1
Opponents			17	263	15.5	69t	3
PUNTING	No	Yds	Avg			In Lg	В
Kern	88	4175	47.4			34 61	0_
Team	88	4175	47.4			34 61	0
Opponents	74	3568	48.2	43.0	4	24 65	0
PUNT RETUR	RNS	No	FC	Yds	Avg	Lg	TD
McCluster		24	15	217	9.0	37	0
Douglas		11	2	73	6.6	18	0
Cox		3 38	0 17	17 307	5.7	9 37	0
Team Opponents		30 47	23	605	8.1 12.9	78t	0 1
KICKOEE BE	THEN	ie.	No	Yds	Ava	l a	TD
McCluster	IUKN	J	13	285	Avg 21.9	Lg 32	
McBride			10	285 190	19.0	32 31	0
Sankey			9	190	21.3	34	0
Andrews			1	132	13.0	13	0
Team			33	680	20.6	34	 0
Opponents			22	599	27.2	75	Ö
FIELD GOAL	s		1-19	20-29	30-39	40-49	50+
Succon			0/0	3/3	3/3	7/7	1/3

TEAM/Succop: () () (38G,21G) (21G,41G) (37G) () (35G,44G) (51G,29G,55N) (45G) (47G,49G,53N) () () () (49G) () (49G) **OPP:** () () () () (30G) (27G,47N) (38G,24G) (46B) (48G, 19G) (31G,32G,20G,36G) (24G) ()(53N,47G,27G,42G) (43G, 48N, 38G, 42G, 32G) (22G, 36G) (49G, 52G, 35G)

1/1

6/6

9/9

6/9

1/3

1/2

SACKS

Succop Team

Opponents

Casey 7, Orakpo 7, Woodyard 5, Morgan 4.5, Klug 4, Williamson 3.5, Blackson 2.5, Bass 1.5, Griffin 1, Stafford 1, Tavai 1, Brown 0.5, Searcy 0.5 Titans 39, Opponents 54

TACKLES (Solo-Assists-Total)

Williamson (79-58-137), Woodyard (70-40-110), Griffin (67-34-Williamson (79-58-137), Woodyard (70-40-110), Griffin (67-34-101), Brown (65-33-98), Casey (48-38-86), Jones (45-22-67), Orakpo (44-20-64), Sensabaugh (42-16-58), Searcy (41-13-54), Bass (23-19-42), Morgan (20-14-34), Cox (26-5-31), Woods (14-17-31), Klug (13-13-26), Webb (20-2-22), Stafford (16-4-20), Blackson (10-9-19), Hill (7-12-19), Wreh-Wilson (16-1-17), McCourty (10-6-16), Riggs (6-0-6), Huff (5-1-6), Pitoitua (2-2-4), Tavai (2-1-3), Martin (1-2-3), Johnson (1-1-2), Mount (0-1-1)

USUAI	STARTING	LINEUP

OFFENSE Harry Douglas (83)

Delanie Walker (82) ΤE Taylor Lewan (77) Byron Bell (76)/Quinton Spain (60) Brian Schwenke (62)/Andy Gallik (69) LG RG Chance Warmack (70) Jeremiah Poutasi (73)/Byron Bell (76) RT Craig Stevens (88)/Anthony Fasano (80) ΤE

WR Kendall Wright (13) QB Marcus Mariota (8) RB Antonio Andrews (26)

DEFENSE

WR

DE DaQuan Jones (90)

Al Woods (96)/Sammie Hill (94)

Jurrell Casey (99)
Derrick Morgan (91)/David Bass (51) DT OLB

Wesley Woodyard (59) Avery Williamson (54) Brian Orakpo (98) ILB OLB Perrish Cox (29)

SS Da'Norris Searcy (21) Michael Griffin (33) FS Coty Sensabaugh (24)

SPECIALISTS

Ryan Succop (8) Brett Kern (6) KR/PR Dexter McCluster (22)

Pro Bowl All-Pro

GM: Ruston Webster: Head Coach: Ken Whisenhunt (first seven games), Mike Mularkey (final nine games)

Asst. Coaches: Dick LeBeau (asst. HC/def.), Ray Horton (def. coord.), Jason Michael (off. coord.), Steve Watterson (strength and cond.), Bob Bostad (OL), Steve Brown (asst. secondary), Louie Cioffi (secondary), Sylvester Croom (RB), Nick Eason (asst. DL), Steve Hoffman (ST asst.), Shawn Jefferson (WR), Nate Kaczor (ST), Cannon Matthews (qual. ctl. coord. - def.), John McNulty (QB), Mike Mularkey (TE*), Arthur Smith (asst. TE*), Giff Smith (DL), Lou Spanos (LB), Luke Steckel (off. asst.), Mike Sullivan (asst. OL), Jason Tucker (asst. WR)

* Mularkey - tight ends coach first seven games, head coach final nine games; Smith - assistant tight ends coach first seven games, tight ends coach final nine games

AMERICAN FOOTBALL CONFERENCE STANDINGS

AFC EAST	W	L	Т	Pct
New England	12	4	0	.750
New York Jets	10	6	0	.625
Buffalo	8	8	0	.500
Miami	6	10	0	.375
AFC NORTH	W	L	Т	Pct
Cincinnati	12	4	0	.750
* Pittsburgh	10	6	0	.625
Baltimore	5	11	0	.313
Cleveland	3	13	0	.188
AFC SOUTH	W	L	Т	Pct
Houston	9	7	0	.563
Indianapolis	8	8	0	.500
Jacksonville	5	11	0	.313
Tennessee	3	13	0	.188
AFC WEST	W	L	Т	Pct
Denver	12	4	0	.750
* Kansas City	11	5	0	.688
Oakland	7	9	0	.438
San Diego	1	12	Λ	2508

NATIONAL FOOTBALL CONFERENCE STANDINGS

Pct

w

Washington	9	7	0	.563
Philadelphia	7	9	0	.438
New York Giants	6	10	0	.375
Dallas	4	12	0	.250
NFC NORTH	W	L	Т	Pct
Minnesota	11	5	0	.688
* Green Bay	10	6	0	.625
Detroit	7	9	0	.438
Chicago	6	10	0	.375
NFC SOUTH	W	L	Т	Pct
Carolina	15	1	0	.938
Atlanta	8	8	0	.500
New Orleans	7	9	0	.438
Tampa Bay	6	10	0	.375
NFC WEST	W	L	Т	Pct
Arizona	13	3	0	.813
* Seattle	10	6	0	.625
St. Louis	7	9	0	.438
San Francisco	5	11	0	.3135

* Wild Card for Playoffs

NFC EAST

61t

57t

29

41t

61t

38/258

39/271

13/98

3/34

0/0 54/390 91.5 66.7

114.9 158.3 **85.5**

101.3

2014 SEASON (2-14 REGULAR SEASON, O-O PLAYOFFS) • 4TH PLACE AFC SOUTH

DATE	OPPONENT	SCORE	W/L	ATT
Sep. 7	at Kansas City	26-10	W	73,569
Sep. 14	DALLAS	10-26	L	69,143
Sep. 21	at Cincinnati	7-33	L	56,743
Sep. 28	at Indianapolis	17-41	L	64,757
Oct. 5	CLEVELAND	28-29	L	69,143
Oct. 12	JACKSONVILLE	16-14	W	69,143
Oct. 19	at Washington	17-19	L	75,227
Oct. 26	HOUSTON	16-30	L	69,143
Nov. 9	at Baltimore	7-21	L	70,914
Nov. 17	PITTSBURGH	24-27	L	69,143
Nov. 23	at Philadelphia	24-43	Ē	69,596
Nov. 30	at Houston	21-45	Ē	71,714
Dec. 7	NEW YORK GIANTS		Ē	69,143
Dec. 14	NEW YORK JETS	11-16	Ē	69,143
Dec. 18	at Jacksonville	13-21	Ĺ	61,202
Dec. 18	INDIANAPOLIS	10-27	Ĺ	
Dec. 20	INDIANAPOLIS	10-27		69,143
		TITAN		OPP
Total First I		25		357
Rushing		7:		119
Passing		15		211
Penalty	,	2	4	27
	vn: Made/Att	59/19	6	94/227
3rd Dov	vn Pct.	30.	1	41.4
4th Dov	vn: Made/Att	6/1	7	5/11
4th Dov	vn Pct.	35.	3	45.5
Possession	n Avg.	27:3	1	32:29
Total Net Ya	ards	485	9	5968
Avg. Pe	er Game	303.	7	373.0
Total PI	ays	91	9	1099
Avg. Pe	er Play	5.3	3	5.4
Net Yards F	Rushing	144	7	2195
Avg. Pe	er Game	90.	4	137.2
Total R	ushes	35	6	515
Net Yards F		341		3773
	er Game	213.		235.8
	/Yards Lost	50/32		39/222
Gross \		373		3995
	mpletions	513/29		545/347
	etion Pct.	58.		63.7
	ercepted	1		12
Punts/Aver		89/46.		73/46.0
Net Punting		89/40.		73/41.2
Penalties/Y		111/96		93/731
Fumbles/Ba		23/1		7/4
Touchdown		23/1		48
Rushin			6	17
Passing		2		28
Returns			2	3
		•	_	
BY PERIOD	OS 1 2	3	4	OT PTS

DI FERIODS					J .	+ 0		FIJ
Team		40	94	7	3 4	7 ()	254
Opponents		105	110	9	7 12	6 ()	438
SCORING	TD	RU	PA	RT	PAT	FG	S	TP
Succop	0	0	0	0	27/27	19/22	0	84
Wright	6	0	6	0			0	36
Walker	4	0	4	0			0	24
Hunter	3	0	3	0			0	18
Greene	2	2	0	0			0	12
Sankey	2	2	0	0			0	12
L. Washington	2	0	2	0			0	12
N. Washington	2	0	2	0			0	12
Battle	1	1	0	0			0	6
Coffman	1	0	1	0			0	6
Hagan	1	0	1	0			0	6
Huff	1	0	0	1b			0	6
Locker	1	1	0	0			0	6
McCluster	1	0	1	0			0	6
McCourty	1	0	0	1a			0	6
Team	28	6	20	2	27/27	19/22	1	254
Opponents	48	17	28	3	47/47	33/39	2	438

2-Pt Conversions: TM 0-1, OPP 0-1

FUM/Lost: Mettenberger 4/2, Locker 3/1, L. Washington 3/1, Whitehurst 3/0, Sankey 2/2, Spencer 2/0, Walker 2/0, Greene 1/1, McCluster 1/1, Schwenke 1/1, Wright 1/1

RUSHING	No	Yds	Avg	Lg	TD
Sankey	152	569	3.7	22	2
Greene	94	392	4.2	52	2
Locker	22	142	6.5	29	1
McCluster	40	131	3.3	16	0
Whitehurst	20	90	4.5	23	0
L. Washington	13	57	4.4	16	0
Wright	4	54	13.5	38	0
Battle	5	9	1.8	5	1
Mettenberger	5	4	0.8	8	0

· ·							,			
PASSING	Att	Cmp	Pct	Yards	Yds/Att	TD	Int	Lg	Sk/Yds	Rating
Whitehurst	185	105	56.8	1,236	7.17	7	2	75t	18/103	87.4
Mettenberger	179	107	59.8	1,412	7.89	8	7	80t	18/138	83.4
Locker	146	86	58.9	993	6.80	5	7	61t	14/85	70.9
Palmer	3	1	33.3	7	2.33	0	0	7	0/0	42.4
Team	513	299	58.3	3,738	7.29	20	16	80t	50/326	81.0
Opponents	545	347	63.7	3,995	7.33	28	12	80	39/222	93.6

L 14 KLOO	14.11	JER	JUIL	, , ,	F LA	10113	
Palmer			1	-1	-1.0	-1	0
Team			356	1447	4.1	52	6
Opponents			515	2195	4.3	62t	17
оррононю							• • •
RECEIVING			No	Yds	Avg	Lg	TD
Walker			63	890	14.1	68	4
Wright			57	715	12.5	48	6
N. Washingto	n		40	647	16.2	80t	2
Hunter			28	498	17.8	75t	3
McCluster			26	197	7.6	25	1
L. Washingtor	า		22	159	7.2	25	2
Hagan			19	254	13.4	38t	1
Sankey			18	133	7.4	18	0
Coffman			6	64	10.7	18	1
Durham			6	54	9.0	14	0
Battle			5	28	5.6	12	0
Stevens			2	26	13.0	20	0
Thompson			2	24	12.0	13	0
Andrews			2	11	5.5	6	0
Greene			1	13	13.0	13	0
Klug			1	9	9.0	9	0
Schwenke			1	6	6.0	6	0
Whitehurst			0	10		10	0
Team			299	3738	12.5	80t	20
Opponents			347	3995	11.5	80	28
INTERCEPTI	ONS		No	Yds	Avg	Lg	TD
McCourty			3	0	0.0	0	0
Woodyard			2	20	10.0	13	0
Griffin			2	12	6.0	12	0
Wreh-Wilson			1	34	34.0	34	0
Stafford			1	33	33.0	33	0
Huff			1	23	23.0	23t	1
Ghee			1	0	0.0	0	0
Wilson			1	0	0.0	0	0
Team			12	122	10.2	34	1
Opponents			16	214	13.4	67	1
PUNTING	No	Yds	Avg	y Net	TB	In L	g B
Kern	88	4118	46.8			28 7	
Team	89	4118	46.3			28 7	
Opponents	73	3356	46.0	41.2	7	26 6	9 0
PUNT RETUR	RNS	No	FC	Yds	Avg	Lg	TD
McCluster		22	14	155	7.0	48	0
L. Washingtor	า	7	4	47	6.7	10	0
Griffin		1	0	5	5.0	5	0
Team		30	18	207	6.9	48	0
Opponents		43	25	350	8.1	30	0
KICKOFF RE		NS .	No	Yds	Avg	Lg	TD
L. Washingtor	า		31	738	23.8	52	0
Sankey			7	198	28.3	42	0
Andrews			5	110	22.0	27	0
Battle			2	43	21.5	22	0
Klug			2	32	16.0	20	0
Martin			1	0	0.0	0	0
Team			48	1121	23.4	52	0
Opponents			31	855	27.6	107t	1
	_						
FIELD GOAL	8	1		20-29	30-39	40-49	<u>50+</u>
Succop			0/0	5/5	7/7	5/8	2/2
Team			0/0	5/5	7/7	5/8	2/2
Opponents			1/1	9/9	12/12	7/11	4/6

Titans/Succop: (36G,31G,46G,47G) (47G) (40N,44N) (36G) () (25G,21G,42G) (36G) (35G) () (20G) (20G) () (42N) (40G 33G,51G) (50G,23G) (31G)

OPP: (35G,48N) (48G,44G,51G,48G) (29G) (31G,30G) (38G,42G) (55B)(31G,31G,27G,22G) (30G,29G,49G) () (49G,23G) (36G,26G,49N,35G,30G,50G) (37G,43B) (20G,19G,36G,52G,42G) (53N,51G) () (23G,46N,26G)

Morgan 6.5, Casey 5, Griffin 3, Hill 3, Williamson 3, Woodyard 2.5, Klug 2, Phillips TM 2, Pitoitua 2, Wimbley 2, Groves 1, Huff 1, D. Jones 1, Pollard 1, Sensabaugh 1, Stafford 1, Wilson 1, Woods 1

Titans 39, Opponents 50

TACKLES (Solo-Assists-Total)

Woodyard (66-68-134), Griffin (83-32-115), Williamson (55-52-107), Casey (58-28-86), McCourty (77-8-85), Morgan (52-30-82), Wilson (49-16-65), Wreh-Wilson (47-10-57), Hill (30-17-47), Pitoitua (21-24-45), Sensabaugh (37-7-44), Wimbley (18-23-41), Stafford (24-9-33), Klug (21-10-31), Woods (14-17-31), Phillips (14-14-28), Martin (10-18-28), Pollard (22-4-26), Gooden (15-9-24), Groves (12-7-19), Huff (8-6-14), Jones (7-6-13), Harris (8-1-9), Moch (3-1-4), Ghee (3-0-3), Brown (1-0-1) Team Totals: 755-417-1,172

USUAL STARTING LINEUP

OFFE	NSE	
WR	Nate Washington (85)	
TE	Delanie Walker (82)	
LT	Taylor Lewan (77)	
LG	Andy Levitre (67)	

Brian Schwenke (62) С RG Chance Warmack (70) RT Michael Oher (72)

Craig Stevens (88)/Brett Brackett (87) Kendall Wright (13) TF WR

QB Zach Mettenberger (7) RB Bishop Sankey (20)

DEFENSE

Ropati Pitoitua (92) Sammie Hill (94) Jurrell Casey (99) NT DT OLB Derrick Morgan (91) ILB Wesley Woodyard (59) ILB Avery Williamson (54) Kamerion Wimbley (95) OLB СВ Blidi Wreh-Wilson (25) SS George Wilson (21) FS Michael Griffin (33) Jason McCourty (30) СВ

SPECIALISTS

Ryan Succop (8) Brett Kern (6) KR/PR Leon Washington (26)

Pro Bowl All-Pro

AEC EAST

NFC EAST

GM: Ruston Webster; Head Coach: Ken Whisenhunt Asst. Coaches: Ray Horton (def. coord.), Jason Michael (off. coord.), Bob Bostad (off. line), Steve Brown (asst. secondary), Louie Cioffi (secondary), Sylvester Croom (RB), Nick Eason (asst. DL), Steve Hoffman (ST asst.), Shawn Jefferson (WR), Nate Kaczor (ST), Cannon Matthews (qual. ctl. coord. - def.), John McNulty (QB), Mike Mularkey (TE), Kevin Patullo (asst. WR), Arthur Smith (asst. TE), Giff Smith (DL), Lou Spanos (LB), Luke Steckel (off. asst.), Mike Sullivan (asst. OL), Steve Watterson (strength and cond.)

AMERICAN FOOTBALL CONFERENCE STANDINGS

AFC EAST	VV	L		PCt
New England	12	4	0	.750
Buffalo	9	7	0	.563
Miami	8	8	0	.500
New York Jets	4	12	0	.250
AFC NORTH	W	L	Т	Pct
Pittsburgh	11	5	0	.688
 * Cincinnati 	10	5	1	.656
* Baltimore	10	6	0	.625
Cleveland	7	9	0	.438
AFC SOUTH	W	L	Т	Pct
Indianapolis	11	5	0	.688
Houston	9	7	0	.563
Jacksonville	3	13	0	.188
Tennessee	2	14	0	.125
AFC WEST	W	L	Т	Pct
Denver	12	4	0	.750
Kansas City	9	7	0	.563
San Diego	9	7	0	.563
Oakland	3	13	0	.188

NATIONAL FOOTBALL CONFERENCE STANDINGS

Pct

Dallas	12	4	0	.750
Philadelphia	10	6	0	.625
New York Giants	6	10	0	.375
Washington	4	12	0	.250
NFC NORTH	W	L	Т	Pct
Green Bay	12	4	0	.750
* Detroit	11	5	0	.688
Minnesota	7	9	0	.438
Chicago	5	11	0	.313
NFC SOUTH	W	L	Т	Pct
Carolina	7	8	1	.469
New Orleans	7	9	0	.438
Atlanta	6	10	0	.375
Tampa Bay	2	14	0	.125
NFC WEST	W	L	Т	Pct
Seattle	12	4	0	.750
* Arizona	11	5	0	.688
San Francisco	8	8	0	.500
St. Louis	6	10	0	.375

2013 SEASON (7-9 REGULAR SEASON, 0-0 PLAYOFFS) · 2ND PLACE AFC SOUTH

DATE	OPPONENT	SCORE	W/L	ATT
Sep. 8	at Pittsburgh	16-9	W	61,585
Sep. 15	at Houston	24-30*	L	71,718
Sep. 22	SAN DIEGO	20-17	W	69,143
Sep. 29	NEW YORK JETS	38-13	W	69,143
Oct. 6	KANSAS CITY	17-26	L	69,143
Oct. 13	at Seattle	13-20	L	68,127
Oct. 20	SAN FRANCISCO	17-31	L	69,143
Nov. 3	at St. Louis	28-21	W	54,617
Nov. 10	JACKSONVILLE	27-29	L	69,143
Nov. 14	INDIANAPOLIS	27-30	L	69,143
Nov. 24	at Oakland	23-19	W	46,001
Dec. 1	at Indianapolis	14-22	L	65,502
Dec. 8	at Denver	28-51	L	76,554
Dec. 15	ARIZONA	34-37*	L	69,143
Dec. 22	at Jacksonville	20-16	W	60,559
Dec. 29	HOUSTON	16-10	W	69,143
* Overtime				

	TITANS	OPP
Total First Downs	311	329
Rushing	103	108
Passing	172	191
Penalty	36	30
3rd Down: Made/Att	94/227	69/201
3rd Down Pct.	41.4	34.3
4th Down: Made/Att	11/17	7/11
4th Down Pct.	64.7	63.6
Possession Avg.	30:00	30:00
Total Net Yards	5390	5407
Avg. Per Game	336.9	337.9
Total Plays	1032	1027
Avg. Per Play	5.2	5.3
Net Yards Rushing	1894	1795
Avg. Per Game	118.4	112.2
Total Rushes	462	446
Net Yards Passing	3496	3612
Avg. Per Game	218.5	225.8
Sacked/Yards Lost	37/214	36/227
Gross Yards	3710	3839
Att./Completions	533/328	545/344
Completion Pct.	61.5	63.1
Had Intercepted	16	13
Punts/Average	79/42.9	76/45.0
Net Punting Avg.	79/39.7	76/40.0
Penalties/Yards	101/900	95/779
Fumbles/Ball Lost	27/9	24/12
Touchdowns	41	40
Rushing	16	21
Passing	22	15
Returns	3	4
BY PERIODS 1 2	3 4	OT PTS

BY PERIODS		1	2		3	4 O	Т	PTS
Team		71	77	6	5 14	9	0	362
Opponents		76	83	8	8 12	5	9	381
SCORING	TD	RU	PA	RT	PAT	FG	S	TP
Bironas	0	0	0	0	41/41	25/29	0	116
C. Johnson	10	6	4	0			0	60
Walker	6	0	6	0			0	36
Greene	4	4	0	0			0	24
Hunter	4	0	4	0			0	24
Fitzpatrick	3	3	0	0			0	18
N. Washington	3	0	3	0			0	18
Locker	2	2	0	0			0	12
Preston	2	0	2	0			0	12
Wright	2	0	2	0			0	12
Battle	1	1	0	0			0	6
Klug	1	0	0	1b			0	6
McCourty	1	0	0	1c			0	6
Thompson	1	0	1	0			0	6
Verner	1	0	0	1a			0	6
Team	41	16	22	3	41/41	25/29	0	362
Opponents	40	21	15	4	37/38	32/39	3	381

2-Pt Conversions: TM 0-0, OPP 1-1

FUM/Lost: Fitzpatrick 9/2, C. Johnson 3/2, Locker 3/1, Kern 2/0, Williams 2/1, Wright 2/0, Wylie(TM) 2/1, Bailey 1/1, Reynaud(TM) 1/1, Walker 1/0, L. Washington(LG) 1/0, L. Washington(TM) 1/0

RUSHING	No	Yds	Avg	Lg	TD
C. Johnson	279	1077	3.9	30t	6
Greene	77	295	3.8	29	4
Fitzpatrick	43	225	5.2	26	3
Locker	24	155	6.5	39	2
Battle	36	142	3.9	37	1
Kern	2	0	0.0	0	0

PASSING	Att	Cmp	Pct	Yards	Yds/Att	TD	Int	Lg	Sk/Yds	Rating
Fitzpatrick	350	217	62.0	2454	7.01	14	12	77t	21/109	82.0
Locker	183	111	60.7	1256	6.86	8	4	66t	16/105	86.7
Team	533	328	61.5	3710	6.96	22	16	77t	37/214	83.6
Opponents	545	344	63.1	3839	7.04	15	13	55	36/227	83.3

	7.11	D P//	oun,	ט־ט	FLAI	(0113)	• 21
Davis					0.0	0	
Reynaud			1	0	0.0	0	0
Team			462	1894	4.1	39	16
Opponents			446	1795	4.0	60	21
RECEIVING			No	Yds	Avg	Lg	TD
Wright			94	1079	11.5	45	2
Walker			60	571	9.5	33	6
N. Washington			58	919	15.8	77t	3
C. Johnson			42	345	8.2	66t	4
Hunter			18	354	19.7	57	4
Williams			15	178	11.9	32	0
Britt			11	96		15	0
					8.7		0
Greene			6	39	6.5	28	-
Mooney			6	32	5.3	22	0
Preston			5	37	7.4	10t	2
Battle			4	36	9.0	24	0
Thompson			3	13	4.3	9t	1
Stevens			2	5	2.5	6	0
Shiancoe			2	2	1.0	3	0
Reynaud			1	4	4.0	4	0
Fitzpatrick			1	0	0.0	0	0
Team			328	3710	11.3	77t	22
Opponents			344	3839	11.2	55	15
INTERCEPTION	ONS		No	Yds	Avg	Lg	TD
Verner			5	68	13.6	34	1
Pollard			3	36	12.0	32	0
							0
Ayers			1	5	5.0	5	U
Ayers Brown			1 1	5 3	3.0	5 3	0
Brown			1	3	3.0	3	0
Brown McCarthy Griffin			1	3 1	3.0 1.0 0.0	3 1	0
Brown McCarthy			1 1 1	3 1 0	3.0 1.0	3 1 0	0 0
Brown McCarthy Griffin G. Wilson Team			1 1 1 1	3 1 0 0	3.0 1.0 0.0 0.0	3 1 0 0	0 0 0 0
Brown McCarthy Griffin G. Wilson			1 1 1 1	3 1 0 0	3.0 1.0 0.0 0.0 8.7	3 1 0 0	0 0 0 0 1
Brown McCarthy Griffin G. Wilson Team	No	Yds	1 1 1 1	3 1 0 0 113 132	3.0 1.0 0.0 0.0 8.7 8.3	3 1 0 0	0 0 0 0 1
Brown McCarthy Griffin G. Wilson Team Opponents	No 78	Yds 3386	1 1 1 1 13 16	3 1 0 0 113 132	3.0 1.0 0.0 0.0 8.7 8.3	3 1 0 0 34 35	0 0 0 0 1 1
Brown McCarthy Griffin G. Wilson Team Opponents PUNTING			1 1 1 1 13 16	3 1 0 0 113 132	3.0 1.0 0.0 0.0 8.7 8.3 TB	3 1 0 0 34 35	0 0 0 0 1 1
Brown McCarthy Griffin G. Wilson Team Opponents PUNTING Kern	78	3386	1 1 1 1 13 16 Avg	3 1 0 0 113 132 Net	3.0 1.0 0.0 0.0 8.7 8.3 TB 2	3 1 0 0 34 35 In Lg 32 63	0 0 0 0 1 1
Brown McCarthy Griffin G. Wilson Team Opponents PUNTING Kern Team Opponents	78 79 76	3386 3386	1 1 1 13 16 Avg 43.4 42.9	3 1 0 0 113 132 Net 39.7 39.7	3.0 1.0 0.0 0.0 8.7 8.3 TB 2	3 1 0 0 0 34 35 In Lg 32 63 32 63	0 0 0 0 1 1 1
Brown McCarthy Griffin G. Wilson Team Opponents PUNTING Kern Team	78 79 76	3386 3386	1 1 1 13 16 Avg 43.4 42.9	3 1 0 0 113 132 Net 39.7 39.7	3.0 1.0 0.0 0.0 8.7 8.3 TB 2	3 1 0 0 0 34 35 In Lg 32 63 32 63	0 0 0 0 1 1 1
Brown McCarthy Griffin G. Wilson Team Opponents PUNTING Kern Team Opponents	78 79 76	3386 3386 3422	1 1 1 1 13 16 Avg 43.4 42.9 45.0	3 1 0 0 113 132 Net 39.7 40.0	3.0 1.0 0.0 0.0 8.7 8.3 TB 2 7	3 1 0 0 34 35 In Lg 32 63 32 63 28 61	0 0 0 0 1 1 1 8
Brown McCarthy Griffin G. Wilson Team Opponents PUNTING Kern Team Opponents PUNT RETUR	78 79 76 NS	3386 3386 3422 No	1 1 1 1 13 16 Avg 43.4 42.9 45.0	3 1 0 0 113 132 Net 39.7 39.7 40.0	3.0 1.0 0.0 0.0 8.7 8.3 TB 2 2 7	3 1 0 0 34 35 In Lg 32 63 32 63 28 61 Lg	0 0 0 0 1 1 1 1 0
Brown McCarthy McCarthy Griffin G. Wilson Team Opponents PUNTING Kern Team Opponents PUNT RETUR Reynaud	78 79 76 NS	3386 3386 3422 No 18	1 1 1 1 1 13 16 Avg 43.4 42.9 45.0	3 1 0 0 113 132 Net 39.7 40.0 Yds	3.0 1.0 0.0 0.0 8.7 8.3 TB 2 7	3 1 0 0 0 34 35 In Lg 32 63 28 61 Lg 35	0 0 0 0 1 1 1 0 TD
Brown McCarthy McCarthy Griffin G. Wilson Team Opponents PUNTING Kern Team Opponents PUNT RETUR Reynaud L. Washington	78 79 76 NS	3386 3386 3422 No 18 6	1 1 1 1 1 13 16 Avg 43.4 42.9 45.0	3 1 0 0 113 132 Net 39.7 39.7 40.0 Yds 135 78	3.0 1.0 0.0 0.0 8.7 8.3 TB 2 7 Avg 7.5 13.0	3 1 0 0 0 34 35 In Lg 32 63 28 61 Lg 35 33	0 0 0 0 1 1 1 0 TD 0
Brown McCarthy McCarthy Griffin G. Wilson Team Opponents PUNTING Kern Team Opponents PUNT RETUR Reynaud L. Washington Williams	78 79 76 NS	3386 3386 3422 No 18 6 4	1 1 1 1 13 16 Avg 43.4 42.9 45.0 FC	3 1 0 0 113 132 Net 39.7 39.7 40.0 Yds 135 78 12	3.0 1.0 0.0 0.0 8.7 8.3 TB 2 7 Avg 7.5 13.0 3.0	3 1 0 0 0 34 35 In Lg 28 63 22 63 33 8	0 0 0 0 1 1 1 1 0
Brown McCarthy McCarthy McCarthy Griffin G. Wilson Team Opponents PUNTING Kern Team Opponents PUNT RETUR Reynaud L. Washington Williams Wylie	78 79 76 NS	3386 3386 3422 No 18 6 4 2	1 1 1 1 13 16 Avg 43.4 42.9 45.0 FC 8 9 3 0	3 1 0 0 113 132 Net 39.7 39.7 40.0 Yds 135 78 12 4	3.0 1.0 0.0 0.0 8.7 8.3 TB 2 7 Avg 7.5 13.0 3.0 2.0 11.0	3 1 0 0 0 34 35	0 0 0 0 1 1 1 1 0 TD
Brown McCarthy McCarthy McCarthy Griffin G. Wilson Team Opponents PUNTING Kern Team Opponents PUNT RETUR Reynaud L. Washington Williams Wylie Verner	78 79 76 NS	3386 3386 3422 No 18 6 4 2 1	1 1 1 1 13 16 Avg 43.4 42.9 45.0 FC 8 9 3 0 0	3 1 0 0 113 132 Net 39.7 39.7 40.0 Yds 135 78 12 4 11	3.0 1.0 0.0 0.0 8.7 8.3 TB 2 7 Avg 7.5 13.0 3.0 2.0	3 1 0 0 0 34 35 63 32 63 32 63 33 8 4 11	0 0 0 1 1 1 0 TD 0 0 0 0

Opponents	35	25	210	6.0	24	0
KICKOFF RETU	IRNS	No	Yds	Avg	Lg	TD
L. Washington L	G	17	500	29.4	95	0
L. Washington T	M	16	481	30.1	95	0
Reynaud		15	355	23.7	40	0
Williams		5	123	24.6	37	0
Wylie		5	94	18.8	23	0
Bailey		1	0	0.0	0	0
Battle		1	26	26.0	26	0
Verner		1	17	17.0	17	0
Team		44	1096	24.9	95	0
Opponents		45	1099	24.4	46	0
EIELD COALS		1 10	20.20	20.20	40.40	E0.

-19	20-29	30-39	40-49	50+
0/0	10/10	8/9	5/7	2/3
0/0	10/10	8/9	5/7	2/3
2/2	6/6	6/8	15/18	3/5
	0/0	0/0 10/10 0/0 10/10	0/0 10/10 8/9 0/0 10/10 8/9	0/0 10/10 8/9 5/7 0/0 10/10 8/9 5/7

Bironas/Titans: (26G,44G,27G) (48N,47G) (20G,43N,37G) (26G) (22G,32N) (38G,25G) (31G) () (39G,37G) (25G,38G) (33G,22G,23G) () () (45G,50N,24G) (45G,52G) (42G,55G,37G) **OPP:** () (50N,50N,46N) (44G,38B) (45G,47G) (29G,24G, 33G,48G) (31G,29G) (44G) (44N) (32G,44G) (48G,30G, 50G) (52G,48G,24G,32N,48N,42G) (47G,48G,45G,37G, 49G) (25G,64G,19G) (25G,47G,41G) (36G) (19G)

SACKS

Casey 10.5, Morgan 6, Brown 4, Pitoitua 4, A. Johnson 3, Wimbley 3, Klug 2, Ayers 1, Fokou 1, Mi. Martin 1, Pollard 0.5

Titans 36, Opponents 37

TACKLES (Solo-Assists-Total)

Pollard (93-49-142), Brown (80-37-117), Griffin (71-35-106), Fokou (67-31-98), Pitoitua (42-49-91), Casey (49-41-90), McCourty (68-9-77), Verner (61-12-73), Ayers (44-12-56), Morgan (31-23-54), McCarthy (35-16-51), Hill (26-14-40), Sensabaugh (29-8-37), A. Johnson (19-16-35), Wilson (25-8-33), Klug (14-12-26), Wimbley (12-12-24), Martin (9-13-22), Edwards (6-4-10), Wreh-Wilson (6-3-9), Gooden (4-3-7), Campbell (3-1-4), Stafford (1-0-1) Team Totals: 795-408-1,203

USUAL STARTING LINEUP

OFFERS	DE
WR	Nate Washington (85)
TE	Craig Stevens (88)
LT	Michael Roos (71)
LG	Andy Levitre (67)
С	Brian Schwenke (62)
RG	Chance Warmack (70)
RT	David Stewart (76)
TE	Delanie Walker (82)
WR	Kendall Wright (13)

WR Jake Locker (10)/Ryan Fitzpatrick (4) RB

Chris Johnson (28)

DEFENSE

DELEIN	3E
LE	Derrick Morgan (91)
DT	Sammie Hill (94)
DT	Jurrell Casey (99)
RE	Ropati Pitoitua (92)
SLB	Akeem Ayers (56)
MLB	Moise Fokou (53)
WLB	Zach Brown (55)
LCB	Jason McCourty (30)
RCB	Alterraun Verner (20)
SS	Bernard Pollard (31)
FS	Michael Griffin (33)

SPECIALISTS

AFC FACT

Rob Bironas (2) Brett Kern (6) KR/PR Leon Washington (26)

Pro Bowl All-Pro

GM: Ruston Webster; Head Coach: Mike Munchak Asst. Coaches: Jerry Gray (def. coord.), Dowell Loggains (off. coord.), Steve Watterson (asst. head coach/strength & cond.), Gregg Williams (senior asst./defense), Steve Brown (asst. secondary), Sylvester Croom (RB), Jonathan Gannon (def. asst./qual. ctl.), George Henshaw (TE), Steve Hoffman (ST asst.), Shawn Jefferson (WR), Nate Kaczor (ST), Bruce Matthews (OL), Brett Maxie (secondary), Keith Millard (def. asst./pass rush specialist), Chet Parlavecchio (LB), Dave

Ragone (QB), Tracy Rocker (DL), Arthur Smith (OL/TE asst.)

AMERICAN FOOTBALL CONFERENCE STANDINGS

AFC EAST	w	L	T	Pct
New England	12	4	0	.750
New York Jets	8	8	0	.500
Miami	8	8	0	.500
Buffalo	6	10	0	.375
AFC NORTH	W	L	Т	Pct
Cincinnati	11	5	0	.688
Pittsburgh	8	8	0	.500
Baltimore	8	8	0	.500
Cleveland	4	12	0	.250
AFC SOUTH	W	L	Т	Pct
Indianapolis	11	5	0	.688
Tennessee	7	9	0	.438
Jacksonville	4	12	0	.250
Houston	2	14	0	.125
AFC WEST	W	L	Т	Pct
Denver	13	3	0	.813
* Kansas City	11	5	0	.688
* San Diego	9	7	0	.563
Oakland	4	12	0	.250

NATIONAL FOOTBALL CONFERENCE STANDINGS

NFC EAST	W	L	Т	Pct
Philadelphia	10	6	0	.625
Dallas	8	8	0	.500
New York Giants	7	9	0	.438
Washington	3	13	0	.188
NFC NORTH	W	L	Т	Pct
Green Bay	8	7	1	.531
Chicago	8	8	0	.500
Detroit	7	9	0	.438
Minnesota	5	10	1	.344
NFC SOUTH	W	L	Т	Pct
0 !	40	4	0	.750
Carolina	12	4	U	.7 50
* New Orleans	11	5	0	.688
			-	
* New Orleans	11	5	0	.688
* New Orleans Atlanta	11 4	5 12	0	.688 .250
* New Orleans Atlanta Tampa Bay	11 4 4	5 12 12	0 0 0	.688 .250 .250
* New Orleans Atlanta Tampa Bay NFC WEST	11 4 4 W	5 12 12 L	0 0 0 T	.688 .250 .250 Pct
* New Orleans Atlanta Tampa Bay NFC WEST Seattle	11 4 4 W 13	5 12 12 L 3	0 0 0 T 0	.688 .250 .250 Pct .813
* New Orleans Atlanta Tampa Bay NFC WEST Seattle * San Francisco	11 4 4 W 13 12	5 12 12 L 3 4	0 0 0 T 0	.688 .250 .250 Pct .813 .750

2012 SEASON (6 RD PLACE AFC SOUTH

DATE	OPPONENT	SCORE	W/L	ATT
Sep. 9	NEW ENGLAND	13-34	L	69,143
Sep. 16	at San Diego	10-38	L	60,804
Sep. 23	DETROIT	44-41*	W	69,143
Sep. 30	at Houston	14-38	L	71,581
Oct. 7	at Minnesota	7-30	L	57,652
Oct. 11	PITTSBURGH	26-23	W	69,143
Oct. 21	at Buffalo	35-34	W	68,836
Oct. 28	INDIANAPOLIS	13-19*	L	69,143
Nov. 4	CHICAGO	20-51	L	69,143
Nov. 11	at Miami	37-3	W	60,165
Nov. 18	BYE			
Nov. 25	at Jacksonville	19-24	L	63,323
Dec. 2	HOUSTON	10-24	L	69,143
Dec. 9	at Indianapolis	23-27	L	64,688
Dec. 17	NEW YORK JETS	14-10	W	69,143
Dec. 23	at Green Bay	7-55	L	70,508
Dec. 30	JACKSONVILLE	38-20	W	69,143
* Overtime				

	TITANS	OPP
Total First Downs	260	358
Rushing	70	122
Passing	166	210
Penalty	24	26
3rd Down: Made/Att	83/217	85/214
3rd Down Pct.	38.2	39.7
4th Down: Made/Att	5/15	6/14
4th Down Pct.	33.3	42.9
Possession Avg.	27:18	32:42
Total Net Yards	5,010	5,999
Avg. Per Game	313.1	374.9
Total Plays	957	1,086
Avg. Per Play	5.2	5.5
Net Yards Rushing	1,687	2,035
Avg. Per Game	105.4	127.2
Total Rushes	378	483
Net Yards Passing	3,323	3,964
Avg. Per Game	207.7	247.8
Sacked/Yards Lost	39/254	39/241
Gross Yards	3,577	4,205
Att./Completions	540/318	564/374
Completion Pct.	58.9	66.3
Had Intercepted	16	19
Punts/Average	83/46.4	70/44.1
Net Punting Avg.	83/40.4	70/36.1
Penalties/Yards	106/847	86/717
Fumbles/Ball Lost	21/12	15/5
Touchdowns	36	55
Rushing	10	16
Passing	17	31
Returns	9	8

BI PERIODS					3	4 0	1	FIS
Team		72	94	6	6 9	5	3	330
Opponents		155	58	11	6 13	6	6	471
SCORING	TD	RU	PA	RT	PAT	FG	S	TP
Bironas	0	0	0	0	35/35	25/31	0	110
C. Johnson	6	6	0	0			0	36
Britt	4	0	4	0			0	26
Cook	4	0	4	0			0	24
Washington	4	0	4	0			0	24
Wright	4	0	4	0			0	24
Harper	3	3	0	0			0	18
Reynaud	3	0	0	3b			0	18
Brown	2	0	0	2f			0	12
Campbell	1	0	0	1a			0	6
Locker	1	1	0	0			0	6
McCarthy	1	0	0	1d			0	6
Stevens	1	0	1	0			0	6
Verner	1	0	0	1c			0	6
Witherspoon	1	0	0	1e			0	6
Team Defense	0	0	0	0			1	2
Team	36	10	17	9	35/35	25/31	1	330
Opponents	55	16	31	8	52/52	29/31	0	471

2-Pt Conversions: Britt. TM 1-1, OPP 1-2

BY PERIODS

FUM/Lost: C. Johnson 5/4, Locker 4/4, Hasselbeck 3/1, Britt 2/1, Stevens 2/0, Brown 1/0, Cook 1/1, Reynaud 1/0, Washington 1/0, Wright 1/1

RUSHING	No	Yds	Avg	Lg	TD
C. Johnson	276	1,243	4.5	94t	6
Locker	41	291	7.1	32	1
Hasselbeck	13	38	2.9	16	0
Reynaud	16	33	2.1	11	0
Harper	19	30	1.6	13	3
Mooney	5	19	3.8	8	0

•										
PASSING	Att	Cmp	Pct	Yards	Yds/Att	TD	Int	Lg	Sk/Yds	Rating
Locker	314	177	2,176	56.4	6.93	10	11	71t	25/151	74.0
Hasselbeck	221	138	1,367	62.4	6.19	7	5	37	14/103	81.0
Smith	5	3	34	60.0	6.80	0	0	17	0/0	80.4
Team	540	318	3,577	58.9	6.62	17	16	71t	39/254	76.9
Opponents	564	374	4.205	66.3	7.46	31	19	82t	39/241	92.7

6-10 REGU	LAR	SEA	SON.	0-0	PLA'	YOFFS) • 3F
Ringer			2	14	7.0	9	0
Babineaux			1	10	10.0	10	Ō
Q. Johnson			4	5	1.3	3	0
Wright			1	4	4.0	4	0
Team			378	1,687	4.5	94t	10
Opponents			483	2,035	4.2	46	16
RECEIVING			No	Yds	Avg	Lg	TD
Wright			64	626	9.8	38	4
Washington			46	746	16.2	71t	4
Britt			45	589	13.1	46	4
Cook			44	523	11.9	61t	4
C. Johnson			36	232	6.4	22	0
Williams			30	324	10.8	27	0
Stevens			23	275	12.0	46	1
Thompson			6	46	7.7	12	0
Hawkins			5	62	12.4	42	0
Preston			5	59	11.8	21	0
Q. Johnson			5	40	8.0	17	0
Reynaud			5	35	7.0	9	0
Ringer			3	12	4.0	6	0
Harper			1	8	8.0	8	0
Team				3,577	11.2	71t	17
Opponents			374	4,205	11.2	82t	31
INTERCEPTION	ONS		No	Yds	Avg	Lg	TD
Griffin			4	59	14.8	33	0
McCourty			4	29	7.3	28	0
Brown			3	156	52.0	79t	2
Verner			2	11	5.5	11	0
McCarthy			1	49	49.0	49t	1
Witherspoon			1	40	40.0	40t	1
Babineaux			1	10	10.0	10	0
Ayers			1	2	2.0	2	0
R. Johnson			1	2	2.0	2	0
Afalava			11	0	0.0	0	0
Team			19	358	18.8	79t	4
Opponents			16	260	16.3	63t	4
PUNTING	No	Yds	Avg			In Lg	
Kern	81	3,855	47.6		<u>5</u>	30 7	
Toam	83	3 255	46 4	40.4	5	30 7	1 2

••								
PUNTING	No	Yds	Avg	Net	ТВ	In	Lg	В
Kern	81	3,855	47.6	40.4	5	30	71	2
Team	83	3,855	46.4	40.4	5	30	71	2
Opponents	70	3,084	44.1	36.1	4	29	67	1
PUNT RETUR	RNS	No	FC	Yds	Avg	L	g	TD
Reynaud		31	17	410	13.2	8′	1t	2
Campbell		0	0	65		65	5t	1

Campbell	- 0		00		UJI	
Team	31	17	475	15.3	81t	3
Opponents	39	15	405	10.4	58	0
KICKOFF RET	URNS	No	Yds	Avg	Lg	TD
Reynaud		53	1,240	23.4	105t	1
Hawkins		7	205	29.3	71	0
McCourty		1	14	14.0	14	0
Stevens		1	18	18.0	18	0
Witherspoon		1	6	6.0	6	0
Williams		0	6		6	0
Team		63	1,489	23.6	105t	1
Opponents		33	860	26.1	89t	1

Opponents	33	860	26.1	89t	1
FIELD GOALS	1-19	20-29	30-39	40-49	50+
Bironas	0/0	6/6	13/13	5/10	1/2
Team	0/0	6/6	13/13	5/10	1/2
Opponents	0/0	11/11	5/6	9/9	4/5

Bironas/Titans: (28G,24G) (23G) (31G,38G,41N,48N,26G) () () (22G,38G,47G,40G) ()(39Ġ,45N,30G) (39G) (37G,38G, 53G) (38G,42N,40G,39G,33G) (37G) (57N,40G,31G,25G) (46B) () (48G)

OPP: (25G,31G) (26G) (47G,53G,33G,26G) (33G) (42G, 36G,26G) (29G,28G,52G,54N) (31G,42G) (20G,37B,44G) (40G,25G,22G) (40G) (41G) (50G) (53G,40G) (22G) (26G,48G)

SACKS

Morgan 6.5, Ayers 6, Wimbley 6, Brown 5.5, Klug 3.5, Casey 3, Mi. Martin 3, Wynn 2, Marks 1.5, Griffin 1, Witherspoon 1
Titans 39, Opponents 39

TACKLES (Solo-Assists-Total)

Ayers (79-31-110), Griffin (72-31-103), McCourty (79-14-93), Brown (70-23-93), Babineaux (66-26-92), Casey (38-42-80), Verner (66-12-78), Morgan (35-31-66), Marks (31-32-63), Witherspoon (32-16-48), McCarthy (32-13-45), Mouton (33-9-42), Mike Martin (23-17-40), Shaw (30-8-38), Wimbley (18-20-38), Sensabaugh (23-4-27), Afalava (13-10-23), Robert Johnson (10-3-13), Diles (8-5-13), Klug (8-4-12), Wynn (6-6-12), Solomon (3-6-9), Campbell (6-0-6), Dawson (3-2-5), DaJohn Harris (1-4-5), Egboh (2-0-2) Team Totals: 787-369-1,156

USUAL STARTING LINEUP

)トトヒ	NSE	
۷R	Nate Washington (85)	
Έ	Jared Cook (89)	
T	Michael Roos (71)	
G	Steve Hutchinson (73)	

Fernando Velasco (61) Leroy Harris (64)/Deuce Lutui (72) David Stewart (76) RG RT ΤE Craig Stevens (88)

Kenny Britt (18) Jake Locker (10) WR QB RB Chris Johnson (28)

DEFENSE

ī.

LE Derrick Morgan (91) DT Sen'Derrick Marks (94) DT Jurrell Casey (99) RE Kamerion Wimbley (95) HB

Akeem Ayers (56) Colin McCarthy (52)/Will Witherspoon (92)

RLB Zach Brown (55) Jason McCourty (30) LCB RCB Alterraun Verner (20) Jordan Babineaux (26) Michael Griffin (33) SS FS

SPECIALISTS

Rob Bironas (2) Brett Kern (6) KR/PR Darius Reynaud (25)

Pro Bowl All-Pro

GM: Ruston Webster; Head Coach: Mike Munchak Asst. Coaches: Jerry Gray (def. coord.), Chris Palmer/ Dowell Loggains* (off. coord.), Steve Watterson (asst. head coach/strength & cond.), Steve Brown (asst. secondary), Frank Bush (LB), Jonathan Gannon (def. asst./qual. ctl.), Nate Kaczor (asst. off. line), Alan Lowry (ST), Bruce Mat-thews (OL), Brett Maxie (secondary), Keith Millard (def. asst./pass rush specialist), Chet Parlavecchio (ST asst.), Dave Ragone (WR), Tracy Rocker (DL), Jim Skipper (RB), Arthur Smith (off. asst./qual. ctl.), John Zernhelt (TE)

* Palmer was offensive coordinator for first 11 games; Loggains was quarterbacks coach/passing game for first 11 games and offensive coordinator for final five games.

AMERICAN FOOTBALL CONFERENCE STANDINGS AFC FAST

ALC ENGI	44			FUL
New England	12	4	0	.750
Miami	7	9	0	.438
New York Jets	6	10	0	.375
Buffalo	6	10	0	.375
AFC NORTH	W	L	Т	Pct
Baltimore	10	6	0	.625
 Cincinnati 	10	6	0	.625
Pittsburgh	8	8	0	.500
Cleveland	5	11	0	.313
AFC SOUTH	W	L	Т	Pct
Houston	12	4	0	.750
* Indianapolis	11	5	0	.688
Tennessee	6	10	0	.375
Jacksonville	2	14	0	.125
AFC WEST	W	L	Т	Pct
Denver	13	3	0	.813
San Diego	7	9	0	.438
Oakland	4	12	0	.250
Kansas City	2	14	0	.125

NATIONAL FOOTBALL CONFERENCE STANDINGS

NFC EAST	W	L	Т	Pct
Washington	10	6	0	.625
New York Giants	9	7	0	.563
Dallas	8	8	0	.500
Philadelphia	4	12	0	.250
NFC NORTH	W	L	Т	Pct
Green Bay	11	5	0	.688
* Minnesota	10	6	0	.625
Chicago	10	6	0	.625
Detroit	4	12	0	.250
NFC SOUTH	W	L	Т	Pct
Atlanta	13	3	0	.813
Carolina	7	9	0	.438
New Orleans	7	9	0	.438
Tampa Bay	7	9	0	.438
NFC WEST	W	L	Т	Pct
San Francisco	11	4	1	.719
* Seattle	11	5	0	.688
St. Louis	7	8	1	.469
Arizona	5	11	0	.313

2011 SEASON (9-7 REGULAR SEASON, O-O PLAYOFFS) · 2ND PLACE AFC SOUTH

Hall

DATE	OPPONENT	SCORE	W/L	ATT
Sep. 11	at Jacksonville	14-16	L	61,619
Sep. 18	BALTIMORE	26-13	W	69,143
Sep. 25	DENVER	17-14	W	69,143
Oct. 2	at Cleveland	31-13	W	66,240
Oct. 9	at Pittsburgh	17-38	L	63,875
Oct. 16	BYE			
Oct. 23	HOUSTON	7-41	L	69,143
Oct. 30	INDIANAPOLIS	27-10	W	69,143
Nov. 6	CINCINNATI	17-24	L	69,143
Nov. 13	at Carolina	30-3	W	72,409
Nov. 20	at Atlanta	17-23	L	68,164
Nov. 27	TAMPA BAY	23-17	W	69,143
Dec. 4	at Buffalo	23-17	W	56,463
Dec. 11	NEW ORLEANS	17-22	L	69,143
Dec. 18	at Indianapolis	13-27	L	64,271
Dec. 24	JACKSONVILLE	23-17	W	69,143
Jan. 1	at Houston	23-22	W	71,512
* Overtime				
Total Floor		TITAN	S	OPP

	TITANS	OPP
Total First Downs	281	324
Rushing	71	111
Passing	185	187
Penalty	25	26
3rd Down: Made/Att	80/218	96/236
3rd Down Pct.	36.7	40.7
4th Down: Made/Att	10/14	8/20
4th Down Pct.	71.4	40.0
Possession Avg.	27:52	32:08
Total Net Yards	5361	5682
Avg. Per Game	335.1	355.1
Total Plays	984	1080
Avg. Per Play	5.4	5.3
Net Yards Rushing	1438	2053
Avg. Per Game	89.9	128.3
Total Rushes	376	461
Net Yards Passing	3923	3629
Avg. Per Game	245.2	226.8
Sacked/Yards Lost	24/190	28/180
Gross Yards	4113	3809
Att./Completions	584/353	591/369
Completion Pct.	60.4	62.4
Had Intercepted	14	11
Punts/Average	86/43.6	83/43.7
Net Punting Avg.	86/39.4	83/36.4
Penalties/Yards	104/960	99/812
Fumbles/Ball Lost	17/8	20/12
Touchdowns	34	34
Rushing	8	10
Passing	22	21
Returns	4	3
DV DEDIODS 4 2	2 4	OT DTG

BY PERIODS		_1_	2			4 0		PTS
Team		57	110		7 9		0	325
Opponents		64	79	7	4 10	0	0	317
SCORING	TD	RU	PA	RT	PAT	FG	S	TP
Bironas	0	0	0	0	34/34	29/32	0	121
Washington	8	1	7	0			0	48
Williams	5	0	5	0			0	30
C. Johnson	4	4	0	0			0	24
Britt	3	0	3	0			0	18
Cook	3	0	3	0			0	18
Avery	1	0	1	0			0	6
Babineaux	1	0	0	1a			0	6
Campbell	1	0	0	1d			0	6
D. Graham	1	0	1	0			0	6
Harper	1	1	0	0			0	6
L. Hawkins	1	0	1	0			0	6
Locker	1	1	0	0			0	6
Mariani	1	0	0	1c			0	6
McCourty	1	0	0	1b			0	6
Ringer	1	1	0	0			0	6
Stevens	1	0	1	Ō			Ō	6
Team	34	8	22	4	34/34	29/32	0	325
Opponents	34	10	21	3	32/32	27/28	ō	317

2-Pt Conversions: Titans 0-0, Opponents 0-2

FUM/Lost: Hasselbeck 4/1, C. Johnson 3/1, Cook 2/2, Amato 1/0, Britt 1/1, Campbell 1/0, Hall 1/1, Harper 1/1, L. Hawkins 1/0, Mariani 1/0, Ringer 1/1

RUSHING	No	Yds	Avg	Lg	TD
C. Johnson	262	1047	4.0	48t	4
Ringer	59	185	3.1	25	1
Locker	8	56	7.0	17	1
Hasselbeck	20	52	2.6	21	0
Harper	17	44	2.6	12	1

Пан			0	24	4.0	12		U
Kern			1	21	21.0	21		0
Washington			2	5	2.5	3t		1
Mariani			1	4	4.0	4		0
Team			376	1438	3.8	48t		8
Opponents				2053	4.5	80t		10
оррононю								
RECEIVING			No	Yds	Avg	Lg		TD
Washington				1023	13.8	57		7
C. Johnson			57	418	7.3	34		0
Cook			49	759	15.5	80t		3
L. Hawkins			47	470	10.0	32		1
Williams			45	592	13.2	54		5
Ringer			28	187	6.7	18		0
Britt			17	289	17.0	80t		3
Stevens			9	166	18.4	58		1
Hall			9	46	5.1	10		0
Mariani			5	24	4.8	6		0
Harper			4	32	8.0	21		0
Avery			3	45	15.0	23		1
Q. Johnson			3	30	10.0	13		0
D. Graham			2	25	12.5	21		1
Amano			1	7	7.0	7		0
Team			353	4113	11.7	80t		22
Opponents			369	3809	10.3	78t		21
• • •								
INTERCEPTI	ONS		No	Yds	Avg	Lg		TD
McCourty			2	52	26.0	30		0
Griffin			2	0	0.0	0		0
Babineaux			1	97	97.0	97t		1
Finnegan			1	8	8.0	8		0
Hope			1	7	7.0	7		0
Witherspoon			1	7	7.0	7		0
Ruud			1	4	4.0	4		0
			1	4		4		
Verner					4.0			0
McCarthy			1	0	0.0	0		0
Team			11	179	16.3	97t		1
Opponents			14	167	11.9	38t		3
DUNTING	NI-	V-1-		Non	TD	L.		_
PUNTING	No	Yds	Avg	Net	TB	<u>In</u>	Lg	В
Kern	86	3747	43.6	39.4	<u>7</u>	31	64	0
Team	86	3747	43.6	39.4	7	31	64	0
Opponents	83	3628	43.7	36.4	6	22	65	2
PUNT RETU	RNS	No	FC	Yds	Avg	Lg		TD
Mariani		46	18	490	10.7	79t		1
Campbell		1	0	0	0.0	0		0
Team		47	18	490	10.4	79t		1
Opponents		36	23	221	6.1	30		0
KICKOFF RE	TUR	NS	No	Yds	Avg	Lg		TD
Mariani			32	748	23.4	49		0
Campbell			0	84		84t		1_
Team			32	832	26.0	100t		1
Opponents			30	680	22.7	77		0

FIELD GOALS 9/10 6/7 Bironas 0/0 5/5 9/10 0/0 5/5 9/10 9/10 6/7 Opponents 2/2 11/11 5/5 2/3

Bironas/Titans: (66N) (34N,25G,43G,39G,33G) (46G) (39G) (29G) () (51G,50G) (43G) (38G,36G,49G) (46G) (42N,31G, 52G, 38G) (48G,27G,44G) (43G) (53G,21G) (51G,51G,35G)

OPP: (48G,21G,45G) (41G,29G) () (48G,51G) (19G) (32G, 29G) (22G) (36G) (50N,29G) (19G,33G,24G) (43G) (27G) (25G,29G,22G) (47G,40G) (39G) (52G,37G,22G)

Klug 7, Ball 4, Jones 3, Casey 2.5, Morgan 2.5, Ayers 2, Witherspoon 2, Hayes 1.5, Finnegan 1, McCourty 1, S. Smith

Titans 28, Opponents 24

TACKLES (Solo-Assists-Total)

Babineaux (81-36-117), McCourty (85-22-107), Griffin (70-26-96), Finnegan (71-24-95), Ayers (66-22-88), McCarthy (61-15-76), Casey (41-33-74), Ruud (51-17-68), Witherspoon (51-11-62), Ball (29-26-55), Verner (29-21-50), Jones (24-24-48), Morgan (23-24-47), S. Smith (20-24-44), Marks (18-26-44), Hope (25-8-33), Klug (18-14-32), Hayes (14-15-29), Sheppard (7-9-16), McRath (11-3-14), Hawkins (9-2-11), A. Smith (4-0-4), Clayton (1-2-3), Shaw (2-0-2), Amato (0-0-0), Bailey (0-0-0), Campbell (0-0-0)

Team Totals: 404-811-1,215

USUAL STARTING LINEUP

OFFENSE Nate Washington (85) WR Michael Roos (71)

Leroy Harris (64) C RG Eugene Amano (54) Jake Scott (73) RT David Stewart (76) ΤE Craig Stevens (88) WR Damian Williams (17) Ahmard Hall (45) FB QB Matt Hasselbeck (8)

Chris Johnson (28)

DEFENSE

RB

LT

Derrick Morgan (90)/Dave Ball (98) Jurrell Casey (99) Sen'Derrick Marks (94) IT RT RE Jason Jones (91) LLB Akeem Ayers (56)

MLB Colin McCarthy (52)/Barrett Ruud (55) Will Witherspoon (92) RLB Jason McCourty (30) LCB

RCB Cortland Finnegan (31) SS Jordan Babineaux (26) Michael Griffin (33) FS

SPECIALISTS

Rob Bironas (2) Brett Kern (6) KR/PR Marc Mariani (83)

Pro Bowl

All-Pro

GM: Mike Reinfeldt; **Head Coach:** Mike Munchak **Asst. Coaches:** Jerry Gray (def. coord.), Chris Palmer (off. coord.), Steve Watterson (asst. head coach/strength Cond.), Fank Bush (LB), Curtis Fuller (asst. secondary)
Dowell Loggains (QB/passing game), Charles London (off.
asst./qual. ctl.), Alan Lowry (ST), Bruce Matthews (OL),
Dave McGinnis (senior asst.), Chet Parlavecchio (ST asst.), Dave Ragone (WR), Marcus Robertson (secondary), Tracy Rocker (DL), Jim Skipper (RB), Arthur Smith (def. asst./qual. ctl.), Art Valero (asst. OL), John Zernhelt (TE)

AMERICAN FOOTBALL CONFERENCE STANDINGS

AFC EAST	W	L	- 1	PCt
New England	13	3	0	.813
New York Jets	8	8	0	.500
Miami	6	10	0	.375
Buffalo	6	10	0	.375
AFC NORTH	W	L	Т	Pct
Baltimore	12	4	0	.750
* Pittsburgh	12	4	0	.750
 Cincinnati 	9	7	0	.563
Cleveland	4	12	0	.250
AFC SOUTH	W	L	Т	Pct
Houston	10	6	0	.625
Tennessee	9	7	0	.563
Jacksonville	5	11	0	.313
Indianapolis	2	14	0	.125
AFC WEST	W	L	Т	Pct
Denver	8	8	0	.500
San Diego		0	0	.500
	8	8	U	.500
Oakland	8	8	0	.500

NATIONAL FOOTBALL CONFERENCE STANDINGS

NFC EAST	W	L	Т	Pct
New York Giants	9	7	0	.563
Philadelphia	8	8	0	.500
Dallas	8	8	0	.500
Washington	5	11	0	.313
NFC NORTH	W	L	Т	Pct
Green Bay	15	1	0	.938
* Detroit	10	6	0	.625
Chicago	8	8	0	.500
Minnesota	3	13	0	.188
NFC SOUTH	W	L	Т	Pct
New Orleans	13	3	0	.813
* Atlanta	10	6	0	.625
Carolina	6	10	0	.375
Tampa Bay	4	12	0	.250
NFC WEST	W	L	Т	Pct
San Francisco	13	3	0	.813
Arizona	8	8	0	.500
Seattle	7	9	0	.438
St. Louis	2	14	0	.125

PASSING	Att	Cmp	Pct	Yards	Yds/Att	TD	Int	Lg	Sk/Yds	Rating
Hasselbeck	518	319	61.6	3571	6.89	18	14	80t	19/153	82.4
Locker	66	34	51.5	542	8.21	4	0	54	5/37	99.4
Team	584	353	60.4	4113	7.04	22	14	80t	24/190	84.4
Opponents	591	369	62.4	3809	6.45	21	11	78t	28/180	85.1

2010 SEASON (6-10 REGULAR SEASON, 0-0 PLAYOFFS) · 4TH PLACE AFC SOUTH

DATE	OPPONENT	SCORE	W/L	ATT
Sep. 12	OAKLAND	38-13	W	69,143
Sep. 19	PITTSBURGH	11-19	L	69,143
Sep. 26	at New York Giants	29-10	W	79,386
Oct. 3	DENVER	20-26	L	69,143
Oct. 10	at Dallas	34-27	W	90,616
Oct. 18	at Jacksonville	30-3	W	63,625
Oct. 24	PHILADELPHIA	37-19	W	69,143
Oct. 31	at San Diego	25-33	L	59,260
Nov. 7	BYE			
Nov. 14	at Miami	17-29	L	65,585
Nov. 21	WASHINGTON	16-19*	L	69,143
Nov. 28	at Houston	0-20	L	70,855
Dec. 5	JACKSONVILLE	6-17	L	69,143
Dec. 9	INDIANAPOLIS	28-30	L	69,143
Dec. 19	HOUSTON	31-17	W	69,143
Dec. 26	at Kansas City	14-34	L	65,606
Jan. 2	at Indianapolis	20-23	L	67,188
* Overtime				

	TITANS	OPP
Total First Downs	252	356
Rushing	73	107
Passing	155	214
Penalty	24	35
3rd Down: Made/Att	71/204	104/242
3rd Down Pct.	34.8	43.0
4th Down: Made/Att	8/14	9/22
4th Down Pct.	57.1	40.9
Possession Avg.	25:54	34:06
Total Net Yards	4834	5883
Avg. Per Game	302.1	367.7
Total Plays	907	1139
Avg. Per Play	5.3	5.2
Net Yards Rushing	1727	1851
Avg. Per Game	107.9	115.7
Total Rushes	406	474
Net Yards Passing	3107	4032
Avg. Per Game	194.2	252.0
Sacked/Yards Lost	27/171	40/272
Gross Yards	3278	4304
Att./Completions	474/273	625/410
Completion Pct.	57.6	65.6
Had Intercepted	15	17
Punts/Average	77/42.9	61/42.9
Net Punting Avg.	77/39.1	61/34.6
Penalties/Yards	128/1040	114/1039
Fumbles/Ball Lost	22/14	25/8
Touchdowns	40	32
Rushing	13	7
Passing	24	23
Returns	3	2
BY PERIODS 1 2	3 4	OT PTS

BY PERIODS		1			3	4 0		<u> </u>
Team		79	92	8	3 10	2 ()	356
Opponents		65	130	6	5 7	6 :	3	339
SCORING	TD	RU	PA	RT	PAT	FG	S	TP
Bironas	0	0	0	0	38/38	24/26	0	110
C. Johnson	12	11	1	0			0	72
Britt	9	0	9	0			0	56
Washington	6	0	6	0			0	36
Moss LG	5	0	5	0			0	30
Scaife	4	0	4	0			0	24
Mariani	2	0	0	2			0	12
Ringer	2	2	0	0			0	12
Stevens	2	0	2	0			0	12
Cook	1	0	1	0			0	6
Finnegan	1	0	0	1			0	6
Gage	1	0	1	0			0	6
Schommer	0	0	0	0			1	2
Team	40	13	24	3	38/38	24/26	2	356
Opponents	32	7	23	2	30/30	39/48	0	339

2-Pt Conversions: Britt. Titans 1-2. Opponents 0-2

FUM/Lost: Young 6/4, K. Collins 5/3, C. Johnson 3/2, Mariani 3/2, Scaife 2/1, Amano 1/0, Amato 1/1, Britt 1/1

RUSHING	No	Yds	Avg	Lg	TD
C. Johnson	316	1364	4.3	76t	11
Ringer	51	239	4.7	54	2
Young	25	125	5.0	20	0
Williams	1	5	5.0	5	0
K. Collins	10	1	0.1	4	0
Hall	1	1	1.0	1	0
Kern	1	0	0.0	0	0
Washington	1	-8	-8.0	-8	0
Team	406	1727	4.3	76t	13
Opponents	474	1851	3.9	37	7

RECEIVING	No	Yds	Avg	Lg	TD
C. Johnson	44	245	5.6	25	1
Britt	42	775	18.5	80t	9
Washington	42	687	16.4	71t	6
Scaife	36	318	8.8	30	4
Cook	29	361	12.4	36	1
Moss LG	28	393	14.0	37t	5
Moss TM	6	80	13.3	26	0
Gage	20	266	13.3	30	1
Williams	16	219	13.7	39	0
Hall	15	100	6.7	19	0
Stevens	11	122	11.1	28	2
Ringer	7	44	6.3	9	0
L. Hawkins	5	61	12.2	24	0
Team	273	3278	12.0	80t	24
Opponents	410	4304	10.5	75t	23
INTERCEPTIONS	No	Yds	Avg	Lg	TD
Griffin	4	50	12.5	28	0
Verner	3	41	13.7	19	0
Finnegan	2	41	20.5	41t	1

Opponents	410	4304	10.5	731	23
INTERCEPTIONS	No	Yds	Avg	Lg	TD
Griffin	4	50	12.5	28	0
Verner	3	41	13.7	19	0
Finnegan	2	41	20.5	41t	1
McCourty	2	11	5.5	11	0
Witherspoon	2	11	5.5	9	0
Hope	1	32	32.0	32	0
Tulloch	1	18	18.0	18	0
Fuller	1	0	0.0	0	0
Marks	1	-6	-6.0	-6	0
Team	17	198	11.6	41t	1
Opponents	15	120	8.0	54t	1

PUNTING	No	Yds	Avg	Net	TB	In	Lg	В
Kern	77	3302	42.9	39.1	4	24	68	0
Team	77	3302	42.9	39.1	4	24	68	0
Opponents	61	2618	42.9	34.6	9	15	68	1

FC

Yds

Avg

27	17	329	12.2	87t	1_
27	17	329	12.2	87t	1
35	16	214	6.1	29	0
IRNS	No	Yds	Avg	Lg	TD
	60	1530	25.5	98t	1
	2	21	10.5	15	0
	1	3	3.0	3	0
	1	2	2.0	2	0
	64	1556	24.3	98t	1
	56	1389	24.8	97t	1
	27	27 17 35 16 JRNS No 60 2 1 1 64	27 17 329 35 16 214 JRNS No Yds 60 1530 2 21 1 3 1 2 64 1556	27 17 329 12.2 35 16 214 6.1 JRNS No Yds Avg 60 1530 25.5 2 21 10.5 1 3 3.0 1 2 2.0 64 1556 24.3	27 17 329 12.2 87t 35 16 214 6.1 29 JRNS No Yds Avg Lg 60 1530 25.5 98t 2 21 10.5 15 1 3 3.0 3 1 2 2.0 2 64 1556 24.3 98t

FIELD GOALS	1-19	20-29	30-39	40-49	50+
Bironas	0/0	6/6	8/9	8/8	2/3
Team	0/0	6/6	8/9	8/8	2/3
Opponents	1/1	10/10	15/15	11/17	2/5

Bironas/Titans: (43G) (21G) (48G,22G) (35N,55G,46G) (52G, 40G) (26G,33G,36G)(41G,38G,33G) (21G) (40G) (25G, 32G,40G) () (37G,30G) () (30G) () (26G,42G,61N) **OPP:** (34G,30G,53N) (36G,34G,25G,27G) (53N,50G,44N) (36G,36G,35G,36G)(51G,44N,26G) (33G) (25G,46G,46G,28G) (34G,36G) (23G,26G,42G)(19G,51N,40G,42G,47N,48G) (35G,33G) (26G,49B,48N) (21G,28G,47G) (37G) (35G,47N,42G) (48G,44G,43G)

Babin 12.5, Ball 7, T. Brown 3.5, Jones 3.5, Ford 3, Witherspoon 3, Hayes 1.5, McRath 1.5, Morgan 1.5, Finnegan 1, Hope 1, Tulloch 1

Titans 40, Opponents 27

PUNT RETURNS No

TACKLES (Solo-Assists-Total)
Tulloch (121-48-169), Griffin (99-54-153), Hope (85-48-133), Verner (76-27-103), Finnegan (76-24-100), Witherspoon (65-34-99), Babin (56-37-93), Ford (38-29-67), Jones (36-25-61), McRath (45-15-60), Ball (32-27-59), Haye (30-22-52), Marks (27-23-50), Hayes (27-22-49), McCourty (36-9-45), Brown (18-17-35), Fuller (22-10-32), Douglas (14-16-30), Shaw (7-4-11), Morgan (6-4-10), Sheppard (4-5-9), Winborn (4-4-8), Gordon (2-2-4), Mouton (3-0-3), Allred (2-1-3) Team Totals: 931-507-1,438

USUAL STARTING LINEUP

OFFENSE Nate Washington (85) WR Michael Roos (71) LT Leroy Harris (64) C RG Eugene Amano (54) Jake Scott (73) RT David Stewart (76)

ΤE Craig Stevens (88)/Bo Scaife (80) WR Justin Gage (12)/Kenny Britt (18) Ahmard Hall (45) FΒ Vince Young (10)/Kerry Collins (5)

RB Chris Johnson (28)

DEFENSE

Jason Babin (93) IT Jason Jones (91) Tony Brown (97) RT RE Dave Ball (98) LLB Gerald McRath (51) MLB Stephen Tulloch (55) Will Witherspoon (92) RLB Alterraun Verner (20) Cortland Finnegan (31) RCB Chris Hope (24) Michael Griffin (33) SS FS

SPECIALISTS

Rob Bironas (2) Brett Kern (6) KR/PR Marc Mariani (83)

Pro Bowl All-Pro

TD

Lg

GM: Mike Reinfeldt; Head Coach: Jeff Fisher Asst. Coaches: Mike Heimerdinger (off. coord.), Chuck Cecil (def. coord.), Craig Johnson (asst. head coach/RB), Dave McGinnis (asst. head coach/LB), Steve Watterson (asst. head coach/strength & conditioning), Marty Galbraith (ST asst.), Fred Graves (WR), Tim Hauck (asst. secondary), Dowell Loggains (QB/passing game), Alan Lowry (ST), Mike Munchak (OL), Marcus Robertson (secondary), Rayna Stewart (def. asst./qual ctl.), Jim Washburn (DL), Richie Wessman (qual. control/off.), John Zernhelt (TE)

AMERICAN FOOTBALL CONFERENCE STANDINGS

AFC EAST	W	L	Т	Pct
New England	14	2	0	.875
 New York Jets 	11	5	0	.688
Miami	7	9	0	.438
Buffalo	4	12	0	.250
AFC NORTH	W	L	Т	Pct
Pittsburgh	12	4	0	.750
* Baltimore	12	4	0	.750
Cleveland	5	11	0	.313
Cincinnati	4	12	0	.250
AFC SOUTH	W	L	Т	Pct
Indianapolis	10	6	0	.625
Jacksonville	8	8	0	.500
Houston	6	10	0	.375
Tennessee	6	10	0	.375
AFC WEST	W	L	Т	Pct
Kansas City	10	6	0	.625
San Diego	9	7	0	.563
Oakland	8	8	0	.500
Denver	4	12	0	.250

NATIONAL FOOTBALL CONFERENCE STANDINGS

NFC EAST	W	L	Т	Pct
Philadelphia	10	6	0	.625
New York Giants	10	6	0	.625
Dallas	6	10	0	.375
Washington	6	10	0	.375
NFC NORTH	W	L	Т	Pct
Chicago	11	5	0	.688
* Green Bay	10	6	0	.625
Detroit	6	10	0	.375
Minnesota	6	10	0	.375
NFC SOUTH	W	L	Т	Pct
Atlanta	13	3	0	.813
* New Orleans	11	5	0	.688
Tampa Bay	10	6	0	.625
Carolina	2	14	0	.125
NFC WEST	W	L	Т	Pct
Seattle	7	9	0	.438
St. Louis	7	9	0	.438
San Francisco	6	10	0	.375
Arizona	5	11	0	.313

PASSING	Att	Cmp	Pct	Yards	Yds/Att	TD	Int	Lg	Sk/Yds	Rating
K. Collins	278	160	57.6	1823	6.56	14	8	80t	13/91	82.2
Young	156	93	59.6	1255	8.04	10	3	71t	13/80	98.6
Smith	40	20	50.0	200	5.00	0	4	52	1/0	25.0
Team	474	273	57.6	3278	6.92	24	15	80t	27/171	82.6
Opponents	625	410	65.6	4304	6.89	23	17	75t	40/272	86.4

2009 SEASON (RD PLACE AFC SOUTH

DATE	OPPONENT	SCORE	W/L	ATT
Sep. 10	at Pittsburgh	10-13*	L	65,110
Sep. 20	HOUSTON	31-34	L	69,143
Sep. 27	at NY Jets	17-24	L	75,863
Oct. 4	at Jacksonville	17-37	L	49,014
Oct. 11	INDIANAPOLIS	9-31	L	69,143
Oct. 18	at New England	0-59	L	68,756
Oct. 25	BYE			
Nov. 1	JACKSONVILLE	30-13	W	69,143
Nov. 8	at San Francisco	34-27	W	69,732
Nov. 15	BUFFALO	41-17	W	69,143
Nov. 23	at Houston	20-17	W	71,153
Nov. 29	ARIZONA	20-17	W	69,143
Dec. 6	at Indianapolis	17-27	L	66,321
Dec. 13	ST. LOUIS	47-7	W	69,143
Dec. 20	MIAMI	27-24*	W	69,143
Dec. 25	SAN DIEGO	17-42	L	69,143
Jan. 3	at Seattle	17-13	W	67,002
* Overtime				
		TITAN	S	OPP

	TITANS	OPP
Total First Downs	288	323
Rushing	115	89
Passing	154	210
Penalty	19	24
3rd Down: Made/Att	89/214	89/218
3rd Down Pct.	41.6	40.8
4th Down: Made/Att	12/22	12/17
4th Down Pct.	54.5	70.6
Possession Avg.	28:27	31:33
Total Net Yards	5623	5850
Avg. Per Game	351.4	365.6
Total Plays	990	1038
Avg. Per Play	5.7	5.6
Net Yards Rushing	2592	1711
Avg. Per Game	162.0	106.9
Total Rushes	499	402
Net Yards Passing	3031	4139
Avg. Per Game	189.4	258.7
Sacked/Yards Lost	15/73	32/224
Gross Yards	3104	4363
Att./Completions	476/271	604/404
Completion Pct.	56.9	66.9
Had Intercepted	15	20
Punts/Average	69/43.4	76/44.3
Net Punting Avg.	69/38.7	76/39.5
Penalties/Yards	98/821	94/724
Fumbles/Ball Lost	27/16	20/7
Touchdowns	39	48
Rushing	19	16
Passing	16	31
Returns	4	1

BY PERIODS		1	2		3	4 O	Γ	PTS
Titans		77	103	6	7 10	4 :	3	354
Opponents		82	169	7	7 7	1 :	3	402
SCORING	TD	RU	PA	RT	PAT	FG	S	TP
Bironas	0	0	0	0	37/37	27/32	0	118
Johnson	16	14	2	0			0	98
Washington	6	0	6	0			0	36
Britt	3	0	3	0			0	18
Gage	3	0	3	0			0	18
Fuller	2	0	0	2			0	12
White	2	2	0	0			0	12
Young	2	2	0	0			0	12
Collins	1	1	0	0			0	6
Crumpler	1	0	1	0			0	6
Finnegan	1	0	0	1			0	6
Hood	1	0	0	1			0	6
Scaife	1	0	1	0			0	6
Titans	39	19	16	4	37/37	27/32	0	354
Орр.	48	16	31	1	46/47	22/27	0	402

2-Pt Conversions: Johnson, Titans 1-2, Opponents 1-1

FUM/Lost: Young 8/2, Mouton 4/2, Collins 3/2, Johnson 3/3, Hall 2/2, Britt 1/1, Crumpler 1/1, Finnegan 1/0, Pearman 1/1, Scaife 1/1, Washington 1/0, White 1/1

RUSHING	No	Yds	Avg	Lg	TD
Johnson	358	2006	5.6	91t	14
Young	55	281	5.1	44	2
White	64	222	3.5	11	2
Ringer	8	48	6.0	32	0
Collins	11	15	1.4	10t	1
Washington	2	15	7.5	14	0
Hall	1	5	5.0	5	0
Team	499	2592	5.2	91t	19
Opponents	402	1711	4.3	80t	16

DACCINO	A 44			Det	Vanda	Val
Opponents		402	1711	4.3	80t	16
Team		499	2592	5.2	91t	19
Hall		1	5	5.0	5	0
Washington		2	15	7.5	14	0
Collins		11	15	1.4	10t	1
Ringer		8	48	6.0	32	0
White		64	222	3.5	11	2
Young		55	281	5.1	44	2
Jonnson		358	2006	5.6	911	14

PASSING	Att	Cmp	Pct	Yards	Yds/Att	TD	Int	Lg	Sk/Yds	Rating
Young	259	152	58.7	1879	7.25	10	7	66t	9/36	82.8
Collins	216	119	55.1	1225	5.67	6	8	69t	6/37	65.5
Johnson	1	0	0.0	0	0.00	0	0		0/0	39.6
Team	476	271	56.9	3104	6.52	16	15	69t	15/73	74.8
Opponents	604	404	66.9	4363	7.22	31	20	72t	32/224	91.2

8-8 REGL	ILAR	SEA	ISON.	0-0	PLA	YOFI	FS)	• 3
RECEIVING			No	Yds	Avg	Lg		TD
Johnson			50	503	10.1	69	t	2
Washington			47	569	12.1	35	5	6
Scaife			45	440	9.8	27		1
Britt			42	701	16.7	57		3
Gage			28	383	13.7	49)	3
Crumpler			27	222	8.2	27		1
Hall			12	79	6.6	15		0
Cook			9	74	8.2	17		0
Hawkins			7	110	15.7	32	2	0
White			3	14	4.7	7		0
M. Jones			1	9	9.0	9		0
Team				3104	11.5	691		16
Opponents			404	4363	10.8	72	t	31
INTERCEPTI	ONS		No	Yds	Avg	Lg		TD
Finnegan			5	194	38.8	80		1
Hood			3	91	30.3	43		1
Fuller			3	71	23.7	45		2
Bulluck			3	45	15.0	23		0
Hope			3	24	8.0	24		0
Harper			1	4	4.0	4		0
Griffin			1	3	3.0	3		0
McRath			1	1	1.0	1		0
Team			20	433	21.7	80		4
Opponents			15	121	8.1	26	6	0
PUNTING	No	Yds	Avg	Net	ТВ	In	Lg	В
Kern LG	64	2910	45.5	38.5	10	27	67	0
Kern TM	37	1665	45.0	41.4	4	18	67	0
Hodges TM	22	868	39.5	31.8	2	1	50	0
Hentrich	9	422	46.9	44.1	0	3	60	0
Bironas	1	40	40.0	40.0	0	0	40	0
Team	69	2995	43.4	38.7	6	22	67	0
Opponents	76	3364	44.3	39.5	7	32	64	0

PUNT RETURNS	No	FC	Yds	Avg	Lg	TD
Pearman	11	8	112	10.2	18	0
Kaesviharn	9	8	34	3.8	10	0
Mouton	6	3	37	6.2	15	0
Finnegan	4	1	14	3.5	11	0
M. Jones	3	2	23	7.7	15	0
Team	33	22	220	6.7	18	0
Opponents	29	17	208	7.2	37	0
KICKOFF RETUR	NS	No	Yds	Avg	Lg	TD
Britt		24	523	21.8	56	0
M. Jones		13	264	20.3	27	0
Ringer		9	181	20.1	25	0

FIELD COALS	4.40	00.00	00.00	40.40	EO.
Opponents	71	1714	24.1	99t	1
Team	69	1417	20.5	56	0
Stevens	1	14	14.0	14	0
Mouton	1	14	14.0	14	0
Hall	1	12	12.0	12	0
McCourty	3	72	24.0	27	0
Crumpler	3	20	6.7	15	0
Griffin	6	143	23.8	31	0
Pearman	8	174	21.8	27	0
Ringer	9	181	20.1	25	0
M. Jones	13	264	20.3	27	0

FIELD GOALS	1-19	20-29	30-39	40-49	50+
Bironas	0/0	8/8	4/6	10/12	5/6
Team	0/0	8/8	4/6	10/12	5/6
Opponents	0/0	9/9	8/9	4/6	1/3

Bironas/Titans: (37N,31B,45G) (40G) (38G) (29G) (49G,43G, 46G) () (48G,25G,45G) (21G,28G) (38G,60N,51G) (50G, 49N,53G) (52G,24G) (20G) (27G,34G,36G,50G) (24G,46G) (46G) (47N,47G)

Oppponents: (32G,33G) (38G,23G) (30G) (22G,50G,55N,33G) (23G) (39N,33G) () (40G,25G) (25G) (49N,26G,49N) (41G) (43G,52N,36G) () (23G,28G,45G) () (35G,20G)

Ford 5.5, T. Brown 5, Hayes 4, J. Jones 4, Vanden Bosch 3, Hope 2, Tulloch 2, Fuller 1, Griffin 1, Kearse 1, Marks 1, Thornton 1, (group) 1, Haye 0.5

Titans 32, Opponents 15

TACKLES (Solo-Assists-Total)

Tulloch (95-37-132), Bulluck (83-35-118), Griffin (62-46-108), Hope (70-25-95), Vanden Bosch (41-45-86), W. Hayes (51-31-82), Harper (69-8-77), Finnegan (57-19-76), Brown (36-25-61), Thornton (46-14-60), J. Haye (29-26-55), Vickerson (24-25-49), Ball (19-19-38), Ford (22-16-38), McRath (25-13-38), Fuller (25-(0-0-0), Nickey (0-0-0)

Team Totals: 847-454-1,301

USUAL STARTING LINEUP

OFFENS	SE .
WR	Nate Washington (85)
LT	Michael Roos (71)
LG	Eugene Amano (54)
С	Kevin Mawae (68)
RG	Jake Scott (73)
RT	David Stewart (76)

Bo Scaife (80)/Alge Crumpler (83) WR Justin Gage (12) Ahmard Hall (45) FB

Vince Young (10) RB Chris Johnson (28)

DEFENSE

William Hayes (95) IT Jovan Haye (75) RT Tony Brown (97) RE Kyle Vanden Bosch (93) LLB David Thornton (50) MLB Stephen Tulloch (55) Keith Bulluck (53) RLB LCB Nick Harper (20) RCB Cortland Finnegan (31) Chris Hope (24) Michael Griffin (33) SS FS

SPECIALISTS

Rob Bironas (2) Brett Kern (6)

Pro Bowl All-Pro

GM: Mike Reinfeldt; Head Coach: Jeff Fisher

Asst. Coaches: Mike Heimerdinger (off. coord.), Chuck Cecil (def. coord.), Dave McGinnis (asst. head coach/LB), Steve Watterson (asst. head coach/strength & conditioning), Earnest Byner (RB), Marty Galbraith (ST asst.), Fred Graves (WR), Tim Hauck (asst. secondary), Craig Johnson (QB), Dowell Loggains (off. qual. ctl.), Alan Lowry (ST), Mike Munchak (OL), Marcus Robertson (secondary), Rayna Stewart (def. asst./qual ctl.), Jim Washburn (DL), Richie Wessman (off. asst.), John Zernhelt (TE)

AMERICAN FOOTBALL CONFERENCE STANDINGS

AFC EAST	w	L	т	Pct
New England	10	6	0	.625
* N.Y. Jets	9	7	0	.563
Miami	7	9	0	.438
Buffalo	6	10	0	.375
AFC NORTH	W	L	Т	Pct
Cincinnati	10	6	0	.625
* Baltimore	9	7	0	.563
Pittsburgh	9	7	0	.563
Cleveland	5	11	0	.313
AFC SOUTH	W	L	Т	Pct
Indianapolis	14	2	0	.875
Houston	9	7	0	.563
Tennessee	8	8	0	.500
Jacksonville	7	9	0	.438
AFC WEST	W	L	Т	Pct
San Diego	13	3	0	.813
Denver	8	8	0	.500
Oakland	5	11	0	.313
Kansas City	4	12	0	.250

NATIONAL FOOTBALL CONFERENCE STANDINGS

NFC EAST	W	L	Т	Pct
Dallas	11	5	0	.688
* Philadelphia	11	5	0	.688
N.Y. Giants	8	8	0	.500
Washington	4	12	0	.250
NFC NORTH	W	L	Т	Pct
Minnesota	12	4	0	.813
* Green Bay	11	5	0	.688
Chicago	7	9	0	.438
Detroit	2	14	0	.125
NFC SOUTH	W	L	Т	Pct
New Orleans	13	3	0	.813
I IVOW Officialis				
Atlanta	9	7	0	.563
		7 8	0	.563 .500
Atlanta	9		-	
Atlanta Carolina	9	8	0	.500
Atlanta Carolina Tampa Bay	9 8 3	8 13	0	.500 .188
Atlanta Carolina Tampa Bay NFC WEST	9 8 3 W	8 13 L	0 0 T	.500 .188 Pct
Atlanta Carolina Tampa Bay NFC WEST Arizona	9 8 3 W 10	8 13 L 6	0 0 T 0	.500 .188 Pct .625

2008 SEASON ST PLACE AFC SOUTH

DATE	OPPONENT	SCORE	W/L	ATT
Sep. 7	JACKSONVILLE	17-10	W	69,143
Sep. 14	at Cincinnati	24-7	W	65,540
Sep. 21	HOUSTON	31-12	W	69,143
Sep. 28	MINNESOTA	30-17	W	69,143
Oct. 5	at Baltimore	13-10	W	71,131
Oct 12	BYE			
Oct. 19	at Kansas City	34-10	W	74,200
Oct. 27	INDIANAPOLIS	31-21	W	69,143
Nov. 2	GREEN BAY	19-16*	W	69,143
Nov. 9	at Chicago	21-14	W	62,124
Nov. 16	at Jacksonville	24-14	W	65,258
Nov. 23	NY JETS	13-34	L	69,143
Nov. 27	at Detroit	47-10	W	60,112
Dec. 7	CLEVELAND	28-9	W	69,143
Dec. 14	at Houston	12-13	L	70,831
Dec. 21	PITTSBURGH	31-14	W	69,143
Dec. 28	at Indianapolis	0-23	L	66,721
Jan. 10	BALTIMORE	10-13	L	69,143
* Overtime				

	TITANS	OPP
Total First Downs	268	276
Rushing	108	81
Passing	143	166
Penalty	17	29
3rd Down: Made/Att	78/216	79/226
3rd Down Pct.	36.1	35.0
4th Down: Made/Att	5/11	8/18
4th Down Pct.	45.5	44.4
Possession Avg.	29:09	30:51
Total Net Yards	5018	4698
Avg. Per Game	313.6	293.6
Total Plays	973	1022
Avg. Per Play	5.2	4.6
Net Yards Rushing	2199	1502
Avg. Per Game	137.4	93.9
Total Rushes	508	403
Avg. Per Play	4.3	3.7
Net Yards Passing	2819	3196
Avg. Per Game	176.2	199.8
Sacked/Yards Lost	12/83	44/262
Gross Yards	2902	3458
Att./Comp.	453/265	575/342
Completion Pct.	58.5	59.5
Had Intercepted	9	20
Punts/Average	87/42.8	87/42.3
Net Punting Avg.	36.5	36.2
Penalties/Yards	108/855	93/750
Fumbles/Ball Lost	18/8	28/11
Touchdowns	41	25
Rushing	24	12
Passing	13	12
Returns	4	1

BY PERIODS Titans Opponents		63 49	119 87	6		3	<u>Γ</u> 3 0	9TS 375 234
SCORING	TD	RU	PA	RT	PAT	FG	s	TP
Bironas	0	0	0	0	40/40	29/33	0	127
White	15	15	0	0	0/0	0/0	0	90
Johnson	10	9	1	0	0/0	0/0	0	60
Gage	6	0	6	0	0/0	0/0	0	36
Hall	2	0	2	0	0/0	0/0	0	14
Scaife	2	0	2	0	0/0	0/0	0	12
Griffin	1	0	2	1	0/0	0/0	0	6
Ball	1	0	0	1	0/0	0/0	0	6
Jones	1	0	1	0	0/0	0/0	0	6
Finnegan	1	0	0	1	0/0	0/0	0	6
Bulluck	1	0	0	1	0/0	0/0	0	6
Crumpler	1	0	1	0	0/0	0/0	0	6
Titans	41	24	13	4	40/40	29/33	0	375
Opponents	25	12	12	1	24/24	20/30	0	234

2-poin

RUSHING	No	Yds	Avg	Lg	TD
Johnson	251	1228	4.9	66t	9
White	200	773	3.9	80t	15
Ganther	9	61	6.8	22	0
Collins	25	49	2.0	17	0
Jones	2	35	17.5	28	0
Young	8	27	3.4	8	0
Hall	8	21	2.6	6	0
McCareins	2	8	4.0	4	0

22

265

342

453

575

61.1

58.5

59.5

V.Young

C.Simms Titans

Opponents

	1 24	13	-		29/33		375	Titan	s 44, Oppoi	nents 12
Opponents 2		12			20/30	0	234		KLES (Solo-	
2-point convers	ions: Ha	II, Titai	ns 1-1,	Oppone	nts 0-1				ck (83-37-12 nton (63-30-9	-,,
FUM/Lost: Collin	ns 5/1, Ca	arr 2/0,	McCar	eins 2/2,	Young 2	2/0,		Finne	gan (61-18-	79), Hayne
Crumpler 1/0, Ha	all 1/1, He	entrich	1/1, C.	Johnson	1/1, Ma	wae	1/1,	32-73	B), Ball (22-2	9-51), Jon
Scaife 1/0, White	1/1								en Bosch (1	, ,
									(24-9-33), Fo	
RUSHING		No	Yds	Avg	Lg		TD		-21), King (9	
Johnson		251	1228	4.9	66t		9		Stamer (1-1-	-2), Amato
White		200	773	3.9	80t		15	Willia	ms (0-0-0)	
Ganther		9	61	6.8	22		0	Team	Totals: 792	2-417-1209
Collins		25	49	2.0	17		0			
Jones		2	35	17.5	28		0			
Young		8	27	3.4	8		0			
Hall		8	21	2.6	6		0			
McCareins		2	8	4.0	4		0			
PASSING	Att	C	Cmp	Pct	Ya	rds	Yds	/Att	TD	Int
K.Collins	415		242	58.3	26	376		6.4	12	7

219

2902

3458

6.1

3.5 **6.4**

(13-3 REG	ULA	R SE	ASO	N, O-1	I PLA	YOFE	S	· IS
Henry			1	3	3.0	3		0
Hentrich			2	-6	-3.0	0		0
Titans			508	2199	4.3	80t		24
Opponents			403	1502	3.7	61t		12
RECEIVING			No	Yds	Avg	Lg		TD
Scaife			58	561	9.7	44		2
Johnson			43	260	6.0	25		1
Jones			41	449	11.0	40		1
Gage			34	651	19.1	56t		6
McCareins			30 24	412 257	13.7	37 28		0 1
Crumpler Hall			13	138	10.7 10.6	28 54		2
Hawkins			7	68	9.7	19		0
Ganther			6	43	7.2	15		0
White			5	16	3.2	7		0
Davis			2	31	15.5	21		0
Stevens			1	9	9.0	9		0
Williams			1	7	7.0	7		0
Titans			265	2902	11.0	56t		13
Opponents			342	3458	10.1	65		12
INTERCEPTION	ONS		No	Yds	Avg	Lg		TD
Griffin			7	172	24.6	83t		1
Finnegan			5	100	20.0	99t		1
Hope			4	53	13.3	39		0
Harper			2 1	11 15	5.5	15.0		0
Ball			1	15	15.0 0.0	15t		0
Carr Titans			20	351	17.6	0 99t		3
Opponents			9	88	9.8	33		0
PUNTING	No	Yds	Avg	, Net	тв	In	Lg	В
Hentrich	87	3725	42.8		13	27	75	0
Titans	87	3725	42.8			27	75	0
Opponents	87	3676	42.3	36.2	10	28	66	1
PUNT RETUR	RNS	No 32	FC 20	Yds 323	Avg 10.1	Lg 44		TD
Davis		2	20 1	323 6	3.0	9		0
Titans		34	21	329	9.7	44		0
Opponents		32	20	290	9.1	34		0
KICKOFF RE	TURN	IS	No	Yds	Avg	Lg		TD
Carr			35	984	28.1	52		0
Hawkins			7	130	18.6	23		0
Davis			4	119	29.8	33		0
Griffin			2	32	16.0	28		0
Hall			2	21	10.5	13		0
Johnson			1	17	17.0	17		0
Stevens			1 52	16	16.0	16		0
Titans Opponents			52 61	1319 1524	25.4 25.0	52 59		0
FIELD GOAL	s		1-19	20-29	30-39	40-49		50+
Bironas			0-0	6-6	7-7	15-19		1-1
Titans			0-0	6-6	7-7	15-19		1-1
Opponents			0-0	9-10	6-10	4-8		1-2
Dirence/Titer	/ 4	-0) (0.4	0) (11	C) (20C	220	100) (2)		

Bironas/Titans: (47G) (34G) (44G) (20G, 32G, 49G) (35G, 26G) (49G, 46G) (34G, 44G, 43N, 48G) (31G, 25G, 22G, 47N, 41G) (49N) (32G) (43G, 49G) (49G, 41G, 45G, 43G) () (26G,

23G, 51G, 34G,) (42G) (48N) **Opponents:** (37N,27G) (37N) (44G, 24G) (42G, 48N) (38G, 45N) (39N, 50N, 26G) () (23G, 25G, 38G) (48B) () (20G, 30G) (53G) (47G, 41G, 44N, 39G) (32G, 26N, 24G) (33N) (28G, 21G,

SACKS

Haynesworth 8.5, Ford 7, J. Jones 5, Ball 4.5, Vanden Bosch 4.5, Brown 4, Kearse 3.5, Vickerson 1.5, Finnegan 1, Griffin 1, Hayes 1, Hope 1, Tulloch 1, Bulluck 0.5

-<mark>Total)</mark> ch (62-36-98), Hope (71-22-93), in (49-32-81), Harper (70-10-80), rnesworth (45-30-75), Brown (41-ones (28-21-49), Kearse (35-13-48), Ford (27-18-45), Fuller (35-8-43), -13-27), Vickerson (10-13-23), Hayes Allred (7-1-8), Nickey (3-3-6), Keglar (3-to (0-0-0), Gordon (0-0-0), Hill (0-0-0),

13

USUAL STARTING LINEUP

SE
Justin McCareins (19)
Michael Roos (71)
Eugene Amano (54)
Kevin Mawae (68)
Jake Scott (73)
David Stewart (76)
Alge Crumpler (83)
Justin Gage (12)
Ahmard Hall (45)
Kerry Collins (5)
Chris Johnson (28)

DEFENSE

LE	Jevon Kearse (90)
LT	Tony Brown (97)
RT	Albert Haynesworth (92)
RE	Kyle Vanden Bosch (93)
LLB	David Thornton (50)
MLB	Stephen Tulloch (55)
RLB	Keith Bulluck (53)
LCB	Nick Harper (20)
RCB	Cortland Finnegan (31)
SS	Chris Hope (24)
FS	Michael Griffin (33)

SPECIALISTS

Rob Bironas (2) Craig Hentrich (15)

Pro Bowl All-Pro

GM: Mike Reinfeldt; Head Coach: Jeff Fisher Asst. Coaches: Mike Heimerdinger (off. coord.), Jim Schwartz (def. coord.), Dave McGinnis (asst. head coach/ LB), Bart Andrus (off. asst.), Matt Burke (def. asst./qual. ctl.), Earnest Byner (RB), Chuck Cecil (DB), Marty Galbraith (ST asst.), Fred Graves (WR), Craig Johnson (QB), Dowell Loggains (off. qual. ctl.), Alan Lowry (ST), Mike Munchak (OL), Marcus Robertson (asst. secondary), Jim Washburn (DL), Steve Watterson (asst. head coach/strength & conditioning), John Zernhelt (TE)

AMERICAN FOOTBALL CONFERENCE STANDINGS

AFC EAST	W	L	T	Pct
Miami	11	5	0	.688
New England	11	5	0	.688
N.Y. Jets	9	7	0	.563
Buffalo	7	9	0	.438
AFC NORTH	W	L	Т	Pct
Pittsburgh	12	4	0	.750
* Baltimore	11	5	0	.688
Cincinnati	4	11	0	.281
Cleveland	4	12	0	.250
AFC SOUTH	W	L	Т	Pct
AFC SOUTH Tennessee	W 13	L 3	T 0	Pct .813
		_		
Tennessee	13	3	0	.813
Tennessee * Indianapolis	13 12	3 4	0 0	.813 .750
Tennessee * Indianapolis Houston	13 12 8	3 4 8	0 0 0	. 813 .750 .500
Tennessee * Indianapolis Houston Jacksonville	13 12 8 5	3 4 8	0 0 0	. 813 .750 .500 .313
Tennessee * Indianapolis Houston Jacksonville AFC WEST San Diego Denver	13 12 8 5 W 8 8	3 4 8 11 L	0 0 0 T	.813 .750 .500 .313 Pct .500
Tennessee * Indianapolis Houston Jacksonville AFC WEST San Diego	13 12 8 5 W 8	3 4 8 11 L 8	0 0 0 T 0	.813 .750 .500 .313 Pct .500

NATIONAL FOOTBALL CONFERENCE STANDINGS

NFC EAST	W	L	Т	Pct
N.Y. Giants	12	4	0	.750
 * Philadelphia 	9	6	1	.594
Dallas	9	7	0	.563
Washington	8	8	0	.500
NFC NORTH	W	L	Т	Pct
Minnesota	10	6	0	.625
Chicago	9	7	0	.563
Green Bay	6	10	0	.375
Detroit	0	16	0	.000
NFC SOUTH	W	L	Т	Pct
Carolina	12	4	0	.750
* Atlanta	11	5	0	.688
Tampa Bay	9	7	0	.563
New Orleans	8	8	0	.500
NFC WEST	W	L	Т	Pct
Arizona	9	7	0	.563
San Francisco	7	9	0	.438
Seattle	4	12	0	.250
St. Louis	2	14	0	.125

* Wild Card for Playoffs

Rating 80.2

64.5

78.8

78.8

69.2

8/60

3/13

1/10

12/83

44/262

9

20

56t

54

56t

65

2007 SEASON (10-6 REGULAR SEASON, 0-1 PLAYOFFS) · 3RD PLACE AFC SOUTH

DATE	OPPONENT	SCORE	W/L	ATT
Sep. 9	at Jacksonville	13-10	W	65,437
Sep. 16	INDIANAPOLIS	20-22	L	69,143
Sep. 24	at New Orleans	31-14	W	70,002
Sep. 30	BYE			
Oct. 7	ATLANTA	20-13	W	69,143
Oct. 14	at Tampa Bay	10-13	L	65,347
Oct. 21	at Houston	38-36	W	70,734
Oct. 28	OAKLAND	13-9	W	69,143
Nov. 4	CAROLINA	20-7	W	69,143
Nov. 11	JACKSONVILLE	13-28	L	69,143
Nov. 19	at Denver	20-34	L	76,590
Nov. 25	at Cincinnati	6-35	L	65,489
Dec. 2	HOUSTON	28-20	W	69,143
Dec. 9	SAN DIEGO	17-23*	L	69,143
Dec. 16	at Kansas City	26-17	W	74,976
Dec. 23	N.Y. JETS	10-6	W	69,143
Dec. 30	at Indianapolis	16-10	W	57,202
Jan. 6	at San Diego	6-17	L	65,640
* Overtime				

	TITANS	OPP
Total First Downs	306	268
Rushing	118	80
Passing	171	165
Penalty	17	23
3rd Down: Made/Att	89/217	97/230
3rd Down Pct.	41.0	42.2
4th Down: Made/Att	2/11	8/16
4th Down Pct.	18.2	50.0
Possession Avg.	31:38	28:22
Total Net Yards	4987	4665
Avg. Per Game	311.7	291.6
Total Plays	1037	978
Avg. Per Play	4.8	4.8
Net Yards Rushing	2109	1478
Avg. Per Game	131.8	92.4
Total Rushes	543	369
Avg. Per Play	3.9	4.0
Net Yards Passing	2878	3187
Avg. Per Game	179.9	199.2
Sacked/Yards Lost	30/199	40/241
Gross Yards	3077	3428
Att./Comp.	464/288	569/349
Completion Pct.	62.1	61.3
Had Intercepted	17	22
Punts/Average	73/41.9	81/44.6
Net Punting Avg.	36.5	37.6
Penalties/Yards	101/773	90/745
Fumbles/Ball Lost	32/17	26/12
Touchdowns	28	35
Rushing	17	11
Passing	9	21
Returns	2	3

BY PERIODS		1	2		3 4	1 0	T	PTS
Titans		59	64	9	8 80)	0	301
Opponents		65	78	6	4 84	1	6	297
SCORING	TD	RU	PA	RT	PAT	FG	S	TP
Bironas	0	0	0	0	28/28	35/39	0	133
White	7	7	0	0	0/0	0/0	0	42
C.Brown	5	5	0	0	0/0	0/0	0	30
R.Williams	4	0	4	0	0/0	0/0	0	24
Young	3	3	0	0	0/0	0/0	0	18
Henry	2	2	0	0	0/0	0/0	0	12
Jones	2	0	2	0	0/0	0/0	0	12
Fuller	2	0	0	2	0/0	0/0	0	12
Gage	2	0	2	0	0/0	0/0	0	12
Scaife	1	0	1	0	0/0	0/0	0	6
Titans	28	17	9	2	28/28	35/39	0	301
Opponents	35	11	21	3	31/33	18/25	0	297

2-Pt Conversions: Titans 0-0, Opponents 1-1

FUM/Lost: Young 10/3, Davis 6/3, White 5/5, Mawae 2/1, Scaife 2/2, Bell 1/1, C. Brown 1/1, Bulluck 1/0, Collins 1/1, Gage 1/0, Griffin 1/0, B. Jones 1/0, M. Williams (LG) 1/1

RUSHING	No	Yds	Avg	Lg	TD
White	303	1110	3.7	28	7
C.Brown	102	462	4.5	42	5
Young	93	395	4.2	21	3
Henry	31	119	3.8	24t	2
Jones	2	37	18.5	19	0
Davis	2	19	9.5	14	0
Hall	1	8	8.0	8	0
Barclay	1	3	3.0	3	0
Troupe	1	-1	-1.0	-1	0
Collins	3	-3	-1.0	-1	0

PASSING	Att	Cmp	Pct	Yards	Yds/Att	TD	Int	Lg	Sk/Yds	Rating
Young	382	238	62.3	2546	6.7	9	17	73	25/157	71.1
Collins	82	50	61.0	531	6.5	0	0	46	5/42	79.9
Titans	464	268	62.1	3077	6.6	9	17	73	30/199	72.6
Opponents	569	349	61.3	3428	6.0	21	22	69t	40/241	74.5

IO-P KED	ULAK	2E	<u> 1201</u>	I, U-I	PLA	(UFF2	1 . 21
I I a materiale					0.0		
Hentrich Bell			1 1	-8	-8.0 -15.0	-8 45	0
R.Williams			2	-15 -17	-8.5	-15 -6	0
Titans				2109	3.9	42	17
Opponents				1478	4.0	62t	11
Opponents		•	303	1470	4.0	021	- ''
RECEIVING			No	Yds	Avg	Lg	TD
Gage			55	750	13.6	73	2
R.Williams			55	719	13.1	48	4
Scaife			46	421	9.2	26	1
Moulds			32	342	10.7	46	0
Jones			21	248	11.8	35t	2
White			20	114	5.7	15	0
C.Brown			19	128	6.7	16	0
Hartstock			12	138	11.5	27	0
Hall			9	60	6.7	11	0
Henry			6	53	8.8	18	0
Troupe			5	47	9.4	13	0
Davis			5	38	7.6	13	0
Barclay			2	13	6.5	7	0
Ealy			1	6	6.0	6	0
Titans				3077	10.7	73	9
Opponents			349	3428	9.8	69t	21
INTERCEPTI	ONS		No	Yds	Avg	Lg	TD
Bulluck			5	63	12.6	35	0
Harper			3	62	20.7	32	0
Griffin			3	3	1.0	3	0
Fuller			2	137	68.5	76t	2
Hope			2	45	22.5	45	0
Lowry			2	18	9.0	17	0
Thornton			2	16	8.0	11	0
Finnegan			1	14	14.0	14	0
Hill			1	0	0.0	0	0
LaBoy			1	0	0.0	0	0
Titans			22	358	16.3	76t	2
Opponents			17	116	6.8	23	0
PUNTING	No	Yds	Avg	Net	ТВ	In L	g B
Hentrich	70	2939	42.0	36.5	6	24 6	
	70 .						
	3	121	40.3	37.0	0	1 5	2 0
Miller Titans	3	121 3060	40.3 41.9		<u>0</u>	1 5 25 6	
Miller	7 3					25 6	

PUNT RETURNS	No	FC	Yds	Avg	Lg	TD
Davis	31	12	293	9.5	39	0
Jones	6	0	29	4.8	13	0
Barclay	3	1	34	11.3	19	0
Finnegan	2	3	11	5.5	9	0
Titans	42	16	367	8.7	39	0
Opponents	31	16	274	8.8	80t	1
KICKOFF RETUR	NS	No	Yds	Avg	Lg	TD
KICKOFF RETUR Griffin	NS	No 18	Yds 422	Avg 23.4	Lg 48	TD 0
	NS					
Griffin	NS	18	422	23.4	48	0
Griffin Barclay	NS	18 14	422 304	23.4 21.7	48 37	0
Griffin Barclay Henry	NS	18 14 13	422 304 272	23.4 21.7 20.9	48 37 46	0 0 0

LOWIY		10	10.0	13	0
Hartsock	1	14	14.0	14	0
Cramer	1	13	13.0	13	0
Titans	52	1098	21.1	48	0
Opponents	58	1404	24.2	76	0
FIELD GOALS	1-19	20-29	30-39	40-49	50+
Bironas	0-0	10-12	12-12	9-10	4-5
Bironas Titans	0-0 0-0	10-12 10-12	12-12 12-12	9-10 9-10	4-5 4-5

Bironas/Titans: (20G, 31G), (30G, 36G), (33G, 27N), (30G, 40G, 47N), (48G), (52G, 25G, 21G, 30G, 28G, 43G, 29G, 29G), (35G, 23G), (47G, 53G), (36G, 49G), (56G, 37G), (28G, 23G), (53N), (44G, 29N), (37G, 37G, 40G, 25G), (46G) (40G, 54G, 33G) Opponents: (22G), (22G, 39G, 20G, 36N), (), (32G, 53N, 28G, 48N, 50N), (23G, 43G), (), (50G, 43G, 54G), (40N), (), (21G, 39G), (26N), (45G, 50G), (20G), (36G), (51N), (37G)

Vanden Bosch 12.0, Odom 8.0, Haynesworth 6.0, LaBoy 6.0, T.Brown 4.0, Finnegan 1.0, Fuller 1.0, Nickey 1.0, Thornton 1.0 Titans 40.0, Opponents 30.0

TACKLES (Solo-Assists-Total)

Thornton (97-43-140), Vanden Bosch (65-50-115), Bulluck (75-34-109), Finnegan (84-25-109), T.Brown (46-37-83), Harper (75-5-80), Fowler (42-31-73), Haynesworth (41-28-69), Hope (39-21-60), Lowry (41-20-61), Griffin (34-15-49), Odom (24-20-44), Starks (21-18-39), Tulloch (28-8-36), Fuller (27-8-35), LaBoy (15-5-20), Hill (13-1-14), Fisher (5-4-9), Veal (4-4-8), King (5-2-7), Conover (2-2-4), Herndon (3-0-3), Vickerson (2-1-3),

370

Gardner (1-0-1), Nickey (1-0-1), Simon (0-1-1), Amato (0-0-0), Mahelona (0-0-0), Woods (0-0-0) Team Totals: 790-383-1173

USUAL STARTING LINEUP

WR	Roydell Williams (86)
LT	Michael Roos (71)
LG	Jacob Bell (60)
С	Kevin Mawae (68)
RG	Benji Olson (75)
RT	David Stewart (76)
TE	Bo Scaife (80)
WR	Justin Gage (12)
TE	Ben Hartsock (88)
QB	Vince Young (10)
RB	LenDale White (25)

DEFENSE

OFFENSE

LE	Antwan Odom (98)
LT	Tony Brown (97)
RT	Albert Haynesworth (92)
RE	Kyle Vanden Bosch (93)
LLB	David Thornton (50)
MLB	Ryan Fowler (52)
RLB	Keith Bulluck (53)
LCB	Nick Harper (20)
RCB	Cortland Finnegan (31)
22	Chris Hone (24)

Michael Griffin (33)

SPECIALISTS

Rob Bironas (2) Craig Hentrich (15)

Pro Bowl All-Pro

FS

GM: Mike Reinfeldt; Head Coach: Jeff Fisher Asst. Coaches: Norm Chow (off. coord.), Jim Schwartz (def. coord.), Dave McGinnis (Asst. head coach/LB), Sherman Smith (Asst. head coach/RB), Matt Burke (def. asst.), Chuck Cecil (DB), Marty Galbraith (ST asst.), Fred Graves (WR), Craig Johnson (QB), Alan Lowry (ST), Mike Munchak (OL), Marcus Robertson (Asst. Secondary), Jim Washburn (DL),

Steve Watterson (strength & rehab.), John Zernhelt (TE) AMERICAN FOOTBALL CONFERENCE STANDINGS

AFC EAST New England Buffalo N.Y. Jets Miami AFC NORTH Pittsburgh Cleveland Cincinnati Baltimore AFC SOUTH Indianapolis * Jacksonville * Tennessee Houston AFC WEST San Diego Denver Kansas City Oakland	W 16 7 4 1 W 10 10 7 5 W 13 11 10 8 W 11 7 4 4	L 0 9 12 15 L 6 6 9 11 L 3 5 6 8 L 5 9 12 12	T 0 0 0 0 T 0 0 0 0 T 0 0 0 0 T 0 0 0 0	Pct 1.000 438 .259 .063 Pct .625 .438 .313 Pct .813 .688 .625 .500 Pct .688 .438 .250 .250	
NFC EAST Dallas * N.Y. Giants * Washington Philadelphia NFC NORTH Green Bay Minnesota Detroit Chicago NFC SOUTH Tampa Bay Carolina New Orleans Atlanta NFC WEST Seattle Arizona San Francisco St. Louis	W 13 10 9 8 W 13 8 7 7 W 9 7 7 4 W 10 8 5 3	L 3 6 7 8 L 3 8 9 9 L 7 9 9 12 L 6 8 8 11 13	T 0 0 0 0 0 T 0 0 0 0 T 0 0 0 0 0 0 0 0	Pct .667 .625 .563 .500 Pct .813 .500 Pct .438 .438 Pct .563 .250 Pct .625 .500 .313 .88	

2006 SEASON (8 ND PLACE AFC SOUTH

DATE	OPPONENT	SCORE	W/L	ATT
Sep. 10	N.Y. JETS	16-23	L	69,143
Sep. 17	at San Diego	7-40	L	64,344
Sep. 24	at Miami	10-13	L	72,733
Oct. 1	DALLAS	14-45	L	69,143
Oct. 8	at Indianapolis	13-14	L	57,021
Oct. 15	at Washington	25-22	W	88,550
Oct. 22	BYE			
Oct. 29	HOUSTON	28-22	W	69,143
Nov. 5	at Jacksonville	7-37	L	66,524
Nov. 12	BALTIMORE	26-27	L	69,143
Nov. 19	at Philadelphia	31-13	W	69,232
Nov. 26	N.Y. GIANTS	24-21	W	69,143
Dec. 3	INDIANAPOLIS	20-17	W	69,143
Dec. 10	at Houston	26-20*	W	70,760
Dec. 17	JACKSONVILLE	24-17	W	69,143
Dec. 24	at Buffalo	30-29	W	54,765
Dec. 31	NEW ENGLAND	23-40	L	69,143
* Overtime				

	TITANS	OPP
Total First Downs	261	329
Rushing	105	121
Passing	133	181
Penalty	23	27
3rd Down: Made/Att	67/205	90/221
3rd Down Pct.	32.7	40.7
4th Down: Made/Att	7/17	10/17
4th Down Pct.	41.2	58.8
Possession Avg.	27:17	32:43
Total Net Yards	4810	5915
Avg. Per Game	300.6	369.7
Total Plays	945	1062
Avg. Per Play	5.1	5.6
Net Yards Rushing	2214	2313
Avg. Per Game	138.4	144.6
Total Rushes	469	506
Avg. Per Play	4.7	4.6
Net Yards Passing	2596	3602
Avg. Per Game	162.3	225.1
Sacked/Yards Lost	29/152	26/148
Gross Yards	2748	3750
Att./Comp.	447/226	530/335
Completion Pct.	50.6	63.2
Had Intercepted	19	17
Punts/Average	88/42.7	68/42.5
Net Punting Avg.	37.3	34.4
Penalties/Yards	94/803	102/906
Fumbles/Ball Lost	29/7	19/11
Touchdowns	36	46
Rushing	15	20
Passing	13	24
Returns	8	2

Opponents		84	116	85	115	5	0	400
SCORING	TD	RU	PA	RT	PAT	FG	s	TP
Bironas	0	0	0	0	32/32	22/28	0	98
Henry	7	7	0	0	0/0	0/0	0	44
Young	7	7	0	0	0/0	0/0	0	44
A.Jones	4	0	0	4	0/0	0/0	0	24
B.Jones	4	0	4	0	0/0	0/0	0	24
Bennett	3	0	3	0	0/0	0/0	0	20
Scaife	3	1	2	0	0/0	0/0	0	18
Troupe	2	0	2	0	0/0	0/0	0	12
Wade	2	0	2	0	0/0	0/0	0	12
T.Brown	1	0	0	1	0/0	0/0	0	6
Bulluck	1	0	0	1	0/0	0/0	0	6
Hope	1	0	0	1	0/0	0/0	0	6
Finnegan	1	0	0	1	0/0	0/0	0	6
Titans	36	15	13	8	32/32	22/28	2	324
Opponents	46	20	24	2	41/44	27/33	0	400

98

324

2-Pt Conversions: Bennett, Henry, Young, Titans 3-3, Opponents 1-2

BY PERIODS Titans

RUSHING	No	Yds	Avg	Lg	TD
Henry	270	1211	4.5	70t	7
Young	83	552	6.7	39t	7
White	61	244	4.0	26	0
C.Brown	41	156	3.8	21	0
Hall	7	21	3.0	11	0
Scaife	1	13	13.0	13t	1
A.Jones	2	8	4.0	7	0
Roby	1	3	3.0	3	0
B.Jones	1	3	3.0	3	0

ritaris 20.0, Opponents 29.0
TACKLES (Solo-Assists-Total)
Bulluck (107-54-161), Hope (99-29-128), Thornton (99-29-128)
Vanden Bosch (67-51-118), Sirmon (67-38-105), Tho
19-77), Smith (43-33-76), P.Jones (54-13-67), Hill (4'
Haynesworth (34-25-59), Finnegan (47-10-57), LaBo
57), Starks (36-20-56), T. Brown (33-18-51), Tulloch
Conover (12-9-21), Mahelona (12-9-21), Fuller (11-4-
(9-6-15), Bockwoldt (4-3-7), Scott (2-3-5), Woolfolk (4-3-7)
age (2-2-4), Amato (2-1-3), Reynolds (2-0-2), Lowry
Team Totals: 893-435-1328
-/A44 TD In4 I CI-/V-I

8-8 REGU	ILAR	SEA	SON	, 0-0	PLA'	YOFFS)	• 2]
Givens			1	3	3.0	3	0
Nickey			1	0	0.0	0	0
Titans Opponents			469 506	2214 2313	4.7 4.6	70t 73	15 20
RECEIVING			No	Yds	Avg	Lg	TD
Bennett			46	737	16.0	39	3
Wade			33	461	14.0	25	2
Scaife			29	370	12.8	34	2
B.Jones			27	384	14.2	53	4
Henry			18 15	78 138	4.3	12	0
Hall White			15		9.2 4.3	28 13	0
			13	60 150	4.3 11.5	32	0
Troupe				121	15.1	32 20	0
R.Williams			8 8	104	13.0	20 27	0
Givens Hartsock			6	68	11.3	23	0
A.Jones			2	31	15.5	23 17	0
Roby			2	28	14.0	21	0
Cramer			2	20 8	4.0	6	0
C.Brown			2	4	2.0	4	0
Wallace			1	6	6.0	6	0
Titans			226	2748	12.2	53	13
Opponents			335	3750	11.2	68t	24
INTERCEPTI	ONS		No	Yds	Avg	Lg	TD
Hope			5	105	21.0	61t	1
A.Jones			4	130	32.5	83t	1
Thompson			3	14	4.7	11	0
Hill			2	20	10.0	11	0
Sirmon			1	13	13.0	13	0
Bulluck			1	0	0.0	0	0
Tulloch			1	0	0.0	0	0
Titans Opponents			17 19	282 250	16.6 13.2	83t 55t	2
PUNTING	No	Yds	Avg	Net	ТВ	In Lg	В
Hentrich	88	3760	42.7	37.3	10	32 73	0
Titans	88	3760	42.7	37.3	10	32 73	0
Opponents	68	2888	42.5	34.4	4	18 61	1
PUNT RETU	RNS	No	FC	Yds	Avg	Lg	TD
A.Jones		34	3	440	12.9	90t	3
Wade		3	3	27	9.0	18	0
Titans Opponents		37 33	6 24	467 278	12.6 8.4	90t 39	3 0
VICKOFF DE	TUDN	10	Na	Yds	A	1	TD
Wade	IUKN	10	No 50	1194	Avg 23.9	Lg 48	0
A.Jones			20	521	26.1	70	0
Scaife			4	64	16.0	18	0
Cramer			3	37	12.3	21	0
White			1	14	14.0	14	0
Hartsock			1	5	5.0	5	0
					0.0		

7.001163	J-T	J	770	12.0	301	0
Wade	3	3	27	9.0	18	0
Titans	37	6	467	12.6	90t	3
Opponents	33	24	278	8.4	39	0
KICKOFF RET	JRNS	No	Yds	Avg	Lg	TD
Wade		50	1194	23.9	48	0
A.Jones		20	521	26.1	70	0
Scaife		4	64	16.0	18	0
Cramer		3	37	12.3	21	0
White		1	14	14.0	14	0
Hartsock		1	5	5.0	5	0
Titans		79	1835	23.2	70	0
Opponents		58	1263	21.8	52	0
FIELD GOALS		1-19	20-29	30-39	40-49	50+

Bironas/Titans: () () (51N, 22G) (33G, 39G) (22G, 47G) (32G, 26G, 30G) () () (21G, 41N, 43B) (36G) (48N, 49G) (25G, 60G) (41G, 33G) (44N, 27G) (42G, 20G, 30G) (25G, 23N, 27G, 27G) Opponents: (18G, 34N, 30N) (28G, 31G, 35G, 44G) (40G, 30N, 39G) (26N, 43G) () () (27G) (47G, 21G, 39G) (27G, 40G) (42G, 38G) () (53N,20G) (49G, 46G) (43G) (21G, 36G, 45G, 21G, 24G) (28G, 26G, 33N)

10-11

0-0 10-11

0-0 10-11

1-1

7-7

6-10 10-10

4-8

1-2

0-1

Bironas

Titans

Opponents

SACKS
Vanden Bosch 6.5, LaBoy 3.5, Starks 3.0, Bulluck 2.5, Haynesworth 2.0, Finnegan 2.0, T.Brown 1.5, Mahelona 1.0, A.Jones 1.0, Bockwoldt 1.0, Odom 0.5, Smith 0.5, Sirmon 0.5, Tulloch 0.5
Titans 26.0. Opponents 29.0

TACKEEO (OOIO-A33I313-1018I)
Bulluck (107-54-161), Hope (99-29-128), Thornton (93-29-122),
Vanden Bosch (67-51-118), Sirmon (67-38-105), Thompson (58-
19-77), Smith (43-33-76), P.Jones (54-13-67), Hill (41-18-59),
Haynesworth (34-25-59), Finnegan (47-10-57), LaBoy (31-26-
57), Starks (36-20-56), T. Brown (33-18-51), Tulloch (23-14-37),
Conover (12-9-21), Mahelona (12-9-21), Fuller (11-4-15), Odom
(9-6-15), Bockwoldt (4-3-7), Scott (2-3-5), Woolfolk (4-0-4), Sav-
age (2-2-4), Amato (2-1-3), Reynolds (2-0-2), Lowry (0-1-1)
Toam Totals: 903-435-1339

PASSING	Att	Cmp	Pct	Yards	Yds/Att	TD	Int	Lg	Sk/Yds	Rating
Young	357	184	51.5	2199	6.2	12	13	53	25/129	66.7
Collins	90	42	46.7	549	6.1	1	6	36	4/23	42.3
Titans	447	226	50.6	2748	6.1	13	19	53	29/152	61.8
Opponents	530	335	63.2	3750	7.1	24	17	68t	26/148	86.0

USUAL STARTING LINEUP

OFFENSE						
WR	Brandon Jones (81)					
LT	Michael Roos (71)					
LG	Jacob Bell (60)					
С	Kevin Mawae (68)					
RG	Benji Olson (75)					
RT	David Stewart (76)					
TE	Bo Scaife (80)					
WR	Drew Bennett (83)					
FB	Ahmard Hall (45)					

DEFENSE

FB QB

RB

Kyle Vanden Bosch (93) Robaire Smith (98) Albert Haynesworth (92) LT RT RE Travis LaBoy (91) LLB David Thornton (50) MLB Peter Sirmon (59) Keith Bulluck (53) RLB LCB Reynaldo Hill (21) RCB Pacman Jones (32) Chris Hope (24) Lamont Thompson (28) SS FS

Vince Young (10)

Travis Henry (20)

SPECIALISTS

Rob Bironas (2) Craig Hentrich (15)

Pro Bowl All-Pro

GM: Floyd Reese; Head Coach: Jeff Fisher Asst. Coaches: Norm Chow (off. coord.), Jim Schwartz (def. coord.), Dave McGinnis (Asst. head coach/LB), Sherman Smith (Asst. head coach/RB), Matt Burke (def. asst.), Chuck Cecil (S/nickel), Marty Galbraith (ST asst.), Craig Johnson (QB), Alan Lowry (ST), Mike Munchak (OL), Ray Sherman (WR), Jim Washburn (DL), Steve Watterson (strength & rehab.), Everett Withers (DB), John Zernhelt

AMERICAN FOOTBALL CONFERENCE STANDINGS

AFC EAST	w	L	т	Pct
New England	12	4	0	.750
* N.Y. Jets	10	6	0	.625
Buffalo	7	9	0	.438
Miami	6	10	0	.375
AFC NORTH	W	L	Т	Pct
Baltimore	13	3	0	.812
Cincinnati	8	8	0	.500
Pittsburgh	8	8	0	.500
Cleveland	4	12	0	.250
AFC SOUTH	W	L	Т	Pct
Indianapolis	12	4	0	.750
Tennessee	8	8	0	.500
Jacksonville	8	8	0	.500
Houston	6	10	0	.375
AFC WEST	W	L	Т	Pct
San Diego	14	2	0	.875
 * Kansas City 	9	7	0	.562
Denver	9	7	0	.562
Oakland	2	14	0	.125

NATIONAL FOOTBALL CONFERENCE STANDINGS

NFC EAST	VV	L		PCt
Philadelphia	10	6	0	.625
* Dallas	9	7	0	.562
 N.Y. Giants 	8	8	0	.500
Washington	5	11	0	.312
NFC NORTH	W	L	Т	Pct
Chicago	13	3	0	.812
Green Bay	8	8	0	.500
Minnesota	6	10	0	.375
Detroit	3	13	0	.188
NFC SOUTH	W	L	Т	Pct
New Orleans	10	6	0	.625
Carolina	0	8	0	.500
Carollila	8	0	U	.500
Atlanta	7	9	0	.438
			-	
Atlanta	7	9	0	.438
Atlanta Tampa Bay	7	9 12	0	.438 .250
Atlanta Tampa Bay NFC WEST	7 4 W	9 12 L	0 0 T	.438 .250 Pct
Atlanta Tampa Bay NFC WEST Seattle	7 4 W 9	9 12 L 7	0 0 T 0	.438 .250 Pct .562
Atlanta Tampa Bay NFC WEST Seattle St. Louis	7 4 W 9 8	9 12 L 7 8	0 0 T 0	.438 .250 Pct .562 .500

^{*} Wild Card for Playoffs

NEC EAST

2005 SEASON (4-12 REGULAR SEASON, 0-0 PLAYOFFS) · 3RD PLACE AFC SOUTH

DATE	OPPONENT	SCORE	W/L	ATT
Sep. 11	at Pittsburgh	7-34	L	62,931
Sep. 18	BALTIMORE	25-10	W	69,149
Sep. 25	at St. Louis	27-31	L	65,835
Oct. 2	INDIANAPOLIS	10-31	L	69,149
Oct. 9	at Houston	34-20	W	70,430
Oct. 16	CINCINNATI	23-31	L	69,149
Oct. 23	at Arizona	10-20	L	39,482
Oct. 30	OAKLAND	25-34	L	69,149
Nov. 6	at Cleveland	14-20	L	72,594
Nov. 13	BYE			
Nov. 20	JACKSONVILLE	28-31	L	69,149
Nov. 27	SAN FRANCISCO	33-22	W	69,149
Dec. 4	at Indianapolis	3-35	L	57,228
Dec. 11	HOUSTON	13-10	W	69,149
Dec. 18	SEATTLE	24-28	L	69,149
Dec. 24	at Miami	10-24	L	72,001
Jan. 1	at Jacksonville	13-40	L	65,485
* Overtime				
		TITAN	S	OPP

	TITANS	OPP
Total First Downs	279	294
Rushing	72	89
Passing	191	180
Penalty	16	25
3rd Down: Made/Att	75/218	71/200
3rd Down Pct.	34.4	35.5
4th Down: Made/Att	9/31	7/11
4th Down Pct.	29.0	63.6
Possession Avg.	31:13	28:47
Total Net Yards	5122	5110
Avg. Per Game	320.1	319.4
Total Plays	1022	960
Avg. Per Play	5.0	5.3
Net Yards Rushing	1525	1894
Avg. Per Game	95.3	118.4
Total Rushes	397	449
Avg. Per Play	3.8	4.2
Net Yards Passing	3597	3216
Avg. Per Game	224.8	201.0
Sacked/Yards Lost	31/200	41/246
Gross Yards	3797	3462
Att./Comp.	594/358	470/296
Completion Pct.	60.3	63.0
Had Intercepted	14	9
Punts/Average	78/43.2	85/44.1
Net Punting Avg.	78/37.8	85/37.5
Penalties/Yards	125/1002	95/718
Fumbles/Ball Lost	27/12	20/11
Touchdowns	33	51
Rushing	8	12
Passing	20	33
Returns	5	6

BY PERIODS		1	2		3	4 0	т	PTS
Titans		50	88	8	3 7	8	0	299
Opponents		79	132	10	8 10	2	0	421
SCORING	TD	RU	PA	RT	PAT	FG	s	TP
Bironas	0	0	0	0	30/32	23/29	0	99
Brown	7	5	2	0			0	42
Bennett	4	0	4	0			0	24
Troupe	4	0	4	0			0	24
B. Jones	2	0	2	0			0	12
Kinney	2	0	2	0			0	12
Odom	2	0	0	2			0	12
Payton	2	2	0	0			0	12
Scaife	2	0	2	0			0	12
R. Williams	2	0	2	0			0	12
Fleming	1	0	1	0			0	6
Hill	1	0	0	1			0	6
P. Jones	1	0	0	1			0	6
Kassell	1	0	0	1			0	6
McNair	1	1	0	0			0	6
Roby	1	0	1	0			0	6
Wade LG	1	0	0	1			0	6
Reynolds	0	0	0	0			1	2
Titans	33	8	20	5	30/32	23/29	1	299
Opponents	51	12	33	6	48/49	21/27	0	421

2-Pt Conversions: Titans 0-1, Opponents 2-2

RUSHING	No	Yds	Avg	Lg	TD
Brown	224	851	3.8	38t	5
Henry	88	335	3.8	29	0
McNair	32	139	4.3	19	1
Payton	33	105	3.2	15	2
Mauck	7	39	5.6	12	0
Nash	6	32	5.3	8	0

PASSING	Att	Cmp	Pct	Yards	Yds/Att	TD	Int	Lg	Sk/Yds	Rating
McNair	476	292	61.3	3161	6.64	16	11	57	20/134	82.4
Volek	88	50	56.8	474	5.39	4	2	55t	9/45	77.6
Mauck	27	15	55.6	136	5.04	0	1	17	1/8	53.9
Hentrich	2	1	50.0	26	13.0	0	0	26	0/0	95.8
Bennett	1	0	0.0	0	0.0	0	0	0	0/0	39.6
P. Jones	0	0		0		0	0		1/13	
Titans	594	358	60.3	3797	6.39	20	14	57	31/200	80.3
Opponents	470	296	63.0	3462	7.37	33	9	63t	41/246	100.7

Roby	2	16	8.0	11	0
Bennett	1	3	3.0	3	0
Volek	1	3	3.0	3	0
B. Jones	1	1	1.0	1	0
Wade LG	1	1	1.0	1	0
Wade TM	1	1	1.0	1	0
Hentrich	1	0	0.0	0	0
Titans	397	1525	3.8	38t	8
Opponents	449	1894	4.2	52	12
RECEIVING	No	Yds	Avg	Lg	TD
Bennett	58	738	12.7	55t	4
Kinney	55	543	9.9	27	2
Troupe	55	530	9.6	35	4
Scaife	37	273	7.4	19	2
Brown	25	327	13.1	57	2
B. Jones	23	299	13.0	38t	2
Calico	22	191	8.7	18	0
R. Williams	21	299	14.2	50t	2
Roby	21	289	13.8	32	1
Wade LG	14	120	8.6	17	0
Wade TM	4	40	10.0	15	0
Henry	13	117	9.0	42	0
Fleming	10	69	6.9	18	1
Payton	6	30	5.0	9	0
Nash	3	14	4.7	7	0
Guenther	2	13	6.5	8	0
Nickey	1	26	26.0	26	0
Small	1	6	6.0	6	0
Roos	1	-7	-7.0	-7	0
Titans	358	3797	10.6	57	20
Opponents	296	3462	11.7	63t	33
INTERCEPTIONS	No	Yds	Avg	Lg	TD
Hill	3	88	29.3	52t	1
Bulluck	2	16	8.0	16	0
Kassell	1	21	21.0	21t	1

INTERCEPTIONS	No	Yds	Avg	Lg	TD
Hill	3	88	29.3	52t	1
Bulluck	2	16	8.0	16	0
Kassell	1	21	21.0	21t	1
Woolfolk	1	3	3.0	3	0
T. Williams	1	1	1.0	1	0
Thompson	1	0	0.0	0	0
Titans	9	129	14.3	52t	2
Opponents	14	293	20.9	85t	4

PUNTING	No	Yds	Avg	Net	тв	In	Lg	В
Hentrich	78	3371	43.2	37.8	14	21	59	0
Titans	78	3371	43.2	37.8	14	21	59	0
Opponents	85	3746	44.1	37.5	7	16	74	1

PUNT RETURNS	No	FC	Yds	Avg	Lg	TD
Wade LG	33	9	317	9.6	73t	1
P. Jones	29	8	272	9.4	52t	1
Thurman TM	9	5	31	3.4	11	0
B. Jones	5	0	75	15.0	32	0
Thompson	1	0	31	31.0	31	0
Ta. Williams	1	0	9	9.0	9	0
Titans	45	13	418	9.3	52t	1
Opponents	32	20	144	4.5	15	0
KICKOFF RETUR	NS	No	Yds	Avg	Lg	TD
P. Jones		43	1127	26.2	85	0
Roby		22	495	22.5	59	0
Payton		2	24	12.0	24	0
Thurman TM		2	42	21.0	25	0
THUITHAIT TIVI			42	21.0	20	
Fleming		1	9	9.0	9	0
		_				-

Opponents	57	1290	22.6	50	0
FIELD GOALS	1-19	20-29	30-39	40-49	50+
Bironas	0/0	10/10	6/7	5/7	2/5
Titans	0/0	10/10	6/7	5/7	2/5
Opponents	1/1	6/6	9/14	5/5	0/1

Bironas/Titans: (47N) (39G, 29G, 47G) (41G, 39G) (34G, 38N) (52G, 58N, 49G) (24G, 29G, 47G) (53G) (39G, 24G) (50N) () (35G, 41G, 21G, 22G) (51N, 24G) (46N, 23G, 21G) (38G)

Opponents: (44G, 27G) (30G) (46G) (20G) (32G, 38G, 43G, 47G) (52N, 21G) (33G, 24G) (22G, 32G) (37G, 19G, 39N) (31G) (34N) () (30G, 37B, 31N) (36B) (25G) (46G, 38G)

Vanden Bosch 12.5, LaBoy 6.5, Bulluck 5, Long 3.5, Haynesworth 3, Starks 3, Sirmon 2.5, Odom 2, Schobel 1, Thompson 1, Clauss 0.5, Waddell 0.5 Titans 41, Opponents 31

TACKLES (Solo-Assists-Total)
Bulluck (106-44-150), Vanden Bosch (55-45-100), Sirmon (56-33-89), Kassell (56-33-89), Haynesworth (52-33-85), T. Williams

(65-18-83), Thompson (63-15-78), Starks (40-38-78), LaBoy (36-28-64), P. Jones (43-10-53), Woolfolk (42-10-52), Odom
(28-22-50), Long (30-19-49), Hill (40-6-46), Clauss (13-17-30),
Boiman (13-15-28), Waddell (13-4-17), Reynolds (9-5-14),
Schobel (7-4-11), Beckham (9-1-10), Sandy (1-1-2), Spencer
(1-0-1), Nickey (1-0-1), Gardner (0-0-0), Fuller (0-0-0)

Team Totals: 779-401-1180

USUAL STARTING LINEUP

OFFENSE						
WR	Drew Bennett (83)					
LT	Brad Hopkins (72)					
LG	Zach Piller (69)					
С	Justin Hartwig (77)					
RG	Benji Olson (75)					
DT	Mish I D (74)					

Michael Roos (71) Erron Kinney (88) TE WR Brandon Jones (81) FB/TE

Troy Fleming (44)/Ben Troupe (84) Steve McNair (9) QB

Chris Brown (29)

DEFENSE

Kyle Vanden Bosch (93)

LE LT Randy Starks (90) Albert Haynesworth (92) RT RE Antwan Odom (98) Peter Sirmon (59) Brad Kassell (55) LLB MLB Keith Bulluck (53) Reynaldo Hill (21) RLB LCB RCB Pacman Jones (32) SS FS Tank Williams (25) Lamont Thompson (28)

SPECIALISTS

Rob Bironas (2) Craig Hentrich (15)

Pro Bowl

All-Pro

GM: Floyd Reese; Head Coach: Jeff Fisher Asst. Coaches: Norm Chow (off. coord.), Jim Schwartz (def. coord.), George Henshaw (asst. head coach/ off.), Dave McGinnis (LB), Chuck Cecil (S/nickel), Marty Galbraith (ST asst.), Ned James (off. asst.), Craig Johnson (QB), Alan Lowry (ST), Mike Munchak (OL), Ray Sherman (WR), Sherman Smith (RB), Jim Washburn (DL), Steve Watterson (strength and conditioning), Everett Withers (DB)

AMERICAN FOOT	BALL C	ONFERE	NCE ST	ANDINGS
AFC EAST	W	L	Т	Pct
New England	10	6	0	.625
Miami	9	7	0	.562
Buffalo	5	11	0	.312
N.Y. Jets	4	12	0	.250
AFC NORTH	W	L	Т	Pct
Cincinnati	11	5	0	.688
* Pittsburgh	11	5	0	.688
Baltimore	6	10	0	.375
Cleveland	6	10	0	.375
AFC SOUTH	W	L	Т	Pct
Indianapolis	14	2	0	.875
 Jacksonville 	12	4	0	.750
Tennessee	4	12	0	.250
Houston	2	14	0	.125
AFC WEST	W	L	Т	Pct
Denver	13	3	0	.812
Kansas City	10	6	0	.625
San Diego	9	7	0	.562
Oakland	4	12	0	.250
NATIONAL FOOT	BALL C	ONFERE	NCE ST	ANDINGS
NFC EAST	W	L	Т	Pct
N.Y. Giants	11	5	0	.688
 * Washington 	10	6	0	.625
Dallas	9	7	0	.562
Philadelphia	6	10	0	.375
NFC NORTH	W	L	Т	Pct
Chicago	11	5	0	.688
Minnesota	9	7	0	.562
Detroit	5	11	0	.312
Green Bay	4	12	0	.250
NFC SOUTH	W	L	Т	Pct
Tampa Bay	11	5	0	.688
* Carolina	11	5	0	.688
Atlanta	8	8	0	.500
New Orleans	3	13	0	.188
NFC WEST	W	L	Т	Pct

10

6

0

0

.812

.375

.312

San Francisco * Wild Card for Playoffs

Seattle

St. Louis

Arizona

2004 SEASON (5-11 REGULAR SEASON, 0-0 PLAYOFFS) - 4TH PLACE AFC SOUTH

DATE	OPPONENT	SCORE	W/L	ATT
Sep. 11	at Miami	17-7	W	69,987
Sep.19	INDIANAPOLIS	17-31	L	68,932
Sep. 26	JACKSONVILLE	12-15	L	68,932
Oct. 3	at San Diego	17-38	L	54,006
Oct. 11	at Green Bay	48-27	W	70,420
Oct. 17	HOUSTON	10-20	L	68,932
Oct. 24	at Minnesota	3-20	L	64,108
Oct. 31	CINCINNATI	27-20	W	68,932
Nov. 7	BYE			
Nov. 14	CHICAGO	17-19*	L	68,932
Nov. 21	at Jacksonville	18-15	W	69,703
Nov. 28	at Houston	21-31	L	70,721
Dec. 5	at Indianapolis	24-51	L	57,278
Dec. 13	KANSAS CITY	38-49	L	68,932
Dec. 19	at Oakland	35-40	L	44,299
Dec. 25	DENVER	16-37	L	68,809
Jan. 2	DETROIT	24-19	W	68,809
* Overtime				

	TITANS	OPP
Total First Downs	308	318
Rushing	85	99
Passing	200	189
Penalty	23	30
3rd Down: Made/Att	74/217	62/186
3rd Down Pct.	34.1	33.3
4th Down: Made/Att	12/27	9/12
4th Down Pct.	44.4	75.0
Possession Avg.	31:40	28:20
Total Net Yards	5487	5724
Avg. Per Game	342.9	357.8
Total Plays	1053	977
Avg. Per Play	5.2	5.9
Net Yards Rushing	1871	1917
Avg. Per Game	116.9	119.8
Total Rushes	420	421
Avg. Per Play	4.5	4.6
Net Yards Passing	3616	3807
Avg. Per Game	226.0	237.9
Sacked/Yards Lost	44/317	32/220
Gross Yards	3933	4027
Att./Comp.	589/356	524/333
Completion Pct.	60.4	63.5
Had Intercepted	19	18
Punts/Average	79/42.9	74/43.6
Net Punting Avg.	79/38.2	74/38.8
Penalties/Yards	110/923	95/774
Fumbles/Ball Lost	33/12	22/12
Touchdowns	41	52
Rushing	12	18
Passing	27	29
Returns	2	5

BY PERIODS	i	1	2		3	4 01		PTS
Titans		106	111	4	9 7	8 ()	344
Opponents		76	117	9	9 14	5 2	2	439
SCORING	TD	RU	PA	RT	PAT	FG	S	TP
Anderson	0	0	0	0	37/37	17/22	0	88
Bennett	11	0	11	0			0	66
Mason	7	0	7	0			0	42
Brown	6	6	0	0			0	36
A. Smith	4	4	0	0			0	24
Kinney	3	0	3	0			0	18
Fleming	2	0	2	0			0	12
Meier	2	0	2	0			0	12
McNair	1	1	0	0			0	8
Berlin	1	0	1	0			0	6
Bulluck	1	0	0	1			0	6
Thompson	1	0	0	1			0	6
Troupe	1	0	1	0			0	6
Volek	1	1	0	0			0	6
Elling TM	0	0	0	0	2/2	1/2	0	5
Hentrich	0	0	0	0	0/0	1/3	0	3
Titans	41	12	27	2	39/39	19/27	0	344
Opponents	52	18	29	5	50/50	23/28	3	439

2-Pt Conversions: McNair, Titans 1-2, Opponents 1-2

RUSHING	No	Yds	Avg	Lg	TD
Brown	220	1067	4.9	52	6
A. Smith	137	509	3.7	43	4
McNair	23	128	5.6	23	1
Holcombe	17	62	3.6	20	0
Volek	11	50	4.5	14	1
Fleming	7	40	5.7	13	0
Bennett	1	12	12.0	12	0
Hentrich	1	8	8.0	8	0

lahnaan			2	-2	-1.0	-1	0
Johnson			1	-2 -3	-3.0	-1	0
Mason Titans				1871	4.5	-3 52	12
Opponents				1917	4.6	55	18
Opponents			421	1917	4.0	33	10
RECEIVING			No	Yds	Avg	Lg	TD
Mason			96	1168	12.2	37t	7
Bennett			80	1247	15.6	48t	11
Troupe			33	329	10.0	33	1
Kinney			25	193	7.7	21	3
Meier			25	127	5.1	29	2
A. Smith			22	169	7.7	31	0
Berlin			20	278	13.9	31	1
Brown			20	147	7.4	21	0
Fleming			19	164	8.6	37	2
Holcombe			11	60	5.5	9	0
McAddley			2	38	19.0	36	0
Calico			2	13	6.5	9	0
Volek			1	0	0.0	0	0
Titans				3933	11.0	48t	27
Opponents				4027	12.1	62	29
Оррононо			000	4021			
INTERCEPTION	ONS		No	Yds	Avg	Lg	TD
Dyson			6	135	22.5	44	0
Thompson			4	77	19.3	37t	1
Bulluck			2	25	12.5	25	0
Woolfolk			1	25	25.0	25	0
Tank Williams			1	13	13.0	13	0
McGarrahan			1	11	11.0	11	0
Rolle			1	0	0.0	0	0
Waddell			1	0	0.0	0	0
Gardner			1	-1	-1.0	-1	0
Titans			18	285	15.8	44	<u> </u>
Opponents			19	306	16.1	51t	2
- - - - - - - - - -							
PUNTING	No	Yds	Avg	Net	TB	In	Lg B
Hentrich	73	3117	42.7	38.0	8	20	64 0
Elling TM	6	272	45.3	40.2	1	1	58 0
Titans	79	3389	42.9	38.2	9	21	64 0
Opponents	74	3223	43.6	38.8	9	24	66 0
PUNT RETUR Mason	RNS	No 24	FC 12	Yds 93	Avg 3.9	Lg 13	
Waddell		9	3	93 54	6.0	18	0
		7	3 1	26			
Berlin					3.7	13	0
Titans		40	16	173	4.3	20	0
Opponents		31	26	195	6.3	75t	1
KICKOFF RE	TURN	NS	No	Yds	Avg	Lg	TD
McAddley		_	38	849	22.3	45	0
Fleming			18	316	17.6	30	0
Waddell			17	342	20.1	33	0
Holcombe			3	26	8.7	14	0
Bennett			1	-8	-8.0	-8	0
201111011				0	0.0	-0	0

Titans	40	16	173	4.3	20	0
Opponents	31	26	195	6.3	75t	1
KICKOFF RETU	JRNS	No	Yds	Avg	Lg	TD
McAddley		38	849	22.3	45	0
Fleming		18	316	17.6	30	0
Waddell		17	342	20.1	33	0
Holcombe		3	26	8.7	14	0
Bennett		1	-8	-8.0	-8	0
Kinney		1	21	21.0	21	0
Schobel		1	12	12.0	12	0
Titans		79	1558	19.7	45	0
Opponents		69	1389	20.1	35	0

FIELD GOALS	1-19	20-29	30-39	40-49	50+
Anderson	0/0	4/5	4/4	9/12	0/1
Hentrich	0/0	0/0	0/0	0/0	1/3
Elling TM	0/0	1/1	0/1	0/0	0/0
Titans	0/0	5/6	4/5	9/12	1/4
Opponents	0/0	12/12	5/7	3/6	3/3

Anderson: () (39G) (26G, 40G) (24G) (36G, 38G, 42B) (40G) (40G) (23G, 45G) (33G) (41G) () (45G, 43B) (50N, 27G) (41N) (44G, 43G) (40G, 27B)

(44G, 43G) (4UG, 27B)
Hentrich: () () () () () () () () (58N, 52B) () () () () () (50G) ()
Team: (33N, 22G) (39G) (26G, 40G) (24G) (36G, 38G, 42B) (40G) (40G) (23G, 45G) (58N, 33G, 52B) (41G) () (45G, 43B) (50N, 27G) (41N) (44G, 43G, 50G) (40G, 27B)

Opponents: (46N) (28G) () (31G) (39G, 53G) (21G, 50G) (29G, 29G) (28G, 50G) (39N, 29G) (35G, 48G, 44N) (29G, 41B) (47G, 20G, 37G) () (42G) (22G, 34N, 22G, 30G) (26G, 26G)

Carter 6.0, Bulluck 5.0, Long 5.0, Starks 4.5, LaBoy 3.5, Hall 2.5, Odom 2.0, Haynesworth 1.0, Williams 1.0, Schulters 1.0,

Titans 32.0, Opponents 44.0

TACKLES (Solo-Assists-Total)
Bulluck (108-63-171), Kassell (83-45-128), Carter (40-42-82),
Hall (42-30-72), Thompson (56-7-63), Haynesworth (39-23-62), Starks (28-25-53), Williams (42-10-52), Long (31-17-48), Odom (21-22-43), Dyson (34-6-40), Woolfolk (35-5-40), LaBoy (18-16-34), Nickey (28-6-34), Waddell (29-2-31), McGarrahan

PASSING	Att	Cmp	Pct	Yards	Yds/Att	TD	Int	Lg	Sk/Yds	Rating
Volek	357	218	61.1	2486	6.96	18	10	48t	30/216	87.1
McNair	215	129	60.0	1343	6.25	8	9	37t	13/95	73.1
Johnson	12	6	50.0	68	5.67	0	0	33	1/6	67.4
Hentrich	4	2	50.0	10	2.50	0	0	6	0/0	56.3
Bennett	1	1	100.0	26	26.00	1	0	26t	0/0	158.3
Titans	589	356	60.4	3933	6.68	27	19	48t	44/317	82.1
Opponents	524	333	63.5	4027	7.69	29	18	62	32/220	91.2

(26-3-29), Rolle (24-2-26), Ena (15-10-25), Boiman (7-17-24), Clauss (9-8-17), Schobel (10-5-15), Calmus (11-4-15), Schulters (12-0-12), Gardner (9-1-10), Thomas (5-2-7), Reynolds (4-1-5), Beckham (5-0-5), Amato (3-1-4) Team Totals: 774-373-1,147

USUAL STARTING LINEUP

OFFENS	DE .
WR	Derrick Mason (85)
LT	Brad Hopkins (72)
LG	Jacob Bell (60)
С	Justin Hartwig (77)
RG	Benji Olson (75)
RT	Fred Miller (71)
TE	Erron Kinney (88)
WR	Drew Bennett (83)
FB	Robert Holcombe (35)
QB	Steve McNair (9)/Billy Volek (7)
RB	Chris Brown (29)

DEFENSE

LE	Antwan Odom (98)
LT	Kevin Carter (93)
RT	Albert Haynesworth (92)
RE	Carlos Hall (97)
LLB	Rocky Boiman (50)
MLB	Brad Kassell (55)
RLB	Keith Bulluck (53)
LCB	Andre Dyson (22)
RCB	Samari Rolle (21)
SS	Tank Williams (25)
FS	Lamont Thompson (28)

SPECIALISTS

Gary Anderson (1) Craig Hentrich (15)

Pro Bowl All-Pro

GM: Floyd Reese; Head Coach: Jeff Fisher Asst. Coaches: Mike Heimerdinger (off. coord.), Jim Schwartz (def. coord.), George Henshaw (asst. head coach/off.), Dave McGinnis (LB), Chuck Cecil (S/Nickel), Ned James (off. asst.), Craig Johnson (QB), Alan Lowry (ST), Mike Munchak (OL), Sherman Smith (RB), Steve Walters (WR), Jim Washburn (DL), Steve Watterson (strength & rehab.), Everett Withers (DB)

AFC EAST	W	L	Т	Pct
New England	14	2	0	.875
* N.Y. Jets	10	6	0	.625
Buffalo	9	7	0	.562
Miami	4	12	0	.250
AFC NORTH	W	L	Т	Pct
Pittsburgh	15	1	0	.938
Baltimore	9	7	0	.562
Cincinnati	8	8	0	.500
Cleveland	4	12	0	.250
AFC SOUTH	W	L	Т	Pct
Indianapolis	12	4	0	.750
Jacksonville	9	7	0	.562
Houston	7	9	0	.438
Tennessee	5	11	0	.312
AFC WEST	W	L	Т	Pct
San Diego	13	3	0	.812
* Denver	10	6	0	.625
Kansas City	7	9	0	.438
Oakland	5	11	0	.312
NATIONAL FOOT				
NFC EAST	W	L	Т	Pct
Philadelphia	13	3	0	.812
N.Y. Giants	6	10	0	.375
Dallas	6	10	0	.375
Washington	6	10	0	.375
NFC NORTH	W	L	T	Pct
Green Bay	10	6	0	.625
* Minnesota	8	8	0	.500
Detroit	6	10	0	.375
Chicago	5	11	0	.312
NFC SOUTH	W	Ľ	T	Pct
Atlanta	11	5	0	.688
New Orleans	8	8	0	.500
Carolina	7	9	0	.438
Tampa Bay	5	11	0	.312
NFC WEST	W	L	T	Pct
	9	7	0	.562 .500
Seattle	0			
* St. Louis Arizona	8 6	8 10	0	.375

Wild Card for Playoffs

2003 SEASON (12-4 REGULAR SEASON, 1-1 PLAYOFFS) · 2ND PLACE AFC SOUTH

DATE	OPPONENT	SCORE	W/L	ATT
Sep. 7	OAKLAND	25-20	W	68,809
Sep.14	at Indianapolis	7-33	L	59,999
Sep. 21	NEW ORLEANS	27-12	W	68,809
Sep. 28	at Pittsburgh	30-13	W	63,244
Oct. 5	at New England	30-38	L	68,436
Oct. 12	HOUSTON	38-17	W	68,809
Oct. 19	at Carolina	37-17	W	72,851
Oct. 26	at Jacksonville	30-17	W	55,918
Nov. 2	BYE			
Nov. 9	MIAMI	31-7	W	68.809
Nov. 16	JACKSONVILLE	10-3	W	68,809
Nov. 23	at Atlanta	38-31	W	70,891
Dec.1	at NY Jets	17-24	L	77,710
Dec. 7	INDIANAPOLIS	27-29	L	68,809
Dec. 14	BUFFALO	28-26	W	68,809
Dec. 21	at Houston	27-24	W	70,758
Dec. 28	TAMPA BAY	33-13	W	68,809
Jan. 3	at Baltimore	20-17	W	69,452
Jan. 10 * Overtime	at New England	14-17	L	68,436

	TITANS	OPP
Total First Downs	310	275
Rushing	84	79
Passing	211	167
Penalty	15	29
3rd Down: Made/Att	86/211	51/184
3rd Down Pct.	40.8	27.7
4th Down: Made/Att	6/14	11/18
4th Down Pct.	42.9	61.1
Possession Avg.	32:52	27:08
Total Net Yards	5501	4901
Avg. Per Game	343.8	306.3
Total Plays	1013	926
Avg. Per Play	5.4	5.3
Net Yards Rushing	1623	1295
Avg. Per Game	101.4	80.9
Total Rushes	486	342
Avg. Per Play	3.3	3.8
Net Yards Passing	3878	3606
Avg. Per Game	242.4	225.4
Sacked/Yards Lost	25/153	38/223
Gross Yards	4031	3829
Att./Comp.	502/315	546/332
Completion Pct.	62.7	60.8
Had Intercepted	9	21
Punts/Average	71/43.9	78/42.2
Net Punting Avg.	71/37.8	78/35.9
Penalties/Yards	110/887	96/793
Fumbles/Ball Lost	24/12	21/13
Touchdowns	48	35
Rushing	11	10
Passing	30	20
Returns	7	5

BY PERIODS		1	2		3	4 (T	PTS
Titans		103	120	8	2 13	0	0	435
Opponents		52	75	7	5 12	2	0	324
SCORING	TD	RU	PA	RT	PAT	FG	S	TP
Anderson	0	0	0	0	42/42	27/31	0	123
Mason	8	0	8	0			0	48
McCareins	8	0	7	1			0	48
George	5	5	0	0			0	30
Calico	4	0	4	0			0	26
McNair	4	4	0	0			0	26
Bennett	4	0	4	0			0	24
Kinney	4	0	3	1			0	24
Holcombe	2	1	1	0			0	14
Hentrich	0	0	0	0	1/1	4/5	0	13
Dyson	2	0	0	2			0	12
Wycheck	2	0	2	0			0	12
Boiman	1	0	0	1			1	8
Berlin	1	0	1	0			0	6
Bulluck	1	0	0	1			0	6
Rolle	1	0	0	1			0	6
Volek	1	1	0	0			0	6
Nedney	0	0	0	0	0/1	1/1	0	3
Titans	48	11	30	7	43/44	32/37	1	435
Opponents	35	10	20	5	34/34	26/30	0	324

2-Pt Conversions: Calico, McNair, Holcombe, Titans 3-4, Opponents 0-1

RUSHING	No	Yds	Avg	Lg	TD
George	312	1031	3.3	27	5
Brown	56	221	3.9	28	0
Holcombe	63	201	3.2	21	1
McNair	38	138	3.6	23	4

				40	40.0	40	_
McCareins			1	13	13.0	13	0
Mason			3	11	3.7	7	0
Calico			1	5	5.0	5	0
Volek			11	4	0.4	5	1
O'Donnell			1	-1	-1.0	-1	0
Titans			486	1623	3.3	28	11
Opponents			342	1295	3.8	42	10
RECEIVING			No	Yds	Avg	Lg	TD
Mason			95	1303	13.7	50t	8
McCareins			47	813	17.3	73	7
Kinney			41	381	9.3	28	3
Bennett			32	504	15.8	48	4
George			22	163	7.4	22	0
Holcombe			19	121	6.4	11	1
Calico			18	297	16.5	45	4
Wycheck			17	165	9.7	25	2
Meier			13	159	12.2	27	0
Brown			8	61	7.6	11	0
Berlin			1	50	50.0	50t	1
McGarrahan			1	10	10.0	10	0
McNair			1	4	4.0	4	0
Titans			315	4031	12.8	73	30
Opponents			332	3829	11.5	86t	20
INTERCEPTION	ONS		No	Yds	Avg	Lg	TD
Rolle			6	141	23.5	52	0
Dyson			4	62	15.5	51t	2
Boiman			2	70	35.0	60t	1
Calmus			2	26	13.0	15	0
Bulluck			2	9	4.5	9	0
Tank Williams			2	0	0.0	0	0
Woolfolk			1	4	4.0	4	0
Beckham			1	0	0.0	0	0
Kearse			1	Ö	0.0	Ō	0
Titans			21	312	14.9	60t	3
Opponents			9	264	29.3	95t	3
PUNTING	No	Yds	Avg	Net	TB	In L	g B
Hentrich	71	3117	43.9		8	26 5	
Titans	71	3117	43.9		8	26 5	
Opponents	78	3290	42.2	35.9	3	24 6	5 0
PUNT RETUR	NS.	No	FC	Yds	Avg	Lg	TD
McCareins		29	17	330	11.4	58t	1
Mason		8	5	99	12.4	21	0
Titans		37	22	429	11.6	58t	1
Opponents		30	13	276	9.2	59t	1
Opponents		30	13	210	3.2	331	
KICKOFF RE	TUR	NS	No	Yds	Avg	Lg	TD
Schifino			35	703	20.1	39	0
McCareins			13	256	19.7	25	0
Mason			5	106	21.2	34	0
Jackson			3	77	25.7	31	0
Rerlin			4	73	18 3	25	0

Opponents	30	13	276	9.2	59t	1
KICKOFF RETU	JRNS	No	Yds	Avg	Lg	TD
Schifino		35	703	20.1	39	0
McCareins		13	256	19.7	25	0
Mason		5	106	21.2	34	0
Jackson		3	77	25.7	31	0
Berlin		4	73	18.3	25	0
Holcombe		4	38	9.5	20	0
Kinney		3	37	12.3	17	0
Meier		1	9	9.0	9	0
Titans		68	1299	19.1	39	0
Opponents		81	1521	18.8	71	0
FIELD GOALS		1-19	20-29	30-39	40-49	50+
Andorson		0/0	E/E	12/12	10/14	0/0

FIELD GUALS	1-19	20-29	30-39	40-49	30±
Anderson	0/0	5/5	12/12	10/14	0/0
Hentrich	0/0	0/0	2/2	2/2	0/1
Nedney	0/0	0/0	0/0	0/0	1/1
Titans	0/0	5/5	14/14	12/16	1/2
Opponents	0/0	11/11	6/9	8/9	1/1

Anderson: () () (22G, 43G) () (43G, 46N, 33G, 37G, 41G) (33G) (40G, 32G, 34G) (43G, 43G, 33G) (35G) (33G, 48N) (44N, 22G) (35G) (40G, 40G) (29G, 39G, 41N) (41G, 26G) (37G, 33G, 43G, 23G)

Hentrich: (49G, 34G, 33G) () () () (48G) () () () () () (52N) () () ()

(40G) (27G) (21G, 35G, 36G, 23G, 26G) (27G, 32G) (49G) (27G, 33G)

Kearse 9.5, Carter 5.5, Smith 4.5, Thomas 4.0, Bulluck 3.0, Hall 3.0, Haynesworth 2.5, Boiman 1.5, Calmus 1.0, Long 1.0, McGarrahan 1.0, Schulters 1.0, Tank Williams 0.5, Titans 38.0, Opponents 25.0

TACKLES (Solo-Assists-Total)
Bulluck (110-61-171), Sirmon (76-65-141), Schulters (68-21-89),
Tank Williams (58-23-81), Carter (49-30-79), Smith (36-37-73), Kearse (40-27-67), Hall (42-24-66), Dyson (54-10-64), Calmus (34-27-61), Boiman (26-29-55), Haynesworth (25-24-49), Kassell

PASSING	Att	Cmp	Pct	Yards	Yds/Att	TD	Int	Lg	Sk/Yds	Rating
McNair	400	250	62.5	3215	8.04	24	7	73	19/108	100.4
Volek	69	44	63.8	545	7.90	4	1	50t	6/45	101.4
O'Donnell	27	18	66.7	232	8.59	2	1	34t	0/0	102.7
Hentrich	5	2	40.0	25	5.00	0	0	15	0/0	56.3
Bennett	1	1	100.0	14	14.00	0	0	14	0/0	118.8
Titans	502	315	62.7	4031	8.03	30	9	73	25/153	100.3
Opponents	546	332	60.8	3829	7.01	20	21	86t	38/223	78.2

(23-18-41), Rolle (23-6-29), McGarrahan (20-7-27), Thomas (16-11-27), Atkins (11-9-20), Woolfolk (15-4-19), Beckham (16-1-17), Thompson (5-2-7), Echols (3-1-4), Long (2-0-2), Wells (1-0-1),

Kramer (0-0-0), Nickey (0-0-0) Team Totals: 753-437-1,190

USUAL STARTING LINEUP

OFFEN	SE
WR	Derrick Mason (85)
TE	Erron Kinney (88)
LT	Brad Hopkins (72)
LG	Zach Piller (69)
С	Justin Hartwig (77)
RG	Benji Olson (75)
RT	Fred Miller (71)
TE	Frank Wycheck (89)
WR	Drew Bennett (83)
WR	Justin McCareins (86)
QB	Steve McNair (9)

DEFENSE

Kevin Carter (93) ΙT Robaire Smith (98) Albert Haynesworth (92) RT Jevon Kearse (90) IIB Peter Sirmon (59) Rocky Calmus (54) MLB Keith Bulluck (53) Andre Dyson (22) Samari Rolle (21) I CB RCB SS Tank Williams (25) FS Lance Schulters (31)

Eddie George (27)

SPECIALISTS

Gary Anderson (1) Craig Hentrich (15)

NFL Co-MVP: Steve McNair Pro Bowl All-Pro

GM: Floyd Reese; Head Coach: Jeff Fisher Asst. Coaches: Mike Heimerdinger (off. coord.), Jim Schwartz (def. coord.), George Henshaw (asst. head coach/ off.), Gunther Cunningham (asst. head coach defense/LB), Chuck Cecil (def. asst.), Ned James (off. asst.), Craig Johnson (QB), Alan Lowry (ST), Mike Munchak (OL), Sherman Smith (RB), Steve Walters (WR), Jim Washburn (DL), Steve Watterson (strength & rehab.), Everett Withers (DB)

AMERICAN FOOT	BALL C	ONFERE	NCE ST	ANDINGS
AFC EAST	W	L	Т	Pct
New England	14	2	0	.875
Miami	10	6	0	.625
Buffalo	6	10	0	.375
N.Y. Jets	6	10	0	.375
AFC NORTH	W	L	Т	Pct
Baltimore	10	6	0	.625
Cincinnati	8	8	0	.500
Pittsburgh	6	10	0	.375
Cleveland	5	11	0	.312
AFC SOUTH	W	L	Т	Pct
Indianapolis	12	4	0	.750
* Tennessee	12	4	0	.750
Jacksonville	5	11	0	.312
Houston	5	11	0	.312
AFC WEST	W	L	Т	Pct
Kansas City	13	3	0	.812
* Denver	10	6	0	.625
Oakland	4	12	0	.250
San Diego	4	12	0	.250
NATIONAL FOOTE	ALL C	ONEEDE	NCE ST	ANDINGS
NFC EAST	W	L	T	Pct
Philadelphia	12	4	0	.750
* Dallas	10	6	0	.625
Washington	5	11	0	.312
N.Y. Giants	4	12	0	.250
NFC NORTH	w	L	Ť	Pct
Green Bav	10	6	0	.625
Minnesota	9	7	0	.562
Chicago	7	9	0	.438
Detroit	5	11	0	.312
NFC SOUTH	w	Ľ	Ť	Pct
Carolina	11	5	0	.688
New Orleans	8	8	0	.500
Tampa Bay	7	9	0	.438
Atlanta	5	11	0	.312
NFC WEST	w	i'	Ť	Pct
St. Louis	12	4	0	.750
* Seattle	10	6	0	.625
San Francisco	7	9	0	.438
Arizona	4	12	0	.250
Alizoila	4	12	U	.230
* Wild Card for Playor	ffs			

2002 SEASON (II-5 REGULAR SEASON, I-I PLAYOFFS) · IST PLACE AFC SOUTH

DATE	OPPONENT	SCORE	W/L	ATT
Sep. 8	PHILADELPHIA	27-24	W	68,804
Sep. 15	at Dallas	13-21	L	62,527
Sep. 22	CLEVELAND	28-31*	L	68,804
Sep. 29	at Oakland	25-52	L	58,719
Oct. 6	WASHINGTON	14-31	L	68,804
Oct. 13	JACKSONVILLE	23-14	W	68,804
Oct. 20	BYE			
Oct. 27	at Cincinnati	30-24	W	52,822
Nov. 3	at Indianapolis	23-15	W	56,752
Nov. 10	HOUSTON	17-10	W	68,804
Nov. 17	PITTSBURGH	31-23	W	68,804
Nov. 24	at Baltimore	12-13	L	69,365
Dec. 1	at N.Y. Giants	32-29*	W	78,640
Dec. 8	INDIANAPOLIS	27-17	W	68,804
Dec. 16	NEW ENGLAND	24-7	W	68,809
Dec. 22	at Jacksonville	28-10	W	51,033
Dec. 29	at Houston	13-3	W	70,694
Jan. 11	PITTSBURGH	34-31*	W	68,809
Jan. 19	at Oakland	24-41	L	62,544
* Overtime				

Total First Downs 312 297 Rushing 112 75 Passing 182 197 Penalty 18 25 3rd Down: Made/Att 94/216 76/202 3rd Down Pct. 43.5 37.6 4th Down: Made/Att 9/16 9/18 Avg. Per Game 329.5 310.3 Total Rushes 51 5.5 Avg. Per Game 122.0 89.0 Avg. P		TITANS	OPP
Passing 182 197 Penalty 18 25 3rd Down: Made/Att 94/216 76/202 3rd Down Pct. 43.5 37.6 4th Down: Made/Att 9/16 9/18 4th Down Pct. 56.3 50.0 Possession Avg. 32:47 27:13 Total Net Yards 5272 4964 Avg. Per Game 329.5 310.3 Total Plays 1032 974 Avg. Per Game 1032 974 Avg. Per Flay 5.1 5.1 Net Yards Rushing 1952 1424 Avg. Per Game 122.0 89.0 Total Rushes 511 372 Avg. Per Game 122.0 89.0 Avg. Per Game 202.0 89.0 Avg. Per Game 207.5 221.3 Sacked/Yards Lost 21/121 40/213 Gross Yards 3441 3753 Att./Comp. 500/306 562/33 Completion Pct. 61.2	Total First Downs		
Passing 182 197 Penalty 18 25 3rd Down: Made/Att 94/216 76/202 3rd Down Pct. 43.5 37.6 4th Down: Made/Att 9/16 9/18 4th Down Pct. 56.3 50.0 Possession Avg. 32:47 27:13 Total Net Yards 5272 4964 Avg. Per Game 329.5 310.3 Total Plays 1032 974 Avg. Per Game 1952 1424 Avg. Per Flay 5.1 5.1 Net Yards Rushing 1952 1424 Avg. Per Game 122.0 89.0 Total Rushes 511 372 Avg. Per Play 3.8 3.8 Net Yards Passing 3320 3540 Avg. Per Game 207.5 221.3 Sacked/Yards Lost 21/121 40/213 Gross Yards 3441 3753 Att./Comp. 500/306 562/33 Completion Pct. 61.	Rushina	112	75
Penalty 18 25 3rd Down: Made/Att 94/216 76/202 3rd Down Pct. 43.5 37.6 4th Down: Made/Att 9/16 9/18 4th Down Pct. 56.3 50.0 Possession Avg. 32:47 27:13 Total Net Yards 5272 4964 Avg. Per Game 329.5 310.3 Total Plays 1032 974 Avg. Per Game 1952 1424 Avg. Per Game 122.0 89.0 Yous Per Game 122.0 89.0 Avg. Per Game 122.0 89.0 Avg. Per Game 120.3 3.8 Avg. Per Game 207.5 221.3 Avg. Per Game 207.5 221.3 Sacked/Yards Lost 21/121 40/213 Gross Yards 3441 3753 Att./Comp. 500/306 562/339 Completion Pct. 61.2 60.3 Had Intercepted 15 18 Punts/Average		182	197
3rd Down Pct. 43.5 37.6 4th Down: Made/Att 9/16 9/18 4th Down Pct. 56.3 50.0 Possession Avg. 32:47 27:13 Total Net Yards 5272 4964 Avg. Per Game 329:5 310.3 Total Plays 1032 974 Avg. Per Play 5.1 5.1 Net Yards Rushing 1952 1424 Avg. Per Game 122.0 89.0 Total Rushes 511 372 Avg. Per Play 3.8 3.8 Net Yards Passing 3320 3540 Avg. Per Game 207.5 221.3 Sacked/Yards Lost 21/121 40/213 Gross Yards 3441 3753 Att./Comp. 500/306 562/339 Completion Pct. 61.2 60.3 Had Intercepted 15 18 Punts/Average 66/41.3 77/41.6 Net Punting Avg. 66/33.9 77/36.2 Penalties/Y		18	25
4th Down: Made/Att 9/16 9/18 4th Down Pct. 56.3 50.0 Possession Avg. 32:47 27:13 Total Net Yards 5272 4964 Avg. Per Game 329.5 310.3 Total Plays 1032 974 Avg. Per Game 1952 1424 Avg. Per Game 122.0 89.0 Total Rushes 511 372 Avg. Per Play 3.8 3.8 Net Yards Passing 3320 3540 Avg. Per Game 207.5 221.3 Sacked/Yards Lost 21/121 40/213 Gross Yards 3441 3753 Att./Comp. 500/306 562/339 Completion Pct. 61.2 60.3 Had Intercepted 15 18 Punts/Average 66/41.3 77/36.2 Penalties/Yards 112/891 99/853	3rd Down: Made/Att	94/216	76/202
4th Down Pct. 56.3 50.0 Possession Avg. 32:47 27:13 Total Net Yards 5272 4964 Avg. Per Game 329:5 310.3 Total Plays 1032 974 Avg. Per Play 5.1 5.1 Net Yards Rushing 1952 1424 Avg. Per Game 122.0 89.0 Total Rushes 511 37.2 Avg. Per Play 3.8 3.8 Net Yards Passing 3320 3540 Avg. Per Game 207.5 221.3 Sacked/Yards Lost 21/121 40/213 Gross Yards 3441 3753 Att./Comp. 500/306 56/2/339 Completion Pct. 61.2 60.3 Had Intercepted 15 18 Punts/Average 66/41.3 77/36.2 Penalties/Yards 112/891 99/853	3rd Down Pct.	43.5	37.6
Possession Avg. 32:47 27:13 Total Net Yards 5272 4964 Avg. Per Game 329.5 310.3 Total Plays 1032 974 Avg. Per Play 5.1 5.1 Net Yards Rushing 1952 1424 Avg. Per Game 122.0 89.0 Total Rushes 511 372 Avg. Per Play 3.8 3.8 Net Yards Passing 3320 3540 Avg. Per Game 207.5 221.3 Sacked/Yards Lost 21/121 40/213 Gross Yards 3441 3753 Att./Comp. 500/306 562/339 Completion Pct. 61.2 60.3 Had Intercepted 15 18 Punts/Average 66/41.3 77/41.6 Net Punting Avg. 66/33.9 77/36.2 Penalties/Yards 112/891 99/853	4th Down: Made/Att	9/16	9/18
Total Net Yards 5272 4964 Avg. Per Game 329.5 310.3 Total Plays 1032 974 Avg. Per Play 5.1 5.1 Net Yards Rushing 1952 1424 Avg. Per Game 122.0 89.0 Total Rushes 511 372 Avg. Per Play 3.8 3.8 Net Yards Passing 3320 3540 Avg. Per Game 207.5 221.3 Sacked/Yards Lost 21/121 40/213 Gross Yards 3441 3753 Att./Comp. 500/306 562/339 Completion Pct. 61.2 60.3 Had Intercepted 15 18 Punts/Average 66/41.3 77/41.6 Net Punting Avg. 66/33.9 77/36.2 Penalties/Yards 112/891 99/853	4th Down Pct.	56.3	50.0
Avg. Per Game 329.5 310.3 Total Plays 1032 974 Avg. Per Play 5.1 5.1 Net Yards Rushing 1952 1424 Avg. Per Game 122.0 89.0 Total Rushes 511 372 Avg. Per Play 3.8 3.8 Net Yards Passing 3320 3540 Avg. Per Game 207.5 221.3 Sacked/Yards Lost 21/121 40/213 Gross Yards 3441 3753 Att./Comp. 500/306 562/339 Completion Pct. 61.2 60.3 Had Intercepted 15 18 Punts/Average 66/41.3 77/46.2 Net Punting Avg. 66/33.9 77/36.2 Penalties/Yards 112/891 99/853	Possession Avg.	32:47	27:13
Total Plays 1032 974 Avg. Per Play 5.1 5.1 Net Yards Rushing 1952 1424 Avg. Per Game 122.0 89.0 Total Rushes 511 372 Avg. Per Play 3.8 3.8 Net Yards Passing 3320 3540 Avg. Per Game 207.5 221.3 Sacked/Yards Lost 21/121 40/213 Gross Yards 3441 3753 Att./Comp. 500/306 562/339 Completion Pct. 61.2 60.3 Had Intercepted 15 18 Punts/Average 66/41.3 77/41.6 Net Punting Avg. 66/33.9 77/36.2 Penalties/Yards 112/891 99/853	Total Net Yards	5272	4964
Avg. Per Play 5.1 5.1 Net Yards Rushing 1952 14224 Avg. Per Game 122.0 89.0 Total Rushes 511 372 Avg. Per Play 3.8 3.8 Net Yards Passing 3320 3540 Avg. Per Game 207.5 221.3 Sacked/Yards Lost 21/121 40/213 Gross Yards 3441 3753 Att./Comp. 500/306 562/339 Completion Pct. 61.2 60.3 Had Intercepted 15 18 Punts/Average 66/41.3 77/41.6 Penalties/Yards 112/891 99/853	Avg. Per Game	329.5	310.3
Net Yards Rushing 1952 1424 Avg. Per Game 122.0 89.0 Total Rushes 511 372 Avg. Per Play 3.8 3.8 Net Yards Passing 3320 3540 Avg. Per Game 207.5 221.3 Sacked/Yards Lost 21/121 40/213 Gross Yards 3441 3753 Att./Comp. 500/306 562/33 Completion Pct. 61.2 60.3 Had Intercepted 15 18 Punts/Average 66/41.3 77/41.6 Net Punting Avg. 66/33.9 77/36.2 Penalties/Yards 112/891 99/853		1032	974
Avg. Per Game 122.0 89.0 Total Rushes 511 372 Avg. Per Play 3.8 3.8 Net Yards Passing 3320 3540 Avg. Per Game 207.5 221.3 Sacked/Yards Lost 21/121 40/213 Gross Yards 3441 3753 Att./Comp. 500/306 562/339 Completion Pct. 61.2 60.3 Had Intercepted 15 18 Punts/Average 66/41.3 77/41.6 Net Punting Avg. 66/33.9 77/36.2 Penalties/Yards 112/891 99/853	Avg. Per Play		5.1
Total Rushes 511 372 Avg. Per Play 3.8 3.8 Net Yards Passing 3320 3540 Avg. Per Game 207.5 221.3 Sacked/Yards Lost 21/121 40/213 Gross Yards 3441 3753 Att./Comp. 500/306 562/339 Completion Pct. 61.2 60.3 Had Intercepted 15 18 Punts/Average 66/41.3 77/41.6 Net Punting Avg. 66/33.9 77/36.2 Penalties/Yards 112/891 99/853	Net Yards Rushing	1952	1424
Avg. Per Play 3.8 3.8 Net Yards Passing 3320 3540 Avg. Per Game 207.5 221.3 Sacked/Yards Lost 21/121 40/213 Gross Yards 3441 3753 Att./Comp. 500/306 562/339 Completion Pct. 61.2 60.3 Had Intercepted 15 18 Punts/Average 66/41.3 77/41.6 Net Punting Avg. 66/33.9 77/36.2 Penalties/Yards 112/891 99/853		122.0	89.0
Net Yards Passing 3320 3540 Avg. Per Game 207.5 221.3 Sacked/Yards Lost 21/121 40/213 Gross Yards 3441 3753 Att./Comp. 500/306 562/339 Completion Pct. 61.2 60.3 Had Intercepted 15 18 Punts/Average 66/41.3 77/41.6 Net Punting Avg. 66/33.9 77/36.2 Penalties/Yards 112/891 99/853	Total Rushes	511	372
Avg. Per Game 207.5 221.3 Sacked/Yards Lost 21/121 40/213 Gross Yards 3441 3753 Att./Comp. 500/306 562/339 Completion Pct. 61.2 60.3 Had Intercepted 15 18 Punts/Average 66/41.3 77/41.6 Net Punting Avg. 66/33.9 77/36.2 Penalties/Yards 112/891 99/853	Avg. Per Play	3.8	3.8
Sacked/Yards Lost 21/121 40/213 Gross Yards 3441 3753 Att./Comp. 500/306 562/339 Completion Pct. 61.2 60.3 Had Intercepted 15 18 Punts/Average 66/41.3 77/41.6 Net Punting Avg. 66/33.9 77/36.2 Penalties/Yards 112/891 99/853	Net Yards Passing	3320	3540
Gross Yards 3441 3753 Att./Comp. 500/306 562/339 Completion Pct. 61.2 60.3 Had Intercepted 15 18 Punts/Average 66/41.3 77/41.6 Net Punting Avg. 66/33.9 77/36.2 Penalties/Yards 112/891 99/853			221.3
Att./Comp. 500/306 562/339 Completion Pct. 61.2 60.3 Had Intercepted 15 18 Punts/Average 66/41.3 77/41.6 Net Punting Avg. 66/33.9 77/36.2 Penalties/Yards 112/891 99/853			
Completion Pct. 61.2 60.3 Had Intercepted 15 18 Punts/Average 66/41.3 77/41.6 Net Punting Avg. 66/33.9 77/36.2 Penalties/Yards 112/891 99/853	Gross Yards		
Had Intercepted 15 18 Punts/Average 66/41.3 77/41.6 Net Punting Avg. 66/33.9 77/36.2 Penalties/Yards 112/891 99/853	Att./Comp.		562/339
Punts/Average 66/41.3 77/41.6 Net Punting Avg. 66/33.9 77/36.2 Penalties/Yards 112/891 99/853			
Net Punting Avg. 66/33.9 77/36.2 Penalties/Yards 112/891 99/853			
Penalties/Yards 112/891 99/853			
Fumbles/Ball Lost 20/10 22/11			
Touchdowns 42 40			
Rushing 16 7			
Passing 22 27			
Returns 4 6	Returns	4	6

Titans		76	127	6	7 9		3	367
Opponents		72	71	6	8 11	0 :	3	324
SCORING	TD	RU	PA	RT	PAT	FG	s	TP
Nedney	0	0	0	0	36/36	25/31	0	111
George	14	12	2	0			0	86
Mason	5	0	5	0			0	30
K. Dyson	4	0	4	0			0	24
Simon	4	1	3	0			0	24
McNair	3	3	0	0			0	20
Bennett	2	0	2	0			0	12
McCareins	2	0	2	0			0	12
Wycheck	2	0	2	0			0	12
Bulluck	1	0	0	1			0	6
Coady	1	0	0	1			0	6
A. Dyson	1	0	0	1			0	6
Green	1	0	1	0			0	6
Meier	1	0	1	0			0	6
Sirmon	1	0	0	1			0	6
Titans	42	16	22	4	36/36	25/31	0	367
Opponents	40	7	27	6	36/36	14/21	0	324

BY PERIODS

2-Pt Conversions: George, McNair, Titans 2-6, Opponents 3-4

RUSHING	No	Yds	Avg	Lg	TD
George	343	1165	3.4	35	12
McNair	82	440	5.4	26	3
Holcombe	47	242	5.1	39	0
Green	21	71	3.4	12	0
McCareins	2	18	9.0	16	0
Simon	9	18	2.0	13	1
Hentrich	1	5	5.0	5	0

Comella	1	0	0.0	0	0
O'Donnell	3	-3	-1.0	-1	Ö
K. Dyson	2	-4	-2.0	5	Ō
Titans	511	1952	3.8	39	16
Opponents	372	1424	3.8	42	7
RECEIVING	No	Yds	Avg	Lg	TD
Mason	79	1012	12.8	40	5
K. Dyson	41	460	11.2	40	4
Wycheck	40	346	8.7	19	2
George	36	255	7.1	14t	2
Bennett	33	478	14.5	53	2
McCareins	19	301	15.8	55	2
Simon	16	167	10.4	42t	3
Kinney	13	173	13.3	31	0
Holcombe	10	91	9.1	18	0
Comella	10	70	7.0	17	0
Green	7	57	8.1	21	1
Meier	1	17	17.0	17t	1
Berlin	1	14	14.0	14	0
Titans	306	3441	11.2	55	22
Opponents	339	3753	11.1	75	27
INTERCEPTIONS	No	Yds	Avg	Lg	TD
Schulters	6	56	9.3	28	0
Sirmon	3	88	29.3	32t	1
A. Dyson	3	27	9.0	16t	1
Rolle	2	0	0.0	0	0
Coady	1	24	24.0	24t	1

INTERCEPTIONS	No	Yds	Avg	Lg	TD
Schulters	6	56	9.3	28	0
Sirmon	3	88	29.3	32t	1
A. Dyson	3	27	9.0	16t	1
Rolle	2	0	0.0	0	0
Coady	1	24	24.0	24t	1
Bulluck	1	5	5.0	5	0
Williams	1	0	0.0	0	0
Mitchell	1	-2	-2.0	-2	0
Titans	18	198	11.0	32t	3
Opponents	15	179	11.9	82t	2

PUNTING	No	Yds	Avg	Net	TB	In	Lg	В
Hentrich	65	2725	41.9	33.9	5	28	56	1
Titans	66	2725	41.3	33.9	5	28	56	1
Opponents	77	3202	41.6	36.2	10	22	61	1

PUNT RETURNS	No	FC	Yds	Avg	Lg	TD
Simon	13	6	113	8.7	30	0
Mason	9	12	60	6.7	21	0
McCareins	6	4	44	7.3	16	0
Titans	28	22	217	7.8	30	0
Opponents	28	19	390	13.9	83t	3
KICKOFF RETUR	RNS	No	Yds	Avg	Lg	TD
Simon		20	371	18.6	29	0
Berlin		13	260	20.0	32	0
M-O:		40	000	00.4	40	_

FIELD GOALS	1-19	20-29	30-39	40-49	50+
Opponents	74	1482	20.0	54	0
Titans	50	982	19.6	48	0
Green	1	10	10.0	10	0
Kinney	3	41	13.7	25	0
McCareins	13	300	23.1	48	0
beriin	13	260	20.0	32	U

Nedney		0/0	9/9	10/12	5/8	1/2
Titans		0/0	9/9	10/12	5/8	1/2
Opponents		1/2	3/3	5/7	4/6	1/3
Nadagu (220	470) (270	E20\	() () ()	(400	200	2211

Nedney: (33G, 47G) (37G, 53G) () () () (40G, 26G, 33G, 32N) (33G, 28G, 46G) (28G, 34G, 39G) (49N, 24G) (39N, 43G) (32G, 37G, 40G, 21G) (54N, 38G) (35G, 29G) (45N, 28G) (46N) (28G, 28G)

Opponents: (3OG) () (52N, 33G) (28G) (31G) () (44G) (46N) (51G) (31N, 37N) (26G, 43G) (38G, 36G, 19G) (44G, 44N) () (24G) (50N, 19N, 42G)

ОТ

Carter 10.0, C. Hall 8.0, Ford 3.5, Smith 2.5, Kearse 2.0, Schulters 2.0, Sirmon 2.0, Thornton 2.0, Williams 2.0, Bulluck 1.0, A. Dyson 1.0, Godfrey 1.0, Haynesworth 1.0, J. Thomas 1.0

Titans 40.0, Opponents 21.0

TACKLES (Solo-Assists-Total)

Bulluck (116-64-180), Sirmon (83-47-130), Schulters (75-19-94), Smith (41-32-73), Carter (42-29-71), Hall (43-27-70), Williams (55-14-69), A. Dyson (54-7-61), Haynesworth (31-24-55), Mitchell (40-11-51), Ford (24-21-45), Rolle (37-7-44), Godfrey (27-17-44), Thornton (21-23-44), Chamberlin (14-13-27), Echols (13-6-19), Thomas (11-5-16), Calmus (9-4-13), Aldridge (8-5-13), Coady (10-2-12), Kearse (6-5-11), Morris (7-2-9), Boiman (1-5-6), Beckham (1-0-1), Kassell (0-1-1) Team Totals: 769-390-1159

USUAL STARTING LINEUP

OFFENSE

Derrick Mason (85) WR Erron Kinney (88)/Greg Comella (33) TE/FB

Brad Hopkins (72) Zach Piller (69) Gennaro DiNapoli (64) LG C

RG Benji Olson (75) RT Fred Miller (71) TE Frank Wycheck (89) WR Kevin Dyson (87) Steve McNair (9)

DEFENSE

RB

Kevin Carter (93) LE IT John Thornton (78) Henry Ford (92) RT RE Carlos Hall (97) LLB Peter Sirmon (59) MLB Randall Godfrey (56) Keith Bulluck (53) RLB LCB Andre Dyson (22) RCB Samari Rolle (21)

Tank Williams (25) Lance Schulters (31)

Eddie George (27)

SPECIALISTS

Joe Nedney (6) Craig Hentrich (15)

Pro Bowl All-Pro

SS

FS

GM: Floyd Reese; Head Coach: Jeff Fisher Asst. Coaches: Mike Heimerdinger (off. coord.), Jim Schwartz (def. coord.), George Henshaw (asst. head coach/off.), Gunther Cunningham (asst. head coach defense/LB), Chuck Cecil (def. asst.), Ned James (off. asst.), Craig Johnson (QB), Alan Lowry (ST), Mike Munchak (OL), Sherman Smith (RB), Steve Walters (WR), Jim Washburn (DL), Steve Watterson (strength & rehab.), Everett Withers

AMERICAN FOOTBALL CONFERENCE STANDINGS

AFC EAST	w	L	T	Pct
N.Y. Jets	9	7	0	.562
New England	9	7	0	.562
Miami	9	7	0	.562
Buffalo	8	8	0	.500
AFC NORTH	W	L	Т	Pct
Pittsburgh	10	5	1	.656
 * Cleveland 	9	7	0	.562
Baltimore	7	9	0	.438
Cincinnati	2	14	0	.125
AFC SOUTH	W	L	Т	Pct
AFC SOUTH Tennessee	W 11	L 5	T 0	Pct .688
		L 5 6		
Tennessee	11		0	.688
Tennessee * Indianapolis	11 10	6	0 0	.688 .625 .375 .250
Tennessee * Indianapolis Jacksonville	11 10 6	6 10	0 0 0	. 688 .625 .375
Tennessee * Indianapolis Jacksonville Houston	11 10 6 4	6 10 12	0 0 0 0	.688 .625 .375 .250
Tennessee * Indianapolis Jacksonville Houston AFC WEST	11 10 6 4 W	6 10 12 L	0 0 0 0 T	.688 .625 .375 .250 Pct
Tennessee * Indianapolis Jacksonville Houston AFC WEST Oakland	11 10 6 4 W 11	6 10 12 L 5	0 0 0 0 T	.688 .625 .375 .250 Pct .688

NATIONAL FOOTBALL CONFERENCE STANDINGS

NFC EAST	w		т	Pct
Philadelphia	12	4	0	.750
* N.Y. Giants	10	6	0	.625
	7	-	0	.438
Washington		9	•	
Dallas	5	11	0	.312
NFC NORTH	W	L	Т	Pct
Green Bay	12	4	0	.750
Minnesota	6	10	0	.375
Chicago	4	12	0	.250
Detroit	3	13	0	.188
NFC SOUTH	W	L	Т	Pct
Tampa Bay	12	4	0	.750
* Atlanta	9	6	1	.594
New Orleans	9	7	0	.562
Carolina	7	9	0	.438
NFC WEST	W	L	Т	Pct
San Francisco	10	6	0	.625
St. Louis	7	9	0	.438
Seattle	7	9	0	.438
Arizona	5	11	0	.312

PASSING	Att	Cmp	Pct	Yards	Yds/Att	TD	Int	Lg	Sk/Yds	Rating
McNair	492	301	61.2	3387	6.88	22	15	55	21/121	84.0
O'Donnell	5	3	60.0	24	4.80	0	0	0	0/0	72.1
Wycheck	2	1	50.0	13	6.50	0	0	13	0/0	70.8
Hentrich	1	1	100.0	17	17.0	0	0	17	0/0	118.8
Titans	500	306	61.2	3441	6.88	22	15	55	21/121	83.9
Opponents	562	339	60.3	3753	6.68	27	18	75	40/213	82.8

2001 SEASON (7-9 REGULAR SEASON, 0-0 PLAYOFFS) · 3RD PLACE AFC CENTRAL (TIED)

DATE	OPPONENT	SCORE	W/L	ATT
Sep. 9	MIAMI	23-31	L	68,798
Sep. 23	at Jacksonville	6-13	L	65,994
Sep. 30	BYE			
Oct. 7	at Baltimore	7-26	L	69,494
Oct. 14	TAMPA BAY	31-28*	W	68,798
Oct. 21	at Detroit	27-24	W	76,940
Oct. 29	at Pittsburgh	7-34	L	63,763
Nov. 4	JACKSONVILLE	28-24	W	68,798
Nov. 12	BALTIMORE	10-16	L	68,798
Nov. 18	at Cincinnati	20-7	W	63,865
Nov. 25	PITTSBURGH	24-34	L	68,801
Dec. 2	at Cleveland	31-15	W	72,818
Dec. 9	at Minnesota	24-42	L	64,271
Dec.16	GREEN BAY	26-20	W	68,804
Dec. 22	at Oakland	13-10	W	61,934
Dec. 30	CLEVELAND	38-41	L	68,798
Jan. 6	CINCINNATI	21-23	L	68,798
* Overtime				
		TITANI		000

	TITANS	OPP
Total First Downs	288	300
Rushing	87	79
Passing	179	192
Penalty	22	29
3rd Down: Made/Att	98/233	74/212
3rd Down Pct.	42.1	34.9
4th Down: Made/Att	2/15	7/14
4th Down Pct.	13.3	50.0
Possession Avg.	31:29	28:31
Total Net Yards	5352	5515
Avg. Per Game	334.5	344.7
Total Plays	1026	996
Avg. Per Play	5.2	5.5
Net Yards Rushing	1794	1431
Avg. Per Game	112.1	89.4
Total Rushes	468	405
Avg. Per Play	3.8	3.5
Net Yards Passing	3558	4084
Avg. Per Game	222.4	255.3
Sacked/Yards Lost	43/309	32/175
Gross Yards	3867	4259
Att./Comp.	515/307	559/328
Completion Pct.	59.6	58.7
Had Intercepted	17	13
Punts/Average	85/42.0	82/41.3
Net Punting Avg.	85/37.0	82/35.7
Penalties/Yards	119/1025	88/832
Fumbles/Ball Lost	18/11	21/11
Touchdowns	39	46
Rushing	12	17
Passing	23	27
Returns	4	2

Opponents		01	121	,	4 12	0 (,	300
SCORING	TD	RU	PA	RT	PAT	FG	s	TP
Nedney	0	0	0	0	34/35	20/28	0	94
Mason	10	0	9	1			0	62
K.Dyson	7	0	7	0			0	44
George	5	5	0	0			0	30
McNair	5	5	0	0			0	30
Wycheck	4	0	4	0			0	24
Green	2	1	1	0			0	12
Mitchell	2	0	0	2			0	12
Bennett	1	0	1	0			0	8
Hicks	1	1	0	0			0	6
Kinney	1	0	1	0			0	6
Myers	1	0	0	1			0	6
Fisk	0	0	0	0			1	2
Titans	38	12	23	4	34/35	20/28	1	336
Opponents	46	17	27	2	44/44	22/29	0	388

2-Pt Conversions: Mason, K. Dyson, Bennett, Titans 3-4, Opponents 1-2

84

73

90

86

336

BY PERIODS Titans

RUSHING	No	Yds	Avg	Lg	TD
George	315	939	3.0	27	5
McNair	75	414	5.5	24	5
Hicks	56	341	6.1	51	1
Green	15	71	4.7	21	1
O'Donnell	6	28	4.7	15	0
Wycheck	1	1	1.0	1	0
Titans	468	1794	3.8	51	12
Opponents	405	1431	3.5	48t	17

RECEIVING			No	Yds	Avg	Lg		TD
Mason			73	1128	15.5	71	-	9
Wycheck			60	672	11.2	30		4
K.Dyson			54	825	15.3	68	t	7
George			37	279	7.5	25	5	0
Kinney			25	263	10.5	24	4	1
Bennett			24	329	13.7	50)	1
Green			12	64	5.3	10)	1
Sanders			5	74	14.8	22	2	0
Hicks			5	22	4.4	9	9	0
McCareins			3	88	29.3	36	3	0
Meier			3	31	10.3	18	3	0
Natkin			2	42	21.0	27	7	0
Berlin			2	28	14.0	19	9	0
Coleman			1	19	19.0	19	9	0
Ours			1	3	3.0	3	3	0
Titans			307	3867	12.6	71	t	23
Opponents			328	4259	13.0	78	3	27
INTERCEPTION	ONS		No	Yds	Avg	Lg	3	TD
A. Dyson			3	36	12.0	36	3	0
Rolle			3	3	1.0	3	3	0
Bulluck			2	21	10.5	2	1	0
Robinson			2	13	6.5	13	3	0
Godfrey			1	5	5.0		5	0
Booker			1	0	0.0	()	0
Favors			1	0	0.0	()	0
Titans			13	78	6.0	36	3	0
Opponents			17	163	9.6	45	t	2
PUNTING	No	Yds	Avg	Net	TB	In	Lg	В
Hentrich	85	3567	42.0		8	28	70	0
Titans	85	3567	42.0	37.0	8	28	70	0

PUNT RETURNS	No	FC	Yds	Avg	Lg	TD
Mason	20	19	128	6.4	20	0
J.Walker	14	4	125	8.9	36	0
McCareins	2	0	29	14.5	18	0
Titans	36	23	282	7.8	36	0
Opponents	36	20	264	7.3	31	0
KICKOFF RETUR	NS	No	Yds	Avg	Lg	TD
Mason		34	748	22.0	101t	1
Berlin		13	253	19.5	32	0
Coleman		11	251	22.8	34	0
McCareins		4	70	17.5	21	0
J. Walker		3	33	11.0	19	0
Green		2	20	10.0	12	0
Bennett		1	11	11.0	11	0
Kinney		1	13	13.0	13	0
Long		1	10	10.0	10	0
Rolle		1	3	3.0	3	0
Titans		71	1413	19.9	101t	1
Opponents		57	1418	24.9	81	0

41.3

35.7 9 25 58 1

Titans	0/0	6/6	5/5	8/15	1/2
Opponents	0/0	4/4	15/17	2/7	1/1
Nedney: (51G) (47N, 2	2G,43G) (46N) (4	14G, 45G	i, 47N,49	G)
(38G, 4G, 30G, 46G) (4	18N) (51N,	46G) ((48N, 270	G) (41G,	37G)
(49G) (29G) (37G) (44h	N, 24G) (2	2G, 210	G) (31G)	()	

20-29 6/6

Opponents: (37G) (35G,37N,39G) (26G,25G) () (40B, 23G) (48N,42G, 27G) (38G) (31G,33G30G) () (39G),47N37G) () () (33G,54G) (40N,35G,33N,42N) (30G,44G) (30G,33G, 34G)

SACKS

FIELD GOALS

Nedney

Opponents

82 3388

Kearse 10.0, Evans 5.5, Fisk 2.5, Carter 2.0, Rolle 2.0, Smith 2.0, Favors 1.5, Morris 1.5, Bulluck 1..0, Chamberlin 1.0, Ford 1.0, Godfrey 1.0, Robinson 1.0

Titans 32.0, Opponents 43.0

TACKLES (Solo-Assists-Total)
Godfrey (79-32-111), Robinson (58-43-101) Phenix (63-24-87), Evans (53-24-77), Fisk (38-30-68), Kearse (39-25-64), Bulluck (35-29-64), Carter (39-22-61), Favors (34-27-61), A. Dyson (52-6-58), Rolle (52-4-56), Morris (34-12-46), Ford (24-20-44), Jenkins (12-3-15), Porter (26-5-31), Bishop (22-5-27), Mitchell (22-3-25), Salave'a (6-12-18), J. Walker (8-9-17), Smith (8-8-16). Chamberlin (12-3-15), Booker (6-2-8), Myers (2-2-4), Thomas (2-1-3), Green (1-0-1)

Team Totals: 751-352-1103

PASSING	Att	Cmp	Pct	Yards	Yds/Att	TD	Int	Lg	Sk/Yds	Rating
McNair	431	264	61.3	3350	7.77	21	12	71t	37/251	90.2
O'Donnell	76	42	55.3	496	6.53	2	2	35t	6/58	73.1
Volek	3	0	0.0	0	0.00	0	0	0	0/0	39.6
Green	2	0	0.0	0	0.00	0	2	0	0/0	0.0
Hentrich	2	0	0.0	0	0.00	0	1	0	0/0	0
Wycheck	1	1	100.0	21	21.00	0	0	21	0/0	118.8
Titans	515	307	59.6	3867	7.51	23	17	71t	43/309	84.2
Opponents	559	328	58.7	4259	7.62	27	13	78	32/175	89.1

USUAL STARTING LINEUP

OFFENSE

WR

Erron Kinney (88) TE/FB Brad Hopkins (72) Zach Piller (69)
Bruce Matthews (74) LG С RG Benji Olson (75) RT Fred Miller (71) TE Frank Wycheck (89) WR Kevin Dyson (87) Steve McNair (9) RB Eddie George (27)

Derrick Mason (85)

DEFENSE

Kevin Carter (93) Josh Evans (91) Jason Fisk (97) IT RT Jevon Kearse (90) RE LLB Greg Favors (51) Randall Godfrey (56) Eddie Robinson (55) MLB RLB LCB Andre Dyson (22) RCB Samari Rolle (21) SS Aric Morris (28) Perry Phenix (35) FS

SPECIALISTS

Joe Nedney (6) Craig Hentrich (15)

Pro Bowl All-Pro

1/2

GM: Floyd Reese; Head Coach: Jeff Fisher Asst. Coaches: Mike Heimerdinger (off. coord.), Jim Schwartz (def. coord.), George Henshaw (asst. head coach/off.), Gunther Cunningham (asst. head coach defense/LB), Chuck Cecil (def. asst.), Craig Johnson (off. asst.), Alan Lowry (ST), Mike Munchak (OL), Sherman Smith (RB), Steve Walters (WR), Jim Washburn (DL), Steve Watterson (strength & rehab.), Everett Withers (DB)

AMERICAN FOOTBALL CONFERENCE STANDINGS

AFC EAST	W	L	Т	Pct
New England	11	5	0	.688
* Miami	11	5	0	.688
* N.Y. Jets	10	6	0	.625
Indianapolis	6	10	0	.375
Buffalo	3	13	0	.188
AFC CENTRAL	W	L	Т	Pct
Pittsburgh	13	3	0	.812
* Baltimore	10	6	0	.625
Cleveland	7	9	0	.438
Tennessee	7	9	0	.438
Jacksonville	6	10	0	.375
Cincinnati	6	10	0	.375
AFC WEST	W	L	Т	Pct
Oakland	10	6	0	.625
Seattle	9	7	0	.562
Denver	8	8	0	.500
Kansas City	6	10	0	.375
San Diego	5	11	0	.312

NATIONAL FOOTBALL CONFERENCE STANDINGS

NFC EAST	W	L	Т	Pct
Philadelphia	11	5	0	.688
Washington	8	8	0	.500
N.Y. Giants	7	9	0	.438
Arizona	7	9	0	.438
Dallas	5	11	0	.312
NFC CENTRAL	W	L	Т	Pct
Chicago	13	3	0	.812
 * Green Bay 	12	4	0	.750
 * Tampa Bay 	9	7	0	.562
Minnesota	5	11	0	.312
Detroit	2	14	0	.125
NFC WEST	W	L	Т	Pct
St. Louis	14	2	0	.875
 * San Francisco 	12	4	0	.750
New Orleans	7	9	0	.438
Atlanta	7	9	0	.438
Carolina	1	15	0	.062

2000 SEASON (13-3 REGULAR SEASON, O-1 PLAYOFFS) · IST PLACE AFC CENTRAL

DATE	OPPONENT	SCORE	W/L	ATT
Sep. 3	at Buffalo	13-16	L	77,492
Sep. 10	KANSAS CITY	17-14*	W	68,203
Sep. 17	BYE			
Sep. 24	at Pittsburgh	23-20	W	51,769
Oct. 1	NY GIANTS	28-14	W	68,341
Oct. 8	at Cincinnati	23-14	W	63,406
Oct. 16	JACKSONVILLE	27-13	W	68,498
Oct. 22	at Baltimore	14-6	W	69,200
Oct. 30	at Washington	27-21	W	83,472
Nov. 5	PITTSBURGH	9-7	W	68,498
Nov. 12	BALTIMORE	23-24	L	68,490
Nov. 19	CLEVELAND	24-10	W	68,498
Nov. 26	at Jacksonville	13-16	L	65,454
Dec. 3	at Philadelphia	15-13	W	65,639
Dec. 10	CINCINNATI	35-3	W	68,498
Dec. 17	at Cleveland	24-0	W	72,318
Dec. 25	DALLAS	31-0	W	68,498
Jan. 7	BALTIMORE	10-24	L	68,527
* Overtime				

	TITANS	OPP
Total First Downs	299	215
Rushing	107	62
Passing	167	134
Penalty	25	19
3rd Down: Made/Att	97/228	68/221
3rd Down Pct.	42.5	30.8
4th Down: Made/Att	4/11	1/12
4th Down Pct.	36.4	8.3
Possession Avg.	33:48	26:12
Total Net Yards	5350	3814
Avg. Per Game	334.4	238.4
Total Plays	1036	908
Avg. Per Play	5.2	4.2
Net Yards Rushing	2085	1390
Avg. Per Game	130.3	86.9
Total Rushes	546	387
Net Yards Passing	3265	2424
Avg. Per Game	204.1	151.5
Sacked/Yards Lost	28/165	55/337
Gross Yards	3430	2761
Att./Comp.	462/286	466/242
Completion Pct.	61.9	51.9
Had Intercepted	16	17
Punts/Average	76/40.8	105/42.7
Net Punting Avg.	76/36.3	105/35.0
Penalties/Yards	107/870	97/778
Fumbles/Ball Lost	24/14	39/13
Touchdowns	38	20
Rushing	14	7
Passing	18	10
Returns	6	3

Opponents		36	50	3	0 7	5	0	191
SCORING	TD	RU	PA	RT	PAT	FG	s	TP
Del Greco	0	0	0	0	37/38	27/33	0	118
George	16	14	2	0			0	96
Mason	6	0	5	1			0	36
Wycheck	4	0	4	0			0	24
Neal	2	0	2	0			0	12
Thigpen	2	0	2	0			0	12
Bulluck	1	0	0	1			0	6
K.Dyson	1	0	1	0			0	6
Ford	1	0	0	1			0	6
Godfrey	1	0	0	1			0	6
Kinney	1	0	1	0			0	6
Phenix	1	0	0	1			0	6
Rolle	1	0	0	1			0	6
Thomas	1	0	1	0			0	6
Hentrich	0	0	0	0	0/0	0/1	0	0
Titans	38	14	18	6	37/38	27/34	0	346
Opponents	20	7	10	3	20/20	17/22	0	191

111

2-Pt Conversions: Titans 0-0, Opponents 0-0

BY PERIODS

RUSHING	No	Yds	Avg	Lg	TD
George	403	1509	3.7	35t	14
McNair	71	404	5.7	25	0
Thomas	61	175	2.9	20	0
Mason	1	1	1.0	1	0
Neal	1	-2	-2.0	-2	0
O'Donnell	9	-2	2	4	0
Titans	546	2085	3.8	35t	14
Opponents	387	1390	3.6	80t	7

PASSING	Att	Cmp	Pct	Yards	Yds/Att	TD	Int	Lg	Sk/Yds	Rating
McNair	396	248	62.6	2847	7.19	15	13	56t	24/141	83.2
O'Donnell	64	36	56.3	530	8.28	2	3	67	3/23	74.3
Wycheck	2	2	100.0	53	26.50	1	0	30t	0/0	158.3
Titans	462	286	61.9	3430	7.42	18	16	67	28/165	83.2
Opponents	466	242	51.9	2761	5.92	10	17	48	55/337	62.0

RECEIVING			No	Yds	Avg	Lg	9	TD
Wycheck			70	636	9.1	20	ĵ	4
Mason			63	895	14.2	34	4	5
George			50	453	9.1	24	4	2
Sanders			33	536	16.2	5	4	0
Kinney			19	197	10.4	19	9	1
Thigpen			15	289	19.3	56	t	2
Pickens			10	242	24.2	6	7	0
Neal			9	31	3.4		3	2
Thomas			8	35	4.4	9	t	1
Dyson			6	104	17.3	30	t	1
Roan			3	12	4.0	(3	0
Titans				3430	12.0	6		18
Opponents			242	2761	11.4	48	В	10
INTERCEPT	IONS		No	Yds	Avg	Lg		TD
Rolle			7	140	20.0	81	-	1
Sidney			3	19	6.3	19	-	0
Godfrey			2	25	12.5	24	-	1
D. Walker			2	4	2.0		4	0
Phenix			1	87	87.0	87	-	1
Bulluck			1	8	8.0	8	-	1
Booker			1	2	2.0		2	0
Titans			17	285	16.8	87	-	4
Opponents			16	236	14.8	42	t	3
		Yds	Avg	Net	TB	In	Lg	В
PUNTING	No							
Hentrich	76	3101	40.8	36.3	9	33	67	0
Hentrich Titans	76 76	3101 3101	40.8 40.8	36.3	9	33	67	0
Hentrich	76	3101	40.8					

Mason	51	17	662	13.0	69t	1
Thigpen	1	1	9	9.0	9	0
D.Walker	1	0	0	0.0	0	0
Titans	53	18	671	12.7	69t	1
Opponents	28	21	160	5.7	20	0
KICKOFF RETU	IRNS	No	Yds	Avg	Lg	TD
Mason		42	1132	27.0	66	0
Coleman		2	54	27.0	27	0
Leach		1	10	10.0	10	0
Neal		1	15	15.0	15	0
Thornton		1	16	16.0	16	0
Titans		47	1227	26.1	66	0
Opponents		76	1587	20.9	38	0
FIELD GOALS		1-19	20-29	30-39	40-49	50+
Del Greco		0/0	13/15	7/8	6/9	1/1
Hentrich		0/0	0/0	0/0	0/0	0/1
Titans		0/0	13/15	7/8	6/9	1/2

Del Greco:(38G, 27G) (36G) (24G, 40G, 40G) (46N) (22G, 41G, 33N, 34G) (26G, 44N, 28G) () (46G, 21G) (21G, 24N, 31G, 29G) (23G, 43N) (22G) (30G, 38G, 28N) (26G, 42G, 22G, 44G, 50G) () (33G) (21G)

5/5

6/8

6/7

0/2

0/0

38G) (23G, 40G) (45G) () ()

Opponents

ОТ

92

PTS

346

SACKS
Kearse 11.5, Holmes 8.0, Favors 5.5, Robinson 4.0, Salave'a 4.0, Thornton 4.0, Embray 3.5, Godfrey 3.0, Bishop 2.5, Smith 2.5, Fisk 2.0, Ford 2.0, Rolle 1.5, Killens 1.0 Titans 55.0, Opponents 28.0

PUNT RETURNS No

TACKLES (Solo-Assists-Total)
Godfrey (97-72-169), Bishop (76-29-105), Robertson (62-30-92), Robinson (59-32-91), Kearse (53-31-84), Fisk (41-35-76), Holmes (44-29-73), Favors (37-24-61), Thornton (27-28-55), Ford (28-19-47), Salave'a (22-21-43), Walker (40-3-43), Rolle (27-15-42), Phenix (20-5-25), Sidney (15-6-21), Bulluck (13-8-21), Booker (11-9-20), Embray (7-9-16), Myers (8-3-11), McCullough (6-2-8), Smith (4-2-6), Chamberlin (0-2-2), Killens (2-0-2), Morris (0-1-1) Team Totals: 693-416-1109

USUAL STARTING LINEUP

OFFENSE Derrick Mason (85) WR LT **Brad Hopkins (72)** Bruce Matthews (74) Kevin Long (60) Benji Olson (75) RG RT Fred Miller (71) Frank Wycheck (89) WR Chris Sanders (81) Steve McNair (9) QB Eddie George (27) RB

Lorenzo Neal (41)

DEFENSE

LE	Jevon Kearse (90)
LT	John Thornton (78)
RT	Jason Fisk (97)
RE	Kenny Holmes (99)
LLB	Greg Favors (51)
MLB	Randall Godfrey (56)
RLB	Eddie Robinson (55)
LCB	Denard Walker (25)
RCB	Samari Rolle (21)
SS	Blaine Bishop (23)
FS	Marcus Robertson (31)

SPECIALISTS

Al Del Greco (3) Craig Hentrich (15)

Pro Bowl All-Pro

GM: Floyd Reese; Head Coach: Jeff Fisher Asst. Coaches: Mike Heimerdinger (off. coord.), Gregg Williams (def. coord.), George Henshaw (asst. head coach/ off.), Jerry Gray (DB), Craig Johnson (off. asst.), Alan Lowry (ST), Mike Munchak (OL), Jim Schwartz (LB), Sherman Smith (RB), Ronnie Vinklarek (def. asst.), Steve Walters (WR), Jim Washburn (DL), Steve Watterson (strength &

AMERICAN FOOTBALL CONFERENCE STANDINGS

44			FUL
11	5	0	.688
10	6	0	.625
9	7	0	.563
8	8	0	.500
5	11	0	.313
W	L	Т	Pct
13	3	0	.813
12	4	0	.750
9	7	0	.563
7	9	0	.438
4	12	0	.250
3	13	0	.188
W	L	Т	Pct
12	4	0	.750
11	5	0	.688
7	9	0	.438
6	10	0	.375
1	15	0	.063
	10 9 8 5 W 13 12 9 7 4 3 W 12 11 7	111 5 100 6 9 7 8 8 8 5 111 W L 13 3 12 4 9 7 7 9 4 12 3 13 W L 12 4 11 5 7 9 6 10	11

NATIONAL FOOTBALL CONFERENCE STANDINGS

NFC EAST	W	L	Т	Pct
N.Y. Giants	12	4	0	.750
 * Philadelphia 	11	5	0	.688
Washington	8	8	0	.500
Dallas	5	11	0	.313
Arizona	3	13	0	.188
NFC CENTRAL	W	L	Т	Pct
Minnesota	11	5	0	.688
 * Tampa Bay 	10	6	0	.625
Green Bay	9	7	0	.563
Detroit	9	7	0	.563
Chicago	5	11	0	.313
NFC WEST	W	L	Т	Pct
New Orleans	10	6	0	.625
* St. Louis	10	6	0	.625
Carolina	7	9	0	.438
San Francisco	6	10	0	.375
Atlanta	4	12	0	.250

1999 SEASON (13-3 REGULAR SEASON, 3-1 PLAYOFFS) · 2ND PLACE AFC CENTRAL

DATE	OPPONENT	SCORE	W/L	ATT
Sep. 12	CINCINNATI	36-35	W	65,272
Sep. 19	CLEVELAND	26-9	W	65,904
Sep. 26	at Jacksonville	20-19	W	61,502
Oct. 3	at San Francisco	22-24	L	67,447
Oct. 10	BALTIMORE	14-11	W	65,486
Oct. 17	at New Orleans	24-21	W	51,875
Oct. 24	BYE			
Oct. 31	ST. LOUIS	24-21	W	66,415
Nov. 7	at Miami	0-17	L	74,109
Nov. 14	at Cincinnati	24-14	W	46,017
Nov. 21	PITTSBURGH	16-10	W	66,619
Nov. 28	at Cleveland	33-21	W	72,008
Dec. 5	at Baltimore	14-41	L	67,854
Dec. 9	OAKLAND	21-14	W	66,357
Dec. 19	ATLANTA	30-17	W	66,196
Dec. 26	JACKSONVILLE	41-14	W	66,641
Jan. 2	at Pittsburgh	47-36	W	48,025
Jan. 8	BUFFALO	22-16	W	66,782
Jan. 16	at Indianapolis	19-16	W	57,097
Jan. 23	at Jacksonville	33-14	W	75,206
Jan. 30	ST. LOUIS	16-23	L	72,625
* Overtime				

	TITANS	OPP
Total First Downs	294	300
Rushing	109	81
Passing	167	193
Penalty	18	26
3rd Down: Made/Att	83/217	70/200
3rd Down Pct.	38.2	35.0
4th Down: Made/Att	7/12	4/14
4th Down Pct.	58.3	28.6
Possession Avg.	31:30	28:30
Total Net Yards	5296	5245
Avg. Per Game	331.0	327.8
Total Plays	1011	994
Avg. Per Play	5.2	5.3
Net Yards Rushing	1811	1550
Avg. Per Game	113.2	96.9
Total Rushes	459	383
Net Yards Passing	3485	3695
Avg. Per Game	217.8	230.9
Sacked/Yards Lost	25/137	54/305
Gross Yards	3622	4000
Att./Comp.	527/304	557/312
Completion Pct.	57.7	56.0
Had Intercepted	13	16
Punts/Average	90/42.5	80/42.9
Net Punting Avg.	90/38.1	80/37.2
Penalties/Yards	114/1069	128/1010
Fumbles/Ball Lost	17/9	39/24
Touchdowns	46	39
Rushing	19	8
Passing	23	26
Returns	4	5

DI FERIODS					J	4 0		FIJ
Titans		113	97	8	5 9	7	0	392
Opponents		44	93	10	3 8	4	0	324
SCORING	TD	RU	PA	RT	PAT	FG	S	TP
Del Greco	0	0	0	0	43/43	21/25	0	106
E. George	13	9	4	0			0	78
McNair	8	8	0	0			0	48
Dyson	4	0	4	0			0	24
Thigpen	4	0	4	0			0	24
Neal	3	1	2	0			0	18
Roan	3	0	3	0			0	18
Byrd	2	0	2	0			0	12
Wycheck	2	0	2	0			0	12
Harris	1	0	1	0			0	8
Kearse	1	0	0	1			0	6
Mason	1	0	0	1			0	6
Mitchell	1	0	0	1			0	6
Sanders	1	0	1	0			0	6
Thomas	1	1	0	0			0	6
Walker	1	0	0	1			0	6
Thornton	0	0	0	0			1	2
Titans	46	19	23	4	43/43	21/25	4	392
Opponents	39	8	26	5	33/33	15/22	2	324

BY PERIODS

2-Pt Conversions: Harris, Titans 1-3, Opponents 4-6

RUSHING	No	Yds	Avg	Lg	TD
E. George	320	1304	4.1	40	9
McNair	72	337	4.7	38	8
Thomas	43	164	3.8	22	1
Dyson	1	3	3.0	3	0
Hentrich	2	1	0.5	1	0

PASSING	Att	Cmp	Pct	Yards	Yds/Att	TD	Int	Lg	Sk/Yds	Rating
McNair	331	187	56.5	2179	6.58	12	8	65t	16/74	78.6
O'Donnell	195	116	59.5	1382	7.09	10	5	54t	9/63	87.6
Wycheck	1	1	100.0	61	61.00	1	0	61t	0/0	158.3
Titans	527	304	57.7	3622	6.87	23	13	65t	25/137	83.1
Opponents	557	312	56.0	4000	7.18	26	16	78t	54/305	82.3

Neal	2	1	0.5	1t	1
O'Donnell	19	1	0.1	4	0
Titans	459	1811	3.9	40	19
Opponents	383	1550	4.0	72	8
RECEIVING	No	Yds	Avg	Lg	TD
Wycheck	69	641	9.3	35	2
Dyson	54	658	12.2	47t	4
E. George	47	458	9.7	54t	4
Thigpen	38	648	17.1	35	4
Harris	26	297	11.4	62t	1
Sanders	20	336	16.8	48t	1
Byrd	14	261	18.6	65t	2
Roan	9	93	10.3	24t	3
Thomas	9	72	8.0	26	0
Mason	8	89	11.1	31	0
Neal	7	27	3.9	8	2
Kent	3	42	14.0	25	0
Titans	304	3622	11.9	65t	23
Opponents	312	4000	12.8	78t	26
INTERCEPTIONS	No	Yds	Avg	Lg	TD
Rolle	4	65	16.3	30	0
Sidney	3	12	4.0	7	0
Holmos	2	17	0 5	10	0

INTERCEPTIONS	No	Yds	Avg	Lg	TD
Rolle	4	65	16.3	30	0
Sidney	3	12	4.0	7	0
Holmes	2	17	8.5	19	0
Dorsett	1	43	43.0	43	0
Mitchell	1	42	42.0	42t	1
Bowden	1	29	29.0	29	0
Walker	1	27	27.0	27	0
Fisk	1	17	17.0	17	0
Robertson	1	3	3.0	3	0
Jackson	1	2	2.0	2	0
Titans	16	257	16.1	43	1
Opponents	13	227	17.5	47t	2

PUNTING	No	Yds	Avg	Net	TB	In	Lg	В
Hentrich	90	3824	42.5	38.1	3	35	78	0
Titans	90	3824	42.5	38.1	3	35	78	0
Opponents	80	3435	42.9	37.2	5	25	72	2

PUNT RETURNS	No	FC	Yds	Avg	Lg	TD
Mason	26	15	225	8.7	65t	1
Preston TM	8	2	59	7.4	12	0
Byrd	2	0	8	4.0	8	0
S. George	1	0	18	18.0	18	0
Rolle	1	0	23	23.0	23	0
Sidney	1	0	4	4.0	4	0
Thigpen	1	0	21	21.0	21	0
Titans	40	17	358	9.0	65t	1
Opponents	45	22	335	7.4	32	0

KICKOFF RETURNS	No	Yds	Avg	Lg	TD
Mason	41	805	19.6	41	0
Preston TM	5	119	23.8	29	0
S. George	4	63	15.8	22	0
Byrd	2	16	8.0	9	0
Kent	2	24	12.0	13	0
Neal	2	15	7.5	14	0
Titans	56	1042	18.6	41	0
Opponents	76	1596	21.0	99t	2

FIELD GOALS	1-19	20-29	30-39	40-49	50+
Del Greco	1/1	8/8	7/9	4/6	1/1
Titans Opponents	1/1 0/0	8/8 4/4	7/9 4/7	4/6 6/9	1/1 1/2

Del Greco: (50G, 33G) (35G,44N) (44G, 48G) (21G, 22G,28G) () (42N,19G) (27G) (33N) (26G) () (27G,31G, 37N) (39G,33G) () (38G,27G,43N) (30G,20G) (42G)

Opponents: (33G,38G) (41G) (42G) (39G) (44G,46G,50G) (24G,42G) (54N,38N) (43N,46G) (32N) (44N,24G) () (21G,27G) (32N,45N) (32G) () ()

ОТ

Kearse 14.5, Robinson 6.0, Ford 5.5, Thornton 4.5, Fisk 4.0, Holmes 4.0, Bowden 3.5, Evans 3.5. Rolle 3.0, Bishop 2.5, Jones 1.0, Frederick 0.5, Jackson 0.5, Robertson 0.5, Wortham

0.5 Titans 54.0, Opponents 25.0

TACKLES (Solo-Assists-Total)

Bishop (80-33-113), Robinson (84-49-113), Robertson (64-28-92), Kearse (59-26-85), Bowden (54-27-81), Wortham (50-31-81), Fisk (41-39-80), Rolle (57-13-70), Walker (47-9-56), Evans (26-28-54), Ford (26-15-41), Phenix (32-7-39), Sidney (34-5-39), Holmes (20-18-38), Thornton (23-10-33), Killens (13-12-25), Jackson (18-4-22), Colman (12-9-21), Jones (12-7-19), Dorsett (10-1-11), Frederick (2-8-10), Salave'a (4-6-10), Mitchell (6-1-7), McCullough (3-0-3)
Team Totals: 760-383-1143

USUAL STARTING LINEUP

OFFENSE Kevin Dyson (87) WR

Brad Hopkins (72) Bruce Matthews (74) C RG Kevin Long (60) Benji Olson (75) RT Jon Runyan (69) ΤE Frank Wycheck (89) WR Yancey Thigpen (82) Steve McNair (9) QB Eddie George (27) FΒ Lorenzo Neal (41)

DEFENSE

Jevon Kearse (90) <u>LE</u> Josh Evans (91) Jason Fisk (97) RT RE Kenny Holmes (99) LLB Eddie Robinson (55) MLB Barron Wortham (52) Joe Bowden (58) RLB Denard Walker (25) RCB Samari Rolle (21) Blaine Bishop (23) Marcus Robertson (31) SS FS

SPECIALISTS

Al Del Greco (3) Craig Hentrich (15)

Pro Bowl All-Pro

GM: Floyd Reese; Head Coach: Jeff Fisher Asst. Coaches: George Henshaw (asst. head coach/ run game), Les Steckel (off. coord.), Gregg Williams (def. coord.), Bart Andrus (QB), O'Neill Gilbert (LB), Jerry Gray (DB), Alan Lowry (ST), Mike Munchak (OL), Jim Schwartz (def. asst.), Sherman Smith (RB), Steve Walters (WR), Jim Washburn (DL), Steve Watterson (strength & rehab.)

AMERICAN FOOTBALL CONFERENCE STANDINGS

AFC EAST	w	L	Т	Pct	
Indianapolis	13	3	0	.813	
* Buffalo	11	5	0	.688	
* Miami	9	7	0	.563	
N.Y. Jets	8	8	0	.500	
New England	8	8	0	.500	
AFC CENTRAL	W	L	Т	Pct	
Jacksonville	14	2	0	.875	
* Tennessee	13	3	0	.813	
Baltimore	8	8	0	.500	
Pittsburgh	6	10	0	.375	
Cincinnati	4	12	0	.250	
Cleveland	2	14	0	.125	
AFC WEST	W	L	Т	Pct	
Seattle	9	7	0	.563	
Kansas City	9	7	0	.563	
Oakland	8	8	0	.500	
San Diego	8	8	0	.500	
Denver	6	10	0	.375	

NATIONAL FOOTBALL CONFERENCE STANDINGS

Washington	10	6	0	.625
* Dallas	8	8	0	.500
N.Y. Giants	7	9	0	.438
Arizona	6	10	0	.375
Philadelphia	5	11	0	.313
NFC CENTRAL	W	L	Т	Pct
Tampa Bay	11	5	0	.688
* Minnesota	10	6	0	.625
* Detroit	8	8	0	.500
Green Bay	8	8	0	.500
Chicago	6	10	0	.375
NFC WEST	W	L	Т	Pct
St. Louis	13	3	0	.813
Carolina	8	8	0	.500
Atlanta	5	11	0	.313
San Francisco	4	12	0	.250
New Orleans	3	13	0	.188

* Wild Card for Playoffs

NFC EAST

1998 SEASON (8-8 REGULAR SEASON, O-O PLAYOFFS) · 2ND PLACE AFC CENTRAL

DATE	OPPONENT	SCORE	W/L	ATT
Sep. 6	at Cincinnati	23-14	W	55,848
Sep.13	SAN DIEGO	7-13	L	41,089
Sep. 20	at New England	16-27	L	59,973
Sep. 27	JACKSONVILLE	22-27	L	34,656
Oct. 4	BYE			
Oct. 11	at Baltimore	12-8	W	68,561
Oct. 18	CINCINANATI	44-14	W	33,288
Oct. 25	CHICAGO	20-23	L	40,089
Nov. 1	at Pittsburgh	41-31	W	58,222
Nov. 8	at Tampa Bay	31-22	W	65,054
Nov. 15	PITTSBURGH	23-14	W	41,104
Nov. 22	NY JETS	3-24	L	37,084
Nov. 29	at Seattle	18-20	L	59,048
Dec. 6	BALTIMORE	16-14	W	31,124
Dec. 13	at Jacksonville	16-13	W	65,657
Dec. 20	at Green Bay	22-30	L	59,888
Dec. 26	MINNESOTA	16-26	L	41,121
* Overtime				
			_	

	TITANS	OPP
Total First Downs	308	279
Rushing	118	81
Passing	171	170
Penalty	19	28
3rd Down: Made/Att	84/210	76/201
3rd Down Pct.	40.0	37.8
4th Down: Made/Att	4/11	3/16
4th Down Pct.	36.4	18.8
Possession Avg.	31:41	28:20
Total Net Yards	5261	5121
Avg. Per Game	328.8	320.1
Total Plays	1016	955
Avg. Per Play	5.2	5.4
Net Yards Rushing	1970	1610
Avg. Per Game	123.1	100.6
Total Rushes	462	414
Net Yards Passing	3291	3511
Avg. Per Game	205.7	219.4
Sacked/Yards Lost	35/191	30/172
Gross Yards	3482	3683
Att./Comp.	519/305	511/319
Completion Pct.	58.8	62.4
Had Intercepted	10	12
Punts/Average	69/47.2	74/43.1
Net Punting Avg.	69/39.2	74/37.2
Penalties/Yards	126/1135	93/704
Fumbles/Ball Lost	25/9	11/7
Touchdowns	32	34
Rushing	12	9
Passing	16	24
Returns	4	1

BY PERIODS		1	2			4 0	т	PTS
Oilers		54	112	7	1 9	3	0	380
Opponents		58	69	8	7 10	6	0	320
SCORING	TD	RU	PA	RT	PAT	FG	s	TP
		_						
Del Greco	0	0	0	0	28/28	36/39	0	136
E. George	6	5	1	0			0	38
McNair	4	4	0	0			0	24
Davis	3	0	3	0			0	18
Mason	3	0	3	0			0	18
Thigpen	3	0	3	0			0	18
Bowden	2	0	0	2			0	12
Dyson	2	0	2	0			0	12
Harris	2	0	2	0			0	12
Thomas	2	2	0	0			0	12
Wycheck	2	0	2	0			0	12
Archie	1	1	0	0			0	6
Marts	1	0	0	1			0	6
Roan	1	0	0	1			0	6
Hentrich	0	0	0	0	0/0	0/1	0	0
Oilers	32	12	16	4	28/28	36/40	0	330
Opponents	34	9	24	1	29/29	25/30	2	320

2-Pt Conversions: E. George, Oilers 1-4, Opponents 4-5

RUSHING	No	Yds	Avg	Lg	TD
E. George	348	1294	3.7	37t	5
McNair	77	559	7.3	71t	4
Thomas	24	100	4.2	21	2
Archie	6	24	4.0	20	1
Dyson	1	4	4.0	4	0
Stepnoski	1	0	0.0	0	0
Hentrich	1	-1	-1.0	-1	0
Krieg	3	-1	3	0	0

PASSING	Att	Cmp	Pct	Yards	Yds/Att	TD	Int	Lg	Sk/Yds	Rating
McNair	492	289	58.7	3228	6.56	15	10	47	33/176	80.1
Krieg	21	12	57.1	199	9.48	0	0	55	2/15	89.2
S. Matthews	3	2	66.7	24	8.00	0	0	13	0/0	91.0
Archie	2	1	50.0	18	9.00	1	0	18t	0/0	120.8
Hentrich	1	1	100.0	13	13.00	0	0	13	0/0	118.8
Oilers	519	305	58.8	3482	6.71	16	10	55	35/191	81.3
Opponents	511	319	62.4	3683	7.21	24	12	76t	30/172	90.0

Sanders			11	-9	-9.0	-9	0
Oilers			462	1970	4.3	71t	12
Opponents			414	1610	3.9	66	9
RECEIVING			No	Yds	Avg	Lg	TD
Wycheck			70	768	11.0	38	2
Harris			43	412	9.6	32	2
Thigpen			38	493	13.0	55	3
E. George			37	310	8.4	29	1
Davis			32	461	14.4	38	3
Mason			25	333	13.3	47	3
Dyson			21	263	12.5	47 45t	2
Roan			13	93	7.2	16	0
Byrd			6	71	11.8	18	0
Thomas			6	55	9.2	20	0
			5	136	27.2	46	
Sanders Archie			5 5	25	5.0	46 7	0
Kent			5 4	25 62	15.5	23	0
Oilers			305	3482	11.4		16
			319	3683	11.5	76t	24
Opponents			319	3003	11.5	701	24
INTERCEPTI	ONS		No	Yds	Avg	Lg	TD
Lewis			4	40	10.0	33	0
D. Walker			2	6	3.0	6	0
Marts			1	27	27.0	27t	1
Bishop			1	13	13.0	13	0
Robinson			1	11	11.0	11	0
Bowden			1	1	1.0	1t	1
Jackson			1	0	0.0	0	0
Robertson			1	0	0.0	0	0
Oilers			12	98	8.2	33	2
Opponents			10	88	8.8	34	1
PUNTING	No	Yds	Avg	Net	тв	In Lg	В
Hentrich	69				11		
							Λ
		3258	47.2			18 71	0
Oilers	69	3258	47.2	39.2	11	18 71	0
							0
Oilers Opponents PUNT RETUR	69 74	3258 3190 No	47.2 43.1 FC	39.2 37.2 Yds	11 8 Avg	18 71 25 67 Lg	0
Oilers Opponents PUNT RETUR Mason	69 74	3258 3190 No 31	47.2 43.1 FC	39.2 37.2 Yds 228	11 8 Avg 7.4	18 71 25 67 Lg 25	0
Oilers Opponents PUNT RETUR Mason Archie	69 74	3258 3190 No 31 7	47.2 43.1 FC 11 6	39.2 37.2 Yds 228 52	11 8 Avg 7.4 7.4	18 71 25 67 Lg 25 22	0 1 TD 0 0
Oilers Opponents PUNT RETUR Mason Archie Oilers	69 74	3258 3190 No 31 7 38	47.2 43.1 FC 11 6 17	39.2 37.2 Yds 228 52 280	11 8 Avg 7.4 7.4 7.4	18 71 25 67 Lg 25 22 25	0 1 TD 0 0
Oilers Opponents PUNT RETUR Mason Archie	69 74	3258 3190 No 31 7	47.2 43.1 FC 11 6	39.2 37.2 Yds 228 52	11 8 Avg 7.4 7.4	18 71 25 67 Lg 25 22	0 1 TD 0 0
Oilers Opponents PUNT RETUR Mason Archie Oilers	69 74 RNS	3258 3190 No 31 7 38 34	47.2 43.1 FC 11 6 17	39.2 37.2 Yds 228 52 280	11 8 Avg 7.4 7.4 7.4	18 71 25 67 Lg 25 22 25	0 1 TD 0 0
Oilers Opponents PUNT RETUR Mason Archie Oilers Opponents	69 74 RNS	3258 3190 No 31 7 38 34	47.2 43.1 FC 11 6 17 16	39.2 37.2 Yds 228 52 280 332	11 8 7.4 7.4 7.4 9.8	18 71 25 67 Lg 25 22 25 22 43	0 1 TD 0 0
Oilers Opponents PUNT RETUR Mason Archie Oilers Opponents KICKOFF RE	69 74 RNS	3258 3190 No 31 7 38 34	47.2 43.1 FC 11 6 17 16	39.2 37.2 Yds 228 52 280 332 Yds	11 8 Avg 7.4 7.4 7.4 9.8	18 71 25 67 Lg 25 22 25 43 Lg	0 1 TD 0 0 0
Oilers Opponents PUNT RETUR Mason Archie Oilers Opponents KICKOFF RE Mason	69 74 RNS	3258 3190 No 31 7 38 34	47.2 43.1 FC 11 6 17 16 No 42	39.2 37.2 Yds 228 52 280 332 Yds 913	11 8 7.4 7.4 7.4 9.8 Avg 21.7	18 71 25 67 Lg 25 22 25 43 Lg 50	0 1 TD 0 0 0 0
Oilers Opponents PUNT RETUF Mason Archie Oilers Opponents KICKOFF RE Mason Archie	69 74 RNS	3258 3190 No 31 7 38 34	47.2 43.1 FC 11 6 17 16 No 42 8	39.2 37.2 Yds 228 52 280 332 Yds 913 154	11 8 7.4 7.4 7.4 9.8 Avg 21.7 19.3	18 71 25 67 Lg 25 22 25 43 Lg 50 26	0 1 TD 0 0 0 0 TD
Oilers Opponents PUNT RETUR Mason Archie Oilers Opponents KICKOFF RE Mason Archie Thomas	69 74 RNS	3258 3190 No 31 7 38 34	47.2 43.1 FC 11 6 17 16 No 42 8 3	39.2 37.2 Yds 228 52 280 332 Yds 913 154 64	11 8 7.4 7.4 7.4 9.8 Avg 21.7 19.3 21.3	18 71 25 67 25 22 25 22 25 43 Lg 50 26 39	0 1 TD 0 0 0 0 TD
Oilers Opponents PUNT RETUR Mason Archie Oilers Opponents KICKOFF RE Mason Archie Thomas Harris Roan	69 74 RNS	3258 3190 No 31 7 38 34	47.2 43.1 FC 11 6 17 16 No 42 8 3 1	39.2 37.2 Yds 228 52 280 332 Yds 913 154 64 3 4	11 8 7.4 7.4 7.4 9.8 Avg 21.7 19.3 21.3 3.0	18 71 25 67 Lg 25 22 25 43 Lg 50 26 39 3	0 1 TD 0 0 0 0 TD
Oilers Opponents PUNT RETUR Mason Archie Oilers Opponents KICKOFF RE Mason Archie Thomas Harris	69 74 RNS	3258 3190 No 31 7 38 34	47.2 43.1 FC 11 6 17 16 No 42 8 3 1	39.2 37.2 Yds 228 52 280 332 Yds 913 154 64 3	7.4 7.4 7.4 9.8 Avg 21.7 19.3 21.3 3.0 4.0	18 71 25 67 Lg 25 22 25 43 Lg 50 26 39 3 11	0 1 TD 0 0 0 0 TD
Oilers Opponents PUNT RETUR Mason Archie Oilers Opponents KICKOFF RE Mason Archie Thomas Harris Roan Wycheck	69 74 RNS	3258 3190 No 31 7 38 34	47.2 43.1 FC 11 6 17 16 No 42 8 3 1 1	39.2 37.2 Yds 228 52 280 332 Yds 913 154 64 3 4 10	7.4 7.4 9.8 Avg 21.7 19.3 21.3 3.0 4.0 10.0	18 71 25 67 Lg 25 22 25 43 Lg 50 26 39 3 11 10	0 1 TD 0 0 0 0 TD 0 0 0
Oilers Opponents PUNT RETUR Mason Archie Oilers Opponents KICKOFF RE Mason Archie Thomas Harris Roan Wycheck Oilers Opponents	69 74 RNS	3258 3190 No 31 7 38 34 NS	47.2 43.1 FC 11 6 17 16 No 42 8 3 1 1 1 56 55	39.2 37.2 Yds 228 52 280 332 Yds 913 154 64 3 4 10 1148 1114	7.4 7.4 9.8 Avg 21.7 19.3 21.3 3.0 4.0 10.0 20.5 20.3	18 71 25 67 Lg 25 22 25 43 Lg 50 26 39 3 11 10 50 47	0 1 TD 0 0 0 0 TD 0 0 0 0 0
Oilers Opponents PUNT RETUR Mason Archie Oilers Opponents KICKOFF RE Mason Archie Thomas Harris Roan Wycheck Oilers Opponents FIELD GOAL	69 74 RNS	3258 3190 No 31 7 38 34 NS	47.2 43.1 FC 11 6 17 16 No 42 8 3 1 1 1 5 5 5 5	39.2 37.2 Yds 228 52 280 332 Yds 913 154 64 3 4 10 1148 1114 20-29	Avg 7.4 7.4 9.8 Avg 21.7 19.3 21.3 3.0 4.0 10.0 20.5 20.3	18 71 25 67 25 22 25 43 Lg 50 26 39 3 11 10 50 47	TD 0 0 0 0 0 0 0 0 0 0 0 0 0 0 0 0 0 0 0
Oilers Opponents PUNT RETUR Mason Archie Oilers Opponents KICKOFF RE Mason Archie Thomas Harris Roan Wycheck Oilers Opponents FIELD GOAL Del Greco	69 74 RNS	3258 3190 No 31 7 38 34 NS	47.2 43.1 FC 11 6 17 16 No 42 8 3 1 1 1 5 5 5 5	39.2 37.2 Yds 228 52 280 332 Yds 913 154 64 3 4 10 1148 1114 20-29 8/8	11 8 7.4 7.4 9.8 Avg 21.7 19.3 21.3 3.0 4.0 10.0 20.5 20.3 30-39 15/15	18 71 25 67 25 22 25 43 Lg 50 26 39 3 11 10 50 47 40-49 12/15	0 1 1 0 0 0 0 0 0 0 0 0 0 0 0 0 0 0 0 0
Oilers Opponents PUNT RETUR Mason Archie Oilers Opponents KICKOFF RE Mason Archie Thomas Harris Roan Wycheck Oilers Opponents FIELD GOAL Del Greco Hentrich	69 74 RNS	3258 3190 No 31 7 38 34 NS	47.2 43.1 FC 11 6 17 16 No 42 8 3 1 1 1 56 55	39.2 37.2 Yds 228 52 280 332 Yds 913 154 64 3 4 10 1148 1114	11 8 7.4 7.4 9.8 21.7 19.3 21.3 3.0 4.0 10.0 20.5 20.3 30-39 15/15 0/0	18 71 25 67 25 22 25 43 Lg 50 26 39 3 11 10 50 47	0 1 TD 0 0 0 0 0 0 0 0 0 0 0 0 0 0 0 0 0 0
Oilers Opponents PUNT RETUR Mason Archie Oilers Opponents KICKOFF RE Mason Archie Thomas Harris Roan Wycheck Oilers Opponents FIELD GOAL Del Greco	69 74 RNS	3258 3190 No 31 7 38 34 NS	47.2 43.1 FC 11 6 17 16 No 42 8 3 1 1 1 5 5 5 5	39.2 37.2 Yds 228 52 280 332 Yds 913 154 64 3 4 10 1148 1114 20-29 8/8	11 8 7.4 7.4 9.8 Avg 21.7 19.3 21.3 3.0 4.0 10.0 20.5 20.3 30-39 15/15	18 71 25 67 25 22 25 43 Lg 50 26 39 3 11 10 50 47 40-49 12/15	0 1 1 0 0 0 0 0 0 0 0 0 0 0 0 0 0 0 0 0

Del Greco: (38G, 31G, 48G, 47G) () (34G, 26G, 45G) (34G, 32G, 32G) (26G, 42N, 29G) (35G, 38G, 42G) (29G, 19G) (43N, 32G) (45G, 41N) (46G, 24G, 22G) (34G) (26G, 30G, 43G, 42G) (48G, 48G, 34G) (28G, 30G, 41G) () (36G, 33G, 45G) Hentrich: () () () () () (49B) () () () () () () () ()

Opponents: () (48G, 23G, 51N) (43G, 41G) (18G, 36G) (21G, 45G) () (39G, 26G, 34N, 33G) (52N) (46G, 30G, 24G) (36B) (39N, 43G) (50G, 48G) () (21G, 29G) (38G, 40G, 40G) (39G, 23G, 39G)

Marts 4.0, Evans 3.5, Robinson 3.5, Bishop 3.0, Holmes 2.5, Cook 2.0, Lyons 2.0, Rolle 2.0, Bowden 1.5, Ford 1.5, Jackson 1.5, Lewis 1.0, Salave'a 1.0, G. Walker 1.0

Oilers 30.0, Opponents 35.0

TACKLES (Solo-Assists-Total)

Bowden (88-57-145), Robinson (80-58-139), Bishop (74-42-116), D. Walker (71-20-91), Marts (52-33-85), Lewis (62-19-81), G. Walker (47-31-78), Robertson (46-29-75), Jackson (48-24-72), Evans (31-23-54), Lyons (25-22-47), Holmes (21-25-46), Ford (22-17-39), Rolle (22-8-30), Phenix (17-11-28), Cook (16-10-26), Roberson (10-15-25), Sidney (17-2-19), Salave'a (11-3-14), Wortham (5-4-9), Dorsett (4-4-8), Killens (4-5-9), Jones (1-1-2), McCullough (1-0-1), Stallings (0-1-1), Sutton (1-0-1) Team Totals: 776-465-1241

USUAL STARTING LINEUP

OFFENS	SE
WR	Willie Davis (84)
LT	Brad Hopkins (72)
LG	Bruce Matthews (74)
С	Mark Stepnoski (53)
RG	Jason Layman (66)
RT	Jon Runyan (75)
TE	Jackie Harris (88)
WR	Yancey Thigpen (82)
QB	Steve McNair (9)

Eddie George (27)

Frank Wycheck (89)

DEFENSE

TE

Pratt Lyons (98) IT Gary Walker (96) Henry Ford (92) RT RE James Roberson (90) LLB Lonnie Marts (51) MLB Joe Bowden (58) Eddie Robinson (55) RLB LCB Denard Walker (25) RCB Darryll Lewis (29) SS Blaine Bishop (23) FS Marcus Robertson (31)

SPECIALISTS

Al Del Greco (3) Craig Hentrich (15)

Pro Bowl

All-Pro

GM: Floyd Reese; Head Coach: Jeff Fisher Asst. Coaches: Les Steckel (off. coord.), Gregg Williams (def. coord.), Bart Andrus (off. asst./QB), Greg Brown (DB), O'Neill Gilbert (LB), Jerry Gray (def. asst./nickel), George Henshaw (off. line/TE), Alan Lowry (WR), Mike Munchak (OL), Rex Norris (DL), Russ Purnell (ST), Sherman Smith (RB), Steve Watterson (strength & rehab.)

AMERICAN FOOTBALL CONFERENCE STANDINGS

AFC EAST	w	L	Т	Pct
N.Y. Jets	12	4	0	.625
* Miami	10	6	0	.625
* Buffalo	10	6	0	.625
* New England	9	7	0	.563
Indianapolis	3	13	0	.188
AFC CENTRAL	W	L	Т	Pct
Jacksonville	11	5	0	.688
Tennessee	8	8	0	.500
Pittsburgh	7	9	0	.438
Baltimore	6	10	0	.375
Cincinnati	3	13	0	.188
AFC WEST	W	L	Т	Pct
Denver	14	2	0	.875
Oakland	8	8	0	.500
Seattle	8	8	0	.500
Kansas City	7	9	0	.438
San Diego	5	11	0	.313

NATIONAL FOOTBALL CONFERENCE STANDINGS

NFC EAST	W	L	Т	Pct
Dallas	10	6	0	.625
* Arizona	9	7	0	.563
N.Y. Giants	8	8	0	.500
Washington	6	10	0	.375
Philadelphia	3	13	0	.188
NFC CENTRAL	W	L	Т	Pct
Minnesota	15	1	0	.938
 * Green Bay 	11	5	0	.688
Tampa Bay	8	8	0	.500
Detroit	5	11	0	.313
Chicago	4	12	0	.250
NFC WEST	W	L	Т	Pct
Atlanta	14	2	0	.875
 * San Francisco 	12	4	0	.750
New Orleans	6	10	0	.375
Carolina	4	12	0	.250
St. Louis	4	12	0	.250

1997 SEASON (8-8 REGULAR SEASON, O-O PLAYOFFS) · 3RD PLACE AFC CENTRAL

DATE	OPPONENT	SCORE	W/L	ATT
Aug. 31	OAKLAND	24-21*	W	30,171
Sep. 7	at Miami	13-16*	L	64,439
Sep. 14	BYE			
Sep. 21	BALTIMORE	10-36	L	17,737
Sep. 28	at Pittsburgh	24-37	L	57,507
Oct. 5	at Seattle	13-16	L	49,897
Oct. 12	CINCINNATI	30-7	W	17,071
Oct. 19	WASHINGTON	28-14	W	31,042
Oct. 26	at Arizona	41-14	W	44,030
Nov. 2	JACKSONVILLE	24-30	L	27, 208
Nov. 9	NY GIANTS	10-6	W	26,744
Nov. 16	at Jacksonville	9-17	L	70,070
Nov. 23	BUFFALO	31-14	W	23,571
Nov. 27	at Dallas	27-14	W	63,421
Dec.4	at Cincinnati	14-41	L	49,086
Dec. 14	at Baltimore	19-21	L	60,558
Dec. 21	PITTSBURGH	16-6	W	50,677
* Overtime				
		TITAN	3	OPP

	TITANS	OPP
Total First Downs	288	292
Rushing	130	79
Passing	136	193
Penalty	22	20
3rd Down: Made/Att	92/219	80/205
3rd Down Pct.	42.0	39.0
4th Down: Made/Att	9/14	9/20
4th Down Pct.	64.3	45.0
Possession Avg.	31:27	28:33
Total Net Yards	4919	5231
Avg. Per Game	307.4	326.9
Total Plays	993	992
Avg. Per Play	5.0	5.3
Net Yards Rushing	2414	1573
Avg. Per Game	150.9	98.3
Total Rushes	541	414
Net Yards Passing	2505	3658
Avg. Per Game	156.6	228.6
Sacked/Yards Lost	32/199	35/240
Gross Yards	2704	3898
Att./Comp.	420/220	543/321
Completion Pct.	52.4	59.1
Had Intercepted	13	14
Punts/Average	74/41.6	69/43.6
Net Punting Avg.	74/35.3	69/38.0
Penalties/Yards	103/814	94/830
Fumbles/Ball Lost	31/13	32/18
Touchdowns	36	35
Rushing	17	12
Passing	15	21
Returns	4	2

BY PERIODS		1	2		3	4 01		PTS
Oilers		74	107	5	5 9	4 3	3	333
Opponents		54	93	7	7 8	3 3	3	310
SCORING	TD	RU	PA	RT	PAT	FG	S	TP
Del Greco	0	0	0	0	32/32	27/35	0	113
McNair	8	8	0	0			0	48
E. George	7	6	1	0			0	44
Wycheck	4	0	4	0			0	25
Davis	4	0	4	0			0	24
Sanders	3	0	3	0			0	18
Thomas	3	3	0	0			0	18
Robertson	2	0	0	2			0	12
Kent	1	0	1	0			0	6
D. Lewis	1	0	0	1			0	6
Norgard	1	0	1	0			0	6
Russell	1	0	1	0			0	6
D. Walker	1	0	0	1			0	6
Oilers	36	17	15	7	32/32	27/35	0	333
Opponents	35	12	21	2	34/34	22/30	0	310

2-Pt Conversions: E. George, Wycheck, Oilers 2-4, Opponents 0-1

415

420

543

McNair

Krieg Ritchey

Davis

Oilers

Opponents

RUSHING	No	Yds	Avg	Lg	TD
E. George	357	1399	3.9	30	6
McNair	101	674	6.7	47	8
Thomas	67	310	4.6	25t	3
Harmon	8	30	3.8	14	0
Roby	1	12	12.0	12	0
Ritchey	1	6	6.0	6	0
Krieg	4	-2	5	0	0
Mason	1	-7	-7.0	-7	0
Sanders	1	-8	-8.0	-8	-
Oilers	541	2414	4.5	47	17
Opponents	414	1573	3.8	77t	12

216

220

321

52.0

50.0

100.0

100.0

52.4

59.1

2665

2704

3898

6.42

1.0

7.5

22.0

6.44

7.18

RECEIVING	No	Yds	Avg	Lg	TD
Wycheck	63	748	11.9	42	4
Davis	43	564	13.1	46	4
Sanders	31	498	16.1	55t	3
Harmon	16	189	11.8	27	0
Mason	14	186	13.3	38	0
Thomas	14	111	7.9	22	0
Roan	12	159	13.3	26	0
Russell	12	141	11.8	23	1
E. George	7	44	6.3	15	1
Kent	6	55	9.2	19	1
R. Lewis	1	7	7.0	7	0
Norgard	1	2	2.0	2t	1
Oilers	220	2704	12.3	55t	15
Opponents	321	3898	12.1	59t	21
INTERCEPTIONS	No	Yds	Avg	Lg	TD
Robertson	5	127	25.4	48	

INTERCEPTIONS	No	Yds	Avg	Lg	TD
Robertson	5	127	25.4	48	0
D. Lewis	5	115	23.0	47t	1
D. Walker	2	53	26.5	39t	1
R. Jones	1	24	24.0	24	0
Bowden	1	9	9.0	9	0
Bishop	0	0	0.0	0	0
Oilers	14	328	23.4	48	2
Opponents	13	48	3.7	24	0

PUNTING	No	Yds	Avg	Net	TB	In	Lg	В
Roby	73	3049	41.8	35.6	1	25	59	0
Del Greco	1	32	32.0	12.0	1	0	32	0
Oilers	74	3081	41.6	35.3	2	25	59	0
Opponents	69	3007	43.6	38.0	7	22	64	0

PUNI RETURNS	NO	FC	ras	Avg	Lg	עו
Gray	17	10	144	8.5	30	0
Mason	13	3	95	7.3	29	0
Archie	1	0	5	5.0	5	0
Robertson	1	0	0	0.0	0	0
Oilers	32	13	244	7.6	30	0
Opponents	36	23	430	11.9	52	0

KICKOFF RETURNS	No	Yds	Avg	Lg	TD
Mason	26	551	21.2	54	0
Thomas	17	346	20.4	33	0
Gray	8	185	23.1	33	0
Archie	2	24	12.0	15	0
Roan	2	20	10.0	12	0
Harmon	1	16	16.0	16	0
Layman	1	5	5.0	5	0
Wycheck	1	3	3.0	3	0
Oilers	58	1150	19.8	54	0
Opponents	71	1528	21.5	51	0

FIELD GOALS	1-19	20-29	30-39	40-49	50+
Del Greco	2/2	6/6	10/11	7/14	2/2
Oilers	2/2	6/6	10/11	7/14	2/2
Opponents	0/0	7/9	8/9	7/11	0/1

Del Greco: (30G, 37G, 33G) (24G, 37G, 43N) (45G, 41N) (43N, 37G, 47G, 26G) (37G, 43G) (40N, 47G, 45G, 19G) () (52G, 42G) (33N, 36G, 41N) (31G, 44N) (41N, 35G) (51G) (29G, 19G) () (25G, 40G) (34G, 29G, 26G)

Opponents: (46N) (25N, 23G, 22G, 29G) (38G, 46N, 42G, 49G, 34G, 36G) (48N, 48G, 25G, 44G) (38G) () (43N) () (30G, 30G, 37G) (42G, 40G) (23G) (36B) () (26G, 40G) (50B, 27B) (23G, 36G)

SACKS

Holmes 7.0, G. Walker 7.0, Ford 5.0, Bowden 2.5, Lyons 2.5, Evans 2.0, Hall 2.0, Roberson 2.0, Bishop 1.5, S. Jackson 1.0, L. Jones 1.0, Marts 1.0, Stewart 0.5

Oilers 35.0, Opponents 32.0

TACKLES (Solo-Assists-Total)

Wortham (61-36-97), Bowden (53-31-84), Bishop 68-14-82), D. Walker (56-12-68), Robertson (44-18-62), Lewis (48-11-59), Ford (38-12-50), Marts 39-11-50), G. Walker 31-13-44), Jackson (34-7-41), Cook (25-8-33), Holmes (28-5-33), Stewart (26-6-32), Evans (23-3-26), L. Jones (21-5-26), Roberson (16-9-25), Lyons (12-8-20), Barnes (9-2-11), Dorsett (5-3-8), Hall (6-2-8), Robinson (7-1-8), McCullough (4-0-4), Halapin (3-0-3), R. Jones (2-0-2), Killens (1-0-1), Thomas (1-0-1)

Team Totals: 661-217-878

14

0

0

15

13

13

0

	USUAL	STARTING	LINEUP
OFFENSE			

WR	Chris Sanders (81)
LT	Brad Hopkins (72)
LG	Bruce Matthews (74)
С	Mark Stepnoski (53)
RG	Kevin Donnalley (77)
RT	Jon Runyan (75)
TE	Frank Wycheck (88)
WR	Willie Davis (84)
QB	Steve McNair (9)
RB	Eddie George (27)

Michael Roan (80)

DEFENSE

HB

LE	Anthony Cook (78)
LT	Gary Walker (96)
RT	Henry Ford (92)
RE	James Roberson (90)
LLB	Joe Bowden (58)
MLB	Barron Wortham (52)
RLB	Lonnie Marts (56)
LCB	Denard Walker (25)
RCB	Darryll Lewis (29)
SS	Blaine Bishop (23)
FS	Marcus Robertson (31)

SPECIALISTS

Al Del Greco (3) Reggie Roby (7)

Pro Bowl All-Pro

GM: Floyd Reese; Head Coach: Jeff Fisher Asst. Coaches: Les Steckel (off. coord./QB), Gregg Williams (def. coord.), Bart Andrus (off. asst./qual. control), Greg Brown (DB), O'Neill Gilbert (LB), Jerry Gray (def. asst./qual. control), George Henshaw (off. line/TE), Alan Lowry (WR), Mike Munchak (OL), Rex Norris (DL), Russ Purnell (ST), Sherman Smith (RB), Steve Watterson (strength & rehab.)

AMERICAN FOOTBALL CONFERENCE STANDINGS

AFC EAST	147		-	Det
	W	L		Pct
New England	10	6	0	.625
* Miami	9	7	0	.563
N.Y. Jets	9	7	0	.563
Buffalo	6	10	0	.375
Indianapolis	3	13	0	.188
AFC CENTRAL	W	L	Т	Pct
Pittsburgh	11	5	0	.688
* Jacksonville	11	5	0	.688
Tennessee	8	8	0	.500
Cincinnati	7	9	0	.438
Baltimore	6	9	1	.406
AFC WEST	W	L	Т	Pct
Kansas City	13	3	0	.813
* Denver	12	4	0	.750
Seattle	8	8	0	.500
Oakland	4	12	0	.250
San Diego	4	12	0	.250

NATIONAL FOOTBALL CONFERENCE STANDINGS

NFC EAST	VV	L		PCt
N.Y. Giants	10	5	1	.656
Washington	8	7	1	.531
Philadelphia	6	9	1	.406
Dallas	6	10	0	.375
Arizona	4	12	0	.250
NFC CENTRAL	W	L	Т	Pct
Green Bay	13	3	0	.813
 * Tampa Bay 	10	6	0	.625
* Detroit	9	7	0	.563
* Minnesota	9	7	0	.563
Chicago	4	12	0	.250
NFC WEST	W	L	Т	Pct
San Francisco	13	3	0	.813
Carolina	7	9	0	.438
Atlanta	7	9	0	.438
New Orleans	6	10	0	.375
St. Louis	5	11	0	.313

* Wild Card for Playoffs

NEC EAST

31/190	70.4	
0/0	56.3	
1/9	97.9	
0/0	158.3	
32/199	71.6	
35/240	83.4	

Rating

Sk/Yds

85t

11

22t

55t

59t

1996 SEASON (8-8 REGULAR SEASON, O-O PLAYOFFS) - 3RD PLACE AFC CENTRAL (TIED)

			<u>I</u>	196	SE	ASU	М	(8-8)	REGULAR	SEA	SON,	0-0	PLA
DATE	OPPO	ONEN.	т	sco	RE	W/L		ATT	RECEIVING			No	Yds
Sep. 1	KANS	SAS C	ITY		9-20	L	2	7,725	Wycheck			53	511
Sep. 8		cksonv			l-27	W		6,468	Sanders			48	882
Sep. 15		IMOR	E	29	9-13	W	2	0,082	Harmon			42	488
Sep. 22	BYE						_		Davis			39	464
Sep. 29		sburg			6-30 3-7*	L W		8,608	Russell			34	421
Oct. 6 Oct. 13	at Atla	cinnat	[])-27* 3-13	W		4,680 5,401	George Thomas			23 13	182 128
Oct. 20		BBUR(ЗH		3-13 3-13	W		0,337	Floyd			10	145
Oct. 27			CISCO		9-10	Ľ		3,664	R. Lewis			7	50
Nov. 3	at Se		0.000		6-23	Ĺ		6,320	Wilson			2	24
Nov. 10		w Orle	ans		-14	w		4,121	Norgard			1	1
Nov. 17	MIAM)-23	Ĺ		7,358	Oilers			272	3296
Nov. 24	CARC	DLINA		6	6-31	L		0,107	Opponents			312	3467
Dec. 1	at NY	Jets		35	5-10	W	2	1,731					
Dec. 8		SON		17	7-23	L	2	0,196	INTERCEPT	IONS		No	Yds
Dec. 15		INNAT			3-21	L		5,131	D.Lewis			5	103
Dec. 22	at Bal	ltimore	•	24	l-21	W	5	2,704	Robertson			4	44
Overtime									Dishman			1	7
									Bishop			1	6
F-1-1 Fi1 D					TITANS			OPP	Robinson			1	2
Total First D					287			271	Oilers			12	162
Rushing					110			78	Opponents			15	222
Passing Penalty					157 20			169 24	PUNTING	No	Yds	Αν.	g Net
3rd Dow	n· Ma	4۵/۸			79/206		7	24 0/199		67	2973		
3rd Dow		ae/Alí			38.3		/	35.2	Roby Oilers	68	2973 2973		
4th Dow		1ρ/Δ++			38.3 7/11			35.2 4/12	Opponents	75	3073		
4th Dow		10/ <i>P</i> 111			63.6			33.3	Opponents	13	3013	41.0	J JJ. I
Possession					32:02			27:58	PUNT RETU	IRNS	No	FC	Yds
Total Net Ya	-				5048			4610	Gray		22	15	205
Avg. Per		9			315.5			288.1	Floyd		7	3	74
Total Pla					972			956	Oilers		29	18	279
Avg. Per					5.2			4.8	Opponents		31	14	251
Net Yards R		g			1950			1385					
Avg. Per	Game	Э			121.9			86.6	KICKOFF R	ETURI	NS	No	Yds
Total Ru	shes				475			397	Gray			50	1224
Net Yards Pa					3098			3225	Thomas			5	80
Avg. Per					193.6			201.6	Harmon			4	69
Sacked/		Lost			34/198		3	5/242	Archie			2	24
Gross Ya					3296			3467	McKeehan			2	6
Att./Com				4	163/272		52	4/312	Wycheck			2	5
Complet					58.7			59.5	Roan			1	13
Had Inte		d			15		71	12	Oilers			66	1421
Punts/Avera					68/43.7			5/41.0	Opponents			78	1675
Net Punting Penalties/Ya					68/38.0 91/812			5/35.1 8/672	FIELD GOA	10		1-19	20-29
Fumbles/Ba		+			26/15			29/14	Del Greco	LO		0/0	7/7
Touchdowns		•			35			35	Oilers			0/0	7/7
Rushing					12			5	Opponents			0/0	6/7
Passing					22			24					
Returns					1			6	Del Greco:	34G, 4	14G, 33	G, 220	3, 55N) (
									(47N) (40G,				
BY PERIODS		1	2	3				PTS	(38G, 56G, 3	39G) (3	35G, 36	G, 450	3, 37B) (
Oilers		105	79	67			3	345	45G) () (44N	, 27G)	(46G, 3	34N, 42	2G) (370
Opponents		64	78	48	129)	0	319	Opponents:				
									(42G, 31G, 4				
SCORING	TD	RU	PA	RT	PAT	FG	<u>S</u>	TP	44G, 23N) (2			N, 34G	i, 44G, 2
Del Greco	0	0	0		35/35	32/38	0	131	34G, 38G, 3	1G) (4	7N) ()		
George	8	8	0	0			0	48	CACKE				
Davis Mychook	6	0	6	0			0	36	SACKS Cook 7.5, Ba	rrow 6	: 0 Mol	kor E E	Vouna
Wycheck Sanders	6 4	0	6 4	0			0	36 24					
Harmon	3	1	2	0			0	18	erson 3.0, Ja Oilers 35.0,				2.0, F0
McNair	2	2	0	0			0	12	Ollers 33.0,	Oppoi	ileilis J	4.0	
	2	0	2	0			0	12	TACKLES (S	2010-A	eciete-	Total	
Russell Floyd	1	0	1	0			0	6	Bishop (73-3				20-106)
D. Lewis	1	0	0	1			0	6	Wortham (49				
Norgard	1	0	1	0			0	6	Dishman (42				
Thomas	1	1	0	Ö			0	6	Cook (25-19				
Jackson	0	0	Ō	Ō			1	2	(15-11-26), F				
Team	0	Ō	Ö	Ō			1	2	(4-7-11), Mix				
Oilers	35	12	22		35/35	32/38	2	345	Barnes (3-1-				
Opponents	35	5	24		32/32	25/33	0	319	Team Totals				
2-Pt Convers	sions:	Oiler	s 0-0, (Oppone	ents 1-3	;							
RUSHING			No	Yds				TD					
George			335	1368				8					
McNair			31	169				2					
Thomas			49	151	3.1			1					
Harmon			29	131				1					
Chandler			28	113				0					
Davis Wychock			1	15				0					
Wycheck Oilers			2 475	3 1950			3 6	12					
Oilers			475 307	1950				12					
Opponents			397	1385	3.5	2	O	5	I				

PASSING

Opponents

320

143

463

184

88

57.5

61.5

58.7

2099 1197

3296

3467

6.56

8.37

7.12

6.62

16

6

15

Chandler

McNair

Oilers

EUULAK	7-7.	izun,	ח-ח	PLA	URR	, ,	KU PL
RECEIVING			No	Yds	Avg	Lg	TD
Wycheck			53	511	9.6	29	6
Sanders			48	882	18.4	83t	4
Harmon			42	488	11.6	43	2
Davis			39	464	11.9	49	6
Russell			34	421	12.4	29	2
George			23	182	7.9	17	0
Thomas			13	128	9.8	33	0
Floyd			10	145	14.5	63t	1
R. Lewis			7	50	7.1	18	0
Wilson			2	24	12.0	14	0
Norgard			1	1	1.0	1t	1
Oilers			272	3296	12.1	83t	22
Opponents			312	3467	11.1	86t	24
Орроненко			0.2	0401		001	
INTERCEPTION	ONS		No	Yds	Avg	Lg	TD
D.Lewis			5	103	20.6	53	1
Robertson			4	44	11.0	27	0
Dishman			1	7	7.0	7	0
Bishop			1	6	6.0	6	0
Robinson			11	2	2.0	2	0
Oilers			12	162	13.5	53	1
Opponents			15	222	14.8	42t	3
PUNTING	No	Yds	Avg	Net	ТВ	In	Lg B
Roby	67	2973	44.4	38.0	7	25	68 1
0.11		0070	40.7	20.0	7	0.5	00 4
Oilers	68	2973	43.7	38.0	- /	25	68 1
Opponents	75	3073	41.0		8		62 0
	75					16	
Opponents	75	3073	41.0	35.1	8		62 0
Opponents PUNT RETUR Gray	75	3073 No	41.0 FC	35.1 Yds	8 Avg	16 Lg	62 0 TD
Opponents PUNT RETUR	75	3073 No 22	41.0 FC 15	35.1 Yds 205	8 Avg 9.3	16 Lg 40	62 0 TD 0
Opponents PUNT RETUR Gray Floyd	75	3073 No 22 7	41.0 FC 15 3	35.1 Yds 205 74	8 Avg 9.3 10.6	16 Lg 40 32	62 0 TD 0 0
Opponents PUNT RETUR Gray Floyd Oilers Opponents	75 RNS	3073 No 22 7 29 31	41.0 FC 15 3 18 14	35.1 Yds 205 74 279 251	9.3 10.6 9.6 8.1	16 40 32 40 46	0 0 0 0 0
Opponents PUNT RETUR Gray Floyd Oilers Opponents KICKOFF RE	75 RNS	3073 No 22 7 29 31	41.0 FC 15 3 18 14 No	35.1 Yds 205 74 279 251 Yds	9.3 10.6 9.6 8.1	16 40 32 40 46 Lg	0 0 0 0 0 TD
PUNT RETUR Gray Floyd Oilers Opponents KICKOFF RE Gray	75 RNS	3073 No 22 7 29 31	41.0 FC 15 3 18 14 No 50	35.1 Yds 205 74 279 251 Yds 1224	8 Avg 9.3 10.6 9.6 8.1 Avg 24.5	16 40 32 40 46 Lg 88	62 0 TD 0 0 0 TD 0 TD 0 0 0 0
Opponents PUNT RETUR Gray Floyd Oilers Opponents KICKOFF RE Gray Thomas	75 RNS	3073 No 22 7 29 31	41.0 FC 15 3 18 14 No 50 5	7ds 205 74 279 251 Yds 1224 80	8 Avg 9.3 10.6 9.6 8.1 Avg 24.5 16.0	16 Lg 40 32 40 46 Lg 88 35	62 0 TD 0 0 0 TD 0 0 0 0 0 0 0
Opponents PUNT RETURE Gray Floyd Oilers Opponents KICKOFF RE Gray Thomas Harmon	75 RNS	3073 No 22 7 29 31	41.0 FC 15 3 18 14 No 50 5 4	7ds 205 74 279 251 Yds 1224 80 69	9.3 10.6 9.6 8.1 Avg 24.5 16.0 17.3	16 Lg 40 32 40 46 Lg 88 35 20	7D 0 0 0 0 0 0 0 0 0 0 0 0 0 0 0 0 0 0 0
Opponents PUNT RETUR Gray Floyd Oilers Opponents KICKOFF RE Gray Thomas Harmon Archie	75 RNS	3073 No 22 7 29 31	41.0 FC 15 3 18 14 No 50 5 4 2	35.1 Yds 205 74 279 251 Yds 1224 80 69 24	9.3 10.6 9.6 8.1 Avg 24.5 16.0 17.3 12.0	16 Lg 40 32 40 46 Lg 88 35 20 13	62 0 TD 0 0 0 TD 0 0 0 0
Opponents PUNT RETUR Gray Floyd Oilers Opponents KICKOFF RE Gray Thomas Harmon Archie McKeehan	75 RNS	3073 No 22 7 29 31	41.0 FC 15 3 18 14 No 50 5 4 2 2	35.1 Yds 205 74 279 251 Yds 1224 80 69 24 6	8 Avg 9.3 10.6 9.6 8.1 Avg 24.5 16.0 17.3 12.0 3.0	16 Lg 40 32 40 46 Lg 88 35 20 13 6	62 0 TD 0 0 0 TD 0 0 0 0
Opponents PUNT RETUR Gray Floyd Oilers Opponents KICKOFF RE Gray Thomas Harmon Archie McKeehan Wycheck	75 RNS	3073 No 22 7 29 31	41.0 FC 15 3 18 14 No 50 5 4 2 2 2	35.1 Yds 205 74 279 251 Yds 1224 80 69 24 6 5	8 Avg 9.3 10.6 9.6 8.1 Avg 24.5 16.0 17.3 12.0 3.0 2.5	16 40 32 40 46 Lg 88 35 20 13 6 5	62 0 TD 0 0 0 TD 0 0 0 0 0 0
Opponents PUNT RETUR Gray Floyd Oilers Opponents KICKOFF RE Gray Thomas Harmon Archie McKeehan Wycheck Roan	75 RNS	3073 No 22 7 29 31	41.0 FC 15 3 18 14 No 50 5 4 2 2 2 1	35.1 Yds 205 74 279 251 Yds 1224 80 69 24 6 5 13	8 Avg 9.3 10.6 9.6 8.1 Avg 24.5 16.0 17.3 12.0 3.0 2.5 13.0	16 Lg 40 32 40 46 Lg 88 35 20 13 6 5 13	62 0 TD 0 0 0 TD 0 0 0 0 0 0 0 0 0 0 0 0 0
Opponents PUNT RETUR Gray Floyd Oilers Opponents KICKOFF RE Gray Thomas Harmon Archie McKeehan Wycheck Roan Oilers	75 RNS	3073 No 22 7 29 31	41.0 FC 15 3 18 14 No 50 5 4 2 2 2 1 66	35.1 Yds 205 74 279 251 Yds 1224 80 69 24 6 5 13 1421	8 Avg 9.3 10.6 9.6 8.1 Avg 24.5 16.0 17.3 12.0 3.0 2.5 13.0 21.5	16 Lg 40 32 40 46 Lg 88 35 20 13 6 5 13 88	62 0 TD 0 0 0 TD 0 0 0 0 0 0 0 0 0 0 0 0 0
Opponents PUNT RETUR Gray Floyd Oilers Opponents KICKOFF RE Gray Thomas Harmon Archie McKeehan Wycheck Roan	75 RNS	3073 No 22 7 29 31	41.0 FC 15 3 18 14 No 50 5 4 2 2 2 1	35.1 Yds 205 74 279 251 Yds 1224 80 69 24 6 5 13	8 Avg 9.3 10.6 9.6 8.1 Avg 24.5 16.0 17.3 12.0 3.0 2.5 13.0	16 Lg 40 32 40 46 Lg 88 35 20 13 6 5 13	62 0 TD 0 0 0 TD 0 0 0 0 0 0 0 0 0 0 0 0 0
Opponents PUNT RETUR Gray Floyd Oilers Opponents KICKOFF RE Gray Thomas Harmon Archie McKeehan Wycheck Roan Oilers Opponents	75 RNS	3073 No 22 7 29 31 NS	## 1.00 FC 15	35.1 Yds 205 74 279 251 Yds 1224 80 69 24 6 5 13 1421 1675 20-29	8 Avg 9.3 10.6 9.6 8.1 Avg 24.5 16.0 17.3 12.0 2.5 13.0 21.5 21.5 21.5	16 Lg 40 32 40 46 88 35 20 13 6 5 13 88 47	62 0 TD 0 0 0 0 0 0 0 0 0 0 0 0 0
Opponents PUNT RETUR Gray Floyd Oilers Opponents KICKOFF RE Gray Thomas Harmon Archie McKeehan Wycheck Roan Oilers Opponents FIELD GOAL: Del Greco	75 RNS	3073 No 22 7 29 31 NS	41.0 FC 15 3 18 14 No 50 5 4 2 2 2 1 66 78	7/ds 205 74 279 251 748 80 69 24 6 5 13 1421 1675 20-29 7/7	8 Avg 9.3 10.6 9.6 8.1 Avg 24.5 16.0 17.3 12.0 3.0 2.5 13.0 21.5 21.5	16 Lg 40 32 40 46 Lg 88 35 20 13 6 5 13 88 47 40-49 10/12	62 0 TD 0 0 0 TD 0 0 0 0 0 0 0 0 0 0 0 0 0
Opponents PUNT RETUR Gray Floyd Oilers Opponents KICKOFF RE Gray Thomas Harmon Archie McKeehan Wycheck Roan Oilers Opponents FIELD GOAL: Del Greco Oilers	75 RNS	3073 No 22 7 29 31 NS	41.0 FC 15 3 18 14 No 50 5 4 2 2 2 1 66 78 1-19 0/0 0/0	35.1 Yds 205 74 279 251 Yds 1224 80 69 24 6 5 13 1421 1675 20-29 7/7	8 Avg 9.3 10.6 9.6 8.1 Avg 24.5 16.0 17.3 12.0 3.0 2.5 13.0 21.5 21.5 21.5 30-39 14/16 14/16	16 Lg 40 32 40 46 Lg 88 35 20 13 6 5 13 88 47 40-49 10/12 10/12	62 0 TD 0 0 0 TD 0 0 0 0 TD 0 0 0 0 0 0 0 1/3 1/3
Opponents PUNT RETUR Gray Floyd Oilers Opponents KICKOFF RE Gray Thomas Harmon Archie McKeehan Wycheck Roan Oilers Opponents FIELD GOAL: Del Greco	75 RNS	3073 No 22 7 29 31 NS	41.0 FC 15 3 18 14 No 50 5 4 2 2 2 1 66 78	7/ds 205 74 279 251 748 80 69 24 6 5 13 1421 1675 20-29 7/7	8 Avg 9.3 10.6 9.6 8.1 Avg 24.5 16.0 17.3 12.0 3.0 2.5 13.0 21.5 21.5	16 Lg 40 32 40 46 Lg 88 35 20 13 6 5 13 88 47 40-49 10/12	62 0 TD 0 0 0 TD 0 0 0 0 0 0 0 0 0 0 0 0 0
Opponents PUNT RETUR Gray Floyd Oilers Opponents KICKOFF RE Gray Thomas Harmon Archie McKeehan Wycheck Roan Oilers Opponents FIELD GOAL: Del Greco Oilers Opponents	75 RNS TURI	3073 No 22 7 29 31 NS	41.0 FC 15 3 18 14 No 50 5 4 2 2 2 1 66 67 8 78 1-19 0/0 0/0 0/0	35.1 Yds 205 74 279 251 Yds 1224 80 69 24 6 5 13 1421 1675 20-29 7/7 6/7	8 Avg 9.3 10.6 9.6 8.1 Avg 24.5 16.0 3.0 21.5 21.5 21.5 30-39 14/16 13/16	16 Lg 40 32 40 46 Lg 88 85 20 13 6 5 13 88 47 40-49 10/12 6/9	62 0 TD 0 0 0 0 TD 0 0 0 0 0 0 0 0 0 0 0 0
Opponents PUNT RETUR Gray Floyd Oilers Opponents KICKOFF RE Gray Thomas Harmon Archie McKeehan Wycheck Roan Oilers Opponents FIELD GOAL: Del Greco Oilers	75 RNS TURI	3073 No 22 7 29 31 NS	41.0 FC 15 3 18 14 No 50 5 4 2 2 2 1 666 78 1-19 : 0/0 0/0 0/0 0/0 53, 22G	35.1 Yds 205 74 279 251 1224 80 69 24 6 5 131 1421 1675 20-29 7/7 7/7 6/7	8 Avg 9.3 10.6 9.6 8.1 Avg 24.5 16.0 3.0 2.5 21.5 21.5 30-39 14/16 13/16 32G, 25	16 Lg 40 32 40 46 Lg 88 35 20 13 6 5 13 88 47 40-49 10/12 6/9	62 0 TD 0 0 0 TD 0 0 0 0 0 0 0 0 0 0 0 0 0

(25G) (30G, 33G) (24G,

N) () (33G, 36G, 36G) 7G) (25G, 35G, 47N, 29G) (49G) (30G) (51N,

g 4.0, Bowden 3.0, Robord 1.0, Mix 1.0

), Robertson (57-25-82), B), D. Lewis (56-13-69), Walker (30-15-45), nson (22-9-31), Young nes (12-2-14), Evans (5-0-5), Cole (4-0-4), (1-0-1), A. Smith (0-1-1)

USUAL STARTING LINEUP

OFFENSE Chris Sanders (81) WR Brad Hopkins (72) LT Bruce Matthews (74) **C** RG Mark Stepnoski (53) Kevin Donnalley (77) RT Irv Eatman (75) ΤE Roderick Lewis (88) WR Willie Davis (86) Chris Chandler (12) QB Steve McNair (9)

Eddie George (27)

Frank Wycheck (89)

DEFENSE

RB

FΒ

Anthony Cook (78)
Gary Walker (96)
Henry Ford (92)
Robert Young (99)
Joe Bowden (58)
Barron Wortham (52)
Micheal Barrow (56)
Cris Dishman (28)
Darryll Lewis (29)
Blaine Bishop (23)
Marcus Robertson (31)

SPECIALISTS

Al Del Greco (3) Reggie Roby (7)

ADDITIONAL PRO BOWL (SPECIAL TEAMS) John Henry Mills

Pro Bowl All-Pro

GM: Floyd Reese; **Head Coach:** Jeff Fisher **Asst. Coaches:** Jerry Rhome (off. coord.), Steve Sidwell (def. coord.), Dick Coury (off. asst./passing game), Alan Lowry (def. asst./qual. control), Mike Munchak (off. asst./ qual. control), Rex Norris (DL), Rod Perry (DB), Russ Pur-nell (ST), Warren "Rennie" Simmons (OL), Sherman Smith (RB), Les Steckel (WR/TE), Steve Watterson (strength & rehab.), Gregg Williams (LB)

AMERICAN FOOTBALL CONFERENCE STANDINGS

AFC EAST	W	L	Т	Pct
New England	11	5	0	.688
* Buffalo	10	6	0	.625
 * Indianapolis 	9	7	0	.563
Miami	8	8	0	.500
N.Y. Jets	1	15	0	.063
AFC CENTRAL	W	L	Т	Pct
Pittsburgh	10	6	0	.625
 Jacksonville 	9	7	0	.563
Cincinnati	8	8	0	.500
Houston	8	8	0	.500
Baltimore	4	12	0	.250
AFC WEST	W	L	Т	Pct
Denver	13	3	0	.813
Kansas City	9	7	0	.563
San Diego	8	8	0	.500
Oakland	7	9	0	.438
Seattle	7	9	0	.438

NATIONAL FOOTBALL CONFERENCE STANDINGS

NFC EAST	W	L	Т	Pct
Dallas	10	6	0	.625
* Philadelphia	10	6	0	.625
Washington	9	7	0	.563
Arizona	7	9	0	.438
N.Y. Giants	6	10	0	.375
NFC CENTRAL	W	L	Т	Pct
Green Bay	13	3	0	.813
 Minnesota 	9	7	0	.563
Chicago	7	9	0	.438
Tampa Bay	6	10	0	.375
Detroit	5	11	0	.313
NFC WEST	W	L	Т	Pct
Carolina	12	4	0	.750
 * San Francisco 	12	4	0	.750
St. Louis	6	10	0	.375
Atlanta	3	13	0	.188
New Orleans	3	13	0	.188

* Wild Card for Playoffs

Rating 79.7

90.6

83.0

85.0

63t

83t

25/153

34/198

35/242

9/45

1995 SEASON (7-9 REGULAR SEASON, 0-0 PLAYOFFS) · 2ND PLACE AFC CENTRAL (TIED)

DATE	OPPONENT	SCORE	W/L	ATT
Sep. 3	at Jacksonville	10-3	W	72,363
Sep. 10	PITTSBURGH	17-34	L	44,122
Sep. 17	CLEVELAND	7-14	L	36,077
Sep. 24	at Cincinnati	38-28	W	46,332
Oct. 1	JACKSONVILLE	16-17	L	36,346
Oct. 8	at Minnesota	17-23*	L	56,430
Oct. 15	BYE			
Oct. 22	at Chicago	32-35	L	63,545
Oct. 29	TAMPA BAY	19-7	W	31,489
Nov. 5	at Cleveland	37-10	W	57,881
Nov. 12	CINCINNATI	25-32	L	32,998
Nov. 19	at Kansas City	13-20	L	77,576
Nov. 26	DENVER	42-33	W	36,113
Dec. 3	at Pittsburgh	7-21	L	56,013
Dec. 10	DETROIT	17-24	L	35,842
Dec. 17	NY JETS	23-6	W	35,873
Dec. 24	at Buffalo	28-17	W	45,253
* Overtime				
		TITAN	S	OPP

	TITANS	OPP
Total First Downs	295	267
Rushing	109	85
Passing	157	157
Penalty	29	25
3rd Down: Made/Att	99/228	71/212
3rd Down Pct.	43.4	33.5
4th Down: Made/Att	7/12	5/15
4th Down Pct.	58.3	33.3
Possession Avg.	32:12	27:48
Total Net Yards	4905	4651
Avg. Per Game	306.6	290.7
Total Plays	1046	983
Avg. Per Play	4.7	4.7
Net Yards Rushing	1664	1526
Avg. Per Game	104.0	95.4
Total Rushes	478	400
Net Yards Passing	3241	3125
Avg. Per Game	202.6	195.3
Sacked/Yards Lost	32/271	30/200
Gross Yards	3512	3325
Att./Comp.	536/314	553/289
Completion Pct.	58.6	52.3
Had Intercepted	18	21
Punts/Average	79/40.3	86/42.4
Net Punting Avg.	79/34.6	86/36.1
Penalties/Yards	98/791	118/962
Fumbles/Ball Lost	36/20	28/17
Touchdowns	38	38
Rushing	12	11
Passing	22	24
Returns	4	3

Oilers		70	103	8	5 9	0	0	348
Opponents		83	98	3	6 10	1	6	324
SCORING	TD	RU	PA	RT	PAT	FG	S	TP
Del Greco	0	0	0	0	33/33	27/31	0	114
Sanders	9	0	9	0			0	54
Jeffires	8	0	8	0			0	48
R. Thomas	7	5	2	0			0	44
Butts	4	4	0	0			0	24
Chandler	2	2	0	0			0	14
Wycheck	2	1	1	0			0	12
Bishop	1	0	0	1			0	6
Cecil	1	0	0	1			0	6
D. Lewis	1	0	0	1			0	6
T. McNair	1	0	1	0			0	6
Robinson	1	0	0	1			0	6
Seabron	1	0	1	0			0	6
Cook	0	0	0	0			1	2
Oilers	38	12	22	4	33/33	27/31	1	348
Opponents	38	11	24	3	35/35	19/24	2	324

ОТ

2-Pt Conversions: Chandler, R. Thomas, Oilers 2-5, Opponents 0-2

BY PERIODS

RUSHING	No	Yds	Avg	Lq	TD
R. Thomas	251	947	3.8	74t	5
Brown	86	293	3.4	21	0
Butts	71	185	2.6	9	4
T. McNair	19	136	7.2	22	0
Chandler	28	58	2.1	9	2
S. McNair	11	38	3.5	13	0
Furrer	8	20	2.5	11	0
Hannah	1	5	5.0	5	0
Wycheck	1	1	1.0	1t	1

Sanders	2	-19	-9.5	-6
Oilers	478	1664	3.5	74
Opponents	400	1526	3.8	601
RECEIVING	No	Yds	Avg	Lg
Jeffires	61	684	11.2	35
T. McNair	60	501	8.4	25
Wycheck	40	471	11.8	36
R. Thomas	39	204	5.2	19
Sanders	35	823	23.5	76
Russell	24	321	13.4	57
R. Lewis	16	116	7.3	16
Seabron	12	167	13.9	34
Hannah	10	142	14.2	42
Roan	8	46	5.8	11
Brown	6	16	2.7	7
Butts	2	10	5.0	10
Lundy	1	11	11.0	11
Oilers	314	3512	11.2	76
Opponents	289	3325	11.5	76
INITEDOEDTIONS	NI-	V.1-		
INTERCEPTIONS	No	Yds	Avg	Lg
D. Lewis	6	145	24.2	98
Cecil	3	35	11.7	20
Dishman	3	17	5.7	17
Barnes	2	6	3.0	6
Harris	2	0	0.0	0
Jackson	2	0	0.0	0
Bishop	1	62	62.0	62
Robinson	1	49	49.0	49
Davidson	1	3	3.0	3
Oilers	21	317	15.1	981

Opponents			18	265	14.7	32		1
PUNTING	No	Yds	Avg	Net	ТВ	In	Lg	В
Camarillo	77	3165	41.1	34.8	8	26	60	1
Del Greco	1	15	15.0	15.0	0	0	15	0
Oilers	79	3180	40.3	34.6	8	26	60	1
Opponents	86	3645	42.4	36.1	10	29	58	0

No	FC	Yds	Avg	Lg	TD
30	20	303	10.1	20	0
5	1	36	7.2	11	0
35	21	339	9.7	20	0
35	17	288	8.2	72t	1
	30 5 35	30 20 5 1 35 21	30 20 303 5 1 36 35 21 339	30 20 303 10.1 5 1 36 7.2 35 21 339 9.7	30 20 303 10.1 20 5 1 36 7.2 11 35 21 339 9.7 20

KICKOFF RETURNS	No	Yds	Avg	Lg	TD
Gray	53	1183	22.3	54	0
R. Thomas	3	48	16.0	23	0
Butts	2	14	7.0	14	0
Lundy	2	28	14.0	17	0
Barnes	1	-4	-4.0	-4	0
Bowden	1	6	6.0	6	0
R. Lewis	1	5	5.0	5	0
Wortham	1	3	-3.0	-3	0
Oilers	64	1277	20.0	54	0
Opponents	78	1467	18.8	47	0

FIELD GOALS	1-19	20-29	30-39	40-49	50+
Del Greco	3/3	3/3	8/8	10/12	3/5
Oilers Opponents	3/3 0/0	3/3 7/7	8/8 5/7	10/12 6/8	3/5 1/2

Del Greco: (19G) (43G) (41N) (29G, 53G, 32G, 52N) (19G, 50G, 44G) (46N, 39G) (19G, 45G, 41G, 50N, 39G) (44G, 45G, 37G) (40G, 34G, 34G, 23G) () () () (47G) (49G, 53G, 24G) (39G,

Opponents: (36N, 26G) (42G, 40G) () () (22G) (38G) (28G, 22G, 47G, 35G) (38N) (50N, 20G) (33G, 49G, 27G) (47G, 21G) (56G, 48N, 35G) () (36G, 49N) () (44G)

SACKS
Cook 4.5, Ford 4.5, Robinson 3.5, Barrow 3.0, Walker 2.5, Davidson 2.0, Montgomery 2.0, Bishop 1.5, McGhee 1.5, Bowden 1.0, Childress 1.0, Jackson 1.0, D. Lewis 1.0. Wortham 1.0 Oilers 30.0, Opponents 32.0

TACKLES (Solo-Assists-Total)
Bishop (75-22-97), Barrow (54-32-86), Robinson (48-24-72), Cecil (44-16-60), D. Lewis (50-8-58), Dishman (48-10-58), Bowden (38-13-51), Montgomery (26-20-46), Ford (27-16-43), Wortham (23-15-38), Walker (22-10-32), Davidson (16-16-32), Barnes (21-2-23), Cook (13-9-22), Jackson (17-4-21), O. Harris (10-9-19), Veasey (14-3-17), Childress (8-7-15), A. Smith (5-2-7), McGhee (4-3-7), T. Hunter (6-0-6), Evans (2-1-3), Robertson (2-0-2), Hall(1-1-2), Logan (1-0-1)
Team Totals: 575-243-818

PASSING	Att	Cmp	Pct	Yards	Yds/Att	TD	Int	Lg	Sk/Yds	Rating
Chandler	356	225	63.2	2460	6.91	17	10	76t	21/173	87.8
Furrer	99	48	48.5	483	4.88	2	7	48	5/35	40.1
McNair	80	41	51.3	569	7.11	3	1	53	6/63	81.7
Camarillo	1	0	0.0	0	0.00	0	0	0	0/0	39.6
Oilers	536	314	58.6	3512	6.55	22	18	76t	32/271	77.9
Opponents	553	289	52.3	3325	6.01	24	21	76t	30/200	69.3

USUAL STARTING LINEUP

OFFENS	iE .
WR	Haywood Jeffires (84)
LT	Brad Hopkins (72)
LG	Bruce Matthews (74)
С	Mark Stepnoski (53)
RG	Kevin Donnalley (77)
RT	David Williams (73)
	Irv Eatman (75)
TE	Frank Wycheck (89)
WR	Chris Sanders (81)
QB	Chris Chandler (12)
RB	Rodney Thomas (20)

Todd McNair (48)

FΒ

> 2 0 0

> 0

Refilly Davidson (90)
Anthony Cook (78)
Gary Walker (86)
Ray Childress (79)
Glenn Montgomery (94)
Henry Ford (92)
Eddie Robinson (50)
Micheal Barrow (56)
Joe Bowden (58)
Cris Dishman (28)
Darryll Lewis (29)
Blaine Bishop (23)
Chuck Cecil (26)

SPECIALISTS

Al Del Greco (3) Rich Camarillo (16)

Pro Bowl All-Pro

GM: Floyd Reese; Head Coach: Jeff Fisher

Asst. Coaches: Jerry Rhome (off. coord.), Steve Sidwell (def. coord.), Larry Beightol (OL), Dick Coury (off. asst./ passing game), Mike Munchak (off. asst./qual. control), Rex Norris (DL), Clancy Pendergast (def. asst./qual. control), Rod Perry (DB), Russ Purnell (ST), Sherman Smith (RB), Les Steckel (WR/TE), Trooper Taylor (minority intern), Steve Watterson (strength & rehab.), Gregg Williams (LB)

AMERICAN FOOTBALL CONFERENCE STANDINGS AFC FAST w Pct

Buffalo	10	6	0	.625
* Indianapolis	9	7	0	.563
* Miami	9	7	0	.563
New England	6	10	0	.375
N.Y. Jets	3	13	0	.188
AFC CENTRAL	W	L	Т	Pct
Pittsburgh	11	5	0	.688
Cincinnati	7	9	0	.438
Houston	7	9	0	.438
Cleveland	5	11	0	.313
Jacksonville	4	12	0	.250
AFC WEST	W	L	Т	Pct
Kansas City	13	3	0	.813
* San Diego	9	7	0	.563
Seattle	8	8	0	.500
Denver	8	8	0	.500
Oakland	8	8	0	.500

NATIONAL FOOTBALL CONFERENCE STANDINGS

NFC EAST	W	L	Т	Pct
Dallas	12	4	0	.750
* Philadelphia	10	6	0	.625
Washington	6	10	0	.375
N.Y. Giants	5	11	0	.313
Arizona	4	12	0	.250
AFC CENTRAL	W	L	Т	Pct
Green Bay	11	5	0	.688
* Detroit	10	6	0	.625
Chicago	9	7	0	.563
Minnesota	8	8	0	.500
Tampa Bay	7	9	0	.438
AFC WEST	W	L	Т	Pct
San Francisco	11	5	0	.688
* Atlanta	9	7	0	.563
St. Louis	7	9	0	.438
Carolina	7	9	0	.438
New Orleans	7	9	0	.438

1994 SEASON (2-14 REGULAR SEASON, 0-0 PLAYOFFS) · 4TH PLACE AFC CENTRAL

DATE	OPPONENT	SCORE	W/L	ATT
Sep. 4	at Indianapolis	21-45	L	47,372
Sep. 11	at Dallas	17-20	L	64,402
Sep. 18	BUFFALO	7-15	L	55,424
Sep. 25	CINCINNATI	20-13	W	44,253
Oct. 3	at Pittsburgh	14-30	L	57,274
Oct. 9	BYE			
Oct. 13	CLEVELAND	8-11	L	50-364
Oct. 24	at Philadelphia	6-21	L	65,233
Oct. 30	at L.A. Raiders	14-17	L	40,473
Nov. 6	PITTSBURGH	9-12*	L	47,822
Nov. 13	at Cincinnati	31-34	L	54,908
Nov. 21	NY GIANTS	10-13	L	53,201
Nov. 27	at Cleveland	10-34	L	65,088
Dec. 4	ARIZONA	12-30	L	39,821
Dec. 11	SEATTLE	14-16	L	31,453
Dec. 18	at Kansas City	9-31	L	79,319
Dec. 24	NY JETS	24-10	W	31,176
* Overtime				
		TITAN	IS	OPP
Takal Elect E		0-	70	075

	TITANS	OPP
Total First Downs	278	275
Rushing	97	112
Passing	158	132
Penalty	23	31
3rd Down: Made/Att	78/224	80/219
3rd Down Pct.	34.8	36.5
4th Down: Made/Att	9/18	3/10
4th Down Pct.	50.0	30.0
Possession Avg.	29:06	30:54
Total Net Yards	4481	4915
Avg. Per Game	280.1	307.2
Total Plays	1036	971
Avg. Per Play	4.3	5.1
Net Yards Rushing	1682	2120
Avg. Per Game	105.1	132.5
Total Rushes	417	540
Net Yards Passing	2799	2795
Avg. Per Game	174.9	174.7
Sacked/Yards Lost	65/417	31/168
Gross Yards	3216	2963
Att./Comp.	554/274	400/221
Completion Pct.	49.5	55.3
Had Intercepted	17	14
Punts/Average	96/42.9	82/42.0
Net Punting Avg.	96/36.4	82/36.9
Penalties/Yards	115/959	102/807
Fumbles/Ball Lost	42/25	20/12
Touchdowns	25	37
Rushing	10	17
Passing	13	18
Returns	2	2
DV DEDICOS		OT DTO

BY PERIODS		1	2		3	4 O	Γ	PTS
Oilers		45	56	2	5 10	0 ()	226
Opponents		57	122	6	0 11	0 :	3	352
SCORING	TD	RU	PA	RT	PAT	FG	S	TP
Del Greco	0	0	0	0	18/18	16/20	0	66
Jeffires	6	0	6	0			0	42
G. Brown	5	4	1	0			0	30
White	4	3	1	0			0	24
Givins	2	0	1	1			0	12
Slaughter	2	0	2	0			0	12
Tolliver	2	2	0	0			0	12
Carter	1	0	1	0			0	6
Coleman	1	0	1	0			0	6
Dishman	1	0	0	1			0	6
Richardson	1	1	0	0			0	6
R. Brown	0	0	0	0			0	2
Lathon	0	0	0	0			1	2
Oilers	25	10	13	2	18/18	16/20	1	226
Opponents	37	17	18	2	34/35	30/31	1	352

2-Pt Conversions: Jeffires 3, R. Brown, Oilers 4-7, Opponents 2-2

RUSHING	No	Yds	Avg	Lg	TD
White	191	757	4.0	33	3
G. Brown	169	648	3.8	18	4
Richardson	30	217	7.2	18	1
Tolliver	12	37	3.1	10	2
Carlson	10	17	1.7	6	0
Tillman	2	12	6.0	9	0
Coleman	1	2	2.0	2	0
Wellman	1	-3	-3.0	-3	0
Givins	1	-5	-5.0	-5	0
Oilers	417	1682	4.0	33	10
Opponents	540	2120	3.9	52	17

RECEIVING			No	Yds	Avg	L	g	TD
Slaughter			68	846	12.4	5	7	2
Jeffires			68	783	11.5	5	0	6
Givins			36	521	14.5	76	3t	1
White			21	188	9.0	4	1	1
Coleman			20	298	14.9	8	1	1
G. Brown			18	194	10.8	2	4	1
Carter			11	74	6.7	1	9	1
Wellman			10	112	11.2	2	5	0
McNair			8	78	9.8	2	1	0
R. Lewis			4	48	12.0	1	9	0
R. Brown			4	34	8.5	1	1	0
Hannah			3	24	8.0	1	1	0
Maston			2	12	6.0	1	0	0
Mills			1	4	4.0		4	0
Oilers			274	3216	11.7	8	-	13
Opponents			221	2963	13.4	5	5	18
INTERCEPT	ONS		No	Yds	Avg	L		TD
D. Lewis			5	57	11.4	2		0
Dishman			4	74	18.5	3		1
Robertson			3	90	30.0	4		0
Bishop			1	21	21.0	2		0
St. Jackson			11	0	0.0		0	0
Oilers			14	242	17.3	4	-	1
Opponents			17	188	11.1	4	1	0
PUNTING	No	Yds	Avg		TB	<u>In</u>	Lg	<u>B</u>
Camarillo	96	4115	42.9		9	35	58	0
Oilers	96	4115	42.9	36.4	9	35	58	0

a			_					-
PUNT RETUR	RNS	No	FC	Yds	Avg	L	g	TD
Oilers Opponents	96 82	4115 3443	42.9 42.0	36.4 36.9	9 7	35 31	58 56	0
Camarillo	96	4115	42.9	36.4	9	35	58	0

Givins	37	9	210	5.7	78t	1
Hannah	9	0	58	6.4	13	0
Coleman	2	2	13	6.5	10	0
Dishman	1	0	0	0.0	0	0
Robertson	1	1	0	0.0	0	0
Oilers	50	12	281	5.6	78t	1
Opponents	50	16	438	8.8	82t	1
KICKOFF RET	URNS	No	Yds	Avg	Lg	TD
MoNoir		22	404	20.0	4.4	

KICKOFF RETURNS	No	Yds	Avg	Lg	TD
McNair	23	481	20.9	44	0
Mills	15	282	18.8	34	0
St. Jackson	14	285	20.4	40	0
White	8	167	20.9	28	0
Hannah	5	116	23.2	39	0
Tillman	4	51	12.8	19	0
Bishop	2	18	9.0	11	0
Teeter	2	9	4.5	9	0
Givins	1	27	27.0	27	0
Oilers	74	1436	19.4	44	0
Opponents	48	832	17.3	35	0

FIELD GOALS	1-19	20-29	30-39	40-49	50+
Del Greco	0/0	4/5	4/4	7/8	1/3
Oilers	0/0	4/5	4/4	7/8	1/3
Opponents	0/0	10/10	7/7	11/11	2/3

Del Greco: (55N) (41G) () (45G, 24G) (48N) (29N) (21G, 24G) (52N) (32G, 49G, 38G) (34G) (43G) (42G) (38G) () (48G) (28G, 50G, 42G)

Opponents: (42G) (45G, 29G) (37G, 42G, 48G, 29G, 48G) (21G, 49G) (42G, 25G, 22G) (50N, 35G) () (35G) (50G, 39G, 37G, 40G) (50G, 40G) (26G, 37G) (37G, 23G) (25G, 23G) (40G) (21G) (49G)

SACKS

Lathon 8.5, Childress 6.0, Davidson 6.0, Montgomery 3.0, Barrow 2.5, A. Smith 2.5, Bishop 1.5, St. Jackson 1.0 Oilers 31.0, Opponents 65.0

TACKLES (Solo-Assists-Total)

A. Smith (97-45-142), Bishop (75-37-112), Robertson (80-31-111), Barrow (57-37-94), Childress (49-19-68), Davidson (47-21-68), Dishman (53-13-66), Robinson (41-25-66), Montgomery (45-19-64), D. Lewis (43-12-55), Lathon (36-16-52), McDowell (18-6-24), Wortham (15-7-22), Roberts (15-4-19), Bowden (7-6-13), St. Jackson (10-2-12), Ford (10-1-11), Teeter (7-0-7), Orlando (5-1-6), McCants (3-2-5), Davis (2-0-2), Faryniarz (1-0-1)

Team Totals: 716-304-1020

PASSING	Att	Cmp	Pct	Yards	Yds/Att	TD	Int	Lg	Sk/Yds	Rating
Tolliver	240	121	50.4	1287	5.36	6	7	44	27/166	62.6
Richardson	181	94	51.9	1202	6.64	6	6	76t	23/136	70.3
Carlson	132	59	44.7	727	5.51	1	4	81	15/115	52.2
Camarillo	1	0	0.00	0	0.00	0	0	0	0/0	39.6
Oilers	554	274	49.5	3216	5.81	13	17	81	65/417	62.5
Opponents	400	221	55.3	2963	7.41	18	14	55	31/168	79.4

USUAL STARTING LINEUP

OFFERS)L
WR	Haywood Jeffires (80)
WR	Webster Slaughter (84)
LT	Brad Hopkins (72)
LG	John Flannery (55)
С	Bruce Matthews (74)
RG	Kevin Donnalley (77)
RT	David Williams (75)
TE	Pat Carter (85)
WR	Ernest Givins (81)
QB	Billy Joe Tolliver(11)
	Cody Carlson (14)
	Bucky Richardson (7)

Lorenzo White (44) Gary Brown (33)

DEFENSE

RB

OFFENSE

LE	Kenny Davidson (90)
LT	Ray Childress (79)
RT	Glenn Montgomery (94)
RE	Lamar Lathon (57)
LLB	Eddie Robinson (50)
MLB	Al Smith (54)
RLB	Micheal Barrow (56)
LCB	Cris Dishman (28)
RCB	Darryll Lewis (29)
SS	Blaine Bishop (23)
FS	Marcus Robertson (31)

SPECIALISTS

Al Del Greco (3) Rich Camarillo (16)

Pro Bowl

AFC FAST

All-Pro

GM: Floyd Reese; Head Coach: Jack Pardee (10 games), Jeff Fisher (six games)

Asst. Coaches: Kevin Gilbride (asst. head coach/off.), Dick Coury (off. coord.), Jeff Fisher (def. coord.*), Charlie Baggett (WR), Tom Bettis (DB), Frank Bush (qual. control), Frank Novak (ST/RB), Jim Stanley (DL), Steve Watterson (strength & rehab.), Gregg Williams (LB), Bob Young (OL)

AMERICAN FOOTBALL CONFERENCE STANDINGS

1

Pct

w

Miami	10	6	0	.625
* New England	10	6	0	.625
Indianapolis	8	8	0	.500
Buffalo	7	9	0	.438
N.Y. Jets	6	10	0	.375
AFC CENTRAL	W	L	Т	Pct
Pittsburgh	12	4	0	.750
 * Cleveland 	11	5	0	.688
Cincinnati	3	13	0	.188
Houston	2	14	0	.125
AFC WEST	W	L	Т	Pct
San Diego	11	5	0	.688
 * Kansas City 	9	7	0	.563
L.A. Raiders	9	7	0	.563
Denver	7	9	0	.438
Seattle	6	10	0	.375

NATIONAL FOOTBALL CONFERENCE STANDINGS

NFC EAST	W	L	Т	Pct
Dallas	12	4	0	.750
N.Y. Giants	9	7	0	.563
Arizona	8	8	0	.500
Philadelphia	7	9	0	.438
Washington	3	13	0	.188
NFC CENTRAL	W	L	Т	Pct
Minnesota	10	6	0	.625
 * Green Bay 	9	7	0	.563
* Detroit	9	7	0	.563
* Chicago	9	7	0	.563
Tampa Bay	6	10	0	.375
NFC WEST	W	L	Т	Pct
San Francisco	13	3	0	.813
New Orleans	7	9	0	.438
Atlanta	7	9	0	.438
L.A. Rams	4	12	0	.250

^{*} Wild Card for Playoffs

^{*} Coord. for first 10 games; head coach last six games

1993 SEASON (12-4 REGULAR SEASON, O-1 PLAYOFFS) · IST PLACE AFC CENTRAL

DATE	OPPONENT	SCORE	W/L	ATT
Sep. 5	at New Orleans	21-33	L	69,029
Sep.12	KANSAS CITY	30-0	W	59,780
Sep. 19	at San Diego	17-18	L	58,519
Sep. 26	L.A. RAMS	13-28	L	53,072
Oct. 3	BYE			
Oct. 11	at Buffalo	7-35	L	79,613
Oct. 17	at New England	28-14	W	51,037
Oct. 24	CINCINNATI	28-12	W	50,039
Oct. 31	BYE			
Nov. 7	SEATTLE	24-14	W	50,447
Nov. 14	at Cincinnati	38-3	W	42,347
Nov. 21	at Cleveland	27-20	W	71,668
Nov. 28	PITTSBURGH	23-3	W	61,238
Dec. 5	ATLANTA	33-17	W	58,186
Dec. 12	CLEVELAND	19-17	W	58,720
Dec. 19	at Pittsburgh	26-17	W	57,592
Dec. 25	at San Francisco	10-7	W	61,744
Jan. 2	NY JETS	24-0	W	61,040
Jan. 16	KANSAS CITY	20-28	L	64,011
* Overtime				

		TITA	NS		OPP
Total First Downs		3	30		289
Rushing		1	01		73
Passing		2	80		184
Penalty			21		32
3rd Down: Made/Att		94/2	211		64/208
3rd Down Pct.		4	4.5		30.8
4th Down: Made/Att		3,	12		12/24
4th Down Pct.		2	5.0		50.0
Possession Avg.		31:	48		28:12
Total Net Yards		56	58		4874
Avg. Per Game		35	3.6		304.6
Total Plays		10	66		1003
Avg. Per Play			5.3		4.9
Net Yards Rushing		17	92		1273
Avg. Per Game		11:	2.0		79.6
Total Rushes		4	09		369
Net Yards Passing		38	66		3601
Avg. Per Game		24	1.6		225.1
Sacked/Yards Lost		43./2	79		52/313
Gross Yards		41	45		3914
Att./Comp.		614/3	57	5	82/302
Completion Pct.		5	3.1		51.9
Had Intercepted			25		296
Punts/Average		56/4	5.3		79/43.7
Net Punting Avg.		56/3	8.7		79/36.9
Penalties/Yards		132/10	05	1	03/791
Fumbles/Ball Lost		37	20		32/17
Touchdowns			40		26
Rushing			11		9
Passing			23		16
Returns			6		1
BY PERIODS 1	2	3	4	от	PTS

BT PERIODS	•	_1_				<u>4</u> 0		P13
Oilers		68	131	7	5 9	4 (0	368
Opponents		40	73	5	0 7	5 (0	238
SCORING	TD	RU	PA	RT	PAT	FG	S	TP
Del Greco	0	0	0	0	39/40	29/34	0	126
G. Brown	8	6	2	0			0	48
Jeffires	6	0	6	0			0	36
Slaughter	5	0	5	0			0	30
Givins	4	0	4	0			0	24
Duncan	3	0	3	0			0	18
Carlson	2	2	0	0			0	12
White	2	2	0	0			0	12
Childress	1	0	0	1			0	6
Dishman	1	0	0	1			0	6
Harris	1	0	1	0			0	6
Jackson	1	0	0	1			0	6
Lewis	1	0	0	1			0	6
Moon	1	1	0	1			0	6
Orlando	1	0	0	1			0	6
Robertson	1	0	0	1			0	6
Tillman	1	0	1	0			0	6
Wellman	1	0	1	0			0	6
Oilers	40	11	26	6	39/40	29/34	1	368
Opponents	26	9	16	1	25/26	19/28	0	238

RUSHING	No	Yds	Avg	Lg	TD
G. Brown	195	1002	5.1	26	6
White	131	465	3.5	14	2
Moon	48	145	3.0	35	1
Tillman	9	94	10.4	34	0

PASSING	Att	Cmp	Pct	Yards	Yds/Att	TD	Int	Lg	Sk/Yds	Rating
Moon	520	303	58.3	3485	6.70	21	21	80t	34/218	75.2
Carlson	90	51	56.7	605	6.72	2	4	47	8/53	66.2
Richardson	4	3	75.0	55	13.75	0	0	34	1/8	116.7
Oilers	614	357	58.1	4145	6.75	23	25	80t	43/279	74.2
Opponents	582	302	51.9	3914	6.73	16	26	53t	52/313	63.9

L T KLUULAK J	LHJUII	, U I	FLAI	וכווט	- 151
Carlson	14	41	2.9	10t	
Givins					2
Maston	6	19	3.2	16 10	
Niaston Richardson	1 2	10	10.0		0
	2	9	4.5	11 4	0
Wellman		6	3.0		0
Coleman	1	1 1 1 1	1.0	1	0
Oilers	409	1792	4.4	35	11
Opponents	369	1273	3.4	29	9
RECEIVING	No	Yds	Avg	Lg	TD
Slaughter	77	904	11.7	41	5
Givins	68	887	13.0	80t	4
Jeffires	66	753	11.4	66t	6
Duncan	41	456	11.1	47	3
White	34	229	6.7	20	0
Wellman	31	430	13.9	44	1
G. Brown	21	240	11.4	38t	2
Coleman	9	129	14.3	25	0
Harris	4	53	13.3	17t	1
R. Brown	2	30	15.0	26	0
Maston	1	14	14.0	14	0
Norgard	1	13	13.0	13	0
Tillman	1	4	4.0	4t	1
Drewrey	1	3	3.0	3	0
Oilers	357	4145	11.6	80t	23
Opponents	302	3914	13.0	53t	16
INTERCEPTIONS	No	Yds	Avg	Lg	TD
Robertson	7	137	19.6	69	0
Dishman	6	74	12.3	30	0
Jackson	5	54	10.8	22t	1
Orlando	3	68	22.7	38t	1

INTERCEPTIONS	No	Yds	Avg	Lg	TD
Robertson	7	137	19.6	69	0
Dishman	6	74	12.3	30	0
Jackson	5	54	10.8	22t	1
Orlando	3	68	22.7	38t	1
McDowell	3	31	10.3	13	0
Lewis	1	47	47.0	47t	1
Bishop	1	1	1.0	1	0
Oilers	26	412	15.8	69	3
Opponents	25	309	12.4	42	0

0
0
0
1

FC

Drewrey	41	19	2/5	6.7	18		
Oilers	41	19	275	6.7	18	0	
Opponents	28	5	249	8.9	30	0	
KICKOFF RETURNS		No	Yds	Avg	Lg	TD	
Drewrey		15	293	19.5	34	0	
Mills		11	230	20.9	37	0	
Coleman		3	37	12.3	16	0	
G. Brown		2	29	14.5	16	0	

Yds

589

19.0

17.7

37

36

• •					
FIELD GOALS	1-19	20-29	30-39	40-49	50+
Del Greco	0/0	13/13	8/9	4/5	4/7
Oilers	0/0	13/13	8/9	4/5	4/7
Opponents	1/1	6/7	5/6	4/9	3/5

31

60 1062

Del Greco: (50N) (25G, 22G, 50G) (27G) (52G, 25G) () () () () (33G, 51G, 39G) (39G) (34N, 28G, 30G) (43G, 21G, 28G) (52G, 43G, 56N, 52N, 21G, 36G) (27G, 48G, 49G, 25G) (41N, 34G, 22G, 33G, 21G) (24G) (38G)

Opponents: (28G, 37G, 18G, 47G) (46N) (34G, 34G, 27G, 27G, 36G, 27G) (47N) (54N) (42B) (53G,50G) () (46G) (21G, 44G) (42G) (30G) (53G, 46N, 56N) (26G) (47N, 24B) (36N)

Oilers

Opponents

Jones 13.0, Fuller 10.0, Childress 9.0, Gl. Montgomery 6.0, L. Williams 3.0, Lathon 2.0, Marshall 2.0, Barrow 1.0, Bishop 1.0, McDowell 1.0, Robinson 1.0, Teeter 1.0, Bowden 1.0

Oilers 52.0, Opponents 43.0

PUNT RETURNS No

TACKLES (Solo-Assists-Total)

Smith (67-28-95), Robertson (62-20-82), Dishman (68-10-78), McDowell (56-19-75), Childress (45-13-58), Robinson (42-15-57), Jackson (45-10-55), S. Jones (42-12-54), Gl. Montgomery (35-10-45), Lathon (29-10-39), Fuller (29-8-37), Marshall (28-9-37), Bowden (19-9-28), Bishop (24-3-27), Barrow (21-5-26), Orlando (16-2-18), L. Williams (8-8-16), Lewis (13-1-14), T. Brown (4-0-4), McCants (4-0-4), Teeter (3-2-5), Hoage (3-0-3) Team Totals: 663-194-857

USUAL STARTING LINEUP

OFFENSE

Haywood Jeffires (84) WR Webster Slaughter (89) WR Brad Hopkins (72) Mike Munchak (63) Bruce Matthews (74) LG С RG Doug Dawson (66) RT David Williams (73) WR Ernest Givins (81)
Curtis Duncan (80) WR Warren Moon (1) RB Gary Brown (33)

Lorenzo White (44)

William Fuller (95) LE LT Ray Childress (79) RT Glenn Montgomery (94) RE Sean Jones (96) LLB Eddie Robinson (50) Al Smith (54) MLB RLB Wilber Marshall (58) Cris Dishman (28) LCB Steve Jackson (24) Bubba McDowell (25) RCB SS Marcus Robertson (31)

SPECIALISTS

Al Del Greco (3) Greg Montgomery (9)

Pro Bowl All-Pro

TD

0

0

GM: Mike Holovak; **Head Coach:** Jack Pardee **Asst. Coaches:** Kevin Gilbride (off. coord.), Buddy Ryan (def. coord.), Charlie Baggett (WR), Tom Bettis (DB), Frank Bush (qual. control), Ronnie Jones (LB), Frank Novak (RB), Jim Stanley (DL), Steve Watterson (strength & rehab.), Gregg Williams (ST), Bob Young (OL)

AMERICAN FOOTBALL CONFERENCE STANDINGS AFC EAST Pct

Dallalo	12	-	•	., 00
Miami	9	7	0	.563
N.Y. Jets	8	8	0	.500
New England	5	11	0	.313
Indianapolis	4	12	0	.250
AFC CENTRAL	W	L	Т	Pct
Houston	12	4	0	.750
* Pittsburgh	9	7	0	.563
Cleveland	7	9	0	.438
Cincinnati	3	13	0	.188
AFC WEST	W	L	Т	Pct
Kansas City	11	5	0	.688
 * L.A. Raiders 	10	6	0	.625
* Denver	9	7	0	.563
San Diego	8	8	0	.500
Seattle	6	10	0	.375

NATIONAL FOOTBALL CONFERENCE STANDINGS

NFC EAST	W	L	Т	Pct
Dallas	12	4	0	.750
 N.Y. Giants 	11	5	0	.688
Philadelphia	8	8	0	.500
Phoenix	7	9	0	.438
Washington	4	12	0	.250
NFC CENTRAL	W	L	Т	Pct
Detroit	10	6	0	.625
 Minnesota 	9	7	0	.563
 * Green Bay 	9	7	0	.563
Chicago	7	9	0	.438
Tampa Bay	5	11	0	.313
NFC WEST	W	L	Т	Pct
San Francisco	10	6	0	.625
New Orleans	8	8	0	.500
Atlanta	6	10	0	.375
L.A. Rams	5	11	0	.313

1992 SEASON (10-6 REGULAR SEASON, O-1 PLAYOFFS) · 2ND PLACE AFC CENTRAL

DATE	OPPONENT	SCORE	W/L	ATT
Sep. 6	PITTSBURGH	24-29	L	63,713
Sep. 13	at Indianapolis	20-10	W	44,851
Sep. 20	KANSAS CITY	23-20*	W	60,955
Sep. 27	SAN DIEGO	27-0	W	57,491
Oct. 4	BYE			
Oct. 11	at Cincinnati	38-24	W	54,254
Oct. 18	at Denver	21-27	L	74,827
Oct. 25	CINCINNATI	26-10	W	58,701
Nov. 1	at Pittsburgh	20-21	L	58,074
Nov. 8	CLEVELAND	14-24	L	57,348
Nov. 15	at Minnesota	17-13	W	56,726
Nov. 22	at Miami	16-19	L	63,597
Nov. 26	at Detroit	24-21	W	73,711
Dec. 7	CHICAGO	24-7	W	62,193
Dec. 13	GREEN BAY	14-16	L	57,285
Dec. 20	at Cleveland	17-14	W	59,898
Dec. 27	BUFFALO	27-3	W	61,742
Jan. 3 * Overtime	at Buffalo	38-41*	L	75,141

	TITANS	OPP
Total First Downs	339	254
Rushing	101	93
Passing	217	139
Penalty	21	22
3rd Down: Made/Att	72/170	68/194
3rd Down Pct.	42.4	35.1
4th Down: Made/Att	3/9	7/14
4th Down Pct.	33.3	50.0
Possession Avg.	31:09	28:51
Total Net Yards	5655	4211
Avg. Per Game	353.4	263.2
Total Plays	958	907
Avg. Per Play	5.9	4.6
Net Yards Rushing	1626	1634
Avg. Per Game	101.6	102.1
Total Rushes	353	412
Net Yards Passing	4029	2577
Avg. Per Game	251.8	161.1
Sacked/Yards Lost	32/202	50/321
Gross Yards	4231	2898
Att./Comp.	573/373	445/248
Completion Pct.	65.1	55.7
Had Intercepted	23	20
Punts/Average	55/45.2	68/43.2
Net Punting Avg.	55/37.3	68/38.6
Penalties/Yards	111/824	114/886
Fumbles/Ball Lost	28/12	24/11
Touchdowns	41	28
Rushing	10	6
Passing	27	20
Returns	4	2

011013		01	7.5	ž			,	050
Opponents		23	96	5	8 0	9	0	258
SCORING	TD	RU	PA	RT	PAT	FG	S	TP
Del Greco	0	0	0	0	41/41	21/27	0	104
Givins	10	0	10	0			0	60
Jeffires	9	0	9	0			0	54
White	8	7	1	0			0	48
Slaughter	4	0	4	0			0	24
L. Harris	2	0	2	0			0	12
G. Brown	1	1	0	0			0	6
Carlson	1	1	0	0			0	6
Childress	1	0	0	1			0	6
Duncan	1	0	1	0			0	6
Fuller	1	0	0	1			0	6
McDowell	1	0	0	1			0	6
Meads	1	0	0	1			0	6
Moon	1	1	0	0			0	6
Oilers	41	10	27	4	41/41	21/27	1	352
Opponents	28	6	20	2	27/28	21/26	0	258
DITCHING			No	Vd	e Av	a I		TD

80

113

BY PERIODS

81

Oilers

RUSHING	No	Yds	Avg	Lg	TD
White	265	1226	4.6	44	7
Moon	27	147	5.4	23	1
G. Brown	19	87	4.6	26	1
Carlson	27	77	2.9	13	1
Givins	7	75	10.7	44	0
Slaughter	3	20	6.7	10	0
L. Harris	1	8	8.0	8	0
Tillman	1	1	1.0	1	0
Richardson	1	-1	-1.0	-1	0
Gr. Montgomery	2	-14	-7.0	0	0
Oilers	353	1626	4.6	44	10
Opponents	412	1634	4.0	67t	6

RECEIVING			No	Yds	Avg	Lg		TD
Jeffires			90	913	10.1	47		9
Duncan			82	954	11.6	72		1
Givins			67	787	11.7	41		10
White			57	641	11.2	69	t	1
Slaughter			39	486	12.5	36	t	4
L. Harris			35	435	12.4	47	7	2
Coleman			2	10	5.0	6	6	0
G. Brown			1	5	5.0	5	5	0
Oilers			373	4231	11.3	72	2	27
Opponents			248	2898	11.7	771	t	20
INTERCEPTION	ONS		No	Yds	Avg	Lg		TD
Gray			6	24	4.0	22	2	0
McDowell			3	52	17.3	26	t	1
Dishman			3	34	11.3	17	7	0
Jackson			3	18	6.0	18	3	0
Robertson			1	27	27.0	27	7	0
A. Smith			1	26	26.0	26	6	0
Dumas			1	0	0.0	C)	0
Graf			1	0	0.0	C)	0
Jones			1	0	0.0	C)	0
Oilers			20	181	9.1	27	,	1
Opponents			23	367	16.0	57	,	0
PUNTING	No	Yds	Avg	Net	TB	In	Lg	В
Montgomery	53	2487	46.9		9	14	66	2
Oilore	EE	2407	45.2	27.2	0	1.4	66	2

Oilers	55	2487	45.2	37.3	9	14	66 2
Opponents	68	2939	43.2	38.6	6	23	65 1
PUNT RETURI	NIC	No	FC	Yds	Avg	Lq	TD
Slaughter	NO	20	8	142	7.1	20	0
		7	-				
Coleman			4	35	5.0	19	0
C. Harris		6	0	17	2.8	13	0
Oilers		33	12	194	5.9	20	0
Opponents		31	2	255	8.2	25	0
KICKOFF RET	URI	NS	No	Yds	Avg	Lg	TD
Coleman			14	290	20.7	28	0
C. Harris			10	206	20.6	42	0
Tillman			10	157	15.7	33	0
Lewis			8	171	21.4	26	0
Slaughter			1	21	21.0	21	0
G. Brown			1	15	15.0	15	0
Gl. Montgomer	У		1	13	13.0	13	0
Flannery			1	12	12.0	12	0
Oilers			46	885	19.2	42	0
Opponents			63	989	15.7	35	0
FIELD GOALS		1	_	20-29	30-39	40-49	50+
Del Greco			3/3	8/9	5/6	4/8	1/1

Del Greco	3/3	8/9	٥/٥	4/8	1/1
Oilers	3/3	8/9	5/6	4/8	1/1
Opponents	0/0	6/7	7/8	5/7	3/4
Del Greco: (36G) (27G	, 29N, 20G	3) (21G,	54G, 39	G) (49G	, 46N)
				·- ·- ·	′

(39G) (43N) (27G, 47N) (29G, 19G, 39N) () (30G) (24G, 41G, 23G, 41N) (46N, 30G) (19G) () (47G) (28G, 18G) Opponents: (30G, 25G, 37G) (37G) (31G, 52G, 20N) () (29G, 43N) (45G, 28G) (24G) () (44G, 52N) (42G, 51G) (38G, 40G, 29G, 52G) () () (39G, 36G, 20G) (42N) (40G, 33N)

ОТ

PTS

352

SACKS
Childress 13.0, L. Williams 11.0, Jones 8.5, Fuller 8, Lathon 1.5, McDowell 1.5, Alm 1.0, Graf 1.0, Jackson 1.0, Lewis 1.0, Robinson 1.0, A. Smith 1.0, Gl. Montgomery 0.5

Oilers 50.0, Opponents 32.0

TACKLES (Solo-Assists-Total)

A. Smith (68-52-120), Childress (64-26-90), J. Gray (56-15-71), McDowell (56-15-71), Robertson (39-32-71), Lathon (40-14-54), Robinson (33-21-54), Jones (34-19-53), Fuller (42-10-52), Dishman (27-13-40), Alm (24-11-35), L. Williams (24-11-35), Jackson (22-11-33), Lewis (21-6-27), Graf (13-9-22), Dumas (13-6-19), D. Smith (11-4-15), Peguee (2-6-8), Meads (2-5-7), Gl. Montgomery (5-1-6), Seale (5-0-5), T. Brown (4-1-5), Orlando (2-3-5), R. Johnson (2-3-5), Roberts (1-0-1), Veasey (1-0-1)

Oilers: (611-294-905)

USUAL STARTING LINEUP OFFENSE

OFFE	NOL
WR	Haywood Jeffires (84)
WR	Webster Slaughter (89)
	Leonard Harris (83)
LT	Don Maggs (78)
LG	Mike Munchak (63)
С	Bruce Matthews (74)
RG	Doug Dawson (66)
RT	David Williams (73)
WR	Ernest Givins (81)
WR	Curtis Duncan (80)

Warren Moon (1) Cody Carlson (6)

Lorenzo White (44)

DEFENSE

QB

RB

LE	William Fuller (95)
LT	Ray Childress (79)
RT	Jeff Alm (76)
	Doug Smith (99)
RE	Sean Jones (96)
LLB	Lamar Lathon (57)
MLB	Al Smith (54)
MLB RLB	Al Smith (54) Eddie Robinson (50)
RLB	Eddie Robinson (50)
RLB LCB	Eddie Robinson (50) Cris Dishman (28)

SPECIALISTS

Al Del Greco (3) Greg Montgomery (9)

Pro Bowl All-Pro

GM: Mike Holovak; Head Coach: Jack Pardee Asst. Coaches: Kevin Gilbride (off. coord.), Jim Eddy (def. coord.), Frank Bush (LB), Frank Novak (RB), Chris Palmer (WR), Richard Smith (ST/asst. OL), Jim Stanley (DL), Steve Watterson (strength & rehab.), Gregg Williams (qual. control coord.), Bob Young (OL)

AMERICAN FOOTBALL CONFERENCE STANDINGS

AFC EAST	w	L	Т	Pct
Miami	11	5	0	.688
* Buffalo	11	5	0	.688
Indianapolis	9	7	0	.563
N.Y. Jets	4	12	0	.250
New England	2	14	0	.125
AFC CENTRAL	W	L	Т	Pct
Pittsburgh	11	5	0	.688
* Houston	10	6	0	.625
Cleveland	7	9	0	.438
Cincinnati	5	11	0	.313
AFC WEST	W	L	Т	Pct
San Diego	11	5	0	.688
* Kansas City	10	6	0	.625
Denver	8	8	0	.500
L.A. Raiders	7	9	0	.438
Seattle	2	14	0	.125

NATIONAL FOOTBALL CONFERENCE STANDINGS

NFC EAST	VV	L	- 1	PCt	
Dallas	13	3	0	.813	
 * Philadelphia 	11	5	0	.688	
* Washington	9	7	0	.563	
N.Y. Giants	6	10	0	.375	
Phoenix	4	12	0	.250	
NFC CENTRAL	W	L	Т	Pct	
Minnesota	11	5	0	.688	
Green Bay	9	7	0	.563	
Tampa Bay	5	11	0	.313	
Chicago	5	11	0	.313	
Detroit	5	11	0	.313	
NFC WEST	W	L	Т	Pct	
San Francisco	14	2	0	.875	
* New Orleans	12	4	0	.750	
Atlanta	6	10	0	.375	
I A Rams	6	10	Ω	375	

PASSING	Att	Cmp	Pct	Yards	Yds/Att	TD	Int	Lg	Sk/Yds	Rating
Moon	346	224	64.7	2521	7.29	18	12	72	16/105	89.3
Carlson	227	149	65.6	1710	7.53	9	11	65	15/90	81.2
Richardson	0	0	0.0	0	0.0	0	0	0	1/7	0
Oilers	573	373	65.1	4231	7.38	27	23	72	32/202	86.1
Opponents	445	248	55.7	2898	6.51	20	20	77t	50/321	71.9

1991 SEASON (II-S REGULAR SEASON, I-I PLAYOFFS) · IST PLACE AFC CENTRAL

DATE	OPPONENT	SCORE	W/L	ATT
Sep. 1	L.A. RAIDERS	47-17	W	61,367
Sep. 8	at Cincinnati	30-7	W	56,463
Sep. 16	KANSAS CITY	17-7	W	61,058
Sep. 22	at New England	20-24	L	30,702
Sep. 29	BYE			
Oct. 6	DENVER	42-14	W	59,145
Oct. 13	at NY Jets	23-20	W	70,758
Oct. 20	at Miami	17-13	W	60,705
Oct. 27	CINCINNATI	25-3	W	58,634
Nov. 3	at Washington	13-16*	L	55,096
Nov. 10	DALLAS	26-23*	W	63,001
Nov. 17	CLEVELAND	28-24	W	58,155
Nov. 24	at Pittsburgh	14-26	L	45,795
Dec. 2	PHILADELHIA	6-13	L	62,141
Dec. 8	PITTSBURGH	31-6	W	59,225
Dec. 15	at Cleveland	17-14	W	55,680
Dec. 21	at NY Giants	20-24	L	63,421
Dec. 29	NY JETS	17-10	W	61,485
Jan. 4	at Denver	24-26	L	75,301
* Overtime				

	TITANS	OPP
Total First Downs	353	280
Rushing	99	94
Passing	236	163
Penalty	18	23
3rd Down: Made/Att	97/195	88/219
3rd Down Pct.	49.7	40.2
4th Down: Made/Att	3/9	9/19
4th Down Pct.	33.3	47.4
Possession Avg.	30:28	29:32
Total Net Yards	5987	4757
Avg. Per Game	374.2	297.3
Total Plays	1022	984
Avg. Per Play	5.9	4.8
Net Yards Rushing	1366	1540
Avg. Per Game	85.4	96.3
Total Rushes	331	407
Net Yards Passing	4621	3217
Avg. Per Game	288.8	201.1
Sacked/Yards Lost	24/183	45/305
Gross Yards	4804	3522
Att./Comp.	667/411	532/310
Completion Pct.	61.6	58.3
Had Intercepted	21	20
Punts/Average	53/41.7	74/42.1
Net Punting Avg.	53/36.6	74/36.6
Penalties/Yards	99/784	109/797
Fumbles/Ball Lost	33/19	27/18
Touchdowns	46	26
Rushing	16	8
Passing	24	17
Returns	6	1

BY PERIODS		1	2		3	<u>4 01</u>	<u> </u>	PTS
Oilers		43	129	6	4 14	7 3	3	386
Opponents		53	81	5	9 5	5 3	3	251
SCORING	TD	RU	PA	RT	PAT	FG	S	TP
Howfield	0	0	0	0	25/29	13/18	0	64
Pinkett	10	9	1	0			0	60
Del Greco	0	0	0	0	16/16	10/13	0	46
Jeffires	7	0	7	0			0	42
Givins	5	0	5	0			0	30
Duncan	4	0	4	0			0	24
Hill	4	0	4	0			0	24
White	4	4	0	0			0	24
T. Jones	2	0	2	0			0	12
Moon	2	2	0	0			0	12
Brown	1	1	0	0			0	6
Coleman	1	0	1	0			0	6
Dishman	1	0	0	1			0	6
Dumas	1	0	0	1			0	6
Lathon	1	0	0	1			0	6
Lewis	1	0	0	1			0	6
McDowell	1	0	0	1			0	6
A. Smith	1	0	0	1			0	6
Oilers	46	16	24	6	41/46	23/31	0	386
Opponents	26	8	17	1	26/26	23/29	0	251
DUGUING			NI-	V-				TD

RUSHING	No	Yds	Avg	Lg	TD
Pinkett	171	720	4.2	32	9
White	110	465	4.2	20	4
Brown	8	85	10.6	39t	1
Moon	33	68	2.1	12	2
Givins	4	30	7.5	23	0

PASSING	Att	Cmp	Pct	Yards	Yds/Att	TD	Int	Lg	Sk/Yds	Rating
Moon	655	404	61.7	4690	7.16	23	21	61t	23/174	81.7
Carlson	12	7	58.3	114	9.50	1	0	68t	1/9	118.1
Oilers	667	411	61.6	4804	7.20	24	21	68t	24/183	82.3
Opponents	532	310	58.3	3522	6.62	17	20	80t	45/305	73.2

I-S REGUL	.AR	SEAS	SON,	I-I P	LAYO	FFS)	•	ST
Hill			1	1	1.0	1		0
Carlson			4	-3	-0.8	0		0
Oilers			331	1366	4.1	39t		16
Opponents			407	1540	3.8	24		8
RECEIVING			No	Yds	Avg	Lg		TD
Jeffires			100	1181	11.8	44		7
Hill			90	1109	12.3	61t		4
Givins			70	996	14.2	49		5
Duncan			55	588	10.7	42		4
Pinkett			29	228	7.9	36t		1
White			27	211	7.8	20		0
T. Jones			19 11	251 138	13.2	68t		2
Coleman Harris			8	101	12.5 12.6	26 29		0
Brown			2	101	0.5	4		0
Oilers			411	4804	11.7	68t		24
Opponents			310	3522	11.4	80t		17
Opponents			310	3322	11.4	001		.,
INTERCEPTION	ONS		No	Yds	Avg	Lg		TD
Dishman			6	61	10.2	43		0
McDowell			4	31	7.8	23		0
Orlando			4	18	4.5	18		0
Lathon			3	77	25.7	52t		1
Lewis			1	33	33.0	33t		1
Dumas			1	19	19.0	19		0
A. Smith			1	16	16.0	16		0
Oilers			20 21	255 296	12.8 14.1	52t 47		2
Opponents			21	290	14.1	41		U
PUNTING	No	Yds	Avg	Net	ТВ	In	Lg	В
Montgomery	48	2105	43.9			13	60	2
Sullivan	3	106	35.3			1	37	0
Oilers	53	2211	41.7			14	60	2
Opponents	74	3115	42.1	36.6	8	22	64	1
PUNT RETUR	RNS	No	FC	Yds	Avg	Lg		TD
Coleman		22	8	138	6.3	24		0
Givins		11	0	107	9.7	29		0
Duncan		1	3	-1	-1.0	-1		0
Jackson		1	0	0	0.0	0		0
Robertson		_1	0	0	0.0	0		0
Oilers		36	11	244	6.8	29		0
Opponents		29	5	192	6.6	17		0
KICKOFF RE	TURN	IS	No	Yds	Avg	Lg		TD
Pinkett			26	508	19.5	41		0
Coleman			13	256	19.7	31		0
Brown			3	30	10.0	16		0
Harris			2	34	17.0	19		0
V. Jones			1	7	7.0	7		0
Flannery			11	0	0.0	0		0
Oilers			46	835	18.2	41		0
Opponents			63	1071	17.0	42		0
FIELD GOAL	S		1-19	20-29	30-39	40-49		50+
Howfield			1/1	7/7	4/6	1/2		0/2
Del Greco			1/1	4/5	2/3	2/3		1/1
Oilers			2/2	11/12	6/9	3/5		1/3
Onnonents			0/1	9/9	8/10	3/4		3/5

Howfield: (33G, 46G) (19G, 21G, 37G) (53N,23G) (28G, 38G) (32N) (23G) (56N, 26G) (33G, 45N) (24G, 23G, 33N) () () ()

9/9

8/10

3/4

3/5

0/1

Del Greco: () () () () () () () () (52G, 19G, 22G, 41N, 23G) (25N) () (42G, 47G) (24G, 35N) (27G) (37G, 34G) **Opponents:** (39G) (33B) () (33G) (31B) (21G, 52N, 31G) (34G, 46G) (50N, 20G) (21G, 20G, 41G) (35G, 37G, 45G) (55G) (20G, 28G, 33G, 24G) (23G, 29G) (54G, 36G) (19N) (54G, 40B)

Opponents

SACKS
Fuller 15.0, S. Jones 10.0, Childress 7.0, L. Williams 3.0, Lathon 2.0, McDowell 2.0, Alm 1.0, Jackson 1.0, Lewis 1.0, Robertson 1.0, A. Smith 1.0, Kozak 0.5, D. Smith 0.5

Oilers 45.0, Opponents 24.0

TACKLES (Solo-Assists-Total)
A. Smith (99-44-143), Lathon (85-30-115), McDowell (65-26-91),
Childress (55-20-75), R. Johnson (52-15-67), Dishman (52-13-65), S. Jones (43-17-60), Orlando (35-21-56), Fuller (40-14-54), D. Smith (33-19-52), Meads (28-24-52), Robertson (25-5-30),

USUAL STARTING LINEUP

OFFENS	SE .
WR	Haywood Jeffires (84)
WR	Drew Hill (85)
LT	Don Maggs (78)
LG	Mike Munchak (63)
С	Bruce Matthews (74)
RG	Doug Dawson (66)
	John Flannery (55)
RT	David Williams (73)
TE	Ernest Givins (81)
WR	Curtis Duncan (80)
QB	Warren Moon (1)

Allen Pinkett (20)

DEFENSE

RB

LE	William Fuller (95)
LT	Ray Childress (79)
RT	Doug Smith (99)
RE	Sean Jones (96)
LLB	Lamar Lathon (57)
MLB	Al Smith (54)
RLB	Johnny Meads (91)
LCB	Cris Dishman (28)
RCB	Richard Johnson (23)
SS	Bubba McDowell (25)
FS	Bo Orlando (26)

SPECIALISTS

Al Del Greco (3) lan Howfield (6) Greg Montgomery (9)

Pro Bowl

GM: Mike Holovak; Head Coach: Jack Pardee Asst. Coaches: Kevin Gilbride (off. coord.), Jim Eddy (def. coord.), Frank Novak (RB), Chris Palmer (WR), Richard Smith (ST/LB), Jim Stanley (DL), Pat Thomas (DB), Steve Watterson (strength & rehab.), Gregg Williams (qual. control coord.), Bob Young (OL)

AMERICAN FOOTBALL CONFERENCE STANDINGS AFC FAST w

ALC LAST	44			FUL
Buffalo	13	3	0	.813
* N.Y. Jets	8	8	0	.500
Miami	8	8	0	.500
New England	6	10	0	.375
Indianapolis	1	15	0	.063
AFC CENTRAL	W	L	Т	Pct
Houston	11	5	0	.688
Pittsburgh	7	9	0	.438
Cleveland	6	10	0	.375
Cincinnati	3	13	0	.188
AFC WEST	W	L	Т	Pct
Denver	12	4	0	.750
* Kansas City	10	6	0	.625
 * L.A. Raiders 	10	6	0	.625
Seattle	9	7	0	.563
San Diego	4	12	0	.250

NATIONAL FOOTBALL CONFERENCE STANDINGS

NFC EAST	W	L	Т	Pct
Washington	14	2	0	.875
* Dallas	11	5	0	.688
Philadelphia	10	6	0	.625
N.Y. Giants	8	8	0	.500
Phoenix	4	12	0	.250
NFC CENTRAL	W	L	Т	Pct
Detroit	12	4	0	.750
* Chicago	11	5	0	.688
Minnesota	8	8	0	.500
Green Bay	4	12	0	.250
Tampa Bay	3	13	0	.188
NFC WEST	W	L	Т	Pct
New Orleans	11	5	0	.688
* Atlanta	10	6	0	.625
San Francisco	10	6	0	.625
L.A. Rams	3	13	0	.188

1990 SEASON (9-7 REGULAR SEASON, O-1 PLAYOFFS) · IST PLACE AFC CENTRAL (TIED)

DATE	OPPONENT	SCORE	W/L	ATT
Sep. 9	at Atlanta	27-47	L	56,222
Sep. 16	at Pittsburgh	9-20	L	54,814
Sep. 23	INDIANAPOLIS	24-10	W	50,093
Sep. 30	at San Diego	17-7	W	48,762
Oct. 7	SAN FRANCISCO	21-24	L	59,931
Oct. 14	CINCINNATI	48-17	W	53,501
Oct. 21	NEW ORLEANS	23-10	W	57,908
Oct. 28	NY JETS	12-17	L	56,337
Nov. 4	at L.A. Rams	13-17	L	52,628
Nov. 11	BYE			
Nov. 18	at Cleveland	35-23	W	76,726
Nov. 26	BUFFALO	27-24	W	60,130
Dec. 2	at Seattle	10-13*	L	57,592
Dec. 9	CLEVELAND	58-14	W	54,469
Dec. 16	at Kansas City	27-10	W	61,756
Dec. 23	at Cincinnati	20-40	L	60,044
Dec. 30	PITTSBURGH	34-14	W	56,906
Jan. 6	at Cincinnati	14-41	L	60,012
* Overtime				

	TITANS	OPP
Total First Downs	376	279
Rushing	97	88
Passing	251	160
Penalty	28	31
3rd Down: Made/Att	94/180	69/177
3rd Down Pct.	52.2	39.0
4th Down: Made/Att	3/12	6/13
4th Down Pct.	25.0	46.2
Possession Avg.	31:35	28:25
Total Net Yards	6222	4635
Avg. Per Game	388.9	289.7
Total Plays	1006	890
Avg. Per Play	6.2	5.2
Net Yards Rushing	1417	1575
Avg. Per Game	88.6	98.4
Total Rushes	328	392
Net Yards Passing	4805	3060
Avg. Per Game	300.3	191.3
Sacked/Yards Lost	39/267	38/272
Gross Yards	5072	3332
Att./Comp.	639/399	460/267
Completion Pct.	62.4	58.0
Had Intercepted	15	21
Punts/Average	34/45.0	62/38.7
Net Punting Avg.	34/36.6	62/35.0
Penalties/Yards	135/1009	134/1015
Fumbles/Ball Lost	34/21	22/12
Touchdowns	49	37
Rushing	10	12
Passing	37	18
Returns	2	7

SCORING	TD	RU	PA	RT	PAT	FG	S	TP
White	12	8	4	0			0	72
Garcia	0	0	0	0	26/28	14/20	0	68
Givins	9	0	9	0			0	54
Jeffires	8	0	8	0			0	48
Zendejas	0	0	0	0	20/21	7/12	0	41
T. Jones	6	0	6	0			0	36
Hill	5	0	5	0			0	30
Harris	3	0	3	0			0	18
Moon	2	2	0	0			0	12
Duncan	1	0	1	0			0	6
Ford	1	0	1	0			0	6
R. Johnson	1	0	0	1			0	6
Kinard	1	0	0	1			0	6
Childress	0	0	0	0			1	2
Oilers	49	10	37	2	46/49	21/32	1	405
Opponents	37	12	18	7	34/37	17/21	0	307

BY PERIODS

Opponents

83

54

152

95

70

71

100

84

Oilers

RUSHING	No	Yds	Avg	Lg	TD
White	168	702	4.2	22	8
Pinkett	66	268	4.1	19	0
Moon	55	215	3.9	17	2
V. Jones	14	75	5.4	14	0
Givins	3	65	21.7	31	0
Carlson	11	52	4.7	16	0
Rozier	10	42	4.2	11	0
T. Jones	1	-2	-2.0	-2	0
Oilers	328	1417	4.3	31	10
Opponents	392	1575	4.0	56t	12

PASSING	Att	Cmp	Pct	Yards	Yds/Att	TD	Int	Lg	Sk/Yds	Rating
Moon	584	362	62.0	4689	8.03	33	13	87t	36/252	96.8
Carlson	55	37	67.3	383	6.96	4	2	53t	3/15	96.3
Oilers	639	399	62.4	5072	7.94	37	15	87t	39/267	96.7
Opponents	460	267	58.0	3332	7.24	18	21	78t	38/272	74.7

RECEIVING	No	Yds	Avg	Lg	TD
Jeffires	74	1048	14.2	87t	8
Hill	74	1019	13.8	57	5
Givins	72	979	13.6	80t	9
Duncan	66	785	11.9	37t	1
White	39	368	9.4	29	4
T. Jones	30	409	13.6	47	6
Harris	13	172	13.2	42t	3
Pinkett	11	85	7.7	38	0
Ford	10	98	9.8	24	1
McNeil	5	63	12.6	16	0
Rozier	5	46	9.2	24	0
Oilers	399	5072	12.7	87t	37
Opponents	267	3332	12.5	78t	18
INTERCEPTIONS	No	Yds	Avg	Lg	TD
R. Johnson	8	100	12.5	35	1

INTERCEPTIONS	No	Yds	Avg	Lg	TD
R. Johnson	8	100	12.5	35	1
Kinard	4	75	18.8	47	0
Dishman	4	50	12.5	42	0
McDowell	2	11	5.5	11	0
Meads	1	32	32.0	32	0
Allen	1	27	27.0	27	0
Knight	1	0	0	0	0
Oilers	21	295	14.0	47	1
Opponents	15	237	15.8	82t	2

PUNTING	No	Yds	Avg	Net	ТВ	In	Lg	В
Montgomery	34	1530	45.0	36.6	5	7	60	0
Oilers	34	1530	45.0	36.6	5	7	60	0
Opponents	62	2402	38.7	35.0	3	20	55	1

PUNT RETURNS	S No	FC	Yds	Avg	Lg	TD
McNeil	30	20	172	5.7	26	0
Duncan	0	1	0		0	0
Oilers	30	21	172	5.7	26	0
Opponents	23	0	186	7.1	52t	1
KICKOFF RETU	RNS	No	Yds	Avg	Lg	TD
McNeil		27	551	20.4	64	0
Ford		14	219	15.6	23	0
Pinkett		4	91	22.8	28	0

• •					
FIELD GOALS	1-19	20-29	30-39	40-49	50+
Garcia	0/0	5/5	4/5	5/7	0/3
Zendejas	0/0	2/3	3/5	2/4	0/0
Oilers	0/0	7/8	7/10	7/11	0/3
Opponents	1/1	5/6	8/8	2/4	1/2

861

1329

18.3

18.7

101t

Garcia: () () () () () () () (42G, 40N, 49G, 52N) (22G, 31G) (51N) (25G, 36G) (29G) (45G) (32G, 39N, 26G) (29G, 36G, 42N) (50N, 47G, 45G)

Zendejas: () (49N, 42N) (36N, 30G) (36N, 27N, 34G) () (22G,

(23G) (29G) (20G, 40B) (32G) (19G) (22G) (43G) (39G, 42G) () (35G, () (52N)

SACKS

ОТ PTS

> 0 405

3

307

Oilers

Opponents

S. Jones 12.5, Childress 8.0, Fuller 8.0, E. Johnson 2.5, Meads 2.5, D. Smith 2.0, A. Smith 1.0, Alm 0.5, McDowell 0.5, Gl. Montgomery 0.5

Oilers 38.0, Opponents 39.0

TACKLES (Solo-Assists-Total)
A. Smith (75-26-101), Meads (65-30-95), Childress (65-20-85), McDowell (55-26-81), Kinard (52-22-74), R. Johnson (54-16-70), Grimsley (35-29-64), Dishman (42-16-58), S. Jones (34-22-56), Fuller (31-19-50), Knight (22-12-34), D. Smith (18-14-32), E. Johnson (16-16-32), Brown (23-6-29), Allen (15-2-17), Lathon (8-2-10), Alm (6-3-9), Gl. Montgomery (6-1-7), Fairs (5-2-7), Orlando (1-2-3), Thomas (2-0-2), Lyles (2-0-2) Team Totals: 632-286-918

USUAL STARTING LINEUP

OFFENSE Haywood Jeffires (84) WR

WR Drew Hill (85) Don Maggs (78) LG Mike Munchak (63) Jav Pennison (52) RG Bruce Matthews (74) David Williams (73) Dean Steinkuhler (70) Ernest Givins (81) WR

Curtis Duncan (80) QB Warren Moon (1) RB Lorenzo White (44)

William Fuller (95) LE LT Ray Childress (79) RT Doug Smith (99) RE Sean Jones (96) LLB John Grimsley (59) Al Smith (54) MLB RLB Johnny Meads (91) LCB Cris Dishman (28) **RCB** Richard Johnson (23) Bubba McDowell (25) SS Terry Kinard (27)

SPECIALISTS

Teddy Garcia (8) Tony Zendejas (7) Greg Montgomery (9)

Pro Bowl

0

GM: Mike Holovak; Head Coach: Jack Pardee Asst. Coaches: Kevin Gilbride (off. coord.), Jim Eddy (def. coord.), Frank Novak (RB), Chris Palmer (WR), Richard Smith (ST/LB), Jim Stanley (DL), Pat Thomas (DB), Steve Watterson (strength & rehab.), Bob Young (OL)

AMERICAN FOOTBALL CONFERENCE STANDINGS

AFC EAST	w	L	Т	Pct
Buffalo	13	3	0	.813
* Miami	12	4	0	.750
Indianapolis	7	9	0	.438
N.Y. Jets	6	10	0	.375
New England	1	15	0	.063
AFC CENTRAL	W	L	Т	Pct
Cincinnati	9	7	0	.563
* Houston	9	7	0	.563
Pittsburgh	9	7	0	.563
Cleveland	3	13	0	.188
AFC WEST	W	L	Т	Pct
L.A. Raiders	12	4	0	.750
 * Kansas City 	11	5	0	.688
Seattle	9	7	0	.563
San Diego	6	10	0	.375
Denver	5	11	0	.313

NATIONAL FOOTBALL CONFERENCE STANDINGS

NFC EAST	W	L	Т	Pct
N.Y. Giants	13	3	0	.813
* Philadelphia	10	6	0	.625
* Washington	10	6	0	.625
Dallas	7	9	0	.438
Phoenix	5	11	0	.313
NFC CENTRAL	W	L	Т	Pct
Chicago	11	5	0	.688
Tampa Bay	6	10	0	.375
Detroit	6	10	0	.375
Green Bay	6	10	0	.375
Minnesota	6	10	0	.375
NFC WEST	W	L	Т	Pct
San Francisco	14	2	0	.875
 New Orleans 	8	8	0	.500
L.A. Rams	5	11	0	.313
Atlanta	5	11	0	313

1989 SEASON (9-7 REGULAR SEASON, O-1 PLAYOFFS) · 2ND PLACE AFC CENTRAL (TIED)

Zendejas Oilers	1 496			i9.5	3786	7.63 23	16	55	37/287		5.5
	٠.		0	0.0	0	0.00 0	1	0	0/0		0.0
Moon Carlson	464 31			60.3 18.4	3631 155	7.83 23 5.00 0	14 1	55 23	35/267 2/20		3.9 9.8
PASSING	Att			Pct		ds/Att TD	Int		Sk/Yds		
Opponents		437			58t 20						
Carlson Dilers		3 495		1.0 3.9	0 0 60 16						
Duncan		1		0.0	0 (
Johnson		4	16	4.0	8 (
10on 1ontgomery		70 3		3.8 5.7	19 4 11 (
Rozier		88	301	3.4	17 2						
Vhite		104		4.8 3.4	33 5	Team Totals: 651-293		o), beil (J-U-J), I	oraniley (<u> </u>
Highsmith Pinkett		128 94		4.1 4.8	25 4 60 1	33), Dishman (27-3-30 Johnson (17-5-22), Ko					
RUSHING		No		lvg	Lg TC	(26-18-44), Fuller (31-	11-42), Jo	nes (21-	14-35), I	Fairs (22-	11-
phoneurs	32 20	20	4 49/50	, 17/2	1 0 41	72), Lyles (43-22-65), Meads (35-26-61), Ch					
Oilers Opponents	41 16 52 20	23 28	2 40/40 4 49/50			Grimsley (72-30-102), 72), Lyles (43-22-65),					
McDowell	0 0	0	0		1 :	TACKLES (Solo-Assi			20)		0.5
Seale	1 0	0	1		0	Silora dolo, Oppoliei	57.0				
Rozier Dishman	2 2 1 0	0	0 1		0 1:	2.5, Lyles 2.0, Gl. Mor Oilers 36.0, Opponer		.5, McD	owell 1.0	ט, ט. Smit	n 1.0
Pinkett	2 2	0	0		0 1:	Childress 8.5, Fuller 6					
Jeffires	2 0	2	0		0 1	SACKS		20.1.	J. 10 7	·	
Harris	2 0	2	0		0 1		,				
vioon Givins	3 0	3	0		0 1	() () () (47G) (38G) () (48N) (27G, 30G) (32G		54G) (T	JG, 3/G	a, 10G) (2	.10,
White Moon	5 5 4 4	0	0 0		0 30	Opponents: (35G, 51 () () () (47G) (38G) () (
Duncan	5 0	5	0		0 3	(37N) (30G, 37G) (32I	N) (30G, 4	8G, 37G)	, ,	,
⊣III Highsmith	8 0 6 4	2	0		0 3	41N) (23G) () (32G, 42					
Zendejas Hill	0 0 8 0	0 8	0 40/40	25/3	7 0 11: 0 4:	Zendejas: () (24G, 47 (32G, 40G, 32G) (46G					
SCORING	TD RU	PA	RT PAT		S TI						
Opponents	95	106	9/ 1	100	o 412	Opponents	1/1 2/2	8/9 3/3	9/14 9/10	5/11 3/5	0/1
Dilers	50 95	128 106		102 108	0 365 6 412	Zendejas Oilers	1/1 1/1	8/9 8/9	9/14 9/14	5/11 5/11	2/2 2/ 2
BY PERIOD		2	3		от ртя	FIELD GOALS	1-19	20-29	30-39	40-49	50-
Returns				2	•	Opponents	59	1024	17.4	97t	•
Passing				23	28	Oilers	74	1285	17.4	63	(
Rushing	1			16	2	Verhulst	1	0	0.0	0	(
Touchdown				41	5:	Gl. Montgomery	1	0	0.0	0	(
Penalties/Ya Fumbles/Ba			149/11 39/		109/90: 25/1	Fairs Lyles	1 1	1 0	1.0 0.0	1 0	(
Net Punting			58/36		56/34.0	Williams	2	8	4.0	8	(
Punts/Avera	age		58/41	1.8	56/37.	Mrosko	3	46	15.3	19	(
	ercepted			16	2	T. Johnson	13	224	17.2	27	(
	np. tion Pct.			95 9.5	467/269 57.0	White Harris	17 14	303	17.8 23.6	63	(
Gross Y Att./Con			37 496/2		3819 467/269	K. Johnson White	21 17	372 303	17.7 17.8	39 29	(
	Yards Lost		37/2		36/27	KICKOFF RETURNS	No	Yds	Avg	Lg	TE
Avg. Pe	r Game		218	3.7	221.	''					
Net Yards P	assing		34		354	Opponents 24		191	8.0	28	ì
Avg. Pe Total Ru).5 95	104.3	Cilers 19		122 122	6.4	19 19	(
Net Yards R Avg. Pe			19 120		166 :	K. Johnson 19		Yds 122	Avg 6.4	Lg 19	TE (
Avg. Pe				5.3 28	5.	DUNT DETUDNS NA	. EC	Vde	Δνα	La	тг
Total Pla			10		94	Opponents 56 2	2107 37	.6 34.0) 4	10 5	5 3
Avg. Pe			339	9.2	325.	Oilers 56 2	2422 41	.8 36.1	7	15 6	3 2
Possession Total Net Ya			31: 54		28:0° 521°		2422 43			15 6	
4th Dow Possession			71 31 :	l.4 59	76.9 28:0 1	PUNTING No	Yds Av	g Ne	t TB	In L	g B
	n: Made/Att		10/		10/1:	Opponents	16	171	10.7	43	0
3rd Dov	vn Pct.		40).9	45.	Oilers	21	263	12.5	48	0
	n: Made/Att		83/2		87/19	Donaldson	0	14		14	0
Passing Penalty				85 30	16: 3:	Eaton R. Johnson	3 1	33 0	11.0 0.0	20 0	0
Rushing	J			12	119	Dishman	4	31	7.8	31	0
Total First D	Downs		3	27	31	McDowell	4	65	16.3	21	0
			TITA	ue.	OPI	Brown Lyles	5 4	54 66	10.8 16.5	41 48	C
Overtime					•	INTERCEPTIONS	No	Yds	Avg	Lg	TD
Dec. 31	PITTSBURG		23-26*	Ĺ	58,30						
Dec. 17 Dec. 23	CLEVELANI		7-61 20-24	L	47,510 58,85	Opponents	295 269	3786 3819	12.8 14.2	55 80t	28
Dec. 10 Dec. 17	TAMPA BAY at Cincinnati		20-17 7-61	W	54,533	T. Johnson Oilers	295	8 3786	8.0 12.8	55	23
Dec. 3	at Pittsburgh	1	23-16	W	40,54	Mrosko	3	28	9.3	14	(
Nov. 26	at Kansas C		0-34	L	51,34	Rozier	4	28	7.0	8	(
Nov. 13 Nov. 19	CINCINNAT L.A. RAIDER		26-24 23-7	W	60,69 59,19	Verhulst Jackson	4	48 31	12.0 7.8	21 18	(
Nov. 5	DETROIT		35-31	W	48,050	White	6	37	6.2	11	(
Oct. 29	at Cleveland		17-28	L	78,76	Harris	13	202	15.5	36	2
Oct. 15 Oct. 22	at Chicago PITTSBURG	SH	33-28 27-0	W	64,38 59,09	Pinkett Highsmith	31 18	239	7.7 11.2	23 32	2
Oct. 8 Oct. 15	at New Engl	and	13-23	L W	59,82	Duncan	43	613 239	14.3	55 23	5
Oct. 1	MIAMI		39-7	W	53,32	Jeffires	47	619	13.2	45t	2
Sep. 17 Sep. 24	BUFFALO	J	41-47*	Ľ	57,27	Givins	55	794	14.4	48	3
Sep. 17	at Minnesota at San Diego		7-38 34-27	L W	54,01: 42,01:	RECEIVING Hill	No 66	<u>Yds</u> 938	Avg 14.2	Lg 50	<u>TD</u> 8
Sep. 10			7-29	1	54.01	DECEIVING	No	Vde	Ava	La	TD

USUAL STARTING LINEUP OFFENSE Drew Hill (85) WR Bruce Davis (77) Mike Munchak (63) С **RG** Jay Pennison (52) Bruce Matthews (74) RT Dean Steinkuhler (70) Bob Mrosko (87) WR QB Ernest Givins (81) Warren Moon (1) Mike Rozier (30) FΒ Alonzo Highsmith (32) DEFENSE Ray Childress (79) Doug Smith (99) Richard Byrd (71) NT RE Sean Jones (96) OLB Robert Lyles (93) John Grimsley (59) Al Smith (54) ILB ILB OLB Johnny Meads (91) Steve Brown (24) Patrick Allen (29) Bubba McDowell (25) RCB SS Jeff Donaldson (31) **SPECIALISTS** Tony Zendejas (7) Greg Montgomery (9) Pro Bowl All-Pro GM: Mike Holovak; Head Coach: Jerry Glanville Asst. Coaches: Kevin Gilbride (QB), Kim Helton (OL), Frank Novak (RB), Floyd Reese (LB), Nick Saban (DB), Ray Sherman (WR), Doug Shively (DL), Richard Smith (ST/TE), Steve Watterson (strength & rehab.)

AMERICAN FOOT	BALL C	ONFERE	NCE ST	ANDINGS
AFC EAST	w	L	Т	Pct
Buffalo	9	7	0	.563
Indianapolis	8	8	0	.500
Miami	8	8	0	.500
New England	5	11	0	.313
N.Y. Jets	4	12	0	.250
AFC CENTRAL	W	L	Т	Pct
Cleveland	9	6	1	.594
* Houston	9	7	0	.563
* Pittsburgh	9	7	0	.563
Cincinnati	8	8	0	.500
AFC WEST	W	L	Т	Pct
Denver	11	5	0	.688
Kansas City	8	7	1	.531
L.A. Raiders	8	8	0	.500
Seattle	7	9	0	.438
San Diego	6	10	0	.375
NATIONAL FOOT	BALL C	ONFERE	NCE ST	ANDINGS
NFC EAST	W	L	Т	Pct
N.Y. Giants	12	4	0	.750
 * Philadelphia 	11	5	0	.688
Washington	10	6	0	.625
Phoenix	5	11	0	.313
Dallas	1	15	0	.063
NFC CENTRAL	W	L	Т	Pct
Minnesota	10	6	0	.625
Green Bay	10	6	0	.625
Detroit	7	9	0	.438
Chicago	6	10	0	.375
Tampa Bay	5	11	0	.313
NFC WEST	W	L	Т	Pct
San Francisco	14	2	0	.875
* L.A. Rams	11	5	0	.688
New Orleans	9	7	0	.563
Atlanta	3	13	0	.188
* Wild Card for Playo	offs			

LACE

			l	988	SE	ASO	N (10-6	REGULAR SEA	SON,	1-1	PLA'	YOFF:	S) • 21	ND PL
DATE		ONEN		SCOF		W/L		ATT_	Pease		8	-2	-0.3	4t	1
Sep. 4		lianapo		17-		W		251	Oilers		58	2249	4.0 3.7	42 44t	26
Sep. 11 Sep. 18	at NY	RAIDE	K5	38-	35 45	L VV		050 683	Opponents	4	31	1592	3.7	44t	20
Sep. 25		ENGL	AND		-6	w		646	RECEIVING		No	Yds	Avg	Lg	TD
Oct. 2		iladelp		23-		L		692	Hill		72	1141	15.8	57t	10
Oct. 9		SAS C			7-6	W		134	Givins		60	976	16.3	46	5
Oct. 16 Oct. 23		tsburgl ncinnat		34- 21-		W L		229 659	Duncan Highsmith		22 12	302 131	13.7 10.9	36 28	1 0
Oct. 23		HINGT		41-		W		781	Pinkett		12	114	9.5	51t	2
Nov. 7		/ELAN		24-		W	51,		Drewrey		11	172	15.6	55	1
Nov. 13	at Se	attle		24-	27	L	60,	446	Rozier		11	99	9.0	18	1
Nov. 20	PHO			38-		W		843	Harris		10	136	13.6	42	0
Nov. 24	at Da	llas SBUR(~⊔	25-		W		845	Williams		6 2	46	7.7	10 42	0 1
Dec. 4 Dec. 11		INNAT		34-	<i>31</i> ∣-6	L W		791 269	Jeffires Oilers	2	18	49 3166	24.5 14.5	57t	21
Dec. 11		evelan		23-		Ľ		610	Opponents		81	3619	12.9	80t	22
Dec. 24		evelan		24-		W		977							
Jan. 1	at Bu	ıffalo		10-	17	L	79,	532	INTERCEPTIONS		No	Yds	Avg	Lg	TD
Overtime									Donaldson		4	29	7.3	23	0
				-	TANC		_	PP	Bryant		3	56 0	18.7 0.0	36t 0	1 0
Total First D	owns			- 11	308			304	R. Johnson Brown		2	48	24.0	44t	1
Rushing					141			94	Lyles		2	3	1.5	3	0
Passing					148			170	K. Johnson		1	51	51.0	51	0
Penalty					19			40	Seale		1	46	46.0	46	0
3rd Dow		de/Att		8	34/202			207	Allen		1	23	23.0	21	0
3rd Dow		d = / A 44			41.6			39.6	D. Smith		1	20	20.0	20	0
4th Dow 4th Dow		de/Att			7/13 53.8			3/14 57.1	Fuller Grimsley		1 1	9	90. 9.0	9	0
Possession					31:11			:49	Bostic		1	7	7.0	7	0
Total Net Ya					5205			858	Byrd		1	1	1.0	1	0
Avg. Per		е			325.3			3.6	Oilers		22	302	13.7	51	2
Total Pla					1010			985	Opponents		18	289	16.1	73	1
Avg. Per					5.2			4.9	DUNTING No	W-I-					
Net Yards R Avg. Per					2249 140.6			592 99.5	PUNTING No Montgomery 65	Yds 2523	38.8				_g B 61 0
Total Ru		6			558			431	Oilers 65	2523	38.8				61 0
Net Yards Pa		9			2956			266	Opponents 80	2973	37.2				60 5
Avg. Per					184.8		20)4.1	••						
Sacked/		Lost		2	24/210			353			FC	Yds	Avg	Lg	TD
Gross Ya					3166			619		30	6	170	5.7	16	0
Att./Com Complet		.4		42	28/218 50.9		512/	281 54.9	Duncan Drewrey	4 2	2	47 8	11.8 4.0	26 8	0
Had Inte					18			22		36	10	225	6.3	26	0
Punts/Avera		, ,		6	5/38.8		80/3			35	9	206	5.9	18	Ö
Net Punting					5/34.1		80/3	31.9	••						
Penalties/Ya				125	5/1150		118/		KICKOFF RETURN	S I	No	Yds	Avg	Lg	TD
Fumbles/Ba		t			33/17		33	3/20	Harris		34	678	19.9	56	0
Touchdowns Rushing					51 26			46 20	White Pinkett		8 7	196 137	24.5 19.6	90t 29	1 0
Passing					21			22	K. Johnson		6	157	26.2	56	0
Returns					4			4	Donaldson		1	5	5.0	5	0
									Drewrey		1	10	10.0	10	0
BY PERIODS	S	1	2	3	4			TS	Duncan		1	34	34.0	34	0
Oilers Opponents		84 85	137 112	100 71	100 97			124 365	R. Johnson Tillman		1 1	2 13	2.0 13.0	2 13	0
									Oilers		60	1232	20.5	90t	1
SCORING Zendejas		RU 0	PA 0		PAT 8/50	FG 22/34	<u>S</u>	TP 114	Opponents		69	1362	19.7	92t	1
Rozier	11	10	1	0	-,		0	66	FIELD GOALS	1-	19	20-29	30-39	40-49	50 +
Hill	10	0	10	0			0	60	Zendejas		1/1	3/5	7/8	9/16	2/4
Pinkett	9	7	2	0			0	54	Oilers		1/1	3/5	7/8	9/16	2/4
Givins	5	0	5	0			0	30	Opponents	(0/0	4/4	1/2	8/10	1/2
Moon Jighomith	5	5 2	0	0			0	30 12	7ondoing (47P 26)	VI 25C)	(100) (20C	26N 40	DNI) (46N	I 46NI
Highsmith Brown	2	0	0	0 1			0	6	Zendejas: (47B, 26l 49G) () (37N, 50N) (
Bryant	1	0	0	1			0	6	(52G) (46N, 37G) (2						
Carlson	1	1	Ō	0			Ō	6	48G) (39G, 42G, 35		,	-,,	(, -	,	, (,
Dishman	1	0	0	1			0	6	Opponents: (57N) (
Drewrey	1	0	1	0			0	6	() () (46G) (40G) (40	G, 46G)	() (29	9G) (39	N, 45G,	48B) (4	5G,
	1	0	1	0			0	6	27G) ()						
			1 0	0			0	6	SVCKS						
Jeffires	1						0	6	SACKS Childress 8.5, Fuller	8.5. Ma	ads 8	.0. S	lones 7	5. D. Sm	ith 3 0
Jeffires Pease	1 1	1		1			1	2	Bostic 2.0, Lyles 1.5						
Jeffires Pease White	1 1 1	1 0	0	1 0											
Jeffires Pease White Fairs	1 1 1 0 0	1 0 0 0	0 0 0	0 0			1	2	Oilers 42.0, Oppon	ents 24.	0			Jeale 1.0	
Jeffires Pease White Fairs Seale Dilers	1 1 1 0 0	1 0 0 0	0 0 0	0 0 4 4	8/50	22/34	2	424					,	ocaic 1.	
Jeffires Pease White Fairs Seale Oilers	1 1 1 0 0	1 0 0 0	0 0 0	0 0 4 4	8/50 3/46	22/34 14/18	2		TACKLES (Solo-As	sists-To	otal)				
Jeffires Pease White Fairs Seale Dilers Opponents	1 1 1 0 0	1 0 0 0	0 0 0	0 0 4 4		14/18	2 2	424		sists-To	otal) ith (5	7-39-96	S), Lyles	(58-34-9	92),
Jeffires Pease White Fairs Seale Dilers Opponents RUSHING Rozier	1 1 1 0 0	1 0 0 0	0 0 21 22 No 251	0 0 4 4 4 4 Yds 1002	3/46 Avg 4.0	14/18 Lg 28	2 2	424 365 <u>TD</u> 10	TACKLES (Solo-As Grimsley (66-45-111 Donaldson (53-34-8 Brown (46-17-63), C	sists-To), A. Sm 7), Bosti childress	otal) ith (5 c (47-	7-39-96 -23-70) 15-60),	6), Lyles , Meads Fuller (4	(58-34-9 (43-21-9 0-16-56	92), 64),), R.
Jeffires Pease White Fairs Seale Dilers Opponents RUSHING Rozier Pinkett	1 1 1 0 0	1 0 0 0	0 0 21 22 No 251 122	0 0 4 4 4 4 Yds 1002 513	Avg 4.0 4.2	14/18 Lg 28 27	2 2	424 365 TD 10 7	TACKLES (Solo-As Grimsley (66-45-111 Donaldson (53-34-8 Brown (46-17-63), C Johnson (31-13-44),	sists-To), A. Sm 7), Bosti hildress Allen (3	otal) ith (5 c (47- (45-1	7-39-96 -23-70) 15-60), (9), S. J	6), Lyles , Meads Fuller (4 Jones (2)	(58-34-9 (43-21-0 0-16-56 2-15-37)	92), 64),), R. , Byrd
Jeffires Pease White Fairs Seale Dilers Opponents RUSHING Rozier Pinkett Highsmith	1 1 1 0 0	1 0 0 0	0 0 21 22 No 251 122 94	0 0 4 4 4 4 Yds 1002 513 466	Avg 4.0 4.2 5.0	14/18 Lg 28 27 42	2 2	424 365 TD 10 7 2	TACKLES (Solo-As Grimsley (66-45-111 Donaldson (53-34-8 Brown (46-17-63), C Johnson (31-13-44), (25-11-36), D. Smith	sists-To), A. Sm 7), Bosti childress Allen (3 (22-13-	otal) ith (5 c (47- (45-1 33-6-3 35), 5	7-39-96 -23-70) 15-60), 9), S. J Seale (1	6), Lyles , Meads Fuller (4 Jones (2:	(58-34-9 (43-21-0-16-56 2-15-37) Bryant	92), 64),), R. , Byrd (7-8-
Jeffires Pease White Fairs Seale Dilers Opponents RUSHING Rozier Pinkett Highsmith White	1 1 1 0 0	1 0 0 0	0 0 21 22 No 251 122 94 31	0 0 4 4 4 4 Yds 1002 513 466 115	Avg 4.0 4.2 5.0 3.7	14/18 Lg 28 27 42 16	2 2	424 365 TD 10 7 2 0	TACKLES (Solo-As Grimsley (66-45-111 Donaldson (53-34-8 Brown (46-17-63), C Johnson (31-13-44), (25-11-36), D. Smith 15), Dishman (12-0-	sists-To), A. Sm 7), Bosti childress Allen (3 (22-13- 12), K. J	otal) ith (5° c (47- (45-1 (3-6-3 35), S lohns	7-39-96 -23-70) 15-60), 9), S. J Seale (1 on (7-2	6), Lyles , Meads Fuller (4 Jones (23 14-5-19),	(58-34-9 (43-21-0 0-16-56 2-15-37) Bryant s (8-0-8)	92), 64),), R. , Byrd (7-8- , Banks
Jeffires Pease White Fairs Seale Dilers Opponents RUSHING Rozier Pinkett Highsmith White Moon	1 1 1 0 0	1 0 0 0	0 0 0 21 22 No 251 122 94 31 33	0 0 4 4 4 4 Yds 1002 513 466 115 88	Avg 4.0 4.2 5.0 3.7 2.7	14/18 Lg 28 27 42 16 14	2 2	TD 10 7 2 0 5	TACKLES (Solo-As Grimsley (66-45-111 Donaldson (53-34-8 Brown (46-17-63), C Johnson (31-13-44), (25-11-36), D. Smith 15), Dishman (12-0- (4-0-4), W. Johnson	sists-To), A. Sm 7), Bosti childress Allen (3 (22-13- 12), K. J	otal) ith (5° c (47- (45-1 (3-6-3 35), S lohns	7-39-96 -23-70) 15-60), 9), S. J Seale (1 on (7-2	6), Lyles , Meads Fuller (4 Jones (23 14-5-19),	(58-34-9 (43-21-0 0-16-56 2-15-37) Bryant s (8-0-8)	92), 64),), R. , Byrd (7-8- , Banks
Jeffires Pease White Fairs Seale Dilers Dipponents RUSHING Rozier Pinkett Highsmith White Woon Carlson	1 1 1 0 0	1 0 0 0	0 0 21 22 No 251 122 94 31	0 0 4 4 4 4 Yds 1002 513 466 115 88 36	Avg 4.0 4.2 5.0 3.7 2.7 3.0	14/18 Lg 28 27 42 16 14 10	2 2	424 365 TD 10 7 2 0	TACKLES (Solo-As Grimsley (66-45-111 Donaldson (53-34-8 Brown (46-17-63), C Johnson (31-13-44), (25-11-36), D. Smith 15), Dishman (12-0- (4-0-4), W. Johnson Caston (0-1-1)	sists-To), A. Sm 7), Bosti childress Allen (3 (22-13- 12), K. J (2-1-3),	otal) ith (5° c (47- (45-1 (3-6-3 35), S lohns	7-39-96 -23-70) 15-60), 9), S. J Seale (1 on (7-2	6), Lyles , Meads Fuller (4 Jones (23 14-5-19),	(58-34-9 (43-21-0 0-16-56 2-15-37) Bryant s (8-0-8)	92), 64),), R. , Byrd (7-8- , Banks
Jeffires Pease White Fairs Seale Dilers Dopponents RUSHING Rozier Pinkett Highsmith White Moon Carlson Givins	1 1 1 0 0	1 0 0 0	0 0 21 22 No 251 122 94 31 33 12	0 0 4 4 4 4 Yds 1002 513 466 115 88	Avg 4.0 4.2 5.0 3.7 2.7	14/18 Lg 28 27 42 16 14 10 10	2 2	424 365 TD 10 7 2 0 5	TACKLES (Solo-As Grimsley (66-45-111 Donaldson (53-34-8 Brown (46-17-63), C Johnson (31-13-44), (25-11-36), D. Smith 15), Dishman (12-0- (4-0-4), W. Johnson	sists-To), A. Sm 7), Bosti childress Allen (3 (22-13- 12), K. J (2-1-3),	otal) ith (5° c (47- (45-1 (3-6-3 35), S lohns	7-39-96 -23-70) 15-60), 9), S. J Seale (1 on (7-2	6), Lyles , Meads Fuller (4 Jones (23 14-5-19),	(58-34-9 (43-21-0 0-16-56 2-15-37) Bryant s (8-0-8)	92), 64),), R. , Byrd (7-8- , Banks
Jeffires Pease White Fairs Seale Dilers Dipponents RUSHING Rozier Pinkett Highsmith White Moon Carlson Givins Fillman	1 1 1 0 0	1 0 0 0 26 20	0 0 21 22 No 251 122 94 31 33 12 4 3	0 0 4 4 4 Yds 1002 513 466 115 88 36 26 5	3/46 Avg 4.0 4.2 5.0 3.7 2.7 3.0 6.5 1.7	14/18 Lg 28 27 42 16 114 10 10 2	2 2	TD 10 7 2 0 5 1 0 0	TACKLES (Solo-Ass Grimsley (66-45-111 Donaldson (53-34-8 Brown (46-17-63), C Johnson (31-13-44), (25-11-36), D. Smith 15), Dishman (12-0- (4-0-4), W. Johnson Caston (0-1-1) Team Totals: 644-3	sists-Tc, A. Sm 7), A. Sm 7), Bosti childress Allen (3 (22-13- 12), K. J (2-1-3),	otal) ith (5° c (47- (45-1 (3-6-3 35), S lohns	7-39-96 -23-70) 15-60), 19), S. J Seale (1 on (7-2 las (1-0	5), Lyles , Meads Fuller (4 Iones (2: I4-5-19), -9), Fairs -1), Love	(58-34-§ (43-21-I 0-16-56 2-15-37) Bryant s (8-0-8) eall (1-0-	92), 64),), R. , Byrd (7-8- , Banks -1),
Jeffires Pease White Fairs Seale Oilers Opponents RUSHING Rozier Pinkett Highsmith White Moon Carlson Givins Tillman PASSING	1 1 1 0 0	1 0 0 0 26 20	0 0 21 22 No 251 122 94 31 33 12 4 3	0 0 4 4 4 4 4 Yds 1002 513 466 115 88 36 26 5	3/46 Avg 4.0 4.2 5.0 3.7 2.7 3.0 6.5 1.7	Lg 28 27 42 16 10 10 10 10 10 10 10 10 10 10 10 10 10	2 2	424 365 TD 10 7 2 0 5 1 0 0 Vds	TACKLES (Solo-As Grimsley (66-45-111 Donaldson (53-34-8 Brown (46-17-63), C Johnson (31-13-44), (25-11-36), D. Smith 15), Dishman (12-0- (4-0-4), W. Johnson Caston (0-1-1) Team Totals: 644-3	ssists-Tc), A. Sm 7), Bosti childress Allen (3	otal) ith (5' c (47- (45-1 (3-6-3 (35), \$ lohns Mikol	7-39-96 -23-70) 15-60), 19), S. J Seale (1 on (7-2 las (1-0	S), Lyles , Meads Fuller (4 Jones (2: 14-5-19), -9), Fairs -1), Love	(58-34-9 (43-21-1 0-16-56 2-15-37) Bryant 8 (8-0-8) eall (1-0-	62), 64),), R. , Byrd (7-8- , Banks -1),
Jeffires Pease White Fairs Seale Oilers Opponents RUSHING Rozier Pinkett Highsmith White Moon Carlson Givins Tillman PASSING Moon	1 1 1 0 0	1 0 0 0 26 20	0 0 21 22 No 251 122 94 31 33 12 4 3	0 0 0 4 4 4 4 4 4 4 4 4 4 4 4 4 4 4 4 4	3/46 Avg 4.0 4.2 5.0 3.7 2.7 3.0 6.5 1.7 Pci	14/18 Lg 28 27 42 16 10 10 6 10 6 2 t Ya 4 2	2 2 3 327	424 365 TD 10 7 2 0 5 1 0 0 7	TACKLES (Solo-As Grimsley (66-45-111 Donaldson (53-34-8 Brown (46-17-63), C Johnson (31-3-44), (25-11-36), D. Smith 15), Dishman (12-0- (4-0-4), W. Johnson Caston (0-1-1) Team Totals: 644-3	sists-Tc, A. Sm 7), A. Sm 7), Bosti hildress Allen (3 (22-13- 12), K. J (2-1-3), 19-963	otal) ith (5° c (47- (45-1 33-6-3 35), \$ lohns Mikol	7-39-96 -23-70) 15-60), 99), S. J Seale (1 on (7-2 las (1-0	S), Lyles , Meads Fuller (4 Iones (2: 14-5-19), -9), Fairs I-1), Love	(58-34-9 (43-21-1 0-16-56 2-15-37) Bryant s (8-0-8) eall (1-0-1 Rat	64), 64), 9, R. 9, Byrd (7-8- 9, Banks 1),
Jeffires Pease White Fairs Seale Oilers Opponents RUSHING Rozier Pinkett Highsmith White Moon Carlson Givins Tillman PASSING Moon Carlson Carlson	1 1 1 0 0	1 0 0 0 26 20	0 0 21 22 No 251 122 94 31 33 12 4 3	0 0 4 4 4 4 4 Yds 1002 513 466 115 88 36 26 5	3/46 Avg 4.0 4.2 5.0 3.7 2.7 3.0 6.5 1.7	14/18 Lg 28 27 42 16 10 10 6 10 6 2 t Ya 4 2 1	2 2	424 365 TD 10 7 2 0 5 1 0 0 7 7 7 6	TACKLES (Solo-As Grimsley (66-45-111 Donaldson (53-34-8 Brown (46-17-63), C Johnson (31-13-44), (25-11-36), D. Smith 15), Dishman (12-0- (4-0-4), W. Johnson Caston (0-1-1) Team Totals: 644-3	ssists-Tc), A. Sm 7), Bosti childress Allen (3	otal) ith (5° c (47- (45-1 33-6-3 35), \$ lohns Mikol	7-39-96 -23-70) 15-60), 19), S. J Seale (1 on (7-2 las (1-0	S), Lyles , Meads Fuller (4 Jones (2: 14-5-19), -9), Fairs -1), Love	(58-34-5 (43-21-1 0-16-56 2-15-37) Bryant s (8-0-8) eall (1-0-	62), 64), , R. , Byrd (7-8- , Banks -1),
Duncan Jeffires Pease White Fairs Seale Oilers Opponents RUSHING Rozier Pinkett Highsmith White Moon Carlson Givins Tillman PASSING Moon Carlson Carlson Pease Oilers Oilers	1 1 1 0 0	1 0 0 0 26 20 Att 294 112	0 0 21 22 No 251 122 94 31 33 12 4 3	0 0 0 4 4 4 4 4 4 4 4 4 4 4 6 6 6 6 6 6	3/46 Avg 4.0 4.2 5.0 3.7 2.7 3.0 6.5 1.7 Pci 54.4 46.4	14/18 Lg 28 27 42 10 10 10 10 10 2 t Ya 4 3 3 3 3	2 2 2 327 775	424 365 TD 10 7 2 0 5 1 0 0 0 Ydsa	TACKLES (Solo-As Grimsley (66-45-111 Donaldson (53-34-8 Brown (46-17-63), C Johnson (31-13-44), (25-11-36), D. Smith 15), Dishman (12-0- (4-0-4), W. Johnson Caston (0-1-1) Team Totals: 644-3	ssists-Tc), A. Sm 7), Bosti hildress Allen (3 (22-13- 12), K. J (2-1-3), 19-963	ith (5' c (47-(45-43)) (45-43)	7-39-96 -23-70) 15-60), 99), S. J Seale (1 on (7-2 las (1-0	S), Lyles , Meads Fuller (4 Iones (2:14-5-19), -9), Fairs I-1), Love Sk/Yds 12/120 10/72	(58-34-5 (43-21-1 0-16-56 2-15-37) Bryant s (8-0-8) eall (1-0-1 Rat	92), 64),), R. , Byrd (7-8- , Banks -1), ing 8.4

	E AFC	CENTRAL (TIED)
[
	OFFEN	USUAL STARTING LINEUP
	WR	Drew Hill (85)
	LT	Bruce Davis (77)
	LG	Mike Munchak (63)
	C	Jay Pennison (52)
	RG	Bruce Matthews (74)
	RT	Dean Steinkuhler (70)
	TE	Jamie Wiliams (87)
	WR	Ernest Givins (81)
	QB	Warren Moon (1)
	RB	Mike Rozier (30)
	FB	Alonzo Highsmith (32)
	DEFEN	
	LE	Ray Childress (79)
	NT	Doug Smith (99)
		Richard Byrd (71)
	RE	William Fuller (95)
	OLB	Robert Lyles (93)
	ILB	John Grimsley (59)
	ILB	Al Smith (54)
	OLB	Johnny Meads (91)
	LCB	Steve Brown (24)
	RCB	Patrick Allen (29)
	SS	Keith Bostic (25)
	FS	Jeff Donaldson (31)
	SDECI	ALISTS
	K	Tony Zendejas (7)
	P	Greg Montgomery (9)
	Г	Greg Montgomery (9)
	Pro Bo	owl
	All-Pro	
	Asst. (Jones Sherma	add Herzeg; Head Coach: Jerry Glanville Coaches: Kim Helton (OL), Milt Jackson (WR), June (QB), Floyd Reese (LB), Nick Saban (DB), Ray an (RB), Doug Shively (DL), Richard Smith (ST/TE), Watterson (strength & rehab.)

AMERICAN FOOT			NCE 51	ANDINGS
AMERICAN FOOT		ON LIKE		
AFC EAST	W	L	Т	Pct
Buffalo	12	4	0	.750
Indianapolis	9	7	0	.563
New England	9	7	0	.563
N.Y. Jets	8	7	1	.531
Miami	6	10	0	.375
AFC CENTRAL	W	L	Т	Pct
Cincinnati	12	4	0	.750
* Cleveland	10	6	0	.625
* Houston	10	6	0	.625
Pittsburgh	5	11	0	.313
AFC WEST	W	L	T	Pct
Seattle	9	7	0	.563
Denver	8	8	0	.500
L.A. Raiders	7	9	0	.438
	6	10	0	.375
San Diego	-		-	
Kansas City NATIONAL FOOT	4	11	1	.281
Kansas City NATIONAL FOOT	4	11 ONFERE	1 NCE ST	.281
Kansas Čity NATIONAL FOOT NFC EAST	4 BALL C	11 ONFERE L	1 NCE ST	.281 ANDINGS Pct
Kansas Čity NATIONAL FOOT NFC EAST Philadelphia	4 BALL Co W 10	11 ONFERE L 6	1 NCE ST	.281 ANDINGS Pct .625
Kansas Čity NATIONAL FOOT NFC EAST Philadelphia N.Y. Giants	4 (BALL C) W 10 10	ONFERE L 6 6	NCE ST. T 0 0	.281 ANDINGS Pct .625 .625
NATIONAL FOOT NFC EAST Philadelphia N.Y. Giants Washington	4 BALL Co W 10	0NFERE L 6 6 9	1 NCE ST. T 0 0	.281 ANDINGS Pct .625 .625 .438
NATIONAL FOOT NFC EAST Philadelphia N.Y. Giants Washington Phoenix	4 BALL C W 10 10 7 7	11 ONFERE L 6 6 9 9	1 NCE ST. 0 0 0 0 0	.281 ANDINGS Pct .625 .625 .438 .438
NATIONAL FOOT NFC EAST Philadelphia N.Y. Giants Washington Phoenix Dallas	4 BALL C W 10 10 7 7 3	0NFERE L 6 6 9 9 13	1 NCE ST. T 0 0	.281 ANDINGS Pct .625 .625 .438 .438 .188
NATIONAL FOOT NFC EAST Philadelphia N.Y. Giants Washington Phoenix Dallas NFC CENTRAL	4 BALL C W 10 10 7 7	11 ONFERE L 6 6 9 9	T 0 0 0 0 0 0 0	.281 ANDINGS Pct .625 .625 .438 .438
NATIONAL FOOT NFC EAST Philadelphia N.Y. Giants Washington Phoenix Dallas	4 W 10 10 7 7 3 W	0NFERE L 6 6 9 9	T 0 0 0 0 0 T	.281 Pct .625 .625 .438 .438 .188 Pct
NATIONAL FOOT NFC EAST Philadelphia N.Y. Giants Washington Phoenix Dallas NFC CENTRAL Chicago * Minnesota	4 BALL CI W 10 10 7 7 3 W 12 11	0NFERE L 6 6 9 9 13 L 4	T 0 0 0 0 0 T 0	.281 Pct .625 .625 .438 .438 .188 Pct .750 .688
NATIONAL FOOT NFC EAST Philadelphia N.Y. Giants Washington Phoenix Dallas NFC CENTRAL Chicago	4 W 10 10 7 7 3 W 12	11 ONFERE L 6 6 9 9 13 L 4 5	T 0 0 0 0 T 0 0 0	.281 ANDINGS Pct .625 .625 .438 .438 .188 Pct .750
NATIONAL FOOT NFC EAST Philadelphia N.Y. Giants Washington Phoenix Dallas NFC CENTRAL Chicago * Minnesota Tampa Bay	4 BALL CI W 10 10 7 7 3 W 12 11 5	DNFERE L 6 6 9 9 13 L 4 5 11	T 0 0 0 0 0 T 0 0 0 0 0 0 0 0 0 0 0 0 0	.281 Pct .625 .625 .438 .438 .188 Pct .750 .688 .313
NATIONAL FOOT NFC EAST Philadelphia N.Y. Giants Washington Phoenix Dallas NFC CENTRAL Chicago Minnesota Tampa Bay Detroit Green Bay	4 W 10 10 7 7 3 W 12 11 5 4	DNFERE L 6 6 9 9 13 L 4 5 11 12	T 0 0 0 0 0 T 0 0 0 0 0 0 0 0 0 0 0 0 0	.281 Pct .625 .625 .438 .438 .188 Pct .750 .688 .313 .250
NATIONAL FOOT NFC EAST Philadelphia N.Y. Giants Washington Phoenix Dallas NFC CENTRAL Chicago Minnesota Tampa Bay Detroit Green Bay	W 10 10 7 7 3 W 12 11 5 4 4	ONFERE L 6 6 9 9 13 L 4 5 11 12 12	T 0 0 0 0 0 T 0 0 0 0 0 0 0 0 0 0 0 0 0	.281 Pct .625 .625 .438 .438 .188 Pct .750 .688 .313 .250 .250
NATIONAL FOOT NFC EAST Philadelphia N.Y. Giants Washington Phoenix Dallas NFC CENTRAL Chicago * Minnesota Tampa Bay Detroit Green Bay NFC WEST	W 10 10 7 7 3 W 12 11 5 4 4 W	ONFERE L 6 6 9 9 13 L 4 5 11 12 12 L	T 0 0 0 0 0 T 0 0 0 T T	.281 Pct .625 .625 .438 .438 .188 Pct .750 .688 .313 .250 Pct
NATIONAL FOOT NFC EAST Philadelphia N.Y. Giants Washington Phoenix Dallas NFC CENTRAL Chicago * Minnesota Tampa Bay Detroit Green Bay NFC WEST San Francisco	W 10 10 7 7 3 W 12 11 5 4 4 W 10	ONFERE L 6 6 9 9 13 L 4 5 11 12 12 L 6	T 0 0 0 0 0 0 0 0 0 0 0 0 0 0 0 0 0 0 0	Pct .750 .281 .281 .281 .281 .281 .281 .281 .281

1987 SEASON (9 **PLACE AFC CENTRAL**

DATE	OPPONENT	SCORE	W/L	ATT
Sep. 13	L.A. RAMS	20-16	W	33,186
Sep. 20	at Buffalo	30-34	L	56,534
Sep. 27	L.A. RAIDERS	Canceled d	ue to play	ers' strike
+Oct. 4	at Denver	40-10	W	38,494
+Oct. 11	at Cleveland	15-10	W	38,927
+Oct. 18	NEW ENGLAND	7-21	L	26,294
Oct. 25	ATLANTA	37-33	W	29,062
Nov. 1	at Cincinnati	31-29	W	52,700
Nov. 8	at San Francisco	20-27	L	59,740
Nov. 15	at Pittsburgh	23-3	W	56,177
Nov. 22	CLEVELAND	7-40	L	51,161
Nov. 29	at Indianapolis	27-51	L	54,999
Dec. 6	SAN DIEGO	33-18	W	31,714
Dec. 13	at New Orleans	10-24	L	68,257
Dec. 20	PITTSBURGH	24-16	W	38,683
Dec. 27	CINCINNATI	21-17	W	49,775
Jan. 3	SEATTLE	23-20*	W	49,622
Jan. 10	at Denver	10-34	L	75,968
+ Replaceme	ent games	* Overtime		

	TITANS	OPP
Total First Downs	294	287
Rushing	118	98
Passing	150	153
Penalty	26	36
3rd Down: Made/Att	73/208	65/201
3rd Down Pct.	35.1	32.3
4th Down: Made/Att	9/16	5/11
4th Down Pct.	56.3	45.5
Possession Avg.	30:17	29:43
Total Net Yards	5223	4993
Avg. Per Game	348.2	332.9
Total Plays	998	976
Avg. Per Play	5.2	5.1
Net Yards Rushing	1923	1848
Avg. Per Game	128.2	123.2
Total Rushes	486	446
Net Yards Passing	3300	3145
Avg. Per Game	220.0	209.7
Sacked/Yards Lost	30/234	35/271
Gross Yards	3534	3416
Att./Comp.	482/240	495/266
Completion Pct.	49.8	53.7
Had Intercepted	23	23
Punts/Average	75/39.1	77/39.4
Net Punting Avg.	75/31.4	77/34.6
Penalties/Yards	114/1029	101/874
Fumbles/Ball Lost	32/14	37/14
Touchdowns	38	37
Rushing	12	10
Passing	24	25
Returns	2	2

Opponents		75	117	7	1 8	6	0	349
SCORING	TD	RU	PA	RT	PAT	FG	s	TP
Zendejas	0	0	0	0	32/33	20/26	0	92
Givins	6	0	6	0			0	36
D. Hill	6	0	6	0			0	36
Duncan	5	0	5	0			0	30
Diettrich	0	0	0	0	5/5	6/6	0	23
Moon	3	3	0	0			0	18
Rozier	3	3	0	0			0	18
J. Williams	3	0	3	0			0	18
Highsmith	2	1	1	0			0	12
Pinkett	2	2	0	0			0	12
Gehring	1	0	1	0			0	6
Jackson	1	1	0	0			0	6
Lyles	1	0	0	1			0	6
McDonald	1	0	1	0			0	6
Pease	1	1	0	0			0	6
Seale	1	0	0	1			0	6
Tillman	1	1	0	0			0	6
O. Williams	1	0	1	0			0	6
Baker	0	0	0	0			1	2
Oilers	38	12	24	2	37/38	26/32	1	345
Opponents	37	10	25	2	35/36	30/36	1	349
RUSHING			No	Λq	s Av	a Li	n	TD

112

0

BY PERIODS

Oilers

RUSHING	No	Yds	Avg	Lg	TD
Rozier	229	957	4.2	41	3
Jackson	60	232	3.9	16t	1
Pinkett	31	149	4.8	22	2
Hunter	34	144	4.2	21	0
Moon	34	112	3.3	20	3
Highsmith	29	106	3.7	25	1
Wallace	19	102	5.4	19	0
Pease	15	33	2.2	8	1

PASSING	Att	Cmp	Pct	Yards	Yds/Att	TD	Int	Lg	Sk/Yds	Rating
Moon	368	184	50.0	2806	7.63	21	18	83t	25/198	74.2
Pease	113	56	49.6	728	6.44	3	5	51	5/36	60.6
D. Hill	1	0	0.0	0	0.00	0	0	0	0/0	39.6
Oilers	482	240	49.8	3534	7.33	24	23	83t	30/234	70.8
Opponents	495	266	3416	53.7	6.90	25	23	72t	35/271	73.1

9-6 REGULAR SE	ASON,	1-1 P	LAYO	FFS) •	
Tillman	12	29	2.4	13	1
Cobble	9	23	2.6	12	0
Moore	7	22	3.1	11	0
Harris	1	17	17.0	17	0
Valentine	5	10	2.0	4	0
Givins	1	-13	-13.0	-13	0
Oilers	486	1923	4.0	41	12
Opponents	446	1848	4.1	57	10
••					
RECEIVING	No	Yds	Avg	Lg	TD
Givins	53	933	17.6	83t	6
D. Hill	49	989	20.2	52t	6
Rozier	27	192	7.1	27	0
Duncan	13	237	18.2	48	5
J. Williams	13	158	12.2	25	3
O. Williams	11	165	15.0	36t	1
Drewrey	11	148	13.5	35	0
Harris	10	164	16.4	39	0
Jackson	10	44	4.4	16	0
Jeffires	7	89	12.7	23	0
Wallace	7	34	4.9	7	0
Walters	5	99	19.8	51	0
Gehring	5	64	12.8	31t	1
McDonald	4	56	14.0	24	1
Highsmith	4	55	13.8	33t	1
Moore	3	21	7.0	10	0
Hunter	3 2	17 10	5.7	11 7	0
Valentine	1	38	5.0 38.0	38	0
Darrington James	1	36 14	14.0	36 14	0
Pinkett	1	7	7.0	7	0
Oilers	240	3534	14.7	83t	24
Opponents	266	3416	12.8	72t	25
Орронона	200	0410			
INTERCEPTIONS	No	Yds	Avg	Lg	TD
Bostic	6	-14	-2.3	7	0
Bryant	4	75	18.8	29	0
Donaldson	4	16	4.0	9	0
St. Brown	2	45	22.5	35	0
Lyles	2	42	21.0	27	0
Seale	1	73	73.0	73t	1
P. Allen	1	37	37.0	24	0
Small	1	3	3.0	3	0

PUNTING	No	Yds	Avg	Net	ТВ	In	Lg	В
Gossett LG	44	1777	40.4	31.6	6	4	55	1
Gossett TM	25	1008	40.3	30.1	2	0	53	1
L.Johnson TM	l 41	1652	40.3	32.9	3	5	59	0
Superick	8	269	33.6	28.0	1	2	45	0
Oilers	75	2929	39.1	31.4	6	7	59	1
Opponents	77	3033	39.4	34.6	6	22	62	0

23

0 0.0

274

225

-3.0

11.9

0

73t

0

0

R. Johnson

Opponents

Newsom

Oilers

PUNT RETURNS	No	FC	Yds	Avg	Lg	TD
K. Johnson	24	5	196	8.2	26	0
Duncan	8	2	23	2.9	9	0
Drewrey	3	1	11	3.7	5	0
Walters	2	6	19	9.5	12	0
Oilers	37	14	249	6.7	26	0
Opponents	43	10	454	10.6	45	0
KICKOFF RETUR	NS	No	Yds	Avg	Lg	TD

28	546	19.5	62	0
17	322	18.9	30	0
8	136	17.0	27	0
4	79	19.8	28	0
3	87	29.0	43	0
2	24	12.0	18	0
1	0	0.0	0	0
1	0	0.0	0	0
1	0	0.0	0	0
1	13	13.0	13	0
1	18	18.0	18	0
0	0		0	0
67	1225	18.3	62	0
57	1177	20.6	74	0
	17 8 4 3 2 1 1 1 1 1 0	17 322 8 136 4 79 3 87 2 24 1 0 1 0 1 13 1 13 0 0 67 1225	17 322 18.9 8 136 17.0 4 79 19.8 3 87 29.0 2 24 12.0 1 0 0.0 1 0 0.0 1 0 0.0 1 13 13.0 1 18 18.0 0 0 67 1225 18.3	17 322 18.9 30 8 136 17.0 27 4 79 19.8 28 3 87 29.0 43 2 24 12.0 18 1 0 0.0 0 1 0 0.0 0 1 13 13.0 13 1 18 18.0 18 0 0 0 67 1225 18.3 62

FIELD GOALS	1-19	20-29	30-39	40-49	50+
Zendejas	2/2	5/5	4/6	8/12	1/1
Diettrich	0/0	2/2	1/1	3/3	0/0
Oilers	2/2	7/7	5/7	11/15	1/1
Opponents	1/1	11/11	11/12	7/11	0/1

Zendejas: (44G, 19G) (52G, 27G, 30G) () () (48N, 34N) (31G, 43G, 24G) (47G) (20G, 48G) (34G, 20G, 40G) (48N) (37B, 18G, 48N, 44G) (48G, 47G) (21G) (34G), (42N)

Diettrich: () () (43G, 39G, 44G, 27G) (45G, 23G) () () () () () ()

(39G, 37G, 45G, 18G) (32G, 33G, 26G, 43N, 39G, 32G) (44N, 28G, 38G) (22G) (21G, 32G, 31N) (36G, 45G, 49G) (27G) (48N, 46N, 28G) (25G, 35G, 20G) (43G)

SACKS
Childress 6.0, Martin (Hou) 3.0, Meads 4.0, D. Smith 3.5, Bostic 3.0, Baker 2.5, Cooks 2.0, Fuller 2.0, B. Johnson 2.0, Lyles 2.0, Byrd 1.0, Donaldson 1.0, Fox 1.0, Newsome 1.0, Seale 1.0 Oilers 35.0, Opponents 30.0

TACKLES (Solo-Assists-Total)
A. Smith (44-56-100), Grimsley (56-41-97), Donaldson (50-43-93), Lyles (55-25-80), Childress (44-25-69), Bostic (46-21-67), Meads (40-24-64), St. Brown (32-15-47), D. Smith (28-19-47), Neads (40-24-94, St. Edward), St. Edward (22-14-36), Bryant (24-11-35), Martin (21-14-35), K. Johnson (25-5-30), Seale (18-10-28), R. Johnson (19-7-26), Fuller (13-9-22), McMillian (13-7-20), Cooks (7-5-12), Baker (8-3-11), Fairs (5-4-9), Caston (1-7-8), Birdsong (4-1-5), W. Johnson (4-0-4), Lyday (2-0-2) Team Totals: 615-375-990

USUAL STARTING LINEUP

DEFENSE

1 F

OFF	OFFENSE					
WR	Drew Hill (85)					
LT	Bruce Davis (77)					
LG	Mike Munchak (63)					
С	Jay Pennison (52)					
RG	Bruce Matthews (74)					
RT	Dean Steinkuhler (70)					
TE	Jamie Wiliams (87)					
WR	Ernest Givins (81)					
QB	Warren Moon (1)					
RB	Mike Rozier (30)					
FB	Ray Wallace (35)					

RE	Richard Byrd (71)
OLB	Robert Lyles (93)
ILB	John Grimsley (59)
ILB	Al Smith (54)
OLB	Johnny Meads (91)
LCB	Steve Brown (24)
RCB	Patrick Allen (29)
SS	Keith Bostic (25)
FS	Jeff Donaldson (31)

Ray Childress (79)

Doug Smith (99)

SPECIALISTS

Tony Zendejas (7) Jeff Gossett (8)

Pro Bowl All-Pro

GM: Ladd Herzeg; **Head Coach:** Jerry Glanville **Asst. Coaches:** Tom Bettis (DB), Kim Helton (OL), Milt Jackson (WR), Dick Jamieson (RB), June Jones (QB), Miller McCalmon (ST/TE), Floyd Reese (LB), Doug Shively (DL), Steve Watterson (strength & rehab.)

AMERICAN FOOTBALL CONFERENCE STANDINGS

AFC EAST	VV	L		PCt
Indianapolis	9	6	0	.600
New England	8	7	0	.533
Miami	8	7	0	.533
Buffalo	7	8	0	.467
N.Y. Jets	6	9	0	.400
AFC CENTRAL	W	L	Т	Pct
Cleveland	10	5	0	.667
* Houston	9	6	0	.600
Pittsburgh	8	7	0	.533
Cincinnati	4	11	0	.267
AFC WEST	W	L	Т	Pct
Denver	10	4	1	.700
* Seattle	9	6	0	.600
San Diego	8	7	0	.533
L.A. Raiders	5	10	0	.333
Kansas City	4	11	0	.267

NATIONAL FOOTBALL CONFERENCE STANDINGS

NFC EAST	w	L	Т	Pct
Washington	11	4	0	.733
Dallas	7	8	0	.467
St. Louis	7	8	0	.467
Philadelphia	7	8	0	.467
N.Y. Giants	6	9	0	.400
NFC CENTRAL	W	L	Т	Pct
Chicago	11	4	0	.733
 Minnesota 	8	7	0	.533
Green Bay	5	9	1	.367
Tampa Bay	4	11	0	.267
Detroit	4	11	0	.267
NFC WEST	W	L	Т	Pct
San Francisco	13	2	0	.867
* New Orleans	12	3	0	.800
L.A. Rams	6	9	0	.400
Atlanta	3	12	0	.200

1986 SEASON (5-11 REGULAR SEASON, O-O PLAYOFFS) · 4TH PLACE AFC CENTRAL

DATE	OPPONENT	SCORE	W/L	ATT
Sep. 7	at Green Bay	31-3	W	54,065
Sep. 14	CLEVELAND	20-23	L	46,049
Sep. 21	at Kansas City	13-27	L	43,699
Sep. 29	PITTSBURGH	16-22*	L	42,001
Oct. 5	at Detroit	13-24	L	41,960
Oct. 12	CHICAGO	7-20	L	46,026
Oct. 19	at Cincinnati	28-31	L	53,844
Oct. 26	L.A.RAIDERS	17-28	L	41,641
Nov. 2	at Miami	7-28	L	43,804
Nov. 9	CINCINNATI	32-28	W	32,130
Nov. 16	at Pittsburgh	10-21	L	49,724
Nov. 23	INDIANAPOLIS	31-17	W	31,792
Nov. 30	at Cleveland	10-13*	L	62,309
Dec. 7	at San Diego	0-27	L	40,103
Dec. 14	MINNESOTA	23-10	W	32,738
Dec. 21	BUFFALO	16-7	W	31,409
* Overtime				
		TITAN	S	OPP
Total First	Downs	29	9	285
Rushii	na	10	1	102

	TITANS	OPP
Total First Downs	299	285
Rushing	101	102
Passing	179	137
Penalty	19	46
3rd Down: Made/Att	88/233	79/223
3rd Down Pct.	37.8	35.4
4th Down: Made/Att	4/13	6/12
4th Down Pct.	30.8	50.0
Possession Avg.	30:33	29:27
Total Net Yards	5149	5034
Avg. Per Game	321.8	314.6
Total Plays	1089	1054
Avg. Per Play	4.7	4.8
Net Yards Rushing	1700	2035
Avg. Per Game	106.3	127.2
Total Rushes	490	532
Net Yards Passing	3449	2999
Avg. Per Game	215.6	187.4
Sacked/Yards Lost	48/394	32/201
Gross Yards	3843	3200
Att./Comp.	551/288	490/228
Completion Pct.	52.3	46.5
Had Intercepted	31	16
Punts/Average	89/41.1	94/39.5
Net Punting Avg.	89/35.7	94/33.3
Penalties/Yards	121/1018	85/674
Fumbles/Ball Lost	28/12	31/16
Touchdowns	30	39
Rushing	13	13
Passing	14	25
Returns	3	1
BY PERIODS 1 2	3 4	OT PTS

Oilers		57	70	7	1 7	6	0	274
Opponents		37	131	7	1 8	1	9	329
SCORING	TD	RU	PA	RT	PAT	FG	S	TP
Zendejas	0	0	0	0	28/29	22/27	0	94
D. Hill	5	0	5	0			0	30
Wallace	5	3	2	0			0	30
Givins	4	1	3	0			0	24
Rozier	4	4	0	0			0	24
Pinkett	3	2	1	0			0	18
Moon	2	2	0	0			0	12
Woolfolk	2	0	2	0			0	12
Donaldson	1	0	0	1			0	6
Lyles	1	0	0	1			0	6
Mariarty	1	1	0	0			0	6
Munchak	1	0	0	1			0	6
J. Williams	1	0	1	0			0	6
Oilers	30	13	14	3	28/29	22/27	0	274
Opponents	39	13	25	1	38/38	19/29	0	329
DITCHING			No	٧d	o Av	a 1	~	TD

RUSHING	No	Yds	Avg	Lg	TD
Rozier	199	662	3.3	19t	4
Pinkett	77	225	2.9	14	2
Wallace	52	218	4.2	19	3
Moon	42	157	3.7	19	2
Givins	9	148	16.4	43t	1
Moriarty	55	137	2.5	9	1
Banks	29	80	2.8	9	0
Woolfolk	23	57	2.5	15	0
Luck	2	12	6.0	8	0
Edwards	1	3	3.0	3	0
Oliver LG	1	1	1.0	1	0
Oliver TM	1	1	1.0	1	0
Oilers	490	1700	3.5	43t	13
Opponents	532	2035	3.8	45	13

PASSING	A 44	C	Det	Yards	Yds/Att	TD	last	1	Sk/Yds	Detina
PASSING	Att	Cmp	Pct	rarus	TUS/Att	עו	Int	Lg	SK/TUS	Rating
Moon	488	256	52.5	3489	7.15	13	26	81t	41/332	62.3
Luck	60	31	51.7	341	5.68	1	5	27	7/62	39.7
Givins	2	0	0.0	0	0.00	0	0	0	0/0	39.6
Rozier	1	1	100.0	13	13.00	0	0	13	0/0	118.8
Oilers	551	288	52.3	3843	6.97	14	31	81t	48/394	59.7
Opponents	490	228	46.5	3200	6.53	25	16	85t	32/201	71.5

RECEIVING	No	Yds	Avg	Lg	TD
D. Hill	65	1112	17.1	81t	5
Givins	61	1062	17.4	60	3
Pinkett	35	248	7.1	20	1
Woolfolk	28	314	11.2	30	2
Rozier	24	180	7.5	23	0
J. Williams	22	227	10.3	33	1
Drewrey	18	299	16.6	31	0
Wallace	17	177	10.4	35t	2
Banks	7	71	10.1	17	0
T. Smith	4	72	18.0	25	0
Akiu	4	67	16.8	27	0
Moriarty	2	16	8.0	17	0
Oliver LG	1	-2	-2.0	-2	0
Oliver TM	1	-2	-2.0	-2	0
Oilers	288	3843	13.3	81t	14
Opponents	228	3200	14.0	85t	25
INTERCEPTIONS	No	Yds	Avg	Lg	TD
Lyday	3	24	8.0	24	0
Allen	3	20	6.7	18	0

INTERCEPTIONS	No	Yds	Avg	Lg	TD
Lyday	3	24	8.0	24	0
Allen	3	20	6.7	18	0
Brown	2	34	17.0	38	0
Eason	2	16	8.0	11	0
R. Johnson	2	6	3.0	6	0
Lyles	2	0	0.0	0	0
Bostic	1	0	0.0	0	0
Donaldson	1	0	0.0	0	0
Oilers	16	100	6.3	38	0
Opponents	31	325	10.5	36	1

ohnson	88	3623	41.2	35.7	_			
				33.7	9	26	66	0
idejas	1	36	36.0	36.0	0	1	36	0
ers	89	3659	41.1	35.7	9	27	66	0
onents	94	3713	39.5	33.3	12	16	61	1
					-			61

PUNI KETUKNS	NO	FC	tas	Avg	Lg	עו
Drewrey	34	13	262	7.7	25	0
Givins	8	0	80	10.0	17	0
Pinkett	1	2	-1	-1.0	-1	0
Oilers	43	15	341	7.9	25	0
Opponents	40	21	303	7.6	41	0
KICKOEE DETIID	NC	No	Vde	Ava	La	TD

KICKOFF RETURNS	NO	Yas	Avg	Lg	עו
Drewrey	25	500	20.0	32	0
Pinkett	26	519	20.0	48	0
Tasker	3	65	21.7	24	0
Riley	2	17	8.5	10	0
Woolfolk	2	38	19.0	21	0
Madsen	1	0	0.0	0	0
Oilers	59	1139	19.3	48	0
Opponents	32	695	21.7	44	0

FIELD GOALS	1-19	20-29	30-39	40-49	50+
Zendejas	1/1	7/7	7/9	6/7	1/3
Oilers	1/1	7/7	7/9	6/7	1/3
Opponents	0/0	7/7	4/5	7/15	1/2

Zendejas: (20G) (35G, 37G) () (45G, 29G, 23G) (25G, 45N, 19G) (54N) () (48G) () (42G, 25G, 30G, 46G) (44G, 39N) (34G, 32N) (53N, 47G) () (31G, 33G, 36G) (26G, 51G, 22G)
Opponents: (26G, 40N) (34G, 29G, 45G) (47G, 45G) (36N, 42G, 45G, 28G) (48B) (31G, 27G) (49B, 51G, 41N) (47N) (49N, 47N) () (37G) (23G, 29G) (20G, 35G) (40G) (53N, 42B)

SACKS

Childress 5.0, Meads 3.5, Byrd 3.0, Lyles 3.0, Abraham 2.0, Baker (Hou) 2.0, Bostic 2.0, D. Smith 2.0, Donaldson 1.5, Brown 1.0, Bush 1.0, Fuller 1.0. Golic 1.0, Grimsley 1.0, R. Johnson 1.0, Madsen 1.0, Taylor 1.0

Oilers 32.0, Opponents 48.0.

TACKLES (Solo-Assists-Total)

Grimsley (112-87-199), Childress (67-105-172), Abraham (77-59-136), Lyles (78-57-135), Byrd (44-80-124), Meads (59-52-111), Donaldson (58-52-110), Bostic (55-24-79), Brown (64-13-77), Golic (24-42-66), Eason (37-25-62), D. Smith (22-29-51), Allen (36-9-45), R. Johnson (17-6-23), Riley (12-11-23), Fuller (9-13-22), Bush (13-7-20), Fairs (11-4-15), McMillian (8-3-11), Baker (3-6-9), Matthews (62-8), Dodge (6-1-7), Banks (5-1-6), Madsen (3-3-6), Parks (3-2-5), Pinkett (4-0-4), Akiu (3-0-3), Oliver (2-0-2), D. Williams (1-0-1), Dressel (1-0-1), L. Johnson (10-1), Morgan (1-0-1), Griffin (1-0-1), Tasker (0-1-1) Drewrey (0-1-1), Taylor (0-1-1)

Team Totals: 866-714-1580

USUAL STARTING LINEUP

OI I LIN	JL
WR	Drew Hill (85)
LT	Bruce Matthews (74)
LG	Mike Munchak (63)
С	Jim Romano (55)
	Jay Pennison (52)
RG	Kent Hill (72)
RT	Dean Steinkuhler (70)
TE	Jamie Wiliams (87)
WR	Ernest Givins (81)

QB Warren Moon (1)
RB Mike Rozier (30)
FB Larry Moriarty (30)
Butch Woolfolk (40)

DEFENSE

DEFER	JL .
LE	Ray Childress (79)
NT	Doug Smith (99)
	Mike Golic (68)
RE	Richard Byrd (71)
OLB	Robert Lyles (93)
ILB	Avon Riley (53)
	John Grimsley (59)
ILB	Robert Abraham (56)
OLB	Johnny Meads (91)
LCB	Steve Brown (24)
RCB	Patrick Allen (29)
SS	Keith Bostic (25)
FS	Bo Eason (21)

SPECIALISTS

Tony Zendejas (7) Lee Johnson (11)

Jeff Donaldson (31)

Pro Bowl

All-Pro

GM: Ladd Herzeg; Head Coach: Jerry Glanville Asst. Coaches: Dick Jamieson (off. coord /RB), Tom Bettis (DB), Gary Huff (QB), Milt Jackson (WR), Miller McCalmon (ST), Floyd Reese (LB), Doug Shively (DL), Bill Walsh (OL), Steve Watterson (strength & cond.)

AMERICAN FOOTBALL CONFERENCE STANDINGS

450 540T	147		-	D-1
AFC EAST	W	L	- 1	Pct
New England	11	5	0	.688
* N.Y. Jets	10	6	0	.625
Miami	8	8	0	.500
Buffalo	4	12	0	.250
Indianapolis	3	13	0	.188
AFC CENTRAL	W	L	Т	Pct
Cleveland	12	4	0	.750
Cincinnati	10	6	0	.625
Pittsburgh	6	10	0	.375
Houston	5	11	0	.313
AFC WEST	W	L	Т	Pct
Denver	11	5	0	.688
* Kansas City	10	6	0	.625
Seattle	10	6	0	.625
L.A. Raiders	8	8	0	.500
San Diego	4	12	0	.250

NATIONAL FOOTBALL CONFERENCE STANDINGS

NFC EAST	VV			FUL
N.Y. Giants	14	2	0	.875
 * Washington 	12	4	0	.750
Dallas	7	9	0	.438
Philadelphia	5	10	1	.344
St. Louis	4	11	1	.281
NFC CENTRAL	W	L	Т	Pct
Chicago	14	2	0	.875
Minnesota	9	7	0	.563
Detroit	5	11	0	.313
Green Bay	4	12	0	.250
Tampa Bay	2	14	0	.125
NFC WEST	W	L	Т	Pct
San Francisco	10	5	1	.656
* L.A. Rams	10	6	0	.625
Atlanta	7	8	1	.469
New Orleans	7	9	0	.438

* Wild Card for Playoffs

NEC FAST

1985 SEASON (5-11 REGULAR SEASON, 0-0 PLAYOFFS) · 4TH PLACE AFC CENTRAL

DATE	OPPONENT	SCORE	W/L	ATT
Sep. 8	MIAMI	26-23	W	47,656
Sep. 15	at Washington	13-16	L	53,553
Sep. 22	at Pittsburgh	0-20	L	58,572
Sep. 29	DALLAS	10-17	L	49,686
Oct. 6	at Denver	20-31	L	74,699
Oct. 13	CLEVELAND	6-21	L	38,386
Oct. 20	CINCINNATI	44-27	W	35,590
Oct. 27	at St. Louis	20-10	W	43,190
Nov. 3	KANSAS CITY	23-20	W	41,238
Nov. 10	at Buffalo	0-20	L	21,881
Nov. 17	PITTSBURGH	7-30	L	45,977
Nov. 24	SAN DIEGO	37-35	W	34,336
Dec. 1	at Cincinnati	27-45	L	46,140
Dec. 8	NY GIANTS	14-35	L	36,576
Dec. 15	at Cleveland	21-28	L	50,793
Dec. 22	at Indianapolis	16-34	L	55,818
* Overtime				
		TITAN	IS	OPP

			TIT	TANS		OPP	
Total First Downs				270		356	
Rushing				96		150	
Passing				149		158	
Penalty				25		48	
3rd Down: Mad	de/Att		74	4/218		84/213	
3rd Down Pct.				33.9		39.4	
4th Down: Mad	de/Att			8/20		10/15	
4th Down Pct.				40.0		66.7	
Possession Avg.			- 2	28:07		31:53	
Total Net Yards				4652		6155	
Avg. Per Game	Э		- :	290.8		384.7	
Total Plays				998		1091	
Avg. Per Play				4.7		5.6	
Net Yards Rushing	g			1570		2814	
Avg. Per Game	Э			98.1		175.9	
Total Rushes				428	588		
Net Yards Passing	J			3028		3341	
Avg. Per Game				192.6		208.8	
Sacked/Yards	Lost		58	8/441		41/313	
Gross Yards				3523		3654	
Att./Comp.			512	2/277	4	62/260	
Completion Pc				54.1		56.3	
Had Intercepte	:d			22		15	
Punts/Average				/41.5		8/39.4	
Net Punting Avg.				/35.5		88/33.3	
Penalties/Yards				/1150	1	21/908	
Fumbles/Ball Lost	t		4	41/15		35/20	
Touchdowns				32		51	
Rushing				13		21	
Passing				18		29	
Returns				1		1	
BY PERIODS	1	2	3	4	ОТ	PTS	

BY PERIODS Oilers Opponents		1 24 126	90 94	6 11	3 10	-	Γ 0 0	284 412
SCORING	TD	RU	PA	RT	PAT	FG	s	TP
Zendejas	0	0	0	0	29/31	21/27	0	92
Hill	9	0	9	0			0	54
Rozier	8	8	0	0			0	48
Woolfolk	5	1	4	0			0	30
Moriarty	3	3	0	0			0	18
T. Smith	2	0	2	0			0	12
Akiu	1	0	0	1			0	6
Dressel	1	0	1	0			0	6
Edwards	1	1	0	0			0	6
McCloskey	1	0	1	0			0	6
Williams	1	0	1	0			0	6
Oilers	31	13	18	1	29/31	21/27	0	284
Opponents	50	21	29	1	48/50	19/34	0	412
DUCUING			Ma	Val				TD

Opponents 30 21	23	' '	0/50	13/34	0 712
RUSHING	No	Yds	Avg	Lg	TD
Rozier	133	462	3.5	30	8
Woolfolk	103	392	3.8	43	1
Moriarty	106	381	3.6	18	3
Moon	39	130	3.3	17	0
Edwards	25	96	3.8	19	1
Luck	15	95	6.3	17	0
Tasker	2	16	8.0	13	0
Moroski	2	2	1.0	2	0
L. Johnson	1	0	0.0	0	0
Drewrey	2	-4	-2.0	5	0
Oilers	428	1570	3.7	43	13
Opponents	588	2814	4.8	67	21

PASSING	Att	Cmp	Pct	Yards	Yds/Att	TD	Int	Lg	Sk/Yds	Rating
Moon	377	200	53.1	2709	7.19	15	19	80t	46/366	68.5
Luck	100	56	56.0	572	5.72	2	2	46t	8/50	70.9
Moroski	34	20	58.8	249	7.32	1	1	46	4/25	79.2
Zendejas	1	1	100.0	-7	100.0	0	0	0	0/0	79.2
Oilers	512	277	54.1	3523	6.88	18	22	80t	58/441	69.7
Opponents	462	260	56.3	3654	7.91	29	15	68t	41/313	89.3

RECEIVING	No	Yds	Avg	Lg	TD
Woolfolk	80	814	10.2	80t	4
Hill	64	1169	18.3	57t	9
T. Smith	46	660	14.3	33	2
Williams	39	444	11.4	29	1
Moriarty	17	112	6.6	16	0
Rozier	9	96	10.7	52	0
Edwards	7	71	10.1	31	0
McCloskey	4	29	7.3	24t	1
Dressel	3	17	5.7	12	1
Akiu	2	32	16.0	24	0
Drewrey	2	28	14.0	19	0
Tasker	2	19	9.5	14	0
Holston	1	25	25.0	25	0
Walls	1	7	7.0	7	0
Oilers	277	3523	12.7	80t	18
Opponents	260	3654	14.1	68t	29
INTERCEPTIONS	No	Yds	Avg	Lg	TD
Brown	5	41	8.2	22	

INTERCEPTIONS	No	Yds	Avg	Lg	TD
Brown	5	41	8.2	22	0
Eason	3	55	18.3	55	0
Bostic	3	28	9.3	26	Ō
Kush	2	6	3.0	6	0
Riley	1	14	14.0	14	0
Stensrud	1	0	0.0	0	0
Oilers	15	144	9.6	55	0
Opponents	22	267	12.1	61t	1

PUNTING	No	Yds	Avg	Net	TB	In	Lg	В
L. Johnson	83	3464	41.7	35.7	8	22	65	0
T. Smith	1	26	26.0	26.0	0	1	26	0
Oilers	84	3490	41.5	35.5	8	23	65	0
Opponents	68	2677	39.4	33.3	8	19	56	4

PUNT RETURNS	No	FC	Yds	Avg	Lg	TD
Drewrey	24	10	215	9.0	23	0
Donaldson	6	1	35	5.8	13	0
Oilers	30	11	250	8.3	23	0
Opponents	45	7	345	7.7	31	0
KICKOEE DETIID	NC	No	Vde	Ava	La	TD

No	Yds	Avg	Lg	TD
26	642	24.7	50	0
17	447	26.3	52	0
12	234	19.5	42	0
5	93	18.6	22	0
2	45	22.5	28	0
2	21	10.5	12	0
1	5	5.0	5	0
1	22	22.0	22	0
1	6	6.0	6	0
67	1515	22.6	52	0
39	970	24.9	81	0
	26 17 12 5 2 2 1 1 1	26 642 17 447 12 234 5 93 2 45 2 21 1 5 1 22 1 6 67 1515	26 642 24.7 17 447 26.3 12 234 19.5 5 93 18.6 2 45 22.5 2 21 10.5 1 5 5.0 1 22 22.0 1 6 6.0 67 1515 22.6	26 642 24.7 50 17 447 26.3 52 12 234 19.5 42 5 93 18.6 22 2 45 22.5 28 2 21 10.5 12 1 5 5.0 5 1 22 22.0 22 1 6 6.0 6 67 1515 22.6 52

FIELD GOALS	1-19	20-29	30-39	40-49	50+
Zendejas	0/0	6/7	8/11	4/6	3/3
Oilers	0/0	6/7	8/11	4/6	3/3
Opponents	0/0	5/7	12/17	1/7	1/3

Zendejas: (35G, 46G) (44G, 35G, 42N, 33N) () (33G, 37N) (27G, 25G) (50G, 27G) (40N, 34G, 28G, 32G) (39G, 38G) (39N, 38G) () () (46G, 52G, 51G) (25G, 26G) () (24N) (45G) Opponents: (33G, 36G, 23G) (34G) (37G, 38G, 40N) (47N, 33N, 36N, 35G, 36N) (37G, 51N, 51N) () (47G, 22G) (30G, 28N, 42N, 33N) (32N, 35G, 39G) (24G, 23G) (52G, 31G, 34G) (47N) (28N, 29G, 48N) () (41B) ()

SACKS
Baker 5.5, Kush 5.0, Bostic 5.0, Stensrud 5.0, Childress 3.5, Bush 3.0, Eason 2.5, Riley 2.0, D. Smith 2.0, Sochia 2.0, Meads 1.5, Abraham 1.0, Brown 1.0, Byrd 1.0, Donaldson 1.0

Oilers 41.0, Opponents 58.0 TACKLES (Solo-Assists-Total)

Riley (80-67-147), Childress (71-64-135), Eason (87-44-131), Lyles (60-70-130), Abraham (51-59-110), Bostic (75-34-109), Bush (52-47-99), Grimsley (46-41-87), Brown (63-23-86), Baker (43-39-82), Stensrud (35-30-65), Allen (46-9-57), Byrd (18-33-51), Meads (28-12-40), Donaldson (26-4-30), Smith (15-14-29), Sochia (15-10-25), Kush (21-6-27), Lyday (18-9-27), Johson (15-1-16), Briehl (6-9-15), McCillian (1-0-1)

Team Totals: 872-625-1499

USUAL STARTING LINEUP OFFENSE

WR	Tim Smith (83)
LT	Harvey Salem (73)
LG	Mike Munchak (63)
С	Jim Romano (55)
RG	John Schuhmacher (62)
RT	Bruce Matthews (74)
TE	Jamie Wiliams (87)
WR	Drew Hill (85)
QB	Warren Moon (1)
RB	Butch Woolfolk (40)

Larry Moriarty (30)

DEFENSE

LE	Ray Childress (79)
NT	Mike Stensrud (67)
RE	Jesse Baker (75)
OLB	Robert Lyles (93)
ILB	Avon Riley (53)
ILB	Robert Abraham (56)
OLB	Frank Bush (94)
LCB	Steve Brown (24)
RCB	Patrick Allen (29)
SS	Keith Bostic (25)
FS	Bo Eason (21)

SPECIALISTS

Tony Zendejas (7) Lee Johnson (11)

Pro Bowl All-Pro

GM: Ladd Herzeg; Head Coach: Hugh Campbell (14 games), Jerry Glanville (two games) **Asst. Coaches:** Joe Faragalli (off. coord.), Jerry Glanville (def. coord.*), Bill Allerheiligen (strength & cond.), John

Devlin (inside LB), Gene Gaines (ST/outside LB), Ken Houston (DB), Bruce Lemmerman (WR), Bob Padilla (DL), Al Roberts (off. backs), Bill Walsh (OL)

AMERICAN FOOTBALL CONFERENCE STANDINGS 14/

w	L	Т	Pct
12	4	0	.750
11	5	0	.688
11	5	0	.688
5	11	0	.313
2	14	0	.125
W	L	Т	Pct
8	8	0	.500
7	9	0	.438
7	9	0	.438
5	11	0	.313
W	L	Т	Pct
12	4	0	.750
11	5	0	.688
8	8	0	.500
8	8	0	.500
6	10	0	.375
	12 11 11 5 2 W 8 7 7 5 W 12 11 8 8	12 4 11 5 11 5 5 11 2 14 W L 8 8 8 7 9 7 9 5 11 W L 12 4 11 5 8 8 8 8	12

NATIONAL FOOTBALL CONFERENCE STANDINGS

NFC EAST	W	L	Т	Pct
Dallas	10	6	0	.625
 N.Y. Giants 	10	6	0	.625
Washington	10	6	0	.625
Philadelphia	7	9	0	.438
St. Louis	5	11	0	.313
NFC CENTRAL	W	L	Т	Pct
Chicago	15	1	0	.938
Green Bay	8	8	0	.500
Minnesota	7	9	0	.438
Detroit	7	9	0	.438
Tampa Bay	2	14	0	.125
NFC WEST	W	L	Т	Pct
L.A. Rams	11	5	0	.688
 * San Francisco 	10	6	0	.625
New Orleans	5	11	0	.313

4

12

0

250

Atlanta

^{*} Coord. for first 14 games; head coach last two games

^{*} Wild Card for Playoffs

1984 SEASON (3-13 REGULAR SEASON, 0-0 PLAYOFFS) · 4TH PLACE AFC CENTRAL

DATE	OPPONENT	SCORE	W/L	ATT
Sep. 2	L.A. RAIDERS	14-24	L	49,092
Sep. 9	INDIANAPOLIS	21-35	L	43,820
Sep. 16	at San Diego	14-31	L	52,266
Sep. 23	at Atlanta	10-42	L	45,248
Sep. 30	NEW ORLEANS	10-27	L	43,108
Oct. 7	at Cincinnati	3-13	L	43,637
Oct. 14	at Miami	10-28	L	54,080
Oct. 21	SAN FRANCISCO	21-34	L	39,900
Oct. 28	CINCINNATI	13-31	L	34,010
Nov. 4	at Pittsburgh	7-35	L	48,892
Nov. 11	at Kansas City	17-16	W	44,464
Nov. 18	NY JETS	31-20	W	40,141
Nov. 25	at Cleveland	10-27	L	46,077
Dec. 2	PITTSBURGH	23-20*	W	39,786
Dec. 9	at L.A. Rams	16-27	L	49,092
Dec. 16	CLEVELAND	20-27	L	33,676
* Overtime				
		TITAN	s	OPP

	TITANS	OPP
Total First Downs	284	345
Rushing	95	158
Passing	164	168
Penalty	25	19
3rd Down: Made/Att	64/193	104/218
3rd Down Pct.	33.2	47.7
4th Down: Made/Att	5/16	8/11
4th Down Pct.	31.3	72.7
Possession Avg.	28:02	31:58
Total Net Yards	4884	5968
Avg. Per Game	305.3	373.0
Total Plays	969	1075
Avg. Per Play	5.0	5.6
Net Yards Rushing	1656	2789
Avg. Per Game	103.5	174.3
Total Rushes	433	596
Net Yards Passing	3228	3179
Avg. Per Game	201.8	198.7
Sacked/Yards Lost	49/382	32/267
Gross Yards	3610	3446
Att./Comp.	487/282	447/271
Completion Pct.	57.9	60.6
Had Intercepted	15	13
Punts/Average	88/39.6	64/42.2
Net Punting Avg.	88/31.4	64/37.7
Penalties/Yards	99/813	105/876
Fumbles/Ball Lost	36/16	24/11
Touchdowns	28	53
Rushing	13	27
Passing	14	23
Returns	1	3
BY PERIODS 1 2	3 4	OT PTS

Opponents		113	111	92	2 12	21 0		437
SCORING	TD	RU	PA	RT	PAT	FG	s	TP
Cooper	0	0	0	0	13/13	11/13	0	46
Moriarty	7	6	1	0			0	42
Kempf	0	0	0	0	14/14	4/6	0	26
Campbell	4	4	0	0			0	24
Smith	4	0	4	0			0	24
J. Williams	3	0	3	0			0	18
Dressel	2	0	2	0			0	12
Bostic	1	0	0	1			0	6
Edwards	1	0	1	0			0	6
Holston	1	0	1	0			0	6
Luck	1	1	0	0			0	6
McCloskey	1	0	1	0			0	6
Moon	1	1	0	0			0	6
Mullins	1	0	1	0			0	6
Walls	1	0	1	0			0	6
Oilers	28	13	14	1	27/27	15/19	0	240
Opponents	53	27	23	3	51/52	22/30	1	437
RUSHING			No	Yds	s Av	g L	g	TD
Moriarty			189	78	5 4.	2 51	t	6
Campbell			96	278	3 2	9 2	2	4

Oilers

Opponents	596	2789	4.7	54	27
Oilers	433	1656	3.8	51t	13
Cooper	1	-2	-2.0	-2	0
Mullins	1	0	0.0	0	0
Walls	4	20	5.0	20	0
Joyner	14	22	1.6	9	0
Luck	10	75	7.5	18	1
Moon	58	211	3.6	31	1
Edwards	60	267	4.5	20	1
Campbell	96	278	2.9	22	4

PASSING	Att	Cmp	Pct	Yards	Yds/Att	TD	Int	Lg	Sk/Yds	Rating
Moon	450	259	57.6	3338	7.42	12	14	76	47/371	76.9
Luck	36	22	61.1	256	7.11	2	1	37	2/11	89.6
Moriarty	1	1	100.0	16	16.00	0	0	16	0/0	118.8
Oilers	487	282	57.9	3610	7.41	14	15	76	49/382	78.0
Opponents	447	271	60.6	3446	7.71	23	13	80t	32/267	89.8

RECEIVING	No	Yds	Avg	Lg	TD
Smith	69	1141	16.5	75t	4
J. Williams	41	545	13.3	32	3
Dressel	40	378	9.5	42	2
Moriarty	31	206	6.6	24	1
Holston	22	287	13.0	28	1
Edwards	20	151	7.6	20	0
Bryant	19	278	14.6	28	0
Walls	18	291	16.2	76	1
McCloskey	9	152	16.9	51	1
Mullins	6	85	14.2	25	1
Roaches	4	69	17.3	24	0
Campbell	3	27	9.0	15	0
Oilers	282	3610	12.8	76	14
Opponents	271	3446	12.7	80t	23
INTERCEPTIONS	No	Yds	Avg	Lg	TD
Tullis	4	48	12.0	22	0
Hartwig	3	23	7.7	19	0

INTERCEPTIONS	i 1	No.	Yds	Avg	Lg		TD
Tullis		4	48	12.0	22		0
Hartwig		3	23	7.7	19		0
Brown		1	26	26.0	26		0
Eason		1	20	20.0	20		0
Lyday		1	12	12.0	12		0
Allen		1	2	2.0	2		0
Brazile		1	2	2.0	2		0
Abraham		1	1	1.0	1		0
Thompson		0	5		5		0
Oilers		13	139	10.7	26		0
Opponents		15	214	14.3	47		2
PUNTING No	Yds	Avg	Net	ТВ	In	Lg	В

PUNTING	No	Yds	Avg	Net	ТВ	In	Lg	В
James	88	3482	39.6	31.4	5	20	55	0
Oilers	88	3482	39.6	31.4	5	20	55	0
Opponents	64	2702	42.2	37.7	7	18	69	0

Yds

Avg

0.0

49

19.6

FC

PUNT RETURNS No

Nuacites	20	0	132	5.0	10	
Oilers	26	8	152	5.8	18	0
Opponents	60	9	618	10.3	55	0
KICKOFF RETU	RNS	No	Yds	Avg	Lg	TD
Roaches		30	679	22.6	49	0
Walls		15	289	19.3	29	0
Allen		11	210	19.1	23	0
R. Williams		5	84	16.8	21	0
Brown		3	17	5.7	17	0
Joyner		3	57	19.0	24	0
Thompson		1	16	16.0	16	0

FIELD GOALS	1-19	20-29	30-39	40-49	50+
Cooper	2/2	2/2	4/4	3/5	0/0
Kempf	0/0	3/3	0/1	1/2	0/0
Oilers	2/2	5/5	4/5	4/7	0/0
Opponents	3/3	12/12	7/7	0/4	0/4

986

69 1352

Cooper: () () () () () () () () () (43N) (44G) (39G) (19G, 38G, 30G)

(21G, 42G, 18G) (42N, 33G, 26G) **Kempf:** () () () (22G, 43N) (25G) (24G) (49G) (33N) () () () () ()

Opponents: (40N, 28G) () (23G) () (40B, 23G, 27G) (51N, 33G, 22G) (58N, 54N, 53N) (26G, 22G) (33G) () (31G, 38G, 33G) (19G, 27G, 43N) (18G, 29G) (32G, 24G) (35G, 19G, 41N) (29G, 29G)

J. Williams

Opponents

Oilers

SACKS
Baker 11.0, Stensrud 4.5, Sochia 3.5, Riley 2.5, Bingham 2.0, Bostic 2.0, Brazile 2.0, Hamm 2.0, Eason 1.0, Foster 1.0, Johnson 0.5

Oilers 32.0, Opponents 49.0

TACKLES (Solo-Assists-Total)

Abraham (106-92-198), Bingham (89-80-169), Bostic (101-51-152), Baker (61-41-102), Riley (48-33-81), Brazile (44-35-79), Hartwig (41-38-79), Stensrud (41-35-76), Grimsley (51-22-73), Tullis (52-18-70), Brown (47-18-65), Hamm (36-18-54), Donaldson (23-19-42), Sochia (16-25-41), Eason (18-17-35), Foster (15-10-25), Thompson (19-5-24), Johnson (11-9-20), Meads (7-13-20), Kennedy (14-3-17), Allen (11-6-17), Lyday (9-8-17), Joiner (7-10-17), Meadows (4-3-7), Studaway (4-0-4), Lyles (2-0-2), Hunt (1-0-1) Team Totals: 878-609-1487

USUAL STARTING LINEUP OFFENSE

WK	Tim Smith (83)
LT	Harvey Salem (73)
LG	Mike Munchak (63)
С	Bruce Matthews (74)
	Jim Romano (55)
RG	Pat Howell (66)
	John Schuhmacher (62)
RT	Dean Steinkuhler (70)
	Bruce Matthews (74)
TE	Jamie Wiliams (87)
HB	Chris Dressel (88)
WR	Herkie Walls (82)
QB	Warren Moon (1)
RB	Farl Campbell (34)

Larry Moriarty (30)

DEFENSE

LE Bob Hamm (90) NT Mike Stensrud (67) Jesse Baker (75) RE OLB Avon Riley (53) ILB Gregg Bingham (54) II B Robert Abraham (56) OLB Robert Brazile (52) LCB Steve Brown (24) **RCB** Willie Tullis (20) Keith Bostic (25) SS Carter Hartwig (36) FS

SPECIAL ISTS

Florian Kempf (4) John James (6)

Pro Bowl

TD

0

GM: Ladd Herzeg; Head Coach: Hugh Campbell Asst. Coaches: O. Kay Dalton (off. coord.), Jerry Glanville (def. coord.), Bill Allerheiligen (strength & cond.), John Devlin (LB), Gene Gaines (ST), Ken Houston (DB), Bruce Lemmerman (WR), Bob Padilla (DL), Al Roberts (off. backs), Bill Walsh (OL)

AMERICAN FOOTBALL CONFERENCE STANDINGS

AFC EAST	w	L	Т	Pct
Miami	14	2	0	.875
New England	9	7	0	.563
N.Y. Jets	7	9	0	.438
Indianapolis	4	12	0	.250
Buffalo	2	14	0	.125
AFC CENTRAL	W	L	Т	Pct
Pittsburgh	9	7	0	.563
Cincinnati	8	8	0	.500
Cleveland	5	11	0	.313
Houston	3	13	0	.188
AFC WEST	W	L	Т	Pct
Denver	13	3	0	.813
* Seattle	12	4	0	.750
 * L.A. Raiders 	11	5	0	.688
Kansas City	8	8	0	.500
San Diego	7	9	0	.438

NATIONAL FOOTBALL CONFERENCE STANDINGS

NFC EAST	w	L	Т	Pct
Washington	11	5	0	.688
* N.Y. Giants	9	7	0	.563
St. Louis	9	7	0	.563
Dallas	9	7	0	.563
Philadelphia	6	9	1	.406
NFC CENTRAL	W	L	Т	Pct
Chicago	10	6	0	.625
Green Bay	8	8	0	.500
Tampa Bay	6	10	0	.375
Detroit	4	11	1	.281
Minnesota	3	13	0	.188
NFC WEST	W	L	Т	Pct
San Francisco	15	1	0	.938
* L.A. Rams	10	6	0	.625
New Orleans	7	9	0	.438
Atlanta	4	12	0	.250

1983 SEASON (2-14 REGULAR SEASON, 0-0 PLAYOFFS) · 4TH PLACE AFC CENTRAL

DATE	OPPONENT	SCORE	W/L	ATT
Sep. 4	GREEN BAY	38-41*	L	44,073
Sep. 11	at L.A. Raiders	6-20	L	37,526
Sep. 18	PITTSBURGH	28-40	L	44,150
Sep. 25	at Buffalo	13-30	L	60,070
Oct. 2	at Pittsburgh	10-17	L	56,901
Oct. 9	DENVER	14-26	L	44,209
Oct. 16	at Minnesota	14-34	L	58,910
Oct. 23	KANSAS CITY	10-13*	L	39,462
Oct. 30	at Cleveland	19-25*	L	68,851
Nov. 6	CINCINNATI	14-55	L	39,706
Nov. 13	DETROIT	27-17	W	40,660
Nov. 20	at Cincinnati	10-38	L	46,375
Nov. 27	at Tampa Bay	24-33	L	38,625
Dec. 4	MIAMI	17-24	L	39,434
Dec. 11	CLEVELAND	34-27	W	29,746
Dec. 18	at Baltimore	10-20	L	20,418
* Overtime				
		TITANS	8	OPP

	TITA	IS (OPP
Total First Downs	2	95	332
Rushing	1.	20	161
Passing	1	55	150
Penalty		20	21
3rd Down: Made/Att	87/2	23 85	/205
3rd Down Pct.	39	0.0	41.5
4th Down: Made/Att	9/	16	8/9
4th Down Pct.	56	6.3	88.9
Possession Avg.	29:	40 3	0:20
Total Net Yards	49	00 5	632
Avg. Per Game	306	6.3 3	52.0
Total Plays	10	33 1	1031
Avg. Per Play	4	1.7	5.5
Net Yards Rushing	19	98 2	2787
Avg. Per Game	124	l.9 1	74.2
Total Rushes	5	02	576
Net Yards Passing	29	02 2	2845
Avg. Per Game	181	.4 1	77.8
Sacked/Yards Lost	49/3	84 31.	/250
Gross Yards	32	86 3	3095
Att./Comp.	482/2	60 424	/252
Completion Pct.	53	3.9	59.4
Had Intercepted		29	14
Punts/Average	80/39).2 65/	39.5
Net Punting Avg.	80/32	2.8 65/	33.0
Penalties/Yards	84/7	84 104	/825
Fumbles/Ball Lost	26/	18 3	4/15
Touchdowns		34	54
Rushing		16	23
Passing		16	26
Returns		2	5
BY PERIODS 1	2 3	4 OT I	PTS

DI FERIODO					J .	+ 0		FIG
Oilers		67	57	6	7 9	7 ()	288
Opponents		100	157	8	1 11	0 12	2	460
SCORING	TD	RU	PA	RT	PAT	FG	S	TP
Kempf	0	0	0	0	33/34	17/21	0	84
Campbell	12	12	0	0			0	72
Smith	6	0	6	0			0	36
Dressel	4	0	4	0			0	24
Crutchfield LG	3	3	0	0			0	18
Moriarty	3	3	0	0			0	18
Renfro	2	0	2	0			0	12
Arnold	1	0	1	0			0	6
C. Brown	1	1	0	0			0	6
S. Brown	1	0	0	1			0	6
Edwards	1	0	1	0			0	6
McCloskey	1	0	1	0			0	6
Roaches	1	0	0	1			0	6
Walls	1	0	1	0			0	6
Oilers	34	16	16	2	33/34	17/21	0	288
Opponents	54	23	26	5	49/51	29/36	0	460

RUSHING	No	Yds	Avg	Lg	TD
Campbell	322	1301	4.0	42	12
Crutchfield LG	140	578	4.1	17	3
Crutchfield TM	3	7	2.3	5	0
Moriarty	65	321	4.9	80	3
Craft	55	147	2.7	8	0
Luck	17	55	3.2	17	0
Walls	5	44	8.8	14	0
Nielsen	8	43	5.4	20	0
Edwards	16	40	2.5	9	0
Smith	2	16	8.0	9	0
Manning	2	13	6.5	11	0
Allen	1	5	5.0	5	0
Dressel	1	3	3.0	3	0

PASSING	Att	Cmp	Pct	Yards	Yds/Att	TD	Int	Lg	Sk/Yds	Rating
Luck	217	124	57.1	1375	6.34	8	13	66	16/138	63.4
Nielsen	175	90	51.4	1125	6.41	5	8	48	22/163	62.2
Manning	88	44	50.0	755	8.58	2	8	47t	11/83	49.2
Bryant	1	1	100.0	24	24.0	1	0	24t	0/0	158.3
James	1	1	100.0	7	7.0	0	0	7	0/0	95.8
Oilers Opponents	482 424	260 252	53.9 59.4	3286 3095	6.82 7.30	16 26	29 14	66 74t	49/384 31/250	61.4 88.7

14 KEUULAK	SEASUN,	ט־ט	PLAI	OL L 2)	. 411
Renfro	1	3	3.0	3	0
C. Brown	3	0	0.0	1t	1
James	1	0	0.0	0	0
Oilers	502	1998	4.0	80	16
Opponents	576	2787	4.8	52	23
Орронента	370	2101	4.0	32	23
RECEIVING	No	Yds	Avg	Lg	TD
Smith	83	1176	14.2	47t	6
Dressel	32	316	9.9	35t	4
Renfro	23	316	13.7	38t	2
Campbell	19	216	11.4	66	0
Crutchfield LG	19	133	7.0	15	0
Bryant	16	211	13.2	26	0
McCloskey	16	137	8.6	20	1
Holston	14	205	14.6	43	0
Walls	12	276	23.0	48	1
Arnold	12	137	11.4	37	1
Craft	12	99	8.3	14	0
Edwards	9	79	8.8	20	1
Casper TM	7	79	11.3	17	0
Moriarty	4	32	8.0	12	0
Kempf	1	7	7.0	7	0
Oilers	260	3286	12.6	66	16
Opponents	252	3095	12.3	74t	26
INTERCEPTIONS	No_	Yds	Avg	<u>Lg</u> 44	TD
Tullis	5	65	13.0		0
Hatchett LG	4	36	9.0	25	0
Kay	2	31	15.5	27	0
Bostic	2	0	0.0	0	0
Reinfeldt	1	19	19.0	19	0
S. Brown	1	16	16.0	16	0
Bingham	1	4	4.0	4	0

Reinfelat			1	19	19.0	- 1	9	U
S. Brown			1	16	16.0	1	6	0
Bingham			1	4	4.0		4	0
Abraham			1	0	0.0		0	0
Riley			1	0	0.0		0	0
Oilers			14	135	9.6	4	4	0
Opponents			29	392	13.5	71	lt	2
PUNTING	No	Yds	Avg	Net	ТВ	In	Lg	В
James	79	3136	39.7	32.8	8	12	53	1
Oilers	80	3136	39.2	32.8	8	12	53	1
Opponents	65	2567	39.5	33.0	13	19	60	0

PUNT RETURN	S No	FC	Yds	Avg	Lg	TD
Roaches	20	9	159	8.0	23	0
Oilers	20	9	159	8.0	23	0
Opponents	47	15	354	7.5	43	0
KICKOFF RETU	IRNS	No	Yds	Avg	Lg	TD
S Brown		21	705	25.6	03+	

No	Yds	Avg	Lg	טו
31	795	25.6	93t	1
34	641	18.9	97t	1
9	110	12.2	25	0
4	40	10.0	13	0
2	25	12.5	16	0
1	12	12.0	12	0
1	11	11.0	11	0
1	16	16.0	16	0
0	26		26	0
83	1676	20.2	97t	2
61	1280	21.0	55	0
	31 34 9 4 2 1 1 1 0	31 795 34 641 9 110 4 40 2 25 1 12 1 11 1 16 0 26 83 1676	31 795 25.6 34 641 18.9 9 110 12.2 4 40 10.0 2 25 12.5 1 12 12.0 1 11 11.0 1 16 16.0 0 26 83 1676 20.2	31 795 25.6 93t 34 641 18.9 97t 9 110 12.2 25 4 40 10.0 13 2 25 12.5 16 1 12 12.0 12 1 11 11.0 11 1 16 16.0 16 0 26 26 83 1676 20.2 97t

FIELD GOALS	1-19	20-29	30-39	40-49	50+
Kempf	1/1	4/4	7/8	4/6	1/2
Oilers	1/1	4/4	7/8	4/6	1/2
Opponents	2/2	6/7	9/11	12/15	0/1

 $\begin{array}{l} \textbf{Kempf:} \ (49G, 59N) \ (40G, 34B, 38G) \ () \ (31G, 25G) \ (34G) \ () \ () \ (32G, 42N) \ (19G, 24G) \ () \ (47G, 21G) \ (34G) \ (51G) \ (23G) \ (41G, 21G) \ (34G) \ (51G) \ (23G) \ (41G, 21G) \ (34G) \ (51G) \ (23G) \ (41G, 21G) \ (34G) \ (51G) \ (23G) \ (41G, 21G) \ (34G) \ (51G) \ (23G) \ (41G, 21G) \ (34G) \ (51G) \ (23G) \ (41G, 21G) \ (34G) \ (51G) \ (23G) \ (41G, 21G) \ (34G) \ (51G) \ (23G) \ (41G, 21G) \ (34G) \ (51G) \ (34G) \ (31G) \ (31$ 45N, 39G) (34G)

Opponents: (46G, 42G) (36N, 41B, 26N) (49G, 35G, 20G, 22G) (48G) (18G) (45G, 39G, 30N, 49G, 35G) (44G, 28G, 48N) (31G, 52N, 41G) (37G, 37G, 29G, 30G) (44G, 29G) (35G) (26G) (41N) (19G) (44G, 45G) (48G, 37G)

SACKS

Baker 5.5, Taylor 4.5, Foster 3.5, Bostic 3.0, Hamm 3.0, Brazile 2.5, Sochia 2.5, Stensrud 2.0, Abraham 1.0, Hartwig 1.0. Hunt 1.0,Thompson 1.0, Riley 0.5 Oilers 31.0, Opponents 49.0

TACKLES (Solo-Assists-Total)

Bingham (87-48-135), Abraham (83-34-117), Bostic (70-21-91), Brazile (55-35-90), Hartwig (59-17-76), Riley (56-19-75), Baker (49-17-66), Brown (48-12-60), Tullis (50-9-59), Sochia (45-10-55), Hamm (41-12-53), Hunt (30-7-37), Thompson (29-5-34), Kay (27-4-31), Stensrud (18-8-26), Reinfeldt (15-7-22), Wilson (16-1-17), Foster (8-4-12), Joiner (4-1-5), Meadows (2-0-2) Oilers (792-271-1063)

Att	TD	Int	Lg	Sk/Yds	Rating
34	8	13	66	16/138	63.4
41	5	8	48	22/163	62.2
58	2	8	47t	11/83	49.2
.0	1	0	24t	0/0	158.3
	_	_	_		

USUAL STARTING LINEUP

OFFENSE							
WR	Mike Renfro (83)						
	Steve Bryant (81)						
LT	Doug France (77)						
LG	Mike Munchak (63)						
С	David Carter (58)						
RG	Bruce Matthews (74)						
RT	Harvey Salem (73)						
TE	Chris Dressel (88)						
WR	Tim Smith (83)						

Oliver Luck (10) Earl Campbell (34) RB Larry Moriarty (30) FB or TE Mike McCloskey (89)

Gifford Nielsen (7)

DEFENSE

Bob Hamm (90) LE NT Brian Sochia (72 Mike Stensrud (67) Jesse Baker (75) RE Avon Riley (53) OLB Gregg Bingham (54) ILB Robert Abraham (56) II B Robert Brazile (52) OLB Steve Brown (24) Bill Kay (22) **RCB** Willie Tullis (20) Keith Bostic (25) SS FS Carter Hartwig (36)

SPECIALISTS

Florian Kempf (4) John James (6)

Pro Bowl

GM: Ladd Herzeg; Head Coach: Ed Biles (six games),

Chuck Studley (10 games)
Asst. Coaches: O. Kay Dalton (off. coord.), Chuck Studley (def. coord.*), Bill Allerheiligen (strength & cond.), Andy Bourgeois (WR), Ken Houston (DB), Elijah Pitts (off. backs), Vic Rapp (TE/ST), Dick Selcer (LB), Ralph Staub (DL), Bill Walsh (OL)

* Coord. for first six games; head coach last 10 games

AMERICAN FOOTBALL CONFERENCE STANDINGS

AFC EAST	w	L	Т	Pct
Miami	12	4	0	.750
New England	8	8	0	.500
Buffalo	8	8	0	.500
Baltimore	7	9	0	.438
N.Y. Jets	7	9	0	.438
AFC CENTRAL	W	L	Т	Pct
Pittsburgh	10	6	0	.625
Cleveland	9	7	0	.563
Cincinnati	7	9	0	.438
Houston	2	14	0	.125
AFC WEST	W	L	Т	Pct
L.A. Raiders	12	4	0	.750
* Seattle	9	7	0	.563
* Denver	9	7	0	.563
San Diego	6	10	0	.375
Kansas City	6	10	0	.375

NATIONAL FOOTBALL CONFERENCE STANDINGS

NFC EAST	W	L	Т	Pct
Washington	14	2	0	.875
* Dallas	12	4	0	.750
St. Louis	8	7	1	.438
Philadelphia	5	11	0	.313
N.Y. Giants	3	12	1	.219
NFC CENTRAL	W	L	Т	Pct
Detroit	9	7	0	.563
Green Bay	8	8	0	.500
Chicago	8	8	0	.500
Minnesota	8	8	0	.500
Tampa Bay	2	14	0	.125
NFC WEST	W	L	Т	Pct
San Francisco	10	6	0	.625
* L.A. Rams	9	7	0	.563
New Orleans	8	8	0	.500
Atlanta	7	9	0	438

1982 SEASON (1-8 REGULAR SEASON, O-O PLAYOFFS) · 13TH PLACE AFC

DATE	OPPONENT	SCORE	W/L	ATT
Sep. 12	at Cincinnati	6-27	L	52,268
Sep. 19	SEATTLE	23-21	W	43,117
Nov. 21	PITTSBURGH	10-24	L	42,338
Nov. 28	at New England	21-29	L	33,602
Dec. 5	at NY Giants	14-17	L	71,184
Dec. 13	DALLAS	7-37	L	51,808
Dec. 19	at Philadelphia	14-35	L	44,119
Dec. 26	CLEVELAND	14-20	L	36,559
Jan. 2	CINCINNATI	27-35	L	26,522
Note: strike	-shortened season			

	TITANS	OPP
Total First Downs	138	187
Rushing	52	67
Passing	81	106
Penalty	5	14
3rd Down: Made/Att	43/123	60/130
3rd Down Pct.	35.0	46.2
4th Down: Made/Att	8/12	2/6
4th Down Pct.	66.7	33.3
Possession Avg.	27:40	32:20
Total Net Yards	2373	3438
Avg. Per Game	263.7	382.0
Total Plays	551	613
Avg. Per Play	4.3	5.6
Net Yards Rushing	799	1225
Avg. Per Game	88.8	136.1
Total Rushes	225	298
Net Yards Passing	1574	2213
Avg. Per Game	174.9	245.9
Sacked/Yards Lost	39/308	31/240
Gross Yards	1882	2453
Att./Comp.	287/153	284/179
Completion Pct.	53.3	63.0
Had Intercepted	15	3
Punts/Average	55/39.7	38/43.0
Net Punting Avg.	55/33.0	38/36.1
Penalties/Yards	52/424	59/454
Fumbles/Ball Lost	14/11	20/13
Touchdowns	18	30
Rushing	5	10
Passing	12	18
Returns	1	2

Oilers Opponents		24 48	27 71	-	1 54 5 8	-	0	136 245	
SCORING	TD	RU	PA	RT	PAT	FG	S	TP	
Casper	6	0	6	0			0	36	
Kempf	0	0	0	0	16/18	4/6	0	28	
Craft	4	3	1	0			0	24	
Renfro	3	0	3	0			0	18	
Campbell	2	2	0	0			0	12	
Allen	1	0	1	0			0	6	
Holston	1	0	1	0			0	6	
Reinfeldt*	1	0	0	1			0	6	
Oilers	18	5	12	1	16/18	4/6	0	136	
Opponents	30	10	18	2	30/30	11/18	1	245	
*recovered fumble in end zone									

2

3

BY PERIODS

RUSHING	No	Yds	Avg	Lg	TD
Campbell	157	538	3.4	22	2
Manning	13	85	6.5	24	0
Edwards	15	58	3.9	8	0
Craft	18	42	2.3	10	3
Nielsen	9	37	4.1	9	0
Armstrong	8	15	1.9	5	0
Bailey	1	13	13.0	13	0
Casper	2	9	4.5	8	0
Allen	2	2	1.0	9	0
Oilers	225	799	3.6	24	5
Opponents	298	1225	4.1	90t	10

PASSING	Att	Cmp	Pct	Yards	Yds/Att	TD	Int	Lg	Sk/Yds	Rating
Nielsen	161	87	54.0	1005	6.24	6	8	46	12/92	64.8
Manning LG	132	67	50.8	880	6.67	6	8	54t	29/234	62.1
Manning TM	125	66	52.8	877	7.02	6	6	54t	27/216	71.3
Campbell	1	0	0.0	0	0.0	0	1	0	0/0	0.0
Oilers	287	153	53.3	1882	6.56	12	15	54t	39/308	66.0
Opponents	284	179	63.0	2453	8.64	18	3	62t	31/240	107.3

RECEIVING	No	Yds	Avg	Lg	TD
Casper	36	573	15.9	38	6
Bailey	26	367	14.1	27	0
Craft	23	230	10.0	49	1
Renfro	21	295	14.0	54t	3
Campbell	18	130	7.2	46	0
Armstrong	12	75	6.3	14	0
Edwards	9	53	5.9	21	0
Holston	5	116	23.2	38t	1
Allen	2	35	17.5	23t	1
Thomaselli	1	8	8.0	8	0
Oilers	153	1882	12.3	54t	12
Opponents	179	2453	13.7	62t	18

INTERCEPTIONS	No	Yds	Avg	Lg	TD
Brazile	1	31	31.0	31	0
Bingham	1	8	8.0	8	0
Perry	1	8	8.0	8	0
Oilers	3	47	15.7	31	0
Opponents	15	47	3.1	22	1
					_

PUNTIN	NG	No	Yds	Avg	Net	TB	ln	Lg	В
James	LG	43	1741	40.5	34.1	4	7	56	0
JamesT	M	31	1260	40.6	34.3	2	4	56	0
Parsley		24	926	38.6	31.3	2	3	51	0
Oilers		55	2186	39.7	33.0	4	7	56	0
Oppone	ents	38	1634	43.0	36.1	8	11	73	0
PUNT F	RETUR	RNS	No	FC	Yds	Ava	1.0	a	TD

I DIAL KETOKIAO	140		ius	Avg	-9	10
Roaches	19	4	104	5.5	25	0
Oilers	19	4	104	5.5	25	0
Opponents	35	11	293	8.4	24	0
KICKOFF RETUR	NS	No	Yds	Avg	Lg	TD
Riley		1	27	27.0	27	0
Roaches		21	441	21.0	45	0
T. Wilson		2	40	20.0	26	0
Allen		15	292	19.5	38	0
Tullis		5	91	18.2	28	0
Thomaselli		1	7	7.0	7	0
Smith*		0	7		7	0

Oilers 905 20.1 0 Opponents 564 55 0 *handoff from Roaches

FIELD GOALS	1-19	20-29	30-39	40-49	50+
Kempf	0/0	1/1	3/3	0/1	0/0
Oilers	0/0	1/1	3/3	0/1	0/0
Opponents	1/1	6/6	1/3	2/6	1/3

Kempf: () (24G) (31G) (52N) () () () (42N) (35G, 37G) Opponents: (47N, 43G, 43N, 25G) () (48G) (23G, 25G) (37N, 26G, 42N) (22G, 36G, 53G) () (45B, 18G, 55N, 24G) (51N)

OT PTS

Baker 7.5, Brazile 6.5, Bingham 3.0, Kennard 3.0, Skaugstad 3.0, Riley 1.5, Stensrud 1.5, Bethea 1.0, Corker 1.0, Hunt 1.0, Washington 1.0

Oilers 31.0, Opponents 39.0

TACKLES (Solo-Assists-Total)

Hunt (61-24-85), Bingham (63-21-84), Brazile (46-20-66), Perry (37-12-49), Reinfeldt (32-10-42), Riley (27-15-42), Stensrud (21-12-33), Baker (22-10-32), Kennard (20-9-29), Tullis (19-6-25), J. C. Wilson (21-4-25), Hartwig (22-2-24), Skaugstad (13-8-21), Stemrick (17-3-20), Thompson (13-3-16), Taylor (12-3-15), Bethea (10-4-14), Washington (9-5-14), Kay (9-2-11), Abraham

(2-1-3) Oilers (476-174-650)

USUAL STARTING LINEUP OFFENSE

OFFEIN	3 E
WR	Harold Bailey (80)
LT	John Schuhmacher (62)
LG	Ralph Williams (68)
	Mike Munchak (63)
С	David Carter (58)
RG	Ed Fisher (60)
RT	Morris Towns (76)
TE	Dave Casper (87)
WR	Mike Renfro (82)

Mike Holston (84) QB Archie Manning (8) Gifford Nielsen (14) RB Earl Campbell (34) Stan Edwards (35)

DEFENSE

Ken Kennard (71) LE NT Mike Stensrud (67) RE Jesse Baker (75) Avon Riley (53) OLB ILB Gregg Bingham (54) ILB Daryl Hunt (50) Robert Brazile (52) OLB. J. C. Wilson (33) LCB RCB Greg Stemrick (27) SS Carter Hartwig (36) Vernon Perry (32) Mike Reinfeldt (37) FS

SPECIALISTS.

Florian Kempf (4) John James (6) Cliff Parsley (18)

Pro Bowl

GM: Ladd Herzeg; Head Coach: Ed Biles Asst. Coaches: Jim Shofner (off. coord.), Bill Allerheiligen (strength & cond.), Andy Bourgeois (WR), Ray Callahan (OL), Bob Gambold (DB), Ken Houston (def. asst.), Elijah Pitts (off. backs), Dick Selcer (LB), Ralph Staub (DL)

AMERICAN FOOTBALL CONFERENCE STANDINGS

	AFC	W	L	Т	Pct
*	L.A. Raiders	8	1	0	.889
*	Miami	7	2	0	.778
*	Cincinnati	7	2	0	.778
*	Pittsburgh	6	3	0	.667
*	San Diego	6	3	0	.667
*	N.Y. Jets	6	3	0	.667
*	New England	5	4	0	.556
*	Cleveland	4	5	0	.444
	Buffalo	4	5	0	.444
	Seattle	4	5	0	.444
	Kansas City	3	6	0	.333
	Denver	2	7	0	.222
	Houston	1	8	0	.111
	Raltimore	Ω	8	1	056

NATIONAL FOOTBALL CONFERENCE STANDINGS

NFC	W	L	Т	Pct
* Washington	8	1	0	.889
* Dallas	6	3	0	.667
 * Green Bay 	5	3	1	.611
* Minnesota	5	4	0	.556
* Atlanta	5	4	0	.556
* St. Louis	5	4	0	.556
 * Tampa Bay 	5	4	0	.556
* Detroit	4	5	0	.444
New Orleans	4	5	0	.444
N.Y. Giants	4	5	0	.444
San Francisco	3	6	0	.333
Chicago	3	6	0	.333
Philadelphia	3	6	0	.333
L.A. Rams	2	7	0	.222

^{*} Playoff Participant

1981 SEASON (7-9 REGULAR SEASON, O-O PLAYOFFS) · 3RD PLACE AFC CENTRAL

					TUL	P) 7;	PL	ш	
DATE	OPP	ONEN	г	sco	DRE	W/L		ATT	
	at L.A	. Ram	S	2	7-20	W		3,198	
		eveland	d		9-3	W		9,483	
	MIAN				0-16	L		7,379	
	at NY	Jets INNAT	,		7-33	L W		0,309	
Oct. 4 Oct. 11	SEAT		1		7-10 5-17	W		4,350 2,671	
		w Engl	land		0-38	Ľ		0,474	
		tsburgh			3-26	Ĺ		2,732	
		ncinnat		2	1-34	L		4,736	
Nov. 8	OAKL	AND		17	7-16	W	4	5,519	
		nsas C		10	0-23	L		3,984	
		ORLE	ANS		4-27	L		9,581	
	ATLA		_		7-31	L		0,201	
		ELAN			7-13	W		4,502	
		n Fran SBUR(6-28 1-20	W		5,707 1,056	
					TITAN	S		OPP	
Total First Do	owns				24	1		325	
Rushing					10			138	
Passing					12			162	
Penalty					1		4.0	25	
3rd Dowr		de/Att			69/21		102	2/235	
3rd Dowr		عد / ۸ د			32.			43.4	
4th Dowr 4th Dowr		Je/All							
Possession A					27:5			32:04	
Total Net Yar					451		•	5726	
Avg. Per		е			281.		;	357.9	
Total Pla					94			1084	
Avg. Per					4.			5.3	
Net Yards Ru	ıshin	g			173	4		2411	
Avg. Per		е			108.			150.7	
Total Rus					46			549	
Net Yards Pa					277			3315	
Avg. Per				173.6 207					
Sacked/\ Gross Ya		LOST		40/342 33/239 3119 3554					
Att./Com					۱۱ 441/25		50	2/295	
Completi		rt .		58.5 58.8					
Had Inter					18				
Punts/Avera					7 9/39.		70	/41.9	
Net Punting					79/34.			/33.9	
Penalties/Ya					93/82		9	2/838	
Fumbles/Bal		t			33/2		:	20/13	
Touchdowns	i				3			39	
Rushing					1			16	
Passing Returns					2	2		22 1	
BY PERIODS	;	1	2	3	3	4 (от	PTS	
Oilers Opponents		47 73	66 93	55 105		13 34	0	281 355	
SCORING Fritsch	TD 0	RU 0	PA 0	RT 0	PAT 32/34	FG 15/22	<u>S</u>	<u>TP</u>	
Campbell	10	10	0	0	JZ/J4	13/22	0	60	
Campbell	8	0	8	0			0	48	
Burrough	7	0	7	0			0	42	
Holston	2	0	2	0			0	12	
Armstrong	1	0	1	0			0	6	
Barber	1	0	1	0			0	6	
Carpenter	1	0	1	0			0	6	
Coleman	1	1	0	0			0	6	
Renfro	1	0	1	0			0	6	
Roaches	1	0	0	1			0	6	
Tullis	1	0	0	1			0	6	
Oilers Opponents	34 39	11 16	21 22	2 1	32/34 38/39	15/22 27/42		281 355	
DITENTING			No	Yds	: A\		Lg	TD	
RUSHING Campbell			361	1376			43	10	
Armstrong			31	146			43 18	0	
Coleman			21	91			30	1	
Carpenter			18	74			20	0	
T. Wilson			13	35		.7	7	Ö	
Reaves			6	13		.2	13	0	
Nielsen			6	2		.3	4	0	
Stabler			10	-3			4	0	
Oilers			466	1734			43	11	
Opponents			549	2411			56	16	
D4.000:				_	_				
PASSING		Att	- (Cmp	P	ct	Yards	: Yd	

			4118				
RECEIVING			No	Yds	Avg	Lg	TD
Burrough			40	668	16.7	71t	7
Renfro			39	451	11.6	43	1
Campbell			36	156	4.3	17	0
Casper			33	572	17.3	52t	8
Armstrong			29	278	9.6	48	1
Holston			27	427	15.8	50t	2
Coleman			19	211	11.1	24	0
Barber			13	190	14.6	35	1
			13	80	6.2	33t	1
Carpenter							
T. Wilson			5	33	6.6	11	0
Smith			2	37	18.5	25	0
Brooks LG			3	37	12.3	21	0
Brooks TM			2	16	8.0	16	0
Smith			2	37	18.5	25	0
Oilers			258	3119	12.1	71t	21
Opponents			295	3554	12.0	67t	22
INTERCEPTI	ONS		No	Yds	Avg	Lg	TD
Stemrick			3	94	31.3	38	0
Hartwig			3	78	26.0	36	0
Kay			2	47	23.5	30	0
Perry			2	46	23.0	34	0
Bingham			2	20	10.0	17	0
Reinfeldt			2	18	9.0	16	0
Brazile			2	7	3.5	7	0
			1				
Washington				19	19.0	19	0
J.C. Wilson			1	1	1.0	1	0
Oilers			18	330	18.3	38	0
Opponents			23	289	12.6	49	0
PUNTING	No	Yds	Avg	Net	ТВ	In L	g B
Parsley	79	3137	39.7	34.4	. 3	17 6	2 0
Oilers	79	3137	39.7	34.4	. 3	17 6	2 0
Opponents	70	2935	41.9	33.9	12	17 6	5 1
PUNT RETU	PNS	No	FC	Yds	Avg	Lg	TD
Roaches	1140	39	4	296	7.6	40	0
Tullis		2	0	29	14.5	16	0
Oilers		41	4	325	7.9	40	0
		47	19				0
Opponents		41	19	360	7.7	26	U
KICKOFF RE	TUR	NS	No	Yds	Avg	Lg	TD
Roaches			28	769	27.5	96t	1
Tullis			32	779	24.3	95t	1
T. Wilson			3	41	13.7	23	0
Armstrong			3	36	12.0	18	0
Hunt			3	19	6.3	11	Ō
J.C. Wilson			2	27	13.5	14	0
Riley			1	51	51.0	51	0
Oilers			72	1722	23.9	96t	
Opponents			59	1201	20.4	34	0
FIELD GOAL	S			20-29	30-39	40-49	50+
Fritsch			0/0	3/4	4/4	7/13	1/1

Fritsch: (50G, 41G, 44B) (42G, 27G, 36G) (40G) (38G) (49N, 48G) () (42G) (34G, 42N, 44G) (44N) (23G, 22N) (21G) (49G) () (32G, 41N) () (47N)

3/4

4/5

4/4 7/13

8/11 10/18

1/1

0/0

4/4

Opponents: (35G, 29N, 36G) (36B, 50B, 29G, 41N) (42G, 37G, 47N, 27G) (41G) (45G, 48N, 36N) (41G, 47N) (32N, 21G) (19G, 19G) (51G, 30G) (51N, 29G, 42G, 43G, 47N) (37G, 42G, 38G) (41B, 46G, 42G) (36G, 54N, 46N) (18G, 19G, 47N) () (40G, 37G)

Oilers

Opponents

Baker 10.0, Dorris 5.0, Stensrud 4.0, Kennard 3.5, Bethea 2.0, Brazile 6.0, Washington 2.0, Hunt 1.5, Bingham 1.0, Reinfeldt 1.0, Stringer 1.0, Skaugstad 0.5, Thompson 0.5 Oilers 33.0, Opponents 40.0

TACKLES (Solo-Assists-Total)
Bingham (112-60-172), Hunt (81-46-127), Brazile (72-40-112),
Perry (74-27-101), Kennard (62-29-91), Reinfeldt (49-34-83), Washington (53-21-74), J.C. Wilson (43-19-62), Baker (42-18-60), Dorris (33-27-60), Bethea (29-30-59), Stensrud (28-20-48), Stemrick (34-11-45), Skaugstad (20-18-38), Stringer (15-6-21), Thompson (13-5-18), Hartwig (10-7-17), Kay (13-4-17), Riley (6-8-14), Corker (3-2-5)

Oilers (792-432-1224)

PASSING	Att	Cmp	Pct	Yards	Yds/Att	TD	Int	Lg	Sk/Yds	Rating
Stabler	285	165	57.9	1988	6.98	14	18	71t	29/254	69.5
Nielsen	93	60	64.5	709	7.62	5	3	44	8/61	92.1
J. Reaves	61	31	50.8	379	6.21	2	2	51t	3/27	67.6
Parsley	2	2	100.0	43	21.50	0	0	31	0/0	118.8
Oilers	441	258	58.5	3119	7.07	21	23	71t	40/342	74.4
Opponents	502	295	58.8	3554	7.08	22	18	67t	33/239	80.2

USUAL STARTING LINEUP OFFENSE

WR	Ken Burrough (00)
LT	Leon Gray (74)
LG	John Schuhmacher (68)
С	David Carter (58)
RG	Ed Fisher (60)
RT	Morris Towns (76)

ΤE Mike Barber (86) Dave Casper (87) Mike Renfro (82) WR Mike Holston (84) QB Ken Stabler (12)

RB Earl Campbell (34) Tim Wilson (45) FB

DEFENSE

Andy Dorris (69) LE Ken Kennard (71) NT RE Elvin Bethea (65) OLB ILB Ted Washington (59) Gregg Bingham (54) Daryl Hunt (50) OLB Robert Brazile (52) J.C. Wilson (33) Greg Stemrick (27) LCB RCB Vernon Perry (32)

SPECIALISTS

FS

Toni Fritsch (16) Cliff Parsley (18)

Mike Reinfeldt (37)

ADDITIONAL PRO BOWL

Carl Roaches

Pro Bowl

AFC EAST

NEC EAST

GM: Ladd Herzeg; Head Coach: Ed Biles Asst. Coaches: Jim Shofner (off. coord.), Dick Nolan (def. coord.), Andy Bourgeois (WR), Ray Callahan (OL), Joe Galat (DL), Bob Gambold (DB), Elijah Pitts (off. backs), Dick Selcer (LB)

AMERICAN FOOTBALL CONFERENCE STANDINGS

Pct

Miami	11	4	1	.719
* N.Y. Jets	10	5	1	.656
* Buffalo	10	6	0	.625
Baltimore	2	14	0	.125
New England	2	14	0	.125
AFC CENTRAL	W	L	Т	Pct
Cincinnati	12	4	0	.750
Pittsburgh	8	8	0	.500
Houston	7	9	0	.438
Cleveland	5	11	0	.313
AFC WEST	W	L	Т	Pct
San Diego	10	6	0	.625
Denver	10	6	0	.625
Kansas City	9	7	0	.563
Oakland	7	9	0	.438
Seattle	6	10	0	.375

NATIONAL FOOTBALL CONFERENCE STANDINGS

NFC EAST	VV	L		PCt
Dallas	12	4	0	.750
 * Philadelphia 	10	6	0	.625
* N.Y. Giants	9	7	0	.563
Washington	8	8	0	.500
St. Louis	7	9	0	.438
NFC CENTRAL	W	L	Т	Pct
Tampa Bay	9	7	0	.563
Detroit	8	8	0	.500
Green Bay	8	8	0	.500
Minnesota	7	9	0	.438
Chicago	6	10	0	.375
NFC WEST	W	L	Т	Pct
San Francisco	10	6	0	.625
Atlanta	7	9	0	.438
Los Angeles	6	10	0	.375
Now Orloans	1	12	Λ	250

^{*} Wild Card for Playoffs

1980 SEASON (II-5 REGULAR SEASON, O-1 PLAYOFFS) · IST PLACE AFC CENTRAL (TIED)

DATE	OPPONEN	Т	SCO	RE	W/L	ATT	RECEIVING	No	Yds	Avg	Lg	TD
Sep. 7	at Pittsburg			-31	L	54.386	Barber	59	712	12.1	79t	5
Sep. 15	at Clevelan			6-7	W	80,243	Carpenter	43	346	8.0	25	Ō
Sep. 21	BALTIMOR			-16	W	47,878	Renfro	35	459	13.1	42	1
Sep. 28	at Cincinna			-10	W	50,413	Casper LG	56	796	14.2	43	4
Oct. 5	SEATTLE			-26	ï	46,860	Casper TM	34	526	15.5	43	3
Oct. 12	at Kansas (~:+.,		-20 -21	Ĺ	75,048	Johnson	31	343	11.1	57t	2
Oct. 12	TAMPA BA			-14	W		T. Wilson	30	170	5.7	13	1
					W	48,167	Caster					
Oct. 26	CINCINNA	11		3-3		49,189		27	341	12.6	68t	3
Nov. 2	at Denver			-16	W	74,717	Coleman	16	168	10.5	27	0
Nov. 10	NEW ENGL	LAND		-34	W	51,524	Campbell	11	47	4.3	10	0
Nov. 16	at Chicago		10	0-6	W	59,390	Burrough	4	91	22.8	54	0
Nov. 23	at NY Jets		28-	-31*	L	52,358	Groth	4	47	11.8	18	0
Nov. 30	CLEVELAN	ID.	14-	-17	L	61,514	Smith	2	21	10.5	13	0
Dec. 4	PITTSBUR	GH		6-0	W	53,960	Oilers	296	3271	11.1	79t	15
Dec. 14	at Green Ba			2-3	W	53,201	Opponents	246	3053	12.4	50t	16
Dec. 21	MINNESOT	,		-16	W	51,064	Оррононио		0000			
Dec. 28	at Oakland			-27	L	52,762	INTERCEPTIONS	No	Yds	Avg	Lg	TD
* Overtime	at Oakland		,	-21	_	32,702	Tatum	7	100	14.3	35	0
Overtime			-	TANS		OPP	Perry	5	85	17.0	42	0
Total First D				329		259	Reinfeldt	4	36	9.0	23	0
						94	Stemrick	4	25		23 15	0
Rushing				155						6.3		
Passing				152		147	Brazile	2	38	19.0	33	0
Penalty				22		18	J. Wilson	2	26	13.0	26	0
	vn: Made/Att			92/211		76/211	Henderson LG	1	3	3.0	3	0
3rd Dov				43.6		36.0	Henderson TM	1	3	3.0	3	0
4th Dow	vn: Made/Att						Hartwig	1_	0	0.0	0	0
4th Dow	vn Pct.						Oilers	26	313	12.0	42	0
Possession	Avg.			33:16		26:44	Opponents	28	424	15.1	82t	2
Total Net Ya	ards			5642		4612						
	r Game			352.6		288.3	PUNTING No	Yds Av	g Ne	t TB	In L	g B
Total Pla				1063		932		727 40.			19 5	
Avg. Pe				5.3		4.9	Marcol LG 1	33 33.				3 0
Net Yards R				2635		1811		2727 40.				7 0
				164.7		113.2		3127 40. 3193 40.			15 5	
Avg. Pe							Opponents 78 3	,,,,, 40.	J 34.	_ /	10 5	. 0
Total Ru				573		444						
Net Yards P				3007		2801	PUNT RETURNS No		Yds	Avg	Lg	TD
	r Game			187.9		175.1	Roaches 47		384	8.2	68	0
	/Yards Lost			27/264		34/252	Groth 1		0	0.0	0	0
Gross Y	′ards			3271		3053	Bingham 0				0	0
Att./Con	np.		4	63/296		454/246	Oilers 48	8	384	8.0	68	0
Comple	tion Pct.			63.9		54.2	Opponents 40	9	394	9.9	50	0
Had Inte	ercepted			28		26						
Punts/Avera			6	67/40.7		78/40.9	KICKOFF RETURNS	No	Yds	Avg	Lg	TD
Net Punting				67/32.4		78/34.2	Roaches	37	746	20.2	46	0
Penalties/Ya				01/838		101/758	Groth	12	216	18.0	27	0
Fumbles/Ba				33/19		22/13	Barber	1	12	12.0	12	0
Touchdown				34		27	Carpenter	1	7	7.0	7	0
Rushing				18		8	Bingham	1	0	0.0	0	0
											-	
Passing				15		16	Smith	1	0	0.0	0	0
Returns	3			1		3	Oilers	53	981	18.5	46	0
		_	_				Oilers Opponents	53 68	981 1265	18.5 18.6	46 63	
BY PERIOD	S 1	2	3	4		PTS	Opponents	68	1265	18.6	63	0
BY PERIOD Oilers	S 1 25	83	83	4 105		PTS 295	Opponents FIELD GOALS	68 1-19	1265 20-29	18.6 30-39	63 40-49	0 0 50+
BY PERIOD	S 1			4		PTS 295	Opponents FIELD GOALS Fritsch	68 1-19 1/1	1265 20-29 7/9	18.6 30-39 7/8	40-49 4/6	0 0 50+ 0/0
BY PERIOD Oilers Opponents	25 63	83 85	83 34	105 66	3	PTS 295 251	Opponents FIELD GOALS Fritsch Marcol LG	1-19 1/1 0/0	1265 20-29 7/9 1/1	18.6 30-39 7/8 0/1	40-49 4/6 2/2	0 0 50+ 0/0 0/0
BY PERIOD Oilers Opponents SCORING	25 63 TD RU	83 85 PA	83 34 RT	4 105 66 PAT	6 3 FG	PTS 295 251 S TP	Opponents FIELD GOALS Fritsch Marcol LG Marcol TM	1-19 1/1 0/0 0/0	20-29 7/9 1/1 1/1	18.6 30-39 7/8 0/1 0/0	40-49 4/6 2/2 0/0	0 0 50+ 0/0 0/0 0/0
BY PERIOD Oilers Opponents SCORING Fritsch	25 63 TD RU	83 85 PA 0	83 34 RT	105 66	3	PTS 295 251 S TP 0 83	Opponents FIELD GOALS Fritsch Marcol LG Marcol TM Oilers	1-19 1/1 0/0 0/0 1/1	1265 20-29 7/9 1/1 1/1 8/10	18.6 30-39 7/8 0/1 0/0 7/8	40-49 4/6 2/2 0/0 4/6	0 0 50+ 0/0 0/0 0/0 0/0
BY PERIOD Oilers Opponents SCORING Fritsch Campbell	25 63 TD RU 0 0 13 13	83 85 PA 0 0	83 34 RT 0 2	4 105 66 PAT	6 3 FG	PTS 295 251 S TP 0 83 0 78	Opponents FIELD GOALS Fritsch Marcol LG Marcol TM	1-19 1/1 0/0 0/0	20-29 7/9 1/1 1/1	18.6 30-39 7/8 0/1 0/0	40-49 4/6 2/2 0/0	0 0 50+ 0/0 0/0 0/0
BY PERIOD Oilers Opponents SCORING Fritsch Campbell Barber	25 63 TD RU 0 0 13 13 5 0	83 85 PA 0 0 5	83 34 RT 0 2 0	4 105 66 PAT	6 3 FG	PTS 295 251 S TP 0 83 0 78 0 30	Opponents FIELD GOALS Fritsch Marcol LG Marcol TM Oilers Opponents	1-19 1/1 0/0 0/0 1/1 0/0	1265 20-29 7/9 1/1 1/1 8/10 12/12	18.6 30-39 7/8 0/1 0/0 7/8 5/7	40-49 4/6 2/2 0/0 4/6 3/7	0 0 50+ 0/0 0/0 0/0 0/0 1/3
BY PERIOD Oilers Opponents SCORING Fritsch Campbell	25 63 TD RU 0 0 13 13	83 85 PA 0 0	83 34 RT 0 2	4 105 66 PAT	6 3 FG	PTS 295 251 S TP 0 83 0 78	Opponents FIELD GOALS Fritsch Marcol LG Marcol TM Oilers	1-19 1/1 0/0 0/0 1/1 0/0	1265 20-29 7/9 1/1 1/1 8/10 12/12	18.6 30-39 7/8 0/1 0/0 7/8 5/7	40-49 4/6 2/2 0/0 4/6 3/7	0 0 50+ 0/0 0/0 0/0 0/0 1/3
BY PERIOD Oilers Opponents SCORING Fritsch Campbell Barber	25 63 TD RU 0 0 13 13 5 0	83 85 PA 0 0 5	83 34 RT 0 2 0	4 105 66 PAT	6 3 FG	PTS 295 251 S TP 0 83 0 78 0 30	Opponents FIELD GOALS Fritsch Marcol LG Marcol TM Oilers Opponents	1-19 1/1 0/0 0/0 1/1 0/0 29G, 17G)	7/9 1/1 1/1 8/10 12/12 () (27G	18.6 30-39 7/8 0/1 0/0 7/8 5/7 , 29G) (40-49 4/6 2/2 0/0 4/6 3/7) (41G, 46	0 0 50+ 0/0 0/0 0/0 0/0 1/3
BY PERIOD Oilers Opponents SCORING Fritsch Campbell Barber Casper LG	25 63 TD RU 0 0 13 13 5 0 4 0	83 85 PA 0 0 5 4	83 34 RT 0 2 0 0 0 0	4 105 66 PAT	6 3 FG	PTS 295 251 S TP 0 83 0 78 0 30 0 24 0 18 0 23	Opponents FIELD GOALS Fritsch Marcol LG Marcol TM Oilers Opponents Fritsch: (31G) (25G,	68 1-19 1/1 0/0 0/0 1/1 0/0 29G, 17G) 4, 46G, 300	1265 20-29 7/9 1/1 1/1 8/10 12/12 () (27G G) () (45	18.6 30-39 7/8 0/1 0/0 7/8 5/7 , 29G) (40-49 4/6 2/2 0/0 4/6 3/7) (41G, 46	0 0 50+ 0/0 0/0 0/0 0/0 1/3
BY PERIOD Oilers Opponents SCORING Fritsch Campbell Barber Casper LG Caster TM	25 63 TD RU 0 0 13 13 5 0 4 0 3 0	83 85 PA 0 0 5 4 3	83 34 RT 0 2 0 0 0 0	4 105 66 PAT 26/27	FG 19/24	PTS 295 251 S TP 0 83 0 78 0 30 0 24 0 18	Opponents FIELD GOALS Fritsch Marcol LG Marcol TM Oilers Opponents Fritsch: (31G) (25G, (21G, 33G, 49N) (33G	1-19 1/1 0/0 0/0 1/1 0/0 29G, 17G) 3, 46G, 30C 33G, 31G, 4	20-29 7/9 1/1 1/1 8/10 12/12 () (27G 6) () (45 48B)	18.6 30-39 7/8 0/1 0/0 7/8 5/7 , 29G) (G) (29N	40-49 4/6 2/2 0/0 4/6 3/7) (41G, 46	0 0 50+ 0/0 0/0 0/0 0/0 1/3
BY PERIOD Oilers Opponents SCORING Fritsch Campbell Barber Casper LG Caster TM Marcol LG	25 63 TD RU 0 0 13 13 5 0 4 0 3 0 1 0	83 85 PA 0 0 5 4 3 0	83 34 RT 0 2 0 0 0 0 1 1	4 105 66 PAT 26/27	FG 19/24	PTS 295 251 S TP 0 83 0 78 0 30 0 24 0 18 0 23	Opponents FIELD GOALS Fritsch Marcol LG Marcol TM Oilers Opponents Fritsch: (31G) (25G, (21G, 33G, 49N) (33G (38N) (37G, 33G) () (2	1-19 1/1 0/0 0/0 1/1 0/0 29G, 17G) 1, 46G, 30G (3G, 31G, 4 () () () () ()	20-29 7/9 1/1 1/1 8/10 12/12 () (27G G) () (45 48B) () () () ()	18.6 30-39 7/8 0/1 0/0 7/8 5/7 , 29G) (G) (29N 27G) ()	40-49 4/6 2/2 0/0 4/6 3/7) (41G, 46 , 29G) (29	0 0 0 50+ 0/0 0/0 0/0 0/0 1/3
BY PERIOD Oilers Opponents SCORING Fritsch Campbell Barber Casper LG Caster TM Marcol LG Marcol TM	1 25 63 TD RU 0 0 0 13 13 13 0 1 0 0 0 0 0 0 0 0 0 0	83 85 PA 0 0 5 4 3 0 0 0	83 34 RT 0 2 0 0 0 0 0 1 1	4 105 66 PAT 26/27	FG 19/24	PTS 295 251 S TP 0 83 0 78 0 30 0 24 0 18 0 23 0 4	Opponents FIELD GOALS	1-19 1/1 0/0 0/0 1/1 0/0 29G, 17G) 3, 46G, 30G, 3G, 31G, 4 () () () () () G) () (30G,	20-29 7/9 1/1 1/1 8/10 12/12 () (27G G) () (45 48B) () () () () (2 23G, 2	18.6 30-39 7/8 0/1 0/0 7/8 5/7 , 29G) (G) (29N 27G) () 9G) (260	40-49 4/6 2/2 0/0 4/6 3/7) (41G, 46 , 29G) (29	0 0 0 50+ 0/0 0/0 0/0 0/0 1/3 6G) 9N)
BY PERIOD Oilers Opponents SCORING Fritsch Campbell Barber Casper LG Caster TM Marcol LG Marcol TM Carpenter Caster	ES 1 25 63 TD RU 0 0 0 13 13 5 0 4 0 3 0 0 1 0 0 0 0 0 0 0 0 0 0 0 0 0 0 0	83 85 PA 0 0 5 4 3 0 0 0 3	83 34 RT 0 2 0 0 0 0 0 1 1 1	4 105 66 PAT 26/27	FG 19/24	PTS 295 251 S TP 0 83 0 78 0 30 0 24 0 18 0 23 0 4 0 18 0 18 0 18 0 18 0 18 0 18	Opponents FIELD GOALS Fritsch Marcol LG Marcol TM Oilers Opponents Fritsch: (31G) (25G, (21G, 33G, 49N) (33G (38N) (37G, 33G) () (2 Marcol: () () () () () () Opponents: (49N, 2750G, 44G, 40N) (53N)	68 1-19 1/1 0/0 0/0 1/1 0/0 29G, 17G) 4, 46G, 30C 33G, 31G, 4 () () () () () () () () () () () () (23G, 4	20-29 7/9 1/1 1/1 8/10 12/12 () (27G 6) () (45 48B) () () () (3 23G, 2 3N) (45	18.6 30-39 7/8 0/1 0/0 7/8 5/7 , 29G) ((G) (29N 27G) () 9G) (26G 3, 20G,	40-49 4/6 2/2 0/0 4/6 3/7) (41G, 46 , 29G) (28 G) (32G, 32 28G) (260	0 0 0 50+ 0/0 0/0 0/0 0/0 1/3 6G) 9N)
BY PERIOD Oilers Opponents SCORING Fritsch Campbell Barber Casper LG Caster TIM Marcol LG Marcol TIM Carpenter Caster Johnson	1 25 63 TD RU 0 0 0 13 13 5 0 4 0 0 3 0 1 0 0 0 0 3 3 3 3 3 3 3 0 2 0 0	83 85 PA 0 0 5 4 3 0 0 0 3 2	83 34 RT 0 2 0 0 0 0 0 1 1 1	4 105 66 PAT 26/27	FG 19/24	PTS 295 251 S TP 0 83 0 78 0 30 0 24 0 18 0 23 0 4 0 18 0 18 0 18 0 12	Opponents FIELD GOALS Fritsch Marcol LG Marcol TM Oilers Opponents Fritsch: (31G) (25G, (21G, 33G, 49N) (33G (38N) (37G, 33G) () (2 Marcol: () () () () () () Opponents: (49N, 276, 50G, 44G, 40N) (53N) () (234, 40N) (53N) () (235, 44G, 40N) (53N) () (236, 44G, 44G, 44G, 44G, 44G, 44G, 44G, 44	68 1-19 1/1 0/0 0/0 1/1 0/0 29G, 17G) , 46G, 30C 3G, 31G, 4 () () () () () () G) () () (30G, 4 3G, 43N) (4	20-29 7/9 1/1 1/1 8/10 12/12 () (27GG) () (4548B) () () () () (3, 23G, 23N) (45645G, 20645G)	18.6 30-39 7/8 0/1 0/0 7/8 5/7 , 29G) ((G) (29N 27G) () 9G) (26G 3, 20G, 3, 28G)	63 40-49 4/6 2/2 0/0 4/6 3/7) (41G, 46 , 29G) (28 G) (32G, 3 28G) (26((26G, 44)	0 0 0 50+ 0/0 0/0 0/0 1/3 6G) 9N)
BY PERIOD Oilers Opponents SCORING Fritsch Campbell Barber Casper LG Caster TM Marcol LG Marcol TM Carpenter Caster Johnson T. Wilson	ES 1 25 63 TD RU 0 0 0 13 13 5 0 4 0 3 3 0 1 0 0 0 3 3 3 3 3 3 0 0 2 0 1	83 85 PA 0 0 5 4 3 0 0 0 3 2 1	83 34 RT 0 2 0 0 0 0 0 0 0 0 0 0 0 0 0 0 0 0 0	4 105 66 PAT 26/27	FG 19/24	PTS 295 251 S TP 0 83 0 78 0 30 0 24 0 18 0 12 0 12 0 12	Opponents FIELD GOALS Fritsch Marcol LG Marcol TM Oilers Opponents Fritsch: (31G) (25G, (21G, 33G, 49N) (33G (38N) (37G, 33G) () (2 Marcol: () () () () () () Opponents: (49N, 2750G, 44G, 40N) (53N)	68 1-19 1/1 0/0 0/0 1/1 0/0 29G, 17G) , 46G, 30C 3G, 31G, 4 () () () () () () G) () () (30G, 4 3G, 43N) (4	20-29 7/9 1/1 1/1 8/10 12/12 () (27GG) () (4548B) () () () () (3, 23G, 23N) (45645G, 20645G)	18.6 30-39 7/8 0/1 0/0 7/8 5/7 , 29G) ((G) (29N 27G) () 9G) (26G 3, 20G, 3, 28G)	63 40-49 4/6 2/2 0/0 4/6 3/7) (41G, 46 , 29G) (28 G) (32G, 3 28G) (26((26G, 44)	0 0 0 50+ 0/0 0/0 0/0 1/3 6G) 9N)
BY PERIOD Oilers Opponents SCORING Fritsch Campbell Barber Casper LG Caster TM Marcol LG Marcol TM Carpenter Caster Johnson T. Wilson Coleman	ES 1 25 63 TD RU 0 0 13 13 5 0 4 0 3 0 1 0 0 0 3 3 3 3 3 0 2 0 2 1 1 1	83 85 PA 0 0 5 4 3 0 0 0 3 2 1 0	83 34 RT 0 2 0 0 0 0 0 1 1 1 0 0 0 0 0 0	4 105 66 PAT 26/27	FG 19/24	PTS 295 251 S TP 0 83 0 78 0 30 0 24 0 18 0 23 0 4 0 18 0 12 0 12 0 12 0 6	Opponents FIELD GOALS Fritsch Marcol LG Marcol TM Oilers Opponents Fritsch: (31G) (25G, (21G, 33G, 49N) (33G (38N) (37G, 33G) () (2 Marcol: () () () () () () () () () () () () ()	68 1-19 1/1 0/0 0/0 1/1 0/0 29G, 17G) , 46G, 30C 3G, 31G, 4 () () () () () () G) () () (30G, 4 3G, 43N) (4	20-29 7/9 1/1 1/1 8/10 12/12 () (27GG) () (4548B) () () () () (3, 23G, 23N) (45645G, 20645G)	18.6 30-39 7/8 0/1 0/0 7/8 5/7 , 29G) ((G) (29N 27G) () 9G) (26G 3, 20G, 3, 28G)	63 40-49 4/6 2/2 0/0 4/6 3/7) (41G, 46 , 29G) (28 G) (32G, 3 28G) (26((26G, 44)	0 0 0 50+ 0/0 0/0 0/0 1/3 6G) 9N)
BY PERIOD Oilers Opponents SCORING Fritsch Campbell Barber Casper LG Caster TM Marcol LG Marcol TM Carpenter Caster Johnson T. Wilson Coleman Corker	ES 1 25 63 TD RU 0 0 13 13 5 0 4 0 3 0 1 0 0 0 3 3 3 0 2 0 2 1 1 1 1 1	83 85 PA 0 0 5 4 3 0 0 0 0 3 2 1 0 0	83 34 RT 0 2 0 0 0 0 0 0 0 0 0 0 0 0 0 0 0 0 0 0	4 105 66 PAT 26/27	FG 19/24	PTS 295 295 3 0 78 0 30 0 78 0 30 0 24 0 18 0 23 0 4 0 18 0 18 0 12 0 12 0 6 0 6	Opponents FIELD GOALS Fritsch Marcol LG Marcol TM Oilers Opponents Fritsch: (31G) (25G, (21G, 33G, 49N) (33G (38N) (37G, 33G) () (2 Marcol: 0) () () () () Opponents: (49N, 276 50G, 44G, 40N) (53N) (44G, 40N) (53N) (123 32B) (27G, 22G) (36N) SACKS	68 1-19 1/1 0/0 0/0 1/1 1/1 0/0 29G, 17G) , 46G, 30G 33G, 31G, 4 () () () () () () () () (30G, 4) 36G, 43N) (4, 38G) (50	20-29 7/9 1/1 8/10 12/12 (() (27GG) () (4548B) (() () () () (2, 23G, 23N) (4545G, 200N, 25G)	18.6 30-39 7/8 0/1 10/0 7/8 5/7 , 29G) ((G) (29N 27G) () 9G) (26G G, 20G, G, 28G) (42N) (3	63 40-49 4/6 2/2 0/0 4/6 3/7) (41G, 46 , 29G) (25 G) (32G, 5 28G) (26G, 444 28G) (38G	0 0 0 50+ 0/0 0/0 0/0 1/3 6G) 9N)
BY PERIOD Oilers Opponents SCORING Fritsch Campbell Barber Casper LG Caster TM Marcol LG Marcol TM Carpenter Caster Johnson T. Wilson Coleman Corker Renfro	25	83 85 PA 0 0 5 4 3 0 0 0 3 2 1 0 0	83 34 RT 0 2 0 0 0 0 0 0 0 0 0 0 0 0 0 0 0 0 0 0	4 105 66 PAT 26/27 18/10 1/3	FG 19/24 3/4 1/1	PTS 295 251 S TP 0 83 0 78 0 30 0 24 0 18 0 23 0 4 0 18 0 12 0 12 0 6 0 6	Pritsch: (31G) (25G, (21G, 33G, 49N) (33G (38N) (37G, 33G) () (2 Opponents: (49N, 276, 50G, 44G, 40N) (53N) () (232B) (27G, 22G) (36N) (38C) (38N) (37G, 33G) () (38N) (37G, 33G) () (38N) (37G, 33G) () (38N) (37G, 37G, 37G) (36N) (37G, 37G, 37G) (36N) (37G, 37G, 37G) (36N) (37G, 37G, 37G) (37G, 37G, 37G) (37G, 37G, 37G, 37G, 37G, 37G, 37G, 37G,	68 1-19 1/1 0/0 0/0 1/1 0/0 1/1 0/0 29G, 17G), 46G, 30C, 31G, 4 0 (0 0) () (30G, 4) 0 () (23G, 4) 3G, 43N) (4, 38G) (50	1265 20-29 7/9 1/1 1/1 8/10 12/12 () (27G 3) () (45 48B) () () () (2 ,23G, 2 ,23G, 2 ,33N) (45 45G, 20 N, 25G)	18.6 30-39 7/8 0/1 0/0 7/8 5/7 , 29G) ((G) (29N 27G) () 9G) (26G G, 20G, G, 28G) (42N) (3	63 40-49 4/6 2/2 0/0 4/6 3/7) (41G, 46 , 29G) (25 G) (32G, 5 28G) (26G, 444 28G) (38G	0 0 0 50+ 0/0 0/0 0/0 1/3 6G) 9N)
BY PERIOD Oilers Opponents SCORING Fritsch Campbell Barber Casper LG Caster TM Marcol LG Marcol TM Carpenter Caster Johnson T. Wilson Coleman Corker Renfro Thompson	TD RU 0 0 0 13 13 5 0 4 0 0 3 0 0 1 0 0 3 3 0 1 0 0 2 1 1 1 1 1 0 0 0 0 0	83 85 PA 0 0 5 4 3 0 0 0 3 2 1 0 0 0 1 0 0	83 34 RT 0 2 0 0 0 0 0 1 1 1 0 0 0 0 0 0 0 0 0 0 0 0	4/4 105 66 PAT 26/27 18/10 1/3	FG 19/24 3/4 1/1	PTS 295 251 S TP 0 83 0 78 0 30 0 24 0 18 0 23 0 4 0 18 0 12 0 6 0 6 0 6 0 4	Opponents FIELD GOALS	68 1-19 1/1 0/0 0/0 1/1 0/0 29G, 17G) , 46G, 30C 3G, 31G, 4 0 () 0 () 0 () 0 G) () (30G, 4 3G, 43N) (4 , 38G) (50	1265 20-29 7/9 1/1 1/1 8/10 12/12 () (27G 3) () (45 48B) () () () (2 ,23G, 2 ,23G, 2 ,33N) (45 45G, 20 N, 25G)	18.6 30-39 7/8 0/1 0/0 7/8 5/7 , 29G) ((G) (29N 27G) () 9G) (26G G, 20G, G, 28G) (42N) (3	63 40-49 4/6 2/2 0/0 4/6 3/7) (41G, 46 , 29G) (25 G) (32G, 5 28G) (26G, 444 28G) (38G	0 0 0 50+ 0/0 0/0 0/0 1/3 6G) 9N)
BY PERIOD Oilers Opponents SCORING Fritsch Campbell Barber Casper LG Caster TM Marcol LG Marcol TM Carpenter Caster Johnson T. Wilson Coleman Corker Renfro Thompson Oilers	TD RU 0 0 0 13 13 5 0 4 0 0 3 0 0 1 0 0 3 0 0 1 1 0 0 0 0 2 1 1 1 1 0 0 0 0 34 18	83 85 PA 0 0 5 4 3 0 0 0 3 2 1 0 0 1 0 0 1 1 0 0 1 1 1 1 1 1 1 1 1	83 34 RT 0 2 0 0 0 0 0 0 0 0 0 0 0 0 0 0 0 0 0 0	4/4 105 66 PAT 26/27 18/10 1/3	FG 19/24 3/4 1/1 0/0 20/25	PTS 295 295 3 27 5 27 0 83 0 78 0 30 0 24 0 18 0 18 0 18 0 18 0 12 0 12 0 6 0 6 0 6 0 4 0 295	Pritsch: (31G) (25G, (21G, 33G, 49N) (33G (38N) (37G, 33G) () (2 Opponents: (49N, 276, 50G, 44G, 40N) (53N) () (232B) (27G, 22G) (36N) (38C) (38N) (37G, 33G) () (38N) (37G, 33G) () (38N) (37G, 33G) () (38N) (37G, 37G, 37G) (36N) (37G, 37G, 37G) (36N) (37G, 37G, 37G) (36N) (37G, 37G, 37G) (37G, 37G, 37G) (37G, 37G, 37G, 37G, 37G, 37G, 37G, 37G,	68 1-19 1/1 0/0 0/0 1/1 0/0 29G, 17G) , 46G, 30C 3G, 31G, 4 0 () 0 () 0 () 0 G) () (30G, 4 3G, 43N) (4 , 38G) (50	1265 20-29 7/9 1/1 1/1 8/10 12/12 () (27G 3) () (45 48B) () () () (2 ,23G, 2 ,23G, 2 ,33N) (45 45G, 20 N, 25G)	18.6 30-39 7/8 0/1 0/0 7/8 5/7 , 29G) ((G) (29N 27G) () 9G) (26G G, 20G, G, 28G) (42N) (3	63 40-49 4/6 2/2 0/0 4/6 3/7) (41G, 46 , 29G) (25 G) (32G, 5 28G) (26G, 444 28G) (38G	0 0 0 50+ 0/0 0/0 0/0 1/3 6G) 9N)
BY PERIOD Oilers Opponents SCORING Fritsch Campbell Barber Casper LG Caster TM Marcol LG Marcol TM Carpenter Caster Johnson T. Wilson Coleman Corker Renfro Thompson	TD RU 0 0 0 13 13 5 0 4 0 0 3 0 0 1 0 0 3 0 0 1 1 0 0 0 0 2 1 1 1 1 0 0 0 0 34 18	83 85 PA 0 0 5 4 3 0 0 0 3 2 1 0 0 0 1 0 0	83 34 RT 0 2 0 0 0 0 0 0 0 0 0 0 0 0 0 0 0 0 0 0	4/4 105 66 PAT 26/27 18/10 1/3	FG 19/24 3/4 1/1	PTS 295 251 S TP 0 83 0 78 0 30 0 24 0 18 0 23 0 4 0 18 0 12 0 6 0 6 0 6 0 4	Opponents FIELD GOALS Fritsch Marcol LG Marcol TM Oilers Opponents Fritsch: (31G) (25G, (21G, 33G, 49N) (33G (38N) (37G, 33G) () (2 Marcol: () () () () () Opponents: (49N, 27, 50G, 44G, 40N) (53N) () (23 32B) (27G, 22G) (36N SACKS Stensrud 7.0, Baker 6. 2.0, Bingham 1.0, Hen Oilers 34.0, Opponents	1-19 1/1 0/0 0/0 1/1 0/0 1/1 0/0 29G, 17G), 46G, 30C, 33G, 31G, 4 0 (0 (0 3G, 43N) (6 , 38G, 43N) (6 , 38G, 43N) (6 , 38G, 43N) (6 , 38G) (50	1265 20-29 7/9 1/1 1/1 8/10 12/12 () (27G 6) () (45 48B) () () () () (; 23G, 2 3N) (45d 45G, 20d N, 25G) 6.5, Wa 0), Kenna	18.6 30-39 7/8 0/1 0/0 7/8 5/7 , 29G) ((G) (29N 27G) () 9G) (26G G, 20G, G, 28G) (42N) (3	63 40-49 4/6 2/2 0/0 4/6 3/7) (41G, 46 , 29G) (25 G) (32G, 5 28G) (26G, 444 28G) (38G	0 0 0 50+ 0/0 0/0 0/0 1/3 6G) 9N)
BY PERIOD Oilers Opponents SCORING Fritsch Campbell Barber Casper LG Caster TM Marcol LG Marcol TM Carpenter Caster Johnson T. Wilson Coleman Corker Renfro Thompson Oilers Opponents	TD RU 0 0 0 13 13 5 0 4 0 0 3 0 0 1 0 0 3 0 0 1 1 0 0 0 0 2 1 1 1 1 0 0 0 0 34 18	83 85 PA 0 0 5 4 3 0 0 0 3 2 1 0 0 1 1 1 1 1 1 1 1 1 1 1 1 1 1 1 1	83 34 RT 0 2 0 0 0 0 0 0 0 0 0 0 0 0 0 0 0 0 0 0	4/4 105 66 PAT 26/27 18/10 1/3 4/4 31/34 26/27	3/4 19/24 3/4 1/1 0/0 20/25 21/29	PTS 295 251 S TP 0 83 0 78 0 30 0 24 0 18 0 12 0 12 0 12 0 6 0 6 0 4 0 295 0 251	Opponents FIELD GOALS	68 1-19 1/1 0/0 0/0 1/1 0/0 29G, 17G), 46G, 30C 3G, 31G, 4 0() 0() 0() 0() 0() 0() 0() 0() 0() 0()	1265 20-29 7/9 1/1 1/1 8/10 12/12 () (27G G) () (45 48B) () () () () (; 23G, 2 33N) (45 45G, 20 N, 25G) 6.5, Wa o), Kenna	18.6 30-39 7/8 0/1 0/0 7/8 5/7 , 29G) ((G) (29N 27G) () 9G) (26G 3G, 20G, 3G, 20G, 3G, 20G, (42N) (3G) (42N) (3G) shingtor and 0.5	63 40-49 4/6 2/2 0/0 4/6 3/7) (41G, 44 , 29G) (25 G) (32G, 3 28G) (26G, 44) (26G, 44) 28G) (38G	0 0 0 50+ 0/0 0/0 0/0 1/3 6G) 9N)
BY PERIOD Oilers Opponents SCORING Fritsch Campbell Barber Casper LG Caster TM Marcol LG Marcol TM Carpenter Caster Johnson T. Wilson Coleman Corker Renfro Thompson Oilers Opponents RUSHING	TD RU 0 0 0 13 13 5 0 4 0 0 3 0 0 1 0 0 3 0 0 1 1 0 0 0 0 2 1 1 1 1 0 0 0 0 34 18	83 85 PA 0 0 5 4 4 3 0 0 0 0 3 2 2 1 1 0 0 1 1 0 0 1 1 0 0 1 0 0 1 0 0 1 0 0 0 0 0 1 0	83 34 RT 0 2 0 0 0 0 0 0 0 0 0 0 0 0 0 0 1 1 1 0 0 0 0	4/4 1055 666 PAT 226/27 18/10 1/3 4/4 31/34 26/27 Avg	3/4 1/1 3/4 1/1 0/0 20/25 21/29	PTS 295 251 S TP 0 83 0 78 0 30 0 24 0 18 0 12 0 12 0 6 0 6 0 6 0 6 0 6 0 4 0 295 0 251	Opponents FIELD GOALS Fritsch Marcol LG Marcol TM Oilers Opponents Fritsch: (31G) (25G, (21G, 33G, 49N) (33G (38N) (37G, 33G) () (2 Marcol: () () () () () () () () () () () () ()	68 1-19 1/1 0/0 0/0 1/1 1/1 0/0 29G, 17G), 46G, 30C 33G, 31G, , 46G, 30C (0 (0 (0 (0 (3 G) 4 (3 G) 5 (3 G) 6	1265 20-29 7/9 1/1 1/1 8/10 12/12 () (27G 3) () (45 48B) () () () () (2 ,23G, 2 3N) (45 45G, 20 N, 25G) 6.5, Wa 0), Kenna	18.6 30-39 7/8 0/1 0/0 7/8 5/7 , 29G) ((G) (29N 27G) () 9G) (26G, 20G, 3, 28G) (42N) (3 shingtor ard 0.5	63 40-49 4/6 2/2 0/0 4/6 3/7) (41G, 46 , 29G) (25 G) (32G, 32 28G) (26G, 444 28G) (38G	0 0 0 50+ 0/0 0/0 0/0 0/0 1/3 6G) NN) 33G, G, G, G, S,
BY PERIOD Oilers Opponents SCORING Fritsch Campbell Barber Casper LG Caster TM Marcol LG Marcol TM Carpenter Caster Johnson T. Wilson Coleman Corker Renfro Thompson Oilers Opponents RUSHING Campbell	TD RU 0 0 0 13 13 5 0 4 0 0 3 0 0 1 0 0 3 0 0 1 1 0 0 0 0 2 1 1 1 1 0 0 0 0 34 18	83 85 PA 0 0 5 4 3 0 0 0 0 3 2 1 1 0 0 1 1 1 1 1 1 1 1 1 1 1 1 1 1 1	83 34 RT 0 2 0 0 0 0 0 0 0 0 0 0 0 0 0 0 0 0 1 1 1 0 0 0 0	44 105 66 PAT 26/27 118/10 1/3 4/4 31/34 26/27 Avg 5.2	0/0 3/4 1/1 0/0 20/25 21/29	PTS 295 295 3 275 3 0 78 0 30 0 78 0 30 0 24 0 18 0 18 0 18 0 12 0 12 0 6 0 6 0 6 0 6 0 4 0 295 0 251	Opponents FIELD GOALS Fritsch Marcol LG Marcol TM Oilers Opponents Fritsch: (31G) (25G, (21G, 33G, 49N) (33G) (38N) (37G, 33G) () (2 Marcol: () () () () () Opponents: (49N, 27:50G, 44G, 40N) (53N) () (23:32B) (27G, 22G) (36N SACKS Stensrud 7.0, Baker 6. 2.0, Bingham 1.0, Hen Oilers 34.0, Opponent TACKLES (Solo-Assi Bingham (112-100-212 Reinfeldt (61-48-109), Colorado Color	68 1-19 1/1 0/0 0/0 1/1 0/0 29G, 17G), 46G, 30C 33G, 31G, () () () () () () () () () () () () ()	1265 7/9 1/1 1/1 1/1 1/1 1/1 1/1 1/1 1/1 1/1 1	18.6 30-39 7/8 0/1 0/0 7/8 5/7 7/8 5/7 7/8 6/1 7/8 6/2 7/8 6/2 7/8 7/8 7/8 7/8 7/8 7/8 7/8 7/8 7/8 7/8	63 40-49 4/6 2/2 0/0 4/6 3/7) (41G, 46 , 29G) (29 (28G, 44 (28G) (38G) 1 4.0, Beth	0 0 0 50+ 0/0 0/0 0/0 0/0 0/0 1/3 6G) NN) sa33G, G, G
BY PERIOD Oilers Opponents SCORING Fritsch Campbell Barber Casper LG Caster TM Marcol LG Marcol TM Carpenter Caster Johnson T. Wilson Coleman Corker Renfro Thompson Oilers Opponents RUSHING	TD RU 0 0 0 13 13 5 0 4 0 0 3 0 0 1 0 0 3 0 0 1 1 0 0 0 0 2 1 1 1 1 0 0 0 0 34 18	83 85 PA 0 0 5 4 4 3 0 0 0 0 3 2 2 1 1 0 0 1 1 0 0 1 1 0 0 1 0 0 1 0 0 1 0 0 0 0 0 1 0	83 34 RT 0 2 0 0 0 0 0 0 0 0 0 0 0 0 0 0 1 1 1 0 0 0 0	4/4 1055 666 PAT 226/27 18/10 1/3 4/4 31/34 26/27 Avg	0/0 3/4 1/1 0/0 20/25 21/29	PTS 295 295 3 295 3 0 78 0 30 0 24 0 18 0 18 0 18 0 18 0 12 0 12 0 6 0 6 0 6 0 4 0 295 0 251	Opponents FIELD GOALS Fritsch Marcol LG Marcol TM Oilers Opponents Fritsch: (31G) (25G, (21G, 33G, 49N) (33G) (38N) (37G, 33G) () (2 Marcol: () () () () () Opponents: (49N, 2750G, 44G, 40N) (53N) () (23 32B) (27G, 22G) (36N) SACKS Stensrud 7.0, Baker 6. 2.0, Bingham 1.0, Hen Oilers 34.0, Opponent TACKLES (Solo-Assi Bingham (112-100-212 Reinfieldt (61-48-109), 94), Bethea (40-37-77	68 1-19 1/1 0/0 0/0 1/1 0/0 1/1 0/0 29G, 17G), 46G, 30C 3G, 31G, 4 () (23G, 4 3G, 43N) (4 , 38G) (50 5, Brazile derson 1.0 tts 27.0 sts-Total) 2), Brazile Washingto, Hunt (34)	1265 20-29 7/9 1/1 1/1 8/10 12/12 () (27G 3) () (45 48B) () (0) (0) (0) (35 5, 20G) 6.5, Wa (73-68-3-43-77)	18.6 30-39 7/8 0/1 10/0 7/8 5/7 , 29G) () (29N 27G) () (9G) (24N) (; 3, 20G, 3, 28G) (42N) (; 3, 20G, 442N) (; 4, 20G,	63 40-49 4/6 2/2 0/0 4/6 3/7) (41G, 44 , 29G) (25 G) (32G, 3 28G) (26G, 444 228G) (38G 1 4.0, Beth	0 0 0 50+ 0/0 0/0 0/0 0/0 0/0 1/3 333G, G, G, G, S, S)
BY PERIOD Oilers Opponents SCORING Fritsch Campbell Barber Casper LG Caster TM Marcol LG Marcol TM Carpenter Caster Johnson T. Wilson Coleman Corker Renfro Thompson Oilers Opponents RUSHING Campbell	TD RU 0 0 0 13 13 5 0 4 0 0 3 0 0 1 0 0 3 0 0 1 1 0 0 0 0 2 1 1 1 1 0 0 0 0 34 18	83 85 PA 0 0 5 4 3 0 0 0 0 3 2 1 1 0 0 1 1 1 1 1 1 1 1 1 1 1 1 1 1 1	83 34 RT 0 2 0 0 0 0 0 0 0 0 0 0 0 0 0 0 0 0 1 1 1 0 0 0 0	44 105 66 PAT 26/27 118/10 1/3 4/4 31/34 26/27 Avg 5.2	3/4 19/24 3/4 1/1 0/0 20/25 21/29 Lg 550	PTS 295 251 S TP 0 83 0 78 0 30 0 24 0 18 0 12 0 12 0 6 0 6 0 4 0 295 0 251 TD 13 13	Opponents FIELD GOALS Fritsch Marcol LG Marcol TM Oilers Opponents Fritsch: (31G) (25G, (21G, 33G, 49N) (33G) (38N) (37G, 33G) () (2 Marcol: () () () () () Opponents: (49N, 27:50G, 44G, 40N) (53N) () (23:32B) (27G, 22G) (36N SACKS Stensrud 7.0, Baker 6. 2.0, Bingham 1.0, Hen Oilers 34.0, Opponent TACKLES (Solo-Assi Bingham (112-100-212 Reinfeldt (61-48-109), Colorado Color	68 1-19 1/1 0/0 0/0 1/1 0/0 1/1 0/0 29G, 17G), 46G, 30C 3G, 31G, 4 () (23G, 4 3G, 43N) (4 , 38G) (50 5, Brazile derson 1.0 tts 27.0 sts-Total) 2), Brazile Washingto, Hunt (34)	1265 20-29 7/9 1/1 1/1 8/10 12/12 () (27G 3) () (45 48B) () () () () () (23G, 2 3N) (45/45G, 200 N, 25G) 6.5, Wa (73-68-3-43-77)	18.6 30-39 7/8 0/1 1 0/0 7/8 5/7 , 29G) () (29N) (27G) () (9G) (26N) (3, 20G, 3, 28G) (42N) (; (42N) (; (44N), Pe 8-98), W Dorris	63 40-49 4/6 2/2 0/0 4/6 3/7) (41G, 44 , 29G) (25 G) (32G, 3 28G) (26G, 444 228G) (38G 1 4.0, Beth	0 0 0 50+ 0/0 0/0 0/0 0/0 0/0 1/3 333G, G, G, G, S, S)
BY PERIOD Oilers Opponents SCORING Fritsch Campbell Barber Casper LG Caster TM Marcol LG Marcol TM Carpenter Caster Johnson T. Wilson Coleman Corker Renfro Thompson Oilers Opponents RUSHING Campbell Carpenter T. Wilson	TD RU 0 0 0 13 13 5 0 4 0 0 3 0 0 1 0 0 3 0 0 1 1 0 0 0 0 2 0 1 1 1 1 1 0 0 0 0 34 18	83 85 PA 0 0 0 5 4 3 0 0 0 0 1 0 0 1 1 0 0 1 1 1 1 1 1 1 1	83 34 RT 0 2 0 0 0 0 0 0 0 0 0 0 0 0 0	44/4 105 666 PAT 26/27 118/10 1/3 4/4 31/34 26/27 Avg 5.2 3.7, 3.9	0/0 3/4 1/1 0/0 20/25 21/29	PTS 295 251 S TP 0 83 0 78 0 30 0 24 0 18 0 12 0 12 0 6 0 6 0 4 0 295 0 251 TD 13 3 1	Opponents FIELD GOALS Fritsch Marcol LG Marcol TM Oilers Opponents Fritsch: (31G) (25G, (21G, 33G, 49N) (33G (38N) (37G, 33G) () (2 Marcol: () () () () () () () Opponents: (49N, 27-50G, 44G, 40N) (53N) (44G, 40N) (53N) (44G, 40N) (53N) (23 32B) (27G, 22G) (36N SACKS Stensrud 7.0, Baker 6. 2.0, Bingham 1.0, Hen Oilers 34.0, Opponen TACKLES (Solo-Assi Bingham (112-100-212 Reinfeldt (61-48-109), 94), Bethea (40-37-77 Kennard (26-40-66), S	68 1-19 1/1 0/0 0/0 1/1 0/0 29G, 17G), 46G, 30C 3G, 31G, 40G, 31G, 40G, 31G, 43G, 43N) (4, 38G, 43N) (4, 38G, 45N) (2, 38G, 45N) (4, 38G, 45N) (4, 38G), 5, Brazile derson 1.0 sts-Total) 2), Brazile Washingtt,), Hunt (34 tringer (26	1265 7/9 7/9 1/1 18/10 12/12 () (27G 6) () (45 48B) () () () () (; 23G, 2 33N) (45i 45G, 20t N, 25G) (73-68-7) (60-3-7) (79-9-55)	18.6 30-39 7/8 0/1 0/00 7/8 5/7 , 29G) ((29N 27G) () 9G) (26G) (42N) (: 441), Pe 8-98), V	63 40-49 4/6 2/2 0/0 4/6 3/7) (41G, 44 , 29G) (28 G) (32G, 3 28G) (26G (26G, 44) 28G) (38G rry (55-56 vilson (55- 34-34-68 ud (32-23-	0 0 0 50+ 0/0 0/0 0/0 0/0 0/0 1/3 6G) 8N) 33G, G, G
BY PERIOD Oilers Opponents SCORING Fritsch Campbell Barber Casper LG Caster TM Marcol LG Marcol TM Carpenter Caster Johnson T. Wilson Coleman Corker Renfro Thompson Oilers Opponents RUSHING Campbell Carpenter T. Wilson	TD RU 0 0 0 13 13 5 0 4 0 0 3 0 0 1 0 0 3 0 0 1 1 0 0 0 0 2 0 1 1 1 1 1 0 0 0 0 34 18	83 85 PA 0 0 5 4 4 3 0 0 0 0 1 1 0 0 1 1 1 1 1 1 1 1 1 1 1	83 34 RT 0 2 0 0 0 0 0 0 0 0 0 0 0 0 0 0 0 0 0	4/4 105 666 PPAT 26/27 118/10 1/3 4/4 31/34 26/27 Avg 5.2 3.7, 3.9, 5.9	0/0 3/4 1/1 0/0 20/25 21/29 Lg 55/ 46 15 27	PTS 295 295 251 S TP 0 83 0 78 0 30 0 24 0 18 0 18 0 12 0 12 0 12 0 6 0 6 0 6 0 4 0 295 0 251 TD 13 3 3 1 1	Opponents FIELD GOALS Fritsch Marcol LG Marcol TM Oilers Opponents Fritsch: (31G) (25G, (21G, 33G, 49N) (33G (38N) (37G, 33G) () (2 Marcol: () () () () () () () Opponents: (49N, 27: 50G, 44G, 40N) (53N) () (23 32B) (27G, 22G) (36N SACKS Stensrud 7.0, Baker 6. 2.0, Bingham 1.0, Hen Oilers 34.0, Opponent TACKLES (Solo-Assi Bingham (112-100-212 Reinfeldt (61-48-109), 94), Bethea (40-37-77 Kennard (26-40-66), Stemrick (33-15-48), Estemrick (33-15-48), Estemr	68 1-19 1/1 0/0 0/0 1/1 1/1 0/0 29G, 17G), 46G, 30C 33G, 31G, 4 (0 0 0 0 0) (23G, 4 33G, 43N) (4 , 38G) (50 1.5, Brazile dderson 1.6 ts 27.0 sts-Total) 2), Brazile Washingto,), Hunt (34 stringer (26 staker (25-1	1265 7/9 1/1 1/1 18/10 12/12 () (27G 3) () (45 48B) () () () (35 48B) () () () () (35 48B) () () () () () () () () () () () () () (18.6 30-39 7/8 0/1 0/0 7/8 5/7 , 29G) (() (3) (29N) (27G) () (9G) (26G) (42N) (: 141), Pe 8-98), W Dorrisr Total (141), Per 141), Per 14	63 40-49 4/6 2/2 0/0 4/6 3/7) (41G, 46 , 29G) (25 G) (32G, 3 28G) (26G, 44 28G) (38G 1 4.0, Beth 1 4.0, Beth 1 4.0, Beth 1 4.0, Beth 1 5.5-56 Vilson (55-34-48 4 4.68 4 4.68 4 5.5-9-24), T	0 0 0 50+ 0/0 0/0 0/0 0/0 0/0 1/3 6G) 8N) 33G, G, G
BY PERIOD Oilers Opponents SCORING Fritsch Campbell Barber Casper LG Caster TM Marcol LG Marcol TM Carpenter Caster Johnson T. Wilson Coleman Corker Renfro Thompson Oilers Opponents RUSHING Campbell Carpenter T. Wilson Coleman Renfro	TD RU 0 0 0 13 13 5 0 4 0 0 3 0 0 1 0 0 3 0 0 1 1 0 0 0 0 2 0 1 1 1 1 1 0 0 0 0 34 18	83 85 PA 0 0 5 4 3 3 0 0 0 0 1 1 0 0 1 1 1 1 1 1 1 1 1 1	83 34 RT 0 2 0 0 0 0 0 0 0 0 0 0 0 0 0	4/4 1055 666 PAT 26/27 18/10 1/3 4/4 4/4 31/34 26/27 Avg 5.2 3.7 3.9 5.9 12.0	0/0 3/4 1/1 0/0 20/25 21/29 550 46 15 27 12	PTS 295 295 251 S TP 0 83 0 78 0 30 0 24 0 18 0 12 0 12 0 6 0 6 0 4 0 295 0 251 T 13 3 3 6 1 1 0	Opponents FIELD GOALS Fritsch Marcol LG Marcol TM Oilers Opponents Fritsch: (31G) (25G, (21G, 33G, 49N) (33G) (38N) (37G, 33G) () (2 Marcol: () () () () () Opponents: (49N, 27-50G, 44G, 40N) (53N) () (23-32B) (27G, 22G) (36N SACKS Stensrud 7.0, Baker 6. 2.0, Bingham 1.0, Hen Oilers 34.0, Opponent TACKLES (Solo-Assi Bingham (112-100-212 Reinfeldt (61-48-109), 94), Bethea (40-37-77 Kennard (26-40-66), S Stemrick (33-15-48), E son (6-13-19), Hender Stempone Sologo Stemrick (33-15-48), E son (6-13-19), Hender Stempone Sologo Stemrick (33-15-48), E son (6-13-19), Hender Stempone Stem	1-19 1/1 0/0 0/0 1/1 0/0 1/1 0/0 1/1 0/0 29G, 17G) , 46G, 30C 3G, 31G, 4() () (23G, 4 3G, 43N) (4, 38G) (50 15, Brazile iderson 1.0 15, Brazile yellows in the standard in the	1265 7/9 1/1 1/1 18/10 12/12 () (27G 3) () (45 48B) () () () (35 48B) () () () () (35 48B) () () () () () () () () () () () () () (18.6 30-39 7/8 0/1 0/0 7/8 5/7 , 29G) (() (3) (29N) (27G) () (9G) (26G) (42N) (: 41), Pe 8-98), W Dorrisr Total (141), Pe 141), P	63 40-49 4/6 2/2 0/0 4/6 3/7) (41G, 46 , 29G) (25 G) (32G, 3 28G) (26G, 44 28G) (38G 1 4.0, Beth 1 4.0, Beth 1 4.0, Beth 1 4.0, Beth 1 5.5-56 Vilson (55-34-48 4 4.68 4 4.68 4 5.5-9-24), T	0 0 0 50+ 0/0 0/0 0/0 0/0 0/0 1/3 6G) 8N) 33G, G, G
BY PERIOD Oilers Opponents SCORING Fritsch Campbell Barber Casper LG Caster TM Marcol LG Marcol TM Carpenter Caster Johnson T. Wilson Coleman Corker Renfro Thompson Oilers Opponents RUSHING Campbell Carpenter T. Wilson Coleman Coleman Corker Renfro Thompson Oilers Opponents RUSHING Campbell Carpenter T. Wilson Coleman Renfro Casper LG	TD RU 0 0 0 13 13 5 0 4 0 0 3 0 0 1 0 0 3 0 0 1 1 0 0 0 0 2 0 1 1 1 1 1 0 0 0 0 34 18	83 85 PA 0 0 0 5 4 4 3 3 0 0 0 0 3 2 1 1 0 0 1 1 5 16 No 373 7 97 66 14 4 1 2	83 34 RT 0 2 0 0 0 0 0 0 0 0 0 0 0 0 0	4/4 105 66 66 18/10 1/3 18/10 1/3 4/4 4/4 31/34 26/27 Avg 5.2. 3.9 5.9 12.0 4.0	3/4 19/24 3/4 1/1 0/0 20/25 21/29 556 46 15 27 12	PTS 295 251 S TP 0 83 0 78 0 30 0 24 0 18 0 12 0 6 0 6 0 4 0 295 0 251 TD 13 1 1 1 1 1 0 0 0	Opponents FIELD GOALS Fritsch Marcol LG Marcol TM Oilers Opponents Fritsch: (31G) (25G, (21G, 33G, 49N) (33G (38N) (37G, 33G) () (2 Marcol: () () () () () () () Opponents: (49N, 27: 50G, 44G, 40N) (53N) () (23 32B) (27G, 22G) (36N SACKS Stensrud 7.0, Baker 6. 2.0, Bingham 1.0, Hen Oilers 34.0, Opponent TACKLES (Solo-Assi Bingham (112-100-212 Reinfeldt (61-48-109), 94), Bethea (40-37-77 Kennard (26-40-66), Stemrick (33-15-48), Estemrick (33-15-48), Estemr	1-19 1/1 0/0 0/0 1/1 0/0 1/1 0/0 1/1 0/0 29G, 17G) , 46G, 30C 3G, 31G, 4() () (23G, 4 3G, 43N) (4, 38G) (50 15, Brazile iderson 1.0 15, Brazile yellows in the standard in the	1265 7/9 1/1 1/1 18/10 12/12 () (27G 3) () (45 48B) () () () (35 48B) () () () () (35 48B) () () () () () () () () () () () () () (18.6 30-39 7/8 0/1 0/0 7/8 5/7 , 29G) (() (3) (29N) (27G) () (9G) (26G) (42N) (: 41), Pe 8-98), W Dorrisr Total (141), Pe 141), P	63 40-49 4/6 2/2 0/0 4/6 3/7) (41G, 46 , 29G) (25 G) (32G, 3 28G) (26G, 44 28G) (38G 1 4.0, Beth 1 4.0, Beth 1 4.0, Beth 1 4.0, Beth 1 5.5-56 Vilson (55-34-48 4 4.68 4 4.68 4 5.5-9-24), T	0 0 0 50+ 0/0 0/0 0/0 0/0 0/0 1/3 6G) 8N) 33G, G, G
BY PERIOD Oilers Opponents SCORING Fritsch Campbell Barber Casper LG Caster TM Marcol LG Marcol TM Carpenter Caster Johnson T. Wilson Coleman Corker Renfro Thompson Oilers Opponents RUSHING Campbell Carpenter T. Wilson Coleman Renfro Casper LG Casper LG Casper TM	TD RU 0 0 0 13 13 5 0 4 0 0 3 0 0 1 0 0 3 0 0 1 1 0 0 0 0 2 0 1 1 1 1 1 0 0 0 0 34 18	83 85 PA 0 0 0 5 4 4 3 0 0 0 0 3 2 1 1 0 0 15 16 No 0 373 97 666 14 1 2 2 2	83 34 RT 0 2 0 0 0 0 0 0 1 1 0 0 0 0 1 3 3 2 Yds 1934 359 257 82 12 88 8	4/4 105 666 PPAT 26/27 18/10 1/3 4/4 31/34 26/27 Avg 5.2 3.7 3.9 3.9 5.9 12.0 4.0 4.0 4.0	0/0 3/4 1/1 0/0 20/25 21/29 Lg 550 46 15 27 12 6	PTS 295 251 S TP 0 83 0 78 0 30 0 24 0 18 0 12 0 6 0 6 0 6 0 4 0 295 0 251 TD 13 3 1 1 1 0 6 0 0 0	Opponents FIELD GOALS Fritsch Marcol LG Marcol TM Oilers Opponents Fritsch: (31G) (25G, (21G, 33G, 49N) (33G) (38N) (37G, 33G) () (2 Marcol: () () () () () Opponents: (49N, 27-50G, 44G, 40N) (53N) () (23-32B) (27G, 22G) (36N SACKS Stensrud 7.0, Baker 6. 2.0, Bingham 1.0, Hen Oilers 34.0, Opponent TACKLES (Solo-Assi Bingham (112-100-212 Reinfeldt (61-48-109), 94), Bethea (40-37-77 Kennard (26-40-66), S Stemrick (33-15-48), E son (6-13-19), Hender Stempone Sologo Stemrick (33-15-48), E son (6-13-19), Hender Stempone Sologo Stemrick (33-15-48), E son (6-13-19), Hender Stempone Stem	1-19 1/1 0/0 0/0 1/1 0/0 1/1 0/0 1/1 0/0 29G, 17G) , 46G, 30C 3G, 31G, 4() () (23G, 4 3G, 43N) (4, 38G) (50 15, Brazile iderson 1.0 15, Brazile yellows in the standard in the	1265 7/9 1/1 1/1 18/10 12/12 () (27G 3) () (45 48B) () () () (35 48B) () () () () (35 48B) () () () () () () () () () () () () () (18.6 30-39 7/8 0/1 0/0 7/8 5/7 , 29G) (() (3) (29N) (27G) () (9G) (26G) (42N) (: 41), Pe 8-98), W Dorrisr Total (141), Pe 141), P	63 40-49 4/6 2/2 0/0 4/6 3/7) (41G, 46 , 29G) (25 G) (32G, 3 28G) (26G, 44 28G) (38C 1 4.0, Beth 1 4.0, Beth 1 4.0, Beth 1 4.0, Beth 1 5.5-56 Vilson (55-34-48 4 4.68 4 4.68 4 5.5-9-24), T	0 0 0 50+ 0/0 0/0 0/0 0/0 0/0 1/3 6G) 8N) 33G, G, G
BY PERIOD Oilers Opponents SCORING Fritsch Campbell Barber Casper LG Caster TM Marcol LG Marcol TM Carpenter Caster Johnson T. Wilson Coleman Corker Renfro Thompson Oilers Opponents RUSHING Campbell Carpenter T. Wilson Coleman Renfro Casper LG Clark	TD RU 0 0 0 13 13 5 0 4 0 0 3 0 0 1 0 0 3 0 0 1 1 0 0 0 0 2 0 1 1 1 1 1 0 0 0 0 34 18	83 85 PA 0 0 0 5 4 4 3 0 0 0 0 1 1 0 0 1 1 1 0 0 1 1 1 1 0 1	83 34 RT 0 2 0 0 0 0 0 0 0 0 0 1 1 1 0 0 0 0 1 3 2 Yds 1934 359 257 82 12 8 8 8 3	4/4 1055 666 PAT 26/27 18/10 1/3 4/4 31/34 26/27 Avg 12.0 4.0 4.0 3.0	0/0 3/4 1/1 0/0 20/25 21/29 55/ 46/ 15/ 27/ 12/ 6/ 6/ 6/ 6/ 6/ 6/ 6/ 6/ 6/ 6/ 6/ 6/ 6/	PTS 295 295 251 S TP 0 83 0 78 0 30 0 24 0 18 0 12 0 6 0 6 0 4 0 295 0 251 TD TD TD TD TD TD TD TO	Opponents FIELD GOALS Fritsch Marcol LG Marcol TM Oilers Opponents Fritsch: (31G) (25G, (21G, 33G, 49N) (33G) (38N) (37G, 33G) () (2 Marcol: () () () () () Opponents: (49N, 27-50G, 44G, 40N) (53N) () (23-32B) (27G, 22G) (36N SACKS Stensrud 7.0, Baker 6. 2.0, Bingham 1.0, Hen Oilers 34.0, Opponent TACKLES (Solo-Assi Bingham (112-100-212 Reinfeldt (61-48-109), 94), Bethea (40-37-77 Kennard (26-40-66), S Stemrick (33-15-48), E son (6-13-19), Hender Stempone Sologo Stemrick (33-15-48), E son (6-13-19), Hender Stempone Sologo Stemrick (33-15-48), E son (6-13-19), Hender Stempone Stem	1-19 1/1 0/0 0/0 1/1 0/0 1/1 0/0 1/1 0/0 29G, 17G) , 46G, 30C 3G, 31G, 4() () (23G, 4 3G, 43N) (4, 38G) (50 15, Brazile iderson 1.0 15, Brazile yellows in the standard in the	1265 7/9 1/1 1/1 18/10 12/12 () (27G 3) () (45 48B) () () () (35 48B) () () () () (35 48B) () () () () () () () () () () () () () (18.6 30-39 7/8 0/1 0/0 7/8 5/7 , 29G) (() (3) (29N) (27G) () (9G) (26G) (42N) (: 41), Pe 8-98), W Dorrisr Total (141), Pe 141), P	63 40-49 4/6 2/2 0/0 4/6 3/7) (41G, 46 , 29G) (25 G) (32G, 3 28G) (26G, 44 28G) (38C 1 4.0, Beth 1 4.0, Beth 1 4.0, Beth 1 4.0, Beth 1 5.5-56 Vilson (55-34-48 4 4.68 4 4.68 4 5.5-9-24), T	0 0 0 50+ 0/0 0/0 0/0 0/0 0/0 1/3 6G) 8N) 33G, G, G
BY PERIOD Oilers Opponents SCORING Fritsch Campbell Barber Casper LG Caster TM Marcol LG Marcol TM Carpenter Caster Johnson T. Wilson Coleman Corker Renfro Thompson Oilers Opponents RUSHING Carpenter T. Wilson Coleman Carpenter T. Wilson Coleman Casper TM Clark Barber	TD RU 0 0 0 13 13 5 0 4 0 0 3 0 0 1 0 0 3 0 0 1 1 0 0 0 0 2 0 1 1 1 1 1 0 0 0 0 34 18	83 85 PA 0 0 0 5 4 4 3 0 0 0 0 3 2 1 1 0 0 1 1 0 1 5 16 16 14 1 1 2 2 2 2 1 1 1 1	83 34 RT 0 2 0 0 0 0 0 0 0 0 0 0 0 0 0 0 0 0 0	4/4 105 666 PAT 26/27 18/10 1/3 1/3 4/4 31/34 4/2 5.2, 3.7 3.9 5.9 12.0 4.0 3.0 0.1.0	0/0 3/4 1/1 0/0 20/25 21/29 Lg 55/6 15 27 12 6 6	PTS 295 251 S TP 0 83 0 78 0 30 0 24 0 18 0 12 0 12 0 6 0 6 0 4 0 295 0 251 TD 1 3 1 3 1 1 1 1 1 0 1 0 1 0 1 0 1 0 1 0 1 0 1 0	Opponents FIELD GOALS Fritsch Marcol LG Marcol TM Oilers Opponents Fritsch: (31G) (25G, (21G, 33G, 49N) (33G) (38N) (37G, 33G) () (2 Marcol: () () () () () Opponents: (49N, 27-50G, 44G, 40N) (53N) () (23-32B) (27G, 22G) (36N SACKS Stensrud 7.0, Baker 6. 2.0, Bingham 1.0, Hen Oilers 34.0, Opponent TACKLES (Solo-Assi Bingham (112-100-212 Reinfeldt (61-48-109), 94), Bethea (40-37-77 Kennard (26-40-66), S Stemrick (33-15-48), E son (6-13-19), Hender Stempone Sologo Stemrick (33-15-48), E son (6-13-19), Hender Stempone Sologo Stemrick (33-15-48), E son (6-13-19), Hender Stempone Stem	1-19 1/1 0/0 0/0 1/1 0/0 1/1 0/0 1/1 0/0 29G, 17G) , 46G, 30C 3G, 31G, 4() () (23G, 4 3G, 43N) (4, 38G) (50 15, Brazile iderson 1.0 15, Brazile yellows in the standard in the	1265 7/9 1/1 1/1 18/10 12/12 () (27G 3) () (45 48B) () () () (35 48B) () () () () (35 48B) () () () () () () () () () () () () () (18.6 30-39 7/8 0/1 0/0 7/8 5/7 , 29G) (() (3) (29N) (27G) () (9G) (26G) (42N) (: 41), Pe 8-98), W Dorrisr Total (141), Pe 141), P	63 40-49 4/6 2/2 0/0 4/6 3/7) (41G, 46 , 29G) (25 G) (32G, 3 28G) (26G, 44 28G) (38C 1 4.0, Beth 1 4.0, Beth 1 4.0, Beth 1 4.0, Beth 1 5.5-56 Vilson (55-34-48 4 4.68 4 4.68 4 5.5-9-24), T	0 0 0 50+ 0/0 0/0 0/0 0/0 0/0 1/3 6G) 8N) 33G, G, G
BY PERIOD Oilers Opponents SCORING Fritsch Campbell Barber Casper LG Caster TM Marcol LG Marcol TM Carpenter Caster Johnson T. Wilson Coleman Corker Renfro Thompson Oilers Opponents RUSHING Campbell Carpenter T. Wilson Coleman Renfro Casper LG Casper LG Casper TM Clark Barber Johnson	TD RU 0 0 0 13 13 5 0 4 0 0 3 0 0 1 0 0 3 0 0 1 1 0 0 0 0 2 0 1 1 1 1 1 0 0 0 0 34 18	83 85 PA 0 0 0 0 5 4 4 3 0 0 0 0 3 2 2 1 0 0 0 1 15 16 No 0 373 97 66 64 14 1 2 2 2 1 1 1 2 2	83 34 RT 0 2 0 0 0 0 0 0 1 1 0 0 0 1 3 3 2 Yds 1934 3599 257 82 12 88 8 8 8 1 1	4/4 105 666 PAT 26/27 18/10 1/3 4/4 31/34 26/27 Avg 5.2 3.7, 3.7, 3.9 5.9 12.0 4.0 4.0 0.5	0/0 3/4 1/1 0/0 20/25 21/29 555 46 15 27 12 6	PTS 295 251 S TP 0 83 0 78 0 30 0 24 0 18 0 12 0 6 0 6 0 4 0 295 0 251 TD 13 3 1 1 1 0 0 6 0 0 0 0 0 0 0 0 0 0 0	Opponents FIELD GOALS Fritsch Marcol LG Marcol TM Oilers Opponents Fritsch: (31G) (25G, (21G, 33G, 49N) (33G) (38N) (37G, 33G) () (2 Marcol: () () () () () Opponents: (49N, 27-50G, 44G, 40N) (53N) () (23-32B) (27G, 22G) (36N SACKS Stensrud 7.0, Baker 6. 2.0, Bingham 1.0, Hen Oilers 34.0, Opponent TACKLES (Solo-Assi Bingham (112-100-212 Reinfeldt (61-48-109), 94), Bethea (40-37-77 Kennard (26-40-66), S Stemrick (33-15-48), E son (6-13-19), Hender Stempone Sologo Stemrick (33-15-48), E son (6-13-19), Hender Stempone Sologo Stemrick (33-15-48), E son (6-13-19), Hender Stempone Stem	1-19 1/1 0/0 0/0 1/1 0/0 1/1 0/0 1/1 0/0 29G, 17G) , 46G, 30C 3G, 31G, 4() () (23G, 4 3G, 43N) (4, 38G) (50 15, Brazile iderson 1.0 15, Brazile yellows in the standard in the	1265 7/9 1/1 1/1 18/10 12/12 () (27G 3) () (45 48B) () () () (35 48B) () () () () (35 48B) () () () () () () () () () () () () () (18.6 30-39 7/8 0/1 0/0 7/8 5/7 , 29G) (() (3) (29N) (27G) () (9G) (26(3,3,20G,3,20G,3,20G,42N) (:) 141), Pe 8-98), W Dorrisr Torrisr (10,5)	63 40-49 4/6 2/2 0/0 4/6 3/7) (41G, 46 , 29G) (25 G) (32G, 3 28G) (26G, 44 28G) (38C 1 4.0, Beth 1 4.0, Beth 1 4.0, Beth 1 4.0, Beth 1 5.5-56 Vilson (55-34-48 4 4.68 4 4.68 4 5.5-9-24), T	0 0 0 50+ 0/0 0/0 0/0 0/0 0/0 1/3 6G) 8N) 33G, G, G
BY PERIOD Oilers Opponents SCORING Fritsch Campbell Barber Casper LG Caster TM Marcol LG Marcol TM Carpenter Caster Johnson T. Wilson Coleman Corker Renfro Thompson Oilers Opponents RUSHING Carpenter T. Wilson Coleman Carpenter T. Wilson Coleman Casper TM Clark Barber	TD RU 0 0 0 13 13 5 0 4 0 0 3 0 0 1 0 0 3 0 0 1 1 0 0 0 0 2 0 1 1 1 1 1 0 0 0 0 34 18	83 85 PA 0 0 0 0 5 4 4 3 0 0 0 0 3 2 2 1 1 0 0 1 5 16 No 0 14 1 2 2 2 1 1 1 2 2 1 1	83 34 RT 0 2 0 0 0 0 0 0 0 0 0 0 0 0 0 0 0 0 0	4/4 105 666 PAT 26/27 18/10 1/3 1/3 4/4 31/34 4/2 5.2, 3.7 3.9 5.9 12.0 4.0 3.0 0.1.0	0/0 3/4 1/1 0/0 20/25 21/29 555 46 15 27 12 6	PTS 295 251 S TP 0 83 0 78 0 30 0 24 0 18 0 12 0 6 0 6 0 4 0 295 0 251 TD 13 3 1 1 1 0 0 6 0 0 0 0 0 0 0 0 0 0 0	Opponents FIELD GOALS Fritsch Marcol LG Marcol TM Oilers Opponents Fritsch: (31G) (25G, (21G, 33G, 49N) (33G) (38N) (37G, 33G) () (2 Marcol: () () () () () Opponents: (49N, 27-50G, 44G, 40N) (53N) () (23-32B) (27G, 22G) (36N SACKS Stensrud 7.0, Baker 6. 2.0, Bingham 1.0, Hen Oilers 34.0, Opponent TACKLES (Solo-Assi Bingham (112-100-212 Reinfeldt (61-48-109), 94), Bethea (40-37-77 Kennard (26-40-66), S Stemrick (33-15-48), E son (6-13-19), Hender Stempone Sologo Stemrick (33-15-48), E son (6-13-19), Hender Stempone Sologo Stemrick (33-15-48), E son (6-13-19), Hender Stempone Stem	1-19 1/1 0/0 0/0 1/1 0/0 1/1 0/0 1/1 0/0 29G, 17G) , 46G, 30C 3G, 31G, 4() () (23G, 4 3G, 43N) (4, 38G) (50 15, Brazile iderson 1.0 15, Brazile yellows in the standard in the	1265 7/9 1/1 1/1 18/10 12/12 () (27G 3) () (45 48B) () () () (35 48B) () () () () (35 48B) () () () () () () () () () () () () () (18.6 30-39 7/8 0/1 0/0 7/8 5/7 , 29G) (() (3) (29N) (27G) () (9G) (26(3,3,20G,3,20G,3,20G,42N) (:) 141), Pe 8-98), W Dorrisr Torrisr (10,5)	63 40-49 4/6 2/2 0/0 4/6 3/7) (41G, 46 , 29G) (25 G) (32G, 3 28G) (26G, 44 28G) (38C 1 4.0, Beth 1 4.0, Beth 1 4.0, Beth 1 4.0, Beth 1 5.5-56 Vilson (55-34-48 4 4.68 4 4.68 4 5.5-9-24), T	0 0 0 50+ 0/0 0/0 0/0 0/0 0/0 1/3 6G) 8N) 33G, G, G
BY PERIOD Oilers Opponents SCORING Fritsch Campbell Barber Casper LG Caster TM Marcol LG Marcol TM Carpenter Caster Johnson T. Wilson Coleman Corker Renfro Thompson Oilers Opponents RUSHING Campbell Carpenter T. Wilson Coleman Renfro Casper LG Casper LG Casper TM Clark Barber Johnson	TD RU 0 0 0 13 13 5 0 4 0 0 3 0 0 1 0 0 3 0 0 1 1 0 0 0 0 2 0 1 1 1 1 1 0 0 0 0 34 18	83 85 PA 0 0 0 0 5 4 4 3 0 0 0 0 3 2 2 1 0 0 0 1 15 16 No 0 373 97 66 64 14 1 2 2 2 1 1 1 2 2	83 34 RT 0 2 0 0 0 0 0 0 1 1 0 0 0 1 3 3 2 Yds 1934 3599 257 82 12 88 8 8 8 1 1	4/4 105 666 PAT 26/27 18/10 1/3 4/4 31/34 26/27 Avg 5.2 3.7, 3.7, 3.9 5.9 12.0 4.0 4.0 0.5	0/0 3/4 1/1 3/4 1/1 0/0 20/25 21/29 55/6 46 15 27 12 6 6 6 6 6 7 14 4 7	PTS 295 295 251 S TP 0 83 0 78 0 30 0 24 0 18 0 23 0 4 0 18 0 12 0 6 0 6 0 4 0 295 1 13 3 3 1 1 1 0 0 0 0 0 0 0 0 0 0 0 0 0 0 0 0 0	Opponents FIELD GOALS Fritsch Marcol LG Marcol TM Oilers Opponents Fritsch: (31G) (25G, (21G, 33G, 49N) (33G) (38N) (37G, 33G) () (2 Marcol: () () () () () Opponents: (49N, 27-50G, 44G, 40N) (53N) () (23-32B) (27G, 22G) (36N SACKS Stensrud 7.0, Baker 6. 2.0, Bingham 1.0, Hen Oilers 34.0, Opponent TACKLES (Solo-Assi Bingham (112-100-212 Reinfeldt (61-48-109), 94), Bethea (40-37-77 Kennard (26-40-66), S Stemrick (33-15-48), E son (6-13-19), Hender Stempone Sologo Stemrick (33-15-48), E son (6-13-19), Hender Stempone Sologo Stemrick (33-15-48), E son (6-13-19), Hender Stempone Stem	1-19 1/1 0/0 0/0 1/1 0/0 1/1 0/0 1/1 0/0 29G, 17G) , 46G, 30C 3G, 31G, 4() () (23G, 4 3G, 43N) (4, 38G) (50 15, Brazile iderson 1.0 15, Brazile yellows in the standard in the	1265 7/9 1/1 1/1 18/10 12/12 () (27G 3) () (45 48B) () () () (35 48B) () () () () (35 48B) () () () () () () () () () () () () () (18.6 30-39 7/8 0/1 0/0 7/8 5/7 , 29G) (() (3) (29N) (27G) () (9G) (26(3,3,20G,3,20G,3,20G,42N) (:) 141), Pe 8-98), W Dorrisr Torrisr (10,5)	63 40-49 4/6 2/2 0/0 4/6 3/7) (41G, 46 , 29G) (25 G) (32G, 3 28G) (26G, 44 28G) (38C 1 4.0, Beth 1 4.0, Beth 1 4.0, Beth 1 4.0, Beth 1 5.5-56 Vilson (55-34-48 4 4.68 4 4.68 4 5.5-9-24), T	0 0 0 50+ 0/0 0/0 0/0 0/0 0/0 1/3 6G) 8N) 33G, G, G
BY PERIOD Oilers Opponents SCORING Fritsch Campbell Barber Casper LG Caster TM Marcol LG Marcol TM Carpenter Caster Johnson T. Wilson Coleman Corker Renfro Thompson Oilers Opponents RUSHING Campbell Carpenter T. Wilson Coleman Renfro Casper LG Casper LG Casper LG Casper LG Casper TM Clark Barber Johnson Nielsen	TD RU 0 0 0 13 13 5 0 4 0 0 3 0 0 1 0 0 3 0 0 1 1 0 0 0 0 2 0 1 1 1 1 1 0 0 0 0 34 18	83 85 PA 0 0 0 0 5 4 4 3 0 0 0 0 3 2 2 1 1 0 0 1 5 16 No 0 14 1 2 2 2 1 1 1 2 2 1 1	83 34 RT 0 2 0 0 0 0 0 0 0 0 0 0 0 0 0 0 0 0 0	4/4 1055 666 28/27 18/10 1/3 18/10 1/3 4/4 4/4 26/27 Avg 12.0 4.0 4.0 3.0 1.0 0.5 0.0	0/0 3/4 1/1 3/4 1/1 0/0 20/25 21/29 550 46 15 27 12 66 3 3 1 4	PTS 295 251 S TP 0 83 0 78 0 30 0 24 0 18 0 12 0 6 0 6 0 4 0 295 0 251 TD 1 3 1 3 1 1 1 1 1 0 1 0 1 0 1 0 1 0 1 0 1 0 1 0	Opponents FIELD GOALS Fritsch Marcol LG Marcol TM Oilers Opponents Fritsch: (31G) (25G, (21G, 33G, 49N) (33G) (38N) (37G, 33G) () (2 Marcol: () () () () () Opponents: (49N, 27-50G, 44G, 40N) (53N) () (23-32B) (27G, 22G) (36N SACKS Stensrud 7.0, Baker 6. 2.0, Bingham 1.0, Hen Oilers 34.0, Opponent TACKLES (Solo-Assi Bingham (112-100-212 Reinfeldt (61-48-109), 94), Bethea (40-37-77 Kennard (26-40-66), S Stemrick (33-15-48), E son (6-13-19), Hender Stempone Sologo Stemrick (33-15-48), E son (6-13-19), Hender Stempone Sologo Stemrick (33-15-48), E son (6-13-19), Hender Stempone Stem	1-19 1/1 0/0 0/0 1/1 0/0 1/1 0/0 1/1 0/0 29G, 17G) , 46G, 30C 3G, 31G, 4() () (23G, 4 3G, 43N) (4, 38G) (50 15, Brazile iderson 1.0 15, Brazile yellows in the standard in the	1265 7/9 1/1 1/1 18/10 12/12 () (27G 3) () (45 48B) () () () (35 48B) () () () () (35 48B) () () () () () () () () () () () () () (18.6 30-39 7/8 0/1 0/0 7/8 5/7 , 29G) (() (3) (29N) (27G) () (9G) (26(3,3,20G,3,20G,3,20G,42N) (:) 141), Pe 8-98), W Dorrisr Torrisr (10,5)	63 40-49 4/6 2/2 0/0 4/6 3/7) (41G, 46 , 29G) (25 G) (32G, 3 28G) (26G, 44 28G) (38C 1 4.0, Beth 1 4.0, Beth 1 4.0, Beth 1 4.0, Beth 1 5.5-56 Vilson (55-34-48 4 4.68 4 4.68 4 5.5-9-24), T	0 0 0 50+ 0/0 0/0 0/0 0/0 0/0 1/3 6G) 8N) 33G, G, G
BY PERIOD Oilers Opponents SCORING Fritsch Campbell Barber Casper LG Caster TM Marcol LG Marcol TM Carpenter Caster Johnson T. Wilson Coleman Corker Renfro Thompson Oilers Opponents RUSHING Campbell Carpenter T. Wilson Coleman Corker Resper TM Clark Barber Johnson Mielsen Stabler	TD RU 0 0 0 13 13 5 0 4 0 0 3 0 0 1 0 0 3 0 0 1 1 0 0 0 0 2 0 1 1 1 1 1 0 0 0 0 34 18	83 85 PA 0 0 0 5 4 4 3 0 0 0 0 1 1 0 0 1 1 1 0 1 1 1 1 1 1 1	83 34 RT 0 2 0 0 0 0 0 0 0 0 0 0 0 0 0 0	4/4 105 666 PAT 26/27 18/10 1/3 11/3 4/4 4/4 26/27 Avg 5.2, 3.7, 3.9, 5.2, 12,0 4.0, 4.0, 0.5, 0.0, 0.5, 0.1, 0.5, 0.5,	0/0 3/4 1/1 0/0 20/25 21/29 555 46 15 27 12 66 66 66 67 67 67 68 68 68 68 68 68 68 68 68 68 68 68 68	PTS 295 251 S TP 0 83 0 78 0 30 0 78 0 30 0 24 0 18 0 12 0 6 0 6 0 4 0 295 0 251 TD 13 3 1 1 1 0 0 6 0 0 0 0 0 0 0 0 0 0 0 18	Opponents FIELD GOALS Fritsch Marcol LG Marcol TM Oilers Opponents Fritsch: (31G) (25G, (21G, 33G, 49N) (33G) (38N) (37G, 33G) () (2 Marcol: () () () () () Opponents: (49N, 27-50G, 44G, 40N) (53N) () (23-32B) (27G, 22G) (36N SACKS Stensrud 7.0, Baker 6. 2.0, Bingham 1.0, Hen Oilers 34.0, Opponent TACKLES (Solo-Assi Bingham (112-100-212 Reinfeldt (61-48-109), 94), Bethea (40-37-77 Kennard (26-40-66), S Stemrick (33-15-48), E son (6-13-19), Hender Stempone Sologo Stemrick (33-15-48), E son (6-13-19), Hender Stempone Sologo Stemrick (33-15-48), E son (6-13-19), Hender Stempone Stem	1-19 1/1 0/0 0/0 1/1 0/0 1/1 0/0 1/1 0/0 29G, 17G) , 46G, 30C 3G, 31G, 4() () (23G, 4) 3G, 43N) (4, 38G) (50 1.5, Brazile derson 1.0 1.5, Brazile value (15, 15, 15, 15, 15, 15, 15, 15, 15, 15,	1265 7/9 1/1 1/1 18/10 12/12 () (27G 3) () (45 48B) () () () (35 48B) () () () () (35 48B) () () () () () () () () () () () () () (18.6 30-39 7/8 0/1 0/0 7/8 5/7 , 29G) (() (3) (29N) (27G) () (9G) (26(3,3,20G,3,20G,3,20G,42N) (:) 141), Pe 8-98), W Dorrisr Torrisr (10,5)	63 40-49 4/6 2/2 0/0 4/6 3/7) (41G, 46 , 29G) (25 G) (32G, 3 28G) (26G, 44 28G) (38C 1 4.0, Beth 1 4.0, Beth 1 4.0, Beth 1 4.0, Beth 1 5.5-56 Vilson (55-34-48 4 4.68 4 4.68 4 5.5-9-24), T	0 0 0 50+ 0/0 0/0 0/0 0/0 0/0 1/3 6G) 8N) 33G, G, G
BY PERIOD Oilers Opponents SCORING Fritsch Campbell Barber Casper LG Caster TM Marcol LG Marcol TM Carpenter Caster Johnson T. Wilson Coleman Corker Renfro Thompson Oilers Opponents RUSHING Campbell Carpenter T. Wilson Coleman Corker Renfro Thompson Oilers Opponents RUSHING Campbell Carpenter T. Wilson Coleman Renfro Casper LG Casper LG Casper LG Casper LG Casper LG Clark Barber Johnson Nielsen Stabler Oilers Opponents	TD RU 0 0 0 13 13 5 0 4 0 3 0 1 0 0 3 3 3 3 0 2 1 1 1 1 1 0 0 0 34 18 27 8	83 85 PA 0 0 0 5 4 4 3 0 0 0 0 3 2 1 1 0 0 15 16 No 0 15 16 1 1 1 1 1 1 1 1 1 1 1 1 1 1 1 1 1	83 34 RT 0 2 0 0 0 0 0 0 0 0 0 0 0 0 0	4/4 105 666 PAT 26/27 18/10 1/3 11/3 4/4 4/4 26/27 Avg 5.2 3.7 3.9 4.0 4.0 0.5 5.2 4.0 4.0 4.0 4.0 4.0 4.1	0/0 3/4 1/1 3/4 1/1 0/0 20/25 21/29 550 46 15 27 12 6 6 6 6 7 12 6 6 7 12 6 7 15 7 15 7 15 7 15 7 15 7 15 7 15 7	PTS 295 251 S TP 0 83 0 78 0 30 0 24 0 18 0 12 0 6 0 6 0 6 0 4 0 295 0 251 TD 1 3 3 3 6 1 7 1 7 0 8 0 8 0 8 0 8 0 8 0 8 0 8 0 8 0 8 0 8	Opponents FIELD GOALS Fritsch Marcol LG Marcol TM Oilers Opponents Fritsch: (31G) (25G, (21G, 33G, 49N) (33G) (38N) (37G, 33G) () (2 Marcol: () () () () () Opponents: (49N, 27: 50G, 44G, 40N) (53N) () (23: 32B) (27G, 22G) (36N) SACKS Stensrud 7.0, Baker 6. 2.0, Bingham 1.0, Hen Oilers 34.0, Opponent TACKLES (Solo-Assi Bingham (112-100-212 Reinfeldt (61-48-109), 94), Bethea (40-37-77 Kennard (26-40-66), Stemrick (33-15-48), E son (6-13-19), Hender Oilers (702-620-1322)	68 1-19 1/1 0/0 0/0 1/1 0/0 1/1 0/0 29G, 17G), 46G, 30C, 31G, 4 () (23G, 4 3G, 31G, 4 () (23G, 4 3G, 43N) (4 , 38G) (50 5, Brazile iderson 1.0 sts 27.0 sts-Total) 2), Brazile valuation (34 stringer (26 3aker (25-1 son (11-7-)	1265 20-29 7/9 1/1 8/10 12/12 () (27G 3) () (45 48B) () () (0) () () (23G, 23G, 23B) (45/45) 40, Xenna (73-68-30) (60-3-43-77) -29-55) 9-44), 1 18), Harr	18.6 30-39 7/8 0/1 10/0 7/8 5/7 , 29G) () (29N) (27G) () (9G) (26R) (3, 20G, (42N) () (42N) () (42N)	63 40-49 4/6 2/2 0/0 4/6 3/7) (41G, 44 , 29G) (25 (28G) (32G, 3 28G) (26G, 444 228G) (38G of 4.0, Beth corry (55-56 (34-34-68) and (32-23-5-9-24), T 2-6)	0 0 0 50+ 0/0 0/0 0/0 0/0 0/0 1/3 33G, G, G
BY PERIOD Oilers Opponents SCORING Fritsch Campbell Barber Casper LG Caster TM Marcol LG Marcol TM Carpenter Caster Johnson T. Wilson Coleman Corker Renfro Thompson Oilers Opponents RUSHING Campbell Carpenter T. Wilson Coleman Coleman Corker Renfro Thompson Oilers Opponents RUSHING Casper LG Cas	TD RU 0 0 0 13 13 13 5 0 0 4 0 0 3 0 0 1 1 0 0 0 0 3 1 1 0 0 0 0 3 4 18 27 8	83 85 PA 0 0 0 5 4 4 3 0 0 0 0 3 2 1 1 0 0 15 16 No 0 15 16 1 1 1 1 1 1 1 1 1 1 1 1 1 1 1 1 1	83 34 RT 0 2 0 0 0 0 0 0 0 0 1 1 0 0 0 0 1 3 3 2 Yds 1934 359 257 82 12 8 8 8 8 3 1 1 0 -22 2635 1811 Cmp	4/4 105 666 PAT 26/27 18/10 1/3 4/4 31/34 26/27 Avg 5.2 3.7, 3.9 12.0 4.0 4.0 0.5 0.0 0.5 4.6 4.1	0/0 3/4 1/1 0/0 20/25 21/29 555 46 15 27 12 66 66 67 67 67 68 75 75 75 75 75 75 75 75 75 75 75 75 75	PTS 295 251 S TP 0 83 0 78 0 30 0 78 0 30 0 24 0 18 0 12 0 6 0 6 0 4 0 295 0 251 TD 13 13 1 1 1 1 0 0 0 0 0 0 18 0 0 18 0 0 18 0 18 0	Opponents FIELD GOALS Fritsch Marcol LG Marcol TM Oillers Opponents Fritsch: (31G) (25G, (21G, 33G, 49N) (33G (38N) (37G, 33G) () (2 Marcol: () () () () () () () Opponents: (49N, 2750G, 44G, 40N) (53N) (44G, 40N) (53N) (44G, 40N) (53N) (12332B) (27G, 22G) (36N SACKS Stensrud 7.0, Baker 6. 2.0, Bingham 1.0, Hen Oillers 34.0, Opponen TACKLES (Solo-Assi Bingham (112-100-212 Reinfeldt (61-48-109), 94), Bethea (40-37-77 Kennard (26-40-66), Stemrick (33-15-48), Eson (6-13-19), Hender Oillers (702-620-1322)	1-19 1/1 0/0 0/0 1/1 0/0 1/1 0/0 29G, 17G), , 46G, 30C 3G, 31G, , (0) () () () () () () () () () () () () ()	1265 20-29 7/9 1/1 8/10 12/12 () (27G 6) () (45 48B) () (30, (25 43B) () (30, (25 6), (45 48B) () (30, (25 6), (45 48B) (73-68-6) (73-68-7) (60-3-7) (90-3-7	18.6 30-39 7/8 0/1 0/00 7/8 5/7 , 29G) () (29N 27G) () (9G) (26G) 3, 20G, (3G) (42N) (; 41), Pe 401 41), Pe 402 41), Pe 403 411, Pe 404 411, Pe 405 411 411 411 411 411 411 411 411 411 41	63 40-49 4/6 2/2 0/0 4/6 3/7) (41G, 44 , 29G) (28 G) (32G, 3 28G) (26((26G, 44) 28G) (38G) 1 4.0, Beth	0 0 0 50+ 0/0 0/0 0/0 0/0 0/0 1/3 6G) 6G) 6G,
BY PERIOD Oilers Opponents SCORING Fritsch Campbell Barber Casper LG Caster TM Marcol LG Marcol TM Carpenter Caster Johnson T. Wilson Coleman Corker Renfro Thompson Oilers Opponents RUSHING Campbell Carpenter T. Wilson Coleman Renfro Casper LG Casper TM Clark Barber Johnson Nielsen Stabler Oilers Opponents	25 63 TD RU 0 0 0 13 13 5 0 0 4 0 0 3 3 0 1 0 0 2 1 1 1 1 0 1 0 0 3 4 18 27 8	83 85 PA 0 0 0 5 4 4 3 0 0 0 0 3 2 2 1 1 0 0 1 5 16 No 0 15 16 1 1 1 1 1 1 1 1 1 1 1 1 1 1 1 1 1	83 34 RT 0 2 0 0 0 0 0 0 0 0 1 1 0 0 0 0 1 0 0 0 1 3 3 2 Yds 1934 359 257 82 12 8 8 8 3 1 1 0 0 -22 2635 1811 Cmp 293	4/4 105 666 26/27 18/10 18/10 11/3 4/4 4/4 31/34 26/27 Avg 12.0 4.0 4.0 1.0 0.5 5.2 6.2 1.0 1.0 1.0 1.0 1.0 1.0 1.0 1.0 1.0 1.0	0/0 3/4 1/1 3/4 1/1 0/0 20/25 21/29 Lg 46 46 66 66 66 66 67 67 67 68 68 68 68 68 68 68 68 68 68 68 68 68	PTS 295 295 251 S TP 0 83 0 78 0 30 0 24 0 18 0 23 0 4 0 18 0 12 0 6 0 6 0 4 0 295 0 251 TD 1 13 1 3 1 1 2 0 0 1 0 1 0 1 0 1 0 1 0 1 0 1 0 1 0 1 0	Opponents FIELD GOALS Fritsch Marcol LG Marcol TM Oilers Opponents Fritsch: (31G) (25G, (21G, 33G, 49N) (33G (38N) (37G, 33G) () (2 Marcol: () () () () () Opponents: (49N, 27: 50G, 44G, 40N) (53N) () (23: 32B) (27G, 22G) (36N SACKS Stensrud 7.0, Baker 6. 2.0, Bingham 1.0, Hen Oilers 34.0, Opponent TACKLES (Solo-Assi Bingham (112-100-212 Reinfeldt (61-48-109), 94), Bethea (40-37-77 Kennard (26-40-66), Stemrick (33-15-48), Eson (6-13-19), Hender Oilers (702-620-1322) Oilers (702-620-1322) Oilers (702-620-1322) Oilers (702-620-1322) Oilers (701-132) Oilers (7	1-19 1/1 0/0 0/0 1/1 0/0 1/1 0/0 1/1 0/0 29G, 17G), 46G, 30C 33G, 31G, () 0 () () (33G, 4) 36, 43N) ((, 38G, 43N) ((, 38G, 43N) ((, 38G, 43N) (, 48G, 48G, 48G, 48G, 48G, 48G, 48G, 48G	1265 20-29 7/9 1/1 8/10 12/12 () (27G 3) () (45 48B) () () (0) () (; 23G, 2 (3) (35) 6.5, Wa 0, Kenna (73-68-7) (73-68-7) (73-68-7) (73-68-7) (73-68-7) (73-68-7) (73-7) (73-7) (73-7) (73-7) (73-7)	18.6 30-39 7/8 0/1 10/0 7/8 5/7 , 29G) () () () () () () () () () () () () () (63 40-49 4/6 2/2 0/0 4/6 3/7) (41G, 46, , 29G) (29 (28G, 44, 28G) (38G on 4.0, Bethalor on 4.0, Bethalor o	0 0 0 50+ 0/0 0/0 0/0 0/0 0/0 1/3 6G() NN) 333G, G, G
BY PERIOD Oilers Opponents SCORING Fritsch Campbell Barber Casper LG Caster TM Marcol LG Marcol TM Carpenter Caster Johnson T. Wilson Coleman Corker Renfro Thompson Oilers Opponents RUSHING Campbell Carpenter T. Wilson Coleman Renfro Casper LG Casper TM Clark Barber Johnson Nielsen Stabler Oilers Opponents	25 63 TD RU 0 0 0 13 13 5 0 4 0 3 0 1 0 0 0 3 3 0 1 0 0 0 3 3 0 2 1 1 1 1 1 0 0 0 3 4 18 27 8	83 85 PA 0 0 0 5 4 4 3 0 0 0 0 3 2 2 1 1 0 0 1 5 16 No 0 15 16 1 1 1 1 1 1 1 1 1 1 1 1 1 1 1 1 1	83 34 RT 0 2 0 0 0 0 0 0 0 0 0 1 1 0 0 0 0 0 1 1 3 2 Yds 1934 359 257 82 12 8 8 8 3 1 1 0 0 -22 2635 1811 Cmp 293 1	4/4 105 666 18/10 1/3 18/10 1/3 4/4 4/4 31/34 26/27 Avg 5.2, 3.7 3.9 4.0, 4.0 4.0 0.5, 0.0 0.1, 5.0 4.6 4.1	0/0 3/4 1/1 3/4 1/1 0/0 20/25 21/29 55/ 46 15 27 12 6 6 6 7 12 6 6 7 12 7 12 8 7 12 8 7 13 14 15 15 15 15 15 15 15 15 15 15 15 15 15	PTS 295 295 251 S TP 0 83 0 78 0 30 0 24 0 18 0 12 0 6 0 6 0 4 0 295 0 251 TD 0 251 13 3 3 6 1 7 0 6 0 7 0 7 0 7 0 7 0 7 0 7 0 7 0 7 0 7 0 7	Opponents FIELD GOALS Fritsch Marcol LG Marcol TM Oilers Opponents Fritsch: (31G) (25G, (21G, 33G, 49N) (33G, (38N) (37G, 33G) () (2 Marcol: () () () () () Opponents: (49N, 27-50G, 44G, 40N) (53N) () (23-32B) (27G, 22G) (36N SACKS Stensrud 7.0, Baker 6. 2.0, Bingham 1.0, Hen Oilers 34.0, Opponent TACKLES (Solo-Assi Bingham (112-100-21) Reinfeldt (61-48-109), 94), Bethea (40-37-77 Kennard (26-40-66), Stemrick (33-15-48), E son (6-13-19), Hender Oilers (702-620-1322) Stemrick (33-15-48), E son (6-13-19), Hender Oilers (702-620-1322) Told Table 1 Told Table 2 Told Table 3 Told Tabl	1-19 1/1 0/0 0/0 1/1 0/0 1/1 0/0 1/1 0/0 29G, 17G), 46G, 30C, 31G, 4() () (23G, 43G, 31G, 4()) (; 43G, 43G, 43N) (; 4, 38G) (50 1.5, Brazile iderson 1.0 1.5, Brazile iders	1265 20-29 7/9 1/1 8/10 8/10 12/12 () (27G 3) () (45 88B) () () (0) () () () () () () () () () () () () ()	18.6 30-39 7/8 0/1 0/0 7/8 5/7 , 29G) () () () () () () () () () () () () () (63 40-49 4/6 2/2 0/0 4/6 3/7) (41G, 46 , 29G) (25 (28G) (44 28G) (38C of 4.0, Beth of 4.0, Beth of 5-9-24), T 2-6)	0 0 0 50+ 0/0 0/0 0/0 0/0 0/0 1/3 6G) NN) 333G, G, G
BY PERIOD Oilers Opponents SCORING Fritsch Campbell Barber Casper LG Caster TM Marcol LG Marcol TM Carpenter Caster Johnson T. Wilson Coleman Corker Renfro Thompson Oilers Opponents RUSHING Campbell Carpenter T. Wilson Coleman Renfro Casper LG Casper TM Clark Barber Johnson Nielsen Stabler Oilers Opponents PASSING Stabler Campbell Nielsen	25 63 TD RU 0 0 0 13 13 13 5 0 0 4 0 0 3 0 0 1 0 0 0 0 3 4 1 0 0 0 0 0 3 4 18 27 8	83 85 PA 0 0 0 0 5 4 4 3 0 0 0 0 3 2 2 1 0 0 0 15 16 No 0 15 16 14 1 2 2 2 1 1 1 1 2 2 1 1 1 5 573 444	83 34 RT 0 2 0 0 0 0 0 0 0 0 1 1 0 0 0 0 1 3 2 Yds 1934 3592 257 82 12 8 8 3 1 1 0 -22 2635 1811 Cmp 293 1 2	4/4 105 666 18/10 1/3 18/10 1/3 11/3 4/4 4/4 26/27 Avg 5.2, 3.7 3.9 5.9, 12.0 0.0 0.5 0.0 0.1 1.5 4.6 4.1 4.6 4.1 64.1 64.1 65.0 65.0 65.0 65.0 65.0 65.0 65.0 65.0	0/0 3/4 19/24 3/4 1/1 0/0 20/25 21/29 556 46 66 66 66 67 67 67 68 75 75 75 75 75 75 75 75 75 75 75 75 75	PTS 295 295 251 S TP 0 83 0 78 0 30 0 24 0 18 0 12 0 6 0 6 0 4 0 295 0 251 TD 1 13 1 1 1 1 2 0 0 3 0 4 0 18 8 18 8 11 1 1 1 1 2 0 0 3 0 4 0 18 8 18 8 18 8 19 8 19 8 19 8 19 8 19 8	Opponents FIELD GOALS Fritsch Marcol LG Marcol TM Oillers Opponents Fritsch: (31G) (25G, (21G, 33G, 49N) (33G (38N) (37G, 33G) () (2 Marcol: () () () () () () () Opponents: (49N, 27: 50G, 44G, 40N) (53N) (44G, 40N) (53N) (44G, 40N) (53N) (100 Components Co	68 1-19 1/1 0/0 0/0 1/1 0/0 1/1 0/0 29G, 17G), 46G, 30C 3G, 31G, 4 0() () () () () () () () () () () () () (1265 20-29 7/9 1/1 1/1 8/10 12/12 () (27G 6) () (45 48B) () (33-68-3) (73-68	18.6 30-39 7/8 0/1 10/0 7/8 5/7 , 29G) () (29N 9/3 , 29G) (26) 3, 20G, 3, 20G, 441), Pe 141),	63 40-49 4/6 2/2 0/0 4/6 3/7) (41G, 44, 29G) (25 28G) (26G, 44) 28G) (32G, 36G, 44) 28G) (34G, 44) 28G) (34G, 44) 28G) (36G, 44) 28G) (36G, 44) 28G) (36G, 44) 28G) (36G, 44) 36G, 44 37G, 46G, 44 38G, 46G, 46G, 46G, 46G, 46G, 46G, 46G, 46	0 0 0 50+ 0/0 0/0 0/0 0/0 0/0 1/3 6G) NN) 33G, G, G, G, S) 1-111), 39- 0/0 1/3 6G NN
BY PERIOD Oilers Opponents SCORING Fritsch Campbell Barber Casper LG Caster TM Marcol LG Marcol TM Carpenter Caster Johnson T. Wilson Coleman Corker Renfro Thompson Oilers Opponents RUSHING Campbell Carpenter T. Wilson Coleman Renfro Casper LG Casper TM Clark Barber Johnson Nielsen Stabler Oilers Opponents	25 63 TD RU 0 0 0 13 13 5 0 0 4 0 0 3 0 0 1 0 0 0 0 3 1 0 0 0 0 0 3 1 1 0 0 0 0 3 3 3 3 0 2 1 1 1 1 0 1 0 0 0 3 4 18 27 8	83 85 PA 0 0 0 0 5 4 4 3 0 0 0 0 3 2 2 1 1 0 0 0 15 16 16 10 11 1 1 1 1 1 1 1 1 1 1 1 1 1 1	83 34 RT 0 2 0 0 0 0 0 0 0 0 1 1 0 0 0 0 0 1 0 0 0 1 3 3 2 Yds 1934 359 257 82 122 88 8 3 1 1 0 0 -22 2635 1811 Cmp 293 1 2 296	4/4 105 666 26/27 18/10 11/3 18/10 11/3 4/4 4/4 31/34 26/27 Avg 12.0 4.0 4.0 4.0 5.2 6.2 7 4.0 6.4 1.5 6.0 6.0 6.0 6.0 6.0 6.0 6.0 6.0 6.0 6.0	0/0 3/4 1/1 3/4 1/1 0/0 20/25 21/29 Lg 550 46 66 66 63 33 1 40 0 0 0 0 0 0 0 0 0 0 0 0 0 0 0 0 0	PTS 295 295 251 S TP 0 83 0 78 0 30 0 24 0 18 0 23 0 4 0 18 0 12 0 12 0 6 0 6 0 6 0 4 0 295 1 13 3 3 1 1 1 1 2 0 0 6 0 0 6 0 0 6 0 0 7 10 6 0 0 7 10 7 10 7 10 7 10 7 10 7 10 7 10	Opponents FiELD GOALS Fritsch Marcol LG Marcol TM Oilers Opponents Fritsch: (31G) (25G, (21G, 33G, 49N) (33G (38N) (37G, 33G) () (2 Marcol: () () () () () Opponents: (49N, 27: 50G, 44G, 40N) (53N) () (23: 32B) (27G, 22G) (36N SACKS Stensrud 7.0, Baker 6. 2.0, Bingham 1.0, Hen Oilers 34.0, Opponent TACKLES (Solo-Assi Bingham (112-100-212 Reinfeldt (61-48-109), 94), Bethea (40-37-77 Kennard (26-40-66), Stemrick (33-15-48), E son (6-13-19), Hender Oilers (702-620-1322) Oilers (702-620-1322) Oilers (702-620-1322) Oilers (702-630-1320) Oilers (703-630-1330) Oilers (703-630-1330) Oilers (703-630-63) Oilers (703-630-630-63) Oilers (703-630-630-63) Oilers (703-630-630-63) Oilers (703-630-630-630-63) Oilers (703-630-630-630-630-630-630-6	68 1-19 1/1 0/0 0/0 1/1 0/0 29G, 17G), 46G, 30C 33G, 31G, () () () () () () () () () () () () ()	1265 20-29 7/9 1/1 1/1 8/10 12/12 () (27G 3) () (45 48B) () () () () () () (23G, 23G, 23G, 23G, 23G, 23G, 23G, 23G,	18.6 30-39 7/8 0/1 10/0 7/8 5/7 , 29G) () () () () () () () () () () () () () (63 40-49 4/6 2/2 0/0 4/6 3/7) (41G, 46, 29G) (28G) (26G, 444) (28G) (38G) 1 4.0, Beth 1 4.0, Beth 1 5.9-24), T 2-6) 8 Ratii 4 68 1 135 1 96 1 70	0 0 0 50+ 0/0 0/0 0/0 0/0 0/0 1/3 63G, 3, 33G, 33G, 33G, 33G, 33G, 33G,
BY PERIOD Oilers Opponents SCORING Fritsch Campbell Barber Casper LG Caster TM Marcol LG Marcol TM Carpenter Caster Johnson T. Wilson Coleman Corker Renfro Thompson Oilers Opponents RUSHING Campbell Carpenter T. Wilson Coleman Renfro Casper LG Casper TM Clark Barber Johnson Nielsen Stabler Oilers Opponents PASSING Stabler Campbell Nielsen	25 63 TD RU 0 0 0 13 13 5 0 0 4 0 0 3 0 0 1 0 0 0 0 3 1 0 0 0 0 0 3 1 1 0 0 0 0 3 3 3 3 0 2 1 1 1 1 0 1 0 0 0 3 4 18 27 8	83 85 PA 0 0 0 0 5 4 4 3 0 0 0 0 3 2 2 1 1 0 0 0 15 16 16 10 11 1 1 1 1 1 1 1 1 1 1 1 1 1 1	83 34 RT 0 2 0 0 0 0 0 0 0 0 1 1 0 0 0 0 1 3 2 Yds 1934 3592 257 82 12 8 8 3 1 1 0 -22 2635 1811 Cmp 293 1 2	4/4 105 666 18/10 1/3 18/10 1/3 11/3 4/4 4/4 26/27 Avg 5.2, 3.7 3.9 5.9, 12.0 0.0 0.5 0.0 0.1 1.5 4.6 4.1 4.6 4.1 64.1 64.1 65.0 65.0 65.0 65.0 65.0 65.0 65.0 65.0	0/0 3/4 1/1 3/4 1/1 0/0 20/25 21/29 Lg 550 46 66 66 63 33 1 40 0 0 0 0 0 0 0 0 0 0 0 0 0 0 0 0 0	PTS 295 295 251 S TP 0 83 0 78 0 30 0 24 0 18 0 12 0 6 0 6 0 4 0 295 0 251 TD 1 13 1 1 1 1 2 0 0 3 0 4 0 18 8 18 8 11 1 1 1 1 2 0 0 3 0 4 0 18 8 18 8 18 8 19 8 19 8 19 8 19 8 19 8	Opponents FIELD GOALS Fritsch Marcol LG Marcol TM Oillers Opponents Fritsch: (31G) (25G, (21G, 33G, 49N) (33G (38N) (37G, 33G) () (2 Marcol: () () () () () () () Opponents: (49N, 27: 50G, 44G, 40N) (53N) (44G, 40N) (53N) (44G, 40N) (53N) (100 Components Co	68 1-19 1/1 0/0 0/0 1/1 0/0 1/1 0/0 29G, 17G), 46G, 30C 3G, 31G, 4 0() () () () () () () () () () () () () (1265 20-29 7/9 1/1 1/1 8/10 12/12 () (27G 6) () (45 48B) () (33-68-3) (73-68	18.6 30-39 7/8 0/1 10/0 7/8 5/7 , 29G) () (29N 9/3 , 29G) (26) 3, 20G, (3, 28G) (42N) (; 41), Pe 141),	63 40-49 4/6 2/2 0/0 4/6 3/7) (41G, 46, 29G) (28G) (26G, 444) (28G) (38G) 1 4.0, Beth 1 4.0, Beth 1 5.9-24), T 2-6) 8 Ratii 4 68 1 135 1 96 1 70	0 0 0 50+ 0/0 0/0 0/0 0/0 0/0 1/3 6G) NN) 33G, G, G, G, S) 1-111), 39- 0/0 1/3 6G NN

USUAL STARTING LINEUP OFFENSE WR Billy Johnson (84) Dave Casper (87) Leon Gray (74) or **TE** LG Bob Young (63) Carl Mauck (55) С RG Ed Fisher (60) RT TE WR Morris Towns (76) Mike Barber (86) Mike Renfro (82) Ken Stabler (12) RB FB Earl Campbell (34) Tim Wilson (45) Andy Dorris (69) Ken Kennard (71) LE NT RE Elvin Bethea (65) OLB Ted Washington (59) ILB Art Stringer (56) Daryl Hunt (50) ILB Gregg Bingham (54) Robert Brazile (52) J.C. Wilson (33) Greg Stemrick (27) OLB LCB RCB SS FS Vernon Perry (32) Mike Reinfeldt (37) **SPECIALISTS** Toni Fritsch (16) Cliff Parsley (18) Pro Bowl GM/Head Coach: Bum Phillips Asst. Coaches: Ed Biles (def. coord.), Andy Bourgeois (off. backs), Joe Bugel (off. line), King Hill (WR/QB), Wade Phillips (DL), Bob Gambold (DB), John Paul Young (ST/LB)

AFC EAST	w	L	т	Pct
Buffalo	11	L	0	.688
New England	10	5 6	0	.625
Miami	8	8	0	.500
Baltimore	7	9	-	
	4		0	.438
N.Y. Jets	-	12	0	.250
AFC CENTRAL	W	L	T	Pct
Cleveland	11	5	0	.688
* Houston	11	5	0	.688
Pittsburgh	9	7	0	.563
Cincinnati	6	10	0	.375
AFC WEST	W	L	Т	Pct
San Diego	11	5	0	.688
* Oakland	11	5	0	.688
Kansas City	8	8	0	.500
Denver	8	8	0	.500
Seattle NATIONAL FOOT				
Seattle NATIONAL FOOT	BALL C	ONFERE	NCE ST	ANDINGS
Seattle NATIONAL FOOT NFC EAST	BALL C	ONFERE L	NCE ST	ANDINGS Pct
Seattle NATIONAL FOOT NFC EAST Philadelphia	**************************************	ONFERE L 4	NCE ST	ANDINGS Pct .750
Seattle NATIONAL FOOT NFC EAST Philadelphia * Dallas	**************************************	ONFERE L 4 4	NCE ST	Pct .750 .750
Seattle NATIONAL FOOT NFC EAST Philadelphia Dallas Washington	**************************************	ONFERE L 4 4 10	T 0 0 0	Pct .750 .750 .375
Seattle NATIONAL FOOT NFC EAST Philadelphia Dallas Washington St. Louis	**************************************	ONFERE L 4 4 10 11	T 0 0 0 0 0	Pct .750 .750 .375 .313
Seattle NATIONAL FOOT NFC EAST Philadelphia Dallas Washington St. Louis N.Y. Giants	**************************************	DNFERE L 4 4 10 11 12	T 0 0 0 0 0 0 0 0 0 0 0 0 0 0 0 0 0 0 0	Pct .750 .750 .375 .313 .250
Seattle NATIONAL FOOT NFC EAST Philadelphia Dallas Washington St. Louis N.Y. Giants NFC CENTRAL	**************************************	DNFERE L 4 4 10 11 12 L	T 0 0 0 0 0 0 T	Pct .750 .750 .375 .313 .250 Pct
Seattle NATIONAL FOOT NFC EAST Philadelphia Dallas Washington St. Louis N.Y. Giants NFC CENTRAL Minnesota	**************************************	DNFERE L 4 4 10 11 12 L 7	T 0 0 0 0 0 0 0 0 0 0 0 0 0 0 0 0 0 0 0	Pct .750 .750 .375 .313 .250 Pct .563
Seattle NATIONAL FOOT NFC EAST Philadelphia Dallas Washington St. Louis N.Y. Giants NFC CENTRAL Minnesota Detroit	**************************************	DNFERE L 4 4 10 11 12 L 7 6	T 0 0 0 0 0 0 T	Pct .750 .750 .375 .313 .250 Pct .563 .625
Seattle NATIONAL FOOT NFC EAST Philadelphia Dallas Washington St. Louis N.Y. Giants NFC CENTRAL Minnesota Detroit Chicago	**************************************	NFERE L 4 4 10 11 12 L 7 6 9	T 0 0 0 0 0 T 0 0 0 0 0 0 0 0 0 0 0 0 0	Pct .750 .375 .313 .250 Pct .563 .625 .438
Seattle NATIONAL FOOT NFC EAST Philadelphia Dallas Washington St. Louis N.Y. Giants NFC CENTRAL Minnesota Detroit Chicago Tampa Bay	**************************************	ONFERE L 4 4 10 11 12 L 7 6 9 10	T 0 0 0 0 T 0 0 0 1	Pct .750 .750 .375 .313 .250 Pct .563 .625 .438 .344
Seattle NATIONAL FOOT NFC EAST Philadelphia Dallas Washington St. Louis N.Y. Giants NFC CENTRAL Minnesota Detroit Chicago Tampa Bay Green Bay	**************************************	NFERE L 4 4 10 11 12 L 7 6 9	T 0 0 0 0 0 T 0 0 0 0 0 0 0 0 0 0 0 0 0	Pct .750 .750 .375 .313 .250 Pct .563 .625 .438 .344
Seattle NATIONAL FOOT NFC EAST Philadelphia Dallas Washington St. Louis N.Y. Giants NFC CENTRAL Minnesota Detroit Chicago Tampa Bay	**************************************	ONFERE L 4 4 10 11 12 L 7 6 9 10	T 0 0 0 0 T 0 0 0 1	Pct .750 .750 .375 .313 .250 Pct .563 .625 .438 .344
Seattle NATIONAL FOOT NFC EAST Philadelphia Dallas Washington St. Louis N.Y. Giants NFC CENTRAL Minnesota Detroit Chicago Tampa Bay Green Bay	**************************************	DNFERE L 4 4 10 11 12 L 7 6 9 10 10	T 0 0 0 0 0 T 0 0 0 1 1 1	Pct .750 .750 .375 .313 .250 Pct .563 .625 .438 .344
Seattle NATIONAL FOOT NFC EAST Philadelphia Dallas Washington St. Louis N.Y. Giants NFC CENTRAL Minnesota Detroit Chicago Tampa Bay Green Bay NFC WEST Atlanta	**************************************	DNFERE L 4 4 10 11 12 L 7 6 9 10 10 L	T 0 0 0 0 0 T 0 0 0 1 1 T T	Pct .750 .375 .313 .250 Pct .563 .625 .438 .344 Pct
Seattle NATIONAL FOOT NFC EAST Philadelphia Dallas Washington St. Louis N.Y. Giants NFC CENTRAL Minnesota Detroit Chicago Tampa Bay Green Bay NFC WEST	**BALL CI** **W** 12** 12** 6	DNFERE L 4 4 10 11 12 L 7 6 9 10 10 L 4	T 0 0 0 0 0 T 0 0 0 1 1 T 0 0 0 0 1 T 0 0 0 0	Pct .750 .750 .375 .313 .250 Pct .563 .625 .438 .344 .344 .750

History Tennessee Titans 2022 Media Guide

1979 SEASON (II-5 REGULAR SEASON, 2-1 PLAYOFFS) · 2ND PLACE AFC CENTRAL

DATE	OPPONENT	SCORE	W/L	ATT
Sep. 2	at Washington	29-27	W	54,582
Sep. 9	at Pittsburgh	7-38	L	49,792
Sep. 16	KANSAS CITY	20-6	W	45,684
Sep. 23	at Cincinnati	30-27*	W	45,615
Sep. 30	CLEVELAND	31-10	W	48,915
Oct. 7	ST. LOUIS	17-24	L	53,043
Oct. 14	at Baltimore	28-16	W	45,021
Oct. 21	at Seattle	14-34	L	60,705
Oct. 28	NY JETS	27-24*	W	45,825
Nov. 5	at Miami	9-6	W	70,273
Nov. 11	OAKLAND	31-17	W	48,614
Nov. 18	CINCINNATI	42-21	W	49,829
Nov. 22	at Dallas	30-24	W	63,897
Dec. 2	at Cleveland	7-14	L	69,112
Dec. 10	PITTSBURGH	20-17	W	55,293
Dec. 16	PHILADELPHIA	20-26	L	49,407
Dec. 23	DENVER	13-7	W	48,776
Dec. 29	at San Diego	17-14	W	51,192
Jan. 6	at Pittsburgh	13-27	L	50,475
* Overtime				

		TITA			OPP
Total First Downs		_	268		304
Rushing			149		125
Passing		1	100		158
Penalty			19		21
3rd Down: Made/Att		107/2			97/226
3rd Down Pct.		4	2.3		42.9
4th Down: Made/Att					
4th Down Pct.					
Possession Avg.			:42		29:18
Total Net Yards			327		4990
Avg. Per Game			1.7		311.9
Total Plays		10)34		1038
Avg. Per Play			4.7		4.8
Net Yards Rushing		25	571		2225
Avg. Per Game		16	0.7		139.1
Total Rushes		6	316		522
Net Yards Passing		22	256		2765
Avg. Per Game		14	1.0		172.8
Sacked/Yards Lost		32/2	238		51/421
Gross Yards		24	194		3186
Att./Comp.		386/1	195	4	65/242
Completion Pct.		5	0.5		52.0
Had Intercepted			21		34
Punts/Average		93/4	0.6		73/41.0
Net Punting Avg.		93/3	1.7	7	73/35.8
Penalties/Yards		109/9	942	1	03/920
Fumbles/Ball Lost		31	/11		29/16
Touchdowns			43		40
Rushing			24		19
Passing			17		18
Returns			2		3
BY PERIODS 1	2	3	4	ОТ	PTS

DI PERIODO					3	4 0		FIS
Oilers		58	144	8	1 7	3 (6	362
Opponents		81	87	5	0 11	3 (0	331
SCORING	TD	RU	PA	RT	PAT	FG	S	TP
Campbell	19	19	0	0			0	114
Fritsch	0	0	0	0	41/43	21/25	0	104
Burrough	6	0	6	0			0	36
Carpenter	4	3	1	0			0	24
Barber	3	0	3	0			0	18
T. Wilson	3	2	1	0			0	18
Renfro	2	0	2	0			0	12
Baker	1	0	0	1			0	6
Caster	1	0	1	0			0	6
Coleman	1	0	1	0			0	6
Johnson	1	0	1	0			0	6
Merkens	1	0	1	0			0	6
J.C. Wilson	1	0	0	1			0	6
Oilers	43	24	17	2	41/43	21/25	0	362
Opponents	40	19	18	3	37/40	18/28	0	331

Oilers	43	24	17	2 4	1/43	21/25	0 ;	362
Opponents	40	19	18	3 3	7/40	18/28	0 3	331
RUSHING			No	Yds	Avg	Lg		TD
Campbell			368	1697	4.6	61t		19
Carpenter			92	355	3.9	13		3
T. Wilson			84	319	3.8	19		2
Coleman			21	81	3.9	10		0
Clark			22	51	2.3	7		0
Caster			4	25	6.3	10		0
Pastorini			15	23	1.5	14		0
King			3	9	3.0	4		0
Nielsen			5	7	1.4	7		0
Barber			2	4	2.0	6		0
Oilers			616	2571	4.2			24
Opponents			522	2225	4.3			19
- 1-1-								

RECEIVING	No	Yds	Avg	Lg	TD
Burrough	40	752	18.8	55t	6
T. Wilson	29	208	7.2	24t	1
Barber	27	377	14.0	37t	3
Caster	18	239	13.3	36	1
Renfro	16	323	20.2	49	2
Carpenter	16	116	7.3	22	1
Campbell	16	94	5.9	46	0
Coleman	12	114	9.5	17	1
Johnson	6	108	18.0	29	1
Clark	6	58	9.7	38	0
Rucker	4	40	10.0	16	0
Merkens	3	44	14.7	20	1
Ellender	1	15	15.0	15	0
Groth	1	6	6.0	6	0
Oilers	195	2494	12.8	55t	17
Opponents	242	3186	13.2	56t	18
INTERCEPTIONS	No	Yds	Avg	Lg	TD
Reinfeldt	12	205	17.1	39	0

Opponents	242	3100	13.2	301	10
INTERCEPTIONS	No	Yds	Avg	Lg	TD
Reinfeldt	12	205	17.1	39	0
J.C.Wilson	6	135	22.5	66	1
Bingham	3	78	26.0	54	0
Perry	3	33	11.0	24	0
Stemrick	2	50	25.0	50	0
Brazile	2	45	22.5	26	0
Alexander	2	27	13.5	19	0
Hartwig	2	24	12.0	24	0
Stringer	2	21	10.5	21	0
Oilers	34	618	18.2	66	1
Opponents	21	290	13.8	68	1

110	1 45	7119	1401			-9	
93	3777	40.6	31.7	5	14	59	0
93	3777	40.6	31.7	5	14	59	0
73	2992	41.0	35.8	8	19	57	0
RNS	No	FC	Yds	Avg	L	g	TD
	93 93 73	93 3777 93 3777	93 3777 40.6 93 3777 40.6 73 2992 41.0	93 3777 40.6 31.7 93 3777 40.6 31.7 73 2992 41.0 35.8	93 3777 40.6 31.7 5 93 3777 40.6 31.7 5 73 2992 41.0 35.8 8	93 3777 40.6 31.7 5 14 93 3777 40.6 31.7 5 14 73 2992 41.0 35.8 8 19	93 3777 40.6 31.7 5 14 59 93 3777 40.6 31.7 5 14 59 73 2992 41.0 35.8 8 19 57

Ellender	31	2	203	6.5	36	0
Johnson	4	0	17	4.3	16	0
Merkes	2	5	6	3.0	6	0
Coleman	1	0	-5	-5.0	-5	0
Thompson	0	1	0	0.0	0	0
Oilers	38	8	221	5.8	36	0
Opponents	64	9	726	11.3	55t	1
KICKOFF RETUR	NS	No	Yds	Ava	La	TD

Ellender	24	514	21.4	35	0
Coleman	16	321	20.1	27	0
Hartwig	13	238	18.3	37	0
Johnson	4	37	9.3	12	0
Carpenter	2	34	17.0	17	0
T. Wilson	2	30	15.0	15	0
Merkens	2	22	11.0	13	0
Groth	1	21	21.0	21	0
King	1	17	17.0	17	0
Caster	1	0	0.0	0	0
Stemrick	1	0	0.0	0	0
Oilers	67	1234	18.4	37	0
Opponents	69	1310	19.0	58	0

FIELD GOALS	1-19	20-29	30-39	40-49	50+
Fritsch	0/0	7/7	5/6	7/10	2/2
Oilers	0/0	7/7	5/6	7/10	2/2
Opponents	0/0	2/3	8/12	5/9	3/4

Fritsch: (41G, 46G, 26G) () (28G, 23G) (33G, 47G, 29G) (28G) (51G) () () (31N, 47G, 35G) (46G, 48N, 48G, 39G) (51G) () (27G) (43B) (44N, 24G, 34G) (44G, 37G)

Opponents: (37G, 39G, 70N) (45G, 42N) (27N) (52G, 48N, 55G, 32N) (44G, 32) (24G) (35N, 34G) (48G, 30G) (31G) (32G, 51G) (32G) () (44G) (36N, 41N) (37G, 41N) (22G,41G)

PUNTING

Baker 15.5, Dorris 9.5, Washington 8.0, Brazile 5.0, Kennard 4.5, Culp 3.0, Stensrud 2.0, Bingham 1.0

Oilers 51.0, Opponents 32.0

TACKLES (Solo-Assists-Total)
Bingham (100-103-203), Brazile (86-58-144), Perry (55-56-111), Dorris (44-48-92), Stringer (59-32-91), Wilson (57-43,100), Reinfeldt (50-38-88), Washington (66-21-87), Culp (54-24-78), Bethea (34-31-65), Hunt (26-36-62), Stemrick (40-16-56), Baker (32-22-54), Thompson (22-13-35), Kennard (19-15-34), Hartwig (8-3-11), Stensrud ((5-3-8), Currier (5-1-6) Oilers (762-560-1322)

	USUAL STARTING LINEUP
OFFENSE	

WR	Ken Burrough (00)
LT	Leon Gray (74)
LG	Conway Hayman (70
С	Carl Mauck (55)
RG	Ed Fisher (60)
RT	Morris Towns (76)
TE	Mike Barber (86)
WR	Rich Caster (88)
QB	Dan Pastorini (7)
RB	Earl Campbell (34)
FB	Tim Wilson (45)

DEFENSE Andy Dorric (60)

ᆫ	Andy Doms (69)
NT	Curley Culp (78)
RE	Elvin Bethea (65)
OLB	Ted Washington (59)
ILB	Gregg Bingham (54)
ILB	Art Stringer (56)
	Daryl Hunt (50)
OLB	Robert Brazile (52)
LCB	J.C. Wilson (33)
RCB	Greg Stemrick (27)
SS	Vernon Perry (32)

SPECIALISTS

Toni Fritsch (16) Cliff Parsley (18)

NFL MOST VALUABLE PLAYER

Mike Reinfeldt (37)

Earl Campbell

Pro Bowl All-Pro

GM/Head Coach: Bum Phillips

Asst. Coaches: Ed Biles (def. coord./LB), Andy Bourgeois (off. backs), Joe Bugel (off. line), King Hill (WR), Wade Phillips (DL), Bob Gambold (DB), John Paul Young (ST)

AMERICAN FOOTBALL CONFERENCE STANDINGS

AFC EAST	w	L	т	Pct
Miami	10	6	0	.625
New England	9	7	0	.563
N.Y. Jets	8	8	0	.500
Buffalo	7	9	0	.438
Baltimore	5	11	0	.313
AFC CENTRAL	W	L	Т	Pct
Pittsburgh	12	4	0	.750
* Houston	11	5	0	.688
Cleveland	9	7	0	.563
Cincinnati	4	12	0	.250
AFC WEST	W	L	Т	Pct
San Diego	12	4	0	.750
* Denver	10	6	0	.625
Seattle	9	7	0	.563
Oakland	9	7	0	.563
Kansas City	7	9	0	.438

NATIONAL FOOTBALL CONFERENCE STANDINGS

NFC EAST	W	L	Т	Pct
Dallas	11	5	0	.688
* Philadelphia	11	5	0	.688
Washington	10	6	0	.625
N.Y. Giants	6	10	0	.375
St. Louis	5	11	0	.313
AFC CENTRAL	W	L	Т	Pct
Tampa Bay	10	6	0	.625
* Chicago	10	6	0	.625
Minnesota	7	9	0	.438
Green Bay	5	11	0	.313
Detroit	2	14	0	.125
AFC WEST	W	L	Т	Pct
Los Angeles	9	7	0	.563
New Orleans	8	8	0	.500
Atlanta	6	10	0	.375
San Francisco	2	14	0	.125

* Wild Card for Playoffs

PASSING	Att	Cmp	Pct	Yards	Yds/Att	TD	Int	Lg	Sk/Yds	Rating
Pastorini	324	163	50.3	2090	6.45	14	18	55t	29/212	62.1
G. Nielsen	61	32	52.5	404	6.62	3	3	41	3/26	69.3
Burrough	1	0	0.0	0	0.00	0	0	0	0/0	39.6
Oilers	386	195	50.5	2494	6.46	17	21	55t	32/238	63.1
Opponents	465	242	52.0	3186	6.85	18	34	56t	51/421	56.4

1978 SEASON (10-6 REGULAR SEASON, 2-1 PLAYOFFS) · 2ND PLACE AFC CENTRAL

DATE	OPPONENT	SCORE	W/L	ATT
Sep. 3	at Atlanta	14-20	L	57,328
Sep. 10	at Kansas City	20-17	W	40,213
Sep. 17	SAN FRANCISCO	20-19	W	46,161
Sep. 24	LOS ANGELES	6-10	L	45,749
Oct. 1	at Cleveland	16-13	W	72,776
Oct. 8	at Oakland	17-21	L	52,550
Oct. 15	BUFFALO	17-10	W	47,727
Oct. 23	at Pittsburgh	24-17	W	48,021
Oct. 29	at Cinncinnati	13-28	L	50,532
Nov. 5	CLEVELAND	14-10	W	45,827
Nov. 12	at New England	26-23	W	60,356
Nov. 20	MIAMI	35-30	W	50,290
Nov. 26	CINCINNATI	17-10	W	43,245
Dec. 3	PITTSBURGH	3-13	L	54,261
Dec. 10	at New Orleans	17-12	W	63,169
Dec. 17	SAN DIEGO	24-45	L	49,554
Dec. 24	at Miami	17-9	W	70,036
Dec. 31	at New England	31-14	W	61,297
Jan. 7	at Pittsburgh	5-34	L	49,417
* Overtime				

		TITAN	10		OPP
Total First Downs		TITAN	76		292
Rushing		_	35		120
Passing		-	19		144
Penalty			22		28
3rd Down: Made/Att		100/2			90/225
3rd Down Pct.		43			40.0
4th Down: Made/Att		70	,. ı		40.0
4th Down Pct.					
Possession Avg.		29:	11		30:16
Total Net Yards		48			4914
Avg. Per Game		300			307.1
Total Plays			93		1021
Avg. Per Play		-	1.8		4.8
Net Yards Rushing		24			2072
Avg. Per Game		154			129.5
Total Rushes		6	03		556
Net Yards Passing		23	38		2842
Avg. Per Game		146	5.1		177.6
Sacked/Yards Lost		17/1	35		37/283
Gross Yards		24	73		3125
Att./Comp.		373/2	01	4	28/240
Completion Pct.		53	3.9		56.1
Had Intercepted			17		17
Punts/Average		92/38	3.5	8	81/42.7
Net Punting Avg.		92/31	.5	8	81/35.1
Penalties/Yards		102/8	33		99/940
Fumbles/Ball Lost		35/	21		28/16
Touchdowns		;	35		34
Rushing			19		14
Passing			16		17
Returns			0		3
BY PERIODS 1	2	3	4	ОТ	PTS

BY PERIODS		_1_	2	- 3				PIS
Oilers		38	80	65	5 100) 0		283
Opponents		43	119	67	7 69	9 0		298
SCORING	TD	RU	PA	RT	PAT	FG	S	TP
Campbell	13	13	0	0			0	78
Fritsch	0	0	0	0	31/32	14/18	0	73
Carpenter	5	5	0	0			0	30
Caster	5	0	5	0			0	30
Barber	3	0	3	0			0	18
Burrough	2	0	2	0			0	12
Coleman	2	1	1	0			0	12
Renfro	2	0	2	0			0	12
Woods	2	0	2	0			0	12
T. Wilson	1	0	1	0			0	6
Oilers	35	19	16	0	31/32	14/18	0	283
Opponents	34	14	17	3	33/34	19/32	2	298
RUSHING			No	Yds				TD
Campbell			302	1450) 4.8	3 81t		13
T. Wilson			126	431				0
Carpenter			82	348	3 4.2	2 20		5
Coleman			61	188	3.1	1 16		1
Caster			5	32	2 6.4	1 11		0
Barber			2	14	1 7.0) 13		0
Pastorini			18	11	1 0.6	5 11		0
Renfro			1	9	9.0) 9		0
Woods			2	4	1 2.0) 5		0
Duncan			1	(0.0			0
Burrough			3	-11	1 -3.7	7 1		0
Oilers			603	2476	6 4.1	l 81t		19

556 2072

Opponents

RECEIVING	No	Yds	Avg	Lg	TD
Burrough	47	642	13.3	44	2
Barber	32	513	16.0	72t	3
Renfro	26	339	13.0	58t	2
Caster	20	316	15.8	47t	5
Coleman	19	246	12.9	33	1
Carpeter	17	150	8.8	37	0
T. Wilson	15	91	6.1	14	1
Campbell	12	48	4.0	20	0
Woods	6	96	16.0	80t	2
Rucker	2	38	19.0	22	0
Duncan	2	0	0.0	0	0
B. Johnson	1	10	10.0	10	0
Merkens	1	6	6.0	6	0
Sampson	1	-4	-4.0	-4	0
Oilers	201	2473	12.3	80t	16
Opponents	240	3125	13.0	58t	17
INTERCEPTIONS	No	Yds	Avg	Lg	TD
A La como al a m			400	-00	$\overline{}$

No	Yds	Avg	Lg	TD
5	51	10.2	29	0
3	65	21.7	38	0
2	10	5.0	10	0
1	30	30.0	30	0
1	20	20.0	20	0
1	8	8.0	8	0
1	6	6.0	6	0
1	6	6.0	6	0
1	3	3.0	3	0
1	0	0.0	0	0
17	199	11.7	38	0
17	174	10.2	33	0
	5 3 2 1 1 1 1 1 1 1 1 1	5 51 3 65 2 10 1 30 1 20 1 8 1 6 1 6 1 6 1 3 1 0	5 51 10.2 3 65 21.7 2 10 5.0 1 30 30.0 1 20 20.0 1 8 8.0 1 6 6.0 1 6 6.0 1 3 3.0 1 0 0.0	5 51 10.2 29 3 65 21.7 38 2 10 5.0 10 1 30 30.0 30 1 20 20.0 20 1 8 8.0 8 1 6 6.0 6 1 6 6.0 6 1 3 3.0 3 1 0 0.0 0

PUNTING	No	Yds	Avg	Net	ТВ	In	Lg	В
Parsley	91	3539	38.9	31.5	6	20	59	1
Oilers	92	3539	38.5	31.5	6	20	59	1
Opponents	81	3462	42.7	35.1	10	19	65	0

No	FC	Yds	Ava	La	TD
16	1	142	8.9	32	0
13	1	132	10.2	42	0
9	0	82	9.1	14	0
8	0	60	7.5	20	0
2	0	-2	-1.0	0	0
0	2	0		0	0
46	4	416	9.0	42	0
53	20	517	9.8	82t	1
NS	No	Yds	Avg	Lg	TD
	16 13 9 8 2 0 46	16 1 13 1 9 0 8 0 2 0 0 2 46 4 53 20	16 1 142 13 1 132 9 0 82 8 0 60 2 0 -2 0 2 0 46 4 416 53 20 517	16 1 142 8.9 13 1 132 10.2 9 0 82 9.1 8 0 60 7.5 2 0 -2 -1.0 0 2 0 46 4 416 9.0 53 20 517 9.8	16 1 142 8.9 32 13 1 132 10.2 42 9 0 82 9.1 14 8 0 60 7.5 20 2 0 -2 -1.0 0 0 2 0 0 46 4 416 9.0 42 53 20 517 9.8 82t

KICKOFF RETURNS	No	Yds	Avg	Lg	TD
Dirden	32	780	24.4	60	0
Poole	4	107	26.8	31	0
Davis	4	98	24.5	31	0
B. Johnson	4	73	18.3	22	0
Turner	4	69	17.3	23	0
Woods	3	59	19.7	24	0
Coleman	2	40	20.0	23	0
Duncan	2	38	19.0	21	0
Southard LG	2	47	23.5	26	0
T. Wilson	2	29	14.5	16	0
Carpenter	1	11	11.0	11	0
Oilers	58	1304	22.5	60	0
Opponents	61	1360	22.3	47	0

FIELD GOALS	1-19	20-29	30-39	40-49	50-
Fritsch	2/2	2/3	7/9	3/4	0/0
Oilers	2/2	2/3	7/9	3/4	0/0
Opponents	2/2	4/8	7/10	6/10	0/2

Fritsch: () (33G, 49G) (38G, 39N, 19G) (32G, 20G) (19G) (35G) (23N, 43G) (39G) () (30N) () () (38G) (37G, 43N) (22G) (43G) Opponents: (43N, 30G, 48G) (50N, 41G) (26G, 19G, 46N) (25G, 29B) (41G, 40G) () (33G) (31N, 30G) (45N) (52N, 40G) (32G, 34G, 37G, 38N, 25N) () (34G, 38N) (41G, 43N, 23G, 24N) (23N, 21G) (19G)

SACKS

records not available

Oilers 37.0, Opponents 17.0

TACKLES (Solo-Assists-Total)

records not available

PASSING	Att	Cmp	Pct	Yards	Yds/Att	TD	Int	Lg	Sk/Yds	Rating
Pastorini	368	199	54.1	2473	6.72	16	17	80t	15/123	70.4
G. Neilsen	4	2	50.0	0	0.00	0	0	0	2/12	56.3
Burrough	1	0	0.0	0	0.00	0	0	0	0/0	39.6
Oilers	373	201	53.9	2473	6.63	16	17	80t	17/135	69.9
Opponents	428	240	56.1	3125	7.30	17	17	58t	37/283	75.9

14

USUAL STARTING LINEUP

RB	Earl Campbell (34)
QB	Dan Pastorini (7)
0.0	Rich Caster (88)
VVIX	
WR	Mike Renfro (82)
TE	Mike Barber (86)
	Morris Towns (76)
RT	Conway Hayman (70)
RG	Ed Fisher (60)
С	Carl Mauck (55)
	Conway Hayman (70)
LG	George Reihner (64)
LT	Greg Sampson (73)
WR	Ken Burrough (00)

Tim Wilson (45)

DEFENSE

OFFENSE

LE	James Young (77)
NT	Curley Culp (78)
RE	Elvin Bethea (65)
OLB	Ted Washington (59)
ILB	Steve Kiner (57)
ILB	Gregg Bingham (54)
OLB	Robert Brazile (52)
OLB	Robert Brazile (52)
OLB LCB	Robert Brazile (52) Willie Alexander (19)
OLB LCB RCB	Robert Brazile (52) Willie Alexander (19) Greg Stemrick (27)

SPECIALISTS

Toni Fritsch (16) Cliff Parsley (18)

Pro Bowl All-Pro

GM/Head Coach: Bum Phillips

Asst. Coaches: Ken Shipp (off. coord.), Ed Biles (def. coord.), Andy Bourgeois (off. backs), Joe Bugel (off. line), King Hill (WR), Wade Phillips (DL), Bob Gambold (DB), John Paul Young (ST)

AMERICAN FOOTBALL CONFERENCE STANDINGS

AFC EAST	w	- 1	т	Pct
New England	11	5	0	.688
* Miami	11	5	0	.688
N.Y. Jets	8	8	0	.500
Buffalo	5	11	0	.313
Baltimore	5	11	0	.313
AFC CENTRAL	W	L	Т	Pct
Pittsburgh	14	2	0	.875
* Houston	10	6	0	.625
Cleveland	8	8	0	.500
Cincinnati	4	12	0	.250
AFC WEST	W	L	Т	Pct
Denver	10	6	0	.625
Oakland	9	7	0	.563
Seattle	9	7	0	.563
San Diego	9	7	0	.563
Kansas City	4	12	0	.250

NATIONAL FOOTBALL CONFERENCE STANDINGS

NFC EAST	W	L	Т	Pct
Dallas	12	4	0	.750
* Philadelphia	9	7	0	.563
Washington	8	8	0	.500
St. Louis	6	10	0	.375
N.Y. Giants	6	10	0	.375
NFC CENTRAL	W	L	Т	Pct
Minnesota	8	7	1	.531
Green Bay	8	7	1	.531
Detroit	7	9	0	.438
Chicago	7	9	0	.438
Tampa Bay	5	11	0	.313
NFC WEST	W	L	Т	Pct
Los Angeles	12	4	0	.750
* Atlanta	9	7	0	.563
New Orleans	7	9	0	.438
San Francisco	2	14	0	.125

* Wild Card for Playoffs

1977 SEASON (8-6 REGULAR SEASON, O-O PLAYOFFS) · 2ND PLACE AFC CENTRAL

DATE		ONEN	г	sco		W/L	00	ATT	ī	Voight			7	20	2.9	6		0
Sep. 18 Sep. 25	NY JE	een Ba	ıv		20-0 6-10	W		9,488 5,071		Hadl Burrough			3 4	11 10	3.7 2.5	6t 28		1 0
Oct. 2	at Mia		ıy		7-27	Ľ		9,619		Giles			1	-10	-10.0	-10		0
Oct. 9	PITTS	SBURG	ЭH	27	7-10	W	49	,226		Oilers				1989	3.9	77		15
Oct. 16		/ELAN			3-24	L		7,888		Opponents			522	1815	3.5	40		11
Oct. 23 Oct. 30		tsburgh ncinnat)-27)-13*	L L		3,517 3,194		RECEIVING			No	Yds	Avg	Lg	٠.	TD
Nov. 6	CHIC				17-0	w		7,226		Burrough			43	816	19.0	85t		8
Nov. 13	at Oa	kland		29	9-34	L		3,667		Carpenter			23	156	6.8	27		0
Nov. 20	at Se				2-10	W		,519		Coleman			22	115	5.2	21		1
Nov. 27		SAS CI	TY		1-20	W		2,934		B. Johnson			20	412	20.6	71t		3
Dec. 4 Dec. 11	DEN\	v E K eveland	4		1-24 9-15	L W		3,875 3,898		Wilson Giles			20 17	107 147	5.4 8.6	17 17		0
Dec. 18		INNAT			I-16	W		5,212		Foster			15	208	13.9	56		0
* Overtime										Hardeman			11	47	4.3	9		1
										Barber			9	94	10.4	23		1
Total First D	lowne				TITANS 228			<u>OPP</u> 247		Garrison Oilers			1 181	5 2107	5.0 11.6	5 85t		0 14
Rushing					112			103		Opponents				2431	12.7	49t		12
Passing					91			124		- - - - - - - - - - - - - -								
Penalty					25			20		INTERCEPT	IONS		No	Yds	Avg	Lg		TD
3rd Dow		de/Att			70/209		72	2/202		Reinfeldt			5	78	15.6	30		0
3rd Dow 4th Dow		de/Δtt			33.5			35.6		Alexander Moore			3	111 56	37.0 18.7	95t 34		1 0
4th Dow		30// 111								Brazile			3	40	13.3	16		0
Possession					29:41		3	0:19		Washington			3	26	8.7	19		0
Total Net Ya					3864			3957		Bingham			2	36	18.0	30		0
Avg. Per		е			276.0		2	282.6		Currier			2	0	0.0	0		0
Total Pla					879 4.4			933 4.2		Culp Stringer			1 1	25 20	25.0 20.0	25 20		0
Avg. Per Net Yards R		а			4.4 1989			4.2 1815		Stringer Stemrick			1	20 18	18.0	20 18		0
Avg. Per					142.1			29.6		Kiner			1	17	17.0	17		0
Total Ru					509			522		Kirk			1	2	2.0	2		0
Net Yards Pa					1875			2142		Oilers			26	429	16.5	95t		1
Avg. Per					133.9			53.0		Opponents			21	253	12.0	57		1
Sacked/ Gross Ya		LOSI			23/232 2107			2/289 2431		PUNTING	No	Yds	Avg	Net	ТВ	In L	_g	В
Att./Com					347/181			9/192		Parsley	77	3030	39.4		9		55	2
Complet		t.			52.2			50.7		Oilers	79	3030	38.4	31.8	9	12 5	55	2
Had Inte		ed			21			26		Opponents	77	3143	40.8	32.3	6	22 (60	1
Punts/Avera					79/38.4			/40.8										
Net Punting Penalties/Ya					79/31.8 106/837			/32.3 //791		PUNT RETU B. Johnson	RNS	No 35	FC 8	Yds 539	Avg 15.4	Lg 87t		<u>TD</u> 2
Fumbles/Ba					30/17			39/28		Stemrick		აა 1	0	0	0.0	0		0
Touchdown					36			26		Oilers		36	8	539	15.0	87t		2
Rushing					15			11		Opponents		46	7	340	7.4	31		0
Passing					14			12										
Returns					7			3		KICKOFF RI	ETURN	IS	No	Yds	Avg	Lg		TD
BY PERIOD	•	1	2	3	4	ОТ		PTS		B. Johnson Anderson			25 8	630 182	25.2 22.8	76t 38		1
Oilers	3	37	111	<u></u> 61		01		299		Voight			8	156	19.5	36 34		0
Opponents		58	70	28		3		230		Wilson			2	33	16.5	18		Ö
										Foster			1	31	31.0	31		0
SCORING	TD	RU	PA	RT	PAT	FG	S	TP		Stringer			1	15	15.0	15		0
Fritsch Burrough	0	0	0 8	0	19/20	12/16	0	55 48		Thompson Oilers			1 46	9 1056	9.0 23.0	9 76t		<u>0</u>
B. Johnson	7	1	3	3			0	48		Opponents				1331	21.1	43		0
Coleman	6	5	1	0			0	36		Opponents			00	1001		40		•
Dempsey	0	0	0	0	8/11	4/6	0	20		FIELD GOAL	LS	1	-19 2	20-29	30-39	40-49	5	i0+
Hardeman	3	2	1	0			0	18		Fritsch			1/1	5/6	5/6	1/2		0/1
Wilson	3	3	0	0	0/4	0/0	0	18		Dempsey			0/0	3/3	1/2	0/1		0/0
Pastorini Alexander	2	2	0	0 1	0/1	0/0	0	12 6		Butler Oilers			0/0 1/1	0/1 8/10	0/0 6/8	0/2		0/0 0/1
Alexander Barber	1	0	1	0			0	6		Opponents			0/0	9/9	3/5	1/5 3/6		0/1 1/2
Bingham	1	0	0	1			0	6		Chhoueire			3,0	5,5	3/3	3/0		.,_
Carpenter	1	1	0	0			0	6		Fritsch: () (4								
Hadl	1	1	0	0			0	6		(37N, 46G) (2	27N, 2	2G) (290	G) (280	3, 39G,	32G) ()	0000)	
Moore	1	0	0	1			0	6		Dempsey: ()	() () ()	() () () ()) () (31	B, 46B,	27G, 3	7G) () ()	()	
Stemrick	1	0	0	1			0	6		(27G, 26G)	1461	/1NI\ /\ -	Λ Λ Λ ·	1 n n n	ΛΛΛ·	0.0		
Young Butler	0	0	0	0	2/3	0/3	2	4		Butler: (27N Opponents:							N	
Kennard	0	0	0	0	2/3	U/J	1	2		22G) (44N) (
Oilers	36	15	14	7	29/36	16/25	3	299		(26G, 40G) (_ , _ 0. 1,	, (-	, .51	,	
Opponents	26	11	12	3	24/26	16/22	1	230		, , ,								
DITELLING			NI-	V-I	A			TD		SACKS	vell-t-	lo.						
RUSHING Coleman			No 185	Yds 660		Lg 22		TD 5		oilers 32.0,			1.0					_
Carpenter			144	652				1		J.1013 JZ.U,	Shhoi	23						
Wilson			99	343		16		3		TACKLES (S	Solo-A	ssists-T	otal)					
Hardeman			42	162		18		2		records not a								
B. Johnson			6	102				1										
Pastorini			18	39	2.2	15		2										
PASSING		Att		Cmp	Pct		ırds		ds/A			Int			Sk/Yds			
Pastorini		319		169	53.0		987			23 13		18			20/198		2.3	
Hadl		24		11	45.8		76)	3		18	2/26		3.9	
Coleman Burrough		3 1		1 0	33.3 0.0		44 0		14.		1	0		0	0/0 0/0		1.5 9.6	
B. Johnson		0		0	0.0		0		0.1)	0			1/8		J.0	
Oilers		347		181	52.2	2	107		6.			21	1	85t	23/232		9.1	
Opponents		379		192	50.7	2	431		6.	41 12	2	26		49t	32/289	5	3.0	

	USUAL STARTING LINEUP
OFFEN	ISE
WR	Ken Burrough (00)
LT	Greg Sampson (73)
LG	George Reihner (64)
С	Carl Mauck (55)
RG	Elbert Drungo (75)
RT	Kevin Hunt (72)
TE	Mike Barber (86)
	Jimmie Giles (88)
WR	Eddie Foster (89)
QB	Dan Pastorini (7)
RB	Ronnie Coleman (47)
FB	Tim Wilson (45)
	Rob Carpenter (26)
DEFEN	ISE
LE	James Young (77)
	Ken Kennard (71)
NT	Curley Culp (78)
RE	Elvin Bethea (65)
OLB	Ted Washington (59)
ILB	Steve Kiner (57)
ILB	Gregg Bingham (54)
OLB	Robert Brazile (52)
LCB	Willie Alexander (19)
RCB	Zeke Moore (22)
SS	Bill Currier (20)
FS	Mike Reinfeldt (37)
SPECI	ALISTS
K	Toni Fritsch (16)
P	Cliff Parsley (18)
	- , (- /

USUAL STARTING LINEUP

ADDITIONAL PRO BOWL / ALL-PRO KR Billy Johnson (84)

Pro Bowl

All-Pro

GM/Head Coach: Bum Phillips Asst. Coaches: Ken Shipp (off. coord.), Ed Biles (def. coord.), Andy Bourgeois (off. backs), Joe Bugel (off. line), King Hill (WR), Richie Petitbon (DB), Wade Phillips (DL)

AMERICAN FOOT	BALL C	ONFERE	NCE ST	ANDINGS
AFC EAST	w	L	Т	Pct
Baltimore	10	4	0	.714
Miami	10	4	0	.714
New England	9	5	0	.643
N.Y. Jets	3	11	0	.214
Buffalo	3	11	0	.214
AFC CENTRAL	W	L	Т	Pct
Pittsburgh	9	5	0	.643
Houston	8	6	0	.571
Cincinnati	8	6	0	.571
Cleveland	6	8	0	.429
AFC WEST	W	L	Т	Pct
Denver	12	2	0	.857
 * Oakland 	11	3	0	.786
San Diego	7	7	0	.500
Seattle	5	9	0	.357
Kansas City	2	12	0	.143
NFC EAST	w	L	т	Pct
Dallas	12	2	0	.857
Washington	9	5	0	.643
St. Louis	7	7	0	.500
Philadelphia	5	9	0	.357
N.Y. Giants	5	9	0	.357
NFC CENTRAL	W	L	Т	Pct
Minnesota	9	5	0	.643
* Chicago	9	5	0	.643
Detroit	6	8	0	.429
Green Bay	4	10	0	.286
Tampa Bay	2	12	0	.143
NFC WEST	W	L	T	Pct
Los Angeles	10	4	0	.714
Atlanta	7	7	0	.500
San Francisco	5	9	0	.357
New Orleans	3	11	0	.214
* Wild Card for Playo	ffs			

History Tennessee Titans 2022 Media Guide

1976 SEASON (5-9 REGULAR SEASON, O-O PLAYOFFS) · 4TH PLACE AFC CENTRAL

				444			S D NECCENN BERDON, G O I ENTOITE	
DATE	OPPONEN'	г	SC	ORE	W/L	ATT	RECEIVING No Yds Avg Lg	TD
Sep. 12	TAMPA BAY			20-0	W	42,228	Burrough 51 932 18.3 69t	7
Sep. 19	at Buffalo			13-3	W	61,364	B. Johnson 47 495 10.5 40t	4
Sep. 19	OAKLAND			3-14	Ľ		Coleman 40 247 6.2 19	3
					W	42,338		1
Oct. 3	at New Orle	ans		1-26		51,973		
Oct. 10	DENVER			17-3	W	47,928	Alston 19 174 9.2 29	1
Oct. 17	at San Dieg			7-30	L	31,565	Sawyer 18 208 11.6 53	1
Oct. 24	CINCINNAT			7-27	L	45,499	Hardeman 7 25 3.6 11	0
Nov. 1	at Baltimore			4-38	L	60,020	Thomas 4 15 3.8 14	0
Nov. 7	CLEVELAN	D		7-21	L	39,828	Baker 3 32 10.7 14	0
Nov. 14	at Cincinnat		2	7-31	L	53,243	Dawkins 3 21 7.0 14	0
Nov. 21	at Pittsburg	h	1	6-32	L	47,947	Taylor 2 15 7.5 8	0
Nov. 28	ATLANTA		2	0-14	W	25,838	Stemrick 1 10 10.0 10	0
Dec. 5	at Cleveland	d	1	0-13	L	56,025	Oilers 227 2429 10.7 69t	17
Dec. 11	PITTSBUR	ЭH		0-21	L	44,743	Opponents 173 2259 13.1 81t	17
				TITANS		OPP	INTERCEPTIONS No Yds Avg Lg	TD
Total First D				199		226	Whittington 5 103 20.6 50	0
Rushing				71		117	Bingham 2 18 9.0 15	0
Passing	•			110		90	Moore 1 28 28.0 28	0
Penalty				18		19	Reinfeldt 1 19 19.0 19	0
3rd Dow	vn: Made/Att			65/210		77/220	Brazile 1 8 8.0 8	0
3rd Dow	vn Pct.			31.0		35.0	Stemrick 1 0 0.0 0	0
4th Dow	n: Made/Att					2/2	Oilers 11 176 16.0 50	0
4th Dow	vn Pct.					100.0	Opponents 19 197 10.4 39	0
Possession				25:43		30:00		
Total Net Ya				3570		3987	PUNTING No Yds Avg Net TB In Lg	В
Avg. Pe				255.0		284.8	Pastorini 70 2571 36.7 28.3 4 12 74	0
Total Pla				878		935	Hoopes LG 49 1849 37.7 25.6 7 8 57	2
Avg. Pe				4.1		4.3	Hoopes TM 7 221 31.6 27.9 0 0 38	1
Net Yards R				1498		2072	Butler 11 370 33.6 25.6 0 0 39	0
Avg. Pe	r Game			107.0		148.0	Clark 10 335 33.5 27.3 0 0 47	0
Total Ru	ushes			416		540	Sawyer 1 32 32.0 35.0 0 1 32	0
Net Yards P				2072		1915	Oilers 100 3529 35.3 27.9 4 13 74	1
Avg. Pe				148.0		136.8	Opponents 96 3717 38.7 31.8 8 13 78	1
	/Yards Lost			39/357		50/344		•
Gross Y				2429		2259	PUNT RETURNS No FC Yds Avg Lg	TD
								TD
Att./Con				423/227		345/173	B. Johnson 38 9 403 10.6 46	0
	tion Pct.			53.7		50.1	Coleman 7 2 91 13.0 69t	1
Had Inte	ercepted			19		11	Whittington 3 0 10 3.3 7	0
Punts/Avera	age			100/35.3		96/38.7	Moore 0 1 0 0.0 0	0
Net Punting	Avg.			100/27.9		96/31.8	Oilers 48 12 504 10.5 69t	1
Penalties/Ya				99/776		107/963	Opponents 60 13 659 11.0 67	0
Fumbles/Ba				25/14		33/17		
Touchdown	ıs			25		31	KICKOFF RETURNS No Yds Avg Lg	TD
Rushino				6		13	B. Johnson 26 579 22.3 53	0
Passing				17		17	Taylor 15 302 20.1 32	0
Returns	i			2		1	A. Johnson 8 150 18.8 25	0
							Hardeman 7 171 24.4 40	0
BY PERIOD	S 1	2		3 4		PTS	Baker TM 1 15 15.0 15	0
Oilers	22	57	54	4 89	0	222	Beirne 1 12 12.0 12	0
Opponents	35	79	64	4 95	0	273	Oilers 58 1229 21.2 53	0
							Opponents 53 1125 21.2 41	0
SCORING	TD RU	PA	RT	PAT	FG	S TP		
Butler	0 0	0	0	24/24	16/27	0 72	FIELD GOALS 1-19 20-29 30-39 40-49	50+
Burrough	7 0	7	0			0 42	Butler 1/1 4/4 7/10 3/8	1/4
Coleman	6 2	3	1			0 36	Oilers 1/1 4/4 7/10 3/8	1/4
B. Johnson	4 0	4	0			0 24	Opponents 1/1 7/8 6/9 3/9	1/2
Willis	3 2	1	Ō			0 18	, , , , , , , , , , , , , , , , , , ,	
Alston	1 0	1	0			0 6	Butler: (33G, 45N, 44G) (54G, 44B, 28G) (22G, 40G, 46N,	55N)
	1 1	Ö	0			0 6		
Dawkins							(31G) (44N, 18G, 36N) (31G, 50N, 36G) () (44N) (36N) (39G	J,
Hardeman	1 1	0	0			0 6	29G) (43G) (22G, 32N, 32G) (31G) (55N)	
Sawyer	1 0	1	0			0 6	Opponents: (39N) (50N, 27G, 27N) (42N) (20G, 26G, 43G,	
Whittington	1 0	0	1			0 6	26G) (31G, 49N) (30G) (34G, 46N, 28G) (45N, 25G) (30G, 4	40G)
Oilers	25 6	17	2	24/24	16/27	0 222	(50G) (37G, 36N, 35G, 18G) (47N) (29G, 46G, 41N) (39N)	
Opponents	31 13	17	1	29/31	18/29	2 273	SACKS	
RUSHING		No	Yd				records not available	
Coleman		171	684				Oilers 50.0, Opponents 39.0	
Willis		148	542	2 3.7	44	. 2		
Hardeman		32	114				TACKLES (Solo-Assists-Total)	
Dawkins		31	6				records not available	
Pastorini		11	4				1000.00 Hot dvallable	
Burrough		3	2					
Hadl		7	1					
Taylor		5	1					
Hoopes LG		2	10	5.0	10	0		
		_	(3 1.0	10	0		
		6		2 20				
B. Johnson		6 1						
B. Johnson Baker TM		1						
B. Johnson Baker TM Butler		1 1	(0 0				
B. Johnson Baker TM Butler Oilers		1		3.6	44	6		
B. Johnson Baker TM Butler Oilers		1 1 416	1498	3.6	44	6		
B. Johnson Baker TM Butler Oilers Opponents	Att	1 416 540	1498 2072	3.6 2 3.8	69t	13	s/Att TD Int La Sk/Yds Rating	1
B. Johnson Baker TM Butler Oilers Opponents	Att 309	1 416 540	1498 2072	0 0 8 3.6 2 3.8	44 69t	6 13	s/Att TD Int Lg Sk/Yds Rating 5.81 10 10 67t 24/234 68.6	
B. Johnson Baker TM Butler Oilers Opponents PASSING Pastorini	309	1 416 540	1498 2073 Cmp	0 0 8 3.6 2 3.8 Pc 54.0	44 69t t Ya	6 13 17 17 17 17 17	5.81 10 10 67t 24/234 68.6	5
B. Johnson Baker TM Butler Oilers Opponents PASSING Pastorini Hadl	309 113	1 416 540	1498 2072 Cmp 167 60	0 0 8 3.6 2 3.8 Pc 54.0 53.1	44 6 69t t Ya	6 13 13 1795 634	5.81 10 10 67t 24/234 68.6 5.61 7 8 69t 15/123 60.9	6
B. Johnson Baker TM Butler Oilers Opponents PASSING Pastorini Hadl Coleman	309 113 1	1 416 540	1498 2072 2072 Cmp 167 60 0	0 0 8 3.6 2 3.8 Pc 54.0 53.1	44 6 69t t Ya	6 13 Y 795 634 0	5.81 10 10 67t 24/234 68.6 5.61 7 8 69t 15/123 60.9 0.00 0 1 0 0/0 0.0	6 9 0
B. Johnson Baker TM Butler Oilers Opponents PASSING Pastorini Hadl	309 113	1 416 540	1498 2072 Cmp 167 60	0 0 8 3.6 2 3.8 Pc 54.0 53.1	t Ya) 1	6 13 13 1795 634	5.81 10 10 67t 24/234 68.6 5.61 7 8 69t 15/123 60.9	6 9 0 1

LACL	AFL LENIKAL
_	
	USUAL STARTING LINEUP
OFFE	
WR	Ken Burrough (00)
LT	Greg Sampson (73)
	Kevin Hunt (72)
LG	Conway Hayman (70)
С	Carl Mauck (55)
RG	Ed Fisher (60)
RT	Elbert Drungo (75)
TE	Mack Alston (82)
WR	Billy Johnson (84)
QB	Dan Pastorini (7)
	John Hadl (21)
RB	Ronnie Coleman (47)
FB	Fred Willis (44)
DEFEN	ISE
LE	Tody Smith (85)
	Al Burton (68)
NT	Curley Culp (78)
RE	Elvin Bethea (65)
OLB	Ted Washington (59)
ILB	Steve Kiner (57)
ILB	Gregg Bingham (54)
OLB	Robert Brazile (52)
LCB	Willie Alexander (19)
RCB	Zeke Moore (22)
SS	Mike Reinfeldt (37)
FS	C.L. Whittington (38)
SPECI	ALISTS
K	Skip Butler (2)
P	Dan Pastorini (7)
'	(-)
Pro Bo	pwl
Asst. (coord.) Richie	and Coach: Burn Phillips Coaches: King Hill (off. coord./QB), Ed Biles (def.), Andy Bourgeois (off. backs), Ken McCullough (OL), Petitbon (DB), Wade Phillips (LB), Fran Polsfoot George Rice (DL), Walt Schlinkman (ST)

AMERICAN FOOT	FBALL C	ONFERE	NCE ST	ANDING
AFC EAST	W	L	Т	Pct
Baltimore	11	3	0	.786
* New England	11	3	0	.786
Miami	6	8	0	.429
N.Y. Jets	3	11	0	.214
Buffalo	2	12	0	.143
AFC CENTRAL	W	L	Т	Pct
Pittsburgh	10	4	0	.714
Cincinnati	10	4	0	.714
Cleveland	9	5	0	.643
Houston	5	9	0	.357
AFC WEST	W	L	Т	Pct
Oakland	13	1	0	.929
Denver	9	5	0	.643
San Diego	6	8	0	.429
Kansas City	5	9	0	.357
Tampa Bay	0	14	0	.000
NATIONAL FOOT	BALL C	ONFERE	NCE ST	ANDING
NFC EAST	w		т.	Pct

NFC EAST	W	L	Т	Pct
Dallas	11	3	0	.786
* Washington	10	4	0	.714
St. Louis	10	4	0	.714
Philadelphia	4	10	0	.286
N.Y. Giants	3	11	0	.214
NFC CENTRAL	W	L	Т	Pct
Minnesota	11	2	1	.821
Chicago	7	7	0	.500
Detroit	6	8	0	.429
Green Bay	5	9	0	.357
NFC WEST	W	L	Т	Pct
Los Angeles	10	3	1	.750
San Francisco	8	6	0	.571
Atlanta	4	10	0	.286
New Orleans	4	10	0	.286
Seattle	2	12	0	.143

* Wild Card for Playoffs

History Tennessee Titans 2022 Media Guide

1975 SEASON (10-4 REGULAR SEASON, 0-0 PLAYOFFS) - 3RD PLACE AFC CENTRAL

				19	<u>75</u>	SE	ISU	N	(10-4 RE
DATE	OPP	ONEN	т	sco	DRE	W/L		ATT	RECEI
Sep. 21		w Eng			7-0	W		1,934	
Sep. 28		DIEGO			3-17	W		3,765	Johnson
Oct. 5		TAMNI			9-21	L		2,412	
		evelan			0-10	W		5,531	Alston
	DETF	HINGT	ON		3-10 24-8	W		9,566	
		nsas (`itv		24-6 7-13	W		5,904 2,989	
		tsburg			7-24	Ľ		9,460	
	MIAN)-19	w		3,892	
		SBUR	ЭH		9-32	L		9,947	Beirne
Nov. 30	at Cir	ncinna	ti	19	9-23	L	46	5,128	Frazier
Dec. 7	at Sa	n Fran	cisco	27	7-13	W	44	4,015	
		kland			7-26	W	50	0,719	Holmes
Dec. 21	CLE	/ELAN	D	2	1-10	W	43	3,770	
						_		000	Oppon
Total First De	owne				TITAN 23			OPP 264	
Rushing	OWIIS				12			104	
Passing						00		137	Atkins
Penalty						23		23	Binghai
3rd Dow	n: Mad	de/Att			72/20		78	3/205	Alexand
3rd Dow	n Pct.				35.	.5		38.0	Washin
4th Dowr	n: Mad	de/Att							Germar
4th Dowr	n Pct.								Kiner
Possession .					34:1			21:26	Wittingt
Total Net Yar					393			4137	Oilers
Avg. Per		е			281.		2	295.5	Oppon
Total Pla Avg. Per					90	-		952	DUNTU
Avg. Per Net Yards Ru		a			4. 206			4.3 1680	PUNTII Pastorii
Avg. Per					147.			120.0	
Total Rus		-			52			498	
Net Yards Pa		a			186			2457	Oppon
Avg. Per					133.			175.5	
Sacked/					27/23	80	45	5/343	PUNT F
Gross Ya	ırds				209	19		2800	Johnso
Att./Com				;	347/16		409	9/235	
Completi					47.			57.5	Colema
Had Inte		ed				7		24	Oilers
Punts/Avera					74/39.			/41.0	Oppon
Net Punting Penalties/Ya					74/32. 100/84			/30.5)/871	кіско
Fumbles/Bal		t			28/1			38/19	Johnson
Touchdowns		•				4	•	27	Cotney
Rushing						4		13	
Passing					1	4		14	Rodger
Returns						6		0	Thomps
									Whitting
BY PERIODS	5	1	2	3			<u>OT</u>	PTS	Oilers
Oilers Opponents		49 37	84 100	81 25		79 64	0 0	293 226	Oppon
орроненко		٠.				• •	٠		FIELD
SCORING	TD	RU	PA	RT	PAT	FG	S	TP	Butler
Butler	0	0	0	0	31/34	18/3	0 0	85	Oilers
Burrough	8	0	8	0			0	48	Oppon
Coleman	5	5	0	0			0	30	
Hardeman	5	5	0	0			0	30	
Johnson	5	0	1	4			0	30	25G, 21
Alston	4	0	4	0			0	24	(43G, 2
Willis	2	2	0	0			0	12	Oppon
Rodgers	1	1	0	0			1	8	
Culp	1	0	0	1 1			0	6	
Germany Pastorini	1	0 1	0	1 0			0	6	
Pastorini Sawyer	1 1		1				0	6	
Sawyer Bethea	1	0	1 0	0			1	6 2	records Oilers
Oilers	34	14	14	6	31/34	18/3		293	
Opponents	27	13	14	0	21/27			226	
		-	•	-			_		records
RUSHING			No	Yds	A	vg	Lg	TD	.
Coleman			175	790) 4	1.5	46t	5	
Hardeman			166	648		3.9	39	5	
Willis			118	420		3.6	23	2	
Pastorini			23	97		1.2	19	1	
Rodgers			18	55		3.1	8	1	
Holmes			19	42		2.2	11	0	
Johnson			5 1	17		3.4	19	0	
Dickey Edwards			1	-4		3.0 1.0	3 -4	0	
Cilers			526	2068			4 46t	14	
Opponents			498	1680		3.4	36	13	
PASSING		Att		Стр	F	oct	Yards	Y	ds/Att

J-4 KEGULA	١K	SEAS	UN,	ו ט-ט	LAY	JFFS	1 • 3KD
RECEIVING			No	Yds	Avg	Lg	TD
Burrough			53	1063	20.1	77t	8
Johnson			37	393	10.6	30	1
Willis			20	104	5.2	20	0
Alston			18	165	9.2	26	4
Coleman			18	129	7.2	24	0
Sawyer			7	144	20.6	51	1
Hardeman			5	10	2.0	9	0
Edwards			2	22	11.0	18	0
Hawkins			1	32	32.0	32	0
Beirne			1	15	15.0	15	0
Frazier			1	9	9.0	9	0
Parks			1 1	8 5	8.0	8 5	
Holmes Oilers			165	2099	5.0 12.7	77t	0 14
Opponents			235	2800	11.9	64	14
			NI-	V-1-	A	1	TD
Moore INTERCEPTIO	NS		No 5	Yds 137	Avg 27.4	<u>Lg</u> 74	
Atkins			4	133	33.3	70	0
Bingham			4	57	14.3	26	0
Alexander			3	41	13.7	32	0
Washington			3	30	10.0	23	0
Germany			2	15	7.5	15	0
Kiner			2	7	3.5	7	0
Wittington			1	5	5.0	5	0
Oilers			24	425	17.7	74	0
Opponents			17	186	10.9	47	0
PUNTING	No	Yds	Avg	, Net	тв	In	Lg B
	62	2447	39.5			0	68 0
Beverly TM	12	459	38.3			0	45 0
Oilers	74	2906	39.3	3 32.3	8	0	68 0
Opponents	73	2990	41.0	30.5	7	0	62 1
PUNT RETURN	NS	No	FC	Yds	Avg	Lg	TD
Johnson		40	1	612	15.3	83t	3
Cotney		2	1	8	4.0	5	0
Coleman		1	0	0	0.0	0	0
Oilers		43	2	620	14.4	83t	
Opponents		47	6	356	7.6	52	0
KICKOFF RET	URI	NS	No	Yds	Avg	Lg	TD
Johnson			33	798	24.2	81t	1
Cotney			10	189	18.9	28	0
Coleman			8	149	18.6	27	0
Rodgers			1	13	13.0	13	0
Thompson			1	-5	-5.0	-5	0
Whittington Oilers			1 54	0 1144	0.0 21.2	0 81t	0 1
Opponents			61	1355	22.2	52	0
FIELD GOALS			1-19 0/0	20-29 8/9	30-39 4/8	40-49 6/12	50+ 0/1
Butler Oilers			0/0	8/9	4/8	6/12	0/1 0/1
Opponents			0/0	2/3	8/10	3/6	0/4
Butler: (36N) (25G, 21G, 50N) (43G, 25G) (44	(39	9N) (420	G, 37N) (43N, 4	44G, 46	N) (48N	N, 48G)

25G) (44N, 27G) (22G) (27G, 30B, 30G) (23G, 47G) ()
nents: (44N, 46N) (53N, 29G) () (39G) (32G, 47N) (34G, 36B) (37G, 37G) (22G, 39N) () (30G) (33G) (42G, 51N, 60N) (27N) (51N, 42G)

s not available

45.0, Opponents 27.0

ES (Solo-Assists-Total)

s not available

PASSING	Att	Cmp	Pct	Yards	Yds/Att	TD	Int	Lg	Sk/Yds	Rating
Pastorini	342	163	47.7	2053	6.00	14	16	77t	24/210	61.0
Dickey	4	2	50.0	46	11.50	0	1	28	3/20	52.1
Coleman	1	0	0.0	0	0.00	0	0	0	0/0	39.6
Oilers	347	165	47.6	2099	6.05	14	17	77t	27/230	59.9
Opponents	409	235	57.5	2800	6.85	14	24	64	45/343	65.4

USUAL STARTING LINEUP

OFFENSE Ken Burrough (00) WR Greg Sampson (73) Ron Saul (64)

C RG Carl Mauck (55) Ed Fisher (60) RT Elbert Drungo (75) ΤE Mack Alston (82) Billy Johnson (84) Dan Pastorini (7) WR QB Ronnie Coleman (47) FΒ Don Hardeman (30)

DEFENSE

LT

Tody Smith (85) NT RE Curley Culp (78) Elvin Bethea (65) OLB Ted Washington (59) ILB Steve Kiner (57) Gregg Bingham (54) Robert Brazile (52) ILB OLB Willie Alexander (19) RCB Zeke Moore (22) Willie Germany (29) Bob Atkins (48) SS FS C.L.Whittington (38)

SPECIALISTS

Skip Butler (2) Dan Pastorini (7)

Pro Bowl All-Pro

GM/Head Coach: Burn Phillips
Asst. Coaches: King Hill (off. coord./QB), Ed Biles (def. coord.), Sam Boghosian (OL), Andy Bourgeois (off. backs), Larry Peccatiello (LB), Richie Petitbon (DB), Fran Polsfoot (WR), George Rice (DL), Joe Woolley (ST)

AMERICAN FOOTBALL CONFERENCE STANDINGS AFC EAST Baltimore 10 0 .714 Miami .714 0 10 Buffalo .571 New England 3 11 0 .214 .214 N.Y. Jets 11 AFC CENTRAL Pct Pittsburgh 12 .857 Cincinnati 11 0 .786 0 Houston 10 .714 AFC WEST w Pct Oakland 11 0 .786 Denver 0 .429 8 6 Kansas City .357

NATIONAL FOOTBALL CONFERENCE STANDINGS

NFC EAST	W	L	Т	Pct
St. Louis	11	3	0	.786
* Dallas	10	4	0	.714
Washington	8	6	0	.571
N.Y. Giants	5	9	0	.357
Philadelphia	4	10	0	.286
NFC CENTRAL	W	L	Т	Pct
Minnesota	12	2	0	.857
Detroit	7	7	0	.500
Chicago	4	10	0	.286
Green Bay	4	10	0	.286
NFC WEST	W	L	Т	Pct
Los Angeles	12	2	0	.857
San Francisco	5	9	0	.357
Atlanta	4	10	0	.286
New Orleans	2	12	0	.143

* Wild Card for Playoffs

San Diego

1974 SEASON (7-7 REGULAR SEASON, 0-0 PLAYOFFS) - 2ND PLACE AFC CENTRAL (TIED)

DATE	OPPO	ONEN.	т	SC	ORE	W/L		ATT
Sep. 15		DIEGO			21-14	W		25,317
Sep. 22	at Cle	evelan	d		7-20	L		55,242
Sep. 29		SAS C			7-17	L		28,538
Oct. 6		SBUR			7-13	L		30,049
Oct. 13		nnesot	а		0-51	L		48,006
Oct. 20	ST. L				27-31	L		26,371
Oct. 27		ncinnat	ti		34-21	W		55,434
Nov. 3 Nov. 10	at NY at Bu				27-22 21-9	W		47,218 79,144
Nov. 17		INNAT	1		20-3	W		44,054
Nov. 24	DALL				0-10	Ľ		49,775
Dec. 1		tsburg	h		3-10	w		41,195
Dec. 8	at De				4-37	L		46,942
Dec. 15	CLEV	/ELAN	D		8-24	W		33,299
					TITAN	IS.		OPP
Total First	Downs				20			268
Rushir	ng					76		124
Passir	ng				10	03		129
Penalt	ty					21		15
	own: Mad	de/Att			44/14			52/151
	own Pct.				29			34.4
	own: Mad	de/Att				/1		1/2
	wn Pct.				100			50.0
Possessio					36:2			23:34
Total Net \		_			333			4425
Total F	er Game	-			238 81			316.1 919
	Per Play					.1		4.8
Net Yards		n			136			2050
	er Gam	_			97			146.4
	Rushes	-			42			474
Net Yards		9			197			2375
	er Gam				141	.2		169.6
Sacke	d/Yards	Lost			33/29	98		40/349
Gross					227	75		2724
Att./Co					363/20		4	05/231
	letion Po				55			57.0
Had In	ntercepte	ed				19	_	21
								70/39.1
Punts/Ave					79/39			
Punts/Ave Net Puntin	ng Avg.				79/32	.4	7	70/30.0
Punts/Ave Net Puntin Penalties/	ng Avg. Yards	•			79/32 90/74	.4 19	7	70/30.0 94/872
Punts/Ave Net Puntin Penalties/ Fumbles/E	ng Ävg. Yards Ball Los	t			79/32 90/74 26/1	.4 19 14	7	70/30.0 94/872 26/15
Punts/Ave Net Puntin Penalties/ Fumbles/E Touchdow	ng Avg. Yards Ball Los ns	t			79/32 90/74 26/1	.4 19 14 30	7	70/30.0 94/872 26/15 34
Punts/Ave Net Puntin Penalties/ Fumbles/E	ng Avg. Yards Ball Los vns	t			79/32 90/74 26/1	.4 19 14	7	70/30.0 94/872 26/15
Punts/Ave Net Puntin Penalties/ Fumbles/E Touchdow Rushir	ng Avg. Yards Ball Lost Ing ng	t			79/32 90/74 26/1	.4 19 14 30	7	70/30.0 94/872 26/15 34 15
Punts/Ave Net Puntin Penalties/ Fumbles/E Touchdow Rushir Passir Return	ng Avg. Yards Ball Losi vns ng ng		2		79/32 90/74 26/1	.4 19 14 30 16 12 2	7	70/30.0 94/872 26/15 34 15 19 0
Punts/Ave Net Puntin Penalties/ Fumbles/E Touchdow Rushir Passir Returr	ng Avg. Yards Ball Losi vns ng ng	1	2 37		79/32 90/74 26/1	.4 19 14 30 16 12 2	OT	70/30.0 94/872 26/15 34 15 19 0
Punts/Ave Net Puntin Penalties/ Fumbles/E Touchdow Rushir Passir Return BY PERIO Oilers	ng Avg. Yards Ball Losi Ins ng ng		2 37 81	6.	79/32 90/74 26/1 3	.4 19 14 30 16 12 2	7	70/30.0 94/872 26/15 34 15 19 0
Punts/Ave Net Puntin Penalties/ Fumbles/E Touchdow Rushir Passir Return BY PERIO Oilers Opponents	ng Avg. Yards Ball Losi vns ng ng ns	1 72 66	37 81	6: 5:	79/32 90/74 26/1 3 3 2 5	.4 19 14 30 16 12 2 4 65 80	OT 0 0	70/30.0 94/872 26/15 34 15 19 0 PTS 236 282
Punts/Ave Net Puntin Penalties/ Fumbles/E Touchdow Rushir Passir Returr BY PERIO Oilers Opponents SCORING	ng Avg. Yards Ball Losi Ing ng ns DS	1 72 66 RU	37 81 PA	6: 5: RT	79/32 90/74 26/1 3 3 2 5	.4 19 14 30 16 12 2 4 65 80	OT 0 0	70/30.0 94/872 26/15 34 15 19 0 PTS 236 282
Punts/Ave Net Puntin Penalties/ Fumbles/E Touchdow Rushir Passir Returr BY PERIO Oilers Opponent: SCORING Butler	ng Avg. Yards Ball Losi Ins Ing	1 72 66 RU	37 81 PA 0	65 RT 0	79/32 90/74 26/1 3 3 2 5	.4 19 14 30 16 12 2 4 65 80	OT 0 0 0 S \$ 9 (70/30.0 94/872 26/15 34 15 19 0 PTS 236 282 S TP 0 56
Punts/Ave Net Puntin Penalties/ Fumbles/E Touchdow Rushir Passir Returr BY PERIO Oilers Opponent: SCORING Butler Amudson	ng Avg. Yards Ball Losi Ins Ing	1 72 66 RU 0 4	37 81 PA 0 1	65 RT 0 0	79/32 90/74 26/1 3 3 2 5	.4 19 14 30 16 12 2 4 65 80	OT 0 0 9 (70/30.0 94/872 26/15 34 15 19 0 PTS 236 282 S TP 0 56 0 30
Punts/Ave Net Puntin Penalties/ Fumbles/E Touchdow Rushin Passin Returr BY PERIO Oilers Oipponent: SCORING Butler Amudson Rodgers	ng Avg. Yards 3all Los: ng ng ng ng ns S TD 0 5 5	1 72 66 RU 0 4 5	37 81 PA 0 1 0	6: 5: RT 0 0 0	79/32 90/74 26/1 3 3 2 5	.4 19 14 30 16 12 2 4 65 80	OT 0 0 0 9 ()	70/30.0 94/872 26/15 34 15 19 0 PTS 236 282 S TP 0 56 0 30 0 30
Punts/Ave Net Puntin Penalties/ Fumbles/ Fumbles/ Touchdow Rushin Passin Return BY PERIO Oilers Opponent SCORING Butler Amudson Rodgers Willis	ng Avg. Yards 3all Losi rns ng ng ng s s TD 5 5 4	1 72 66 RU 0 4 5 3	37 81 PA 0 1 0	65 55 RT 0 0 0 0	79/32 90/74 26/1 3 3 2 5	.4 19 14 30 16 12 2 4 65 80	OT 0 0 0 0 0 0 0 0 0 0 0 0 0 0 0 0 0 0 0	70/30.0 94/872 26/15 34 15 19 0 PTS 236 282 S TP 0 30 0 30 0 30 0 24
Punts/Ave Net Puntin Penalties/ Fumbles/E Touchdow Rushin Passin Return BY PERIO Oilers Opponent: SCORING Butler Amudson Rodgers Willis Alston	ng Avg. Yards Ball Losi yng ng ng ng s S TD	1 72 66 RU 0 4 5	37 81 PA 0 1 0	6: 5: RT 0 0 0	79/32 90/74 26/1 3 3 2 5	.4 19 14 30 16 12 2 4 65 80	OT 0 0 0 0 0 0 0 0 0 0 0 0 0 0 0 0 0 0 0	70/30.0 94/872 26/15 34 15 19 0 PTS 236 282 S TP 0 56 0 30 0 30
Punts/Ave Net Puntin Penalties/ Fumbles/E Touchdow Rushir Passir Returr BY PERIO Oilers Opponent SCORING Butler Amudson Rodgers Willis Alston B. Johnsor	ng Avg. Yards Ball Losi yng ng ng ng s DS S TD	1 72 66 RU 0 4 5 3 0	37 81 PA 0 1 0 1 3	66 55 RT 0 0 0 0 0	79/32 90/74 26/1 3 3 2 5	.4 19 14 30 16 12 2 4 65 80	OT 0 0 0 0 0 0 0 0 0 0 0 0 0 0 0 0 0 0 0	70/30.0 94/872 26/15 34 15 19 0 PTS 236 282 S TP 0 56 0 30 0 30 0 30 0 24 0 18
Punts/Ave Net Puntin Penalties/ Fumbles/E Touchdow Rushin Passin Returr BY PERIO Oilers Opponent: SCORING Butter Amudson Rodgers Willis Alston B. Johnson Burrough	ng Avg. Yards Ball Losi vins ng ng ng S TD 5 5 4 3 1 3 2	1 72 66 RU 0 4 5 3 0	37 81 PA 0 1 0 1 3 2	65 8TT 0 0 0 0 0 0 0 0 0 0 0 0 0 0 0 0 0 0	79/32 90/74 26/1 3 3 2 5	.4 19 14 30 16 12 2 4 65 80	OT 0 0 0 0 0 0 0 0 0 0 0 0 0 0 0 0 0 0 0	70/30.0 94/872 26/13 34 15 19 0 PTS 236 282 S TP 0 56 0 30 0 30 0 30 0 24 0 18
Punts/Ave Net Puntin Penalties/ Fumbles/E Touchdow Rushin Passin Return BY PERIO Oilers Opponent: SCORING Butler Amudson Rodgers Willis Alston B. Johnson B. Johnson V. Washing V. Washing	ng Avg. Yards Ball Losi vins ng ng ng S TD 5 5 4 3 1 3 2	1 72 66 RU 0 4 5 3 0 1 0	37 81 PA 0 1 0 1 3 2 2	65 RT 0 0 0 0 0 0 0 0 0 0 0 0 0 0 0 0 0 0 0	79/32 90/74 26/1 3 3 2 5	.4 19 14 30 16 12 2 4 65 80	OT 0 0 0 0 0 0 0 0 0 0 0 0 0 0 0 0 0 0 0	70/30.0 94/872 26/15 34 15 19 0 PTS 236 282 S TP 0 56 0 30 0 30 0 30 0 24 0 18 0 12
Punts/Ave Net Puntin Penalties/ Fumbles/E Fumbles/E Fumbles/E Funchdow Rushin Passin Returr BY PERIO Oilers Opponent: SCORING Butler Amudson Rodgers Willis Alston B. Johnsor Burrough V. Washing Bethea	ng Avg. Yards Sall Losi Ins	1 72 66 RU 0 4 5 3 0 1 0 2 0	37 81 PA 0 1 0 1 3 2 2 0 0 0	65 55 RT 0 0 0 0 0 0 0 0 0 0 0 0 1 0 0 0 1 0	79/32 90/74 26/1 3 3 2 5	.4 19 14 30 16 12 2 4 65 80	OT 0 0 0 0 0 0 0 0 0 0 0 0 0 0 0 0 0 0 0	70/30.0 94/872 26/12 34 15 19 0 PTS 236 282 5 TP 0 56 0 30 0 30 0 30 0 24 0 18 0 12 0 12 0 6
Punts/Ave Net Puntin Penalties/ Fumbles/ Fumbles/ Funchdow Rushin Passir Return BY PERIO Oilers Opponent SCORING Butler Amudson Rodgers Willis Alston Burrough V. Washing Bethea Coleman Montgome	ng Āvg. Yards Sall Losi rns ng	1 72 66 RU 0 4 5 3 0 1 0 2 0 1	37 81 0 1 0 1 3 2 2 0 0 0 1	65 RT 0 0 0 0 0 0 0 0 0 1 0 0	79/32 90/74 26/1 3 3 2 5	.4 19 14 30 16 12 2 4 65 80	OT 0 0 0 0 0 0 0 0 0 0 0 0 0 0 0 0 0 0 0	70/30.0 94/872 26/15 34 15 19 0 PTS 236 282 S TP 0 56 0 30 0 24 0 18 0 12 0 12 0 6 0 6
Punts/Ave Net Puntin Penalties/ Fumbles/E Touchdow Rushin Passin Returr BY PERIO Oilers Opponent: SCORING Butler Amudson Rodgers Willis Alston B. Johnsor Burrough V. Washing Bethea Coleman Montgomei Moore	ng Āvg. Yards 3all Losi ns ng	1 72 66 RU 0 4 5 3 0 1 1 0 2 0 0 1	37 81 0 1 0 1 3 2 2 0 0 0 1 0	65 RT 0 0 0 0 0 0 0 0 1 0 0 1	79/32 90/74 26/1 3 3 2 5	.4 19 14 30 16 12 2 4 65 80	OT 0 0 0 0 0 0 0 0 0 0 0 0 0 0 0 0 0 0 0	70/30.0 94/872 26/15 34 15 19 0 PTS 236 282 S TP 0 56 0 30 0 30 0 30 0 30 0 30 0 18 0 18 0 18 0 12 0 6 6 6 0 6
Punts/Ave Net Puntin Penalties/ Fumbles/E Fumbles/E Fumbles/E Touchdow Rushin Passin Return BY PERIO Oilers Opponent: SCORING Butler Annudson Rodgers Willis Alston B. Johnson Burrough V. Washing Bethea Coleman Montgome Moore Parks	ng Āvg. Yards 3all Losi yns ng	1 72 66 RU 0 4 5 3 0 0 1 0 2 0 0	37 81 PA 0 1 0 1 3 2 2 0 0 0 1 0	66 55 RT 0 0 0 0 0 0 0 0 0 0 0 0 0 0 0 0 0 0 0	79/32 90/74 26/1 3 3 2 5	.4 19 14 30 16 12 2 4 65 80	OT 0 0 0 0 0 0 0 0 0 0 0 0 0 0 0 0 0 0 0	70/30.0 94/872 26/15 34 15 19 0 PTS 236 282 S TP 0 0 56 0 30 0 24 0 18 0 12 0 12 0 6 0 6 0 6 0 6
Punts/Ave Net Puntin Penalties/ Fumbles/E Touchdow Rushin Passir Returr BY PERIO Oilers Opponent: SCORING Butter Amudson Rodgers Willis Alston Burrough V. Washing Burrough V. Washing Burrough Montgomei Moore Parks Queen	ng Āvg. Yards Sall Losi Vns ng	1 72 66 RU 0 4 5 3 0 0 1 0 2 0 0 1 0 0 0 0 0 0 0 0 0 0 0 0	37 81 0 1 0 1 3 2 2 0 0 0 1 0 1 1 3 1 1	6: 5: RT	79/32 90/7/ 26/4 3 3 2 2 5 5 PAT 29/29	.4 19 14 100 16 16 2 2 2 4 4 66 5 80	OT 0 0 0 0 0 0 0 0 0 0 0 0 0 0 0 0 0 0 0	70/30.0 94/872 26/15 34 15 19 0 PTS 236 282 S TP 0 56 0 30 0 24 0 18 0 12 0 12 0 6 0 6 0 6 0 6 0 6
Punts/Ave Net Puntin Penalties/ Fumbles/E Touchdow Rushin Passin Return BY PERIO Oilers Opponent: SCORING Butler Amudson Rodgers Willis Alston B. Johnsor Burrough V. Washing Bethea Coleman Montgomet Moore Parks Queen Oilers	ng Āvg. Yards 3all Losi Ins ng ng ng ns S	1 72 66 RU 0 4 5 3 0 0 1 1 0 2 0 0 1 1 0 0 0 0 0 0 0 0 0 0	37 81 0 1 0 1 3 2 2 0 0 0 1 1 1 1 1 1 1 1 1 1 1 1 1 1 1	66 55 RT 0 0 0 0 0 0 0 0 0 0 0 0 0 0 0 0 0 0 0	79/32 90/7/ 26/4 3 3 2 2 5 5 PAT 29/29	.4 99 14 30 66 12 22 4 4 665 80 FC	OT 0 0 0 0 0 0 0 0 0 0 0 0 0 0 0 0 0 0 0	70/30.0 94/872 26/15 34 15 19 0 PTS 236 282 S TP 0 56 0 30 0 24 0 18 0 18 0 12 0 12 0 6 0 6 0 6 0 6 0 6 0 6 0 7 0 7 0 7 0 7 0 7 0 7 0 7 0 7
Punts/Ave Net Puntin Penalties/ Fumbles/E Touchdow Rushin Passin Return BY PERIO Oilers Opponent: SCORING Butler Amudson Rodgers Willis Alston B. Johnsor Burrough V. Washing Bethea Coleman Montgomet Moore Parks Queen Oilers	ng Āvg. Yards 3all Losi Ins ng ng ng ns S	1 72 66 RU 0 4 5 3 0 0 1 0 2 0 0 1 0 0 0 0 0 0 0 0 0 0 0 0	37 81 0 1 0 1 3 2 2 0 0 0 1 0 1 1 3 1 1	6: 5: RT	79/32 90/7/ 26/4 3 3 2 2 5 5 PAT 29/29	.4 19 14 30 16 12 22 4 4 665 80 9/1	OT 0 0 0 0 0 0 0 0 0 0 0 0 0 0 0 0 0 0 0	70/30.0 94/87/2 26/15 34 15 19 0 PTS 236 282 S TP 0 56 0 30 0 24 0 18 0 12 0 12 0 6 0 6 0 6 0 6 0 6
Punts/Ave Net Puntin Penalties/ Fumbles/E Touchdow Rushin Passir Returr BY PERIO Oilers Opponent: SCORING Butler Admudson Rodgers Willis Alston Burrough V. Washing Bethea Coleman Montgome Montgome Montgome Parks Queen Oilers Opponent:	ng Āvg. Yards 3all Losi Ins ng ng ng ns S	1 72 66 RU 0 4 5 3 0 0 1 1 0 2 0 0 1 1 0 0 0 0 0 0 0 0 0 0	37 81 0 1 0 1 3 2 2 0 0 0 1 1 1 1 1 1 1 1 1 1 1 1 1 1 1	66 55 RT 0 0 0 0 0 0 0 0 0 0 0 0 0 0 0 0 0 0 0	79/32 90/7/ 26/7/ 3 3 2 2 5 5 PAT 29/29	.4 99 14 30 66 12 22 4 4 665 80 FC	OT 0 0 0 0 0 0 0 0 0 0 0 0 0 0 0 0 0 0 0	70/30.0 94/872 26/15 34 15 19 0 PTS 236 282 S TP 0 56 0 30 0 24 0 18 0 18 0 18 0 12 0 12 0 6 0 6 0 6 0 6 0 6 0 6
Punts/Ave Net Puntin Penalties/ Fumbles/ Fumbles/ Fumbles/ Fouchdow Rushin Passir Return BY PERIO Oilers Opponent: SCORING Butler Amudson Rodgers Willis Alston Burrough V. Washing Bethea Coleman Montgome Moore Parks Queen Oilers Opponent: RUSHING	ng Āvg. Yards 3all Losi Ins ng ng ng ns S	1 72 66 RU 0 4 5 3 0 0 1 1 0 2 0 0 1 1 0 0 0 0 0 0 0 0 0 0	37 81 PA 0 1 0 1 1 3 2 2 0 0 0 0 1 1 1 1 1 1 1 1 1 1 1 1 1 1	6.55 RT 0 0 0 0 0 0 1 0 0 1 0 0 2 0	79/32 90/74 26/3 3 3 2 2 29/29 29/29 30/34	.4 19 14 14 18 18 18 18 18 18 18 18 18 18 18 18 18	OT 0 0 0 0 0 0 0 0 0 0 0 0 0 0 0 0 0 0 0	70/30.0 94/872 26/15 34 15 19 0 PTS 236 282 S TP 0 56 0 30 0 24 0 18 0 12 0 12 0 66 0 66 0 66 0 66 0 66 0 236 0 282
Punts/Ave Net Puntin Penalties/ Fumbles/E Touchdow Rushir Passir Returr BY PERIO Oilers Opponent: SCORING Butler Amudson Rodgers Willis Alston B. Johnsor Burrough V. Washing Bethea Coleman Moore Parks Queen Oilers Opponent: RUSHING Rodgers ROGGERS	ng Āvg. Yards Sall Losi rns ng	1 72 66 RU 0 4 5 3 0 0 1 1 0 2 0 0 1 1 0 0 0 0 0 0 0 0 0 0	37 81 PA 0 1 0 1 3 2 2 0 0 0 1 1 0 1 1 0 1 1 0 0 1 1 1 0 0 1	6.55 RT 0 0 0 0 0 0 0 1 0 0 1 0 0 7 dd	79/32 90/7/ 26/3 3 3 3 2 2 5 5 PAT 29/29 30/34	.4 19 14 14 15 16 16 16 17 17 16 17 16 17 16 17 16 17 16 17 16 17 16 17 16 17 16 17	OT 0 0 0 0 0 0 0 0 0 0 0 0 0 0 0 0 0 0 0	70/30.0 94/872 26/15 34 15 19 0 PTS 236 282 S TP 0 56 0 30 0 24 0 18 0 12 0 12 0 6 0 6 0 6 0 6 0 6 0 7 0 236 0 282 TD 5 2
Punts/Ave Net Puntin Penalties/ Fumbles/E Touchdow Rushin Passir Return BY PERIO Oilers Opponent: SCORING Butler Advisor Butler Advisor Butler Advisor Butler Advisor Butler Advisor Butler Advisor Butler Butler Butler Coleman Montgome Moore Parks Queen Oilers Opponent: RUSHING	ng Āvg. Yards Sall Losi rns ng	1 72 66 RU 0 4 5 3 0 0 1 1 0 2 0 0 1 1 0 0 0 0 0 0 0 0 0 0	37 81 PA 0 1 0 1 3 2 2 0 0 0 1 1 0 1 1 3 2 2 1 0 0 1 1 0 0 1 1 1 1 1 1 1 1 1 1 1	6.55 RT 0 0 0 0 0 0 0 1 0 0 1 0 0 7 dd: 41: 2 2 3:23:23:23:23:23:23:23:23:23:23:23:23:23	79/32 90/74 26/4 3 3 2 2 29/29 29/29 29/29 30/34	.4 19 14 16 12 2 2 4 4 665 880 FC 9/1 16/2 16 16 16 16 16 16 16 16 16 16 16 16 16	OT 0 0 0 0 0 0 0 0 0 0 0 0 0 0 0 0 0 0 0	70/30.0 94/872 26/15 34 15 19 0 PTS 236 282 S TP 0 56 0 30 0 24 0 18 0 18 0 12 0 12 0 6 0 6 0 6 0 6 0 6 0 7 0 236 0 282 TD 5 2 3
Punts/Ave Net Puntin Penalties/ Fumbles/E Touchdow Rushin Passin Returr BY PERIO Oilers Opponent: SCORING Butler Amudson Rodgers Willis Alston B. Johnsor Burrough V. Washing Bethea Coleman Montgome Moore Parks Queen Oilers Opponent: RUSHING Rodgers V. Washing Rodgers Rodgers V. Washing Rodgers Rodgers V. Washing Rodgers	ng Āvg. Yards Sall Losi rns ng	1 72 66 RU 0 4 5 3 0 0 1 1 0 2 0 0 1 1 0 0 0 0 0 0 0 0 0 0	37 81 PA 0 1 0 1 3 2 2 2 0 0 0 0 1 1 1 1 1 1 1 1 1 1 1 1 1	66. 55: RTT	79/32 90/74 26/3 3 3 3 2 2 2 29/29 30/34 5 8 8 1 1 1 1 1 1 1 1 1 1 1 1 1 1 1 1 1	.4 19 14 16 12 2 2 4 4 16 15 16 16 16 16 17 16 1	OT 0 0 0 ((((((((((((((((70/30.0 94/872 26/15 34 15 19 0 PTS 236 282 S TP 0 56 0 30 0 24 0 18 0 18 0 18 0 12 0 6 0 6 0 6 0 6 0 6 0 6 0 236 0 282 TD 5 2 3 1
Punts/Ave Net Puntin Penalties/ Fumbles/E Touchdow Rushin Passir Return BY PERIO Oilers Opponent: SCORING Butler Amudson Rodgers Willis Alston B. Johnsor Burrough V. Washing Bethea Coleman Montgome Moore Parks Queen Oilers Opponent: RUSHING Rodgers V. Washing Rodgers V. Washing Coleman Rodgers V. Washing Rodgers V. Washing Rodgers V. Washing	ng Āvg. Yards Sall Losi Vns ng	1 72 66 RU 0 4 5 3 0 0 1 1 0 2 0 0 1 1 0 0 0 0 0 0 0 0 0 0	37 81 PA 0 1 0 1 3 2 2 0 0 0 1 1 1 1 1 1 1 1 1 1 1 1 1 1 1	66.55: RT 0 0 0 0 0 0 0 1 0 0 1 0 0 7 2 0 Ydd: 288 233: 13: 13:	79/32 90/7/ 26// 3 3 2 2 5 5 PAT 29/29 30/34 8 8 3 3 1 1	.4 19 14 18 18 18 18 18 18 18 18 18 18 18 18 18	OT 0 0 0 0 0 0 0 0 0 0 0 0 0 0 0 0 0 0 0	70/30.0 94/872 26/15 34 15 19 0 PTS 236 282 S TP 0 56 0 30 0 24 0 18 0 12 0 12 0 66 0 66 0 66 0 66 0 66 0 68 0 236 0 282 TD 5 2 3 1 4
Punts/Ave Net Puntin Penalties/ Fumbles/E Touchdow Rushin Passir Returr BY PERIO Oilers Opponent: SCORING Butler Amudson Rodgers Willis Alston B. Johnsor Burrough V. Washing Bers Coleman Montgome Moore Parks Queen Oilers Opponent: RUSHING Rodgers V. Washing	ng Āvg. Yards Sall Losi Vns ng	1 72 66 RU 0 4 5 3 0 0 1 1 0 2 0 0 1 1 0 0 0 0 0 0 0 0 0 0	37 81 PA 0 1 0 1 3 3 2 2 0 0 0 0 1 1 1 1 1 1 1 1 1 1 1 1 1 1	66.55: RT 0 0 0 0 0 0 0 0 1 0 0 1 0 0 2 0 Ydd: 288 233: 193: 88:	79/32 90/74 26/73 3 3 2 2 5 5 PAT 29/29 30/34 \$.4 19 14 18 18 18 18 18 18 18 18 18 18 18 18 18	OT 0 0 0 5 5 5 5 6 6 6 6 6 6 6 6 6 6 6 6 6	70/30.0 94/872 26/15 34 15 19 0 PTS 236 282 S TP 0 56 0 30 0 24 0 18 0 12 0 12 0 6 0 6 0 6 0 6 0 6 0 6 0 236 0 282 TD 5 2 3 1 4 1
Punts/Ave Net Puntin Penalties/ Fumbles/E Fumbles/E Touchdow Rushin Passin Returr BY PERIO Oilers Opponent: SCORING Butler Amudson B. Johnsor Burrough V. Washing Bethea Coleman Montgomei Moore Parks Queen Oilers Opponent: RUSHING Rodgers V. Washing Rodgers V. Washing Bethea Coleman Montgomei Moore Parks Opponent: RUSHING Rodgers V. Washing Bethea Oilers Opponent: RUSHING Rodgers V. Washing Bethea Dickey	ng Āvg. Yards Sall Losi Vns ng	1 72 66 RU 0 4 5 3 0 0 1 1 0 2 0 0 1 1 0 0 0 0 0 0 0 0 0 0	37 81 0 1 0 1 1 3 2 2 0 0 0 1 1 0 1 1 1 1 1 1 1 1 1 1 1 1	66.55 RT 0 0 0 0 0 0 0 1 0 0 0 1 0 0 0 Ydd 41: 288 23: 19: 13: 8:	79/32 90/74 26/3 3 3 2 2 29/29 30/34 8 8 8 1 9 1 1 1 1 1 1 1 1 1 1 1 1 1 1 1	.4 19 14 14 15 16 16 16 17 16 17 16 17 16 17 16 17 16 17 16 17 16 17 17 17 18 18 18 18 18 18 18 18 18 18 18 18 18	OT 0 0 0 5 5 5 5 6 6 6 6 6 6 6 6 6 6 6 6 6	70/30.0 94/872 26/15 34 15 19 0 PTS 236 282 S TP 0 56 0 30 0 24 0 18 0 18 0 12 0 66 0 66 0 66 0 66 0 66 0 236 0 282 TD 5 2 3 1 4 1 0
Punts/Ave Net Puntin Penalties/ Fumbles/E Touchdow Rushin Passir Returr BY PERIO Oilers Opponent: SCORING Butler Amudson Rodgers Willis Alston B. Johnsor Burrough V. Washing Bethea Coleman Montgomei Moore Parks Queen Oilers Opponent: RUSHING Rodgers V. Washing Bodgers V. Washing Rodgers V. Washing Rodgers V. Washing Dickey Opponent: RUSHING Rodgers Villis Anudson B. Johnsor Dickey Opponent RUSHING Rodgers Villis Coleman Amudson B. Johnsor Dickey Queen	ng Āvg. Yards Sall Losi Vns ng	1 72 66 RU 0 4 5 3 0 0 1 1 0 2 0 0 1 1 0 0 0 0 0 0 0 0 0 0	37 81 PA 0 1 0 1 2 2 0 0 1 1 1 1 1 1 1 1	6655 RT 000000000000000000000000000000000	79/32 90/74 26/4 3 3 2 2 5 5 PAT 29/29 30/34 1 1 3 3 3 3 3 3 3 3 3 3 3 3 3 3 3 3 3	.4 19 14 18 18 18 18 18 18 18 18 18 18 18 18 18	OT 0 0 0 0 0 0 0 0 0 0 0 0 0 0 0 0 0 0 0	70/30.0 94/872 26/15 34 15 19 0 PTS 236 282 S TP 0 56 0 30 0 24 0 12 0 66 0 66 0 66 0 66 0 66 0 66 0 66 0 6
Punts/Ave Net Puntin Penalties/ Fumbles/E Touchdow Rushin Passir Returr BY PERIO Oilers Opponent: SCORING Butler Admudson Rodgers Willis Alston Burrough V. Washing Bethea Coleman Montgome Moore Parks Queen Oilers Opponent: RUSHING ROdgers Willis Alston Oilers Coleman Montgome Moore Parks Queen Oilers Opponent: RUSHING ROdgers V. Washing Willis Queen Gresham	ng Āvg. Yards Sall Losi Vns ng	1 72 66 RU 0 4 5 3 0 0 1 1 0 2 0 0 1 1 0 0 0 0 0 0 0 0 0 0	37 81 PA 0 1 0 1 3 2 2 0 0 1 1 1 1 1 1 1 1	66 55 RT 0 0 0 0 0 0 0 0 0 0 0 0 0 0 0 0 0 0	79/32 90/74 26/74 29/29 29/29 29/29 29/29 29/29	.4 19 14 14 18 18 18 18 18 18 18 18 18 18 18 18 18	OT 0 0 0 0 0 0 0 0 0 0 0 0 0 0 0 0 0 0 0	70/30.0 94/872 26/15 34 15 19 0 PTS 236 282 S TP 0 56 0 30 0 24 0 18 0 12 0 12 0 66 0 66 0 66 0 66 0 68 0 70 0 236 0 282 TD 5 2 3 1 4 1 0 0 0 0
Punts/Ave Net Puntin Penalties/ Fumbles/E Fumbles/E Fumbles/E Touchdow Rushin Passir Returr BY PERIO Oilers Opponent: SCORING Butler Amudson Rodgers Willis Alston B. Johnsor Burrough V. Washing Bethea Coleman Montgomei Moore Parks Queen Oilers Opponent: RUSHING Rodgers V. Washing Willis Rodgers V. Washing Bethea Coleman Montgomei Moore Parks Queen Oilers Opponent: RUSHING Rodgers V. Washing Willis Coleman Amudson B. Johnsor Dickey Queen Gresham Beverly	ng Āvg. Yards Sall Losi Vns ng	1 72 66 RU 0 4 5 3 0 0 1 1 0 2 0 0 1 1 0 0 0 0 0 0 0 0 0 0	37 81 PA 0 1 0 1 3 2 2 0 0 1 1 1 1 1 1 1 1	6655 RT 000000000000000000000000000000000	79/32 90/74 26/4 3 3 3 2 29/29 30/34 29/29 30/34 3 3 3 3 3 3 3 3 7 7 7 7 7 7 7 7 7 7 7	.4 19 14 14 15 16 16 16 17 17 16 17 16 17 16 17 16 17 16 17 16 17 16 17 16 17 16 17 16 17	OT 0 0 0 5 5 5 5 6 6 6 6 6 6 6 6 6 6 6 6 6	70/30.0 94/872 26/15 34 15 19 0 PTS 236 282 S TP 0 56 0 30 0 24 0 18 0 18 0 12 0 12 0 6 0 6 0 6 0 6 0 6 0 236 0 282 TD 5 2 3 1 4 1 0 0 0 0 0 0 0 0 0 0 0 0 0 0 0 0 0
Punts/Ave Net Puntin Penalties/ Fumbles/E Fumbles/E Fouchdow Rushin Passir Returr BY PERIO Oilers Opponent: SCORING Butler Amudson Rodgers Willis Alston B. Johnsor Burrough V. Washing Bethea Coleman Montgomei Moore Parks Queen Oilers Opponent: RUSHING Rodgers V. Washing Bothea Coleman Amudson B. Johnsor Dilers Opponent: RUSHING Coleman Amudson B. Johnsor Dickey Queen Gresham Beverly Burrough	ng Āvg. Yards Sall Losi Vns ng	1 72 66 RU 0 4 5 3 0 0 1 1 0 2 0 0 1 1 0 0 0 0 0 0 0 0 0 0	37 81 0 0 1 1 0 1 1 3 2 2 0 0 0 0 1 1 1 1 12 19	66 55 8T 0 0 0 0 0 0 0 0 0 0 0 0 0 0 0 0 0 0	79/32 90/77 26/4 3 3 2 29/29 30/34 3 3 3 3 3 3 3 3 3 3 3 3 3 3 3 3 3 3	.4 19 14 18 18 18 18 18 18 18 18 18 18 18 18 18	OT 0 0 0 0 0 0 0 0 0 0 0 0 0 0 0 0 0 0 0	70/30.0 94/872 26/15 34 15 19 0 PTS 236 282 S TP 0 56 0 30 0 24 0 18 0 12 0 66 0 66 0 66 0 66 0 66 0 68 0 236 0 282 TD 5 2 3 1 4 1 0 0 0 0 0 0 0 0 0 0 0 0 0 0 0 0 0
Punts/Ave Net Puntin Penalties/ Fumbles/E Fouchdow Rushin Passir Return BY PERIO Oilers Opponent: SCORING Butler Advisor Butler Advisor Butler Advisor Butler Advisor Butler Advisor Butler Advisor Butler B	ng Āvg. Yards Sall Losi Vns ng	1 72 66 RU 0 4 5 3 0 0 1 1 0 2 0 0 1 1 0 0 0 0 0 0 0 0 0 0	37 81 0 1 0 1 1 3 2 2 0 0 0 0 1 1 1 1 1 1 1 1 1 1 1 1 1 1	6655 RT 000000000000000000000000000000000	79/32 90/74 26/74 29/29 30/34 5 A 3 1 1 9 5 6 2 4 4 4 4 4 4 4 4 4 4 4 4 4 4 4 4 4 4	.4 19 14 18 18 18 18 18 18 18 18 18 18 18 18 18	OT 0 0 0 0 0 0 0 0 0 0 0 0 0 0 0 0 0 0 0	70/30.0 94/872 26/15 34 15 19 0 PTS 236 282 S TP 0 56 0 30 0 24 0 18 0 12 0 12 0 66 0 66 0 66 0 66 0 68 0 236 0 282 TD 5 2 3 1 1 0 0 0 0 0 0 0 0 0 0 0 0 0 0 0 0 0
Punts/Ave Net Puntin Penalties/ Fumbles/E Touchdow Rushin Passir Return BY PERIO Oilers Opponent: SCORING Butler Amudson Rodgers Willis Alston B. Johnsor Burrough V. Washing Bers Coleman Montgome Moore Parks Queen Oilers Opponent: RUSHING Rodgers Villis Coleman Amudson B. Johnsor Dickey Queen Gresham Beverly Burrough Alston B. Johnsor Burdgers V. Washing Bashing Willis Coleman Amudson B. Johnsor Dickey Amudson B. Johnsor B. Johnsor Dickey Amudson B. Johnsor	ng Āvg. Yards Sall Losi Vns ng	1 72 66 RU 0 4 5 3 0 0 1 1 0 2 0 0 1 1 0 0 0 0 0 0 0 0 0 0	37 81 PA 0 1 0 1 3 2 2 0 0 1 1 1 1 1 1 1 1	6655 RT 000000000000000000000000000000000	79/32 90/74 26/4 3 3 2 29/29 30/34 2 9/29 30/34 3 3 3 3 3 3 3 3 3 3 3 3 3 3 3 3 3 3	.4 19 14 14 15 16 16 16 17 16	OT 0 0 0 5 5 5 6 6 6 6 6 6 6 6 6 6 6 6 6 6	70/30.0 94/872 26/15 34 15 19 0 PTS 236 282 S TP 0 56 0 30 0 24 0 18 0 12 0 12 0 6 0 6 0 6 0 6 0 6 0 236 0 282 TD 5 2 3 1 4 1 0 0 0 0 0 0 0 0 0 0 0 0 0 0 0 0 0
Punts/Ave Net Puntin Penalties/ Fumbles/E Touchdow Rushin Passir Return BY PERIO Oilers Opponent: SCORING Butler Amudson Rodgers Willis Alson Butler Amudson Butler Amudson Butler Amudson Butler Rodgers Willis Alson Rodgers Willis Rodgers V. Washing Rushing Rush	ng Āvg. Yards Sall Losi rns ng	1 72 66 RU 0 4 5 3 0 0 1 1 0 2 0 0 1 1 0 0 0 0 0 0 0 0 0 0	37 81 0 1 0 1 1 3 2 2 0 0 0 0 1 1 1 1 1 1 1 1 1 1 1 1 1 1	6655 RT 000000000000000000000000000000000	79/32 90/74 26/3 3 3 3 2 2 29/29 30/34 8 8 2 7 7 7 6 4 4 4 6 6 7 7 7 7 7 7 7 7 7 7 7	.4 19 14 18 18 18 18 18 18 18 18 18 18 18 18 18	OT 0 0 0 0 0 0 0 0 0 0 0 0 0 0 0 0 0 0 0	70/30.0 94/872 26/15 34 15 19 0 PTS 236 282 S TP 0 56 0 30 0 24 0 18 0 12 0 12 0 66 0 66 0 66 0 66 0 68 0 236 0 282 TD 5 2 3 1 1 0 0 0 0 0 0 0 0 0 0 0 0 0 0 0 0 0

EUULAK 3		SUN,	ם-ם		0112	J · ZN	וא ע
RECEIVING			No	Yds	Avg	Lg	TD
Burrough			36	492	13.7	51	2
B. Johnson			29	388	13.4	44	2
Willis			25	130	5.2	21	1
Rodgers			24	153	6.4	24	0
Parks			20	330	16.5	59	1
Amudson			18	152	8.4	29	1
Alston			17	249	14.6	33	3
V. Washington			13	92	7.1	15	0
Montgomery			9	179	19.9	65	1
Coleman			4	9	2.3	7	0
Broadnax			3	69	23.0	42	0
Gresham			3	19	6.3	9	0
Wells			1	9	9.0	9	0
Queen			1	4	4.0	4t	1
Oilers			203	2275	11.2	65	12
Opponents			231	2724	11.8	80t	19
INTERCEPTIO	ONS		No	Yds	Avg	Lg	TD
Atkins			6	85	14.2	36	0
Bingham			4	36	9.0	18	0
Alexander			2	56	28.0	29	0
Moore			2	38	19.0	22t	1
Maxwell			2	30	15.0	15	0
Benson			2	0	0.0	5	0
Kiner			1	34	34.0	34	0
T. Smith			1	34	34.0	34	0
Severson			1	0	0.0	0	0
Oilers			21	313	14.9	36	1
Opponents			19	238	12.5	33	0
Opponents					12.5	-	
	No	Vdo					
PUNTING	No 70	Yds	Avg	Net	ТВ	In Lg	В
PUNTING Beverly	79	3100	Avg 39.2	Net 32.4	TB 2	In Lg	B
PUNTING Beverly Oilers	79 79	3100 3100	Avg 39.2 39.2	Net 32.4 32.4	TB 2 2	In Lg 0 69 0 69	B 0 0
PUNTING Beverly	79	3100	Avg 39.2	Net 32.4	TB 2	In Lg	B 0 0
PUNTING Beverly Oilers Opponents	79 79 70	3100 3100 2738	Avg 39.2 39.2 39.1	Net 32.4 32.4 30.0	2 2 7	0 69 0 69 0 64	B 0 0 0 0 1
PUNTING Beverly Oilers Opponents PUNT RETUR	79 79 70	3100 3100	39.2 39.2 39.1 FC	Net 32.4 32.4	7 2 7 Avg	In Lg 0 69 0 69	B 0 0 0 0 0 1 1 TD
PUNTING Beverly Oilers Opponents PUNT RETUR B. Johnson	79 79 70	3100 3100 2738 No	Avg 39.2 39.2 39.1	Net 32.4 32.4 30.0 Yds	TB 2 2 7 7 Avg 13.6	In Lg 0 69 0 69 0 64	B 0 0 0 0 1
PUNTING Beverly Oilers Opponents PUNT RETUR	79 79 70	3100 3100 2738 No 30	39.2 39.2 39.1 FC	Net 32.4 32.4 30.0 Yds 409	7 2 7 Avg	In Lg 0 69 0 64 Lg 49	B 0 0 0 0 1 1 TD 0
PUNTING Beverly Oilers Opponents PUNT RETUR B. Johnson Severson	79 79 70	3100 3100 2738 No 30 11	39.2 39.2 39.1 FC	Net 32.4 32.4 30.0 Yds 409 86	TB 2 2 7 7 Avg 13.6 7.8	In Lg 0 69 0 64 Lg 49 24	B 0 0 0 0 1 1 TD 0 0
PUNTING Beverly Oilers Opponents PUNT RETUR B. Johnson Severson Oilers Opponents	79 79 70 NS	3100 3100 2738 No 30 11 41 56	39.2 39.2 39.1 FC 3 2 5	Net 32.4 32.4 30.0 Yds 409 86 495 500	TB 2 2 7 7 Avg 13.6 7.8 12.1	In Lg 0 69 0 69 0 64 Lg 49 24 49	B 0 0 0 0 1 1 1 TD 0 0 0
PUNTING Beverly Oilers Opponents PUNT RETUR B. Johnson Severson Oilers Opponents KICKOFF RET	79 79 70 NS	3100 3100 2738 No 30 11 41 56	39.2 39.2 39.1 FC 3 2 5 10	Net 32.4 32.4 30.0 Yds 409 86 495 500 Yds	TB 2 7 Avg 13.6 7.8 12.1 8.9	In Lg 0 65 0 64 Lg 49 24 49 42 Lg	B 0 0 0 0 1 1 TD 0 0 0 TD
PUNTING Beverly Oilers Opponents PUNT RETUR B. Johnson Severson Oilers Opponents KICKOFF RET B. Johnson	79 79 70 NS	3100 3100 2738 No 30 11 41 56	39.2 39.2 39.1 FC 3 2 5 10	Net 32.4 32.4 30.0 Yds 409 86 495 500 Yds 785	78 2 2 7 4 2 7 13.6 7.8 12.1 8.9 4 27.1	In Lg 0 69 0 69 0 64 Lg 49 24 49 42 Lg 67	B 0 0 0 1 1
PUNTING Beverly Oilers Opponents PUNT RETUR B. Johnson Severson Oilers Opponents KICKOFF RET B. Johnson Gresham	79 79 70 NS	3100 3100 2738 No 30 11 41 56	Avg 39.2 39.1 FC 3 2 5 10 No 29 9	Net 32.4 30.0 Yds 409 86 495 500 Yds 785 180	TB 2 7 Avg 13.6 7.8 12.1 8.9 Avg 27.1 20.0	In Lg 0 69 0 69 0 64 Lg 49 24 49 42 Lg 67	B 0 0 0 1 1
PUNTING Beverly Oilers Opponents PUNT RETUR B. Johnson Severson Oilers Opponents KICKOFF RET B. Johnson Gresham V. Washington	79 79 70 NS	3100 3100 2738 No 30 11 41 56	Avg 39.2 39.1 FC 3 2 5 10 No 29 9 7	Net 32.4 30.0 Yds 409 86 495 500 Yds 785 180 177	TB 2 7 Avg 13.6 7.8 12.1 8.9 Avg 27.1 20.0 25.3	In Lg 0 65 0 65 0 64 Lg 49 24 49 42 Lg 67 40 40	B 0 0 0 1
PUNTING Beverly Oilers Opponents PUNT RETUR B. Johnson Severson Oilers Opponents KICKOFF RET B. Johnson Gresham V. Washington Severson	79 79 70 NS	3100 3100 2738 No 30 11 41 56	Avg 39.2 39.2 39.1 FC 3 2 5 10 No 29 9 7 6	Net: 32.4 32.4 30.0 Yds 409 86 495 500 Yds 785 180 177 108	TB 2 7 Avg 13.6 7.8 12.1 8.9 Avg 27.1 20.0 25.3 18.0	In Lg 0 69 0 69 0 64 Lg 49 24 49 42 Lg 67 40 28	B 0 0 0 1 1 1
PUNTING Beverly Oilers Opponents PUNT RETUR B. Johnson Severson Oilers Opponents KICKOFF RET B. Johnson Gresham V. Washington Severson Coleman	79 79 70 NS	3100 3100 2738 No 30 11 41 56	Avg 39.2 39.1 FC 3 2 5 10 No 29 9 7 6 3	Net 32.4 30.0 Yds 409 86 495 500 Yds 177 108 91	TB 2 7 7 8vg 13.6 7.8 12.1 8.9 27.1 20.0 25.3 18.0 30.3	In Lg 0 65 0 64 Lg 49 24 49 42 Lg 67 40 40 28 39	B 0 0 0 1 1 1 0 0 0
PUNTING Beverly Oilers Opponents PUNT RETUR B. Johnson Severson Oilers Opponents KICKOFF RET B. Johnson Gresham V. Washington Severson Coleman Whittington	79 79 70 NS	3100 3100 2738 No 30 11 41 56	Avg 39.2 39.1 FC 3 2 5 10 No 29 9 7 6 3 3	Net 32.4 30.0 Yds 409 86 495 500 Yds 180 177 108 91 37	TB 2 7 Avg 13.6 7.8 12.1 8.9 Avg 27.1 20.0 25.3 18.0 30.3 12.3	In Lg 0 65 0 65 0 64 Lg 49 24 49 42 Lg 67 40 40 28 39 19	B 0 0 0 1 1
PUNTING Beverly Oilers Opponents PUNT RETUR B. Johnson Severson Oilers Opponents KICKOFF RET B. Johnson Gresham V. Washington Severson Coleman Whittington Amundson	79 79 70 NS	3100 3100 2738 No 30 11 41 56	Avg 39.2 39.2 39.1 FC 3 2 5 10 No 29 9 7 6 3 3 2	Net 32.4 32.4 30.0 Yds 409 86 495 500 Yds 177 108 91 177 17	TB 2 7 Avg 13.6 7.8 12.1 8.9 Avg 27.1 20.0 25.3 18.0 30.3 12.3 8.5	In Lg 0 65 0 64 Lg 49 24 49 42 Lg 67 40 40 28 39 19 13	B 0 0 0 1 1 1
PUNTING Beverly Oilers Opponents PUNT RETUR B. Johnson Severson Oilers Opponents KICKOFF RET B. Johnson Gresham V. Washington Severson Coleman Whittington Amundson A. Johnson	79 79 70 NS	3100 3100 2738 No 30 11 41 56	Avg 39.2 39.2 39.1 FC 3 2 5 10 No 29 9 7 6 3 3 2 1	Net 32.4 30.0 Yds 409 86 500 Yds 180 177 108 91 37 17 14	TB 2 7 Avg 13.6 7.8 12.1 8.9 Avg 27.1 20.0 30.3 18.0 30.3 12.3 8.5 14.0	In L _C 0 68 0 64 Lg 49 24 49 42 Lg 67 40 28 39 19 13 14	TD 0 0 0 0 0 0 0 0 0 0 0 0 0 0 0 0 0 0 0
PUNTING Beverly Oilers Opponents PUNT RETUR B. Johnson Severson Oilers Opponents KICKOFF RET B. Johnson Gresham V. Washington Severson Coleman Whittington Amundson A. Johnson Jones	79 79 70 NS	3100 3100 2738 No 30 11 41 56	Avg 39.2 39.2 39.1 FC 3 2 5 10 No 29 9 7 6 3 3 2 1	Net 32.4 32.4 30.0 Yds 409 86 495 500 Yds 785 180 177 108 91 37 17 14 0	TB 2 2 7 Avg 13.6 7.8 12.1 8.9 Avg 27.1 20.0 25.3 18.0 30.3 12.3 8.5 14.0 0.0	In Lc 0 65 0 65 0 64 Lg 49 24 49 42 Lg 67 40 40 28 39 19 13 14 0	TD 0 0 0 0 0 0 0 0 0 0 0 0 0 0 0 0 0 0 0
PUNTING Beverly Oilers Opponents PUNT RETUR B. Johnson Severson Oilers Opponents KICKOFF RET B. Johnson Gresham V. Washington Severson Coleman Whittington Amundson A. Johnson Jones Saul	79 79 70 NS	3100 3100 2738 No 30 11 41 56	Avg 39.2 39.2 39.1 FC 3 2 5 10 No 29 9 7 6 3 3 2 1 1	Net 32.4 30.0 Yds 409 86 495 500 177 108 91 17 14 0 10 10	TB 2 7 Avg 13.6 7.8 12.1 8.9 27.1 20.0 25.3 18.0 30.3 12.3 8.5 14.0 0.0 10.0	In Lc 0 65 0 66 0 64 Lg 49 24 49 42 Lg 67 40 40 28 39 19 13 14 0 10	TD 0 0 0 0 0 0 0 0 0 0 0 0 0 0 0 0 0 0 0
PUNTING Beverly Oilers Opponents PUNT RETUR B. Johnson Severson Oilers Opponents KICKOFF RET B. Johnson Gresham V. Washington Severson Coleman Whittington A. Johnson Jones Saul Oilers	79 79 70 NS	3100 3100 2738 No 30 11 41 56	Avg 39.2 39.2 39.1 FC 3 2 5 10 No 29 9 7 6 3 3 2 1 1 1 1 1 1 1 1 1 1 1 1 1 1 1 1 1	Net 32.4 30.0 Yds 409 86 495 500 Yds 177 108 91 37 17 14 0 10 1419	TB 2 7 Avg 13.6 7.8 12.1 8.9 Avg 27.1 20.0 25.3 18.0 30.3 12.3 8.5 14.0 0.0 10.0 22.9	In L _C 0 65 0 66 49 49 49 42 Lg 67 40 40 40 40 11 11 11 11 11 11 11 11 11 11 11 11 11	B O O O O O O O O O
PUNTING Beverly Oilers Opponents PUNT RETUR B. Johnson Severson Oilers Opponents KICKOFF RET B. Johnson Gresham V. Washington Severson Coleman Whittington Amundson A. Johnson Jones Saul	79 79 70 NS	3100 3100 2738 No 30 11 41 56	Avg 39.2 39.2 39.1 FC 3 2 5 10 No 29 9 7 6 3 3 2 1 1	Net 32.4 30.0 Yds 409 86 495 500 177 108 91 17 14 0 10 10	TB 2 7 Avg 13.6 7.8 12.1 8.9 27.1 20.0 25.3 18.0 30.3 12.3 8.5 14.0 0.0 10.0	In Lc 0 65 0 66 0 64 Lg 49 24 49 42 Lg 67 40 40 28 39 19 13 14 0 10	TD 0 0 0 0 0 0 0 0 0 0 0 0 0 0 0 0 0 0 0
PUNTING Beverly Oilers Opponents PUNT RETUR B. Johnson Severson Oilers Opponents KICKOFF RE B. Johnson Gresham V. Washington Severson Coleman Whittington Amundson A. Johnson Jones Saul Oilers Opponents	79 79 70 NS	3100 3100 2738 No 30 11 41 56 NS	Avg 39.2.39.2.39.1 FC 3 2 5 10 No 29 9 7 6 6 3 3 2 1 1 1 1 6 2 5 1	Net 32.4 32.4 30.0 Yds 409 86 500 Yds 180 91 177 108 91 177 144 0 10 1419 1111	TB 2 2 7 Avg 13.6 7.8 12.1 8.9 Avg 27.1 20.0 30.3 18.0 30.3 12.3 8.5 14.0 0.0 10.0 22.9 21.8	In Lg 0 65 0 66 0 64 Lg 49 24 49 42 Lg 67 40 40 28 39 19 13 14 0 10 67 61	B O O O O O O O O O
PUNTING Beverly Oilers Opponents PUNT RETUR B. Johnson Severson Oilers Opponents KICKOFF RET B. Johnson Gresham V. Washington Severson Coleman Whittington Amundson A. Johnson Jones Saul Oilers Opponents FIELD GOALS	79 79 70 NS	3100 3100 2738 No 30 11 41 56 NS	Avg 39.2 39.2 39.1 5 10 No 29 9 7 6 3 3 2 1 1 1 1 62 5 1	Net 32.4 32.4 30.0 Yds 409 86 500 Yds 180 91 177 108 91 177 144 0 10 1419 1111	TB 2 2 7 Avg 13.6 7.8 12.1 8.9 Avg 27.1 20.0 30.3 18.0 30.3 12.3 8.5 14.0 0.0 10.0 22.9 21.8	In L _C 0 65 0 66 49 49 49 42 Lg 67 40 40 40 28 39 19 13 14 0 67 61	B O O O O O O O O O
PUNTING Beverly Oilers Opponents PUNT RETUR B. Johnson Severson Oilers Opponents KICKOFF RE B. Johnson Gresham V. Washington Severson Coleman Whittington Amundson A. Johnson Jones Saul Oilers Opponents	79 79 70 NS	3100 3100 2738 No 30 11 41 56 NS	Avg 39.2.39.2.39.1 FC 3 2 5 10 No 29 9 7 6 6 3 3 2 1 1 1 1 6 2 5 1	Net 32.4 32.4 30.0 Yds 409 86 495 500 Yds 180 91 177 108 91 1419 1111 20-29	TB 2 2 7 Avg 13.6 7.8 12.1 8.9 Avg 27.1 20.0 25.3 18.0 30.3 12.3 8.5 14.0 0.0 0 22.9 21.8 30-39	In Lg 0 65 0 66 0 64 Lg 49 24 49 42 Lg 67 40 40 28 39 19 13 14 0 10 67 61	B O O O O O O O O O

Butler: (47N, 37N, 28N) () (26B) (26N) (29G, 43N) (28G, 24G) (21G, 34G) (46N, 45G, 46N, 46G) () () (39N) (42G, 34G) (50N)

Opponents: (48N, 38N, 40N) (27G, 41G) (35G) (37G, 27G) (42G, 32N) (25G) () (35G) (32G, 28G, 48N, 22G) (28G, 46N) (25G) (44G) (43G, 45N) (37G)

SACKS

records not available

Oilers 40.0, Opponents 33.0

TACKLES (Solo-Assists-Total)

records not available

PASSING	Att	Cmp	Pct	Yards	Yds/Att	TD	Int	Lg	Sk/Yds	Rating
Pastorini	247	140	56.7	1571	6.36	10	10	65	23/225	72.4
Dickey	113	63	55.8	704	6.23	2	8	59	10/73	50.9
Coleman	2	0	0.0	0	0	0	0	0	0/0	39.6
Amundson	1	0	0.0	0	0	0	1	0	0/0	0.0
Oilers	363	203	55.9	2275	6.27	12	19	65	33/298	64.0
Opponents	405	231	57.0	2724	6.73	19	21	80t	40/349	71.7

USUAL STARTING LINEUP

DEFERS) <u>_</u>
ΝR	Ken Burrough (00)
_T	Greg Sampson (73)
_G	Harris Jones (61)
	Ron Saul (64)
0	Sid Smith (77)
	Fred Hoaglin (53)
RG	Brian Goodman (68)

Elbert Drungo (75) Mack Alston (82) RT TE Billy Parks (20) QB Dan Pastorini (7) Lynn Dickey (10) Vic Washington (23) RB

Fred Willis (44) FΒ Willie Rodgers (34)

DEFENSE

Tody Smith (85) LT Curley Culp (78) Elvin Bethea (65) RT Al Cowlings (76) Duane Benson (52) LLB Gregg Bingham (54) Steve Kiner (57) MLB Ted Washington (59) RLB LCB Willie Alexander (19) Zeke Moore (22) RCB Al Johnson (25) SS FS Bob Atkins (48)

SPECIALISTS

Skip Butler (2) David Beverly (4)

Pro Bowl

GM/Head Coach: Sid Gillman **Asst. Coaches:** Bum Phillips (def. coord./DL), Ed Biles (def. asst.), Sam Boghosian (ST), Andy Bourgeois (off. backs), Lew Carpenter (WR), King Hill (QB), Joe Madro (OL), Jerry Meins (strength), Larry Peccatiello (LB), Richie Petitbon (DB), Joe Woolley (off. asst.)

AMERICAN FOOTBALL CONFERENCE STANDINGS

ALC ENSI	VV			PUL
Miami	11	3	0	.786
* Buffalo	9	5	0	.643
New England	7	7	0	.500
N.Y. Jets	7	7	0	.500
Baltimore	2	12	0	.143
AFC CENTRAL	W	L	Т	Pct
Pittsburgh	10	3	1	.750
Cincinnati	7	7	0	.500
Houston	7	7	0	.500
Cleveland	4	10	0	.286
AFC WEST	W	L	Т	Pct
Oakland	12	2	0	.857
Denver	7	6	1	.536
Kansas City	5	9	0	.357
San Diego	5	9	0	.357

NATIONAL FOOTBALL CONFERENCE STANDINGS

NFC EAST	W	L	Т	Pct
St. Louis	10	4	0	.714
* Washington	10	4	0	.714
Dallas	8	6	0	.571
Philadelphia	7	7	0	.500
N.Y. Giants	2	12	0	.143
NFC CENTRAL	W	L	Т	Pct
Minnesota	10	4	0	.714
Detroit	7	7	0	.500
Green Bay	6	8	0	.429
Chicago	4	10	0	.286
NFC WEST	W	L	Т	Pct
Los Angeles	10	4	0	.714
San Francisco	6	8	0	.429
New Orleans	5	9	0	.357
Atlanta	3	11	0	.214

* Wild Card for Playoffs

1973 SEASON (1-13 REGULAR SEASON, 0-0 PLAYOFFS) · 4TH PLACE AFC CENTRAL

Sep. 16	Made/Att Pct. Made/Att Pct. Made/Att Pct. May hing ame es sing ame rds Lost ls I Pct. epted g yg s s	s i i GH d d D Sitty AND	100 77 266 200 133 144 140 0 66 77 244 1	-344 -244 -244 -244 -345 -367 -367 -37 -387 -387 -387 -387 -387 -387 -387	W/L L L L L L L L L L L L L	57,8 51,8 32,8 61,17 39,3 34,8 32,8 61,17 52,7 37,2 25,8 62,4 27,3 25,8 62,1 5 17,7 44,2 7,3 33,9 5 24,2 7,2 7,2 7,2 7,2 7,2 2,2 15,2 7,2 2,2 15,2 2,7 2,2 2,3 2,6 7,1 7,2 8,3 3,3 9,5 8,5 8,5 8,5 8,5 8,5 8,5 8,5 8,5 8,5 8	123 131 131 131 131 131 131 131 131 131	RECEIVING Willis B. Parks Burrough Gresham Alston Hinton Amundson Robinson Jolley D. Parks Thomas McNeil Oilers Opponents INTERCEPTI Roberts Severson Alexander Blahak Charles Bingham Oilers Opponents PUNTING Butler Pastorini Green Oilers Opponents PUNTING Butler Pastorini Green Oilers Opponents PUNT RETUR Severson Haymond Oilers Opponents	No 36 27 22 85 62 RNS N	Yds 1344 1087 868 3299 2457 86 44 80		34.3 34.4 32.5 33.8	1 1 2 4	0 0 0	1 1 1 2 2 1 1 4 4 1 1 0 0 0 0 0 0 1 1 1 1 1 2 6 6 1 0 0 0 0 0 0 0 0 0 0 0 0 0 0 0 0 0
Sep. 23 at Ci Sep. 30 pt Ti Cot. 7 LA R Oct. 14 DEN Oct. 21 at Ci Nov. 4 at Ba Nov. 11 CLE Nov. 18 at Ka Nov. 25 NEW Dec. 2 OAK Dec. 9 at Pi Dec. 16 CING Total First Downs Rushing Passing Passing Passing Passing Passing Panalty 3rd Down Pct 4th Down Pct 4th Down Pct 4th Down Pct Avg. Per Gar Total Plays Avg. Per Gar Total Rushes Net Yards Rushir Avg. Per Gar Total Rushes Net Yards Passin Avg. Per Gar Sacked/Yards Gross Yards Att./Comp. Completion P Had Intercept Punts/Average Net Punting Avg. Penalties/Yards Fumbles/Ball Los Touchdowns Rushing Passing Returns BY PERIODS Oilers Opponents SCORING TD Butler 0 Willis 5 Alston 4 Gresham 4 Burrough Robinson 2 Eagliin 1	Cincinnat Cincinnat Cincinnat City A RAMS ENVER Clevelant Chicago Baltimore LEVELAN Kansas C EW ENGL AKLAND Pittsburgl INCINNAT Was Made/Att Cct. G. S ame lay hing ame eses sing ame rds Lost ls 1 PCt. epted 2 Joseph	i GH d D Sity AND	100 77 266 200 133 144 140 0 66 77 244 1	1-24 1-36 1-31 1-31 1-31 1-31 1-32 1-35 1-35 1-35 1-37 1-33 1-27 1-33 1-27 1-33 1-27 1-33 1-27 1-33 1-27 1-33 1-38 1-38 1-38 1-38 1-38 1-38 1-38	L L L W L L L	51, £ 39, 3, 39, 39, 39, 39, 39, 39, 39, 39,	123 131 131 131 131 131 131 131 131 131	B. Parks Burrough Gresham Alston Hinton Amundson Robinson Jolley D. Parks Thomas McNeil Oilers Opponents INTERCEPTI Roberts Severson Alexander Blahak Charles Bingham Oilers Opponents PUNTING Butler Pastorini Green Oilers Opponents PUNT RETUE Severson Haymond Oilers Opponents	No 36 27 22 85 62 RNS N	Yds 1344 1087 868 3299 2457 86 44 80	43 43 43 28 19 13 7 7 7 3 3 1 1 1 2225 1778 4 4 4 3 2 2 2 2 7 7 7 3 3 3 4 4 4 3 2 2 2 7 7 7 7 8 3 8 9 9 9 9 9 9 9 9 9 9 9 9 9 9 9 9 9	581 577 244 195 202 60 46 56 31 4 3 2370 2466 74 3 120 74 22 298 357 Net 34.3 34.4 32.5 33.4 Yds 126 101 227 343 Yds 703	13.5 13.4 8.7 10.3 15.5 8.6 6.6 18.7 10.3 10.5 13.9 Avg 13.8 1 1 1 2 4 8 Avg 7.2 7.6 7.8 Avg 7.2 7.6 8	66t 49t 62t 62t 62t 39t 34t 18 19 48 12 4 3 66t 77t 19 3 87 39 18 87 86t In 0 0 0 0 Lg 74 44 44 46 Lg 47 103t	1 2 2 1 1 4 4 1 1 0 0 0 0 0 0 0 1 1 0 0 0 0 0
Sep. 30 PITT Oct. 7 LAR PITT Oct. 7 LAR PITT Oct. 7 LAR PITT Oct. 7 LAR PITT Oct. 21 at Cl Oct. 22 at Cl Oct. 22 at Cl Oct. 22 at Cl Oct. 28 at Cl Oct. 28 at Cl Oct. 28 At Cl Oct. 28 At Cl Oct. 29 at Pi Dec. 16 Cl Nov. 40 Pec. 2 OAK Dec. 9 at Pi Dec. 16 Cl Nov. 25 NEW Dec. 2 OAK Dec. 9 at Pi Dec. 16 Cl Nov. 25 NEW Dec. 16 Cl Nov. 25 NEW Dec. 16 Cl Nov. 25 NEW Dec. 16 Cl Nov. 26 New Penalty Passing Penalty 3rd Down: Me 3rd Down: Me 3rd Down Pct 4th Down: Me 3rd Down Pct 4th Down: Me 3rd Down Pct 4th Down: Me 3rd Down Pct Ath Down: Me 3rd Down Pct Ath Down: Me 3rd Down Pct Possession Avg. Per Gam Total Plays Avg. Per Gam Total Rushes Net Yards Passin Avg. Per Gam Sacked/Yards Gross Yards Gross Yards Gross Yards Gross Yards Gross Yards Eumbles/Ball Los Touchdowns Rushing Passing Returns Periodowns Rushing Passing Returns Py Periodowns Opponents SCORING TD Butler Opponents	ITTSBURGA ARAMS A RAMS ENVER Cleveland Chicago Baltimore LEVELAN Kansas C EVELAN KANSAS CHARLAND PITTSBURGINCINNAT Made/Att Pot. Made/Att Pot	GH d D Sitty AND	7 7 266 200 133 144 311 33 144 0 0 6 6 7 7 244 1	-36 -31 -31 -448 -42 -35 -27 -223 -38 -38 -27 -17 -33 -27 -27 -27 -27 -27 -27 -27 -27 -27 -27	L L L W L L L	39,34,8,43,48,43,48,48,48,48,48,48,48,48,48,48,48,48,48,	331 175 175 175 175 175 175 175 17	Burrough Gresham Alston Hinton Amundson Robinson Jolley D. Parks Thomas McNeil Oilers Opponents INTERCEPTI Roberts Severson Alexander Blahak Charles Blingham Oilers Opponents PUNTING Butler Pastorini Green Oilers Opponents PUNT RETUE Severson Haymond Oilers Opponents	No 36 27 22 85 62 RNS N	Yds 1344 1087 868 3299 2457 86 44 80	43 28 19 13 7 7 7 3 3 3 1 1 1 225 178 No 4 4 4 3 2 2 2 2 7 7 7 3 3 3 3 2 2 2 5 3 3 3 3 2 2 2 3 3 3 3 3	577 244 195 202 60 46 45 56 31 4 3 2370 2466 55 52 4 3 120 74 22 298 357 Net 34.3 32.5 33.8 126 101 227 343 Yds 703	13.4 8.7 10.3 15.5 8.6 6.6 6.8 18.7 10.3 4.0 0 10.5 13.9 Avg 13.8 6.0 1.0 17.5 13.2 4 8 Avg 7.2 7.6 7.8 4 8 Avg 7.2 7.6 7.8	49t 62t 39t 18 19 48 12 4 3 66t 77t Lg 27 19 3 87 39 9 18 87 86t In 0 0 0 0 Lg 74 44 74 46 Lg 47 103t	2 1 1 4 4 1 1 0 0 0 0 0 1 1 2 6 0 0 0 0 0 0 0 0 0 0 0 0 0 0 0 0 0 0
Sep. 30	ITTSBURGA ARAMS A RAMS ENVER Cleveland Chicago Baltimore LEVELAN Kansas C EVELAN KANSAS CHARLAND PITTSBURGINCINNAT Made/Att Pot. Made/Att Pot	GH d D Sitty AND	7 7 266 200 133 144 311 33 144 0 0 6 6 7 7 244 1	-36 -31 -31 -448 -42 -35 -27 -223 -38 -38 -27 -17 -33 -27 -27 -27 -27 -27 -27 -27 -27 -27 -27	L L L W L L L	39,34,8,43,48,43,48,48,48,48,48,48,48,48,48,48,48,48,48,	331 175 175 175 175 175 175 175 17	Burrough Gresham Alston Hinton Amundson Robinson Jolley D. Parks Thomas McNeil Oilers Opponents INTERCEPTI Roberts Severson Alexander Blahak Charles Blingham Oilers Opponents PUNTING Butler Pastorini Green Oilers Opponents PUNT RETUE Severson Haymond Oilers Opponents	No 36 27 22 85 62 RNS N	Yds 1344 1087 868 3299 2457 86 44 80	43 28 19 13 7 7 7 3 3 3 1 1 1 225 178 No 4 4 4 3 2 2 2 2 7 7 7 3 3 3 3 2 2 2 5 3 3 3 3 2 2 2 3 3 3 3 3	577 244 195 202 60 46 45 56 31 4 3 2370 2466 55 52 4 3 120 74 22 298 357 Net 34.3 32.5 33.8 126 101 227 343 Yds 703	13.4 8.7 10.3 15.5 8.6 6.6 6.8 18.7 10.3 4.0 0 10.5 13.9 Avg 13.8 6.0 1.0 17.5 13.2 4 8 Avg 7.2 7.6 7.8 4 8 Avg 7.2 7.6 7.8	49t 62t 39t 18 19 48 12 4 3 66t 77t Lg 27 19 3 87 39 9 18 87 86t In 0 0 0 0 Lg 74 44 74 46 Lg 47 103t	2 1 1 4 4 1 1 0 0 0 0 0 1 1 2 6 0 0 0 0 0 0 0 0 0 0 0 0 0 0 0 0 0 0
Oct. 7	A RAMS ENVER Clevelanc Chicago Baltimore LEVELAN Kansas C EW ENGL AKLAND Pittsburgi INCINNAT Ans. Made/Att Pct. Made/Att Made/Att Pct. Made/Att Made/Att Made/Att Pct. Made/Att Made/	d D Sitty AND	266 200 133 144 311 133 144 0 0 6 6 7 7 244 1	i-31 -448 -442 -3-55 -2-7 -2-3 -3-38 -3-2 -1-7 -3-33 -2-7 IITANS 89 93 11 48/162 29.6 0/3 0.0 0 42:51 3306.2 840 3.99.1 336.2 840 3.99.1 336.2 840 3.99.1 337.1 43/451 54.7 257 85/38.8 885/33.8 95/880 43/255 22	L L W L L L	34,8 32,8 32,8 32,8 32,8 37,3 37,2 38,0 21,9 38,0 21,9 31,1 44 45,1 46,1 46,1 46,1 46,1 46,1 46,1 46,1 46	755 101 101 101 101 101 101 101 1	Gresham Alston Hinton Amundson Robinson Jolley D. Parks Thomas McNeil Oilers Opponents INTERCEPTI Roberts Severson Alexander Blahak Charles Bingham Oilers Opponents PUNTING Butler Pastorini Green Oilers Opponents PUNT RETUI Severson Haymond Oilers Opponents	No 36 27 22 85 62 RNS N	Yds 1344 1087 868 3299 2457 86 44 80	28 19 13 7 7 7 3 3 1 1 1 225 177 8 No 4 4 4 3 3 2 2 2 2 7 7 7 7 3 3 3 1 1 1 2 7 7 7 7 7 8 7 8 9 9 9 9 9 9 9 9 9 9 9 9	244 195 202 60 46 56 65 56 31 4 3 2370 2466 Yds 55 24 3 120 74 42 298 357 Net 34.3 32.5 33.4 Yds 126 101 Yds 703	8.7 10.3 15.5 8.6 6.6 6.6 18.7 10.3 4.0 3.0 10.5 13.9 10.5 13.9 11.0 11.0 11.0 11.0 11.0 11.0 11.0 11	62t 39t 34t 18 19 48 12 2 4 3 66t 77t 19 3 87 89 18 87 86t In 0 0 0 Lg 74 444 466 Lg 47 103t	1 4 4 1 1 0 0 0 0 0 0 1 1 1 1 2 6 6 1 0 0 0 0 0 0 0 0 0 0 0 0 0 0 0 0 0
Oct. 14	ENVER Clevelant Clevelant Clevelant Chicago Baltimore LEVELAN Kansas C EW ENGL AKLAND Pittsburgl NICINNAT Was Made/Att Pot. Was Ame Baltimore Baltimore Was Made/Att Pot. Was Baltimore	D City AND	20 133 144 31 133 144 0 6 6 7 7 24	1-484 1-42 1-45 1-47 1-48 1-48 1-48 1-48 1-48 1-48 1-48 1-48	L L W L L L	32,8 61,1,1 44 55 17:1 46 17:1 55 17:2 24 326/11 5 62/3 3908 908 908	301 46 555 507 330 444 444 401 301 305 555 PP PP PP 74 438 114 22 4.0 10.0 40 9 9 9 10 10 10 10 10 10 10 10 10 10 10 10 10 10 10 10 10 10 10 10 10 10 10 10 10 10 10 10 10 10 10 10 10 10 10 10 10 10 10 10 10 10 10 10 10 10 10 10 10 10 10 10 10 10 10 10 10 10 10 10 10 10 10 10 10 10 10 10 10 10 10 10 10 10 10 10 10 10 10 10 10 10 10 10 10 10 10 10 10 10 10 10 10 10 10 10 10 10 10 10 10 10 10 10 10 10 10 10 10 10 10 10 10 10 10 10 10 10 10 10 10 10 10 10 10 10 10 10 10 10 10 10 10 10 10 10 10 10 10 10 10 10 10 10 10 10 10 10 10 10 10 10 10 10 10 10 10 10 10 10 10 10 10 10 10 10 10 10 10 10 10 10 10 10 10 10 10 10 10 10 10 10 10 10 10 10 10 10 10 10 10 10 10 10 10 10 10 10 10 10 10 10 10 10 10 10 10 10 10 10 10 10 10 10 10 10 10 10 10 10 10 10 10 10 10 10 10 10 10 10 10 10 10 10 10 10 10 10 10 10 10 10 10 10 10 10 10 10 10 10 10 10 10 10 10 10 10 10 10 10 10 10 10 10 10 10 10 10 10 10 10 10 10 10 10 10 10 10 10 10 10 10 10 10 10 10 10 10 10 10 10 10 10 10 10 10 10 10 10 10 10 10 10 10 10 10 10 10 10 10 10 10 10 10 10 10 10 10 10 10 10	Alston Hinton Amundson Robinson Jolley D. Parks Thomas McNeil Oilers Opponents INTERCEPTI Roberts Severson Alexander Blahak Charles Bingham Oilers Opponents PUNTING Butler Pastorini Green Oilers Opponents PUNT RETUR Severson Haymond Oilers Opponents	No 36 27 22 85 62 RNS N	Yds 1344 1087 868 3299 2457 86 44 80	19 13 7 7 3 3 1 1 1 225 1778 No 4 4 3 2 2 2 17 27 Avg 37.3 39.5 56 6 8 16	195 202 60 60 46 56 56 50 55 52 4 3 3 120 74 22 298 357 Net 34.3 34.4 32.5 33.4 Yds 126 101 227 343 Yds 703	10.3 15.5 8.6 6.6 18.7 10.3 3.0 10.5 13.9 13.8 6.0 1.0 6.0 6.0 11.0 17.5 13.2 4 8 8 4vg 7.2 7.6 7.8 4vg 25.1 26.8	39t 34t 18 19 48 12 4 3 66t 77t Lg 27 19 3 87 89 18 87 86t In 0 0 0 Lg 74 44 44 46 Lg 47 103t	4 1 1 0 0 0 0 0 1 1 1 266
Oct. 21 at Cl Oct. 28 at Cl Oct. 28 at Cl Oct. 28 at Cl Nov. 4 at Ba Nov. 11 CLE Nov. 18 at Ka Nov. 25 NEW Dec. 2 OAK Dec. 9 at Pi Dec. 16 CINK Total First Downs Rushing Passing Penalty 3rd Down: Me 3rd Down: Me 3rd Down Pct 4th Down: Me 4th Down Pct 4th Down Pct Ath Down Pct Ath Down Pct Ath Comp Avg. Per Gam Total Rushes Net Yards Rushin Avg. Per Gam Sacked/Yards Gross Yards Net Yards Rushin Avg. Per Gam Sacked/Yards Gross Yards Completion P Had Intercept Punts/Average Net Punting Avg. Penalties/Yards Fumbles/Ball Los Touchdowns Rushing Passing Returns BY PERIODS Oilers Opponents SCORING TD Butler 0 Willins Alston 4 Gresham 4 Burrough 2 Robinson 2 Eaglin 1	Cleveland Chicago Baltimore LEVELAN Kansas C EW ENGL AKLAND Pittsburgl NCINNAT Wns Made/Att Pot. M	D City AND	13 144 151 152 152 152 152 152 152 152 152 152	1-42 1-35 1-27 1-23 1-38 1-32 1-17 1-33 1-27 1-27 1-33 89 93 33 48/162 29.6 0/3 30.9 1388 899.1 1386 1919 1917 134/51 2370 154.7 236.2 25.4	L W L L L	61,143,7,7,7,7,7,7,7,7,7,7,7,7,7,7,7,7,7,7,7	46 555 07 7330 444 401 1004 555 PP 174 138 114 22 75 75 140 129 155 166 176 176 187 187 187 187 187 187 187 187 187 187	Hinton Amundson Robinson Jolley D. Parks Thomas McNeil Oilers Opponents INTERCEPTI Roberts Severson Alexander Blahak Charles Bingham Oilers Opponents PUNTING Butler Pastorini Green Oilers Opponents PUNT RETUE Severson Haymond Oilers Opponents	No 36 27 22 85 62 RNS N	Yds 1344 1087 868 3299 2457 86 44 80	13 7 7 3 3 3 1 1 1 2225 1778 8 No 4 4 4 3 3 2 2 2 2 17 27 7 3 3 3 3 9 5 9 9 9 9 9 9 9 9 9 9 9 9 9 9	202 60 46 56 31 4 3 2370 2466 Yds 55 24 3 120 74 22 298 357 Net 22 33.8 33.4 Yds 126 101 227 343 Yds 703	15.5 8.6 6.6 6.6 18.7 10.3 4.0 0.3 10.5 13.9 Avg 13.8 6.0 1.0 17.5 13.2 TB 1 1 2 4 8 Avg 7.2 7.6 7.8 Avg 25.1 26.8	34t 18 18 19 48 12 43 66t 77t Lg 27 19 3 87 39 18 87 86t In 0 0 0 Lg 74 44 74 46 Lg 47 103t	1 0 0 0 0 1 1 0 0 0 0 0 0 0 0 0 0 0 0 0
Oct. 21 at Cl Oct. 28 at Cl Oct. 28 at Cl Oct. 28 at Cl Nov. 4 at Ba Nov. 11 CLE Nov. 18 at Ka Nov. 25 NEW Dec. 2 OAK Dec. 9 at Pi Dec. 16 CINK Total First Downs Rushing Passing Penalty 3rd Down: Me 3rd Down: Me 3rd Down Pct 4th Down: Me 4th Down Pct 4th Down Pct Adv Per Gan Total Rushes Avg. Per Gan Total Rushes Net Yards Rushin Avg. Per Gan Sacked/Yards Gross Yards Ard. Comp. Completion P Had Intercept Punts/Average Net Punting Avg. Penalties/Yards Fumbles/Ball Los Touchdowns Rushing Passing Returns BY PERIODS Oilers Opponents SCORING TD Butler Willis 5 Alston 4 Gresham 4 Burrough 22 Eaglin 1	Cleveland Chicago Baltimore LEVELAN Kansas C EW ENGL AKLAND Pittsburgl NCINNAT Wns Made/Att Pot. M	D City AND	13 144 151 152 152 152 152 152 152 152 152 152	1-42 1-35 1-27 1-23 1-38 1-32 1-17 1-33 1-27 1-27 1-33 89 93 33 48/162 29.6 0/3 30.9 1388 899.1 1386 1919 1917 134/51 2370 154.7 236.2 25.4	L W L L L	61,143,7,7,7,7,7,7,7,7,7,7,7,7,7,7,7,7,7,7,7	46 555 07 7330 444 401 1004 555 PP 174 138 114 22 75 75 140 129 155 166 176 176 187 187 187 187 187 187 187 187 187 187	Hinton Amundson Robinson Jolley D. Parks Thomas McNeil Oilers Opponents INTERCEPTI Roberts Severson Alexander Blahak Charles Bingham Oilers Opponents PUNTING Butler Pastorini Green Oilers Opponents PUNT RETUE Severson Haymond Oilers Opponents	No 36 27 22 85 62 RNS N	Yds 1344 1087 868 3299 2457 86 44 80	13 7 7 3 3 3 1 1 1 2225 1778 8 No 4 4 4 3 3 2 2 2 2 17 27 7 3 3 3 3 9 5 9 9 9 9 9 9 9 9 9 9 9 9 9 9	202 60 46 56 31 4 3 2370 2466 Yds 55 24 3 120 74 22 298 357 Net 22 33.8 33.4 Yds 126 101 227 343 Yds 703	15.5 8.6 6.6 6.6 18.7 10.3 4.0 0.3 10.5 13.9 Avg 13.8 6.0 1.0 17.5 13.2 TB 1 1 2 4 8 Avg 7.2 7.6 7.8 Avg 25.1 26.8	34t 18 18 19 48 12 43 66t 77t Lg 27 19 3 87 39 18 87 86t In 0 0 0 Lg 74 44 74 46 Lg 47 103t	1 0 0 0 0 1 1 0 0 0 0 0 0 0 0 0 0 0 0 0
Oct. 28	Chicago Baltimore LEVELAN Kansas C EW ENGL AKAND Pittsburgi INCINNAT Wns Made/Att Pct. Made/Att Pct. Made/Att Pct. S ame lay hing ame es sising ame rds Lost ls I Pct. g; s ame lay hing ame rds Lost ls I Pct. g; s ane	D City AND	144 311 133 144 0 0 6 6 7 7 24	-35 -27 -27 -23 -38 -32 -27 -27 -23 -38 -32 -27 -27 -27 -27 -27 -27 -27 -27 -27 -2	L W L L L	43,7 52,7,7 68,4 27,3 25,8 21,9 0 2 2 2 1 1 1 77//1 4 6 333 33 24 177,5 5 22 24 177,5 5 22 22 24 326/1 5 5 6 6 6 6 6 6 6 7 7 8 7 8 8 8 8 8 8 8 8 8	755 707 707 344 444 401 401 401 401 401 401 401 401 4	Amundson Robinson Jolley D. Parks Thomas McNeil Oilers Opponents INTERCEPTI Roberts Severson Alexander Blahak Charles Bingham Oilers Opponents PUNTING Butler Pastorini Green Oilers Opponents PUNT RETUR Severson Haymond Oilers Opponents	No 36 27 22 85 62 RNS N	Yds 1344 1087 868 3299 2457 86 44 80	7 7 7 3 3 3 1 1 225 1778 No 4 4 4 3 2 2 2 177 27 Avg 37.3 39.5 38.8 6 FC 2 6 8 8 16	60 46 56 31 4 3 2370 2466 55 24 3 120 74 22 298 357 Net 34.3 34.4 4.5 32.8 33.4 Yds 126 101 227 343 Yds 703	8.6 6.6 6.6 6.6 6.6 6.6 6.6 6.6 6.6 6.6	18 19 48 19 48 12 4 3 66t 77t Lg 27 19 3 87 89 18 87 86t In 0 0 0 0 Lg 74 444 46 Lg 47 103t	0 0 0 1 1 1 2 6
Nov. 4 at Ba Nov. 11 CLE Nov. 11 CLE Nov. 18 at Ka Nov. 25 NEW Dec. 2 OAK Dec. 9 CLE Nov. 16 CLE Nov.	Baltimore LEVELAN KAnsas C EW ENGL AKLAND Pittsburgl NCINNAT Made/Att Pct. Made/Att Pct. g. s ame elay hing ame ess sing ame rds Lost ls lp Pct. epted ep	D Sity AND	311 1331 144 0 0 6 6 6 7 24 1	-27 -23 -38 -32 -1-17 -33 -27 193 -27 191 -27 193 -27 191 -27 193 -27	W L L L	52,7,37,2,5,8,6,2,1,5,9,1,5,1,5,1,5,1,5,1,5,1,5,1,5,1,5,1	707 707 707 708 709 709 709 709 709 709 709 709	Robinson Jolley D. Parks Thomas McNeil Oilers Opponents INTERCEPTI Roberts Severson Alexander Blahak Charles Bingham Oilers Opponents PUNTING Butler Pastorini Green Oilers Opponents PUNT RETUR Severson Haymond Oilers Opponents	No 36 27 22 85 62 RNS N	Yds 1344 1087 868 3299 2457 86 44 80	7 3 3 1 1 1 2225 1778 No 4 4 4 3 2 2 2 277 Avg 37.3 39.5 38.8 39.5 6 6 8 16	46 56 31 4 3 22370 2466 4 3 55 24 3 120 74 22 298 357 Net 34.4 4.2 2.3 35.7 34.4 4.2 2.3 3.3 4.4 4.3 2.5 5 5 5 7 4 2.7 4 2.7 8 3 8 1.7 9 1.7 1.7 1.7 1.7 1.7 1.7 1.7 1.7 1.7 1.7	6.6 18.7 10.3 4.0 3.0 10.5 13.9 13.8 6.0 1.0 17.5 13.2 1 1 2 4 8 Avg 7.2 7.6 7.8 4 4 4 8 4 4 6 6 6 6 6 6 6 6 7 7 9 7 7 8 6 6 6 7 8 6 6 6 6 6 6 6 6 6 6 6 6	19 48 12 4 3 66t 77t Lg 27 19 3 87 39 18 87 86t In 0 0 0 Lg 74 444 46 Lg 47 103t	0 0 0 1 1 1 1 2 1 2 1 2 1 2 1 2 1 2 1 2
Nov. 11 CLE Nov. 18 at Ke Nov. 25 NEW Dec. 2 OAK Dec. 9 at Pi Dec. 16 CINC Total First Downs Rushing Passing Penalty 3rd Down: Me 3rd Down Pct 4th Down: Me 3rd Down Pct 4th Down Pct 4th Down Pct Possession Avg. Total Net Yards Avg. Per Gam Total Plays Avg. Per Gam Total Rushes Net Yards Rushin Avg. Per Gam Sacked/Yards Gross Yards Gross Yards Att./Comp. Completion P Had Intercept Punts/Average Net Punting Avg. Penalties/Yards Fumbles/Ball Los Touchdowns Rushing Passing Returns BY PERIODS Oilers Opponents SCORING TD Butler Willis 5 Alston 4 Gresham 4 Burrough 3 Robinson 2 Eaglin 1	LEVELAN Kansas C EWENGL EWENGL AKLAND Pittsburgi INCINNAT Made/Att Pot. Made/Att Pot. Made/Att Incinnat Ma	D Sity AND	13 144 144 144 144 144 144 144 144 144 1	1-23 -38 -38 -32 -17 -33 -27 193 89 93 34 48/162 29.6 0/3 300 42:51 3307 2362 2840 3,9 93 1388 99.1 386 1919 197 137 148/152 237 254.7 257 257 257 257 258 258 258 258 258 258 258 258	L L L L	37,24 68,4,4 27,3,8,0 21,8,21,8,21,8,21,8,21,8,21,8,21,8,21,8	230 444 444 4401 4401 4401 455 PPP 274 238 440 440 440 440 440 440 440 440 440 44	Jolley D. Parks Thomas McNeil Oilers Opponents INTERCEPTI Roberts Severson Alexander Blahak Charles Bingham Oilers Opponents PUNTING Butler Pastorini Green Oilers Opponents PUNT RETUR Severson Haymond Oilers Opponents	No 36 27 22 85 62 RNS N	Yds 1344 1087 868 3299 2457 86 44 80	3 3 3 1 1 1 225 1778 No 4 4 3 2 2 2 177 27 27 Avg 37.3 39.5 38.8 39.6 FC 2 6 8 8 16	56 31 4 3 2370 2466 55 24 3 120 74 22 298 357 Net 34.3 32.5 33.4 Yds 101 101 101 101 74 74 74 74 74 74 74 74 74 74 74 74 74	18.7 10.3 4.0 4.0 10.5 13.9 13.8 6.0 1.0 60.0 17.5 13.2 14.0 17.5 13.2 4 8 8 4vg 7.2 7.6 7.8 4vg 25.1 26.8	48 12 43 66t 77t Lg 27 19 3 87 39 18 87 86t In 0 0 0 Lg 74 44 74 46 Lg 47 103t	0 1 1 0 0 0 1 1 26
Nov. 18 at Ka Nov. 25 NEW Dec. 2 OAK Dec. 9 at Pi Dec. 16 CING Total First Downs Rushing Passing Penalty 3rd Down: Ma 3rd Down Pct 4th Down: Ma 4th Down: Ma 4th Down Pct Ath Down: Ma Ath Down Pct Ath Down: Ma Ath Down Pct Ath Down: Ma Ath Down Completion P Had Intercept Punts/Average Net Punting Avg. Penalties/Yards Fumbles/Ball Los Touchdowns Rushing Passing Returns BY PERIODS Oilers Opponents SCORING TD Butler Willis 14 Alston 4 Gresham 4 Burrough 3 Robinson 2 Eaglin 1	Kansas C EW ENGL AKLAND Pittsburgh INCINNAT wns Made/Att Pct. Made/Att Pct. Made/Att Pct. Same lay hing ame es sising ame rds Lost is in Pct. g. s ame dependence of the control of the control solution of the control of the control solution of the control of the control of the control solution of the control of the contr	ity AND	144 00 66 77 244 11 11 11 11 11 11 11 11 11 11 11 11 1	1-38 1-32 1-33 1-27 11TANS 193 89 31 11 48/162 29.6 0/3 0.0 42:51 3307 236.2 840 3.9 91 137.1 43/451 54.7 2370 85/38.8 85/38.8 95/880 43/25 22	L L L	68.4 27.3 25.8 21.9 21.9 21.9 21.1 27//1 44.6 33.3 33.9 24.1 27//2 24.3 326/1 62/3.3 90/8	144 144 144 144 144 145 160 174 175 140 140 140 140 140 140 140 140	D. Parks Thomas McNeil Oilers Opponents INTERCEPTI Roberts Severson Alexander Blahak Charles Bingham Oilers Opponents PUNTING Butler Pastorini Green Oilers Opponents PUNT RETUR Severson Haymond Oilers Opponents	No 36 27 22 85 62 RNS N	Yds 1344 1087 868 3299 2457 86 44 80	3 1 1 2225 1778 No 4 4 4 3 3 2 2 2 17 27 Avg 37.3 39.5 38.8 39.6 FC 2 6 8 8 16	31 4 3 2370 2466 Yds 55 24 3 120 74 22 298 357 Net 34.3 34.4 4.5 33.4 4.5 126 101 227 343 Yds 703	10.3 4.0 3.0 10.5 13.9 Avg 13.8 6.0 60.0 37.0 11.0 17.5 13.2 TB 1 1 2 2 4 8 Avg 7.9 7.2 7.6 Avg 25.1 26.8	12 4 4 3 66t 77t Lg 27 19 3 87 89 18 87 86t In 0 0 0 0 Lg 74 444 46 66 Lg 47 103t	1 0 0 0 11 26 TD 0 0 0 0 0 0 0 0 0 0 0 0 0 0 0 0 0 0
Nov. 25 NEW Dec. 2 OAK Dec. 2 OAK Dec. 2 OAK Dec. 2 At Pi Dec. 16 CING Dec. 9 At Pi Dec. 16 CING	EW ENGL AKLAND Pittsburgi INCINNAT Vns Made/Att Pct. Made/Att Pct. g. s. ame elay hing ame essing ame rds Lost is in Pct. epted expended e	AND n	0 6 6 7 7 24 1 1 1	1-32 1-17 1-33 1-27 111TANS 193 89 93 11 148/162 29.6 0/3 0.0 0 42:51 339 93.1 336.2 840 3.9 91 137.1 43/451 54.7 77 55/38.8 885/33.8 95/880 43/25 22	L L L	68.4 27.3 25.8 21.9 21.9 21.9 21.1 27//1 44.6 33.3 33.9 24.1 27//2 24.3 326/1 62/3.3 90/8	144 144 144 144 144 145 160 174 175 140 140 140 140 140 140 140 140	Thomas McNeil Oilers Opponents INTERCEPTI Roberts Severson Alexander Blahak Charles Bingham Oilers Opponents PUNTING Butler Pastorini Green Oilers Opponents PUNT RETUR Severson Haymond Oilers Opponents	No 36 27 22 85 62 RNS N	Yds 1344 1087 868 3299 2457 86 44 80	1 1 2225 1778 No 4 4 4 3 2 2 2 177 277 Avg 37.3 39.5 38.8 6 FC 2 6 6 8 16	4 4 3 2370 2466 Yds 55 24 4 3 120 74 22 298 357 Net 34.3 34.4 32.5 33.4 Yds 126 101 227 343 Yds 703	4.0 3.0 10.5 13.9 13.8 6.0 1.0 17.5 11.2 1 1 2 4 8 Avg 7.9 7.2 7.6 6.8	4 3 66t 77t Lg 27 19 3 87 7 86t In 0 0 0	0 0 0 111 26 0 0 0 0 0 0 0 4 4 55 55 0 61 0 61 0 0 0 0 0 0 0 0 0 0 0 0 0 0 0
Nov. 25 NEW Dec. 2 OAK Dec. 2 OAK Dec. 2 OAK Dec. 2 At Pi Dec. 16 CING Dec. 9 At Pi Dec. 16 CING	EW ENGL AKLAND Pittsburgi INCINNAT Vns Made/Att Pct. Made/Att Pct. g. s. ame elay hing ame essing ame rds Lost is in Pct. epted expended e	AND n	0 6 6 7 7 24 1 1 1	1-32 1-17 1-33 1-27 111TANS 193 89 93 11 148/162 29.6 0/3 0.0 0 42:51 339 93.1 336.2 840 3.9 91 137.1 43/451 54.7 77 55/38.8 885/33.8 95/880 43/25 22	L L L	27,3 25,8 38,0 21,9 0 77/11 44 45 17:46 333 9 17:5 24 17:5 27/2 24 326/15 5 62/3 90/8	444 401 4055 PP PP 174 338 114 22 75 70.00 109 14.7 109 109 109 109 109 109 109 109 109 109 109 109 109 109 109 109 109 109 109 109 109 109 109 109 109 109 109 109 109 109 109 109 109 109 109 109 109 109 109 109 109 109 109 109 109 109 109 109 109 109 109 109 109 109 109 109 109 109 109 109 109 109 109 109 109 109 109 109 109 109 109 109 109 109 109 109 109 109 109 109 109 109 109 109 109 109 109 109 109 109 109 109 109 109 109 109 109 109 109 109 109 109 109 109 109 109 109 109 109 109 109 109 109 109 109 109 109 109 109 109 109 109 109 109 109 109 109 109 109 109 109 109 109 109 109 109 109 109 109 109 109 109 109 109 109 109 109 109 109 109 109 109 109 109 109 109 109 109 109 109 109 109 109 109 109 109 109 109 109 109 109 109 109 109 109 109 109 109 109 109 109 109 109 109 109 109 109 109 109 109 109 109 109 109 109 109 109 109 109 109 109 109 109 109 109 109 109 109 109 109 109 109 109 109 109 109 109 109 109 109 109 109 109 109 109 109 109 109 109 109 109 109 109 109 109 109 109 109 109 109 109 109 109 109 109 109 109 109 109 109 109 109 109 109 109 109 109 109 109 109 109 109 109 109 109 109 109 109 109 109 109 109 109 109 109 109 109 109 109 109 109 109	Thomas McNeil Oilers Opponents INTERCEPTI Roberts Severson Alexander Blahak Charles Bingham Oilers Opponents PUNTING Butler Pastorini Green Oilers Opponents PUNT RETUR Severson Haymond Oilers Opponents	No 36 27 22 85 62 RNS N	Yds 1344 1087 868 3299 2457 86 44 80	1 1 2225 1778 No 4 4 4 3 2 2 2 177 277 Avg 37.3 39.5 38.8 6 FC 2 6 6 8 16	4 4 3 2370 2466 Yds 55 24 4 3 120 74 22 298 357 Net 34.3 34.4 32.5 33.4 Yds 126 101 227 343 Yds 703	4.0 3.0 10.5 13.9 13.8 6.0 1.0 17.5 11.2 1 1 2 4 8 Avg 7.9 7.2 7.6 6.8	4 3 66t 77t Lg 27 19 3 87 7 86t In 0 0 0	0 0 0 111 26 0 0 0 0 0 0 0 4 4 55 55 0 61 0 61 0 0 0 0 0 0 0 0 0 0 0 0 0 0 0
Dec. 2 OAK Dec. 9 at Pi Dec. 16 CING Total First Downs Rushing Passing Penalty 3rd Down: Me 3rd Down: Me 3rd Down: Me 3rd Down Pct 4th Down: Me Avg. Per Gar Total Net Yards Avg. Per Gar Total Plays Avg. Per Gar Total Rushes Net Yards Rushir Avg. Per Gar Sacked/Yards Gross Yards Gross Yards Gross Yards Att./Comp. Completion P Had Intercept Punts/Average Net Punting Avg. Penalties/Yards Fumbles/Ball Los Touchdowns Rushing Passing Returns BY PERIODS Oilers Opponents SCORING TD Butler 0 Willis 5 Alston 4 Gresham 4 Burrough 3 Robinson 2 Eaglin 1	AKLAND Pittsburgl NCINNAT Made/Att Pct. Made/Att Pct. G. S.	า	6 6 7 7 2 4 1 1 1 4 4 4 4 4 4 4 4 4 4 4 4 4 4 4	i-17 -33 -27 -27 -33 -27 -27 -33 -27 -27 -33 -39 -33 -31 -33 -34 -35 -35 -35 -35 -35 -35 -35 -35 -35 -35	L L	25,838,C21,821,838,C21	001 1004 1055 PPP 1774 138 122 175 14.0 100.0 10	McNeil Oilers Opponents INTERCEPTI Roberts Severson Alexander Blahak Charles Bingham Oilers Opponents PUNTING Butler Pastorini Green Oilers Opponents PUNT RETUR Severson Haymond Oilers Opponents	No 36 27 22 85 62 RNS N	Yds 1344 1087 868 3299 2457 86 44 80	1 225 1778 No 4 4 4 3 2 2 2 2 17 27 27 27 40.3 39.5 39.6 FC 2 6 8 16	3 2370 2466 55 524 3 120 74 22 298 357 Net 34.3 32.5 33.8 42.6 101 101 227 343 703	3.0 10.5 13.9 13.9 13.8 6.0 1.0 60.0 17.5 13.2 14.8 8 4vg 7.2 7.6 6.8 4vg 25.1 26.8	3 66t 77t Lg 27 7 19 3 87 86t In 0 0 0 0 Lg 44 44 44 46 46 Lg 47 103t	0 111 26 0 0 0 0 0 4 4 Lg B 55 55 0 61 0 0 0 0 0 0 0 0 0 0 0 0 0 0 0 0 0
Dec. 9 at Pi Dec. 16 CINC Total First Downs Rushing Passing Penalty 3rd Down Pct 4th Down: Ma 4th Down Pct 4th Down Pct Ath Passing Avg. Per Garr Total Plays Avg. Per Garr Total Plays Avg. Per Garr Sacked/Yards Avg. Per Garr Sacked/Yards Att./Comp. Completion P Had Intercept Punts/Average Net Punting Avg. Penalties/Yards Funbles/Ball Los Touchdowns Rushing Passing Returns BY PERIODS Oilers Opponents SCORING TD Butler Willis 15 Alston 4 Gresham 4 Burrough 3 Robinson 2 Eaglin 1	Pittsburgl NCINNAT Vns Made/Att Pct. Made/Att Ma		7 242 1 1 4 4 4 4 4 4 4 4 4 4 4 4 4 4 4 4	-33 -27 FITANS 193 89 93 11 148/162 29.6 0/3 0.0 42:51 3307 236.2 840 99.1 386 99.1 387.1 143/451 247.2 54.7 27 28 885/33.8 895/880 43/25 22	L	38,C21,S O 2 1 77/11 4 55 17: 466 333 S 24 17: 52 22/ 2326/1 5- 62/33 60/83 90/8	004 055 PPP 1774 38 114 22 4.0 0.0 109 147 11.9 1229 15.0 110 110 110 110 110 110 110 1	Oilers Opponents INTERCEPTI Roberts Severson Alexander Blahak Charles Bingham Oilers Opponents PUNTING Butter Pastorini Green Oilers Opponents PUNT RETUE Severson Haymond Oilers Opponents	No 36 27 22 85 62 RNS N	Yds 1344 1087 868 3299 2457 86 44 80	225 178 No 4 4 4 3 2 2 2 2 7 7 27 Avg 37.3 40.3 39.5 39.6 FC 2 6 8 16	2370 2466 Yds 55 24 3 120 74 22 298 357 Net 34.3 32.5 33.4 Yds 126 101 74 74 703	10.5 13.9 13.8 6.0 1.0 60.0 37.0 17.5 13.2 1 1 1 2 4 8 Avg 7.9 7.2 7.6 8 Avg 25.1 26.8	66t 77t Lg 27 19 3 87 39 18 87 86t In 0 0 0 0 Lg 74 444 74 466 Lg 47	111 266 TD 0 0 0 0 0 0 0 0 0 0 0 0 0 0 0 0 0 0 0
Dec. 16 CINC Total First Downs Rushing Passing Penalty 3rd Down: Ma 3rd Down Pot 4th Down: Ma 4th Down: Ma 4th Down: Ma 4th Down Pot Possession Avg. Total Net Yards Avg. Per Garr Total Plays Net Yards Rushir Avg. Per Garr Total Rushes Net Yards Passin Avg. Per Garr Gotal Rushes Net Yards Passin Avg. Per Garr Garcked/Yards Gross Yards Att./Comp. Completion P Had Intercept Punts/Average Net Punting Avg. Penalties/Pards Fumbles/Ball Los Touchdowns Rushing Passing Passing Passing Returns BY PERIODS Oilers Opponents SCORING TD Butler Willis 5 Alston 4 Gresham 4 Burrough 3 Robinson 2 Eaglin 1	Made/Att Pot. Made/Att Pot. Made/Att Pot. Made/Att Pot. S s Ame lay hing Ame es sing Ame rds Lost Is In Pot. Pot. Pot. Pot. Pot. Pot. Pot. Pot.		24	-27 IITANS 89 93 11 48/162 29.6 0/3 0.0 42:51 3307 236.2 840 3.99.1 386 99.1 387.1 43/451 54.7 72 85/38.8 85/38.8 95/880 43/25 22		21,§ O 2 1 1 77/1 4 4 5 177-4 6 333 9 1 224 177- 5 27/2 27/2 326/1 5 62/3 60/3 90/8	PP 1774 138 114 122 75 100 109 147 11.9 129 15.0 110 12.1 137 166 17 17 19 18 18 18 18 18 18 18 18 18 18 18 18 18	Opponents INTERCEPTI Roberts Severson Alexander Blahak Charles Bingham Oilers Opponents PUNTING Butler Pastorini Green Oilers Opponents PUNT RETUR Severson Haymond Oilers Opponents	No 36 27 22 85 62 RNS N	Yds 1344 1087 868 3299 2457 86 44 80	No 4 4 3 2 2 2 17 27 4 40.3 37.3 40.3 39.5 38.8 39.6 6 8 16	2466 Yds 55 24 3 120 74 22 298 357 Net 34.3 34.4 32.5 126 101 227 343 Yds 703	13.9 Avg 13.8 6.0 1.0 60.0 37.0 11.0 17.5 13.2 TB 1 1 2 4 8 Avg 7.9 7.2 7.6 7.8 Avg 25.1 26.8	77t Lg 27 19 3 87 39 18 87 86t In 0 0 0 0 Lg 74 444 46 Lg 47 103t	26 TD 0 0 0 0 0 0 0 0 4 Lg B 55 0 61 0 61 0 61 0 0 0 0 TD 0 0 1
Dec. 16 CINC Total First Downs Rushing Passing Penalty 3rd Down: Me 3rd Down Pct 4th Down: Me 4th Down Pct 4th Down Pct Possession Avg. Total Ret Yards Avg. Per Garn Total Plays Avg. Per Garn Total Rushes Net Yards Rushir Avg. Per Garn Sacked/Yards Gross Yards Gross Yards Gross Yards Att./Comp. Completion P Had Intercept Punts/Average Net Punting Avg. Penalties/Yards Fumbles/Ball Los Touchdowns Rushing Passing Returns BY PERIODS Oilers Opponents SCORING TD Butler 0 Willis 54 Alston 4 Gresham 4 Burrough 33 Robinson 2 Eaglin 1	Made/Att Pot. Made/Att Pot. Made/Att Pot. Made/Att Pot. S s Ame lay hing Ame es sing Ame rds Lost Is In Pot. Pot. Pot. Pot. Pot. Pot. Pot. Pot.		24	-27 IITANS 89 93 11 48/162 29.6 0/3 0.0 42:51 3307 236.2 840 3.99.1 386 99.1 387.1 43/451 54.7 72 85/38.8 85/38.8 95/880 43/25 22		21,§ O 2 1 1 77/1 4 4 5 177-4 6 333 9 1 224 177- 5 27/2 27/2 326/1 5 62/3 60/3 90/8	PP 1774 138 114 122 75 100 109 147 11.9 129 15.0 110 12.1 137 166 17 17 19 18 18 18 18 18 18 18 18 18 18 18 18 18	Opponents INTERCEPTI Roberts Severson Alexander Blahak Charles Bingham Oilers Opponents PUNTING Butler Pastorini Green Oilers Opponents PUNT RETUR Severson Haymond Oilers Opponents	No 36 27 22 85 62 RNS N	Yds 1344 1087 868 3299 2457 86 44 80	No 4 4 3 2 2 2 17 27 4 40.3 37.3 40.3 39.5 38.8 39.6 6 8 16	2466 Yds 55 24 3 120 74 22 298 357 Net 34.3 34.4 32.5 126 101 227 343 Yds 703	13.9 Avg 13.8 6.0 1.0 60.0 37.0 11.0 17.5 13.2 TB 1 1 2 4 8 Avg 7.9 7.2 7.6 7.8 Avg 25.1 26.8	77t Lg 27 19 3 87 39 18 87 86t In 0 0 0 0 Lg 74 444 46 Lg 47 103t	26 TD 0 0 0 0 0 0 0 0 4 Lg B 55 0 61 0 61 0 61 0 0 0 0 TD 0 0 1
Total First Downs Rushing Passing Passing Penalty 3rd Down: Ma 3rd Down: Ma 3rd Down Pct 4th Down Pct 4th Down Pct Possession Avg. Total Net Yards Avg. Per Garr Total Plays Avg. Per Garr Total Rushes Net Yards Passin Avg. Per Garr Sacked/Yards Gross Yards Att./Comp. Completion P Had Intercept Punts/Average Net Punting Avg. Penalties/Yards Fumbles/Ball Los Touchdowns Rushing Passing Passing Returns BY PERIODS Oilers Opponents SCORING Uillis SCORING Uillis SCORING Alston 4 Gresham 4 Burrough 8 Robinson 2 Eaglin 1	Made/Att Pct. Made/Att Pct. //g. s ame lay hing ame es es sing ame rds Lost ls Pct. epted //g. s .ost		4	193 89 93 31 48/162 29.6 6 0/3 30.0 0.0 42:51 3307 388 490 1388 490 1388 490 1386 54.7 2370 2370 2370 2370 2370 43/451 43/451 43/451 43/451 43/451 43/451 43/451 2370 2370 2370 2370 2370 2370 2470 25/38.8 85/33.8 95/880 43/25 22		00 22 11 11 77//14 46 33 3 5 24 17: 5 22 22 24 326//15 5 62/3: 90/8	PP 174 38 422 75 4.0 1/2 100 100 100 100 100 100 100 100 100 10	INTERCEPTI Roberts Severson Alexander Blahak Charles Bingham Oilers Opponents PUNTING Butler Pastorini Green Oilers Opponents PUNT RETUR Severson Haymond Oilers Opponents	No 36 27 22 85 62 RNS N	Yds 1344 1087 868 3299 2457	No 4 4 3 2 2 2 17 27 27 Avg 37.3 39.5 38.8 39.6 FC 2 6 8 16	7 ds 55 24 3 120 24 22 298 357 Net 34.3 32.5 33.8 126 101 101 227 343 703	Avg 13.8 6.0 1.0 37.0 11.0 17.5 13.2 1 1 2 4 8 Avg 7.2 7.6 6.8	Lg 27 19 3 87 86t In 0 0 0 0 C Lg 44 44 44 45 45 47 103t	TD 00 00 00 00 44 Lg B 55 00 61 00 61 00 00 00 00 00 00 00 00 00 00 00 00
Rushing Passing Passing Penalty 3rd Down: Ma 3rd Down: Ma 3rd Down Pct 4th Down: Ma 4th Down: Ma 4th Down: Ma 4th Down Pct Possession Avg. Total Net Yards Avg. Per Garr Total Plays Net Yards Passin Avg. Per Garr Total Rushes Net Yards Passin Avg. Per Garr Sacked/Yards Gross Yards Att./Comp. Completion P Had Intercept Punts/Average Net Punting Avg. Penalties/Yards Fumbles/Ball Los Touchdowns Rushing Passing Passing Returns BY PERIODS Oilers Opponents SCORING Utilis SCORING Utilis SCORING Alston 4 Gresham 4 Burrough 7 Scopins 8 Scoring 8 Sc	Made/Att Pct. Made/Att Pct. rg. s ame lay hing ame es s sing ame rds Lost ls n Pct. epted rg. s .ost		4	193 89 93 111 48/162 29.6 0/3 0.0 0.0 236.2 840 1386 99.1 386 137.1 43/451 54.7 25.8 885/33.8 895/880 43/25 22		21 11 77/11 4. 55 17: 46 333 9 11: 15: 22/ 24 326/1 5 62/3: 90/8	274 338 314 22 4.0 4.0 1/2 0.0 9 147 1.9 9 129 9 129 166 17 7 8 129 166 17 8 17 8 18 19 19 19 19 19 19 19 19 19 19 19 19 19	Roberts Severson Alexander Blahak Charles Bingham Oilers Opponents PUNTING Butler Pastorini Green Oilers Opponents PUNT RETUR Severson Haymond Oilers Opponents	No 36 27 22 85 62 RNS N	1344 1087 868 3299 2457 lo 16 14	4 4 3 2 2 2 2 17 27 37.3 40.3 39.5 38.8 39.6 FC 2 6 8	55 24 3 120 74 22 298 357 Net 34.3 34.4 32.5 33.8 33.4 Yds 101 227 343 Yds 703	13.8 6.0 1.0 60.0 37.0 11.0 17.5 13.2 1 1 2 4 8 8 Avg 7.9 7.2 2 7.8 4 7.8 4 7.8	27 19 3 87 39 18 87 86t In 0 0 0 0 Lg 74 444 46 Lg 47 103t	0 0 0 0 4 Lg B 555 0 59 0 61 0 0 72 2 TD 0 0 0 TD 0 1 1
Rushing Passing Passing Penalty 3rd Down: Ma 3rd Down: Ma 3rd Down Pct 4th Down: Ma 4th Down: Ma 4th Down: Ma 4th Down Pct Possession Avg. Total Net Yards Avg. Per Garr Total Plays Net Yards Passin Avg. Per Garr Total Rushes Net Yards Passin Avg. Per Garr Sacked/Yards Gross Yards Att./Comp. Completion P Had Intercept Punts/Average Net Punting Avg. Penalties/Yards Fumbles/Ball Los Touchdowns Rushing Passing Passing Returns BY PERIODS Oilers Opponents SCORING Utilis SCORING Utilis SCORING Alston 4 Gresham 4 Burrough 7 Scopins 8 Scoring 8 Sc	Made/Att Pct. Made/Att Pct. rg. s ame lay hing ame es s sing ame rds Lost ls n Pct. epted rg. s .ost		4	193 89 93 111 48/162 29.6 0/3 0.0 0.0 236.2 840 1386 99.1 386 137.1 43/451 54.7 25.8 885/33.8 895/880 43/25 22		21 11 77/11 4. 55 17: 46 333 9 11: 15: 22/ 24 326/1 5 62/3: 90/8	274 338 314 22 4.0 4.0 1/2 0.0 9 147 1.9 9 129 9 129 166 17 7 8 129 166 17 8 17 8 18 19 19 19 19 19 19 19 19 19 19 19 19 19	Roberts Severson Alexander Blahak Charles Bingham Oilers Opponents PUNTING Butler Pastorini Green Oilers Opponents PUNT RETUR Severson Haymond Oilers Opponents	No 36 27 22 85 62 RNS N	1344 1087 868 3299 2457 lo 16 14	4 4 3 2 2 2 2 17 27 37.3 40.3 39.5 38.8 39.6 FC 2 6 8	55 24 3 120 74 22 298 357 Net 34.3 34.4 32.5 33.8 33.4 Yds 101 227 343 Yds 703	13.8 6.0 1.0 60.0 37.0 11.0 17.5 13.2 1 1 2 4 8 8 Avg 7.9 7.2 2 7.8 4 7.8 4 7.8	27 19 3 87 39 18 87 86t In 0 0 0 0 Lg 74 444 46 Lg 47 103t	0 0 0 0 4 Lg B 555 0 59 0 61 0 0 72 2 TD 0 0 0 TD 0 1 1
Rushing Passing Passing Penalty 3rd Down: Ma 3rd Down: Ma 3rd Down Pct 4th Down: Ma 4th Down: Ma 4th Down: Ma 4th Down Pct Possession Avg. Total Net Yards Avg. Per Garr Total Plays Net Yards Passin Avg. Per Garr Total Rushes Net Yards Passin Avg. Per Garr Sacked/Yards Gross Yards Att./Comp. Completion P Had Intercept Punts/Average Net Punting Avg. Penalties/Yards Fumbles/Ball Los Touchdowns Rushing Passing Passing Returns BY PERIODS Oilers Opponents SCORING Utilis SCORING Utilis SCORING Alston 4 Gresham 4 Burrough 7 Scopins 8 Scoring 8 Sc	Made/Att Pct. Made/Att Pct. rg. s ame lay hing ame es s sing ame rds Lost ls n Pct. epted rg. s .ost		4	89 933 111 48/162 29.6 0/3 0.0 0.0 0.0 0.0 0.0 0.0 0.0 0.0 0.0 0.		11 1 1 1 1 1 1 1 1 1 1 1 1 1 1 1 1 1 1	38 114 22 75 4.0 109 147 1.9 129 15.0 110 121 137 148 149 149 159 166 178 178 178 178 178 178 178 178	Severson Alexander Blahak Charles Bingham Oilers Opponents PUNTING Butler Pastorini Green Oilers Opponents PUNT RETUR Severson Haymond Oilers Opponents	36 27 22 85 62 RNS N	1344 1087 868 3299 2457 lo 16 14	4 3 2 2 2 17 27 37.3 40.3 39.5 38.8 39.6 FC 2 6 8	24 3 120 74 22 298 357 Net 34.3 34.4 32.5 33.8 126 101 227 343 Yds 703	6.0 1.0 60.0 37.0 11.0 17.5 13.2 1 1 2 4 8 Avg 7.9 7.2 7.6 7.8	19 3 87 86t In 0 0 0 0 C Lg 74 44 74 46 Lg 47 103t	0 0 0 0 0 4 Lg B 555 0 59 0 61 0 0 0 0 0 0 0 0 0 0 0 0 0 0 0 0 0
Rushing Passing Passing Penalty 3rd Down: Ma 3rd Down: Ma 3rd Down Pct 4th Down: Ma 4th Down: Ma 4th Down: Ma 4th Down Pct Possession Avg. Total Net Yards Avg. Per Garr Total Plays Net Yards Passin Avg. Per Garr Total Rushes Net Yards Passin Avg. Per Garr Sacked/Yards Gross Yards Att./Comp. Completion P Had Intercept Punts/Average Net Punting Avg. Penalties/Yards Fumbles/Ball Los Touchdowns Rushing Passing Passing Returns BY PERIODS Oilers Opponents SCORING Utilis SCORING Utilis SCORING Alston 4 Gresham 4 Burrough 7 Scopins 8 Scoring 8 Sc	Made/Att Pct. Made/Att Pct. rg. s ame lay hing ame es s sing ame rds Lost ls n Pct. epted rg. s .ost		4	89 933 111 48/162 29.6 0/3 0.0 0.0 0.0 0.0 0.0 0.0 0.0 0.0 0.0 0.		11 1 1 1 1 1 1 1 1 1 1 1 1 1 1 1 1 1 1	38 114 22 75 4.0 109 147 1.9 129 15.0 110 121 137 148 149 149 159 166 178 178 178 178 178 178 178 178	Severson Alexander Blahak Charles Bingham Oilers Opponents PUNTING Butler Pastorini Green Oilers Opponents PUNT RETUR Severson Haymond Oilers Opponents	36 27 22 85 62 RNS N	1344 1087 868 3299 2457 lo 16 14	4 3 2 2 2 17 27 37.3 40.3 39.5 38.8 39.6 FC 2 6 8	24 3 120 74 22 298 357 Net 34.3 34.4 32.5 33.8 126 101 227 343 Yds 703	6.0 1.0 60.0 37.0 11.0 17.5 13.2 1 1 2 4 8 Avg 7.9 7.2 7.6 7.8	19 3 87 86t In 0 0 0 0 C Lg 74 44 74 46 Lg 47 103t	0 0 0 0 0 4 Lg B 555 0 59 0 61 0 0 0 0 0 0 0 0 0 0 0 0 0 0 0 0 0
Passing Penalty Penalty 3rd Down: Me 3rd Down: Me 4th Down: Me 4th Down Pct Possession Avg. Total Net Yards Avg. Per Gam Total Plays Avg. Per Gam Total Rushin Avg. Per Gam Sacked/Yards Gross Yards Gross Yards Att./Comp. Completion P Had Intercept Punts/Average Net Punting Avg. Penalties/Yards Gross Yards Gross Yards Att./Somp. Completion P Had Intercept Punts/Average Net Punting Avg. Penalties/Yards Fumbles/Ball Los Touchdowns Rushing Passing Returns BY PERIODS Oilers Opponents SCORING Uillis SCORING TD Butler Villilis 5 Alston 4 Alston 4 Gresham 4 Burrough 8 Cognino 2 Eaglin 1	Poct. Made/Att Poct. "g. s ame lay hing ame es ssing ame tds Lost ls n Pct. ppted g. s .oost		4	93 93 93 93 94 94 94 95 95 95 95 95 95 95 95 95 95 95 95 95		77/11 4. 50 17: 46 333 9 17: 5 22 24 17: 24 326/1/ 5: 62/3: 90/8	114 22 75 4.0 1/2 100 119 129 150 110 110 121 176 166 178 189 189 189 189 189 189 189 189 189 18	Alexander Blahak Charles Bingham Oilers Opponents PUNTING Butler Pastorini Green Oilers Opponents PUNT RETUR Severson Haymond Oilers Opponents	36 27 22 85 62 RNS N	1344 1087 868 3299 2457 lo 16 14	3 2 2 2 17 27 37.3 40.3 39.5 38.8 39.6 FC 2 6	3 120 74 22 298 357 Net 34.3 32.5 33.8 33.4 Yds 703	1.0 60.0 37.0 11.0 17.5 13.2 1 1 2 4 8 8 Avg 7.9 7.2 7.6 7.8 Avg 25.1 26.8	3 87 39 18 87 86t In 0 0 0 0 0 0 Lg 44 44 46 Lg 47 103t	0 0 0 4 Lg B 55 0 0 61 0 0 0 0 0 0 0 0 0 0 0 0 0 0 0 0
Penalty 3rd Down: Ma 3rd Down Pct 4th Down: Ma 4th Down Pct 4th Down Pct Possession Avg. Total Net Yards Avg. Per Gam Total Plays Avg. Per Gam Total Rushes Net Yards Passin Avg. Per Gam Sacked/Yards Gross Yards Att./Comp. Completion P Had Intercept Punts/Average Net Punting Avg. Penalties/Yards Fumbles/Ball Los Touchdowns Rushing Passing Returns BY PERIODS Oilers Opponents SCORING Uillis SCORING Uillis Atlston 4 Gresham 4 Burrough 8 Arbinson 2 Eaglin 1	Poct. Made/Att Poct. "g. s ame lay hing ame es ssing ame tds Lost ls n Pct. ppted g. s .oost		4	11 48/162 29.6 0/3 0.0 42:51 3307 236.2 840 3.9 1388 99.1 386 1919 137.1 43/451 2370 11/225 54.7 27 85/38.8 85/38.8 95/880 43/25 22		77//1 44 55/ 17:46 333 9 5 224 17:5 27/2 24/ 326//1 5- 62/3:90/8	22 75 44.0 11/2 0.0 9 447 1.9 229 4.1 10 22.1 137 78 44.6 17 9.6	Blahak Charles Bingham Oilers Opponents PUNTING Butler Pastorini Green Oilers Opponents PUNT RETUR Severson Haymond Oilers Opponents	36 27 22 85 62 RNS N	1344 1087 868 3299 2457 lo 16 14	2 2 2 17 27 37.3 40.3 39.5 38.8 39.6 FC 2 6 8 16	120 74 22 298 357 Net 34.3 34.4 32.5 33.8 33.4 Yds 126 101 227 343 Yds 703	60.0 37.0 11.0 17.5 13.2 TB 1 1 2 4 8 Avg 7.9 7.2 7.6 7.8 Avg 25.1 26.8	87 39 18 87 86t In 0 0 0 0 0 0 Lg 74 44 74 46 Lg 47 103t	0 0 0 4 4 Lg B 555 0 59 0 61 0 61 0 0 72 2 TD 0 0
3rd Down: Ma 3rd Down Par 3rd Down Pot 4th Down: Ma 4th Down: Ma 4th Down: Ma 4th Down Par Possession Avg. Total Net Yards Avg. Per Gan Total Plays Net Yards Rushin Avg. Per Gan Total Rushes Net Yards Passin Avg. Per Gan Sacked/Yards Gross Yards Att./Comp. Completion P Had Intercept Punts/Average Net Punting Avg. Penalties/Pards Fumbles/Ball Los Touchdowns Rushing Passing Returns BY PERIODS Oilers Opponents SCORING Uillis SCORING Villis Alston 4 Gresham 4 Burrough 8 Robinson 2 Eaglin 1	Poct. Made/Att Poct. "g. s ame lay hing ame es ssing ame tds Lost ls n Pct. ppted g. s .oost		4	48/162 29.6 0/3 0.0 42:51 3307 236.2 840 3.9 1388 99.1 386 1919 137.1 43/451 2370 411/225 54.7 27 85/38.8 85/33.8 95/880 43/255 22		4.55 17:46 333 9:24 17:5 22:25 15:27/2 24:326/1 5:62/3:90/8	75 44.0 11/2 0.0 9 447 1.9 129 4.1 10 2.1 137 7 8 9.8 129 166 78 44.6 17	Charles Bingham Oilers Opponents PUNTING Butler Pastorini Green Oilers Opponents PUNT RETUR Severson Haymond Oilers Opponents	36 27 22 85 62 RNS N	1344 1087 868 3299 2457 lo 16 14	2 2 17 27 37.3 40.3 39.5 38.8 39.6 FC 2 6 8 16	74 22 298 357 Net 34.3 34.4 32.5 33.8 33.4 Yds 126 101 227 343 Yds 703	37.0 11.0 17.5 13.2 TB 1 1 2 4 8 Avg 7.9 7.2 7.6 7.8 Avg 25.1 26.8	39 18 87 86t In 0 0 0 0 0 0 Lg 74 44 46 Lg 47 103t	0 0 4 Lg B 55 0 55 0 61 0 61 0 0 0 0
3rd Down Pct 4th Down: Nd 4th Down: Nd 4th Down Pct Possession Avg. Total Net Yards Avg. Per Gam Total Plays Avg. Per Gam Total Rushes Net Yards Rushin Avg. Per Gam Sacked/Yards Gross Yards Gross Yards Gross Yards Had Intercept Punts/Average Net Punting Avg. Penalties/Yards Passing Returns Rushing Passing Returns BY PERIODS Oilers Opponents SCORING Uillis SCORING Villis Alston 4 Gresham 4 Burrough 3 Robinson 2 Eaglin 1	Poct. Made/Att Poct. "g. s ame lay hing ame es ssing ame tds Lost ls n Pct. ppted g. s .oost		4	29.6 0/3 0.0 0.0 42:51 3307 236.2 840 3.9 1388 99.1 3866 1919 137.1 43/451 54.7 227 85/38.8 85/33.8 95/880 43/25 22		4.55 17:46 333 9:24 17:5 22:25 15:27/2 24:326/1 5:62/3:90/8	4.0 11/2 0.0 6.09 6.47 11.9 1229 55.0 110 22.1 676 137 99.8 1229 1666 78 4.6 17	Bingham Oilers Opponents PUNTING Butler Pastorini Green Oilers Opponents PUNT RETUR Severson Haymond Oilers Opponents	36 27 22 85 62 RNS N	1344 1087 868 3299 2457 lo 16 14	2 17 27 37.3 40.3 39.5 38.8 39.6 FC 2 6 8 16	22 298 357 Net 34.3 34.4 32.5 33.8 33.4 Yds 126 101 227 343 Yds 703	11.0 17.5 13.2 TB 1 1 2 4 8 Avg 7.9 7.2 7.6 7.8 Avg 25.1 26.8	18 87 86t 0 0 0 0 0 1 44 44 46 Lg 47 103t	0 0 4 4 555 0 59 0 61 0 61 0 0 0 0 0 0
3rd Down Pct 4th Down: Ma 4th Down Pct 4th Down: Ma 4th Down Pct Possession Avg. Total Net Yards Avg. Per Gam Total Plays Avg. Per Gam Total Rushies Net Yards Rushir Avg. Per Gam Sacked/Yards Gross Yards Gross Yards Att./Comp. Completion P Had Intercept Punts/Average Net Punting Avg. Penalties/Yards Passing Rushing Passing Returns BY PERIODS Oilers Opponents SCORING TD Butler 0 Willis 5 Alston 4 Gresham 4 Burrough 3 Robinson 2 Eaglin 1	Poct. Made/Att Poct. "g. s ame lay hing ame es ssing ame tds Lost ls n Pct. ppted g. s .oost		4	29.6 0/3 0.0 0.0 42:51 3307 236.2 840 3.9 1388 99.1 3866 1919 137.1 43/451 54.7 227 85/38.8 85/33.8 95/880 43/25 22		4.55 17:46 333 9:24 17:5 22:25 15:27/2 24:326/1 5:62/3:90/8	4.0 11/2 0.0 6.09 6.47 11.9 1229 55.0 110 22.1 676 137 99.8 1229 1666 78 4.6 17	Bingham Oilers Opponents PUNTING Butler Pastorini Green Oilers Opponents PUNT RETUR Severson Haymond Oilers Opponents	36 27 22 85 62 RNS N	1344 1087 868 3299 2457 lo 16 14	2 17 27 37.3 40.3 39.5 38.8 39.6 FC 2 6 8 16	22 298 357 Net 34.3 34.4 32.5 33.8 33.4 Yds 126 101 227 343 Yds 703	11.0 17.5 13.2 TB 1 1 2 4 8 Avg 7.9 7.2 7.6 7.8 Avg 25.1 26.8	18 87 86t 0 0 0 0 0 1 44 44 46 Lg 47 103t	0 0 4 4 555 0 59 0 61 0 61 0 0 0 0 0 0
4th Down: Ma 4th Down Pd 4th Down Pd Possession Avg. Total Net Yards Avg. Per Gar Total Plays Avg. Per Play Net Yards Rushir Avg. Per Gar Total Rushes Net Yards Passin Avg. Per Gar Sacked/Yards Gross Yards Att./Comp. Completion P Had Intercept Punts/Average Net Punting Avg. Penalties/Yards Fumbles/Ball Los Touchdowns Rushing Passing Returns BY PERIODS Oilers Opponents SCORING TD Butler 0 Willis 5 Alston 4 Gresham 4 Burrough 2 Eaglin 1	Made/Att Oct. Oct. Og. S s ame lay hing ame es sing ame tis in Pct. epted oct. epted oct. Oct. Oct. Oct. Oct. Oct. Oct. Oct. O		4	0/3 0.0 42:51 3307 236.2 840 3.9 1388 99.1 386 1919 137.1 43/451 2370 411/225 54.7 27 85/38.8 85/33.8 95/880 43/25 22		50 173 46 333 9 24 177 5 22 27/2 24 326/4 5 62/3 90/8	1/2 0.0 647 1.9 029 5.0 110 2.1 676 237 9.8 029 166 78 4.6 17	Oilers Opponents PUNTING Butler Pastorini Green Oilers Opponents PUNT RETUR Severson Haymond Oilers Opponents	36 27 22 85 62 RNS N	1344 1087 868 3299 2457 lo 16 14	17 27 37.3 40.3 39.5 38.8 39.6 FC 2 6 8 16	298 357 Net 34.3 34.4 32.5 33.8 33.4 Yds 126 101 227 343 Yds 703	17.5 13.2 1 1 2 4 8 8 Avg 7.9 7.2 7.6 7.8 Avg 25.1 26.8	87 86t In 0 0 0 0 0 0 1 44 74 44 46 Lg 47 103t	0 4 Lg B 555 0 59 0 61 0 0 0 0 0 0 1
4th Down Pct Possession Avg. Total Net Yards Avg. Per Garn Total Plays Avg. Per Garn Total Plays Avg. Per Garn Total Rushir Avg. Per Garn Sacked/Yards Gross Yards Att./Comp. Completion P Had Intercept Punts/Average Net Punting Avg. Penalties/Yards Fumbles/Ball Los Touchdowns Rushing Passing Passing Returns BY PERIODS Oilers Opponents SCORING Uillis Alston 4 Gresham 4 Burrough Robinson 2 Eaglin 1	Pct. Pg. s s aame lay hing ame essising ame rds Lost ls in Pct. epsel pct. epsel gg. s .ost		4	0.0 42:51 3307 236.2 840 3.9 1388 99.1 386 1919 137.1 43/451 2370 411/225 54.7 27 85/38.8 85/33.8 95/880 43/25 22		50 173 46 33 33 24 173 5 22 153 27/2 24 326/1 5 62/3 90/8	0.0 :09 :47 1.9 :29 5.0 :10 2.1 :76 :37 9.8 :29 :46 :78 4.6 17 9.6	PUNTING Butler Pastorini Green Oilers Opponents PUNT RETUR Severson Haymond Oilers Opponents	36 27 22 85 62 RNS N	1344 1087 868 3299 2457 lo 16 14	27 Avg 37.3 40.3 39.5 38.8 39.6 FC 2 6 8 16	357 Net 34.3 34.4 32.5 33.8 33.4 Yds 126 101 227 343 Yds 703	13.2 TB 1 1 2 4 8 Avg 7.9 7.2 7.6 7.8 Avg 25.1 26.8	86t In 0 0 0 0 0 1 44 74 46 Lg 47 103t	4 Lg B 55 0 59 0 61 0 72 2 TD 0 0 0 TD 0
Possession Avg. Total Net Yards Avg. Per Gam Total Plays Avg. Per Play Net Yards Rushir Avg. Per Gam Total Rushes Net Yards Rushes Net Yards Plays Avg. Per Gam Sacked/Yards Gross Yards Gross Yards Att./Comp. Completion P Had Intercept Punts/Average Net Punting Avg. Penalties/Yards Fumbles/Ball Los Touchdowns Rushing Passing Returns BY PERIODS Oilers Opponents SCORING Utilis Alston 4 Gresham 4 Burrough Asobinson 2 Eaglin 1	rg. s ame lay hing ame es sing ame rds Lost ls n Pct. appted g g. sost		4	42:51 3307 236.2 840 3.9 1388 99.1 386 1919 137.1 43/451 2370 411/225 54.7 27 85/38.8 85/33.8 95/880 43/25 22		17: 46 33 9 : 24 17: 5 22 15: 27/2 24 326/1 5- 62/3: 90/8	609 647 11.9 52.9 5.0 610 2.1 676 637 9.8 62.9 666 78 4.6 17	PUNTING Butler Pastorini Green Oilers Opponents PUNT RETUR Severson Haymond Oilers Opponents	36 27 22 85 62 RNS N	1344 1087 868 3299 2457 lo 16 14	37.3 40.3 39.5 38.8 39.6 FC 2 6 8 16	Net 34.3 34.4 32.5 33.8 33.4 Yds 126 101 227 343 Yds 703	TB 1 1 2 4 8 Avg 7.9 7.2 7.6 7.8 Avg 25.1 26.8	In 0 0 0 0 0 0 0 1 44 44 46 Lg 47 103t	Lg B 55 0 59 0 61 0 72 2 TD 0 0 0 TD 0 1
Total Net Yards Avg. Per Garn Total Plays Avg. Per Play Net Yards Rushir Avg. Per Garn Total Rushes Net Yards Passin Avg. Per Garn Sacked/Yards Gross Yards Att./Comp. Completion P Had Intercept Punts/Average Net Punting Avg. Penalties/Yards Fumbles/Ball Lost Touchdowns Rushing Passing Returns BY PERIODS Oilers Opponents SCORING TD Butler 0 Willis 1 Alston 4 Gresham 4 Burrough 2 Eaglin 1	lay hing ame es sing ame rds Lost is n Pct. eppted grg. s.oost		4	3307 236.2 840 3.9 1388 99.1 386 1919 137.1 43/451 2370 411/225 54.7 27 85/38.8 85/33.8 95/880 43/25 22		46 33 9 24 173 5 22 153 27/2 24 326/1 5 62/3 90/8	547 1.9 229 5.0 10 2.1 576 237 9.8 229 466 78 4.6 17	PUNTING Butler Pastorini Green Oilers Opponents PUNT RETUR Severson Haymond Oilers Opponents	36 27 22 85 62 RNS N	1344 1087 868 3299 2457 lo 16 14	37.3 40.3 39.5 38.8 39.6 FC 2 6 8 16	34.3 34.4 32.5 33.8 33.4 Yds 126 101 227 343 Yds 703	1 1 2 4 8 8 Avg 7.9 7.2 7.6 7.8 Avg 25.1 26.8	0 0 0 0 0 74 44 74 46 Lg 47	55 0 59 0 61 0 61 0 72 2 TD 0 0 0
Total Net Yards Avg. Per Garn Total Plays Avg. Per Play Net Yards Rushir Avg. Per Garn Total Rushes Net Yards Passin Avg. Per Garn Sacked/Yards Gross Yards Att./Comp. Completion P Had Intercept Punts/Average Net Punting Avg. Penalties/Yards Fumbles/Ball Lost Touchdowns Rushing Passing Returns BY PERIODS Oilers Opponents SCORING TD Butler 0 Willis Alston 4 Gresham 4 Burrough Robinson 2 Eaglin 1	lay hing ame es sing ame rds Lost is n Pct. eppted grg. s.oost		4	3307 236.2 840 3.9 1388 99.1 386 1919 137.1 43/451 2370 411/225 54.7 27 85/38.8 85/33.8 95/880 43/25 22		46 33 9 24 173 5 22 153 27/2 24 326/1 5 62/3 90/8	547 1.9 229 5.0 10 2.1 576 237 9.8 229 466 78 4.6 17	Butler Pastorini Green Oilers Opponents PUNT RETUR Severson Haymond Oilers Opponents	36 27 22 85 62 RNS N	1344 1087 868 3299 2457 lo 16 14	37.3 40.3 39.5 38.8 39.6 FC 2 6 8 16	34.3 34.4 32.5 33.8 33.4 Yds 126 101 227 343 Yds 703	1 1 2 4 8 8 Avg 7.9 7.2 7.6 7.8 Avg 25.1 26.8	0 0 0 0 0 74 44 74 46 Lg 47	55 0 59 0 61 0 61 0 72 2 TD 0 0 0
Avg. Per Gam Total Plays Avg. Per Play Net Yards Rushir Avg. Per Gam Total Rushes Net Yards Passin Avg. Per Gam Sacked/Yards Gross Yards Att./Comp. Completion P Had Intercept Punts/Average Net Punting Avg. Penalties/Yards Touchdowns Rushing Passing Returns BY PERIODS Oilers Opponents SCORING Uillis Alston 4 Gresham 4 Burrough 4 Burrough 5 Robinson 5 Rushing 6 Returns Let Yards Rushing 8 Returns Average Returns Average Returns Rushing Passing Returns Average Returns Rushing Passing Returns BY PERIODS Oilers Opponents CORING TD Rutler 0 Villis 1 Riscon 4 Riscon 4 Riscon 8 Robinson 1 Riscon 8 Robinson 1 Riscon 8 Robinson 1 Riscon 8 Risc	ame lay hing ame es sing ame rds Lost ls a Pct. g. g. s.ost		4	236.2 840 3.9 1388 99.1 386 1919 137.1 43/451 2370 411/225 54.7 27 85/38.8 85/33.8 95/880 43/25 22		33 24 17: 5 22 15: 27/2 24 326/1 5: 62/3: 90/8	1.9 5.0 1 10 2.1 576 2.3 7 9.8 2.29 4.66 17 9.6	Butler Pastorini Green Oilers Opponents PUNT RETUR Severson Haymond Oilers Opponents	36 27 22 85 62 RNS N	1344 1087 868 3299 2457 lo 16 14	37.3 40.3 39.5 38.8 39.6 FC 2 6 8 16	34.3 34.4 32.5 33.8 33.4 Yds 126 101 227 343 Yds 703	1 1 2 4 8 8 Avg 7.9 7.2 7.6 7.8 Avg 25.1 26.8	0 0 0 0 0 74 44 74 46 Lg 47	55 0 59 0 61 0 61 0 72 2 TD 0 0 0
Total Plays Avg. Per Play Net Yards Rushir Avg. Per Garr Total Rushes Net Yards Passin Avg. Per Garr Sacked/Yards Gross Yards Att./Comp. Completion P Had Intercept Punts/Average Net Punting Avg. Penalties/Yards Fumbles/Ball Los Touchdowns Rushing Passing Passing Returns BY PERIODS Oilers Opponents SCORING Utilis SCORING Utilis Alston 4 Gresham 4 Burrough 8 Robinson 2 Eaglin 1	lay hing ame es sing ame rds Lost ls n Pct. epited y g. s .ost		4	840 3.9 1388 99.1 386 1919 137.1 43/451 2370 411/225 54.7 27 85/38.8 85/33.8 95/880 43/25 22		24 17: 5 22 15: 27/2 24 326/1 5: 62/3: 90/8	929 5.0 4 10 2.1 576 9.8 229 466 78 4.6 17	Pastorini Green Oilers Opponents PUNT RETUR Severson Haymond Oilers Opponents	27 22 85 62 RNS N	1087 868 3299 2457 lo 16 14	40.3 39.5 38.8 39.6 FC 2 6 8 16	34.4 32.5 33.8 33.4 Yds 126 101 227 343 Yds 703	1 2 4 8 8 7.9 7.2 7.6 7.8 Avg 25.1 26.8	0 0 0 0 74 44 74 46 Lg 47	59 0 61 0 61 0 72 2 TD 0 0 0 0
Total Plays Avg. Per Play Net Yards Rushir Avg. Per Garr Total Rushes Net Yards Passin Avg. Per Garr Sacked/Yards Gross Yards Att./Comp. Completion P Had Intercept Punts/Average Net Punting Avg. Penalties/Yards Fumbles/Ball Los Touchdowns Rushing Passing Passing Returns BY PERIODS Oilers Opponents SCORING Utilis SCORING Utilis Alston 4 Gresham 4 Burrough 8 Robinson 2 Eaglin 1	lay hing ame es sing ame rds Lost ls n Pct. epited y g. s .ost		4	3.9 1388 99.1 386 1919 137.1 43/451 2370 411/225 54.7 27 85/38.8 85/33.8 95/880 43/25 22		24 173 5 22 153 27/2 24 326/1 5 62/3 90/8	5.0 110 2.1 576 237 9.8 229 166 78 4.6 17 9.6	Green Oilers Opponents PUNT RETUR Severson Haymond Oilers Opponents	22 85 62 RNS N	868 3299 2457 lo 16 14 30	39.5 38.8 39.6 FC 2 6 8 16	32.5 33.8 33.4 Yds 126 101 227 343 Yds 703	2 4 8 7.9 7.2 7.6 7.8 Avg 25.1 26.8	0 0 0 74 44 74 46 Lg 47	61 0 61 0 72 2 TD 0 0 0 TD
Avg. Per Play Net Yards Rushir Avg. Per Gam Total Rushes Net Yards Passin Avg. Per Gam Sacked/Yards Gross Yards Att./Comp. Completion P Had Intercept Punts/Average Net Punting Avg. Penalties/Yards Fumbles/Ball Los Touchdowns Rushing Passing Returns BY PERIODS Oilers Opponents SCORING Uillis Alston 4 Gresham 4 Burrough 8 Robinson 2 Eaglin 1	lay hing ame ess sing ame rds Lost ls h Pct. eppted g g s oost		4	3.9 1388 99.1 386 1919 137.1 43/451 2370 411/225 54.7 27 85/38.8 85/33.8 95/880 43/25 22		24 173 5 22 153 27/2 24 326/1 5 62/3 90/8	5.0 110 2.1 576 237 9.8 229 166 78 4.6 17 9.6	Green Oilers Opponents PUNT RETUR Severson Haymond Oilers Opponents	22 85 62 RNS N	868 3299 2457 lo 16 14 30	39.5 38.8 39.6 FC 2 6 8 16	32.5 33.8 33.4 Yds 126 101 227 343 Yds 703	2 4 8 7.9 7.2 7.6 7.8 Avg 25.1 26.8	0 0 0 74 44 74 46 Lg 47	61 0 61 0 72 2 TD 0 0 0 TD
Net Yards Rushir Avg. Per Garr Total Rushes Net Yards Passin Avg. Per Garr Sacked/Yards Gross Yards Att./Comp. Completion P Had Intercept Punts/Average Net Punting Avg. Penalties/Passing Returns BY PERIODS Oilers Opponents SCORING TD Butler 0 Willis 5 Alston 4 Gresham 4 Burrough 2 Eaglin 1	hing ame es es sing ame rds Lost is n Pct. eppted grups grups soost		4	1388 99.1 386 1919 137.1 43/451 2370 111/225 54.7 27 85/38.8 85/33.8 95/880 43/25 22		24 17: 5 22 15: 27/2 24 326/1 5- 62/3: 90/8	2.1 576 2.37 9.8 2.29 666 78 4.6 17	Oilers Opponents PUNT RETUR Severson Haymond Oilers Opponents	85 62 RNS N	3299 2457 lo 6 4 80 4	38.8 39.6 FC 2 6 8 16	33.8 33.4 Yds 126 101 227 343 Yds 703	7.9 7.2 7.6 7.8 Avg 25.1 26.8	0 0 74 44 74 46 Lg 47 103t	61 0 72 2 TD 0 0 0 0 TD 0 1
Avg. Per Gam Total Rushes Net Yards Passin Avg. Per Gam Sacked/Yards Gross Yards Att./Comp. Completion P Had Intercept Punts/Average Net Punting Avg. Penalties/Yards Fumbles/Ball Los Touchdowns Rushing Passing Passing Returns BY PERIODS Oilers Opponents SCORING TD Butler 0 Willis 5 Alston 4 Gresham 4 Burrough 3 Robinson 2 Eaglin 1	ame es ssing ame rds Lost ls n Pct. epted r/g. s Lost		4	99.1 386 1919 137.1 43/451 2370 111/225 54.7 27 85/38.8 85/33.8 95/880 43/25 22		17: 5 22: 15: 27/2 24: 326/1 5- 62/3: 90/8	2.1 576 237 9.8 229 466 78 4.6 17	PUNT RETUR Severson Haymond Oilers Opponents	62 RNS N	2457 lo 16 14 30 14	39.6 FC 2 6 8 16	33.4 Yds 126 101 227 343 Yds 703	7.9 7.2 7.6 7.8 Avg 25.1 26.8	0 74 44 74 46 Lg 47 103t	72 2 TD 0 0 0 TD 0 1
Total Rushes Net Yards Passin Avg. Per Gard Sacked/Yards Gross Yards Att./Comp. Completion P Had Intercept Punts/Average Net Punting Avg. Penalties/Yards Fumbles/Ball Los Touchdowns Rushing Passing Returns BY PERIODS Oilers Opponents SCORING Uillis Alston 4 Gresham 4 Burrough 8 Arobinson 2 Eaglin 1	es sing ame rds Lost ls ls l Pct. epted ls lost ls la Pct. epted ls la		4	386 1919 137.1 43/451 2370 111/225 54.7 27 85/38.8 85/33.8 95/880 43/25 22		5 22 15 27/2 24 326/1 5 62/3 90/8	9.8 9.8 9.29 9.66 78 4.6 17	PUNT RETUR Severson Haymond Oilers Opponents	RNS N	lo 16 14 30	FC 2 6 8 16	Yds 126 101 227 343 Yds 703	7.9 7.2 7.6 7.8 Avg 25.1 26.8	74 44 74 46 Lg 47 103t	TD 0 0 0 0 TD 0 1
Total Rushes Net Yards Passin Avg. Per Gam Sacked/Yards Gross Yards Att./Comp. Completion P Had Intercept Punts/Average Net Punting Avg. Penalties/Yards Fumbles/Ball Los Touchdowns Rushing Passing Returns BY PERIODS Oilers Opponents SCORING Uillis Alston 4 Gresham 4 Burrough 8 Robinson 2 Eaglin 1	es sing ame rds Lost ls ls l Pct. epted ls lost ls la Pct. epted ls la		4	386 1919 137.1 43/451 2370 111/225 54.7 27 85/38.8 85/33.8 95/880 43/25 22		5 22 15 27/2 24 326/1 5 62/3 90/8	9.8 9.8 9.29 9.66 78 4.6 17	PUNT RETUR Severson Haymond Oilers Opponents	RNS N	lo 16 14 30	FC 2 6 8 16	Yds 126 101 227 343 Yds 703	7.9 7.2 7.6 7.8 Avg 25.1 26.8	74 44 74 46 Lg 47 103t	TD 0 0 0 0 TD 0 1
Net Yards Passin Avg. Per Gam Sacked/Yards Gross Yards Att./Comp. Completion P Had Intercept Punts/Average Net Punting Avg. Penalties/Yards Fumbles/Ball Los Touchdowns Rushing Passing Returns BY PERIODS Oilers Opponents SCORING TD Butler 0 Willis 54 Alston 4 Gresham 4 Burrough 2 Eaglin 1	sing ame rds Lost is in Pct. epited by yg. s.ost		4	1919 137.1 43/451 2370 411/225 54.7 27 85/38.8 85/33.8 95/880 43/25 22		22 15 27/2 24 326/1 5 62/3 90/8	237 9.8 229 466 78 4.6 17 9.6	Severson Haymond Oilers Opponents	3	16 14 30 14	2 6 8 16	126 101 227 343 Yds 703	7.9 7.2 7.6 7.8 Avg 25.1 26.8	74 44 74 46 Lg 47 103t	0 0 0 0 TD 0
Avg. Per Gam Sacked/Yards Gross Yards Att./Comp. Completion P Had Intercept Punts/Average Net Punting Avg. Penalties/Yards Fumbles/Ball Los Touchdowns Rushing Passing Returns BY PERIODS Oilers Opponents SCORING Uillis SCORING Uillis 4 Gresham 4 Burrough Robinson 2 Eaglin 1	ame rds Lost ls n Pct. epted s s . ost		4	137.1 43/451 2370 411/225 54.7 27 85/38.8 85/33.8 95/880 43/25 22		15: 27/2 24: 326/1 5: 62/3: 62/3: 90/8	9.8 229 466 78 4.6 17 9.6	Severson Haymond Oilers Opponents	3	16 14 30 14	2 6 8 16	126 101 227 343 Yds 703	7.9 7.2 7.6 7.8 Avg 25.1 26.8	74 44 74 46 Lg 47 103t	0 0 0 0 TD 0
Sacked/Yards Gross Yards Att./Comp. Completion P Had Intercept Punts/Average Net Punting Avg. Penalties/Yards Fumbles/Ball Los Touchdowns Rushing Passing Returns BY PERIODS Oilers Opponents SCORING TD Willis Alston 4 Gresham 4 Burrough 3 Robinson 2 Eaglin 1	rds Lost lis in Pct. eppted strong lis strong lis strong lis strong list stron		4	43/451 2370 411/225 54.7 27 85/38.8 85/33.8 95/880 43/25 22		27/2 24 326/1 5- 62/3 62/3 90/8	229 466 78 4.6 17 9.6	Haymond Oilers Opponents	3	14 30 14	6 8 16	101 227 343 Yds 703	7.2 7.6 7.8 Avg 25.1 26.8	44 74 46 Lg 47 103t	0 0 0 TD 0 1
Gross Yards Att./Comp. Completion P Had Intercept Punts/Average Net Punting Avg. Penalties/Yards Fumbles/Ball Los Touchdowns Rushing Passing Returns BY PERIODS Oilers Opponents SCORING TD Butler 0 Willis 5 Alston 4 Gresham 4 Burrough 3 Robinson 2 Eaglin 1	n Pct. epited strain st		4	2370 411/225 54.7 27 85/38.8 85/33.8 95/880 43/25 22		24 326/1 5 62/3 62/3 90/8	166 78 4.6 17 9.6	Oilers Opponents	3	30 14	8 16	227 343 Yds 703	7.6 7.8 Avg 25.1 26.8	74 46 Lg 47 103t	0 0 TD 0 1
Att./Comp. Completion P Had Intercept Punts/Average Net Punting Avg. Penalties/Yards Fumbles/Ball Los Touchdowns Rushing Passing Returns BY PERIODS Oilers Opponents SCORING Uillis SCORING Uillis 5 Alston 4 Gresham 4 Burrough Robinson 2 Eaglin 1	n Pct. epted strain of the str		4	2370 411/225 54.7 27 85/38.8 85/33.8 95/880 43/25 22		326/1 5- 62/3 62/3 90/8	78 4.6 17 9.6	Oilers Opponents	4	14	8 16	227 343 Yds 703	7.6 7.8 Avg 25.1 26.8	74 46 Lg 47 103t	0 0 TD 0 1
Att./Comp. Completion P Had Intercept Punts/Average Net Punting Avg. Penalties/Yards Fumbles/Ball Los Touchdowns Rushing Passing Returns BY PERIODS Oilers Opponents SCORING Uillis SCO	n Pct. epted strain of the str		8	411/225 54.7 27 85/38.8 85/33.8 95/880 43/25 22		326/1 5- 62/3 62/3 90/8	78 4.6 17 9.6	Opponents	4	14	16	343 Yds 703	7.8 Avg 25.1 26.8	46 Lg 47 103t	0 TD 0 1
Completion P Had Intercept Punts/Average Net Punting Avg. Penalties/Yards Fumbles/Ball Los Touchdowns Rushing Passing Returns BY PERIODS Oilers Opponents SCORING TD Butler 0 Willis 5 Alston 4 Gresham 4 Burrough 2 Burrough 2 Eaglin 1	epted e /g. sost		8	54.7 27 85/38.8 85/33.8 95/880 43/25 22		62/3 62/3 90/8	4.6 17 9.6					Yds 703	Avg 25.1 26.8	Lg 47 103t	TD 0 1
Had Intercept Punts/Average Net Punting Avg. Penalties/Yards Fumbles/Ball Los Touchdowns Rushing Passing Returns BY PERIODS Oilers Opponents SCORING TD Willis 5 Alston 4 Gresham 4 Burrough 3 Robinson 2 Eaglin 1	epted e /g. sost			27 85/38.8 85/33.8 95/880 43/25 22		62/3 62/3 90/8	17 9.6	KICKOFF RE		3	No	703	25.1 26.8	47 103t	0
Punts/Average Net Punting Avg. Penalties/Yards Fumbles/Ball Lost Touchdowns Rushing Passing Returns BY PERIODS Oilers Opponents SCORING TD Butler 0 Willis 5 Alston 4 Gresham 4 Burrough 3 Robinson 2 Eaglin 1	/g. s _ost			85/38.8 85/33.8 95/880 43/25 22		62/3 90/8	9.6	KICKOFF RE		3	No	703	25.1 26.8	47 103t	0
Punts/Average Net Punting Avg Penalties/Yards Fumbles/Ball Lost Touchdowns Rushing Passing Returns BY PERIODS Oilers Opponents SCORING Utilis SCORING Utilis 4 Gresham 4 Burrough Robinson 2 Eaglin 1	/g. s _ost			85/38.8 85/33.8 95/880 43/25 22		62/3 90/8	9.6		TURNS			703	25.1 26.8	47 103t	0
Net Punting Avg. Penalties/Yards Fumbles/Ball Los Touchdowns Rushing Passing Returns BY PERIODS Oilers Opponents SCORING Willis 54 Alston 4 Gresham 4 Burrough 3 Robinson 2 Eaglin 1	/g. s _ost			85/33.8 95/880 43/25 22		62/3 90/8		Haymond			28		26.8	103t	1
Penalties/Yards Fumbles/Ball Los Touchdowns Rushing Passing Returns BY PERIODS Oilers Opponents SCORING Uillis Alston 4 Gresham 4 Burrough Robinson 2 Eaglin 1	s_ost			95/880 43/25 22		90/8						723			
Fumbles/Ball Lost Touchdowns Rushins n 2 Eaglin 1	_ost 1 37			43/25 22			5.4	Gresham			27	120	17.6	20	^
Fumbles/Ball Lost Touchdowns Rushins n 2 Eaglin 1	_ost 1 37			43/25 22			311	Hinton			8	141		30	U
Touchdowns Rushing Passing Returns BY PERIODS Oilers Opponents SCORING Willis Store Alston 4 Gresham Burrough Robinson Eaglin 1	<u>1</u> 37			22		23		Eaglin			3	76	25.3	39	
Rushing Passing Returns BY PERIODS Oilers Opponents SCORING TD Butler 0 Willis 55 Alston 4 Gresham 4 Burrough 3 Robinson 2 Eaglin 1	37						-								
Passing Returns BY PERIODS Oilers Opponents SCORING TD Butler 0 Willis 5 Alston 4 Gresham 4 Burrough 3 Robinson 2 Eaglin 1	37						53	Fanucci			3	40	13.3	14	
Returns BY PERIODS Oilers Opponents SCORING TD Butler 0 Willis 5 Alston 4 Gresham 4 Burrough 3 Robinson 2 Eaglin 1	37			9			19	Blahak			2	41	20.5	23	0
Returns BY PERIODS Oilers Opponents SCORING TD Butler 0 Willis 5 Alston 4 Gresham 4 Burrough 3 Robinson 2 Eaglin 1	37			11			26	Jolley			2	41	20.5	21	0
BY PERIODS Oilers Opponents SCORING TD Butler 0 Willis 5 Alston 4 Gresham 4 Burrough 3 Robinson 2 Eaglin 1	37			2			8	Rice TM			2	17	8.5	9	
Oilers Opponents SCORING TD Butler 0 Willis 5 Alston 4 Gresham 4 Burrough 3 Robinson 2 Eaglin 1	37						0								
Oilers Opponents SCORING TD Butler 0 Willis 5 Alston 4 Gresham 4 Burrough 3 Robinson 2 Eaglin 1	37							Severson			1	17	17.0	17	
SCORING TD Butler 0 Willis 5 Alston 4 Gresham 4 Burrough 3 Robinson 2 Eaglin 1		2	3	4	ОТ	. P.	TS	Oilers			76	1799	23.7	103t	1
Opponents SCORING TD Butler 0 Willis 5 Alston 4 Gresham 4 Burrough 3 Robinson 2 Eaglin 1		50	50	62	2 0	1	99	Opponents			37	811	21.9	95t	1
SCORING TD Butler 0 Willis 5 Alston 4 Gresham 4 Burrough 3 Robinson 2 Eaglin 1		138	101	121			47	оррононо			٠.	•			
Butler 0 Willis 5 Alston 4 Gresham 4 Burrough 3 Robinson 2 Eaglin 1	٥.	130	101	121	U	4	47	FIELD COAL	_					40.40	
Butler 0 Willis 5 Alston 4 Gresham 4 Burrough 3 Robinson 2 Eaglin 1						_		FIELD GOAL	.5	- 1			30-39	40-49	50+
Willis 5 Alston 4 Gresham 4 Burrough 3 Robinson 2 Eaglin 1		PA	RT	PAT	FG	_	TP	Butler			4/4	2/2	6/8	3/8	
Alston 4 Gresham 4 Burrough 3 Robinson 2 Eaglin 1	0 0	0	0 :	21/21	15/24	0	66	Oilers			4/4	2/2	6/8	3/8	0/2
Alston 4 Gresham 4 Burrough 3 Robinson 2 Eaglin 1	5 4	1	0			0	30	Opponents			5/5	6/8	6/11	8/15	0/3
Gresham 4 Burrough 3 Robinson 2 Eaglin 1		4						Оррононко			0,0	0,0	0/11	0,10	0,0
Burrough 3 Robinson 2 Eaglin 1			0			0	24								
Robinson 2 Eaglin 1	4 2	1	1			0	24	Butler: () (311	N, 51N,	38G)	() (8G,	35G, 3	7G, 360	3) (8G, (35G,
Robinson 2 Eaglin 1	3 1	2	0			0	18	37G, 36G) (20	0G. 490	G) (9G	. 31G)	() (47N.	38G) (4	45N. 36	N. 27G.
Eaglin 1		0	0			0	12	46G) () (43B)							, -,
		0													D 000
			1			0	6	Opponents:							
Hinton 1	1 0	1	0			0	6	47G, 26G) (26	6N, 170	3) (320	3, 12G)) (36N) ((42N, 3	7N) (50I	N, 38N,
D. Parks 1	1 0	1	0			0	6	22G, 36G) (47	7N. 41N	1. 30G	. 22G.	45G) (3	8G) (26	N. 51N.	. 48G.
B. Parks 1		1	0			0	6	36G, 46G) (90							
								000, 400) (0	0) (441	i, 101i,	, 400, 0	0, 20	0, 420) (110,	400)
	0 0	0	0			0	1								
Oilers 22		11		21/21	15/24		99	SACKS							
Opponents 53	53 19	26	8	52/53	25/42	1 4	47	records not av	vailable						
								Oilers 27.0, 0	Oppone	ents 43	3.0				
RUSHING		No	Yds	Avg	ı Lg		ΤD	,							
Willis		171	579				4	TACKI ES (S	olo. Ac	eieto 3	Total\				
								TACKLES (S			ivial)				
Gresham		104	400				2	records not av	vailable						
Robinson		34	151	4.4	22		2								
Pastorini		31	102				0								
Amundson		15	56				0								
Thomas		10	39				0								
Burrough		5	38	7.6	34		1								
Alston		1	13				0								
Dickey		6	9				0								
Jolley		7	6				0								
Hinton		1	-2	-2.0) -2	!	0								
A. Johnson		1	-3				0_								
Oilers		000	1388				9								
Opponents		386		4.2	53t	:	19								
		386 576	2410												
PASSING		576										Lg :	Sk/Yds		ting
	Att	576	Стр	Pc		ırds		Att TD		Int			00/040		
Pastorini	Att 290	576		Pc 53.1		1 rds 482		5/Att TD 5.11 5		Int 17			30/313	_	49.0
Pastorini	290	576	Cmp 154	53.1	1 1	482		5.11 5		17		50			
Pastorini Dickey	290 120	576	Cmp 154 71	53.1 59.2	1 1 2	482 888		5.11 5 7.40 6	i	17 10		50 66t	13/138	6	64.2
Pastorini Dickey Willis	290 120 1	576	Cmp 154 71 0	53.1 59.2 0.0	1 1 2)	482 888 0	-	5.11 5 7.40 6 0.0 0	i i	17 10 0		50 66t 0	13/138 00	6	64.2 39.6
Pastorini Dickey	290 120	576	Cmp 154 71	53.1 59.2	1 1 2) 7 2	482 888		5.11 5 7.40 6	i	17 10		50 66t 0 66t	13/138	3	64.2

USUAL STARTING LINEUP OFFENSE Ken Burrough (00) Tom Funchess (66) WR LT Solomon Freelon (69) C RG Sam Gruneisen (57) Al Jenkins (60) Elbert Drungo (75) Levert Carr (63) Mack Alston (82) Billy Parks (20) Dan Pastorini (7) ΤE WR Lynn Dickey (10) Bob Gresham (36) Fred Willis (44) RB FB **DEFENSE** Tody Smith (10) LE Al Cowlings (76) John Matuszak (78) LT RT RE Elvin Bethea (65) Floyd Rice (85) LLB Ralph Cindrich (55) Gregg Bingham (54) Guy Roberts (56) Zeke Moore (22) RLB LCB Willie Alexander (19) SS Jeff Severson (37) FS Bob Atkins (48) Joe Blahak (27) **SPECIALISTS** Skip Butler (2) Skip Butler (2) Dan Pastorini (7) Pro Bowl **GM:** Sid Gillman; **Head Coach:** Bill Peterson (first five games), Sid Gillman (last nine games) **Asst. Coaches:** Bruce Beatty (DL), Andy Bourgeois (ST), Garland Boyette (special assignments), Lew Carpenter (WR), Earnel Durden (off. backs), King Hill (QB), Joe Madro (OL), Burnie Miller (DB), Larry Peccatiello (LB)

FC EAST	w	L	т	Pct
Miami	12	2	0	.857
Buffalo	9	5	0	.643
New England	5	9	0	.357
Baltimore	4	10	0	.286
N.Y. Jets	4	10	0	.286
C CENTRAL	W	L	Т	Pct
Cincinnati	10	4	0	.714
Pittsburgh	10	4	0	.714
Cleveland	7	5	2	.571
Houston	1	13	0	.071
C WEST	W	L	Т	Pct
Oakland	9	4	1	.679
Denver	7	5	2	.571
Kansas City	7	5	2	.571
San Diego	2	11	1	.179
	-		NCE ST	
NATIONAL FOOT	-		NCE ST	
NATIONAL FOOT	BALL C	ONFERE		ANDING
NATIONAL FOOT FC EAST Dallas	BALL C W 10	ONFERE L	T 0	ANDING Pct .714
NATIONAL FOOT FC EAST Dallas Washington	BALL C	ONFERE L 4	т	ANDING Pct
NATIONAL FOOT C EAST Dallas	BALL C W 10 10	ONFERE L 4 4	T 0 0	ANDING Pct .714 .714
NATIONAL FOOT C EAST Dallas Washington Philadelphia	BALL C W 10 10 5	ONFERE L 4 4 8	T 0 0	Pct .714 .714 .393
NATIONAL FOOT FC EAST Dallas Washington Philadelphia St. Louis N.Y. Giants	W 10 10 5 4	DNFERE L 4 4 8 9	T 0 0 1 1	Pct .714 .714 .393 .321
NATIONAL FOOT FC EAST Dallas Washington Philadelphia St. Louis N.Y. Giants	W 10 10 5 4 2	DNFERE L 4 4 8 9 11	T 0 0 1 1	Pct .714 .714 .393 .321 .179
NATIONAL FOOT C EAST Dallas Washington Philadelphia St. Louis N.Y. Giants C CENTRAL	W 10 10 5 4 2	DNFERE L 4 4 8 9 11 L	T 0 0 1 1 1 T	Pct .714 .714 .393 .321 .179 Pct
NATIONAL FOOT FC EAST Dallas Washington Philadelphia St. Louis N.Y. Giants FC CENTRAL Minnesota	W 10 10 5 4 2 W 12	DNFERE L 4 4 8 9 11 L 2	T 0 0 1 1 1 T 0	Pct .714 .714 .393 .321 .179 Pct
NATIONAL FOOT C EAST Dallas Washington Philadelphia St. Louis N.Y. Giants C CENTRAL Minnesota Detroit	BALL CO W 10 10 5 4 2 W 12 6	DNFERE L 4 4 8 9 11 L 2 7	T 0 0 1 1 1 T 0 1	Pct .714 .714 .393 .321 .179 Pct .857
NATIONAL FOOT C EAST Dallas Washington Philadelphia St. Louis N.Y. Giants C CENTRAL Minnesota Detroit Green Bay Chicago	BALL C: W 10 10 5 4 2 W 12 6 5	ONFERE L 4 4 8 9 11 L 2 7 7	T 0 0 1 1 T 0 1 2	Pct .714 .714 .393 .321 .179 Pct .857 .464
NATIONAL FOOT FC EAST Dallas 'Washington Philadelphia St. Louis N.Y. Giants FC CENTRAL Minnesota Detroit Green Bay Chicago	BALL C: W 10 10 5 4 2 W 112 6 5 3	DNFERE L 4 4 8 9 11 L 2 7 7	T 0 0 1 1 T 0 1 2 0	Pct .714 .714 .393 .321 .179 Pct .857 .464 .429
NATIONAL FOOT CE EAST Dallas Washington Philadelphia St. Louis N.Y. Giants CE CENTRAL Minnesota Detroit Green Bay Chicago CE WEST	BALL C W 10 10 5 4 2 W 12 6 5 3 W	DNFERE L 4 4 8 9 11 L 2 7 7 11 L	T 0 0 1 1 T 0 1 2 0 T	Pct .714 .714 .393 .321 .179 Pct .857 .464 .429 .214
NATIONAL FOOT FC EAST Dallas * Washington Philadelphia St. Louis N.Y. Giants FC CENTRAL Minnesota Detroit Green Bay Chicago FC WEST Los Angeles	BALL Co W 10 10 5 4 2 W 12 6 5 3 W 12	DNFERE L 4 4 8 9 11 L 2 7 7 11 L 2	T 0 0 1 1 T 0 1 2 0 T 0	Pct .714 .714 .393 .321 .179 Pct .857 .464 .429 .214 Pct

1972 SEASON (1-13 REGULAR SEASON, 0-0 PLAYOFFS) · 4TH PLACE AFC CENTRAL

	OPP	ONEN	Г	SCO		W/L	ATT	
	at De				-30	L	51,656	6 '
	at Mia			13	-34	L	77,821	
	NY JI			26	-20	W	51,423	
Oct. 9	OAKI	_AND			-34	L	51,378	
		tsburgh			-24	L	42,929	
		/ELAN			-23	L	38,113	
		ncinnat			-30	L	59,409	
		eveland			-20	L	61,985	
		ADELF			-18	L	34,175	
		EN BA			-23	L	41,752	
		n Dieg	0		-34	L	46,289	
	at Atl				-20	L	58,850	
		SBURG			3-9	L	36,528	
Dec. 17	CINC	INNAT	1	17	-61	L	32,482	2 1
				-	TITANS		OPF	
Total First De	wne				183		263	
Rushing	,,,,,				80		147	
Passing					88		100	
Penalty					15		16	
3rd Dowr	n: Ma	de/Att			49/184		75/185	
3rd Dowr					26.6		40.5	
4th Dowr	n: Ma	de/Att			1/4		_	- 1
4th Dowr	Pct.				25.0		-	- 4
Possession A	Avg.				42:51		17:09	
Total Net Yar	ds				3191		4734	1 (
Avg. Per		е			227.9		338.1	
Total Pla					817		894	
Avg. Per					3.9		5.3	
Net Yards Ru					1518		2591	
Avg. Per		е			108.4		185.1	
Total Rus					397		546	
Net Yards Par					1673		2143	- 1
Avg. Per					119.5 45/372		153.1	-
Sacked/\ Gross Ya		LOST					24/172 2315	
Att./Com				2	2045		324/174	
Completi		×t			48.3		53.7	-
Had Inter					23		33.7	
Punts/Average		,			B5/41.0		61/42.1	
Net Punting					85/36.6		61/36.8	
Penalties/Ya					66/581		79/741	
Fumbles/Bal		t			30/10		29/18	
Touchdowns		-			18		40	
Rushing					7		23	
Passing					10		12	
Returns					1		5	
BY PERIODS								(
	<u> </u>	1	2	3	4	ОТ	PTS	
Oilers		17	47	46	54	0	164	1 0
Oilers Opponents	<u> </u>						164	1 0
Opponents		17 81	47 99	46 73	54 127	0	164 380	<u> </u>
Opponents SCORING	TD	17 81 RU	47 99 PA	46 73 RT	54 127 PAT	0 0 FG	164 380 S TF	<u> </u>
Opponents SCORING S. Butler	TD 0	17 81 RU	47 99 PA 0	46 73 RT 0	54 127	0	164 380 S TF 0 51	
Opponents SCORING S. Butler Burrough	TD 0 4	17 81 RU 0 0	47 99 PA 0 4	46 73 RT 0 0	54 127 PAT	0 0 FG	164 380 S TF 0 51 0 24	<u> </u>
Opponents SCORING S. Butler Burrough Robinson LG	TD 0 4 3	17 81 RU 0 0 3	47 99 PA 0 4 0	46 73 RT 0 0 0	54 127 PAT	0 0 FG	164 380 S TF 0 51 0 24 0 18	
Opponents SCORING S. Butler Burrough Robinson LG Robinson TM	TD 0 4	17 81 RU 0 0	47 99 PA 0 4	46 73 RT 0 0	54 127 PAT	0 0 FG	164 380 S TF 0 51 0 24	
Opponents SCORING S. Butler Burrough Robinson LG	TD 0 4 3 3	17 81 RU 0 0 3 3	47 99 PA 0 4 0 0	46 73 RT 0 0 0	54 127 PAT	0 0 FG	164 380 S TF 0 51 0 22 0 18 0 18	
SCORING S. Butler Burrough Robinson LG Robinson TM Joiner TM Pastorini	TD 0 4 3 3 2	17 81 RU 0 0 3 3 0	47 99 PA 0 4 0 0 2	46 73 RT 0 0 0 0 0	54 127 PAT	0 0 FG	164 380 S TF 0 51 0 24 0 18 0 18 0 12	
Opponents SCORING S. Butler Burrough Robinson LG Robinson TM Joiner TM	TD 0 4 3 3 2 2 2	17 81 RU 0 0 3 3 0 2	47 99 PA 0 4 0 0 2 0	46 73 RT 0 0 0 0 0 0	54 127 PAT	0 0 FG	164 380 S TF 0 51 0 24 0 18 0 12 0 12	
SCORING S. Butler Burrough Robinson LG Robinson TM Joiner TM Pastorini Rodgers	TD 0 4 3 3 2 2 2 2	17 81 0 0 0 3 3 0 2 2	47 99 PA 0 4 0 0 2 0 0	46 73 RT 0 0 0 0 0 0 0	54 127 PAT	0 0 FG	164 380 S TF 0 51 0 22 0 18 0 18 0 12 0 12 0 12	
Opponents SCORING S. Butler Burrough Robinson LG Robinson TM Joiner TM Pastorini Rodgers Willis LG	TD 0 4 3 3 2 2 2 2 2 2	17 81 0 0 3 3 0 2 2 0	47 99 PA 0 4 0 0 2 0 0 2	46 73 RT 0 0 0 0 0 0 0 0	54 127 PAT	0 0 FG	380 S TF 0 51 0 24 0 18 0 12 0 12 0 12 0 12	
Opponents SCORING S. Butler Burrough Robinson LG Robinson TM Joiner TM Pastorini Rodgers Willis LG Willis TM	TD 0 4 3 3 2 2 2 2 2 2 2	17 81 0 0 0 3 3 0 2 2 0 0	47 99 PA 0 4 0 0 2 0 0 2 2 2	46 73 RT 0 0 0 0 0 0 0 0 0 0	54 127 PAT	0 0 FG	164 380 S TF 0 51 0 22 0 18 0 18 0 12 0 12 0 12 0 12	
Opponents SCORING S. Butler Burrough Robinson LG Robinson TM Joiner TM Pastorini Rodgers Willis LG Willis TM Beirne	TD 0 4 3 3 2 2 2 2 2 1	17 81 0 0 0 3 3 0 2 2 0 0	47 99 PA 0 4 0 0 2 0 0 2 1	46 73 RT 0 0 0 0 0 0 0 0 0	54 127 PAT	0 0 FG	164 380 S TF 0 51 0 22 0 18 0 12 0 12 0 12 0 12 0 12 0 6 0 6	
Opponents SCORING S. Butler Burrough Robinson LG Robinson TM Joiner TM Pastorini Rodgers Willis LG Willis TM Beirne Dawson	TD 0 4 3 3 2 2 2 2 1 1	RU 0 0 0 3 3 0 2 2 0 0 0	47 99 PA 0 4 0 0 2 0 0 2 2 1 1	46 73 RT 0 0 0 0 0 0 0 0 0 0	54 127 PAT	0 0 FG	164 380 S TF 0 51 0 22 0 18 0 12 0 12 0 12 0 12 0 12 0 6 0 6	
Opponents SCORING S. Butler Burrough Robinson LG Robinson TM Joiner TM Pastorini Rodgers Willis LG Willis TM Beirne Dawson Walsh TM Moseley Oilers	TD 0 4 3 3 2 2 2 2 2 1 1 1 0 18	17 81 0 0 3 3 3 0 2 2 0 0 0 0 0 7	47 99 PA 0 4 0 0 2 0 0 2 2 1 1 1 0 0	46 73 RT 0 0 0 0 0 0 0 0 0 0 0 0 0 0 0 0 0 0	54 127 PAT 15/16	0 0 FG 12/19	164 380 S TF 0 51 0 22 0 18 0 12 0 12 0 12 0 6 0 6 0 6 0 6	
Opponents SCORING S. Butler Burrough Robinson LG Robinson TM Joiner TM Pastorini Rodgers Willis LG Willis TM Beirne Dawson Walsh TM Moseley	TD 0 4 3 3 2 2 2 2 1 1 1 0 0	17 81 0 0 3 3 0 2 2 0 0 0 0 0 0 0 0 0 0 0 0 0	47 99 0 4 0 0 2 0 0 2 2 1 1 0 0	46 73 RT 0 0 0 0 0 0 0 0 0 0 0 0 0 0 0 0 0 0	54 127 PAT 15/16	0 0 FG 12/19	164 380 S TF 0 51 0 12 0 18 0 12 0 12 0 12 0 12 0 0 6 0 6 0 6	
Opponents SCORING S. Butler Burrough Robinson LG Robinson TM Joiner TM Pastorini Rodgers Willis LG Willis TM Beirne Dawson Walsh TM Moseley Oilers Opponents	TD 0 4 3 3 2 2 2 2 2 1 1 1 0 18	17 81 0 0 3 3 3 0 2 2 0 0 0 0 0 7	47 99 0 4 0 0 2 0 0 2 2 1 1 0 0 1	46 73 RT 0 0 0 0 0 0 0 0 0 0 0 0 0 0 0 0 0 0	54 127 PAT 15/16 2/2 17/18 39/40	1/2 13/21 33/40	164 380 S TF 0 51 0 12 0 12 0 12 0 12 0 12 0 6 0 6 0 6 0 164 1 380	
Opponents SCORING S. Butler Burrough Robinson LG Robinson TM Pastorini Rodgers Willis LG Willis TM Beirne Dawson Walsh TM Moseley Oilers Opponents RUSHING	TD 0 4 3 3 2 2 2 2 2 1 1 1 0 18	17 81 0 0 3 3 3 0 2 2 0 0 0 0 0 7	47 99 PA 0 4 0 0 2 0 0 2 2 1 1 1 0 0 1 1 1 1 1 1 1 1	46 73 RT 0 0 0 0 0 0 0 0 0 0 0 0 0 0 0 0 0 0	54 127 PAT 15/16 15/16 2/2 17/18 39/40 Avg	1/2 13/21 33/40	164 380 S TF 0 51 0 12 0 12 0 12 0 12 0 12 0 6 0 6 0 6 0 6 10 10 10 10 10 10 10 10 10 10 10 10 10	
Opponents SCORING S. Butler Burrough Robinson LG Robinson TM Joiner TM Pastorini Rodgers Willis LG Willis TM Beirne Dawson Walsh TM Moseley Oilers Opponents RUSHING Willis LG	TD 0 4 3 3 2 2 2 2 2 1 1 1 0 18	17 81 0 0 3 3 3 0 2 2 0 0 0 0 0 7	47 99 0 4 0 0 2 0 0 2 2 1 1 1 0 0 0 1 1 1 1 1 1 1	4673 RT 0 0 0 0 0 0 0 0 0 1 5 Yds 461	2/2 17/18 39/40 2/2 3.4	1/2 13/21 33/40	164 380 S TF 0 51 0 12 0 12 0 12 0 12 0 6 0 6 0 6 0 5 1 380	
Opponents SCORING S. Butler Burrough Robinson LG Robinson TM Joiner TM Pastorini Rodgers Willis LG Willis TM Beirne Dawson Walsh TM Moseley Oilers Opponents RUSHING Willis LG Willis TM Willis LG Willis TM	TD 0 4 3 3 2 2 2 2 2 1 1 1 0 18	17 81 0 0 3 3 3 0 2 2 0 0 0 0 0 7	47 99 0 4 0 0 2 0 0 0 2 2 1 1 0 0 0 1 1 1 1 1 1 1	4673 RT 0 0 0 0 0 0 0 0 0 0 0 0 0 1 1 5 Yds 461 334	2/2 17/18 39/40 Avg 3.6	1/2 13/21 33/40 Lg 43 43	164 380 S TF 0 51 0 22 0 18 0 12 0 12 0 12 0 12 0 6 0 6 0 6 0 6 1 380	
Opponents SCORING S. Butler Burrough Robinson LG Robinson TM Joiner TM Pastorini Rodgers Willis TM Beirne Dawson Walsh TM Moseley Oilers Opponents RUSHING Willis TM Robinson LG	TD 0 4 3 3 2 2 2 2 2 1 1 1 0 18	17 81 0 0 3 3 3 0 2 2 0 0 0 0 0 7	PA 0 4 0 0 0 2 2 1 1 0 0 10 112 No 134 92 107	466 73 RT 0 0 0 0 0 0 0 0 0 0 0 0 0 0 0 0 0 0	2/2 17/18 39/40 3.4 3.4 4.2	1/2 13/21 33/40 Lg 43 43 30t	164 380 S TF 0 51 0 12 0 18 0 12 0 12 0 12 0 6 0 6 0 6 0 7 16 1 380	
Opponents SCORING S. Butler Burrough Robinson LG Robinson TM Joiner TM Pastorini Rodgers Willis LG Willis TM Beirne Dawson Walsh TM Moseley Oilers Opponents RUSHING Willis TM RObinson LG Robinson LG Robinson TM	TD 0 4 3 3 2 2 2 2 2 1 1 1 0 18	17 81 0 0 3 3 3 0 2 2 0 0 0 0 0 7	47 99 0 4 0 0 2 2 0 0 0 2 2 1 1 1 0 0 0 1 1 1 1 1	4673 RT 0 0 0 0 0 0 0 0 0 0 0 0 0 0 1 1 5 5 Yds 461 334 449 355	2/2 17/18 39/40 Avg 3.4 3.6 4.1	1/2 13/21 33/40 Lg 43 30t 30t	164 380 S TF 0 51 0 12 0 18 0 12 0 12 0 12 0 6 0 6 0 6 0 5 1 1 380 TD	
Opponents SCORING S. Butler Burrough Robinson LG Robinson TM Joiner TM Pastorini Rodgers Willis LG Willis TM Beirne Dawson Walsh TM Moseley Oilers Opponents RUSHING Willis TM Robinson LG Robinson TM Pastorini Pastorini	TD 0 4 3 3 2 2 2 2 2 1 1 1 0 18	17 81 0 0 3 3 3 0 2 2 0 0 0 0 0 7	47 99 PA 0 4 0 0 0 2 0 0 0 0 12 1 1 0 0 134 92 107 86 38	4673 RT 0 0 0 0 0 0 0 0 0 0 0 0 0 0 1 0 0 0 0	2/2 17/18 39/40 Avg 3.4 3.6 4.2 4.1 5.4	1/2 13/21 33/40 Lg 43 43 30t 30t 17	164 380 S TF 0 51 0 12 0 12 0 12 0 12 0 12 0 6 0 6 0 6 0 6 0 16 1 380 TD	
Opponents SCORING S. Butler Burrough Robinson LG Robinson TM Joiner TM Pastorini Rodgers Willis TM Beirne Dawson Walsh TM Moseley Oilers Opponents RUSHING Willis LG Willis LG RObinson LG Robinson TM Robinson LG Robinson TM Pastorini Rodgers	TD 0 4 3 3 2 2 2 2 2 1 1 1 0 18	17 81 0 0 3 3 3 0 2 2 0 0 0 0 0 7	47 99 PA 0 4 0 0 0 2 2 1 1 1 0 0 112 No 134 92 107 86 38 71	4673 RT 0 0 0 0 0 0 0 0 0 0 0 0 0 0 0 0 0 0 0	2/2 17/18 39/40 2/2 4.1 5.4 2.9	1/2 13/21 33/40 Lg 43 30t 30t 177 14	164 380 S TF 0 51 0 22 0 18 0 12 0 12 0 12 0 6 0 6 0 5 0 164 1 380 TD	
Opponents SCORING S. Butler Burrough Robinson LG Robinson TM Pastorini Rodgers Willis LG Willis TM Beirne Dawson Walsh TM Moseley Oilers Opponents RUSHING Willis LG Willis TM Robinson LG Robinson LG Robinson TM Pastorini Rodgers Granger	TD 0 4 3 3 2 2 2 2 2 1 1 1 0 18	17 81 0 0 3 3 3 0 2 2 0 0 0 0 0 7	47 99 PA 0 4 0 0 0 2 0 0 0 0 12 1 1 0 0 134 92 107 86 38	4673 RT 0 0 0 0 0 0 0 0 0 0 0 0 0 0 0 0 0 0 0	2/2 17/18 39/40 Avg 3.4 3.6 4.1 5.4 2.9 4.2	1/2 13/21 33/40 Lg 43 43 30t 30t 17 14 14	164 380 S TF 0 51 0 12 0 18 0 12 0 12 0 12 0 6 0 6 0 6 0 7 10 10 10 10 10 10 10 10 10 10 10 10 10	
Opponents SCORING S. Butler Burrough Robinson LG Robinson TM Joiner TM Pastorini Rodgers Willis TM Beirne Dawson Walsh TM Moseley Oilers Opponents RUSHING Willis LG Willis LG RObinson LG Robinson TM Robinson LG Robinson TM Pastorini Rodgers	TD 0 4 3 3 2 2 2 2 2 1 1 1 0 18	17 81 0 0 3 3 3 0 2 2 0 0 0 0 0 7	47 99 PA 0 4 4 0 0 0 2 2 0 0 0 10 12 134 9 92 107 866 388 71 7 42	4673 RT 0 0 0 0 0 0 0 0 0 0 0 0 0 0 0 0 0 0 0	2/2 17/18 39/40 Avg 3.4 3.6 4.2 4.1 5.4 2.9 4.0	1/2 13/21 33/40 Lg 43 30t 30t 17 14 14 18	164 380 S TF 0 51 0 22 0 18 0 12 0 12 0 12 0 12 0 12 0 16 1 380 TD 0 0 0 0 0 0 0 0 0 0 0 0 0 0 0 0 0 0	
Opponents SCORING S. Butler Burrough Robinson LG Robinson TM Joiner TM Pastorini Rodgers Willis LG Willis TM Beirne Dawson Walsh TM Moseley Oilers Opponents RUSHING Willis TM Robinson TM Pastorini Rodgers Granger R. Holmes Walsh TM	TD 0 4 3 3 2 2 2 2 2 1 1 1 0 18	17 81 0 0 3 3 3 0 2 2 0 0 0 0 0 7	47 99 PA 0 4 0 0 0 2 2 0 0 0 10 10 11 134 92 107 86 38 71 42 43 8	4673 RT 0 0 0 0 0 0 0 0 1 5 Yds 4611 334 449 355 205 204 175 172 36	2/2 17/18 39/40 3.4 3.6 4.2 4.1 5.4 4.2 9 4.2 4.2	1/2 13/21 33/40 43 30t 30t 14 14 18 18	164 380 S TF 0 51 0 22 0 18 0 12 0 12 0 12 0 6 0 6 0 6 0 7 10 0 7	
Opponents SCORING S. Butler Burrough Robinson LG Robinson TM Joiner TM Pastorini Rodgers Willis LG Willis TM Beirne Dawson Walsh TM Moseley Oilers Opponents RUSHING Willis TM Robinson LG Robinson TM Pastorini Rodgers Granger R. Holmes	TD 0 4 3 3 2 2 2 2 2 1 1 1 0 18	17 81 0 0 3 3 3 0 2 2 0 0 0 0 0 7	47 99 PA 0 4 4 0 0 0 2 2 0 0 0 10 12 No 134 92 107 86 38 71 42 43	4673 RT 0 0 0 0 0 0 0 0 0 0 0 0 0 0 1 1 5 5 Yds 461 3344 4499 355 205 204 175 172	2/2 17/18 39/40 Avg 3.4 3.6 4.2 4.1 5.4 2.9 4.0	1/2 13/21 33/40 Lg 43 43 30t 17 14 18 18 14	164 380 S TF 0 51 0 12 0 18 0 12 0 12 0 12 0 6 0 6 0 6 0 7 10 10 10 10 10 10 10 10 10 10 10 10 10	
Opponents SCORING S. Butler Burrough Robinson LG Robinson TM Joiner TM Pastorini Rodgers Willis LG Willis TM Beirne Dawson Walsh TM Moseley Oilers Opponents RUSHING Willis TM Robinson LG Robinson LG Robinson LG Robinson LG Robinson LG Rodgers Granger R. Holmes Walsh TM A. Johnson Joiner TM	TD 0 4 3 3 2 2 2 2 2 1 1 1 0 18	17 81 0 0 3 3 3 0 2 2 0 0 0 0 0 7	47 99 PA 0 4 0 0 0 2 2 2 1 1 0 0 10 12 104 86 38 71 42 43 8 8 11 2	4673 RT 0 0 0 0 0 0 0 0 0 0 0 0 0 0 0 0 0 0 0	2/2 17/18 39/40 Avg 3.4 3.6 4.1 5.4 2.9 4.0 4.5 1.5 6.0	1/2 13/21 33/40 Lg 43 43 30t 17 14 18 14 7	164 380 S TF 0 51 0 22 0 18 0 12 0 12 0 12 0 12 0 16 1 380 TD 0 0 0 0 0 0 0 0 0	
Opponents SCORING S. Butler Burrough Robinson LG Robinson TM Joiner TM Pastorini Rodgers Willis LG Willis TM Beirne Dawson Walsh TM Moseley Oilers Opponents RUSHING Willis TM Robinson LG Robinson	TD 0 4 3 3 2 2 2 2 2 1 1 1 0 18	17 81 0 0 3 3 3 0 2 2 0 0 0 0 0 7	PA 0 0 4 0 0 0 0 0 0 0 0 0 0 0 0 0 0 0 0	4673 RT 0 0 0 0 0 0 0 0 0 0 0 0 0 0 0 0 0 0 0	2/2 17/18 39/40 2/2 17/18 3.4 3.6 4.2 4.1 5.4 4.2 9 4.2 9 4.2 9 6.0 9.0	1/2 13/21 33/40 Lg 43 30t 30t 17 14 14 18 14 7 9	164 380 S TF 0 51 0 12 0 18 0 12 0 12 0 12 0 6 0 6 0 6 0 7 10 0 7	
Opponents SCORING S. Butler Burrough Robinson LG Robinson TM Joiner TM Pastorini Rodgers Willis LG Willis TM Beirne Dawson Walsh TM Moseley Oilers Opponents RUSHING Willis TM Robinson LG Robinson LG Robinson LG Robinson LG Robinson LG Rodgers Granger R. Holmes Walsh TM A. Johnson Joiner TM	TD 0 4 3 3 2 2 2 2 2 1 1 1 0 18	17 81 0 0 3 3 3 0 2 2 0 0 0 0 0 7	47 99 PA 0 4 0 0 0 2 2 2 1 1 0 0 10 12 104 86 38 71 42 43 8 8 11 2	4673 RT 0 0 0 0 0 0 0 0 0 0 0 0 0 0 0 0 0 0 0	2/2 17/18 39/40 Avg 3.4 3.6 4.1 5.4 2.9 4.0 4.5 1.5 6.0	1/2 13/21 33/40 Lg 43 43 30t 30t 17 14 18 14 17 9 9	164 380 S TF 0 51 0 22 0 18 0 12 0 12 0 12 0 6 0 6 0 5 0 164 1 380	
Opponents SCORING S. Butler Burrough Robinson LG Robinson TM Joiner TM Pastorini Rodgers Willis TM Beirne Dawson Walsh TM Moseley Oilers Opponents RUSHING Willis TM Pastorini Rodgers RUSHING Willis TM Robinson LG Robinson LG Robinson TM Pastorini Rodgers Granger R. Holmes Walsh TM A. Johnson Joiner TM Baker Nix	TD 0 4 3 3 2 2 2 2 2 1 1 1 0 18	17 81 0 0 3 3 3 0 2 2 0 0 0 0 0 7	PA 0 0 4 0 0 0 2 0 0 0 0 12 1 1 1 0 0 10 12 No 134 42 43 8 11 2 1 1 3	466 73 RT 0 0 0 0 0 0 0 0 0 0 0 0 0 0 0 0 0 0	2/2 17/18 39/40 Avg 3.4 3.6 4.1 5.4 2.9 4.0 4.5 1.2 6.0 9.0 9.1 0	1/2 13/21 33/40 Lg 43 43 30t 17 14 18 14 7 7 9 9 5 5	164 380 S TF 0 51 0 22 0 18 0 12 0 12 0 12 0 12 0 16 1 380 TD 0 0 0 0 0 0 0 7	
Opponents SCORING S. Butler Burrough Robinson LG Robinson TM Pastorini Rodgers Willis LG Willis TM Beirne Dawson Walsh TM Moseley Oilers Opponents RUSHING Willis TM Robinson LG Robinson TM Pastorini Robinson LG Robinson TM Pastorini Rodgers Granger R. Holmes Walsh TM A. Johnson Joiner TM Baker Nix Oilers	TD 0 4 3 3 2 2 2 2 2 1 1 1 0 18	17 81 0 0 3 3 3 0 2 2 0 0 0 0 0 7	PA 0 0 4 0 0 0 2 2 2 1 1 1 0 0 112 No 1134 92 2 1 134 43 8 8 11 2 1 1 3 3 397	4673 RT 0 0 0 0 0 0 0 0 0 0 0 0 0 0 0 0 0 0 0	2/2 17/18 39/40 Avg 3.4 3.6 4.1 5.4 2.9 4.0 4.5 6.0 9.0 1.0 3.8	1/2 13/21 33/40 Lg 43 30t 17 14 18 14 7 7 9 9 5 5	164 380 S TF 0 51 0 22 0 18 0 12 0 12 0 12 0 12 0 16 1 380 TD 0 0 0 0 0 0 0 7	
Opponents SCORING S. Butler Burrough Robinson LG Robinson TM Pastorini Rodgers Willis LG Willis TM Beirne Dawson Walsh TM Moseley Oilers Opponents RUSHING Willis TM Robinson LG Robinson TM Pastorini Robinson LG Robinson TM Pastorini Rodgers Granger R. Holmes Walsh TM A. Johnson Joiner TM Baker Nix Oilers	TD 0 4 3 3 2 2 2 2 2 1 1 1 0 18	177 81 0 0 0 3 3 3 0 0 2 2 0 0 0 0 0 0 7 7 23	PA 0 0 4 0 0 0 0 0 0 0 0 0 0 0 0 0 0 0 0	4673 RT 0 0 0 0 0 0 0 0 1 5 Yds 4611 3344 449 3555 2055 172 204 175 175 175 122 9 3 1518 2591	2/2 17/18 339/40 Avg 3.4 3.6 4.2 4.1 5.4 2.9 4.2 4.0 0.0 9.0 9.0 9.0 9.0 9.0 9.0 9.0 9.0 9	1/2 13/21 33/40 Lg 43 43 30t 30t 17 14 18 14 7 9 9 5 43 66t	164 380 S TF 0 51 0 22 0 18 0 12 0 12 0 12 0 6 0 6 0 6 0 5 1 380 TD 0 0 0 0 0 0 0 0 0 7 23	
Opponents SCORING S. Butler Burrough Robinson LG Robinson TM Pastorini Rodgers Willis LG Willis TM Beirne Dawson Walsh TM Moseley Oilers Opponents RUSHING Willis TM Robinson LG Robinson TM Pastorini Rodgers Walsh TM Asders Granger R. Holmes Walsh TM A. Johnson Joiner TM Baker Nix Oilers Opponents PASSING Pastorini	TD 0 4 3 3 2 2 2 2 2 1 1 1 0 18	177 81	PA 0 0 4 0 0 0 0 0 0 0 0 0 0 0 0 0 0 0 0	4673 RT 0 0 0 0 0 0 0 0 1 5 Yds 461 334 449 355 205 172 36 13 12 9 3 1518 2591	2/2 17/18 39/40 Avg 3.4 3.6 4.1 5.4 2.9 4.0 4.5 1.0 9.0 9.0 1.0 9.0 1.0 4.2 4.2 4.2 4.3 4.4 4.5 4.5 4.5 4.5 4.6 4.6 4.6 4.6 4.6 4.6 4.6 4.6 4.6 4.6	1/2 13/21 33/40 Lg 43 43 30t 17 14 18 14 7 7 9 9 5 43 66t	164 380 S TF 0 51 0 22 0 18 0 12 0 12 0 12 0 6 0 6 0 7 10 0 7 23	1
Opponents SCORING S. Butler Burrough Robinson LG Robinson TM Joiner TM Pastorini Rodgers Willis TM Beirne Dawson Walsh TM Moseley Oilers Opponents RUSHING Willis TM Robinson LG Robinson LG Robinson TM Pastorini Rodgers Granger R. Holmes Walsh TM A. Johnson Joiner TM Baker Nix Oilers Opponents	TD 0 4 3 3 2 2 2 2 2 1 1 1 0 18	177 81 0 0 0 3 3 3 0 0 2 2 0 0 0 0 0 0 7 7 23	PA 0 0 4 0 0 0 0 0 0 0 0 0 0 0 0 0 0 0 0	4673 RT 0 0 0 0 0 0 0 0 1 5 Yds 4611 3344 449 3555 2055 172 204 175 175 175 122 9 3 1518 2591	2/2 17/18 339/40 Avg 3.4 3.6 4.2 4.1 5.4 2.9 4.2 4.0 0.0 9.0 9.0 9.0 9.0 9.0 9.0 9.0 9.0 9	1/2 13/21 13/21 33/40 Lg 43 30t 30t 177 14 18 14 7 9 9 5 43 66t	164 380 S TF 0 51 0 22 0 18 0 12 0 12 0 12 0 6 0 6 0 6 0 5 1 380 TD 0 0 0 0 0 0 0 0 0 7 23	

-13 REGULAR	SEAS	ON,	0-0 F	PLAY	DFFS)	• 4T
RECEIVING		No	Yds	Avg	Lg	TD
Willis LG		45	297	6.6	27	2
Willis TM		36	251	7.0	27	2
Smith G		30	316	10.5	25	0
Smith TM		20	218	10.9	24	0
Burrough		26	521	20.0	80t	4
Reed		19	251	13.2	29	0
Joiner TM		16	306	19.1	82t	2
Granger		15	74	4.9	20	0
Robinson LG		14	112	8.0	24	0
Robinson TM		14	112	8.0	24	0
Beirne		7	95	13.6	19	1
Dawson		6	78	13.0	20	1
Rodgers		6	61	10.2	15	0
R. Holmes		6	32	5.3	13	0
A. Johnson		6	24	4.0	16	0
Walsh TM		4	22	5.5	16	0
Oilers		181	2045	11.3	82t	10
Opponents		174	2315	13.3	68t	12
INTERCEPTIONS	S	No	Yds	Avg	Lg	TD
Atkins		2	37	18.5	34	0
Charles		2	6	3.0	6	0
B. Johnson		1	34	34.0	34	0
Alexander		1	16	16.0	16	0
Oilers		6	93	15.5	34	0
Opponents		23	319	13.9	63t	3
PUNTING No						Lg B
Pastorini 82		41.2				63 1
	3 105					47 0
Oilers 85						63 1
Opponents 6	1 2569	42.1	36.8	8	0	60 2
PUNT RETURNS		FC	Yds	Avg	Lg	TD
Houston	25	7	148	5.9	33	0
Moore	7	2	15	2.1	19	0
A. Johnson	2	1 10	0	0.0	0	0
Oilers Opponents	34 31	27	163 299	4.8 9.6	33 85t	0 1
				0.0		
KICKOFF RETU	RNS	No	Yds	Avg	Lg	TD
Rodgers		17	335	19.7	32	0
B. Johnson		13	230	17.7	29	0
Jolley		11	267	24.3	43	0
A. Johnson		7	154	22.0	28	0
Cole TM		2	41	20.5	21	0
R. Holmes		2	39	19.5	21	0
Granger		1	5	5.0	5	0
Moore		1	22	22.0	22	0
Oilers Opponents		54 28	1093 547	20.2 19.5	43 78	0
FIELD GOALS		1-19 3/3	20-29 3/5	30-39 3/4	40-49	50+ 0/1
S. Butler		3/3 0/0	3/5 1/1	0/0	3/6 0/1	
Moseley Oilers		3/3	4/6	3/4	3/7	0/0 0/1
Opponents		8/8	8/9	11/13	4/8	2/2
S. Butler: () () (12 () (43N, 38G) (36 (27G)						

SACKS

records not available

Oilers 24.0, Opponents 45.0

TACKLES (Solo-Assists-Total)

records not available

PASSING	Att	Cmp	Pct	Yards	Yds/Att	TD	Int	Lg	Sk/Yds	Rating
Pastorini	299	144	48.2	1711	5.72	7	12	82t	37/310	57.1
Nix	63	33	52.4	287	4.56	3	6	19	6/45	41.0
Baker	10	4	40.0	47	4.70	0	4	18	2/17	15.4
Willis LG	4	1	25.0	16	4.00	0	1	16	0/0	4.2
Willis TM	3	0	0.0	0	0.00	0	1	0	0/0	0.0
Oilers	375	181	48.3	2045	5.45	10	23	82t	45/372	48.4
Opponents	324	174	53.7	2315	7.15	12	6	68t	24/172	81.2

USUAL STARTING LINEUP

OFFENSE

WR Charlie Joiner (18)
Dave Smith (87)
LT Tom Funchess (66)
LG Tom Regner (60)
C Calvin Hunt (51)
RG Ron Saul (64)
RT Levert Carr (63)
TE Alvin Reed (89)

 TE
 Alvin Reed (89)

 WR
 Ken Burrough (00)

 QB
 Dan Pastorini (7)

 RB
 Paul Robinson (18)

 FB
 Fred Willis (44)

 Hoyle Granger (30)

DEFENSE

Pat Holmes (79) LE LT Mike Tilleman (78) RT Leo Brooks (73) RE Elvin Bethea (65) Floyd Rice (85) LLB MLB Ron Pritchard (58) Garland Boyette (52) RLB Phil Croyle (59) George Webster (90) LCB Willie Alexander (19) RCB Benny Johnson (33) Ken Houston (29) John Charles (25) SS FS

SPECIALISTS

K Skip Butler (2) P Dan Pastorini (7)

Pro Bowl

GM: John Breen; Head Coach: Bill Peterson

Asst. Coaches: Don Breaux (off. backs), Dan Henning (QB/ WR), King Hill (special assignments), Joe Madro (OL), Larry Peccatiello (LB), Jackie Simpson (DB), Jerry Smith (DL)

AMERICAN FOOTBALL CONFERENCE STANDINGS AFC EAST Pct 1.000 Miami 14 0 0 N.Y. Jets 0 .500 Baltimore 5 9 0 .357 Buffalo .321 New England .214 AFC CENTRAL W Pct Pittsburgh Ω 786 11 3 Cleveland 10 0 .714 Cincinnati .571 Houston 13 0 .071 AFC WEST w Pct L Oakland 10 .750

NATIONAL FOOTBALL CONFERENCE STANDINGS

9

5

0

0

.571

357

.321

VV	L		PCt
11	3	0	.786
10	4	0	.714
8	6	0	.571
4	9	1	.321
2	11	1	.179
W	L	Т	Pct
10	4	0	.714
8	5	1	.607
7	7	0	.500
4	9	1	.321
W	L	Т	Pct
8	5	1	.607
7	7	0	.500
6	7	1	.464
2	11	1	.179
	10 8 4 2 W 10 8 7 4 W 8 7	111 3 100 4 8 6 4 9 2 111 W L 100 4 8 5 7 7 7 4 9 W L 8 5 7 7 7 6 7	11 3 0 10 4 0 8 6 0 4 9 1 2 11 1 W L T 10 4 0 8 5 1 7 7 0 4 9 1 W L T 8 5 1 7 7 0 6 7 1

* Wild Card for Playoffs

Kansas City

San Diego

Denver

NEC EAST

1971 SEASON (4-9-1 REGULAR SEASON, 0-0 PLAYOFFS) - 3RD PLACE AFC CENTRAL

,																
DATE		ONEN		SCO		W/L		ATT	RECEIVING			No	Yds	Avg	Lg	TD
Sep. 19		eveland			-31	L		,387	Beirne			38	550	14.5	40	1
Sep. 26		SAS CI			-20	L		,498	Joiner			31	681	22.0	70t	7
Oct. 3		ORLE			3-13	T		,966	Reed			25	408	16.3	36	1
Oct. 10		ashingt	on		3-22	L		,041	Burrough			25	370	14.8	62t	1
Oct. 17	DETI				'-31	L		,885	Campbell	_		20	179	9.0	24	0
Oct. 24		tsburg			-23	L		,872	R. Holmes Lo			19	154	8.1	22	0
Oct. 31		INNAT			0-6	W		,947	R. Holmes TI	M		17	138	8.1	22	0
Nov. 7		w Eng	land		-28	L		,155	Post LG			9	112	12.4	28	1
Nov. 14		akland			-41	L		,705	Post TM			5	66	13.2	28	0
Nov. 21		ncinnat			3-28	L		,390	Dawkins TM			9	53	5.9	13	0
Nov. 28		/ELAN			-37	L		,921	Frazier TM			8	113	14.1	33	0
Dec. 5		SBURG	ЭH		9-3	W		,778	Walsh			6	36	6.0	16	1
Dec. 12	at Bu				-14	W		,107	Sledge			6	32	5.3	10	1
Dec. 19	SAN	DIEGO)	49	-33	W	35	,959	Richardson			4	17	4.3	9	0
									Oilers			194	2643	13.6	70t	12
					TITANS		-	OPP	Opponents			180	2416	13.4	64	11
Total First D					201			237								
Rushing					62			117	INTERCEPT	IONS		No	Yds	Avg	Lg	TD
Passing					117			97	Houston			9	220	24.4	48t	4
Penalty					22			23	Charles			5	94	18.8	51	0
3rd Dow					52/177			/194	Alexander			4	74	18.5	36	0
3rd Dow					29.4			33.5	Moore			3	29	9.7	26	0
4th Dow		de/Att			2/4			2/4	Atkins			1	25	25.0	25t	1
4th Dow					50.0			50.0	Brooks			11	14	14.0	14	0
Possession					30:00			0:00	Oilers			23	456	19.8	51	5
Total Net Ya					3515			3795	Opponents			37	505	13.6	59t	3
Avg. Per		е			251.1		2	71.1								
Total Pla					815			880	PUNTING	No	Yds	Avç			In Lg	
Avg. Per					4.3			4.3	Pastorini	75	3044	40.6			0 62	
Net Yards R					1106			1723	Oilers	75	3044	40.6			0 62	
Avg. Per		е			79.0		1	23.1	Opponents	76	3210	42.2	2 37.0	10	0 63	3 0
Total Ru					361			489								_
Net Yards Pa					2409			2072	PUNT RETU	RNS	No	FC	Yds	Avg	Lg	TD
Avg. Per					172.1			48.0	Houston		16	4	91	5.7	15	0
Sacked/		Lost			31/234			/344	Cole		14	15	107	7.6	31	0
Gross Y	ards				2643		2	2416	Rice		2	0	0	0.0	0	0
Att./Com	np.			4	123/194		354	/180	Moore		0	1	0			0
Complet	tion Po	ct.			45.9			50.8	Richardson		0	1	0			0
Had Inte	ercepte	ed			37			23	Oilers		32	21	198	6.2	31	0
Punts/Avera	age				75/40.6		76/	42.2	Opponents		39	12	304	7.8	34	0
Net Punting	Avg.				75/34.9		76/	37.0								
Penalties/Ya	ards				91/856		75	/916	KICKOFF RE	TURN	NS	No	Yds	Avg	Lg	TD
Fumbles/Ba	II Los	t			24/14		3	1/14	Cole			32	834	26.1	45	0
Touchdown	s				29			37	R. Holmes Lo	3		12	300	25.0	41	0
Rushing	1				10			22	R. Holmes TI	M		5	129	25.8	29	0
Passing					12			11	Moore			10	214	21.4	28	0
Returns					7			4	Burrough			8	157	19.6	30	0
									Post LG			5	116	23.2	37	0
BY PERIOD	S	1	2	3	4	ОТ	1	PTS	Bergey LG			1	15	15.0	15	0
Oilers		29	72	64	86	0	1	251	Joiner			1	25	25.0	25	0
Opponents		78	110	44	98	0	1	330	Rice			1	0	0.0	0	0
- - - - - - - - - -						-			Richardson			1	26	26.0	26	0
SCORING	TD	RU	PA	RT	PAT	FG	S	TP	Walsh			1	24	24.0	24	ō
Moseley	0	0	0		25/27	16/26	0	73	Oilers			59	1409	23.9	45	0
Joiner	7	0	7	0			0	42	Opponents			41	862	21.0	71	0
Houston	5	Ō	0	5			0	30								
R. Holmes T		4	0	Ō			0	24	FIELD GOAL	S		1-19	20-29	30-39	40-49	50 +
Pastorini	3	3	ō	Ō			0	18	Moseley			0/0	8/9	2/4	6/10	0/3
Dawkins TM		2	0	0			0	12	Beck			1/1	0/0	0/1	0/0	0/0
Atkins	1	0	0	1			0	6	Oilers			1/1	8/9	2/5	6/10	0/3
Beirne	1	0	1	Ö			0	6	Opponents			9/9	4/7	6/9	4/8	1/2
Boyette	1	0	0	1			0	6	Орроненка			0,0	٠,,,	0,0	470	.,_
Burrough	1	0	1	Ö			0	6	Moseley: () () (60N	l. 22G 4	14G) (F	54N. 420	G. 25G)	(27N) (47	В.
Campbell	1	1	0	0			0	6	24G) (47N, 4							
Post LG	1	0	1	0			0	6	48N, 25G, 37						(270) (44)	,
Reed	1	0	1	0			0	6	Beck: (37N)							
Sledge	1	0	1	0			0	6	Opponents:						14G 37G))
Walsh	1	0	1	0			0	6	(33N, 47N, 1							
Beck	0	0	0	0	1/2	1/2	0	4	12G) (27N, 3							
Oilers	29	10	12		26/29	17/28	0	251	35G,39G) (1						,,,,,,,,,,,,,,,,,,,,,,,,,,,,,,,,,,,,,,,	,
Opponents	37	22	11		36/37	24/35	Ö	330	000,000) (10) ()	(420, 0	50, 20	O)			
	٠.			-		•	-		SACKS							
RUSHING			No	Yds	Avg	Lg		TD	records not a	vailah	le					
R. Holmes L	G		112	323				4	Oilers 37.0,			1.0				
R. Holmes T			91	288				4	"							
Campbell			96	259				1	TACKLES (S	olo-A	ssists-	Total)				
Pastorini			26	140				3	records not a			,				
Dawkins TM			42	135				2			-					
Walsh			38	129				0								
Post LG			40	86				0								
Post TM			22	42				0								
Sledge			24	74		19		0								
Richardson			17	33				0								
Dickey			17	4				0								
			2	2				0								
Hopkins																
C. Johnson			2 361	0 1106		0 31		10								
Oilers																
Opponents			489	1723	3.5	30t		22	1							
PASSING		Att		Cmp	Pct	Ya	ırds	Yd	s/Att TE)	Int		Lg	Sk/Yds	Ratin	g
Pastorini		270		127	47.0		702		6.30		21		62t	20/152		
C. Johnson		94		46	48.9		592		6.30		7		70t	8/61		
Dickey		57		19	33.3		315		5.53		9		42	3/21		
Campbell		2		2	100.0		34		7.00		0		20t	0/0		
Oilers									4							
Ollers		423		194	45.9) 2	643		6.25 12	2	37		70t	31/234	39.	.3
				194 180	45.9 50.8		643 416						70t 64	31/234 37/344		
Opponents		423 354		194 180	50.8		643 416				37 23			31/234 37/344		

USUAL STARTING LINEUP OFFENSE Jim Beirne (81) WR Gene Ferguson (74) LT Bob Young (56) Walt Suggs (76) Jerry Sturm (62) С RG Elbert Drungo (75) Sam Walton (77) ΤE Alvin Reed (89) Willie Frazier (83) WR Charlie Joiner (18) QB Dan Pastorini (7) Charley Johnson (12) Woody Campbell (35) Robert Holmes (39) RB Joe Dawkins (34) DEFENSE Pat Holmes (79) LT RT Mike Tilleman (78) Ron Billingsley (82) Elvin Bethea (65) LLB George Webster (90) Garland Boyette (52) Ron Pritchard (58) MLB RLB Zeke Moore (22) Willie Alexander (19) Benny Johnson (33) **Ken Houston (29)** RCB SS John Charles (25) **SPECIALISTS** Mark Moseley (11) Dan Pastorini (7)

GM: John Breen; Head Coach: Ed Hughes Asst. Coaches: George Dickson (LB/ST), Burnie Miller (DB), Fran Polsfoot (WR), Walt Schlinkman (off. backs), Walt Yowarsky (DL), Ernie Zwahlen (OL)

AMERICAN FOOTBALL CONFERENCE STANDINGS

Pro Bowl

FC EAST	W	L	Т	Pct
Miami	10	3	1	.769
* Baltimore	10	4	0	.714
New England	6	8	0	.429
N.Y. Jets	6	8	0	.429
Buffalo	1	13	0	.071
FC CENTRAL	W	L	Т	Pct
Cleveland	9	5	0	.643
Pittsburgh	6	8	0	.429
Houston	4	9	1	.308
Cincinnati	4	10	0	.286
FC WEST	W	L	Т	Pct
Kansas City	10	3	1	.769
Oakland	8	4	2	.667
San Diego	6	8	0	.429
Denver	4	9	1	.308
NATIONAL FOOT				
NATIONAL FOOT		ONFERE	NCE ST	ANDING
FC EAST	w	L	т	Pct
FC EAST Dallas	W 11	L 3	T 0	Pct .786
FC EAST Dallas * Washington	W 11 9	L 3 4	T 0 1	Pct .786 .692
FC EAST Dallas * Washington Philadelphia	W 11 9 6	L 3 4 7	T 0 1	Pct .786 .692 .462
FC EAST Dallas * Washington Philadelphia St. Louis	W 11 9 6 4	L 3 4 7 9	T 0 1 1	Pct .786 .692 .462 .308
FC EAST Dallas * Washington Philadelphia St. Louis N.Y. Giants	W 11 9 6 4	L 3 4 7 9	T 0 1 1 1 0	Pct .786 .692 .462 .308 .286
FC EAST Dallas * Washington Philadelphia St. Louis N.Y. Giants FC CENTRAL	W 11 9 6 4 4 W	L 3 4 7 9 10 L	T 0 1 1 1 0 T	Pct .786 .692 .462 .308 .286 Pct
FC EAST Dallas * Washington Philadelphia St. Louis N.Y. Giants FC CENTRAL Minnesota	W 11 9 6 4 4 W	L 3 4 7 9 10 L 3	T 0 1 1 1 0 T 0	Pct .786 .692 .462 .308 .286 Pct .786
* Washington Philadelphia St. Louis N.Y. Giants IFC CENTRAL Minnesota Detroit	W 11 9 6 4 W 11 7	L 3 4 7 9 10 L 3 6	T 0 1 1 1 0 T 0 1	Pct .786 .692 .462 .308 .286 Pct .786 .538
FC EAST Dallas * Washington Philadelphia St. Louis N.Y. Giants FC CENTRAL Minnesota Detroit Chicago	W 11 9 6 4 W 11 7 6	L 3 4 7 9 10 L 3 6	T 0 1 1 0 T 0 1 0	Pct .786 .692 .462 .308 .286 Pct .786 .538 .429
FC EAST Dallas * Washington Philadelphia St. Louis N.Y. Giants FC CENTRAL Minnesota Detroit Chicago Green Bay	W 11 9 6 4 W 11 7 6 4	L 3 4 7 9 10 L 3 6 8	T 0 1 1 0 T 0 1 0 2	Pct .786 .692 .462 .308 .286 Pct .786 .538 .429
FC EAST Dallas * Washington Philadelphia St. Louis N.Y. Giants FC CENTRAL Minnesota Detroit Chicago Green Bay FC WEST	W 11 9 6 4 W 11 7 6 4 W	L 3 4 7 9 10 L 3 6 8 8 L	T 0 1 1 1 0 T 0 1 0 2 T	Pct .786 .692 .462 .308 .286 Pct .786 .538 .429
FC EAST Dallas * Washington Philadelphia St. Louis N.Y. Giants FC CENTRAL Minnesota Detroit Chicago Green Bay FC WEST San Francisco	W 11 9 6 4 W 11 7 6 4 W 9	L 3 4 7 9 10 L 3 6 8 8 L 5	T 0 1 1 1 0 T 0 1 0 2 T 0	Pct .786 .692 .462 .308 .286 Pct .786 .538 .429 .333 Pct
FC EAST Dallas * Washington Philadelphia St. Louis N.Y. Giants FC CENTRAL Minnesota Detroit Chicago Green Bay FC WEST San Francisco Los Angeles	W 11 9 6 4 W 11 7 6 4 W 9 8	L 3 4 7 9 10 L 3 6 8 L 5 5	T 0 1 1 0 T 0 1 0 2 T 0 1	Pct .786 .692 .462 .308 .286 Pct .786 .538 .429 .333 Pct .643
FC EAST Dallas * Washington Philadelphia St. Louis N.Y. Giants FC CENTRAL Minnesota Detroit Chicago Green Bay FC WEST San Francisco	W 11 9 6 4 W 11 7 6 4 W 9	L 3 4 7 9 10 L 3 6 8 8 L 5	T 0 1 1 1 0 T 0 1 0 2 T 0	Pct .786 .692 .462 .308 .286 Pct .786 .538 .429 .333 Pct

1970 SEASON (3-10-1 REGULAR SEASON, 0-0 PLAYOFFS) - 4TH PLACE AFC CENTRAL

DATE	OPPONEN	т .	sco	DE	W/L	ATT	RECEIVING		No	Yds	Avg	Lg	TD
Sep. 20	at Pittsburg			9-7	W	45,538	Reed		47	604	12.9	34	2
Sep. 27	MIAMI			-20	Ĺ	39,840	LeVias		41	529	12.9	63t	5
Oct. 4	at Cincinna	ti	20	-13	W	55,094	Richardson		34	381	11.2	67	1
Oct. 11	BALTIMOR			-24	L	48,050	Joiner		28	416	14.9	87t	3
Oct. 18	PITTSBUR			3-7	L	42,799	Haik		17	190	11.2	35	0
Oct. 25	at San Dieg	10		-31	T	41,427	Beirne		16	216	13.5	25	1
Nov. 1 Nov. 8	at St. Louis at Kansas (`i+.,		-44 -24	L L	47,911 49,810	Dawkins Campbell		15 15	94 78	6.3 5.2	17 10	0
Nov. 8 Nov. 15	SAN FRAN			-30	L	43,040	Hopkins		14	142	10.1	43	0
Nov. 22	at Clevelan			-28	Ĺ	74,723	Granger		11	118	10.7	22	0
Nov. 29	DENVER			-21	w	35,733	Oilers		238	2768	11.6	87t	12
Dec. 7	CLEVELAN	ID	10	-21	L	50,582	Opponents		164	2851	17.4	80t	25
Dec. 13	CINCINNA	П	20	-30	L	34,435							
Dec. 20	at Dallas		10	-52	L	50,504	INTERCEPTI	ONS	No	Yds	Avg	Lg	TD
			_				Moore		6	85	14.2	32	0
Total Floor D			T	TITANS		OPP	Houston		3	32	10.7	9	0
Total First D Rushing				232 88		227 85	Peacock Mitchell		3 2	24 35	8.0 17.5	12 35	0
Passing				126		115	Pritchard		2	35 28	14.0	35 17	0
Penalty				18		27	Boyette		1	18	18.0	18	0
	n: Made/Att			91/225		78/200	Atkins		1	7	7.0	7	Ö
3rd Dow				40.4		39.0	Domres		0	13		13	0
4th Dow	n: Made/Att			2/6		2/3	Oilers		18	242	13.4	35	0
4th Dow				33.3		66.7	Opponents		23	334	14.5	45t	2
Possession				38:34		17:09							
Total Net Ya				4062		4398	PUNTING	No Yds				In L	
Avg. Per				290.1		314.1	Jones	84 3559				0 7	
Total Pla Avg. Per				922 4.4		840 5.2	Oilers Opponents	84 3559 77 3419				0 7	
Net Yards R				1556		5.2 1793	Opponents	11 341	J 44.	- 39.3	. 0	0 /	. 0
Avg. Per				111.1		128.1	PUNT RETUR	RNS No	FC	Yds	Avg	Lg	TD
Total Ru				419		466	LeVias	25	8	213	8.5	33	0
Net Yards Pa				2506		2605	Richardson	10	7	30	3.0	11	0
Avg. Per	r Game			179.0		186.1	Houston	4	1	13	3.3	6	0
	Yards Lost			33/262		30/246	Beirne	1	0	1	1.0	1	0
Gross Ya				2768		2851	Dawkins	1	0	0	0.0	0	0
Att./Com			4	70/238		344/164	Oilers	41	16	257	6.3	33	0
Complet				50.6		47.7	Opponents	52	16	441	8.5	38	0
Had Inte Punts/Avera				23 84/42.4		18 77/44.4	KICKOFF RE	THOMS	No	Yds	Avg	Lg	TD
Net Punting				84/35.7		77/39.5	LeVias	TORNS	26	598	23.0	37	0
Penalties/Ya				78/833		76/833	B. Johnson		15	320	21.3	40	0
Fumbles/Ba				26/15		22/8	Moore		7	190	27.1	45	Ö
Touchdowns	s			23		44	Davis		2	0	0.0	0	0
Rushing	I			10		16	Drungo		1	25	25.0	25	0
Passing				12		25	Granger		1	0	0.0	0	0
Returns				1		3	Hopkins		1	20	20.0	20	0
Returns		2	2	1	0.7	3	Hopkins Lewis		1 1	20 15	15.0	15	0
Returns BY PERIODS	S 1	2	3	1 4		3 PTS	Hopkins Lewis Reed		1 1 1	20 15 0	15.0 0.0	15 0	0 0 0
Returns BY PERIODS Oilers	S 1 49	57	50	1 4 61	0	3 PTS 217	Hopkins Lewis Reed Oilers		1 1 1 55	20 15 0 1168	15.0 0.0 21.2	15 0 45	0 0 0
Returns BY PERIODS	S 1			1 4	0	3 PTS 217	Hopkins Lewis Reed		1 1 1	20 15 0	15.0 0.0	15 0	0 0 0
Returns BY PERIODS Oilers	S 1 49	57	50 89	1 4 61	0	3 PTS 217	Hopkins Lewis Reed Oilers	s	1 1 1 55	20 15 0 1168	15.0 0.0 21.2	15 0 45	0 0 0
Returns BY PERIODS Oilers Opponents	S 1 49 51	57 92	50 89 RT	1 4 61 120	0	9 PTS 217 352	Hopkins Lewis Reed Oilers Opponents	S	1 1 1 55 32	20 15 0 1168 741	15.0 0.0 21.2 23.2	15 0 45 35	0 0 0 0
Returns BY PERIODS Oilers Opponents SCORING	S 1 49 51 TD RU 0 0 5 0	57 92 PA 0 5	50 89 RT 0 2	1 61 120 PAT	FG C	3 - PTS 217 352 S TP 0 77 0 30	Hopkins Lewis Reed Oilers Opponents FIELD GOAL	S	1 1 55 32 1-19 5/5 5/5	20 15 0 1168 741 20-29 4/5 4/5	15.0 0.0 21.2 23.2 30-39 6/8 6/8	15 0 45 35 40-49	0 0 0 0 0 50+ 0/0
Returns BY PERIODS Oilers Opponents SCORING Gerela LeVias Hopkins	S 1 49 51 TD RU 0 0 5 0 3 3	57 92 PA 0 5 0	50 89 RT 0 2 0	1 61 120 PAT	FG C	3 PTS 217 352 S TP 0 77 0 30 0 18	Hopkins Lewis Reed Oilers Opponents FIELD GOAL Gerela	S	1 1 55 32 1-19 5/5	20 15 0 1168 741 20-29 4/5	15.0 0.0 21.2 23.2 30-39 6/8	15 0 45 35 40-49 3/14	0 0 0 0 0 50+
Returns BY PERIODS Oilers Opponents SCORING Gerela LeVias Hopkins Joiner	S 1 49 51 TD RU 0 0 5 0 3 3 3 0	57 92 PA 0 5 0 3	50 89 RT 0 2 0 0	1 61 120 PAT	FG C	3 PTS 217 352 S TP 0 77 0 30 0 18 0 18	Hopkins Lewis Reed Oilers Opponents FIELD GOAL Gerela Oilers Opponents		1 1 1 55 32 1-19 5/5 5/5 1/1	20 15 0 1168 741 20-29 4/5 4/5 2/6	15.0 0.0 21.2 23.2 30-39 6/8 6/8 7/9	15 0 45 35 40-49 3/14 3/14 3/10	0 0 0 0 0 0 50+ 0/0 0/0 1/4
Returns BY PERIODS Oilers Opponents SCORING Gerela LeVias Hopkins Joiner Richardson	S 1 49 51 TD RU 0 0 5 0 3 3 3 0 3 2	57 92 PA 0 5 0 3 1	50 89 RT 0 2 0 0 0 0	1 61 120 PAT	FG C	3 F PTS 217 352 S TP 0 77 0 30 0 18 0 18 0 18	Hopkins Lewis Reed Oilers Opponents FIELD GOAL Gerela Oilers Opponents Gerela: (46N,	, 8G) (10G)	1 1 55 32 1-19 5/5 5/5 1/1 (28G, 3	20 15 0 1168 741 20-29 4/5 4/5 2/6	15.0 0.0 21.2 23.2 30-39 6/8 6/8 7/9	15 0 45 35 40-49 3/14 3/10 48N, 27G	0 0 0 0 0 0 50+ 0/0 0/0 1/4
BY PERIODS Oilers Opponents SCORING Gerela LeVias Hopkins Joiner Richardson Dawkins	S 1 49 51 TD RU 0 0 5 0 3 3 3 0 3 2 2 2	57 92 PA 0 5 0 3 1	50 89 RT 0 2 0 0 0 0 0	1 61 120 PAT	FG C	3 T PTS 217 352 S TP 0 77 0 30 0 18 0 18 0 18 0 12	Hopkins Lewis Reed Oilers Opponents FIELD GOAL Gerela Oilers Opponents Gerela: (46N, (40N, 34G) (4	, 8G) (10G) 6N, 48B, 49	1 1 55 32 1-19 5/5 5/5 1/1 (28G, 3 PN, 48N	20 15 0 1168 741 20-29 4/5 4/5 2/6 7G) (421 , 18G) (3	15.0 0.0 21.2 23.2 30-39 6/8 6/8 7/9 N, 40B, 32N) (27	15 0 45 35 40-49 3/14 3/14 3/10 48N, 27G 7N, 38G,	0 0 0 0 0 50+ 0/0 0/0 1/4 6, 9G)
Returns BY PERIOD: Oilers Opponents SCORING Gerela LeVias Hopkins Joiner Richardson Dawkins Reed	S 1 49 51 TD RU 0 0 5 0 3 3 3 3 0 3 2 2 2 2 2 0	57 92 PA 0 5 0 3 1 0 2	89 RT 0 2 0 0 0 0 0 0	1 61 120 PAT	FG C	3 PTS 217 352 S TP 0 77 0 30 0 18 0 18 0 18 0 18 0 12 0 12	Hopkins Lewis Reed Oilers Opponents FIELD GOAL Gerela Oilers Opponents Gerela: (46N, (40N, 34G) (448G) (26G, 26	, 8G) (10G) 6N, 48B, 49	1 1 55 32 1-19 5/5 5/5 1/1 (28G, 3 PN, 48N	20 15 0 1168 741 20-29 4/5 4/5 2/6 7G) (421 , 18G) (3	15.0 0.0 21.2 23.2 30-39 6/8 6/8 7/9 N, 40B, 32N) (27	15 0 45 35 40-49 3/14 3/14 3/10 48N, 27G 7N, 38G,	0 0 0 0 0 50+ 0/0 0/0 1/4 6, 9G)
Returns BY PERIODS Oilers Opponents SCORING Gerela LeVias Hopkins Joiner Richardson Dawkins Reed Beirne	S 1 49 51 TD RU 0 0 5 0 3 3 3 0 3 2 2 2 2 2 2 0 1 0	57 92 PA 0 5 0 3 1 0 2 1	50 89 RT 0 2 0 0 0 0 0 0 0 0	1 61 120 PAT	FG C	3 - PTS 217 352 S TP 0 77 0 30 0 18 0 18 0 18 0 18 0 12 0 12 0 6	Hopkins Lewis Reed Oilers Opponents FIELD GOAL Gerela Oilers Opponents Gerela: (46N, (40N, 34G) (4 48G) (26G, 20 (37G)	, 8G) (10G) 6N, 48B, 49 6G) () (41N,	1 1 55 32 1-19 5/5 5/5 1/1 (28G, 3 NN, 48N 33G) (4	20 15 0 1168 741 20-29 4/5 4/5 2/6 7G) (42l , 18G) (3	15.0 0.0 21.2 23.2 30-39 6/8 6/8 7/9 N, 40B, 32N) (27 N, 37B,	15 0 45 35 35 40-49 3/14 3/14 3/10 48N, 27G 7N, 38G, 46G, 310	0 0 0 0 0 0 50+ 0/0 0/0 1/4 6, 9G) 18G, G)
Returns BY PERIOD: Oilers Opponents SCORING Gerela LeVias Hopkins Joiner Richardson Dawkins Reed	S 1 49 51 TD RU 0 0 5 0 3 3 3 3 0 3 2 2 2 2 2 0	57 92 PA 0 5 0 3 1 0 2	89 RT 0 2 0 0 0 0 0 0	1 61 120 PAT	FG C	3 PTS 217 352 S TP 0 77 0 30 0 18 0 18 0 18 0 18 0 12 0 12	Hopkins Lewis Reed Oilers Opponents FIELD GOAL Gerela Oilers Opponents Gerela: (46N, (40N, 34G) (4 48G) (26G, 20, 20, 37G) Opponents: (37G)	, 8G) (10G) 6N, 48B, 49 6G) () (41N,	1 1 55 32 1-19 5/5 5/5 1/1 (28G, 3 3N, 48N 33G) (4	20 15 0 1168 741 20-29 4/5 4/5 2/6 7G) (42h, 18G) (3 13G) (47	15.0 0.0 21.2 23.2 30-39 6/8 6/8 7/9 N, 40B, 32N) (27 N, 37B, 3, 51G, 3	15 0 45 35 40-49 3/14 3/10 48N, 27G 7N, 38G, 46G, 310 36G) (34l	0 0 0 0 0 0 50+ 0/0 0/0 1/4 6, 9G) 18G, G)
Returns BY PERIODS Oilers Opponents SCORING Gerela LeVias Hopkins Joiner Richardson Dawkins Reed Beirne Campbell	S 1 49 51 TD RU 0 0 5 0 3 3 3 0 3 2 2 2 2 2 0 1 0 1 1	57 92 PA 0 5 0 3 1 0 2 1 0	50 89 RT 0 2 0 0 0 0 0 0 0 0	1 61 120 PAT	FG C	3 - PTS - 217 - 352 - S TP - 0 77 - 0 30 - 0 18 - 0 18 - 0 18 - 0 12 - 0 12 - 0 6 - 0 6	Hopkins Lewis Reed Oilers Opponents FIELD GOAL Gerela Oilers Opponents Gerela: (46N, (40N, 34G) (4 48G) (26G, 20 (37G)	, 8G) (10G) 6N, 48B, 49 6G) () (41N, (27N) (40N, 7N) (45G) (4	1 1 55 32 1-19 5/5 5/5 1/1 (28G, 3 N, 48N 33G) (4 31G, 42 6N, 48I	20 15 0 1168 741 20-29 4/5 2/6 7G) (421 , 18G) (3 13G) (47 2G) (23E N, 32G,	15.0 0.0 21.2 23.2 30-39 6/8 6/8 7/9 N, 40B, 32N) (27 N, 37B, 3, 51G, 314G, 38	15 0 45 35 3/14 3/14 3/10 48N, 27G 7N, 38G, 46G, 310 36G) (34H 6G) (34N,	0 0 0 0 0 0 50+ 0/0 0/0 1/4 6, 9G) 18G, G)
BY PERIOD: Oilers Opponents SCORING Gerela LeVias Hopkins Joiner Richardson Dawkins Reed Beirne Campbell Granger	S 1 49 51 TD RU 0 0 5 0 3 3 3 0 3 2 2 2 2 0 1 0 1 1 1 1	57 92 PA 0 5 0 3 1 0 2 1 0 0	50 89 RT 0 2 0 0 0 0 0 0 0 0 0 0	1 61 120 PAT	FG C	3 - PTS - 217 - 352 - S TP - 0 77 - 0 30 - 0 18 - 0 18 - 0 18 - 0 12 - 0 12 - 0 6 - 0 6 - 0 6	Hopkins Lewis Reed Oilers Opponents FIELD GOAL Gerela Oilers Opponents Gerela: (46N, (40N, 34G) (448G) (26G, 26 (37G) Opponents: 45N, 43G) (57	, 8G) (10G) 6N, 48B, 49 6G) () (41N, (27N) (40N, 7N) (45G) (4	1 1 55 32 1-19 5/5 5/5 1/1 (28G, 3 N, 48N 33G) (4 31G, 42 6N, 48I	20 15 0 1168 741 20-29 4/5 2/6 7G) (421 , 18G) (3 13G) (47 2G) (23E N, 32G,	15.0 0.0 21.2 23.2 30-39 6/8 6/8 7/9 N, 40B, 32N) (27 N, 37B, 3, 51G, 314G, 38	15 0 45 35 3/14 3/14 3/10 48N, 27G 7N, 38G, 46G, 310 36G) (34H 6G) (34N,	0 0 0 0 0 0 50+ 0/0 0/0 1/4 6, 9G) 18G, G)
Returns BY PERIOD: Oilers Opponents SCORING Gerela LeVias Hopkins Joiner Richardson Dawkins Reed Beirne Campbell Granger Peacock Rhome Pritchard	S 1 49 51 TD RU 0 0 5 0 3 3 3 0 3 2 2 2 2 0 1 0 1 1 1 1 1 1 1 0 0 0	57 92 PA 0 5 0 3 1 0 2 1 0 0 0 0	50 89 RT 0 0 0 0 0 0 0 0 0 0 0 0 0 0 0	1 4 61 120 PAT 23/23	FG 18/32	3 - PTS - 217 - 352 - S TP - 0 77 - 0 30 - 0 18 - 0 18 - 0 12 - 0 6 - 0 6 - 0 6 - 0 6 - 0 6 - 1 2	Hopkins Lewis Reed Oilers Opponents FIELD GOAL Gerela Oilers Opponents Gerela: (46N, (40N, 34G) (448G) (26G, 26(37G) Opponents: 45N, 43G) (57, 39G) (52B, 52 SACKS	, 8G) (10G) 6N, 48B, 49 6G) () (41N, (27N) (40N, 7N) (45G) (4 2N) (33B, 24	1 1 55 32 1-19 5/5 5/5 1/1 (28G, 3 N, 48N 33G) (4 31G, 42 6N, 48I	20 15 0 1168 741 20-29 4/5 2/6 7G) (421 , 18G) (3 13G) (47 2G) (23E N, 32G,	15.0 0.0 21.2 23.2 30-39 6/8 6/8 7/9 N, 40B, 32N) (27 N, 37B, 3, 51G, 314G, 38	15 0 45 35 3/14 3/14 3/10 48N, 27G 7N, 38G, 46G, 310 36G) (34H 6G) (34N,	0 0 0 0 0 0 50+ 0/0 0/0 1/4 6, 9G) 18G, G)
Returns BY PERIOD: Oilers Opponents SCORING Gerela LeVias Hopkins Joiner Richardson Dawkins Reed Beirne Campbell Granger Peacock Rhome Pritchard Oilers	S 1 49 51 TD RU 0 0 5 0 3 3 3 0 3 2 2 2 0 1 0 1 1 1 1 1 0 1 1 1 0 2 3 10	57 92 PA 0 5 0 3 1 0 2 1 0 0 0 0 0	50 89 RT 0 2 0 0 0 0 0 0 0 0 0 0 0 0 0 0 1 1 0 0 0	1 61 120 PAT 23/23	FG 18/32	3 - PTS - 217 - 352 - S TP - 0 777 - 0 30 - 0 18 - 0 18 - 0 18 - 0 12 - 0 6 - 0 6 - 0 6 - 0 6 - 0 6 - 1 2 - 1 217	Hopkins Lewis Reed Oilers Opponents FIELD GOAL Gerela Oilers Opponents Gerela: (46N, 34G) (448G) (26G, 26(37G) Opponents: 145N, 43G) (52B, 52 SACKS records not av	, 8G) (10G) 6N, 48B, 49 6G) () (41N, (27N) (40N, 7N) (45G) (4 2N) (33B, 24 vailable	1 1 1 55 32 1-19 5/5 5/5 1/1 (28G, 3 N, 48N 33G) (4 31G, 42 16N, 48I N) (23N	20 15 0 1168 741 20-29 4/5 2/6 7G) (421 , 18G) (3 13G) (47 2G) (23E N, 32G,	15.0 0.0 21.2 23.2 30-39 6/8 6/8 7/9 N, 40B, 32N) (27 N, 37B, 3, 51G, 314G, 38	15 0 45 35 3/14 3/14 3/10 48N, 27G 7N, 38G, 46G, 310 36G) (34H 6G) (34N,	0 0 0 0 0 0 50+ 0/0 0/0 1/4 6, 9G) 18G, G)
Returns BY PERIOD: Oilers Opponents SCORING Gerela LeVias Hopkins Joiner Richardson Dawkins Reed Beirne Campbell Granger Peacock Rhome Pritchard	S 1 49 51 TD RU 0 0 5 0 3 3 3 0 3 2 2 2 2 0 1 0 1 1 1 1 1 1 1 0 0 0	57 92 PA 0 5 0 3 1 0 2 1 0 0 0 0	50 89 RT 0 2 0 0 0 0 0 0 0 0 0 0 0 0 0 0 1 1 0 0 0	1 4 61 120 PAT 23/23	FG 18/32	3 - PTS - 217 - 352 - S TP - 0 77 - 0 30 - 0 18 - 0 18 - 0 12 - 0 12 - 0 6 - 0 6 - 0 6 - 0 6 - 1 2	Hopkins Lewis Reed Oilers Opponents FIELD GOAL Gerela Oilers Opponents Gerela: (46N, (40N, 34G) (448G) (26G, 26(37G) Opponents: 45N, 43G) (57, 39G) (52B, 52 SACKS	, 8G) (10G) 6N, 48B, 49 6G) () (41N, (27N) (40N, 7N) (45G) (4 2N) (33B, 24 vailable	1 1 1 55 32 1-19 5/5 5/5 1/1 (28G, 3 N, 48N 33G) (4 31G, 42 16N, 48I N) (23N	20 15 0 1168 741 20-29 4/5 2/6 7G) (421 , 18G) (3 13G) (47 2G) (23E N, 32G,	15.0 0.0 21.2 23.2 30-39 6/8 6/8 7/9 N, 40B, 32N) (27 N, 37B, 3, 51G, 314G, 38	15 0 45 35 3/14 3/14 3/10 48N, 27G 7N, 38G, 46G, 310 36G) (34H 6G) (34N,	0 0 0 0 0 0 50+ 0/0 0/0 1/4 6, 9G) 18G, G)
BY PERIOD: Oilers Opponents SCORING Gerela LeVias Hopkins Joiner Richardson Dawkins Reed Beirne Campbell Granger Peacock Rhome Pritchard Oilers Opponents	S 1 49 51 TD RU 0 0 5 0 3 3 3 0 3 2 2 2 0 1 0 1 1 1 1 1 0 1 1 1 0 2 3 10	57 92 PA 0 5 0 3 1 0 2 1 0 0 0 0 0 0 1 0 0 1 0 0 0 0 0 0	50 89 RT 0 2 0 0 0 0 0 0 0 0 0 0 0 0 1 0 0 0 1 2 3 4	1 4 61 120 PAT 23/23 23/23 44/44	18/32 18/32	3 - PTS - 217 - 352 - S TP - 0 30 - 30 - 0 18 - 0 18 - 0 18 - 0 12 - 0 6 - 0 6 - 0 6 - 0 6 - 1 2 - 1 217 - 1 352	Hopkins Lewis Reed Oilers Opponents FIELD GOAL Gerela Oilers Opponents Gerela: (46N, (40N, 34G) (4 48G) (26G, 26 (37G) Opponents: 45N, 43G) (57 39G) (52B, 52 SACKS records not av Oilers 30.0, 0	, 8G) (10G) 6N, 48B, 49 6G) () (41N, (27N) (40N, 7N) (45G) (4 2N) (33B, 24 vailable	1 1 1 1 5 5 32 1-19 5/5 5/5 1/1 (28G, 33N, 48N 33G) (431G, 4216N, 48N) (23N 33.0	20 15 0 1168 741 20-29 4/5 2/6 7G) (421 , 18G) (3 13G) (47 2G) (23E N, 32G,	15.0 0.0 21.2 23.2 30-39 6/8 6/8 7/9 N, 40B, 32N) (27 N, 37B, 3, 51G, 314G, 38	15 0 45 35 3/14 3/14 3/10 48N, 27G 7N, 38G, 46G, 310 36G) (34H 6G) (34N,	0 0 0 0 0 0 50+ 0/0 0/0 1/4 6, 9G) 18G, G)
Returns BY PERIOD: Oilers Opponents SCORING Gerela LeVias Hopkins Joiner Richardson Dawkins Reed Beirne Campbell Granger Peacock Rhome Pritchard Oilers Opponents RUSHING	S 1 49 51 TD RU 0 0 5 0 3 3 3 0 3 2 2 2 0 1 0 1 1 1 1 1 0 1 1 1 0 2 3 10	57 92 0 5 0 3 1 0 2 1 0 0 0 0 0 1 2 1 0 0 0 0 0 0 0 0	50 89 RT 0 2 0 0 0 0 0 0 0 0 0 0 0 0 1 1 2 3 4	1 4 61 120 PAT 23/23 23/23 44/44	18/32 18/32 14/30	3 - PTS - 217 - 352 - S TP - 0 77 - 0 30 - 0 18 - 0 18 - 0 12 - 0 6 - 0 6 - 0 6 - 0 6 - 0 6 - 0 6 - 0 6 - 1 2 - 1 217 - 1 352 - TD	Hopkins Lewis Reed Oilers Opponents FIELD GOAL Gerela Oilers Opponents Gerela: (46N, (40N, 34G) (448G) (26G, 26, 26, 26) (37G) Opponents: 45N, 43G) (52B, 52 SACKS records not av Oilers 30.0, C	, 8G) (10G) .6N, 48B, 49 .6G) () (41N, (27N) (45G) (4 .2N) (33B, 24 .2N) (33B, 24 .2N) (33B, 24 .2N) (33B, 24	1 1 1 1 5 5 32 1-19 5/5 5/5 1/1 (28G, 33N, 48N 33G) (431G, 4216N, 48N) (23N 33.0	20 15 0 1168 741 20-29 4/5 2/6 7G) (421 , 18G) (3 13G) (47 2G) (23E N, 32G,	15.0 0.0 21.2 23.2 30-39 6/8 6/8 7/9 N, 40B, 32N) (27 N, 37B, 3, 51G, 314G, 38	15 0 45 35 3/14 3/14 3/10 48N, 27G 7N, 38G, 46G, 310 36G) (34H 6G) (34N,	0 0 0 0 0 0 50+ 0/0 0/0 1/4 6, 9G) 18G, G)
Returns BY PERIODS Oilers Opponents SCORING Gerela LeVias Hopkins Joiner Richardson Dawkins Reed Beirne Campbell Granger Peacock Rhome Pritchard Oilers Opponents RUSHING Dawkins	S 1 49 51 TD RU 0 0 5 0 3 3 3 0 3 2 2 2 0 1 0 1 1 1 1 1 0 1 1 1 0 2 3 10	57 92 PA 0 5 0 0 3 1 1 0 0 2 1 1 0 0 0 0 0 0 0 0 0 0 0 0 0	50 89 RT 0 2 0 0 0 0 0 0 0 0 0 0 1 0 0 0 1 2 3 4 Yds	1 4 61 120 PAT 23/23 23/23 44/44 Avg 4.2	18/32 18/32 14/30	3 - PTS - 217 - 352 - S TP - 0 77 - 0 30 - 0 18 - 0 18 - 0 12 - 0 6 - 0 6 - 0 6 - 0 6 - 0 6 - 1 2 - 1 217 - 1 352 - TD - 3 - 2	Hopkins Lewis Reed Oilers Opponents FIELD GOAL Gerela Oilers Opponents Gerela: (46N, (40N, 34G) (4 48G) (26G, 26 (37G) Opponents: 45N, 43G) (57 39G) (52B, 52 SACKS records not av Oilers 30.0, 0	, 8G) (10G) .6N, 48B, 49 .6G) () (41N, (27N) (45G) (4 .2N) (33B, 24 .2N) (33B, 24 .2N) (33B, 24 .2N) (33B, 24	1 1 1 1 5 5 32 1-19 5/5 5/5 1/1 (28G, 33N, 48N 33G) (431G, 4216N, 48N) (23N 33.0	20 15 0 1168 741 20-29 4/5 2/6 7G) (421 , 18G) (3 13G) (47 2G) (23E N, 32G,	15.0 0.0 21.2 23.2 30-39 6/8 6/8 7/9 N, 40B, 32N) (27 N, 37B, 3, 51G, 314G, 38	15 0 45 35 3/14 3/14 3/10 48N, 27G 7N, 38G, 46G, 310 36G) (34H 6G) (34N,	0 0 0 0 0 0 50+ 0/0 0/0 1/4 6, 9G) 18G, G)
Returns BY PERIOD: Oilers Opponents SCORING Gerela LeVias Hopkins Joiner Richardson Dawkins Reed Beirne Campbell Granger Peacock Rhome Pritchard Oilers Opponents RUSHING	S 1 49 51 TD RU 0 0 5 0 3 3 3 0 3 2 2 2 0 1 0 1 1 1 1 1 0 1 1 1 0 2 3 10	57 92 0 5 0 3 1 0 2 1 0 0 0 0 0 1 2 1 0 0 0 0 0 0 0 0	50 89 RT 0 2 0 0 0 0 0 0 0 0 0 0 0 0 1 1 2 3 4	23/23 44/44 Avg 4.2 3.6	18/32 18/32 14/30 Lg 49	3 - PTS - 217 - 352 - S TP - 0 77 - 0 30 - 0 18 - 0 18 - 0 18 - 0 18 - 0 12 - 0 6 - 0 6 - 0 6 - 0 6 - 1 2 - 1 217 - 1 352 - TD - 2 - 1 217 - 1 352	Hopkins Lewis Reed Oilers Opponents FIELD GOAL Gerela Oilers Opponents Gerela: (46N, (40N, 34G) (448G) (26G, 26, 26, 26) (37G) Opponents: 45N, 43G) (52B, 52 SACKS records not av Oilers 30.0, C	, 8G) (10G) .6N, 48B, 49 .6G) () (41N, (27N) (45G) (4 .2N) (33B, 24 .2N) (33B, 24 .2N) (33B, 24 .2N) (33B, 24	1 1 1 1 5 5 32 1-19 5/5 5/5 1/1 (28G, 33N, 48N 33G) (431G, 4216N, 48N) (23N 33.0	20 15 0 1168 741 20-29 4/5 2/6 7G) (421 , 18G) (3 13G) (47 2G) (23E N, 32G,	15.0 0.0 21.2 23.2 30-39 6/8 6/8 7/9 N, 40B, 32N) (27 N, 37B, 3, 51G, 314G, 38	15 0 45 35 3/14 3/14 3/10 48N, 27G 7N, 38G, 46G, 310 36G) (34H 6G) (34N,	0 0 0 0 0 0 50+ 0/0 0/0 1/4 6, 9G) 18G, G)
BY PERIOD: Oilers Opponents SCORING Gerela LeVias Hopkins Joiner Richardson Dawkins Reed Beirne Campbell Granger Peacock Rhome Pritchard Oilers Opponents RUSHING Dawkins Richardson	S 1 49 51 TD RU 0 0 5 0 3 3 3 0 3 2 2 2 0 1 0 1 1 1 1 1 0 1 1 1 0 2 3 10	57 92 PA 0 5 0 3 1 1 0 0 0 0 0 0 1 2 2 1 2 2 5 5 8 8 8 8 8 8 8 8 8 8 8 8 8 8 8 8	50 89 RT 0 0 0 0 0 0 0 0 0 0 0 0 1 1 0 0 0 1 2 3 517 368	23/23 44/44 Avg 4.2 3.6	18/32 18/32 14/30 Lg 49 344	3 - PTS - 217 - 352 - S TP - 0 77 - 0 30 - 0 18 - 0 18 - 0 12 - 0 6 - 0 6 - 0 6 - 0 6 - 0 6 - 0 6 - 1 2 - 1 217 - 1 352 - 1 217 - 1 352 - 2 - 2 - 3	Hopkins Lewis Reed Oilers Opponents FIELD GOAL Gerela Oilers Opponents Gerela: (46N, (40N, 34G) (448G) (26G, 26, 26, 26) (37G) Opponents: 45N, 43G) (52B, 52 SACKS records not av Oilers 30.0, C	, 8G) (10G) .6N, 48B, 49 .6G) () (41N, (27N) (45G) (4 .2N) (33B, 24 .2N) (33B, 24 .2N) (33B, 24 .2N) (33B, 24	1 1 1 1 5 5 32 1-19 5/5 5/5 1/1 (28G, 33N, 48N 33G) (431G, 4216N, 48N) (23N 33.0	20 15 0 1168 741 20-29 4/5 2/6 7G) (421 , 18G) (3 13G) (47 2G) (23E N, 32G,	15.0 0.0 21.2 23.2 30-39 6/8 6/8 7/9 N, 40B, 32N) (27 N, 37B, 3, 51G, 314G, 38	15 0 45 35 3/14 3/14 3/10 48N, 27G 7N, 38G, 46G, 310 36G) (34H 6G) (34N,	0 0 0 0 0 0 50+ 0/0 0/0 1/4 6, 9G) 18G, G)
Returns BY PERIODS Oilers Opponents SCORING Gerela LeVias Hopkins Joiner Richardson Dawkins Reed Beirne Campbell Granger Peacock Rhome Pritchard Oilers Opponents RUSHING Dawkins Richardson Hopkins Campbell Granger	S 1 49 51 TD RU 0 0 5 0 3 3 3 0 3 2 2 2 0 1 0 1 1 1 1 1 0 1 1 1 0 2 3 10	57 92 PA 0 5 0 3 1 0 0 2 1 1 0 0 0 1 1 2 5 No 1 1 4 1 1 3 5 7 5 9 5 1 1	50 89 RT 0 2 0 0 0 0 0 0 0 0 0 0 0 0 1 1 2 3 68 207 189 169	23/23 23/23 44/44 Avg 4.2 3.6 3.6 3.2 3.3	18/32 18/32 14/30 Lg 49 49 12 28 15	3 - PTS - 217 - 352 - S TP - 0 77 - 0 30 - 0 18 - 0 18 - 0 18 - 0 12 - 0 6 - 0 6 - 0 6 - 0 6 - 1 2 - 1 217 - 1 352 - 1 27 - 1 352 - 2 3 - 3 3 - 1 1	Hopkins Lewis Reed Oilers Opponents FIELD GOAL Gerela Oilers Opponents Gerela: (46N, (40N, 34G) (448G) (26G, 26, 26, 26) (37G) Opponents: 45N, 43G) (52B, 52 SACKS records not av Oilers 30.0, C	, 8G) (10G) .6N, 48B, 49 .6G) () (41N, (27N) (45G) (4 .2N) (33B, 24 .2N) (33B, 24 .2N) (33B, 24 .2N) (33B, 24	1 1 1 1 5 5 32 1-19 5/5 5/5 1/1 (28G, 33N, 48N 33G) (431G, 4216N, 48N) (23N 33.0	20 15 0 1168 741 20-29 4/5 2/6 7G) (421 , 18G) (3 13G) (47 2G) (23E N, 32G,	15.0 0.0 21.2 23.2 30-39 6/8 6/8 7/9 N, 40B, 32N) (27 N, 37B, 3, 51G, 314G, 38	15 0 45 35 3/14 3/14 3/10 48N, 27G 7N, 38G, 46G, 310 36G) (34H 6G) (34N,	0 0 0 0 0 0 50+ 0/0 0/0 1/4 6, 9G) 18G, G)
BY PERIOD: Oilers Opponents SCORING Gerela LeVias Hopkins Joiner Richardson Dawkins Reed Beirne Campbell Granger Peacock Rhome Pritchard Oilers Opponents RUSHING Dawkins Richardson Hopkins Campbell Granger Richardson	S 1 49 51 TD RU 0 0 5 0 3 3 3 0 3 2 2 2 0 1 0 1 1 1 1 1 0 1 1 1 0 2 3 10	57 92 PA 0 5 0 3 1 0 0 2 1 0 0 0 0 12 25 No 124 103 57 59 511 9	50 89 RT 0 0 0 0 0 0 0 0 0 0 0 0 1 0 0 0 1 2 3 4 74s 207 189 169 54	23/23 23/23 24/44 Avg 4.2 3.6 3.2 3.3 6.0	18/32 18/32 14/30 Lg 49 49 12 28 15	3 - PTS - 217 - 352 - S TP - 0 77 - 0 30 - 0 18 - 0 18 - 0 12 - 0 12 - 0 6 - 0 6 - 0 6 - 0 6 - 1 2 - 1 217 - 1 352 - I ID - 2 - 3 - 3 - 1 - 1 - 1 - 1 - 1 - 1 - 1 - 1 - 1 - 1	Hopkins Lewis Reed Oilers Opponents FIELD GOAL Gerela Oilers Opponents Gerela: (46N, (40N, 34G) (448G) (26G, 26, 26, 26) (37G) Opponents: 45N, 43G) (52B, 52 SACKS records not av Oilers 30.0, C	, 8G) (10G) .6N, 48B, 49 .6G) () (41N, (27N) (45G) (4 .2N) (33B, 24 .2N) (33B, 24 .2N) (33B, 24 .2N) (33B, 24	1 1 1 1 5 5 32 1-19 5/5 5/5 1/1 (28G, 33N, 48N 33G) (431G, 4216N, 48N) (23N 33.0	20 15 0 1168 741 20-29 4/5 2/6 7G) (421 , 18G) (3 13G) (47 2G) (23E N, 32G,	15.0 0.0 21.2 23.2 30-39 6/8 6/8 7/9 N, 40B, 32N) (27 N, 37B, 3, 51G, 314G, 38	15 0 45 35 3/14 3/14 3/10 48N, 27G 7N, 38G, 46G, 310 36G) (34H 6G) (34N,	0 0 0 0 0 0 50+ 0/0 0/0 1/4 6, 9G) 18G, G)
Returns BY PERIOD: Oilers Opponents SCORING Gerela LeVias Hopkins Joiner Richardson Dawkins Reed Beirne Campbell Granger Peacock Rhome Pritchard Oilers Opponents RUSHING Dawkins Richardson Hopkins Campbell Granger Rushing Dawkins Richardson Hopkins Campbell Cambbell Cam	S 1 49 51 TD RU 0 0 5 0 3 3 3 0 3 2 2 2 0 1 0 1 1 1 1 1 0 1 1 1 0 2 3 10	57 92 PA 0 5 0 3 1 1 0 0 0 0 0 0 12 2 2 1 1 0 0 0 0 0 0	50 89 RT 0 2 0 0 0 0 0 0 0 0 0 0 1 0 0 0 1 2 3 4 7 4 5 17 3 6 8 207 1 89 1 69 5 4 3 7	23/23 Avg 4.2 3.6 3.6 3.2 3.3 6.0 5.3	18/32 18/32 14/30 Lg 49 34 12 28 15	3 - PTS - 217 - 352 - S TP - 0 777 - 0 30 - 0 18 - 0 18 - 0 18 - 0 12 - 0 6 - 0 6 - 0 6 - 0 6 - 0 6 - 0 6 - 1 2 - 1 217 - 1 352 - TD - 2 4 - 2 3 - 3 1 - 1 0	Hopkins Lewis Reed Oilers Opponents FIELD GOAL Gerela Oilers Opponents Gerela: (46N, (40N, 34G) (448G) (26G, 26, 26, 26) (37G) Opponents: 45N, 43G) (52B, 52 SACKS records not av Oilers 30.0, C	, 8G) (10G) .6N, 48B, 49 .6G) () (41N, (27N) (45G) (4 .2N) (33B, 24 .2N) (33B, 24 .2N) (33B, 24 .2N) (33B, 24	1 1 1 1 5 5 32 1-19 5/5 5/5 1/1 (28G, 33N, 48N 33G) (431G, 4216N, 48N) (23N 33.0	20 15 0 1168 741 20-29 4/5 2/6 7G) (421 , 18G) (3 13G) (47 2G) (23E N, 32G,	15.0 0.0 21.2 23.2 30-39 6/8 6/8 7/9 N, 40B, 32N) (27 N, 37B, 3, 51G, 314G, 38	15 0 45 35 3/14 3/14 3/10 48N, 27G 7N, 38G, 46G, 310 36G) (34H 6G) (34N,	0 0 0 0 0 0 50+ 0/0 0/0 1/4 6, 9G) 18G, G)
Returns BY PERIOD: Oilers Opponents SCORING Gerela LeVias Hopkins Joiner Richardson Dawkins Reed Beirne Campbell Granger Peacock Rhome Pritchard Oilers Opponents RUSHING Dawkins Richardson Hopkins Campbell Granger Rhome LeVias Naponic	S 1 49 51 TD RU 0 0 5 0 3 3 3 0 3 2 2 2 0 1 0 1 1 1 1 1 0 1 1 1 0 2 3 10	57 92 PA 0 5 0 3 1 1 0 0 0 0 0 12 25 No 124 103 57 59 511 99 7 7 3	50 89 RT 0 2 0 0 0 0 0 0 0 0 0 0 1 0 0 0 1 2 3 4 7 4 5 17 3 68 207 189 169 5 4 3 7 12	23/23 23/23 24/44 Avg 4.2 3.6 3.6 3.6 3.6 3.6 3.6 4.0	18/32 18/32 14/30 49 34 12 28 15 11 24 11	3 - PTS - 217 - 352 - S TP - 0 77 - 0 30 - 0 18 - 0 18 - 0 18 - 0 12 - 0 6 - 0 6 - 0 6 - 0 6 - 0 6 - 1 2 - 1 217 - 1 352 - 1 252 - 3 3 - 3 1 - 1 1 - 4 0 - 0 0	Hopkins Lewis Reed Oilers Opponents FIELD GOAL Gerela Oilers Opponents Gerela: (46N, (40N, 34G) (448G) (26G, 26, 26, 26) (37G) Opponents: 45N, 43G) (52B, 52 SACKS records not av Oilers 30.0, C	, 8G) (10G) .6N, 48B, 49 .6G) () (41N, (27N) (45G) (4 .2N) (33B, 24 .2N) (33B, 24 .2N) (33B, 24 .2N) (33B, 24	1 1 1 1 5 5 32 1-19 5/5 5/5 1/1 (28G, 33N, 48N 33G) (431G, 4216N, 48N) (23N 33.0	20 15 0 1168 741 20-29 4/5 2/6 7G) (421 , 18G) (3 13G) (47 2G) (23E N, 32G,	15.0 0.0 21.2 23.2 30-39 6/8 6/8 7/9 N, 40B, 32N) (27 N, 37B, 3, 51G, 314G, 38	15 0 45 35 3/14 3/14 3/10 48N, 27G 7N, 38G, 46G, 310 36G) (34H 6G) (34N,	0 0 0 0 0 0 50+ 0/0 0/0 1/4 6, 9G) 18G, G)
Returns BY PERIOD: Oilers Opponents SCORING Gerela LeVias Hopkins Joiner Richardson Dawkins Reed Beirne Campbell Granger Peacock Rhome Pritchard Oilers Opponents RUSHING Dawkins Richardson Hopkins Campbell Granger Richardson Hopkins Campbell Cranger Rhome LeVias Naponic C. Johnson	S 1 49 51 TD RU 0 0 5 0 3 3 3 0 3 2 2 2 0 1 0 1 1 1 1 1 0 1 1 1 0 2 3 10	57 92 PA 0 5 0 3 1 1 0 0 0 0 0 0 12 25 No 124 103 57 59 7 3 3 5	50 89 RT 0 0 0 0 0 0 0 0 0 0 0 0 1 1 2 3 3 7 4 189 169 54 37 123 3	23/23 23/23 24/44 Avg 4.2 3.6 3.6 3.2 3.3 4.0 6.0 6.0	18/32 18/32 14/30 Lg 49 344 112 28 115 111 24	3 - PTS - 217 - 352 - S TP - 0 77 - 0 30 - 0 18 - 0 18 - 0 12 - 0 12 - 0 6 - 0 6 - 0 6 - 0 6 - 1 2 - 1 217 - 1 352 - TD - 2 - 1 217 - 1 352 - 1 217 - 1 352 - 1 217 - 1 352 - 1 217 - 1 352 - 2 2 - 3 3 - 1 1 - 1 0 - 0	Hopkins Lewis Reed Oilers Opponents FIELD GOAL Gerela Oilers Opponents Gerela: (46N, (40N, 34G) (448G) (26G, 26, 26, 26) (37G) Opponents: 45N, 43G) (52B, 52 SACKS records not av Oilers 30.0, C	, 8G) (10G) .6N, 48B, 49 .6G) () (41N, (27N) (45G) (4 .2N) (33B, 24 .2N) (33B, 24 .2N) (33B, 24 .2N) (33B, 24	1 1 1 1 5 5 32 1-19 5/5 5/5 1/1 (28G, 33N, 48N 33G) (431G, 4216N, 48N) (23N 33.0	20 15 0 1168 741 20-29 4/5 2/6 7G) (421 , 18G) (3 13G) (47 2G) (23E N, 32G,	15.0 0.0 21.2 23.2 30-39 6/8 6/8 7/9 N, 40B, 32N) (27 N, 37B, 3, 51G, 314G, 38	15 0 45 35 3/14 3/14 3/10 48N, 27G 7N, 38G, 46G, 310 36G) (34H 6G) (34N,	0 0 0 0 0 0 50+ 0/0 0/0 1/4 6, 9G) 18G, G)
Returns BY PERIOD: Oilers Opponents SCORING Gerela LeVias Hopkins Joiner Richardson Dawkins Reed Beirne Campbell Granger Peacock Rhome Pritchard Oilers Opponents RUSHING Dawkins Richardson Hopkins Campbell Granger Rhome LeVias Naponic C. Johnson Smiley	S 1 49 51 TD RU 0 0 5 0 3 3 3 0 3 2 2 2 0 1 0 1 1 1 1 1 0 1 1 1 0 2 3 10	57 92 PA 0 5 0 3 3 1 0 0 2 1 2 25 No 124 103 57 59 51 9 7 7 3 3 5 5 1 1	50 89 RT 0 2 0 0 0 0 0 0 0 1 1 0 0 1 2 3 4 Yds 517 368 207 189 169 54 37 12 3 0	23/23 23/23 23/23 44/44 Avg 4.2 3.6 3.6 3.2 3.3 4.0 0.0	18/32 18/32 14/30 Lg 49 11 24 11 24 11 24	3 - PTS - 217 - 352 - S TP - 0 777 - 0 30 - 0 18 - 0 18 - 0 18 - 0 12 - 0 6 -	Hopkins Lewis Reed Oilers Opponents FIELD GOAL Gerela Oilers Opponents Gerela: (46N, (40N, 34G) (448G) (26G, 26, 26, 26) (37G) Opponents: 45N, 43G) (52B, 52 SACKS records not av Oilers 30.0, C	, 8G) (10G) .6N, 48B, 49 .6G) () (41N, (27N) (45G) (4 .2N) (33B, 24 .2N) (33B, 24 .2N) (33B, 24 .2N) (33B, 24	1 1 1 1 5 5 32 1-19 5/5 5/5 1/1 (28G, 33N, 48N 33G) (431G, 4216N, 48N) (23N 33.0	20 15 0 1168 741 20-29 4/5 2/6 7G) (421 , 18G) (3 13G) (47 2G) (23E N, 32G,	15.0 0.0 21.2 23.2 30-39 6/8 6/8 7/9 N, 40B, 32N) (27 N, 37B, 3, 51G, 314G, 38	15 0 45 35 3/14 3/14 3/10 48N, 27G 7N, 38G, 46G, 310 36G) (34H 6G) (34N,	0 0 0 0 0 0 50+ 0/0 0/0 1/4 6, 9G) 18G, G)
Returns BY PERIOD: Oilers Opponents SCORING Gerela LeVias Hopkins Joiner Richardson Dawkins Reed Beirne Campbell Granger Peacock Rhome Pritchard Oilers Opponents RUSHING Dawkins Richardson Hopkins Campbell Granger Rome LeVias Naponic C. Johnson Smiley Oilers	S 1 49 51 TD RU 0 0 5 0 3 3 3 0 3 2 2 2 0 1 0 1 1 1 1 1 0 1 1 1 0 2 3 10	57 92 PA 0 5 0 3 1 0 0 2 1 1 0 0 0 0 1 1 2 2 5 No 1 1 4 1 9 7 3 5 1 4 1 9 1 1 1 1 1 1 1 1 1 1 1 1 1 1 1 1	50 89 RT 0 0 0 0 0 0 0 0 0 0 0 0 1 0 0 0 1 2 3 4 7 4 5 17 3 68 2 20 7 189 169 5 4 3 7 12 3 0 15 6 16 7 17 12 3 0 0 17 12 6 18	23/23 PAT 23/23 23/23 44/44 Avg 4.2 3.6 3.6 3.2 3.3 4.0 0.6 0.6 0.6 0.6 0.6 0.6 0.6 0	18/32 18/32 14/30 Lg 49 34 11 24 11 26 49 15	3 - PTS - 217 - 352 - S TP - 0 77 - 0 30 - 0 18 - 0 18 - 0 12 - 0 6 - 0 6 - 0 6 - 0 6 - 0 6 - 0 6 - 0 6 - 1 2 - 1 217 - 1 352 - TD - 2 - 1 217 - 1 352 - 1 217	Hopkins Lewis Reed Oilers Opponents FIELD GOAL Gerela Oilers Opponents Gerela: (46N, (40N, 34G) (448G) (26G, 26, 26, 26) (37G) Opponents: 45N, 43G) (52B, 52 SACKS records not av Oilers 30.0, C	, 8G) (10G) .6N, 48B, 49 .6G) () (41N, (27N) (45G) (4 .2N) (33B, 24 .2N) (33B, 24 .2N) (33B, 24 .2N) (33B, 24	1 1 1 1 5 5 32 1-19 5/5 5/5 1/1 (28G, 33N, 48N 33G) (431G, 4216N, 48N) (23N 33.0	20 15 0 1168 741 20-29 4/5 2/6 7G) (421 , 18G) (3 13G) (47 2G) (23E N, 32G,	15.0 0.0 21.2 23.2 30-39 6/8 6/8 7/9 N, 40B, 32N) (27 N, 37B, 3, 51G, 314G, 38	15 0 45 35 3/14 3/14 3/10 48N, 27G 7N, 38G, 46G, 310 36G) (34H 6G) (34N,	0 0 0 0 0 0 50+ 0/0 0/0 1/4 6, 9G) 18G, G)
Returns BY PERIOD: Oilers Opponents SCORING Gerela LeVias Hopkins Joiner Richardson Dawkins Reed Beirne Campbell Granger Peacock Rhome Pritchard Oilers Opponents RUSHING Dawkins Richardson Hopkins Campbell Granger Rhome LeVias Naponic C. Johnson Smiley	S 1 49 51 TD RU 0 0 5 0 3 3 3 0 3 2 2 2 0 1 0 1 1 1 1 1 0 1 1 1 0 2 3 10	57 92 PA 0 5 0 3 3 1 0 0 2 1 2 25 No 124 103 57 59 51 9 7 7 3 3 5 5 1 1	50 89 RT 0 2 0 0 0 0 0 0 0 1 1 0 0 1 2 3 4 Yds 517 368 207 189 169 54 37 12 3 0	23/23 PAT 23/23 23/23 44/44 Avg 4.2 3.6 3.6 3.2 3.3 4.0 0.6 0.6 0.6 0.6 0.6 0.6 0.6 0	18/32 18/32 14/30 Lg 49 34 11 24 11 26 49 15	3 - PTS - 217 - 352 - S TP - 0 77 - 0 30 - 0 18 - 0 18 - 0 12 - 0 6 - 0 6 - 0 6 - 0 6 - 0 6 - 0 6 - 0 6 - 1 2 - 1 217 - 1 352 - TD - 2 - 1 217 - 1 352 - 1 217	Hopkins Lewis Reed Oilers Opponents FIELD GOAL Gerela Oilers Opponents Gerela: (46N, (40N, 34G) (448G) (26G, 26, 26, 26) (37G) Opponents: 45N, 43G) (52B, 52 SACKS records not av Oilers 30.0, C	, 8G) (10G) .6N, 48B, 49 .6G) () (41N, (27N) (45G) (4 .2N) (33B, 24 .2N) (33B, 24 .2N) (33B, 24 .2N) (33B, 24	1 1 1 1 5 5 32 1-19 5/5 5/5 1/1 (28G, 3 3N, 48N 33G) (4 31G, 42 6N, 48I N) (23N 33.0	20 15 0 1168 741 20-29 4/5 2/6 7G) (421 , 18G) (3 13G) (47 2G) (23E N, 32G,	15.0 0.0 21.2 23.2 30-39 6/8 6/8 7/9 N, 40B, 32N) (27 N, 37B, 3, 51G, 314G, 38	15 0 45 35 3/14 3/14 3/10 48N, 27G 7N, 38G, 46G, 310 36G) (34H 6G) (34N,	0 0 0 0 0 0 50+ 0/0 0/0 1/4 6, 9G) 18G, G)
Returns BY PERIOD: Oilers Opponents SCORING Gerela LeVias Hopkins Joiner Richardson Dawkins Reed Beirne Campbell Granger Peacock Rhome Pritchard Oilers Opponents RUSHING Dawkins Richardson Hopkins Campbell Granger Rhome LeVias Naponic C. Johnson Smiley Oilers Opponents	S 1 49 51 TD RU 0 0 5 0 3 3 0 3 2 2 2 2 2 0 0 1 1 1 1 1 1 0 0 0 23 10 44 16	57 92 PA 0 5 0 3 1 0 0 0 0 0 12 25 1 10 9 7 3 5 1 419 466	50 89 RT 0 2 0 0 0 0 0 0 0 0 1 1 0 0 7 4 517 368 207 189 54 37 12 3 0 1556 1793	23/23 44/44 Avg 4.2 3.6 3.2 3.3 4.0 0.6 0.0 3.7 3.8	18/32 18/32 14/30 Lg 34 12 28 15 11 11 9 0	3 - PTS - 217 - 352 - S TP - 0 77 - 0 30 - 0 18 - 0	Hopkins Lewis Reed Oilers Opponents FIELD GOAL Gerela Oilers Opponents Gerela: (46N, (40N, 34G) (4 48G) (26G, 26 (37G) Opponents: 45N, 43G) (52B, 52 SACKS records not av Oilers 30.0, C	, 8G) (10G) 6N, 48B, 49 6G) () (41N, (27N) (45G) (4 2N) (33B, 24 vailable Deponents :	1 1 1 55 32 1-19 5/5 5/5 5/5 1/1 (28G, 3 3G) (2 31G, 44 NN) (23N N-10 1 1 1 1 1 1 1 1 1 1 1 1 1 1 1 1 1 1	20 15 0 1168 741 20-29 4/5 4/5 2/6 7G) (421 , 18G) (3 13G) (47 N, 32G, 1) (44N)	15.0 0.0 21.2 23.2 23.2 30-39 6/8 6/8 7/9 140 25.2 25.2 25.2 25.2 25.2 25.2 25.2 25.	15 0 45 35 40-49 3/14 3/10 48N, 27G 7N, 38G, ; 46G, 310 36G) (34H G) (44N, 55G, 30G)	0 0 0 0 0 0 0 0/0 0/0 1/4 6, 9G) 18G, G) N, 42B, (35G)
Returns BY PERIOD: Oilers Opponents SCORING Gerela LeVias Hopkins Joiner Richardson Dawkins Reed Beirne Campbell Granger Peacock Rhome Pritchard Oilers Opponents RUSHING Dawkins Richardson Hopkins Campbell Granger Richardson Hopkins Campbell Campbell Oilers Opponents RUSHING Dawkins Richardson Hopkins Campbell Granger Rhome LeVias Naponic C. Johnson Smiley Oilers Opponents	S 1 49 51 TD RU 0 0 5 0 3 3 3 3 2 2 2 2 0 1 0 1 1 1 1 1 0 23 10 44 16	57 92 PA 0 5 0 3 1 0 0 0 0 0 12 25 1 10 9 7 3 5 1 419 466	50 89 RT 0 0 0 0 0 0 0 0 0 0 1 0 0 0 1 2 3 4 74ds 207 189 169 54 37 12 3 0 0 1556 1793	23/23 23/23 23/23 44/44 Avg 4.2 3.6 3.2 3.3 4.0 0.6 0.0 3.7 3.8	18/32 18/32 14/30 Lg 49 49 11 11 11 11 11 11 12 14 12 14 17 18 18 18 18 18 18 18 18 18 18 18 18 18	3 - PTS - 217 - 352 - S TP - 0 77 - 0 30 - 0 18 - 0 18 - 0 12 - 0 6 - 0 6 - 0 6 - 0 6 - 0 6 - 1 2 - 1 217 - 1 352 - 1 217 - 1 352 - 1 217 - 1 352 - 1 1 - 1 0 0 - 0 10 - 16 - 16 - 16	Hopkins Lewis Reed Oilers Opponents FIELD GOAL Gerela Oilers Opponents Gerela: (46N, (40N, 34G) (448G) (26G, 26 (37G)) Opponents: 45N, 43G) (57 (39G) (52B, 52 (37G)) TACKLES (Serecords not avoilers 30.0, C	, 8G) (10G) .6N, 48B, 49 .6G) () (41N, .(27N) (40N, .7N) (45G) (4 .2N) (33B, 24 	1 1 1 55 32 1-19 5/5 5/5 5/5 5/5 1/1 (28G, 3 3N, 48N 33G) (4 31G, 44) (23NTotal)	20 15 0 1168 741 20-29 4/5 4/5 2/6 7G) (42P , 18G) (3 13G) (47 2G) (23E N, 32G, 4) (44N)	15.0 0.0 21.2 23.2 23.2 30-39 6/8 6/8 7/9 1, 40B, 32N) (27 1, 40B, 3, 51G, 1, 40B, 3, 51G, 1, 20B, 1, 20	15 0 45 35 40-49 3/14 3/10 48N, 27G 7N, 38G, 46G, 310 36G) (34H G) (44N, 55G, 30G)	0 0 0 0 0 0 0 0/0 1/4 3, 9G) 18G, G) N, 42B, (35G)
Returns BY PERIOD: Oilers Opponents SCORING Gerela LeVias Hopkins Joiner Richardson Dawkins Reed Beirne Campbell Granger Peacock Rhome Pritchard Oilers Opponents RUSHING Dawkins Richardson Hopkins Campbell Granger Campbell Granger Peacock Rhome Pittchard Oilers Opponents RUSHING Dawkins Richardson Hopkins Campbell Granger Rhome LeVias Naponic C. Johnson Smiley Oilers Opponents PASSING C. Johnson	S 1 49 51 TD RU 0 0 5 0 3 3 3 0 3 2 2 2 0 1 0 1 1 1 1 1 0 1 1 1 0 23 10 44 16	57 92 PA 0 5 0 3 1 0 0 0 0 0 12 25 1 10 9 7 3 5 1 419 466	50 89 RT 0 2 0 0 0 0 0 0 0 0 0 0 1 1 0 0 1 2 3 4 7 4 517 3 6 8 207 189 169 54 37 12 3 0 1556 1793	1 4 61 120 PAT 23/23 23/23 44/44 Avg 4.2 3.6 3.6 3.6 3.6 3.6 3.7 3.8 4.0 0.6 0.0 0.6 0.0 51.2 51.2 51.2	18/32 18/32 14/30 Lg 49 34 11 24 11 24 11 24 11 24 12 11 24 11 24 11 24 11 24 11 24 11 24 11 24 11 24 11 24 11 24 11 24 11 24 11 24 11 24 11 24 11 24 11 11 11 11 11 11 11 11 11 11 11 11 11	3 - PTS - 217 - 352 - S TP - 0 77 - 0 30 - 0 18 - 0 18 - 0 12 - 0 6 - 0 6 - 0 6 - 0 6 - 0 6 - 0 6 - 0 6 - 1 2 - 1 217 - 1 352 - 1 217 - 1 352 - 2 2 - 2 3 - 3 1 - 1 0 - 0 0 - 0 10 - 16 - 16 - 37 - 38 - 1 1 - 1 0 - 0 0 - 0 10 - 16 - 37 - 38 - 4 1 - 4 0 - 6 0 - 6 0 - 6 0 - 6 0 - 7 - 7 - 8 - 8 - 8 - 9 - 9 - 9 - 9 - 10 - 16 - 8 - 8 - 8 - 8 - 9 - 9 - 9 - 9 - 10 - 16 - 8 - 8 - 8 - 8 - 9 - 9 - 9 - 9 - 9 - 10 - 16 - 8 - 8 - 8 - 8 - 9 - 9 - 9 - 9 - 9 - 9 - 9 - 10 - 16 - 8 - 8 - 8 - 8 - 9 - 9 - 9 - 9 - 9 - 9 - 9 - 9 - 9 - 9	Hopkins Lewis Reed Oilers Opponents FIELD GOAL Gerela Oilers Opponents Gerela: (46N, (40N, 34G) (448G) (26G, 26 (37G)) Opponents: 45N, 43G) (52B, 52 SACKS records not av Oilers 30.0, C TACKLES (Srecords not av TACKLES	, 8G) (10G) .6N, 48B, 49 .6G) () (41N, (27N) (45G) (4 .2N) (33B, 24 .2N) (33B, 24 .2N) (33B, 24 .2N) (33B, 24 .2N) (33B, 24 .2N) (33B, 24 .2N) (31B) (2N) (31B) (31B	1 1 1 55 32 1-19 5/5 5/5 5/5 1/1 333.0 (23h 48) N) (23h 33.0 0Total)	20 15 0 1168 741 20-29 4/5 4/5 2/6 7G) (421 , 18G) (3 13G) (47 2G) (23E N, 32G, 4) (44N)	15.0 0.0 21.2 21.2 23.2 30-39 6/8 6/8 7/9 N, 40B, 12N) (27 N, 37B, 3, 51G, 3, 8 14.6G, 52 15/124	15 0 45 35 40-49 3/14 3/10 48N, 27G 7N, 38G, 46G, 310 (36G) (34H), 55G, 30G)	0 0 0 0 0 0 0 0/0 1/4 5, 9G) 18G, G) N, 42B, (35G)
Returns BY PERIOD: Oilers Opponents SCORING Gerela LeVias Hopkins Joiner Richardson Dawkins Reed Beirne Campbell Granger Peacock Rhome Pritchard Oilers Opponents RUSHING Dawkins Richardson Hopkins Campbell Granger Campbell Granger Peacock Rhome Pitchard Oilers Opponents RUSHING Dawkins Richardson Hopkins Campbell Granger Rhome LeVias Naponic C. Johnson Smiley Oilers Opponents	S 1 49 51 TD RU 0 0 5 0 3 3 3 3 0 3 2 2 2 2 2 0 1 1 1 1 1 1 1 0 0 23 10 44 16	57 92 PA 0 5 0 3 1 0 0 0 0 0 12 25 1 10 9 7 3 5 1 419 466	50 89 RT 0 0 0 0 0 0 0 0 0 0 0 0 1 0 0 0 1 2 3 4 Yds 517 368 207 189 169 54 37 12 3 0 1556 1793	23/23 PAT 23/23 23/23 44/44 Avg 4.2 3.6 3.6 3.2 3.3 4.0 0.6 0.6 0.6 0.7 3.8	18/32 18/32 14/30 Lg 49 34 11 24 11 27 49 35 49 49 34 11 24 11 24 11 24 11 24 11 24 11 24 11 24 11 24 11 24 11 24 11 24 11 24 11 24 11 24 11 24 11 24 11 11 11 11 11 11 11 11 11 11 11 11 11	3 - PTS - 217 - 352 - S TP - 0 77 - 0 30 - 0 18 - 0 18 - 0 12 - 0 6 - 0 6 - 0 6 - 0 6 - 0 6 - 0 6 - 0 6 - 1 2 - 1 217 - 1 352 - 1 217 - 1 352 - 1 217 - 1 352 - 1 217 - 1 352 - 1 217 - 1 352 - 1 217 - 1 352 - 1 217 - 1 352 - 1 217 - 1 352 - 1 217 - 1 352 - 1 217 - 1 352 - 1 217 - 1 352 - 1 217 - 1 352 - 1 217 - 1 352 - 1 217 - 1 352 - 1 217 - 1 352 - 1 217 - 1 352	Hopkins Lewis Reed Oilers Opponents FIELD GOAL Gerela Oilers Opponents Gerela: (46N, (40N, 34G) (4 48G) (26G, 26 (37G)) Opponents: 45N, 43G) (539G) (52B, 52 545) SACKS records not avoilers 30.0, Components and avoilers 30.0, Components and avoilers 30.0, Components 30.0, Component	, 8G) (10G) 6N, 48B, 49 6G) () (41N, (27N) (45G) (4 2N) (33B, 24 vailable Deponents and the components of the component of the c	1 1 1 55 32 1-19 5/5 5/5 5/5 1/1 (28G, 3 3N, 48N 33G) (4 31G, 4 48N 1) (23NTotal)	20 15 0 1168 741 20-29 4/5 4/5 2/6 (G) (421; 13G) (47 2G) (23E, N, 32G, N, 32G, V, 32G	15.0 0.0 0.0 0.0 0.0 0.0 0.0 0.0 0.0 0.0	15 0 45 35 35 40-49 3/14 3/10 48N, 27G 7N, 38G, 14GG) (34H 8G) (34H 8G) (34H 8G) (44N, 55G, 30G)	0 0 0 0 0 0 0 0 0/0 1/4 5, 9G) 18G, 3) N, 42B, ((35G)
Returns BY PERIOD: Oilers Opponents SCORING Gerela LeVias Hopkins Joiner Richardson Dawkins Reed Beirne Campbell Granger Peacock Rhome Pritchard Oilers Opponents RUSHING Dawkins Richardson Hopkins Campbell Granger Richardson Hopkins Campbell Granger Rhome LeVias Naponic C. Johnson Smiley Oilers Opponents PASSING C. Johnson Rhome Naponic	S 1 49 51 TD RU 0 0 5 0 3 3 3 0 3 2 2 2 0 1 0 1 1 1 1 1 0 1 1 1 0 23 10 44 16	57 92 PA 0 5 0 3 1 0 0 0 0 0 12 25 1 10 9 7 3 5 1 419 466	50 89 RT 0 2 0 0 0 0 0 0 0 0 0 0 1 1 0 0 7 4 2 3 68 207 189 169 54 37 12 3 0 1556 1793 Cmp 144 88 6	23/23 23/23 23/23 24/44 Avg 4.2 3.6 3.6 3.2 3.3 4.0 0.6 0.0 3.7 3.8 Pci 51.2 52.4 30.0	18/32 18/32 14/30 Lg 49 34 11 24 11 11 11 11 11 11 11 11 11 11 11 11 11	3 - PTS - 217 - 352 - S TP - 0 77 - 0 30 - 0 18 - 0 18 - 0 12 - 0 12 - 0 6 - 0 6 - 0 6 - 0 6 - 0 6 - 1 2 - 1 217 - 1 352 - 1 217 - 1 352 - 1 217 - 1 352 - 1 217 - 1 352 - 1 217 - 1 352 - 1 217 - 1 352 - 1 352 - 1 353 - 1 1 1 - 1	Hopkins Lewis Reed Oilers Opponents FIELD GOAL Gerela Oilers Opponents Gerela: (46N, (40N, 34G) (4 48G) (26G, 26 (37G)) Opponents: 45N, 43G) (57 39G) (52B, 52 52 52 52 52 52 52 52 52 52 52 52 52	, 8G) (10G) 6N, 48B, 49 6G) () (41N, (27N) (40N, 7N) (45G) (4 2N) (33B, 24 vailable Dpponents: olo-Assists vailable	1 1 1 55 32 1-19 5/5 5/5 5/5 1/1 (28G, 3 N, 48N 33G) (4 31G, 44 16N, 48I N) (23N	20 15 0 1168 741 20-29 4/5 2/6 7G) (42P , 18G) (3 13G) (47 2G) (23E N, 32G, 4) (44N)	15.0 0.0 21.2 23.2 23.2 23.2 30-39 6/8 6/8 7/9 18.2 N, 40B, 32N) (27 N, 37B, 3, 51G, 3, 15/124 10/85 8/53	15 0 45 35 35 40-49 3/14 3/10 48N, 27G 7N, 38G, 31G (34H G) (44N, 5G, 30G) 5 6 7 7 7 7 7 7 7 7 7 7 7 7 7 7 7 7 7 7	0 0 0 0 0 0 0 0 0/0 1/4 3, 9G) 18G, 3) N, 42B, (35G)
Returns BY PERIOD: Oilers Opponents SCORING Gerela LeVias Hopkins Joiner Richardson Dawkins Reed Beirne Campbell Granger Peacock Rhome Pritchard Oilers Opponents RUSHING Dawkins Richardson Hopkins Campbell Granger Campbell Granger Peacock Rhome Pitchard Oilers Opponents RUSHING Dawkins Richardson Hopkins Campbell Granger Rhome LeVias Naponic C. Johnson Smiley Oilers Opponents	S 1 49 51 TD RU 0 0 5 0 3 3 3 3 0 3 2 2 2 2 0 1 1 1 1 1 1 1 0 0 23 10 44 16	57 92 PA 0 5 0 3 1 0 0 0 0 0 12 25 1 10 9 7 3 5 1 419 466	50 89 RT 0 0 0 0 0 0 0 0 0 0 0 0 1 0 0 0 1 2 3 4 Yds 517 368 207 189 169 54 37 12 3 0 1556 1793	23/23 PAT 23/23 23/23 44/44 Avg 4.2 3.6 3.6 3.2 3.3 4.0 0.6 0.6 0.6 0.7 3.8	18/32 18/32 14/30 Lg 49 49 15 11 11 24 11 24 11 11 24 11 11 11 11 11 11 11 11 11 11 11 11 11	3 - PTS - 217 - 352 - S TP - 0 77 - 0 30 - 0 18 - 0 18 - 0 12 - 0 6 - 0 6 - 0 6 - 0 6 - 0 6 - 0 6 - 0 6 - 1 2 - 1 217 - 1 352 - 1 217 - 1 352 - 1 217 - 1 352 - 1 217 - 1 352 - 1 217 - 1 352 - 1 217 - 1 352 - 1 217 - 1 352 - 1 217 - 1 352 - 1 217 - 1 352 - 1 217 - 1 352 - 1 217 - 1 352 - 1 217 - 1 352 - 1 217 - 1 352 - 1 217 - 1 352 - 1 217 - 1 352 - 1 217 - 1 352	Hopkins Lewis Reed Oilers Opponents FIELD GOAL Gerela Oilers Opponents Gerela: (46N, (40N, 34G) (4 48G) (26G, 26 (37G)) Opponents: 45N, 43G) (539G) (52B, 52 545) SACKS records not avoilers 30.0, Components and avoilers 30.0, Components and avoilers 30.0, Components 30.0, Component	, 8G) (10G) .6N, 48B, 49 .6G) () (41N, .(27N) (45G) (4 .2N) (33B, 24 	1 1 1 55 32 1-19 5/5 5/5 5/5 1/1 1/1 (28G, 3 3) (4 48N N) (23N -Total)	20 15 0 1168 741 20-29 4/5 4/5 2/6 (G) (421; 13G) (47 2G) (23E, N, 32G, N, 32G, V, 32G	15.0 0.0 0.0 0.0 0.0 0.0 0.0 0.0 0.0 0.0	15 0 45 35 40-49 3/14 3/10 48N, 27G 7N, 38G, 46G, 310 36G) (34H, 15G, 30G) 88G, 30G) 86G, 30G 15G, 30G)	0 0 0 0 0 0 0 0 0/0 1/4 5, 9G) 18G, 3) N, 42B, ((35G)
Returns BY PERIOD: Oilers Opponents SCORING Gerela LeVias Hopkins Joiner Richardson Dawkins Reed Beirne Campbell Granger Peacock Rhome Pritchard Oilers Opponents RUSHING Dawkins Campbell Granger Rhome LeVias Naponic C. Johnson Smiley Oilers Opponents PASSING C. Johnson Rhome Naponic LeVias Naponic LeVias	S 1 49 51 TD RU 0 0 5 0 3 3 3 2 2 2 0 1 0 1 1 1 1 1 0 1 1 1 0 23 10 44 16 Att	57 92 PA 0 5 0 3 1 0 0 0 0 0 12 25 1 10 9 7 3 5 1 419 466	50 89 RT 0 2 0 0 0 0 0 0 0 1 0 0 1 3 4 Yds 517 368 207 189 169 54 37 12 3 0 15566 1793	23/23 23/23 23/23 44/44 Avg 4.2 3.6 3.6 3.2 3.3 4.0 0.0 3.7 3.8 Pct 51.2 52.4 30.0 0.0	18/32 18/32 18/32 14/30 Lg 49 34 11 24 11 25 49 35	3 - PTS - 217 - 352 - S TP - 0 77 - 0 30 - 0 18 - 0 18 - 0 12 - 0 6 - 0	Hopkins Lewis Reed Oilers Opponents FIELD GOAL Gerela Oilers Opponents Gerela: (46N, (40N, 34G) (448G) (26G, 26 (37G)) Opponents: 45N, 43G) (57 (39G) (52B, 52 (37G)) FIELD GOAL Gerela: (46N, (40N, 34G) (448G) (26G, 26 (37G)) Opponents: 45N, 43G) (57 (39G) (52B, 52 (37G)) FIELD GOAL GERELA:	, 8G) (10G) .6N, 48B, 49 .6G) () (41N, .(27N) (45G) (4 .2N) (33B, 24 	1 1 1 55 32 1-19 5/5 5/5 5/5 1/1 33G) (286, 33G) (4 66N, 48N N) (23NTotal)	20 15 0 1168 741 20-29 4/5 4/5 2/6 7G) (421 , 18G) (3 13G) (47 2G) (23E N, 32G, 41) (44N)	15.0 0.0 21.2 21.2 22.2 30-39 6/8 6/8 7/9 N, 40B, 15/2N) (27 15/124 10/85 8/53 0/0	15 0 45 35 35 40-49 3/14 3/10 48N, 27G 7N, 38G, 14GG) (34H 8G) (34H 8G) (34H 8G) (44N, 55G, 30G) 566 566 566 566 566 566 566 566 566 56	0 0 0 0 0 0 0 0/0 1/4 5, 9G) 18G, G) N, 42B, 1 (35G)

	USUAL STARTING LINEUP
OFFEN	ISE
WR	Charlie Joiner (18)
	Jim Beirne (81)
LT	Walt Suggs (76)
LG	Ken Gray (62)
C	Bobby Maples (50)
RG	Elbert Drungo (75)
RT	Glen Ray Hines (78)
TE	Alvin Reed (89)
WR	Jerry LeVias (23)
QB	Charley Johnson (12)
QD	Jerry Rhome (17)
RB	Mike Richardson (24)
IND	Woody Campbell (35)
FB	Joe Dawkins (34)
10	Hoyle Granger (32)
	Hoyle Granger (32)
DEFEN	
LE	Pat Holmes (79)
LT	Willie Parker (74)
RT	Tom Domres (71)
RE	Elvin Bethea (65)
LLB	Olen Underwood (56)
	George Webster (90)
MLB	Garland Boyette (52)
RLB	Ron Pritchard (58)
LCB	Leroy Mitchell (41)
RCB	Zeke Moore (22)
SS	Ken Houston (29)
FS	Johnny Peacock (44)
	ALISTS
K	Roy Gerela (3)
P	Spike Jones (11)
Pro Bo	owl
Asst. C (LB), F.	one); Head Coach : Wally Lemm Coaches : Joe Childress (off. backs), Hugh Devore A. Dry (OL), Bud McFadin (DL), Fran Polsfoot (WR), chlinkman (DB)

FC EAST	W	L	Т	Pct
Baltimore	11	2	1	.846
* Miami	10	4	0	.714
N.Y. Jets	4	10	0	.286
Buffalo	3	10	1	.231
Boston Patriots	2	12	0	.143
AFC CENTRAL	W	L	Т	Pct
Cincinnati	8	6	0	.571
Cleveland	7	7	0	.500
Pittsburgh	5	9	0	.357
Houston	3	10	1	.231
AFC WEST	W	L	Т	Pct
Oakland	8	4	2	.667
Kansas City	7	5	2	.583
San Diego	5	6	3	.455
Denver	5	8	1	.385
NATIONAL FOOT				
NFC EAST	w	<u>UNFERE</u> L	т	Pct
NFC EAST Dallas N.Y. Giants	W 10 9	L 4 5	T 0 0	Pct .714 .643
NFC EAST Dallas N.Y. Giants St. Louis	W 10 9	L 4 5	T 0 0	Pct .714 .643 .615
NFC EAST Dallas N.Y. Giants St. Louis Washington	W 10 9 8 6	L 4 5 5	T 0 0 1 0	Pct .714 .643
NFC EAST Dallas N.Y. Giants St. Louis Washington Philadelphia	W 10 9 8 6 3	L 4 5	T 0 0 1 0	Pct .714 .643 .615 .429
IFC EAST Dallas N.Y. Giants St. Louis Washington Philadelphia IFC CENTRAL	W 10 9 8 6 3 W	L 4 5 5 8 10 L	T 0 0 1 0 1 T	Pct .714 .643 .615 .429 .231 Pct
NFC EAST Dallas N.Y. Giants St. Louis Washington Philadelphia NFC CENTRAL Minnesota	W 10 9 8 6 3 W 12	L 4 5 5 8 10 L 2	T 0 0 1 0 1 T	Pct .714 .643 .615 .429 .231 Pct .857
Dallas N.Y. Giants St. Louis Washington Philadelphia NFC CENTRAL Minnesota Detroit	W 10 9 8 6 3 W 12	L 4 5 5 8 10 L 2 4	T 0 0 1 0 1 T 0 0 0	Pct .714 .643 .615 .429 .231 Pct .857
NFC EAST Dallas N.Y. Giants St. Louis Washington Philladelphia NFC CENTRAL Minnesota * Detroit Chicago	W 10 9 8 6 3 W 12 10 6	L 4 5 5 8 10 L 2 4 8	T 0 0 1 T 0 0 0 0	Pct .714 .643 .615 .429 .231 Pct .857 .714
NFC EAST Dallas N.Y. Giants St. Louis Washington Philadelphia NFC CENTRAL Minnesota Detroit Chicago Green Bay	W 10 9 8 6 3 W 12 10 6 6	L 4 5 5 8 10 L 2 4 8	T 0 0 1 0 1 T 0 0 0 0 0	Pct .714 .643 .615 .429 .231 Pct .857 .714 .429
IFC EAST Dallas N.Y. Giants St. Louis Washington Philadelphia IFC CENTRAL Minnesota * Detroit Chicago Green Bay IFC WEST	W 10 9 8 6 3 W 12 10 6 6 W	L 4 5 5 8 10 L 2 4 8 8 L	T 0 0 1 1 T 0 0 0 0 T	Pct .714 .643 .615 .429 .231 Pct .857 .714 .429 .429
NFC EAST Dallas N.Y. Giants St. Louis Washington Philadelphia NFC CENTRAL Minnesota Detroit Chicago Green Bay NFC WEST San Francisco	W 10 9 8 6 3 W 12 10 6 6 W 10	L 4 5 5 8 10 L 2 4 8 8 L 3	T 0 0 1 1 T 0 0 0 0 T 1	Pct .714 .643 .615 .429 .231 Pct .857 .714 .429 .429 Pct
NFC EAST Dallas N.Y. Giants St. Louis Washington Philadelphia NFC CENTRAL Minnesota * Detroit Chicago Green Bay NFC WEST San Francisco Los Angeles	W 10 9 8 6 3 W 12 10 6 6 W 10 9	L 4 5 5 8 8 10 L 2 4 8 8 L 3 4	T 0 0 1 T 0 0 0 T 1 1 1	Pct .714 .643 .615 .429 .231 Pct .857 .714 .429 Pct .769 .692
NFC EAST Dallas N.Y. Giants St. Louis Washington Philadelphia NFC CENTRAL Minnesota Detroit Chicago Green Bay NFC WEST San Francisco	W 10 9 8 6 3 W 12 10 6 6 W 10	L 4 5 5 8 10 L 2 4 8 8 L 3	T 0 0 1 1 T 0 0 0 0 T 1	Pct .714 .643 .615 .429 .231 Pct .857 .714 .429 .429 Pct

2ND PLACE AFL EAST

DATE	OPPONENT	SCORE	W/L	ATT
Sep. 14	at Oakland	17-21	L	49,361
Sep. 21	at Buffalo	17-3	W	40,146
Sep. 28	MIAMI	22-10	W	41,086
Oct. 5	BUFFALO	28-14	W	46,485
Oct. 12	at Kansas City	0-24	L	45,805
Oct. 19	at New York	17-26	L	63,841
Oct. 26	DENVER	24-21	W	45,348
Nov. 2	at Boston	0-24	L	19,006
Nov. 9	CINCINNATI	31-31	Т	45,298
Nov. 16	at Denver	20-20	Т	45,002
Nov. 23	at Miami	32-7	W	27,218
Nov. 27	SAN DIEGO	17-21	L	40,065
Dec. 6	NEW YORK	26-34	L	51,923
Dec. 14	BOSTON	27-23	W	39,215
Dec. 21	at Oakland	7-56	L	53,539
		TITAN	S	OPP

	TITANS	OPP
Total First Downs	256	183
Rushing	95	77
Passing	146	93
Penalty	15	13
3rd Down: Made/Att		
4th Down: Made/Att		
Possession Avg.	25:43	34:17
Total Net Yards	4531	3773
Avg. Per Game	323.6	269.5
Total Plays	965	833
Avg. Per Play	4.7	4.5
Net Yards Rushing	1706	1556
Avg. Per Game	121.9	111.1
Total Rushes	440	430
Net Yards Passing	2825	2217
Avg. Per Game	201.8	158.4
Sacked/Yards Lost	36/322	32/278
Gross Yards	3147	2495
Att./Comp.	489/239	371/167
Completion Pct.	48.9	45.0
Had Intercepted	31	23
Punts/Average	70/38.9	85/43.1
Net Punting Avg.	70/35.8	85/36.8
Penalties/Yards	70/730	61/592
Fumbles/Ball Lost	24/17	27/17
Touchdowns	31	33
Rushing	12	10
Passing	15	18
Returns	4	5
BY PERIODS 1 2	3 4	OT PTS

Oilers		28	84	5	8 10	В	0	278
Opponents		92	82	5	1 5	4	0	279
SCORING	TD	RU	PA	RT	PAT	FG	s	TP
Gerela	0	0	0	0	29/29	19/40	0	86
Hopkins	5	4	1	0			0	30
LeVias	5	0	5	0			0	30
Beirne	4	0	4	0			0	26
Granger	4	3	1	0			0	24
Beathard	2	2	0	0			0	12
Reed	2	0	2	0			0	12
Trull	2	2	0	0			0	12
Campbell	1	1	0	0			0	6
Domres	1	0	0	1			0	6
Haik	1	0	1	0			0	6
Houston	1	0	0	1			0	6
Johnson	1	0	1	0			0	6
Moore	1	0	0	1			0	6
Peacock	1	0	0	1			0	6
Bethea	0	0	0	0			1	2
Richardson	0	0	0	0			0	2
Oilers Opponents	31 33	12 10	15 18	0 5	29/29 33/33	19/40 16/30	1 0	278 279

2-Pt Conversions: Beirne, Richardson Oilers 2-2, Opponents 0-0

RUSHING	No	Yds	Avg	Lg	TD
Granger	186	740	4.0	23	3
Hopkins	131	473	3.6	43t	4
Burrell	41	147	3.6	19	0

PASSING	Att	Cmp	Pct	Yards	Yds/Att	TD	Int	Lg	Sk/Yds	Rating
Beathard	370	180	48.6	2455	6.64	10	21	86t	22/205	55.6
Trull	75	34	45.3	469	6.25	3	6	57	11/85	45.9
Davis	42	25	59.5	223	5.31	2	4	22	3/32	50.1
LeVias	2	0	0.0	0	0.00	0	0	0	0/0	39.6
Oilers	489	239	48.9	3147	6.44	15	31	86t	36/322	53.4
Opponents	371	167	45.0	2495	6.73	18	23	79t	32/278	58.0

(6-6-2 RE	GUL	AR SI	EASO	N. 0-	l PL	AYOF	FS) • ¦
Campbell			28	98	3.5	10	1
Beathard			19	89	4.7	16	2
Richardson			5	51	10.2	28	0
Johnson			11	42	3.8	9	0
Trull			8	25	3.1	7	
Haik			2	21	10.5	11	0
LeVias			6	18	3.0	10	0
Davis Oilers			3 440	2	0.7 3.9	4 43t	0 12
				1706 1556	3.6	43t 56	10
Opponents			430	1330	3.0	30	10
RECEIVING			No	Yds	Avg	Lg	TD
Reed			51	664	13.0	43t	2
LeVias			42	696	16.6	86t	5
Beirne			42	540	12.9	37t	4
Hopkins			29	338	11.7	56	1
Haik			27	375	13.9	42	1
Granger			27	330	12.2	53	1
Campbell			7	82	11.7	37	0
Joiner			7	77	11.0	16	0
Burrell			5	28	5.6	8	0
Johnson			2	17	8.5	16	1
Oilers				3147	13.2	86t	15
Opponents			167	2495	14.9	79t	18
INTERCEPT	IONS		No	Yds	Avg	Lg	TD
Farr			6	48	8.0	35	0
Houston			4	87	21.8	51t	1
Moore			4	71	17.8	51t	1
Hicks			4	36	9.0	20	0
Peacock			2	56	28.0	39	0
Webster			2	35	17.5	26	0
Underwood			1	2	2.0	2	0
Oilers			23	335	14.6	51t	2
Opponents			31	441	14.2	57t	3
PUNTING	No	Yds	Avg	Net	ТВ	In	Lg B
Gerela	41	1656	40.4		0		70 0
Burrell	29	1066	36.8		1	0	56 0
Oilers	70	2722	38.9	35.8	1	0	70 0
Opponents	85	3660	43.1	36.8	7	0	78 0
PUNT RETU	RNS	No	FC	Yds	Avg	Lg	TD

Opponents 85	3660	43.1	36.8	7	0 78	0
PUNT RETURNS	No	FC	Yds	Avg	Lg	TD
LeVias	35	11	292	8.3	46	0
Richardson	7	7	93	13.3	27	0
Burrell	1	0	6	6.0	6	0
Oilers	43	18	391	9.1	46	0
Opponents	37	14	196	5.3	34	0

KICKOFF RETURNS	No	Yds	Avg	Lg	TD
LeVias	38	940	24.7	87	0
Burrell	5	101	20.2	32	0
Joiner	3	73	24.3	28	0
Reed	3	0	0.0	0	0
Houston	0	27		20	0
Oilers	49	1141	23.3	87	0
Opponents	38	792	20.8	51	0
FIELD GOALS	1-19	20-29	30-39	40-49	50+
Garala	Q/Q	5/6	3/12	1/8	1/5

Gerela: (59N, 51N, 28G) (23N, 21G) (38G, 17G, 17G, 31G, 30G) (45N, 42N, 54N, 39N) (35N, 41N) (35N, 12G) (44N, 39N, 22G) (35N) (37B, 30B, 60N, 50G) (38N, 47N, 46N, 18G, 19G) (21G, 10G, 18G) (42G) (24G) (48N, 30N, 13G, 19G) Opponents: (47N, 37N, 27N) (14G) (42B, 17G) (44N) (22N, 30G) (45N, 17G, 48G, 45G, 21G) (40N, 21N) (30N, 41N, 30G) (18G) (47N, 27G, 9G) () (25B) (10N, 10G, 38G) (10G, 19G,

9/9

8/9

5/6

3/12

3/5

1/5

1/8

2/9

27G) SACKS

Oilers

Opponents

records not available
Oilers 32.0, Opponents 36.0

TACKLES (Solo-Assists-Total) records not available

USUAL STARTING LINEUP

OFFENSE Jim Beirne (81)

WR

Walt Suggs (76) LT Tom Regner (60) C RG Bobby Maples (50) Sonny Bishop (66) Glen Ray Hines (78) RT ΤE Alvin Reed (89) WR Mac Haik (86) Jerry LeVias (23) QB Pete Beathard (11) RB Roy Hopkins (36)

Hoyle Granger (32)

FΒ

Pat Holmes (79) Carel Stith (70) LE LT RT Tom Domres (71) RE Elvin Bethea (65) LLB MLB George Webster (90) Garland Boyette (52) RLB Olen Underwood (56) LCB Miller Farr (20) Zeke Moore (22) Ken Houston (29) RCB SS W.K. Hicks (33)

Johnny Peacock (44)

SPECIALISTS

Roy Gerela (3) Roy Gerela (3) Ode Burrell (25)

AFL All-Star Game

All-AFL

GM: Don Klosterman; Head Coach: Wally Lemm Asst. Coaches: Joe Childress (off. backs), Hugh Devore (LB), F.A. Dry (OL), Bud McFadin (DL), Fran Polsfoot (WR), Walt Schlinkman (DB)

AMERICAN FOOTBALL LEAGUE STANDINGS

EASTERN DIVISION	W	L	Т	Pct
N.Y. Jets	10	4	0	.714
Houston	6	6	2	.500
Boston Patriots	4	10	0	.286
Buffalo	4	10	0	.286
Miami	3	10	1	.231
WESTERN DIVISION	w	L	Т	Pct
WESTERN DIVISION Oakland	W 12	L 1	T 1	Pct .923
		L 1 3	T 1 0	
Oakland	12	L 1 3 6	T 1 0	.923
Oakland Kansas City	12 11	-	T 1 0 1	.923 .786

DIVISIONAL PLAYOFFS

Kansas City 13, N.Y. JETS 6; OAKLAND 56, Houston 7

AFL CHAMPIONSHIP

Kansas City 17, OAKLAND 7

1968 SEASON (7-7 REGILLAR SEASON O-O PLAVOEES) 2ND PLACE AFL EAST

					196	8 2F	4.1	Ш
DATE	OPPO	ONEN	т	SC	ORE	W/L		ATT
Sep. 9	KANS	SAS C	ITY	- 2	21-26	L	45	5,083
Sep. 14	at Mia	ami		- 2	24-10	W	40	0,067
Sep. 21	at Sa	n Dieg	10		14-30	L		5,217
Sep. 29	OAKL		,0		15-24	Ē		5,098
						_		
Oct. 6	MIAM				7-24	L		5,109
Oct. 13	at Bo				16-0	W		2,502
Oct. 20	NEW	YORK	(14-20	L	51	1,710
Oct. 27	at But	ffalo			30-7	W	34	4,339
Nov. 3	at Cir	ncinna	fi		27-17	W		1,012
Nov. 10		w York		-	7-26),242
			`			_		
Nov. 17	DEN\				38-17	W		3,075
Nov. 28	at Ka	nsas (City		10-24	L	48	3,493
Dec. 7	BUFF	ALO			35-6	W	34	4,110
Dec. 15	BOS1	ΓON		4	15-17	W	34	4,198
					TIT 4 5 11	•		000
Total First D	owns				TITAN:			198
Rushing					9			89
Passing					12	•		96
Penalty					1	3		13
3rd Dow	n: Mad	de/Att						
4th Dow	n: Mad	de/Att						
Possession	Ava.				34:1	7	2	25:43
Total Net Ya					435			3375
		_			310.			241.1
Avg. Per	Game	В						
Total Pla					90			854
Avg. Per	r Play				4.	8		4.0
Net Yards R	ushing	q			180	4		1704
Avg. Per					128.	9		121.7
Total Ru					46			462
						_		
Net Yards P					254			1671
Avg. Pei					182.			119.4
Sacked/	Yards	Lost			29/31	6	33	3/332
Gross Ya	ards				286	4		2003
Att./Com					414/19	1		9/158
							333	
Complet					46.			44.0
Had Inte		ed			2			20
Punts/Avera	ige				73/41.	2	88	/44.1
Net Punting	Avg.				73/34.	1	88	/37.9
Penalties/Ya	ırds				61/64	4	54	1/526
Fumbles/Ba					28/1			17/10
					20/1			
Touchdown:					-	-		26
Rushing					1	•		9
Passing					1	7		13
Returns						5		4
BY PERIOD: Oilers	S	65	2 81		3 5 10	4 0)2	0 0	PTS 303
Opponents		37	75			78	Ö	248
00001110	TD	ъ.,		ВТ	DAT		_	
SCORING	TD	RU	PA	RT	PAT	FG 8/16	<u>S</u>	TP
Walker	0	0	0	_	26/26	8/16	0	50
Haik	8	0	8	0			0	48
Granger	7	7	0	0			0	42
Campbell	6	6	0	0			0	36
Reed	5	0	5	0			0	30
Beirne	4	0	4	0			0	24
Wittenborn	0	0	0	0	11/11	4/13	0	23
Beathard	2	2	0	0			0	12
Farr	2	0	0	2			0	12
Houston	2	0	0	2			0	12
Carwell	1	0	0	1			0	6
Davis	1	1	0	0			0	6
Underwood	0	0	0	0			1	2
Oilers	38	16	17	5	37/37	12/29	1	303
Opponents	26	9	13	4	25/25	21/30	i	248
Opponents	20	9	13	*	23/23	21/30		440
2-Pt Conver	sions:	Oiler	s 0-1, C	Oppon	ents 1-1			
DUCUING				V				

RUSHING	No	Yds	Avg	Lg	TD
Granger	202	848	4.2	47t	7
Campbell	115	436	3.8	37	6
Blanks	63	169	2.7	10	0
Hopkins	31	104	3.4	18	0
Davis	15	91	6.1	20	1
Beathard	18	79	4.4	20	2
Trull	14	47	3.4	15	0
Norton	1	20	20.0	20	0
Haik	2	7	3.5	5	0
Beirne	1	3	3.0	3	0
Oilers	462	1804	3.9	47t	16
Opponents	462	1704	3.7	38	9

(7-7 REGI	JLAI	R SE	ASON	(, 0-0	PLA	YOFFS] • 2
RECEIVING			No	Yds	Avg	Lg	TD
Reed			46	747	16.2	60	5
Haik			32	584	18.3	59t	8
Beirne			31	474	15.3	66t	4
Granger			26	361	13.9	55	0
Campbell			21	234	11.1	39	0
Blanks			13	184	14.2	61	0
Frazier			9	123	13.7	19	0
Taylor			6	90	15.0	35	0
Hopkins			4	40	10.0	26	0
Burrell			2	35	17.5	33	0
Wittenborn			1	-8	-8.0	-8	0
Oilers			191	2864	15.0	66t	17
Opponents			158	2003	12.7	80t	13
- - -							
INTERCEPTI	ONS		No	Yds	Avg	Lg	TD
Houston			5	160	32.0	66t	2
Carwell			4	81	20.3	41	1
Farr			3	104	34.7	52t	2
Hicks			3	42	14.0	28	0
Norton			2	0	0.0	0	0
Webster			1	9	9.0	9	0
Boyette			1	0	0.0	0	0
Underwood			1	0	0.0	0	0
Oilers			20	396	19.8	66t	5
Opponents			25	326	13.0	36	2
PUNTING	No	Yds	Avg	, Net	ТВ	In Lg	ı В
Norton	73	3008			7	0 64	
Oilers	73	3008			7	0 64	
Opponents	88	3882				0 70	0
PUNT RETU	RNS	No	FC	Yds	Avg	Lg	TD
Carwell		27	2	227	8.4	32	0
Blanks		22	6	179	8.1	39	0
Burrell		2	2	26	13.0	15	0
Moore		1	0	11	11.0	11	0
Oilers		52	10	443	8.5	39	0
Opponents		40	7	379	9.5	67t	1
KICKOFF RE	TURN	NS.	No	Yds	Avg	Lq	TD
Moore			32	787	24.6	45	0
Carwell			15	335	22.3	38	0
Burrell			2	70	35.0	40	0
Robertson			2	9	4.5	9	0
Hopkins			1	21	21.0	21	0
Houston			1	13	13.0	13	0
Oilers			53	1235	23.3	45	ő
					_0.5		•
FIELD GOAL	S		1-19	20-29	30-39	40-49	50+

FIELD GOALS	1-19	20-29	30-39	40-49	50 +
Walker	3/3	2/3	2/3	1/6	0/1
Wittenborn	1/2	1/2	1/3	1/4	0/2
Oilers	4/5	3/5	3/6	2/10	0/3
Opponents	4/5	8/10	7/8	2/6	0/1

Walker: () () () () () (21N) (44B, 42N, 39G, 22G, 19G) (27G, 41G) () (18G) (45N, 39G) (37N, 47N) (54N, 42N, 16G) Wittenborn: (47N) (52N, 32N, 34G) (36N) (40N) (53N, 22N) (13B, 40B, 44G, 15G, 25G) () () () () () () () () Opponents: (27G, 33G, 26G, 32G) (22G) (35G, 23G, 48G) (34G) (29N, 31G) (49N) (12G) (45N) (16N, 42N, 28G (20N, 14G, 32G, 28G, 21G) (34N, 12G) (50N, 17G) (40N, 28G, 36G) (42G)

SACKS

records not available

Oilers 33.0, Opponents 29.0

TACKLES (Solo-Assists-Total)

records not available

USUAL STARTING LINEUP

OFFENSE Jim Beirne (81)

WR

Walt Suggs (76) Tom Regner (60) LT C RG Bobby Maples (50) Sonny Bishop (66) Glen Ray Hines (78) RT ΤE Alvin Reed (89) Mac Haik (86) Pete Beathard (11) WR QB Don Trull (10) RB Sid Blanks (42) Woody Campbell (35) Hoyle Granger (32)

DEFENSE

FΒ

Pat Holmes (79) LE LT Willie Parker (74) RT George Rice (72) Elvin Bethea (65) George Webster (90) Garland Boyette (52) RE RLB Olen Underwood (56) LCB RCB Miller Farr (20) Larry Carwell (41) SS Ken Houston (29) FS W.K. Hicks (33)

SPECIALISTS

Wayne Walker (15) John Wittenborn (67) Jim Norton (43)

AFL All-Star Game

All-AFL

GM: Don Klosterman; Head Coach: Wally Lemm Asst. Coaches: Joe Childress (off. backs), Hugh Devore (general coaching), F.A. Dry (OL), Bud McFadin (DL), Fran Polsfoot (WR), Walt Schlinkman (DB)

AMERICAN FOOTBALL LEAGUE STANDINGS

EASTERN DIVISION N.Y. Jets Houston Miami Boston Patriots Buffalo	W 11 7 5 4	L 3 7 8 10 12	T 0 0 1 0	Pct .786 .500 .385 .286
WESTERN DIVISION Oakland Kansas City San Diego Denver Cincinnati	W 12 12 9 5 3	L 2 2 5 9	T 0 0 0 0	Pct .857 .857 .643 .357 .214

WESTERN DIVISION PLAYOFF

OAKLAND 41, Kansas City 6

AFL CHAMPIONSHIP

N.Y. JETS 27, Oakland 23

PASSING	Att	Cmp	Pct	Yards	Yds/Att	TD	Int	Lg	Sk/Yds	Rating
Beathard	223	105	47.1	1559	6.99	7	16	66t	14/150	51.0
Trull	105	53	50.5	864	8.23	10	3	60	9/94	98.3
Davis	86	33	38.4	441	5.13	0	6	55	6/72	26.4
Oilers	414	191	46.1	2864	6.92	17	25	66t	29/316	57.9
Opponents	359	158	44.0	2003	5.58	13	20	80t	33/332	50.9

1967 SEASON (9-4-1 REGULAR SEASON, O-1 PLAYOFFS) · IST PLACE AFL EAST

DATE	OPPONENT	SCORE	W/L	ATT
Sep. 9	KANSAS CITY	20-25	L	28,003
Sep. 17	at Buffalo	20-3	W	41,384
Sep. 24	at San Diego	3-13	L	36,032
Oct. 1	DENVER	10-6	W	21,798
Oct. 15	at New York	28-28	Т	62,729
Oct. 22	at Kansas City	24-19	W	46,365
Oct. 29	BUFFALO	10-3	W	30,060
Nov. 5	at Boston	7-18	L	19,422
Nov. 12	at Denver	20-18	W	30,392
Nov. 26	BOSTON	27-6	W	28,044
Dec. 3	MIAMI	17-14	W	20,979
Dec. 10	OAKLAND	7-19	L	36,375
Dec. 16	SAN DIEGO	24-17	W	19,870
Dec. 23	at Miami	41-10	W	25,982
Dec. 31	at Oakland	7-40	L	53,330
		TITAN	S	OPP

		TITAN	s		OPP
Total First Downs		20	_		233
Rushing		11	1		86
Passing		8	6		126
Penalty		1	0		21
3rd Down: Made/Att					
4th Down: Made/Att					
Possession Avg.		34:1	7		25:43
Total Net Yards		350	3		4055
Avg. Per Game		250.	2		289.6
Total Plays		82	8		910
Avg. Per Play		4.	2		4.5
Net Yards Rushing		212	2		1637
Avg. Per Game		151.	6		116.9
Total Rushes		47	6		424
Net Yards Passing		138	1		2418
Avg. Per Game		98.	6		172.7
Sacked/Yards Lost		20/15	1		25/201
Gross Yards		153	2		2619
Att./Comp.		332/14	5	4	61/228
Completion Pct.		43.	1		49.5
Had Intercepted		2	0		26
Punts/Average		71/42.	6	e	3/41.0
Net Punting Avg.		71/35.	5	6	3/35.0
Penalties/Yards		61/69	8		59/614
Fumbles/Ball Lost		17/	7		29/13
Touchdowns		3	1		18
Rushing		1	2		7
Passing		1	1		10
Returns			8		1
BY PERIODS 1	2	3	4	ОТ	PTS

Oilers		40	89	6	5 6	4	0	258
Opponents		28	56	4	2 7	3	0	199
SCORING	TD	RU	PA	RT	PAT	FG	S	TP
Wittenborn	0	0	0	0	30/30	14/28	0	72
Granger	9	6	3	0			0	54
Campbell	6	4	2	0			0	36
Farr	3	0	0	3			0	18
Houston	3	0	0	3			0	18
Blanks	2	1	1	0			0	12
Bass	1	0	1	0			0	6
Beathard TM	1	1	0	0			0	6
Frazier	1	0	1	0			0	6
Ledbetter TM	1	0	1	0			0	6
Moore	1	0	0	1			0	6
Norton	1	0	0	1			0	6
Reed	1	0	1	0			0	6
Taylor	1	0	1	0			0	6
Oilers	31	12	11	8	30/30	14/28	0	258
Opponents	18	7	10	1	14/14	23/42	1	199

2-Pt Conversions: Oilers 0-1, Opponents 3-4

RUSHING	No	Yds	Avg	Lg	TD
Granger	236	1194	5.1	67	6
Campbell	110	511	4.6	42	4
Blanks	66	206	3.1	16	1
Beathard LG	32	133	4.2	23	1
Beathard TM	32	133	4.2	23	1
Hopkins	13	42	3.2	19	0
Davis	5	23	6.4	10	0
Elkins	2	19	9.5	14	0
Lee TM	5	0	0.0	7	0
Burrell	3	-3	-1.0	2	0
Trull TM	3	-5	-1.7	7	0
Norton	1	-7	-7.0	-7	0
Oilers	476	2122	4.5	67	12
Opponents	424	1637	3.9	35	7

RECEIVING	No	Yds	Ava	Lg	TD
Granger	31	300	9.7	43t	3
Frazier	23	253	11.0	53	1
Taylor	18	233	12.9	23	1
Campbell	17	136	8.0	32	2
Burrell	12	193	16.1	39	0
Reed	11	144	13.1	20	1
Blanks	11	93	8.5	39t	1
Bass	5	42	8.4	15	1
Poole	4	55	13.8	18	0
Ledbetter TM	4	43	10.8	16	1
Elkins	3	32	10.7	16	0
Hopkins	3	9	3.0	7	0
Lee TM	1	-1	-1.0	-1	0
Oilers	143	1532	10.7	53	11
Opponents	228	2619	11.5	44t	10
INTERCEPTIONS	Ma	Vala	A	1	TD

INTERCEPTIONS		No	Yds	Avg	Lg	TD
Farr		10	264	26.4	67	3
Norton		6	73	12.2	26	1
Houston		4	151	37.8	78	2
Hicks		3	122	40.7	62	0
Webster		1	23	23.0	23	0
Underwood		1	8	8.0	8	0
Jancik		1	4	4.0	4	0
Carwell		0	31		31	0
Oilers		26	676	26.0	78	6
Opponents		20	156	7.8	32t	1
DUNTING No.	Vdo	Ava	Not	TD	In La	ь

INDITION	, ,	3023	72.0	55.5	0	0	50	
Oilers	71	3025	42.6	35.5	6	0	58	1
Opponents	63	2583	41.0	35.0	6	0	71	1
PUNT RETUR	RNS	No	FC	Yds	Avg	Lg		TD
Carwell		9	4	154	17.1	54		0
Jancik		6	2	19	3.2	19)	0
Moore		5	1	82	16.4	46	6	0
Blanks		0	2	0			-	0

Opponents	41	12	383	9.3	52	0
KICKOFF RETU	RNS	No	Yds	Avg	Lg	TD
Jancik		16	349	21.8	49	0
Moore		14	405	28.9	92t	1
Carwell		8	164	20.5	27	0
Houston		2	40	20.0	24	0
Campbell		1	19	19.0	19	0
Farr		1	17	17.0	17	0
Hopkins		1	26	26.0	26	0
Reed		1	0	0.0	0	0
Oilers		44	1020	23.2	92t	1
Opponents		51	950	18.6	37	0

255

12.8

54

0

FIELD GOALS	1-19	20-29	30-39	40-49	50+
Wittenborn	2/2	5/5	3/6	4/11	0/4
Oilers	2/2	5/5	3/6	4/11	0/4
Opponents	7/8	1/5	5/9	9/15	1/5

Wittenborn: () (22G, 42G) (31G, 52N) (31N, 46N, 16G) (42N, 52N) (45G) (25G) () (41G, 15G, 51N, 44B, 57N) (47G, 44N, 23G) (32N, 41N, 20G) (46N) (31G) (29G, 38N, 48N, 38G) Opponents: (54G, 25B) (47G, 40N) (14G, 42G, 38N) (46N, 41B, 41N, 38G, 31G) (10G, 27G, 34B, 44N) (40G, 13G, 39B) (47G, 22N) (40G, 12G, 18G, 13B, 50N) (36N, 29N, 43G) (40G, 30G, 50N, 51N) (51N, 24N) (12G, 46N, 32G, 31G, 45G) (18G) (48G)

SACKS

Burrell Oilers

records not available
Oilers 25.0, Opponents 20.0

TACKLES (Solo-Assists-Total) records not available

USUAL STARTING LINEUP

OFFENSE Charles Frazier (28) WR Walt Suggs (76) Bob Talamini (61) LT LG C RG Bobby Maples (50) Sonny Bishop (66) Glen Ray Hines (78) RT

Alvin Reed (89) WR QB Ode Burrell (25) Pete Beathard (11) Woody Campbell (35) FΒ Hoyle Granger (32)

DEFENSE

Pat Holmes (79)
Willie Parker (74)
George Rice (72)
Don Floyd (75)
George Webster (90)
Garland Boyette (52)
Olen Underwood (56)
Miller Farr (20)
W.K. Hicks (33)
Ken Houston (29)
Jim Norton (43)

SPECIALISTS

John Wittenborn (67) Jim Norton (43)

AFL All-Star Game

All-AFL

GM: Don Klosterman; Head Coach: Wally Lemm Asst. Coaches: Joe Childress (off. backs), Hugh Devore (WR), F.A. Dry (OL), Bud McFadin (DL), Wayne Robinson (LB), Walt Schlinkman (DB)

AMERICAN FOOTBALL LEAGUE STANDINGS

EASTERN DIVISION	VV	L	- 1	PCt
Houston	9	4	1	.692
N.Y. Jets	8	5	1	.615
Buffalo	4	10	0	.286
Miami	4	10	0	.286
Boston	3	10	1	.231
WESTERN DIVISION	w	L	Т	Pct
WESTERN DIVISION Oakland	W 13	L 1	T 0	Pct .929
		L 1 5	T 0 0	
Oakland	13	-		.929
Oakland Kansas City	13 9	5		.929 .643

AFL CHAMPIONSHIP

OAKLAND 40, Houston 7

PASSING	Att	Cmp	Pct	Yards	Yds/Att	TD	Int	Lg	Sk/Yds	Rating
Beathard LG	231	94	40.7	1114	4.82	9	14	43t	15/125	43.8
Beathard TM	229	94	41.0	1114	4.86	9	14	43t	14/111	44.2
Lee TM	72	36	50.0	309	4.29	2	4	53	2/12	47.7
Davis	19	9	47.4	71	3.74	0	2	17	2/10	17.5
Trull TM	11	4	36.4	38	3.45	0	0	16	2/18	46.8
Campbell	1	0	0.0	0	0.00	0	0	0	0/0	39.6
Oilers	332	143	43.1	1532	4.61	11	20	53	20/151	43.1
Opponents	461	228	49.5	2619	5.68	10	26	44t	25/201	50.7

1966 SEASON (3-11 REGULAR SEASON, O-O PLAYOFFS) · 4TH PLACE AFL EAST

DATE	OPPONENT	SCORE	W/L	ATT		
Sep. 3	DENVER	45-7	W	30,156		
Sep. 10	OAKLAND	31-0	W	31,763		
Sep. 18	at New York	13-52	L	54,681		
Sep. 25	at Buffalo	20-27	L	42,526		
Oct. 2	at Denver	38-40	L	27,203		
Oct. 16	NEW YORK	24-0	W	30,823		
Oct. 23	MIAMI	13-20	L	23,173		
Oct. 30	at Kansas City	23-48	L	31,676		
Nov. 6	at Oakland	23-38	L	34,102		
Nov. 13	at Boston	21-27	L	23,426		
Nov. 20	BUFFALO	20-42	L	27,312		
Dec. 4	SAN DIEGO	22-28	L	17,569		
Dec. 11	BOSTON	14-38	L	17,100		
Dec. 18	at Miami	28-29	L	20,045		
		TITAN	S	OPP		
Total Firs	t Downs	24	6	244		
Rushi	ng	7	'6	88		
Passi	ng	14	4	131		
Penal	ty	2	26			
3rd D	own: Made/Att					

	IIIANS	OPP
Total First Downs	246	244
Rushing	76	88
Passing	144	131
Penalty	26	25
3rd Down: Made/Att		
4th Down: Made/Att		
Possession Avg.		
Total Net Yards	4412	4995
Avg. Per Game	315.1	356.8
Total Plays	926	881
Avg. Per Play	4.8	5.7
Net Yards Rushing	1515	1833
Avg. Per Game	108.2	130.9
Total Rushes	413	422
Net Yards Passing	2897	3162
Avg. Per Game	206.9	225.9
Sacked/Yards Lost	28/271	21/228
Gross Yards	3168	3390
Att./Comp.	485/226	438/209
Completion Pct.	46.6	47.7
Had Intercepted	28	18
Punts/Average	69/42.1	68/40.0
Net Punting Avg.	69/37.4	68/35.3
Penalties/Yards	71/682	69/725
Fumbles/Ball Lost	19/12	25/13
Touchdowns	41	50
Rushing	11	10
Passing	29	35
Returns	1	5
BY PERIODS 1 2	3 4	OT PTS

Opponents		54	156	9	3 9	3	U	396
SCORING	TD	RU	PA	RT	PAT	FG	S	TP
Blanda	0	0	0	0	39/40	16/30	0	87
Frazier	12	0	12	0			0	72
Trull	7	7	0	0			0	42
Burrell	5	0	5	0			0	30
Elkins	3	0	3	0			0	18
Hennigan	3	0	3	0			0	18
Johnson	3	3	0	0			0	18
McLeod	3	0	3	0			0	18
Blanks	2	0	2	0			0	12
Granger	2	1	1	0			0	12
Cline TM	1	0	0	1			0	6
Oilers	41	11	29	1	39/40	16/30	1	335
Opponents	50	10	35	5	49/49	15/30	0	396

107

56

121

51

2-Pt Conversions: Oilers 0-0, Opponents 1-1

Oilers

RUSHING	No	Yds	Avg	Lg	TD
Burrell	122	406	3.3	45	0
Granger	56	388	6.9	69t	1
Blanks	71	235	3.3	30	0
Johnson	70	226	3.2	28t	3
Trull	38	139	3.7	23t	7
Tolar	46	105	2.3	17	0
Stone	6	18	3.0	12	0
Blanda	3	1	0.3	1	0
Lee	1	-3	-3.0	-3	0
Oilers	413	1515	3.7	69t	11
Opponents	422	1833	4.3	77t	10

	(2-II KEUI	JLAR	PH	42 M L	ו, ט־נ	PLA	4601	1 4
ı	RECEIVING			No	Yds	Avg	Lq	TD
	Frazier			57	1129	19.8	79t	12
	Burrell			33	400	12.1	34	5
	Hennigan			27	313	11.6	26	3
	McLeod			23	339	14.7	41	3
	Elkins			21	283	13.5	62	3
	Blanks			19	234	12.3	42t	2
	Tolar			13	68	5.2	14	0
	Poole			12	131	10.9	19	0
				12				1
	Granger				104	8.7	27t	
	Johnson			8	150	18.8	53	0
	Stone			1	17	17.0	17	0
	Oilers			226	3168	14.0	79t	29
	Opponents			209	3390	16.2	80t	35
	INTERCEPTI	ONS		No	Yds	Avg	Lg	TD
	Norton			4	125	31.3	56	0
	Glick			4	57	14.3	41	0
	Hicks			3	12	4.0	12	0
	Jancik			2	36	18.0	35	0
	Parrish			2	0	0.0	0	0
	Cline TM			1	23	23.0	23	0
	Caveness			1	6	6.0	6	0
	Baker			1	0	0.0	0	0
	Oilers			18	259	14.4	56	0
				28	448	16.0	66t	3
	Opponents			20	440	10.0	901	3
	PUNTING	No	Yds	Avg	y Net	тв	In Lg	ј В
	Norton	69	2908	42.1	37.4	. 3	0 6	5 0
	Oilers	69	2908	42.1	37.4	. 3	0 6	5 0
	Opponents	68	2720	40.0	35.3	8	0 6	5 0
	PUNT RETUR		lo	FC	Yds	Avg	Lg	TD
	Jancik	1	10	6	62	6.2	28	0
	Burell		8	7	78	9.8	29	0
	Trammel		5	3	19	3.8	8	0
	Oilers		23	16	159	6.9	29	0
	Opponents	3	37	10	269	7.3	42	0
	KICKOFF RE	THEN	2	No	Yds	Avg	Lg	TD
	Jancik	TORING		34	875	25.7	53	0
	Blanks			21	487	23.7	37	0
				3	407	14.0	18	0
	Boyette			3	42 63		18 26	0
	Trammel			2	63 31	21.0	26 16	0
	Hayes					15.5		
	Burrell			1	16	16.0	16	0
	Oilers			64	1514	23.7	53	0
	Opponents			60	1385	23.1	100t	2
	FIELD GOAL	s		1-19	20-29	30-39	40-49	50+
	JOAL				_, _,	-0 00		

Blanda: (12N, 45N, 38G, 39G, 38N) (49N, 47G) (48G, 50G) (55N, 47G, 35G) (49G) (8G) (44N, 16G, 43G) (48G, 50N) (44G) (34N, 48N) (49G, 35G) (50N, 35N, 51G, 23B, 9G) () (53N) Opponents: () (41N, 48G) (32G) (50N, 47G, 32G) (35G, 31G, 25N, 46G, 52N, 46G) (27N, 49N) (49N, 43G, 42G) (29G, 47G) (48N, 24G) (28G, 44G, 29N) (47B, 50N) (33N) (13G, 35N) (50N)

3/4

1/1

0/1

3/6

SACKS

Blanda

Oilers

Opponents

335

records not available
Oilers 21.0, Opponents 28.0

TACKLES (Solo-Assists-Total)

records not available

USUAL STARTING LINEUP

OFFENSE

WR Charles Frazier (28) Walt Suggs (76) Bob Talamini (61) LG C RG Bobby Maples (50) Sonny Bishop (66) Glen Ray Hines (78) RT ΤE Bob McLeod (81) Bob Poole (88) Charlie Hennigan (87) WR George Blanda (16) RB Ode Burrell (25) Sid Blanks (42) FΒ Charles Tolar (44)

Gary Cutsinger (80)

DEFENSE

LE

FS

2/6

2/6

0/4

8/12

8/12

3/7

4/6 7/13 LT Pat Holmes (79) RT Ernie Ladd (99) RE Don Floyd (75) Johnny Baker (84) LLB Doug Cline (31) Ron Caveness (51) RI B John Meyer (54) Theo Viltz (34) LCB RCB W.K. Hicks (33) SS Fred Glick (27)

SPECIALISTS

George Blanda (16) Jim Norton (43)

Jim Norton (43)

AFL All-Star Game

GM: Don Klosterman; Head Coach: Wally Lemm Asst. Coaches: Joe Childress (off. backs), Hugh Devore (WR), F.A. Dry (OL), Bud McFadin (DL), Wayne Robinson (LB), Walt Schlinkman (DB)

AMERICAN FOOTBALL LEAGUE STANDINGS

EASTERN DIVISION	VV	L		PCt
Buffalo	9	4	1	.692
Boston Patriots	8	4	2	.677
N.Y. Jets	6	6	2	.500
Houston	3	11	0	.214
Miami	3	11	0	.214
WESTERN DIVISION	W	L	Т	Pct
Kansas City	11	2	1	.846
Oakland	8	5	1	.615
San Diego	7	6	1	.538
Denver	4	10	0	.286

AFL CHAMPIONSHIP

Kansas City 31, BUFFALO 7

EASTERN DIVISION W

PASSING	Att	Cmp	Pct	Yards	Yds/Att	TD	Int	Lg	Sk/Yds	Rating
Blanda	271	122	45.0	1764	6.51	17	21	79t		55.3
Trull	172	84	48.8	1200	6.98	10	5	62		79.1
Humphrey	32	15	46.9	168	5.25	2	1	32t		70.8
Lee	8	4	50.0	27	3.38	0	1	10		18.2
Burrell	1	1	100.0	9	9.00	0	0	9		104.2
Tolar	1	0	0.0	0	0.00	0	0	0		39.6
Oilers	485	226	46.6	3168	6.53	29	28	79t	28/271	64.0
Opponents	438	209	47.7	3390	7.74	35	18	80t	21/228	83.6

IGES SEVOUN 4TH PLACE AFL EAST

					<u>1919</u>	S SE	45	
DATE		ONEN			ORE	W/L		ATT
Sep. 12		YORK	(27-21	W		2,680
Sep. 19	BOST				31-10	W		2,445
Sep. 26		kland			7-21	L		3,166
Oct. 3	at Sa	n Dieg	lo		4-31	L	28	3,190
Oct. 17	at De				7-28	L		2,492
Oct. 24		SAS C	ITY		38-36	W		1,670
Oct. 31	at Bu				19-17	W		1,267
Nov. 7	OAKL				21-33	L		5,729
Nov. 14	DEN\	/ER		2	21-31	L		3,126
Nov. 21		w York			4-41	L		5,312
Nov. 28		nsas (City		21-52	L	16	3,459
Dec. 5	BUFF	ALO		1	8-29	L	23	3,087
Dec. 12		DIEGO)		26-37	L	24	1,120
Dec. 18	at Bo	ston		1	4-42	L	14	1,508
					TITANS			OPP
Total First D					227	7		266
Rushing					63			128
Passing					140	0		110
Penalty					24	4		28
3rd Dov	vn: Mad	de/Att			-	-		
4th Dow	n: Mad	de/Att			-	-		
Possession	Avg.				30:00	0		
Total Net Ya	ırds				399	1		
Avg. Pe	r Gam	e			285.	1		
Total Pl					904	4		
Avg. Pe	r Play				4.4	4		
Net Yards R	ushin	g			1178	В		
Avg. Pe	r Gam	е			84.			
Total Ru					323	3		
Net Yards P		a			2813			
Avg. Pe					200.9			
Sacked					31/257			
	ross Yards 3070							
Att./Con				550/224				
Comple		:t			40.7			
Had Inte								
Punts/Avera				35 85/43.7				
Net Punting				85/43.7 85/37.8				
Penalties/Ya								
Fumbles/Ba					76/84° 22/1°			
Touchdown		•						
Rushino					37 10			
Passing					25			
Returns						2		
		1	2		•	4 01	_	DTO
BY PERIOD Oilers	3	51	57	7	3 7 11)	PTS 298
Opponents		88	115	6	5 16	61 ()	429
SCORING	TD	RU	PA	RT	PAT	FG	s	TP
Blanda	0	0	0	0	28/28	11/21	0	61
Wi. Frazier	8	0	8	0			0	48
Burrell	7	3	4	0			0	46
C. Frazier	6	0	6	0			0	36
Spikes	3	3	0	0	6/6	1/2	0	27
Hennigan	4	0	4	0			0	24
Compton	2	0	2	0			0	12
Jackson	2	2	0	0			0	12
Trull	2	2	0	0			0	12
N. Evans	1	0	0	1			0	6
McLeod	1	0	1	0			0	6
Onesti	1	0	0	1			0	6
Oilers	37	10	25	2	34/34	12/23	1	298
Opponents	50	17	27	6			1	429

Opponents	50	17	27	6			1
2-Pt Convers	ions:	Burre	II 2, Oil	ers 2-3	3, Орро	nents 0-0	

RUSHING	No	Yds	Avg	Lg	TD
Burrell	130	528	4.1	63t	3
Tolar	73	230	3.2	18	0
Spikes	47	173	3.7	20	3
Trull	29	145	5.0	18	2
Jackson	37	85	2.3	7	2
Hoffman	1	11	11.0	11	0
C. Frazier	1	10	10.0	8	0
Compton	1	2	2.0	2	0
Blanda	4	-6	-1.5	0	0
Oilers	323	1178	3.6	63t	10

(4-10 REG	ULA	R SE	ASON	í, O-O	PL	YOFFS) • 4
RECEIVING			No	Yds	Avg	Lg	TD
Burrell			55	650	11.8	52t	4
Hennigan			41	578	14.1	53	4
C. Frazier			38	717	18.9	64t	6
Wi. Frazier			37	521	14.1	57t	8
Tolar			25	138	5.5	21	0
McLeod			15	226	15.1	49	1
Spikes			8	57	7.1	17	0
Compton			3	140	46.7	95t	2
Jackson			1	31	31.0	31	0
Weir			1	12	12.0	12	0
Oilers			224	3070	13.7	95t	25
	_						
INTERCEPT Hicks	IONS		No 9	Yds 156	Avg 17.3	Lg 31	TD 0
Norton			7	52	7.4	18	0
			4	90	22.5	36	
Jancik							0
Banfield			3	28	9.3	28	0
Glick			_	18	9.0	18	0
Cutsinger			1	72	72.0	72	0
Maples			1	0	0.0	0	0
Oilers			27	416	15.4	72	0
PUNTING	No	Yds	Avg		ТВ	In Lg	В
Norton	85	3711	43.7	43.7	0	0 65	1
Oilers	85	3711	43.7	43.7	0	0 65	1
PUNT RETU	RNS	No	FC	Yds	Avg	Lg	TD
Jancik		12	0	85	7.1	25	0
Glick		7	0	44	6.3	13	0
Jaquess		4	0	17	4.3	11	0
Burrell		3	0	39	13.0	33	0
Hicks		1	0	4	4.0	4	0
Weir		1	0	0	0.0	0	0
Oilers		28	0	189	6.8	33	0
KICKOFF RI	ETURI	NS	No	Yds	Avg	Lq	TD
Jancik		-	18	430	23.9	43	0
Jaquess			13	280	21.5	69	0
Weir			10	215	21.5	33	0
Burrell			8	202	25.3	38	0
Hicks			7	181	25.9	40	0
Compton				101	20.0		0
			4	68	17 ∩	30	
			4	68 84	17.0 21.0	30 24	
Glick			4	84	21.0	24	0
Glick Kinderman			4	84 72	21.0 18.0	24 29	0
Glick Kinderman Spikes			4 4 4	84 72 41	21.0 18.0 10.3	24 29 15	0 0
Glick Kinderman Spikes Jackson			4 4 4 2	84 72 41 39	21.0 18.0 10.3 19.5	24 29 15 25	0 0 0
Glick Kinderman Spikes Jackson Cheeks			4 4 4 2 1	84 72 41 39 19	21.0 18.0 10.3 19.5 19.0	24 29 15 25 19	0 0 0 0
Glick Kinderman Spikes Jackson Cheeks Maples			4 4 4 2 1	84 72 41 39 19	21.0 18.0 10.3 19.5 19.0 15.0	24 29 15 25 19	0 0 0 0 0
Glick Kinderman Spikes Jackson Cheeks			4 4 4 2 1	84 72 41 39 19	21.0 18.0 10.3 19.5 19.0	24 29 15 25 19	0 0 0 0

Ollers	11	1699	21.7	69	U
FIELD GOALS	1-19	20-29	30-39	40-49	50+
Oilers	5-6	1-1	4-7	3-7	0-2

Blanda: (39G, 8G) (36N, 36B, 45G) (44B, 10G) () (37G) (40N) (31G, 30G, 13G, 8G) () () (23N) (46N, 48N) (31B, 41G, 52N) (51N, 40G) ()

Spikes: () () () () () (15G) (16N) () () () () () () () () Opponents: records not available

SACKS

records not available
Oilers 22.0 Opponents 31.0

TACKLES (Solo-Assists-Total) records not available

OFFEN	ISE
WR	Charles Frazier (28)
LT	Walt Suggs (76)
LG	Bob Talamini (61)
С	John Frongillo (55)
	Wayne Frazier (56)
RG	Sonny Bishop (66)
RT	Norm Evans (73)
TE	Willie Frazier (83)
WR	Charlie Hennigan (87)
QB	George Blanda (16)
RB	Ode Burrell (25)
FB	Charles Tolar (44)
DEFEN	ICE.
LE	Gary Cutsinger (80)
LT	Bud McFadin (64)
LI	Scott Appleton (70)
RT	Ed Husmann (82)
RE	Don Floyd (75)
LLB	Johnny Baker (84)
LLD	Bobby Maples (50)
MLB	Doug Cline (31)
RLB	Danny Brabham (85)
LCB	Tony Banfield (40)
RCB	W.K. Hicks (33)
SS	Jim Norton (43)
FS	Fred Glick (27)
13	Bobby Jancik (23)
	Bobby varion (20)
	ALISTS
K	George Blanda (16)
Р	Jim Norton (43)
AFL AI All-AFL	I-Star Game
Asst. C	arroll Martin; Head Coach : Hugh "Bones" Taylor Coaches : Sammy Baugh (off. backs), Lou Rymkus Valt Schlinkman (defense), Joe Spencer (DL)

USUAL STARTING LINEUP

AMERICAN FOOTBALL LEAGUE STANDINGS									
EASTERN DIVISION	w	L	Т	Pct					
Buffalo	10	3	1	.769					
N.Y. Jets	5	8	1	.385					
Boston Patriots	4	8	2	.333					
Houston	4	10	0	.286					
WESTERN DIVISION	w	L	т	Pct					
San Diego	9	2	3	.818					
Oakland	8	5	1	.615					
Kansas City	7	5	2	.583					
Denver	4	10	0	.286					

AFL CHAMPIONSHIP Buffalo 23, SAN DIEGO 0

PASSING	Att	Cmp	Pct	Yards	Yds/Att	TD	Int	Lg	Sk/Yds	Rating
Blanda	442	186	42.1	2542	5.75	20	30	95t		47.9
Trull	107	38	35.5	528	4.93	5	5	57t		48.3
Tolar	1	0	0.0	0	0.00	0	0	0	0	39.6
Oilers	550	224	40.7	3070	5.58	25	35	95t	31/257	47.9

1964 SEASON (4-10 REGULAR SEASON, 0-0 PLAYOFFS) · 4TH PLACE AFL EAST

ATT

Sep. 19		n Dieg	JO		21-27	L	22	
	OAKL				12-28	W		5,482
Sep. 27	at De		Site /	3	38-17	W		2,651
Oct. 4 Oct. 11	BUFF	nsas (ıııy		7-28 17-48	L L		2,727
Oct. 17		w York	,		21-24	Ĺ		6,218 2,840
Oct. 25		DIEGO			17-20	Ĺ		1,671
Nov. 1	at But				10-24	Ĺ		0,119
Nov. 6	at Bo				24-25	L		3,161
Nov. 15	at Oa	at Oakland			10-20	L	16	3,375
Nov. 22	KANS	KANSAS CITY			19-28	L	17	7,782
Nov. 29	BOS1				17-34	L	17	7,560
Dec. 13		YORK	<		33-17	W		5,225
Dec. 20	DEN\	/ER		3	34-15	W	15	5,839
					TITAN			OPP
Total First D					28			274
Rushing					8			102
Passing Penalty					18 1			155 17
3rd Dow	n· Mac	da/Δ#						
4th Dow						_		
Possession A		20// 111						
Total Net Ya					487	4		
Avg. Per		Э			348.			
Total Pla	ıys				94	2		
Avg. Per					5.			
Net Yards R	•	_			134			
Avg. Per		Э			96.			
Total Ru					32			
Net Yards Pa Avg. Per					352 251.			
Sacked/					23/20			
Gross Ya		LUST			373			
	ıp.				592/29	9		
Att./Com Complet		t.			592/29 50.			
Att./Com Complet Had Inte	ion Po					5		
Att./Com Complet Had Inte Punts/Avera	ion Porcepte				50. 2 55/41.	5 9 2		
Att./Com Complet Had Inte Punts/Avera Net Punting	ion Porcepte ge Avg.				50. 2 55/41. 55/35 .	5 9 2 9		
Att./Com Complet Had Inte Punts/Avera Net Punting Penalties/Ya	ion Porcepte ge Avg. ards	d			50. 2 55/41. 55/35. 70/68	5 9 2 9		-
Att./Com Complet Had Inte Punts/Avera Net Punting Penalties/Ya Fumbles/Ba	ion Porcepte ge Avg. ards	d			50. 2 55/41. 55/35. 70/68 24/1	5 9 2 9 3 5		-
Att./Com Complet Had Inte Punts/Avera Net Punting Penalties/Ya Fumbles/Ba Touchdowns	ion Porcepte ge Avg. ards II Lost	d			50. 2 55/41. 55/35. 70/68 24/1 3	5 9 2 9 3 5		
Att./Com Complet Had Inte Punts/Avera Net Punting Penalties/Ya Fumbles/Ba Touchdowns Rushing	ion Porcepte ge Avg. ards II Lost	d			50. 2 55/41. 55/35. 70/68 24/1 3	5 9 2 9 3 5 9		
Att./Com Complet Had Inte Punts/Avera Net Punting Penalties/Ya Fumbles/Ba Touchdowns Rushing Passing	ion Porcepte ge Avg. ards II Lost	d			50. 2 55/41. 55/35. 70/68 24/1 3 1	5 9 2 9 3 5 9 4		
Att./Com Complet Had Inte Punts/Avera Net Punting Penalties/Ya Fumbles/Ba Touchdowns Rushing Passing Returns	ion Po rcepte ge Avg. irds II Losi	ed t			50. 2 55/41. 55/35. 70/68 24/1 3 1	5 9 2 9 3 5 9 4 9 6		
Att./Com Complet Had Inte Punts/Avera Net Punting Penalties/Ya Fumbles/Ba Touchdowns Rushing Passing Returns	ion Po rcepte ge Avg. irds II Losi	d	<u>2</u> 80		50. 2 55/41. 55/35. 70/68 24/1 3 1	5 9 2 9 3 5 9 4 9 6	<u>ОТ</u>	
Att./Com Complet Had Inte Punts/Avera Net Punting Penalties/Ya Fumbles/Ba Touchdowns Rushing Passing Returns	ion Po rcepte ge Avg. irds II Losi	ed t			50. 2 55/41. 55/35. 70/68 24/1 3 1 1	5 9 2 9 3 5 9 4 9 6	_	
Att./Com Complet Had Inte Punts/Avera Net Punting Penalties/Ya Fumbles/Ba Touchdowns Rushing Passing Returns BY PERIODS Oilers	ion Po rcepte ge Avg. irds II Losi	1 96	80	7	50. 2 55/41. 55/35. 70/68 24/1 3 1 1	5 9 2 9 3 5 9 4 9 6 4	0	 5310 355
Att./Com Complet Had Inte Punts/Avera Net Punting Penalties/Ya Fumbles/Ba Touchdowns Rushing Passing Returns BY PERIODS Oilers Opponents	ion Porcepte ge Avg. Irds II Lost	1 96 73	80 130	7 6	50. 2 55/41. 55/35. 70/68 24/1 3 1 1 3 6 2 9 5	5 9 2 9 3 5 9 4 9 6 4 9 6	0 0 8	 310 355
Att./Com Complet Had Inte Punts/Avera Net Punting Penalties/Ya Fumbles/Ba Touchdowns Rushing Passing Returns BY PERIODS Oilers Opponents SCORING	ion Porcepte ge Avg. ards II Lost s	1 96 73	80 130 PA	7 6 RT	50. 2 55/41. 55/35. 70/68 24/1 3 1 1 2 3 6 2 9 9 PAT	5 9 2 9 3 3 5 5 9 4 4 9 9 6 6 4 4 5 1 9 0 FG	0 0 8	 9TS 310 355
Att./Com Complet Had Inte Punts/Avera Net Punting Penalties/Ya Fumbles/Ba Touchdowns Rushing Passing Returns BY PERIODS Oilers Opponents SCORING Blanda Hennigan Blanks	ion Porcepte ge Avg. Irds II Lost s	1 96 73 RU 0 0 6	80 130 PA 0 8 1	7 6 RT 0 0 0	50. 2 55/41. 55/35. 70/68 24/1 3 1 1 2 3 6 2 9 9 PAT	5 9 2 9 3 3 5 5 9 4 4 9 9 6 6 4 4 5 1 9 0 FG	0 0 8 9 0 0	PTS 310 355 TP 76 48 42
Att./Com Complet Had Inte Punts/Avera Net Punting Penalties/Ya Fumbles/Ba Touchdowns Rushing Passing Returns BY PERIODS Oilers Opponents SCORING Blanda Hennigan Blanks Dewveall	ion Porcepte ge Avg. ards II Lost s	1 96 73 RU 0 6	80 130 PA 0 8 1 4	7 6 RT 0 0 0	50. 2 55/41. 55/35. 70/68 24/1 3 1 1 2 3 6 2 9 9 PAT	5 9 2 9 3 3 5 5 9 4 4 9 9 6 6 4 4 5 1 9 0 FG	0 0 8 9 0 0 0	
Att./Com Complet Had Inte Punts/Avera Net Punting Penalties/Ya Fumbles/Ba Touchdowns Rushing Passing Returns BY PERIODS Oilers Opponents SCORING Blanda Hennigan Blanks Dewveall Tolar	ion Porroepte ge Avg. Irds III Lost	1 96 73 RU 0 0 6 0 4	80 130 PA 0 8 1 4 0	7 6 RT 0 0 0 0	50. 2 55/41. 55/35. 70/68 24/1 3 1 1 2 3 6 2 9 9 PAT	5 9 2 9 3 3 5 5 9 4 4 9 9 6 6 4 4 5 1 9 0 FG	0 0 8 9 0 0 0 0	PTS 310 355 TP 76 48 42 24 24
Att./Com Complet Had Inte Punts/Avera Net Punting Penalties/Ya Fumbles/Ba Touchdowns Rushing Passing Returns BY PERIODS Oilers Opponents SCORING Blanda Hennigan Blanks Dewveall Tolar Jackson TM	ion Pc rcepte ge Avg. III Lost III Lost 8 8 7 4 4 3	1 96 73 RU 0 0 6 0 0 4 3	80 130 PA 0 8 1 4 0 0	76 RT 0 0 0 0 0 0 0 0 0 0 0 0 0 0 0 0 0 0 0	50. 2 55/41. 55/35. 70/68 24/1 3 1 1 2 3 6 2 9 9 PAT	5 9 2 9 3 3 5 5 9 4 4 9 9 6 6 4 4 5 1 9 0 FG	0 0 8 9 0 0 0 0 0	PTS 310 355 TP 76 48 42 24 18
Att./Com Complet Had Inte Punts/Avera Net Punting Penalties/Yaa Fumbles/Ba Touchdowns Rushing Passing Returns BY PERIODS Oilers Opponents SCORING Blanda Hennigan Blanks Dewveall Tolar Jackson TM W. Frazier	on Porcepte ge Avg. If Lost S S S S S S S S S S S S S S S S S S S	1 96 73 RU 0 6 6 0 4 3 0	80 130 PA 0 8 1 4 0 0 2	76 RT 0 0 0 0 0 0 0 0 0 0 0 0 0 0 0 0 0 0 0	50. 2 55/41. 55/35. 70/68 24/1 3 1 1 2 3 6 2 9 9 PAT	5 9 2 9 3 3 5 5 9 4 4 9 9 6 6 4 4 5 1 9 0 FG	0 0 8 9 0 0 0 0 0	PTS 310 355 TP 76 48 42 24 18 12
Att./Com Complet Had Inte Punts/Avera Net Punting Penalties/Ya Touchdowns Rushing Passing Returns BY PERIODS Oilers Opponents SCORING Blanda Hennigan Blanks Dewveall Tolar Jackson TM W. Frazier McLeod	on Porcepte ge Avg. If Lost II	96 73 RU 0 0 6 0 4 3 0 0	80 130 PA 0 8 1 4 0 0 2 2	77 60 RT 0 0 0 0 0 0 0	50. 2 55/41. 55/35. 70/68 24/1 3 1 1 2 3 6 2 9 9 PAT	5 9 2 9 3 3 5 5 9 4 4 9 9 6 6 4 4 5 1 9 0 FG	9 0 0 0 0 0 0 0 0	PTS 310 355 TP 76 48 42 24 42 24 18 12 12
Att./Com Complet Had Inte Punts/Avera Net Punting Penalties/Ya Fumbles/Ba Touchdowns Rushing Passing Returns BY PERIODS Oilers Opponents SCORING Blanda Hennigan Blanks Dewveall Tolar Jackson TM W. Frazier McLeod Baker	rcepteige Avg. Irds II Loss S TD 0 8 7 4 4 3 2 1	1 96 73 RU 0 0 6 0 4 3 0 0 0	80 130 PA 0 8 1 4 0 0 2 2 0	77 66 RT 0 0 0 0 0 0 0 0 0	50. 2 55/41. 55/35. 70/68 24/1 3 1 1 2 3 6 2 9 9 PAT	5 9 2 9 3 3 5 5 9 4 4 9 9 6 6 4 4 5 1 9 0 FG	9 0 0 0 0 0 0 0 0 0	
Att./Com Complet Had Inte Punts/Avera Net Punting Penalties/Yaa Fumbles/Ba Touchdowns Rushing Passing Returns BY PERIODS Oilers Opponents SCORING Blanda Hennigan Blanks Dewveall Tolar Jackson TM W. Frazier McLeod Baker Burrell	TD 0 8 7 4 4 3 2 2 1 1 1	1 96 73 RU 0 0 6 0 4 3 0 0 0 0 0	80 130 PA 0 8 1 4 0 0 2 2 0 0	77 66 RT 0 0 0 0 0 0 0 0 0 1 1	50. 2 55/41. 55/35. 70/68 24/1 3 1 1 2 3 6 2 9 9 PAT	5 9 2 9 3 3 5 5 9 4 4 9 9 6 6 4 4 5 1 9 0 FG	9 0 0 0 0 0 0 0 0 0 0 0	
Att./Com Complet Had Inte Punts/Avera Net Punting Penalties/Yaa Fumbles/Ba Touchdowns Rushing Passing Returns BY PERIODS Oilers Opponents SCORING Blanda Hennigan Blanks Dewveall Tolar Jackson TM W. Frazier McLeod Baker Burrell Craig	TD 0 8 7 4 4 4 3 2 2 2 1 1 1 1	1 96 73 RU 0 0 6 0 4 3 0 0 0 0 0 0 0 0	80 130 PA 0 8 1 4 0 0 2 2 0 0 1	766 RT 0 0 0 0 0 0 0 0 0 0 1 1 0 0 0 0 0 0 0	50. 2 55/41. 55/35. 70/68 24/1 3 1 1 2 3 6 2 9 9 PAT	5 9 2 9 3 3 5 5 9 4 4 9 9 6 6 4 4 5 1 9 0 FG	9 0 0 0 0 0 0 0 0 0 0 0 0 0	PTS 310 355 TP 76 48 42 24 18 12 12 6 6 6 6
Att./Com Complet Had Inte Punts/Avera Net Punting Penalties/Ya Fumbles/Ba Touchdowns Rushing Returns BY PERIODS Oilers Opponents SCORING Blanda Hennigan Blanks Dewveall Tolar Jackson TM W. Frazier McLeod Baker Burrell Craig Floyd	rcepter ge Avg. rds II Lost S S	1 96 73 RU 0 0 0 0 0 0 0 0 0 0 0 0 0 0	80 130 PA 0 8 1 4 0 0 2 2 0 0 1 0	766 RT 0 0 0 0 0 0 0 1 1 0 1	50. 2 55/41. 55/35. 70/68 24/1 3 1 1 2 3 6 2 9 9 PAT	5 9 2 9 3 3 5 5 9 4 4 9 9 6 6 4 4 5 1 9 0 FG	9 0 0 0 0 0 0 0 0 0 0 0 0 0	PTS 310 355 TP 76 48 42 24 18 12 12 6 6 6 6 6 6
Att./Com Complet Had Inte Punts/Avera Net Punting Penalties/Yaa Fumbles/Ba Touchdowns Rushing Passing Returns BY PERIODS Oilers Opponents SCORING Blanda Hennigan Blanks Dewveall Tolar Jackson TM W. Frazier McLeod Baker Burrell Craig	TD 0 8 7 4 4 4 3 2 2 2 1 1 1 1	1 96 73 RU 0 0 6 0 4 3 0 0 0 0 0 0 0 0	80 130 PA 0 8 1 4 0 0 2 2 0 0 1	766 RT 0 0 0 0 0 0 0 0 0 0 1 1 0 0 0 0 0 0 0	50. 2 55/41. 55/35. 70/68 24/1 3 1 1 2 3 6 2 9 9 PAT	5 9 2 9 3 3 5 5 9 4 4 9 9 6 6 4 4 5 1 9 0 FG	9 0 0 0 0 0 0 0 0 0 0 0 0 0	PTS 310 355 TP 76 48 42 24 18 12 12 6 6 6 6
Att./Com Complet Had Inte Punts/Avera Net Punting Penalties/Yas Fumbles/Ba Touchdowns Rushing Passing Returns BY PERIODS Oilers Opponents SCORING Blanda Hennigan Blanks Dewveall Tolar Jackson TM W. Frazier McLeod Baker Burrell Craig Floyd C. Frazier	TD C C C C C C C C C	1 96 73 RU 0 0 0 4 3 0 0 0 0 0 0 0 0 0 0 0 0	80 130 PA 0 8 1 4 0 0 2 2 2 0 0 1 0	76 RT 0 0 0 0 0 0 0 0 0 1 1 0 1 0 0 1 0	50. 2 55/41. 55/35. 70/68 24/1 3 1 1 2 3 6 2 9 9 PAT	5 9 2 9 3 3 5 5 9 4 4 9 9 6 6 4 4 5 1 9 0 FG	9 0 0 0 0 0 0 0 0 0 0 0 0 0 0 0	PTS 310 355 TP 766 48 42 24 18 12 12 6 6 6 6 6 6 6
Att./Com Complet Had Inte Punts/Avera Net Punting Penalties/Yaa Fumbles/Ba Touchdowns Rushing Passing Returns BY PERIODS Oilers Opponents SCORING Blanda Hennigan Blanks Dewveall Tolar Jackson TM W. Frazier McLeod Baker Burrell Craig Floyd C. Frazier Hoffman	TD 0 8 7 4 4 3 3 2 2 2 1 1 1 1 1 1 1 1 1	1 96 73 RU 0 0 6 0 0 4 3 0 0 0 0 0 0 0 0 0 0 0 0 0 0 0 0	80 130 PA 0 8 1 4 0 0 2 2 2 0 0 1 0 1	76 RT 0 0 0 0 0 0 0 0 0 1 1 0 0 1 0 0 0 0 0	50. 2 55/41. 55/35. 70/68 24/1 3 1 1 2 3 6 2 9 9 PAT	5 9 2 9 3 3 5 5 9 4 4 9 9 6 6 4 4 5 1 9 0 FG	9 0 0 0 0 0 0 0 0 0 0 0 0 0 0 0 0 0	
Att./Com Complet Had Inte Punts/Avera Net Punting Penalties/Yaa Fumbles/Ba Touchdowns Rushing Passing Returns BY PERIODS Oilers Opponents SCORING Blanda Hennigan Blanks Dewveall Tolar Jackson TM W. Frazier McLeod Baker Burrell Craig Floyd C. Frazier Hoffman Jancik Jaquess Nelson	TD Control	1 96 73 RU 0 0 0 0 0 0 0 0 0 0 0 0 0 0 0 0 0 0	80 130 PA 0 8 1 4 0 0 2 2 0 0 1 0 1 0 0 1 0 0 0 0 0 0 0 0	766 RT 0000000000000000000000000000000000	50. 50. 25. 55. 41. 55. 35. 70/68 24/1 1 1 3 3 3 6 2 5 5 5 5 5 5 5 5 5 5 5 5 5 5 5 5 5 5	5 9 9 9 9 3 3 5 5 9 9 4 4 9 9 6 6 4 4 5 1 1 3 / 2 1 1 3	9 0 0 0 0 0 0 0 0 0 0 0 0 0 0 0 0 0 0 0	PTS 310 355 PT 648 42 24 12 12 66 66 66 66 66 66 66 66 66 66 66 66 66
Att./Com Complet Had Inte Punts/Avera Net Punting Penalties/Ya Fumbles/Ba Touchdowns Rushing Passing Returns BY PERIODS Oilers Opponents SCORING Blanda Hennigan Blanks Dewveall Tolar Jackson TM W. Frazier McLeod Baker Burrell Craig Floyd C. Frazier Hoffman Jancik Jancik Jancik	TD 0 8 7 4 4 4 3 2 2 2 1 1 1 1 1 1 1 1 1 1 1 1 1 1 1 1	96 73 RU 0 0 0 0 0 0 0 0 0 0 0 0 0 0 0 0 0 0	80 130 PA 0 8 1 4 0 0 2 2 0 0 1 1 0 0 1 1 0 0 0 0 0 0 0 0	766 RT 0 0 0 0 0 0 0 0 0 1 1 1 0 0 0 1 1 1 1	50. 2 55/41. 55/35. 70/68 24/1 3 1 1 2 3 6 2 9 9 PAT	5 9 2 9 3 3 5 5 9 4 4 9 9 6 6 4 4 5 1 9 0 FG	9 0 0 0 0 0 0 0 0 0 0 0 0 0 0 0 0 0 0 0	

DATE

OPPONENT

RUSHING	No	Yds	Avg	Lg	TD
Blanks	145	756	5.2	91t	6
Tolar	139	515	3.7	40t	4
Trull	12	42	3.5	15	0
Smith	8	16	2.0	8	0
Jackson TM	8	11	1.4	5	3
Burrell	8	10	1.3	5	0
Hoffman	2	3	1.5	2	1
Blanda	4	-2	-0.5	6	0
C. Frazier	1	-4	-4.0	-4	0
Oiloro	227	1247	11	014	11

T IO MEDI	7.7	IN SIG	ונינים	,	J F LIA	IUII	- ارد
RECEIVING			No	Yds	Avg	Lg	TD
Hennigan			101	1546	15.3	53t	8
Blanks			56	497	8.9	45	1
Dewveall			38	552	15.5	60t	4
Tolar			35	244	7.0	52	0
C. Frazier			29	404	13.9	46	1
W. Frazier			11	227	20.6	80t	2
McLeod			8	81	10.1	20	2
Smith			7	38	5.4	15	0
Burrell			5	73	14.6	36	0
Craig			4	46	11.5	25	1
Baker			2	18	9.0	10	0
Jancik			1	14	14.0	14	0
Hoffman			1	1	1.0	1	0
Bishop			1	0	0.0	0	0
Blanda			0	-7		-7	0
Oilers			299	3734	12.5	80t	19
INTERCEPTION	ONS		No	Yds	Avg	Lg	TD
Jaquess			8	141	17.6	98t	1
Hicks			5	89	17.8	62	0
Glick			5	54	10.8	27	0
Jancik			3	16	5.3	16	0
Norton			2	31	15.5	31	0
Odom			2	22	11.0	22	0
Appleton			2	11	5.5	11	0
Nelson			1	45	45.0	45t	1
Baker			1	17	17.0	17t	1
Rieves			1	3	3.0	3	0
Floyd			0	8		8	0
Oilers			30	437	14.6	98t	3
PUNTING	No	Yds	Avg	Net	тв	In L	g B
Norton	55	2267	41.2	41.2			9 2
Oilers	55	2267	41.2	35.9			9 2
Olicio	-		41.2	00.0	•	٠.	٠ -
PUNT RETUR	NS	No	FC	Yds	Avg	Lg	TD
Jancik		12	0	220	18.3	82t	1
Glick		6	0	32	5.3	12	0
Burrell		1	0	0	0.0	0	0
Oilers		19	0	252	13.3	82t	1

Ollers	19	U	232	13.3	021	
KICKOFF RETUR	NS	No	Yds	Avg	Lg	TD
Jancik		21	488	23.2	42	0
Burrell		17	449	26.4	93t	1
Nelson		13	304	23.4	47	0
Blanks		9	207	23.0	32	0
Hoffman		2	52	26.0	30	0
Jackson TM		2	32	16.0	18	0
W. Frazier		1	0	0.0	0	0
Glick		1	27	27.0	27	0
Oilers		66	1559	23.6	93t	1
FIELD GOALS		1-19	20-29	30-39	40-49	50+

Blanda: (45B) () (43G) () (16N, 47G) () (26N, 27N, 36G) (49N, 50N, 37N, 49G) (46N, 23N, 10G) (49N, 21N, 40B, 11G) (21G, 31G) (49N, 41N, 49G) (49N, 20G, 31G) (51N, 26G, 18G) Opponents: records not available

3/7

3/4 4/12 0/2

3/4

SACKS

Oilers

records not available
Oilers 25.0 Opponents 23.0

TACKLES (Solo-Assists-Total)

records not available

USUAL STARTING LINEUP OFFENSE Charles Frazier (28) WR Walt Suggs (76) Bob Talamini (61)

C RG Tom Goode (68) John Wittenborn (67) RT Sonny Bishop (66) ΤE Willard Dewveall (88) Willie Frazier (83)
Charlie Hennigan (87)
George Blanda (16)

WR QB RB Sid Blanks (42)

Charles Tolar (44)

FΒ

LT

Scott Appleton (70) Bud McFadin (64) LE LT RT Ed Husmann (82) Scott Appleton (70) RE Don Floyd (75) Danny Brabham (85) LLB Doug Cline (31) Larry Onesti (45) RLB Johnny Baker (84) Pete Jaquess (47) LCB Bobby Jancik (23) W.K. Hicks (33) RCB SS

Fred Glick (27)

SPECIALISTS

George Blanda (16) Jim Norton (43)

AFL All-Star Game

All-AFL

FS

GM: Carroll Martin; Head Coach: Sammy Baugh Asst. Coaches: W.F. "Red" Conkright (ends), Joe Spencer (DL), John Steber (OL), Hugh "Bones" Taylor (DB)

AMERICAN FOOTBALL LEAGUE STANDINGS

EASTERN DIVISION	W	L	Т	Pct
Buffalo	12	2	0	.857
Boston Patriots	10	3	1	.769
N.Y. Jets	5	8	1	.385
Houston	4	10	0	.286
WESTERN DIVISION	W	L	Т	Pct
San Diego	8	5	1	.615
San Diego Kansas City	8 7	5 7	1 0	.615 .500
	8 7 5	-	1 0 2	

AFL CHAMPIONSHIP

BUFFALO 20, San Diego 7

PASSING	Att	Cmp	Pct	Yards	Yds/Att	TD	Int	Lg	Sk/Yds	Rating
Blanda	505	262	51.9	3287	6.51	17	27	80t		61.4
Trull	86	36	41.9	439	5.10	1	2	36		52.4
Blanks	1	1	1.00	8	8.00	1	0	8t		139.6
Oilers	592	299	50.5	3734	6.31	19	29	80t	23/207	60.7

1963 SEASON (6-8 REGULAR SEASON, 0-0 PLAYOFFS) · 3RD PLACE AFL EAST

		ONEN	т		ORE	W/L		ATT
		.AND			13-24	L		1,749
	DEN\				20-14	W		2,855
Sep. 22	at Ne	w York	(17-24	L		9,336
Sep. 28	at But	ffalo		3	31-20	W		2,340
Oct. 6	at Ka	nsas C	City		7-28	L	27	7,801
	at De	nver		3	33-24	W	24	1,087
Oct. 20	BUFF	ALO		2	28-14	W	23	3,948
Oct. 27	KANS	SAS C	ITY		28-7	W	26	3,331
Nov. 1	at Bo	ston			3-45	L	31	,185
Nov. 10	NEW	YORK	(3	31-27	W	23	3,615
Dec. 1	at Sa	n Dieg	10		0-27	L	31	,713
Dec. 8	30S1	ON		2	28-46	L	23	3,462
Dec. 15	SAN	DIEGO)		14-20	L		3,540
Dec. 22	at Oa	kland			19-52	L		,401
					TITAN	ıe.		OPP
Total First Do	wne				25			256
Rushing						88		117
Passing					16			121
Penalty						7		18
3rd Down	. Mac	10/A++						
4th Down								
Possession A		Je/All						
Total Net Yard					443			
		_			316			
Avg. Per		3			87			
Total Play								
Avg. Per		_			5 12 1			
Net Yards Ru					86			
Avg. Per		3						
Total Rus		_			34			
Net Yards Pa					322			
Avg. Per					230			
Sacked/Y		LOST			28/25			
Gross Ya					347			
Att./Comp					501/26		 	
Completio					52			
Had Inter		d				33		
Punts/Averag					65/43			
Net Punting A					65/43			
Penalties/Yar					58/56			
Fumbles/Ball	Lost	t			35/2			
Touchdowns						39		
Rushing					1			
Passing					2	26		
Returns						2		
BY PERIODS		1	2		3	4 0	т	PTS
Oilers		72	102	7	2		0	302
Opponents		79	138	6	1	94	0	372
SCORING	TD	RU	PA	RT	PAT	FG	s	TP
Blanda	0	0	0	0	39/39	9/24	0	66
Hennigan	10	0	10	0			0	60
Dewveall	7	0	7	0			0	42
McLeod	5	0	5	0			0	30
Smith	5	3	2	0			0	30
Tobin	5	4	1	0			0	30
Tolar	3	3	Ö	0			0	18
Dickinson LG	1	1	0	0			0	6
Dickinson TM	1	1	0	0			0	6
Frazier	1	0	1	0			0	6
Glick	1	0	0	1			0	6
	1	0	0	1			0	6
Johnston	39	11	26	2	39/39	9/24	1	302
Oilers					<i>აყ/</i> 39	9/24		
Opponents	47	12	24	11			1	372
2-Pt Convers	ions:	Oilers	s 0-0, C	Oppon	ents 0-	0		

2-Pt Conversions: Oilers 0-0. Opponents 0-0

RUSHING	No	Yds	Avg	Lg	TD
Tolar	194	659	3.4	33	3
Tobin	75	271	3.6	32	4
Smith	50	202	4.0	16	3
Cannon	13	45	3.5	12	0
Dickinson LG	6	32	5.3	13	1
Dickinson TM	1	1	1.0	1t	1
Norton	1	15	15.0	15	0
Lee	2	9	4.5	8	0
Babb	1	7	7.0	7	0
Blanda	4	1	0.3	7	0
Oilers	341	1210	3.5	33	11
RECEIVING	No	Yds	Avg	Lg	TD
Hennigan	61	1051	17.2	68	10
Dewveall	58	752	13.0	35	7
Tolar	41	275	6.7	33	0
McLeod	33	530	16.1	38	5
Smith	24	270	11.3	36	2
Frazier	16	279	17.4	80t	1
Tobin	13	173	13.3	33t	1
Dickinson LG	6	57	9.5	18	0
Dickinson TM	5	48	9.6	18	0
Kerbow	5	61	12.2	30	0
Cannon	5	39	7.8	12	0

Oilers	- 2	261	3478	13.3	80	t	26
INTERCEPTIONS		No	Yds	Avg	Lg	3	TD
Glick		12	180	15.0	45	5	1
Banfield		7	21	3.0	14	1	0
Norton		6	86	14.3	37	7	0
Jancik		3	31	10.3	19	9	0
Cline		3	16	5.3	9	9	0
Babb		2	24	12.0	18	3	0
Johnston		1	90	90.0	90	t	1
Dukes		1	4	4.0	4	1	0
Brabham		1	1	1.0		1	0
Oilers		36	453	12.6	90	t	2
PUNTING No	Yds	Avg	Net	тв	In	Lg	В

PUNT RETURNS	No	FC	Yds	Avg	Lg	TD
Glick	19	0	171	9.0	22	0
Jancik	13	0	145	11.2	56	0
Oilers	32	0	316	9.9	56	0

43.0

43.0 43.0

0

2792

KICKOFF RETURNS	No	Yds	Avg	Lg	TD
Jancik	45	1317	29.3	53	0
Glick	20	451	22.6	43	0
Cannon	2	39	19.5	20	0
Michael	1	3	3.0	3	0
Tobin	1	10	10.0	10	0
Tolar	1	4	4.0	4	0
Oilers	70	1824	26.1	53	0
FIELD GOALS	1-19	20-29	30-39	40-49	50+

1/2 Blanda: (30G, 46G, 32N, 42N) (18G, 48G, 52N, 51N, 28N, 52N) (44N, 37G) (28G) (37N) (38G, 48B, 12N) () (26N) (46G) (47N,

1/3

4/8

3/8

32G) (48B, 37N) () (35N) () Opponents: records not available

SACKS

Norton

Oilers

records not available

TACKLES (Solo-Assists-Total)

records not available

PASSING	Att	Cmp	Pct	Yards	Yds/Att	TD	Int	Lg	Sk/Yds	Rating
Blanda	423	224	53.0	3003	7.10	24	25	80t		70.1
Lee	75	37	49.3	475	6.33	2	8	38		38.9
Smith	2	0	0.0	0	0.0	0	0	0		39.6
Cannon	1	0	0.0	0	0.0	0	0	0		39.6
Oilers	501	261	52.1	3478	6.94	26	33	80t	28/256	64.3

USUAL STARTING LINEUP OFFENSE Willard Dewveall (88) WR Walt Suggs (76) LT LG C RG Bob Talamini (61) Bob Schmidt (52) Hogan Wharton (63) RT Rich Michael (77) Bob McLeod (81) WR QB Charlie Hennigan (87) George Blanda (16) Billy Cannon (20) FΒ Charles Tolar (44) DEFENSE Gary Cutsinger (80) Dudley Meredith (74) Ed Husmann (82) LT RT RE Don Floyd (75) LLB Doug Cline (31) MLB Gene Babb (33) Mike Dukes (30) RLB LCB RCB Tony Banfield (40) Bobby Jancik (23) SS Jim Norton (43) Fred Glick (27) FS **SPECIALISTS** George Blanda (16) Jim Norton (43)

GM/Head Coach: Frank "Pop" lvy Asst. Coaches: Neill Armstrong (defense), W.F. "Red" Conkright (ends), Walt Schlinkman (offense), Joe Spencer

AMERICAN FOO	TBAL	L LEAGU	E STAN	DINGS
EASTERN DIVISION	W	L	Т	Pct
Boston	7	6	1	.538
Buffalo	7	6	1	.538
Houston	6	8	0	.429
N.Y. Jets	5	8	1	.385
WESTERN DIVISION	w	L	Т	Pct
San Diego	11	3	0	.786
Oakland	10	4	0	.714
Kansas City	5	7	2	.417
Denver	2	11	1	.154

EASTERN DIVISION PLAYOFF Boston Patriots 26, BUFFALO 8

AFL CHAMPIONSHIP

AFL All-Star Game All-AFL

SAN DIEGO 51, Boston Patriots 10

1962 SEASON (II-3 REGULAR SEASON, O-I PLAYOFFS) · IST PLACE AFL EAST

DATE	OPPONENT	SCORE	W/L	ATT
Sep. 9	at Buffalo	28-23	W	31,236
Sep. 16	at Boston	21-34	L	32,276
Sep. 23	at San Diego	42-17	W	28,061
Oct. 7	BUFFALO	17-14	W	26,350
Oct. 14	NEW YORK	56-17	W	20,650
Oct. 21	at Denver	10-20	L	34,496
Oct. 28	DALLAS	7-31	L	31,750
Nov. 4	at Dallas	14-6	W	29,017
Nov. 11	at Oakland	28-20	W	11,000
Nov. 18	BOSTON	21-17	W	35,250
Nov. 25	SAN DIEGO	33-27	W	28,235
Dec. 2	DENVER	34-17	W	30,650
Dec. 9	OAKLAND	32-17	W	27,400
Dec. 15	at New York	44-10	W	8,167
Dec. 23 * Overtime	DALLAS	17-20*	L	37,981

			TIT	ANS		OPP
Total First Down	ıs			266		217
Rushing				95		75
Passing				157		126
Penalty				14		16
3rd Down: M	ade/Att					
4th Down: M	ade/Att					
Possession Avg						
Total Net Yards				4971		
Avg. Per Gar	me		3	355.1		
Total Plays				943		
Avg. Per Pla	y			5.3		
Net Yards Rushi	ng			1742		
Avg. Per Gar	me		1	124.4		
Total Rushes				457		
Net Yards Passi	ng			3229		
Avg. Per Gar	me		2	230.6		
Sacked/Yard	s Lost		1	11/94		
Gross Yards				3323		
Att./Comp.			475	5/227		
Completion I	Pct.			47.8		
Had Intercep	ted			48		
Punts/Average			56	/41.0		
Net Punting Avg			56	/41.0		
Penalties/Yards			63	3/633		
Fumbles/Ball Lo	st			17/9		
Touchdowns				50		
Rushing				15		
Passing				32		
Returns				3		
BY PERIODS	1	2	3	4	ОТ	PTS
Oilers	93	119	98	77	0	387
Opponents	79	87	47	57	0	270

SCORING	TD	RU	PA	RT	PAT	FG	s	TP
Blanda	0	0	0	0	48/49	11/26	0	81
Cannon	13	7	6	0			0	80
Hennigan	8	0	8	0			0	48
Tolar	8	7	1	0			0	48
McLeod	6	0	6	0			0	36
Dewveall	5	0	5	0			0	30
Groman	3	0	3	0			0	18
Smith	3	1	2	0			0	18
Babb	1	0	0	1			0	6
Banfield	1	0	0	1			0	6
Floyd	1	0	0	1			0	6
Frazier	1	0	1	0			0	6
Oilers	50	15	32	3	48/49	11/26	2	387
Opponents	33	10	18	5	N/A	N/A	0	270

2-Pt Conversions: Oilers 0-0, Opponents 0-0

UI-2 KEU	JULA	K DE	:15111	1, U-I	PLA	TUE	[5]	- 1
RUSHING			No	Yds	Avg	Lg	3	TD
Tolar			244	1012	4.1	25		7
Cannon			147	474	3.2	64	t	7
Smith			56	249	4.4	4	1	1
Blanda			3	6	2.0	10)	0
Lee			4	1	0.3	4	4	0
Babb			3	0	0.0	2	2	0
Oilers			457	1742	3.8	64	t	15
RECEIVING			No	Yds	Avg	Lç		TD
Hennigan			54	867	16.1	78		8
McLeod			33	578	17.5	55		6
Dewveall			33	576	17.5	98		5
Cannon			32	451	14.1	60		6
Tolar			30	251	8.4	35		1
Groman			21	328	15.6	54		3
Smith			17	117	6.9	29		2
Frazier			7	155	22.1	73		1_
Oilers			227	3323	14.6	98	t	32
INTERCEPT	IONS		No	Yds	Avg	Lo	,	TD
Norton	10140		8	75	9.4	36		0
Banfield			6	17	2.8	1		0
Floyd			4	50	12.5	28		1
Johnston			4	31	7.8	27		0
Glick			3	53	17.7	3		0
Jancik			2	33	16.5	33		0
Babb			2	31	15.5	31		Ō
Cline			2	14	7.0	14	4	0
Dukes			2	11	5.5	6	6	0
Suci			1	22	22.0	22	2	0
Cutsinger			1	3	3.0		3	0
Oilers			35	340	9.7	36	6	2
PUNTING	No	Yds	Avg	Net	тв	In	Lq	ь
Norton	56	2298	41.0		0	0	64	<u>B</u>
Oilers	56	2298	41.0		0	0	64	-
Ollers	30	2290	41.0	41.0	U	J	04	'

PUNT RETURNS	No	FC	Yds	Avg	Lg	TD
Jancik	14	0	116	8.3	21	0
Click	12	0	79	6.6	17	0
Banfield	2	0	71	35.5	50t	1_
Oilers	28	0	266	9.5	50t	1
KICKOFF RETUR	NS	No	Yds	Avg	Lg	TD
Jancik		24	726	30.3	61	0
Cannon		18	442	24.6	38	0
Smith		2	37	18.5	23	0
Tolar		2	18	9.0	18	0
Glick		1	22	22.0	22	0
McLeod		1	0	0.0	0	0
Oilers		48	1245	25.9	61	0
FIELD GOALS		1-19	20-29	30-39	40-49	50+
Oilers		5/7	2/4	2/4	1/7	1/4

Blanda: (29N, 45N, 48N) (51N, 10N) (47N) (N, 16G, 37N) (47N) (18G) () (34N, 47B) (50N) () (50N, 42G, 22G, 39G, 26N) (16G, 20G) (54G, 14G, 11G) (30G, 46N)

Opponents: records not available

SACKS Opponents 11.0

TACKLES (Solo-Assists-Total)

PASSING	Att	Cmp	Pct	Yards	Yds/Att	TD	Int	Lg	Sk/Yds	Rating
Blanda	418	197	47.1	2810	6.72	27	42	78t		51.3
Lee	50	26	52.0	433	8.66	4	5	98t		68.6
Cannon	3	2	66.7	46	15.33	1	0	40t		149.3
Smith	3	2	66.7	34	11.33	0	0	19		104.9
Tolar	1	0	0.0	0	0.0	0	0	0		0.0
Oilers	475	227	47.8	3323	7.00	32	48	98t	11/94	53.9

	USUAL STARTING LINEUP
OFFE	
WR	Willard Dewveall (88)
LT	Al Jamison (70)
LG	Bob Talamini (61)
С	Bob Schmidt (52)
RG	Hogan Wharton (63)
RT	Rich Michael (77)
TE	Bob McLeod (81)
WR	Charlie Hennigan (87)
QB	George Blanda (16)
RB	Billy Cannon (20)
FB	Charles Tolar (44)
DEFE	NSE
LE	Gary Cutsinger (80)
LT	Ed Culpepper (78)
RT	Ed Husmann (82)
RE	Don Floyd (75)
LLB	Doug Cline (31)
MLB	Gene Babb (33)
RLB	Mike Dukes (30)
LCB	Tony Banfield (40)
RCB	Mark Johnston (41)
	Bobby Jancik (23)
SS	Jim Norton (43)
FS	Fred Glick (27)
SPECI	ALISTS
K	George Blanda (16)
Р	Jim Norton (43)
AFL A	II-Star Game =
Asst. (on Suman; Head Coach : Frank "Pop" Ivy Coaches : Neill Armstrong (defense), Walt Schlink- iffense), Joe Spencer (line)

ASTERN DIVISION	W	L	Т	Pct
Houston	11	3	0	.786
Boston	9	4	1	.692
Buffalo	7	6	1	.538
N.Y. Titans	5	9	0	.357
ESTERN DIVISION	w	L	Т	Pct
Dallas	11	3	0	.786
Denver	7	7	0	.500
San Diego	4	10	0	.286
Oakland	1	13	Ω	.071

1961 SEASON (10-3-1 REGULAR SEASON, 1-0 PLAYOFFS) · IST PLACE AFL EAST

DATE	OPPONENT	SCORE	W/L	ATT
Sep. 9	OAKLAND	55-0	W	16,231
Sep. 24	at San Diego	24-34	L	29,210
Oct. 1	at Dallas	21-26	L	28,000
Oct. 8	BUFFALO	12-22	L	22.761
Oct. 13	at Boston	31-31	Т	15,070
Oct. 22	DALLAS	38-7	W	21,237
Oct. 29	at Buffalo	28-16	W	23,228
Nov. 5	at Denver	55-14	W	11,564
Nov. 12	BOSTON	27-15	W	35,649
Nov. 19	NEW YORK	49-13	W	33,428
Nov. 26	DENVER	45-14	W	27,864
Dec. 3	SAN DIEGO	33-13	W	37,845
Dec. 10	at New York	48-21	W	9,462
Dec. 17	at Oakland	47-16	W	4,821
Dec. 24	at San Diego	10-3	W	29,556
		TITAN	s	OPP

	TITANS	OPP
Total First Downs	293	235
Rushing	97	87
Passing	182	126
Penalty	14	22
3rd Down: Made/Att		
4th Down: Made/Att		
Possession Avg.		
Total Net Yards	6288	
Avg. Per Game	449.1	
Total Plays	964	
Avg. Per Play	6.5	
Net Yards Rushing	1896	
Avg. Per Game	135.4	
Total Rushes	452	
Net Yards Passing	4392	
Avg. Per Game	313.7	
Sacked/Yards Lost	14/176	
Gross Yards	4568	
Att./Comp.	498/254	
Completion Pct.	51.0	
Had Intercepted	29	
Punts/Average	56/39.1	
Net Punting Avg.	56/39.1	
Penalties/Yards	83/889	
Fumbles/Ball Lost	19/11	
Touchdowns	66	
Rushing	15	
Passing	48	
Returns	3	
BY PERIODS 1	2 3 4	OT PTS

Opponents		44	76	4	8 7	4 (0	242
SCORING	TD	RU	PA	RT	PAT	FG	s	TP
Blanda	0	0	0	0	64/65	16/29	0	112
Groman	18	1	17	0			0	108
Cannon	15	6	9	0			0	90
Hennigan	12	0	12	0			0	72
Tolar	5	4	1	0			0	30
Dewveall	3	0	3	0			0	18
King	3	2	1	0			0	18
Smith	3	2	1	0			0	18
Cline	2	0	0	2			1	14
McLeod	2	0	2	0			0	12
Hall	1	0	1	0			0	6
Johnston	1	0	0	1			0	6
White	1	0	1	0			0	6
Milstead	0	0	0	0	1/1	0/0	0	1_
Oilers	66	15	48	3	65/66	16/29	2	513
Opponents	33	17	13	3	0/0	0/0	0	242

2-Pt Conversions: Oilers 0-0, Opponents 0-0

Oilers

RUSHING	No	Yds	Avg	Lg	TD
Cannon	200	948	4.7	61t	6
Tolar	157	577	3.7	28	4
Smith	60	258	4.3	21	2
King	12	50	4.2	17t	2
Lee	8	36	4.5	9	0
Hall	7	13	1.9	9	0
Blanda	7	12	1.7	7	0
Groman	1	2	2.0	2t	1_
Oilore	452	1906	12	61+	15

RECEIVING	No	Yds	Avg	Lg	TD
Hennigan	82	1746	21.3	80t	12
Groman	50	1175	23.5	80t	17
Cannon	43	586	13.6	78t	9
Tolar	24	219	9.1	32	1
McLeod	14	172	12.3	18	2
White	13	238	18.3	49	1
Dewveall	12	200	16.7	66t	3
Smith	10	131	13.1	37	1
King	3	83	27.7	44t	1
Hall	1	20	20.0	20t	1
Spence	1	14	14.0	14	0
Blanda	1	-16	-16.0	-16	0
Oilers	254	4568	18.0	80t	48
INTERCEPTIONS	No	Yds	Ava	La	TD

INTERCEPTIONS	No	Yds	Avg	Lg	TD
Norton	9	150	16.7	36	0
Banfield	8	136	17.0	58	0
Johnston	4	59	14.8	27	0
Glick	4	28	7.0	11	0
Milstead	2	25	12.5	22	0
Morris	1	31	31.0	31	0
Laraway	1	30	30.0	30	0
Cline	1	24	24.0	24	0
Spence	1	23	23.0	23	0
Trask	1	17	17.0	17	0
Dukes	1	5	5.0	5	0
Oilers	33	528	16.0	58	0

PUNTING	No	Yds	Avg	Net	TB	In	Lg	В
Norton	48	1952	40.7	40.7	0	0	63	0
Hall	8	238	29.8	29.8	0	0	50	0
Oilers	56	2190	39.1	39.1	0	0	63	0

PUNT RETURNS	No	FC	Yds	Avg	Lg	TD
Cannon	9	0	70	7.8	20	0
King	7	0	32	4.6	10	0
Hall	2	0	1	0.5	1	0
Smith	1	0	15	15.0	15	0
Oilers	19	0	118	6.2	20	0

KICKOFF RETURNS	No	Yds	Avg	Lg	TD
Cannon	18	439	24.4	47	0
King	8	190	23.8	41	0
Hall	6	140	23.3	33	0
Dukes	4	57	14.3	23	0
Tolar	2	42	21.0	22	0
Cline	1	24	24.0	24	0
Laraway	1	22	22.0	22	0
McLeod	1	13	13.0	13	0
Smith	1	5	5.0	5	0
Wharton	1	8	8.0	8	0
Oilors	13	940	21 0	47	

FIELD GOALS	1-19	20-29	30-39	40-49	50+
Oilers	6/7	6/8	1/2	1/6	2/6

Blanda: (27G, 14G) (28G) () (41N, 48N, 14G, 46N, 54N) (36N, 51N, 24G) (54N, 53G, 47N) (24N, 45N) (48G, 33G) (25G, 19G) (N) (9G) (55G, 23G, 27N) (16G, 27G, 51N) (12G)

Opponents: records not available

SACKS

records not available

TACKLES (Solo-Assists-Total)

records not available

USUAL STARTING LINEUP

WR	Charlie Hennigan (87)
	Bob McLeod (81)
TE	John White (86)
RT	Rich Michael (77)
RG	Hogan Wharton (63)
С	Bob Schmidt (52)
LG	Bob Talamini (61)
LT	Al Jamison (70)
VVK	Bill Groman (89)

RB Billy Cannon (20)
FB Charles Tolar (44)

DEFENSE

OFFENSE

LE Dalva Allen (80)
LT Orville Trask (79)
RT Ed Husmann (82)
RE Don Floyd (75)
LLB Doug Cline (31)
MLB Dennit Morris (50)
RLB Mike Dukes (30)
LCB Tony Banfield (40)
RCB Mark Johnston (41)
SS Jim Norton (43)
FS Fred Glick (27)

SPECIALISTS

K George Blanda (16)
P Jim Norton (43)

AFL All-Star Game

GM: Don Suman; **Head Coach:** Lou Rymkus (five games), Wally Lemm (final nine games)

Asst. Coaches: Walt Schlinkman (off. backs), Mac Speedie (ends), Joe Spencer (line), Fred Wallner (defense)

AMERICAN FOOTBALL LEAGUE STANDINGS

EASTERN DIVISION	VV	L		PCt
Houston	10	3	1	.769
Boston	9	4	1	.692
N.Y. Titans	7	7	0	.500
Buffalo	6	8	0	.429
WESTERN DIVISION	W	L	Т	Pct
San Diego	12	2	0	.857
Dallas Texans	6	8	0	.429
Denver	3	11	0	.214
Oakland	2	12	0	.143

AFL CHAMPIONSHIP

Houston 10, SAN DIEGO 3

EASTERN DIVISION W

PASSING	Att	Cmp	Pct	Yards	Yds/Att	TD	Int	Lg	Sk/Yds	Rating
Blanda	362	187	51.7	3330	9.20	36	22	80t		91.3
Lee	127	66	52.0	1205	9.49	12	6	80t		96.7
Cannon	5	0	0.0	0	0.0	0	1	0		0.0
Smith	2	1	50.0	33	16.50	0	0	33		95.8
Groman	1	0	0.0	0	0.0	0	0	0		39.6
Tolar	1	0	0.0	0	0.0	0	0	0		39.6
Oilers	498	254	51.0	4568	9.17	48	29	80t	14/176	90.7

History Tennessee Titans 2022 Media Guide

1960 SEASON (10-4 REGULAR SEASON, 1-0 PLAYOFFS) · IST PLACE AFL EAST

DATE	OPPONENT	SCORE	W/L	ATT
Sep. 11	at Oakland	37-22	W	12,703
Sep. 18	LOS ANGELES	38-28	W	20,156
Sep. 25	OAKLAND	13-14	L	16,421
Oct. 9	NEW YORK	27-21	W	16,151
Oct. 16	DALLAS	20-10	W	19,026
Oct. 23	at New York	42-28	W	21,000
Oct. 30	at Buffalo	24-25	L	23,001
Nov. 6	at Denver	45-25	W	14,489
Nov. 13	at Los Angeles	21-24	L	21,805
Nov. 20	DENVER	20-10	W	20,778
Nov. 25	at Boston	24-10	W	27,123
Dec. 4	at Dallas	0-24	L	20,000
Dec. 11	BUFFALO	31-23	W	25,247
Dec. 18	BOSTON	37-21	W	22,352
Jan. 1	LOS ANGELES	24-16	W	32,183
		TITAN	s	OPP

	TITANS	OPP
Total First Downs	262	282
Rushing	83	90
Passing	153	164
Penalty	26	28
3rd Down: Made/Att		
4th Down: Made/Att		
Possession Avg.		
Total Net Yards	4936	
Avg. Per Game	352.6	
Total Plays	930	
Avg. Per Play	5.3	
Net Yards Rushing	1733	
Avg. Per Game	123.8	
Total Rushes	452	
Net Yards Passing	3203	
Avg. Per Game	228.8	
Sacked/Yards Lost	22/168	
Gross Yards	3371	
Att./Comp.	456/218	
Completion Pct.	47.8	
Had Intercepted	28	
Punts/Average	72/35.8	
Net Punting Avg.	72/35.8	
Penalties/Yards	75/750	
Fumbes/Ball Lost	36/17	
Touchdowns	48	
Rushing	15	
Passing	31	
Returns	2	
BY PERIODS 1 2	2 3 4	OT PTS

Opponents		64	94	7	2 5	5	0	285
SCORING	TD	RU	PA	RT	PAT	FG	S	TP
Blanda	4	4	0	0	46/47	15/33	0	115
Groman	12	0	12	0			0	72
Cannon	7	1	5	1			0	42
Smith	7	5	2	0			0	42
Hennigan	6	0	6	0			0	36
Carson	4	0	4	0			0	24
Tolar	3	3	0	0			0	18
Cline	2	2	0	0			0	12
Atchason LG	1	0	1	0			0	6
Atchason TM	1	0	1	0			0	6
Hall	1	0	0	1			0	6
Witcher	1	0	1	0			0	6
Oilers	48	15	31	2	46/47	15/33	0	379
Opponents	36	6	28	2	0/0	0/0	0	285

106

2-Pt Conversions: Oilers 0-0, Opponents 0-0

Oilers

RUSHING	No	Yds	Avg	Lg	TD
Cannon	152	644	4.2	39	1
Smith	154	643	4.2	65	5
Tolar	54	179	3.3	40t	3
Hall	30	118	3.9	16	0
Cline	37	105	2.8	19	2
Blanda	16	16	1.0	9	4
Talamini	0	14		14	0
Lee	6	11	1.8	10	0
Milstead	3	3	10.	7	0
Oilers	452	1733	3.8	65	15

RECEIVING	No	Yds	Avg	Lg	TD
Groman	72	1473	20.5	92t	12
Carson	45	604	13.4	47	4
Hennigan	44	722	16.4	73t	6
Smith	22	216	9.8	40t	2
Cannon	15	187	12.5	53t	5
Tolar	7	71	10.1	21	0
Atchason LG	5	48	9.6	14	1
Atchason TM	3	26	8.7	12	1
Witcher	4	34	8.5	13	1
Cline	4	15	3.8	10	0
J. White	1	18	18.0	18	0
Norton	1	5	5.0	5	0
Oilers	218	3371	15.5	92t	31
INTERCEPTIONS	No	Yds	Avg	Lg	TD
Johnston	4	42	10.5	33	0
Morris	4	32	8.0	26	0
Spence	4	5	1.3	5	0

INTERCEPTIONS	No	Yds	Avg	Lg	TD
Johnston	4	42	10.5	33	0
Morris	4	32	8.0	26	0
Spence	4	5	1.3	5	0
Gordon	3	45	15.0	20	0
Banfield	3	22	7.3	22	0
Dukes	2	34	17.0	29	0
Kendall	2	10	5.0	10	0
Allen	1	0	0.0	0	0
Norton	1	0	0.0	0	0
Witcher	1	0	0.0	0	0
Oilers	25	190	7.6	33	0

PUNTING	No	Yds	Avg	Net	тв	In	Lg	В
Milstead	66	2365	35.8	35.8	0	0	54	0
Hall	6	210	35.0	35.0	0	0	41	0
Oilers	72	2575	35.8	35.8	0	0	54	0

PUNT RETURNS	No	FC	Yds	Avg	Lg	TD
Hall	6	0	72	12.0	26	0
Tolar	5	0	40	8.0	15	0
Cannon	4	0	96	24.0	51	0
Oilers	15	0	208	13.9	51	0

KICKOFF RETURNS	No	Yds	Avg	Lg	Iυ
Hall	19	594	31.3	104t	1
Tolar	13	249	19.2	35	0
Cannon	8	266	33.3	88t	1
Dukes	4	58	14.5	20	0
Cline	3	42	14.0	16	0
Jamison	1	5	5.0	5	0
J. White	0	11		11	0
Oilers	48	1225	25.5	104t	2

FIELD GOALS	1-19	20-29	30-39	40-49	50+
Oilers	6/14	3/5	3/5	1/6	2/3

Blanda: (18G,) (13G) (36G, 17N, 10G, 28N) (N, N, N, N, 22G, 36G) (19G, 40N, 23G, 47N) (N) (50G) (45N, 44G, 40N) (52N) (40N) (35N, 20N, 32N, 16G) (18N) (53G) (32G, 26G, 10G) Opponents: records not available

SACKS

379

records not available

TACKLES (Solo-Assists-Total)

records not available

	USUAL STARTING LINEUP
OFFEN	ISE
WR	Bill Groman (89)
LT	Al Jamison (70)
LG	Bob Talamini (61)
С	George Belotti (57)
	Hugh Pitts (53)
RG	Hogan Wharton (63)
RT	Rich Michael (77)
TE	John Carson (82)
	John White (86)
WR	Charlie Hennigan (87)
QB	George Blanda (16)
RB	Billy Cannon (20)
FB	Dave Smith (32)
DEFEN	ISE.
LE	Dalva Allen (80)
LT	Orville Trask (79)
RT	Jerry Helluin (72)
IXI	George Shirkey (74)
RE	Don Floyd (75)
LLB	Doug Cline (31)
MLB	Dennit Morris (50)
RLB	Mike Dukes (30)
LCB	Jim Norton (43)
RCB	Mark Johnston (41)
SS	Bobby Gordon (47)
	Charles Kendall (34)
FS	Julian Spence (24)
	ALISTS
K	George Blanda (16)
Р	Charles Milstead (12)
All-AFL	:
Asst. C	one); Head Coach: Lou Rymkus Coaches: Wally Lemm, Walt Schlinkman, Mac e, Fred Wallner

AMERICAN FOO	TBAL	L LEAGU	E STAN	DINGS
EASTERN DIVISION Houston	W 10	L 4	T 0	Pct .714
N.Y. Titans	7	7	0	.500

Buffalo .385 Boston 0 .357 WESTERN DIVISION W Pct L.A. Chargers 10 .714 Dallas Texans 8 0 .571 Oakland 0 .429 6 8 Denver

AFL CHAMPIONSHIP HOUSTON 24, L.A. Chargers 16

PASSING	Att	Cmp	Pct	Yards	Yds/Att	TD	Int	Lg	Sk/Yds	Rating
Blanda	363	169	46.6	2413	6.65	24	22	75	0/0	65.4
Lee	77	41	53.2	842	10.94	5	6	92t	0/0	81.2
Milstead	7	4	57.1	43	6.14	0	0	30	0/0	75.3
Smith	5	3	60.0	70	14.00	1	0	31	0/0	143.8
Cannon	3	0	0.0	0	0.00	0	0	0	0/0	39.6
Groman	1	1	100.0	3	3.00	1	0	3t	0/0	118.8
Oilers	456	218	47.8	3371	7.39	31	28	92t	22/168	69.8

ALL-TIME PRESEASON SUMMARY

OPPONENT	WON	LOST	TIED
Titans vs. Arizona	4	3	0
Titans vs. Atlanta	6	5	0
Titans vs. Buffalo	10	3	0
Titans vs. Carolina	1	2	0
Titans vs. Chicago	8	6	0
Titans vs. Cincinnati	1	1	0
Titans vs. Cleveland	2	1	0
Titans vs. Dallas	13	21	0
Titans vs. Denver	5	5	0
Titans vs. Detroit	2	3	0

OPPONENT	WON	LOST	TIED
Titans vs. Green Bay	8	4	0
Titans vs. Indianapolis	2	5	0
Titans vs. Kansas City	3	12	0
Titans vs. Las Vegas	6	5	0
Titans vs. L.A. Chargers	3	7	0
Titans vs. L.A. Rams	8	4	0
Titans vs. Miami	2	1	0
Titans vs. Minnesota	2	7	0
Titans vs. New England	6	1	0
Titans vs. New Orleans	14	15	1

OPPONENT	WON	LOST	TIED
Titans vs. N.Y. Giants	2	3	0
Titans vs. N.Y. Jets	8	7	0
Titans vs. Philadelphia	4	3	0
Titans vs. Pittsburgh	0	2	0
Titans vs. San Francisco	1	1	0
Titans vs. Seattle	0	3	0
Titans vs. Tampa Bay	4	7	0
Titans vs. Washington	3	5	0
TOTALS:	128	142	1

YEAR-BY-YEAR PRESEASON RESULTS

1960 (2-3)			
SITE	OPPONENT	OILERS	OPP
Tulsa, Okla.	Dallas	10	27
Los Angeles	Los Angeles	13	22
Houston	Denver	42	3
Mobile, Ala.	N.Y. Titans	30	14
Dallas	Dallas	3	24

1961 (3-2)

4000 (0.0)

SHE	OPPONENT	OILERS	OPP
San Diego	San Diego	14	27
Honolulu, Hawaii	Oakland	35	17
Honolulu, Hawaii	San Diego	28	42
Greenville, S.C.	N.Y. Titans	30	20
Mobile, Ala.	Denver	42	20

1962 (4-1) SITE

SITE	OPPONENT	OILERS	OPP
Houston	N.Y. Titans	33	27
Atlanta	Denver	33	17
New Orleans	Boston	20	10
Mobile, Ala.	Buffalo	14	21
Miami	Dallas	34	31

1963 (3-2)

SITE	OPPONENT	OILERS	OPP
Denver	Denver	10	27
Shreveport, La.	N.Y. Jets	17	0
Lowell, Mass.	Boston	21	20
Houston	San Diego	3	21
Wichita, Kan.	Kansas City	23	17

1964 (1-4)

SHE	OPPONENT	OILERS	OPF
Boston	Boston	38	7
Little Rock, Ark.	San Diego	36	44
Houston	Denver	20	32
Las Vegas, Nev.	Oakland	20	34
Houston	Kansas City	17	27

1965 (5-0)

SHE	OPPONENT	OILERS	OPP
Alexandria, Va.	N.Y. Jets	21	16
Buffalo	Buffalo	29	7
Houston	Boston	27	6
San Antonio, Texas	Denver	25	3
Little Rock, Ark.	San Diego	13	10

1966 (1-3)

SITE	OPPONENT	OILERS	OPP
Houston	Oakland	26	17
Birmingham, Ala.	N.Y. Jets	10	16
Little Rock, Ark.	Buffalo	16	2
Kansas City	Kansas City	20	31

1967 (0-4)			
SITE	OPPONENT	OILERS	OPP
Houston	Kansas City	9	34
Oakland	Oakland	7	24
Charlotte, N.C.	N.Y. Jets	7	13
Houston	Dallas	17	30

1968 (4-1)

SITE	OPPONENT	OILERS	OPP
Houston	Washington	9	3
Houston	N.Y. Jets	28	14
Houston	New Orleans	24	23
Tulsa, Okla.	Buffalo	37	7
Houston	Dallas	19	33

1969 (3-2)

SHE	OPPONENT	OILERS	OPF
Houston	Buffalo	24	7
Houston	Baltimore	29	33
Houston	Chicago	19	17
Houston	Dallas	11	14
New Orleans	New Orleans	30	14

1970 (2-4) CITE

SITE	OPPONENT	OILERS	OPP
Houston	Chicago	13	23
Houston	New Orleans	10	19
Houston	Minnesota	7	14
Houston	Dallas	37	21
Los Angeles	Los Angeles	3	20
Miami	Philadelphia	27	7

1971 (4-3) SITE

SITE	OPPONENT	OILERS	OPP
Canton, Ohio	Los Angeles	6	17
Houston	N.Y. Giants	35	6
St. Louis	St. Louis	14	16
Houston	Philadelphia	21	17
Houston	Dallas	20	28
Houston	Chicago	37	17
New Orleans	New Orleans	24	17

1972 (2-3-1)

SITE	OPPONENT	OILERS	OPP
Dallas	Dallas	24	25
Chicago	Chicago	17	20
Houston	Green Bay	20	3
Houston	St. Louis	33	24
Minnesota	Minnesota	14	26
Houston	New Orleans	14	14

1973	(2-4)
CITE	

SITE	OPPONENT	OILERS	OPP
Houston	N.Y. Jets	13	16
Houston	Chicago	7	34
Green Bay	Green Bay	14	33
Houston	Dallas	27	24
Houston	Baltimore	20	9
New Orleans	New Orleans	10	16

1974 (3-3) SITE

SITE `	OPPONENT	OILERS	OPP
Houston	N.Y. Giants	16	7
Washington	Washington	48	3
Dallas	Dallas	13	19
Houston	Atlanta	6	10
Houston	Chicago	37	20
Houston	New Orleans	16	24

1975 (3-3) SITE

.0.0 (0 0)			
SITE	OPPONENT	OILERS	OPP
New Orleans	New Orleans	13	7
Houston	Washington	24	13
Denver	Denver	21	27
Houston	Dallas	14	17
Houston	Baltimore	21	26
Chicago	Chicago	24	13

1976 (0-6) SITE

()			
SITE	OPPONENT	OILERS	OPP
Kansas City	Kansas City (OT) 3	9
Houston	New Orleans	10	13
Houston	N.Y. Giants	14	30
Houston	N.Y. Jets	24	27
Houston	Miami	6	10
Dallas	Dallas (OT)	20	26

1977 (2-4) SITE

SITE	OPPONENT	OILERS	OPP
Oakland	Oakland	0	40
Houston	Baltimore	7	14
Houston	Chicago	10	14
Houston	San Francisco	17	3
Houston	Dallas	23	14
New Orleans	New Orleans	16	20

1978 (1-3)

SITE	OPPONENT	OILERS	OPP
Houston	Denver	12	17
Houston	Philadelphia	10	28
Dallas	Dallas	27	13
Houston	New Orleans	3	17

				PRESE	ASON RES	ULTS					
1979 (1-3)				1989 (2-2)				1999 (1-3)			
SITE	OPPONENT			SITE	OPPONENT			SITE	OPPONENT	TITANS	
Houston	N.Y. Jets	14	21	Tampa Bay	Tampa Bay	23	41	Kansas City	Kansas City	20	22
Houston	St. Louis	9	7	Jacksonville, Fla.	Miami	26	10	Phoenix	Arizona	17	27
Dallas	Dallas	13	16	Oakland	L.A. Raiders	23	21	Nashville	Atlanta	17	3
New Orleans	New Orleans	7	10	Dallas	Dallas	28	30	Nashville	New Orleans	11	12
1980 (2-2)				1990 (1-3)				2000 (3-1)			
SITE	OPPONENT	OILERS	OPP	SITE	OPPONENT	OILERS	OPP	SITE	OPPONENT	TITANS	
Houston	Tampa Bay	7	21	Houston	Detroit	10	34	Nashville	Kansas City	14	10
Houston	New Orleans	20	17	Houston	N.Y. Giants	10	13	Nashville	St. Louis	30	3
Dallas	Dallas	13	20	Minnesota	Minnesota	21	22	Philadelphia	Philadelphia	32	34
Houston	Buffalo	24	7	Dallas	Dallas	27	6	Chicago	Chicago	34	28
1981 (1-3)				1991 (2-2)				2001 (3-1)			
SITE	OPPONENT			SITE	OPPONENT	OILERS		SITE	OPPONENT	TITANS	
Houston	Philadelphia	13	10	San Diego	San Diego	29	31	Nashville	Chicago	27	24
New Orleans	New Orleans	7	27	Houston	Atlanta	7	36	St. Louis	St. Louis	23	10
Tampa Bay	Tampa Bay	17	27	Houston	Dallas	30	20	Nashville	Philadelphia	14	20
Dallas	Dallas	20	28	Memphis, Tenn.	L.A. Rams	16	13	Detroit	Detroit	28	25
1982 (2-2)				1992 (4-1)				2002 (2-2)			
SITE	OPPONENT			SITE		OILERS		SITE	OPPONENT	TITANS	
Houston	New Orleans	22	20	Tokyo, Japan	Dallas	34	23	Nashville	St. Louis	28	26
Houston	N.Y. Jets	16	33	Detroit	Detroit	17	7	Nashville	Oakland	24	14
Houston	Tampa Bay	21	6	Dallas	Dallas	17	16	Minnesota	Minnesota	10	14
Dallas	Dallas	14	20	New Orleans Los Angeles	New Orleans L.A. Raiders	33 26	3 30	Green Bay	Green Bay	20	21
1983 (0-4)					L.A. Naideis	20	30	2003 (4-0)			
SITE	OPPONENT	OILERS	OPP	1993 (1-3)				SITE	OPPONENT	TITANS	OPP
Houston	Baltimore	0	15	SITE	OPPONENT	OILERS		Nashville	Cleveland	10	6
Houston	Tampa Bay	17	23	San Antonio, Texas	New Orleans	28	37	Nashville	Buffalo	37	24
New Orleans	New Orleans	13	20	Houston	Detroit	20	24	Cincinnati	Cincinnati	23	15
Dallas	Dallas	31	34	San Antonio, Texas Houston	S Dallas Seattle	23 10	20 20	Green Bay	Green Bay	27	3
1984 (1-3)				Tiodoton	Coattie	10	20	2004 (3-1)			
SITE `	OPPONENT	OILERS	OPP	1994 (2-3)				SITE	OPPONENT	TITANS	OPP
Tampa Bay	Tampa Bay	17	30	SITE	OPPONENT	OILERS	OPP	Nashville	Cleveland	24	3
Houston	N.Y. Jets	36	17	Kansas City	Kansas City	17	24	Buffalo	Buffalo	16	15
Houston	New Orleans	19	31	San Antonio, Texas	San Diego	31	3	Dallas	Dallas	17	20
Dallas	Dallas	24	31	Mexico City, Mexico	o Dallas	6	0	Nashville	Green Bay	27	7
				San Antonio, Texas		16	18		,		
1985 (1-4)				Houston	L.A. Raiders	23	24	2005 (1-3)			
SITE	OPPONENT	OILERS	OPP					SITE	OPPONENT	TITANS	OPP
Canton, Ohio	N.Y. Giants	20	21	1995 (0-3)				Nashville	Tampa Bay (C		17
Los Angeles	L.A. Rams	3	7	SITE	OPPONENT	OII FRS	OPP	Atlanta	Atlanta	24	21
New Orleans	New Orleans	23	20	Houston	Arizona	13	16	San Francisco	San Francisco (16
Houston	Kansas City	19	24	Knoxville, Tenn.	Washington (16	Nashville	Green Bay	17	21
Dallas	Dallas	10	20	Houston	San Diego	canceled		radiiviiio	Oroon Bay		
2 4.140	24.140		_0	San Antonio, Texas		0	10	2006 (1-3)			
1986 (4-0)					2 440	ŭ		SITE	OPPONENT	TITANS	OPP
SITE	OPPONENT	OILERS	OPP	1996 (2-2)				Nashville	New Orleans	16	19
Los Angeles	L.A. Rams	17	14	SITE	OPPONENT	OILERS	OPP	Denver	Denver	10	35
Houston	Buffalo	23	20	Jackson, Miss.	N.Y. Jets	31	13	Nashville	Atlanta	6	20
Houston	New Orleans	24	13	Houston	Indianapolis	16	12	Green Bay	Green Bay	35	21
Dallas	Dallas	17	14	Houston	Detroit	23	34	Ordon Bay	Oroon Bay	00	
	Danao	• • •		Orlando, Fla.	Dallas	19	24	2007 (3-1)			
1987 (2-2)								SITE	OPPONENT	TITANS	OPP
SITE	OPPONENT	OILERS	OPP	1997 (0-4)				Nashville	Washington	6	14
Houston	Kansas City	20	32	SITE	OPPONENT	OILERS	OPP	New England	New England	27	24
New Orleans	New Orleans	16	13	Memphis, Tenn.	New Orleans	12	21	Buffalo	Buffalo	28	17
Indianapolis	Indianapolis	6	17	Nashville	Washington	12	18	Nashville	Green Bay	30	14
Dallas	Dallas	18	13	Nashville	San Diego	7	21	2009 (2.4)			
1988 (4-0)				Dallas	Dallas	10	34	2008 (3-1) SITE	OPPONENT	TITANS	OPP
	ODDONENT	OII EDG	ODE	1000 (2.4)							
SITE	OPPONENT Puffolo			1998 (3-1)	OPPONENT	OII EDG	OPP	Nashville	St. Louis	34	13
Houston	Buffalo	13	9	SITE	OPPONENT Atlanta	OILERS		Nashville	Oakland	17	16
Momphia Tara	New England	27	14	Atlanta	Atlanta	31	16	Atlanta	Atlanta	3	17 21
Memphis, Tenn.		00	47								
Los Angeles	L.A. Rams	20	17	Nashville	Washington	24	27	Green Bay	Green Bay	23	21
		20 54	17 10	Nashville New Orleans Nashville	Washington New Orleans Denver	24 26 16	27 24 13	Green Bay	Green Bay	23	21

PRESEASON RESULT	ŀ

<u> </u>			
2009 (3-2)			
SITE	OPPONENT	TITANS	OPP
Canton, Ohio	Buffalo _	21	18
Nashville	Tampa Bay	27	20
Dallas	Dallas	10	30
Cleveland	Cleveland	17	23
Nashville	Green Bay	27	13
2010 (2-2)			
SITE	OPPONENT	TITANS	OPP
Seattle	Seattle	18	20
Nashville	Arizona	24	10
Carolina	Carolina	7	15
Nashville	New Orleans	27	24
2011 (3-1)			
SITE	OPPONENT	TITANS	OPP
Nashville	Minnesota	14	13
St. Louis	St. Louis	16	17
Nashville	Chicago	14	13
New Orleans	New Orleans	32	9
2012 (3-1)			
SITE	OPPONENT	TITANS	OPP
Seattle	Seattle	17	27
Tampa Bay	Tampa Bay	30	7
Nashville	Arizona	32	27
Nashville	New Orleans	10	6
2013 (1-3)			
SITE	OPPONENT	TITANS	OPP
Nashville	Washington	21	22
Cincinnati	Cincinnati	19	27
Nashville	Atlanta	27	16

Minnesota

23

24

Minnesota

2014 (2-2)			
SITE	OPPONENT	TITANS	OPP
Nashville	Green Bay	20	16
New Orleans	New Orleans	24	31
Atlanta	Atlanta	24	17
Nashville	Minnesota	3	19
2015 (2-2)			
SITE	OPPONENT	TITANS	OPP
Atlanta	Atlanta	24	31
Nashville	St. Louis	27	14
Kansas City	Kansas City	10	34
Nashville	Minnesota	24	17
2016 (3-1)			
SITE	OPPONENT	TITANS	OPP
Nashville	San Diego	27	10
Nashville	Carolina	16	26
Oakland	Oakland	27	14
Miami	Miami	21	10
2017 (1-3)			
SITE	OPPONENT	TITANS	OPP
East Rutherford	N.Y. Jets	3	7
Nashville	Carolina	34	27
Nashville	Chicago	7	19
Kansas City	Kansas City	6	30
2018 (0-4)			
SITE	OPPONENT	TITANS	OPP
Green Bay	Green Bay	17	31
Nashville	Tampa Bay	14	30
Pittsburgh	Pittsburgh	6	16
Pittsburgh Nashville		6 3	16 13

2019 (2-2) SITE	OPPONENT	TITANS	OPP					
Philadelphia	Philadelphia	27	10					
Nashville	New England	17	22					
Nashville	Pittsburgh	6	18					
Chicago	Chicago	19	15					
2020 (0-0)								
SITE	OPPONENT	TITANS	OPP					
No Preseason because of COVID-19 pandemic								
2021 (2-1)								

2021 (2-1)			
SITE	OPPONENT	TITANS	OPP
Atlanta	Atlanta	23	3
Tampa Bay	Tampa Bay	34	3
Nashville	Chicago	24	27



TITANS VS. THE NFL

All-time regular season and playoff records versus 31 current NFL opponents

	FIRST	REGI	JLAR SEA	ASON	PO	STSEAS	ON	(COMBINE	D		
OPPONENT	MEETING	HOME	AWAY	TOTAL	HOME	AWAY	TOTAL	HOME	AWAY	TOTAL	STREAK	LAST TIME
Arizona Cardinals	1970	2-5-0	2-3-0	4-8-0	0-0	0-0	0-0	2-5-0	2-3-0	4-8-0	L3	9/12/21 at Ten, L 13-38
Atlanta Falcons	1972	5-2-0	3-5-0	8-7-0	0-0	0-0	0-0	5-2-0	3-5-0	8-7-0	W1	9/29/19 at Atl, W 24-10
Baltimore Ravens	1996	6-5-0	5-5-0	11-10-0	0-3	2-0	2-2	6-8-0	7-5-0	13-13-0	L1	1/10/21 at Ten, L 13-20
Buffalo Bills	1960	15-8-0	14-9-0	29-17-0	1-0	0-2	1-2	16-8-0	14-11-0	30-19-0	W2	10/18/21 at Ten, W 34-31
Carolina Panthers	1996	1-2-0	2-1-0	3-3-0	0-0	0-0	0-0	1-2-0	2-1-0	3-3-0	L2	11/3/19 at Car, L 20-30
Chicago Bears	1973	3-4-0	4-2-0	7-6-0	0-0	0-0	0-0	3-4-0	4-2-0	7-6-0	W2	11/8/20 at Ten, W 24-17
Cincinnati Bengals	1968	23-13-1	17-21-0	40-34-1	0-1	0-1	0-2	23-14-1	17-22-0	40-36-1	L2	1/22/21 at Ten, L 16-19
Cleveland Browns	1970	14-20-0	17-16-0	31-36-0	0-0	1-0	1-0	14-20-0	17-16-0	31-36-0	L1	12/6/20 at Ten, L 35-41
Dallas Cowboys	1970	2-5-0	5-3-0	7-8-0	0-0	0-0	0-0	2-5-0	5-3-0	7-8-0	W1	11/5/18 at Dal, W 28-14
Denver Broncos	1960	15-6-0	8-10-1	23-16-1	1-0	0-2	1-2	16-6-0	8-12-1	24-18-1	W1	9/14/20 at Den, W 16-14
Detroit Lions	1971	6-2-0	4-1-0	10-3-0	0-0	0-0	0-0	6-2-0	4-1-0	10-3-0	W6	12/20/20 at Ten, W 46-25
Green Bay Packers	1972	3-3-0	4-3-0	7-6-0	0-0	0-0	0-0	3-3-0	4-3-0	7-6-0	L1	12/27/20 at GB, L 14-40
Houston Texans	2002	12-8-0	10-10-0	22-18-0	0-0	0-0	0-0	12-8-0	10-10-0	22-18-0	W1	1/9/22 at Hou, W 28-25
Indianapolis Colts	1970	9-16-0	10-19-0	19-35-0	0-0	1-0	1-0	9-16-0	11-19-0	20-35-0	W3	10/31/21 at Ind, W 34-31
Jacksonville Jaguars	1995	18-9-0	15-12-0	33-21-0	0-0	1-0	1-0	18-9-0	16-12-0	34-21-0	W5	12/12/21 at Ten, W 20-0
Kansas City Chiefs	1960	14-10-0	10-17-0	24-27-0	0-2	1-1	1-3	14-12-0	11-18-0	25-30-0	W1	10/24/21 at Ten, W 27-3
Las Vegas Raiders	1960	15-14-0	6-12-0	21-26-0	0-0	0-4	0-4	15-14-0	6-16-0	21-30-0	W1	12/8/19 at Oak, W 42-21
Los Angeles Chargers	1960	12-9-0	3-18-1^	15-27-1	1-0	2-1	3-1	13-9-0	5-19-1	18-28-1	W1	10/20/19 at Ten, W 23-20
Los Angeles Rams	1973	3-4-0	3-3-0	6-7-0	0-0	0-0	0-1*	3-4-0	3-3-0	6-8-0*	W1	11/7/21 at LAR, W 28-16
Miami Dolphins	1966	9-8-0	8-13-0	17-21-0	0-0	1-0	1-0	9-8-0	9-13-0	18-21-0	W1	1/2/22 at Ten, W 34-3
Minnesota Vikings	1974	3-2-0	2-7-0	5-9-0	0-0	0-0	0-0	3-2-0	2-7-0	5-9-0	W1	9/27/20 at Min, W 31-30
New England Patriots	1960	11-7-0	5-17-1	16-24-1	0-0	2-2	2-2	11-7-0	7-19-1	18-26-1	L1	11/28/21 at NE, L 13-36
New Orleans Saints	1971	3-4-1	6-2-0	9-6-1	0-0	0-0	0-0	3-4-1	6-2-0	9-6-1	W1	11/14/21 at TEN, W 23-21
New York Giants	1973	3-3-0	3-3-0	6-6-0	0-0	0-0	0-0	3-3-0	3-3-0	6-6-0	W1	12/16/18 at NY, W 17-0
New York Jets	1960	18-6-0	6-14-1	24-20-1	1-0	0-0	1-0	19-7-0	6-13-1	25-20-1	L1	10/3/21 at NYJ, L 24-27 OT
Philadelphia Eagles	1972	3-3-0	2-4-0	5-7-0	0-0	0-0	0-0	3-3-0	2-4-0	5-7-0	W1	9/30/18 at Ten, W 26-23 OT
Pittsburgh Steelers	1970	19-19-0	12-26-0	31-45-0	1-1	0-2	1-3	20-20-0	12-28-0	32-48-0	L4	12/19/21 at Pit, L 13-19
San Francisco 49ers	1970	3-5-0	3-4-0	6-9-0	0-0	0-0	0-0	3-5-0	3-4-0	6-9-0	W1	12/23/21 at Ten, W 20-17
Seattle Seahawks	1977	4-3-0	3-7-0	7-10-0	1-0	0-0	1-0	5-3-0	3-7-0	8-10-0	W2	9/19/21 at Sea, W 33-30
Tampa Bay Buccaneers	1976	8-0-0	2-2-0	10-2-0	0-0	0-0	0-0	8-0-0	2-2-0	10-2-0	W3	10/27/19 at Ten, W 27-23
Washington Commanders	1971	4-2-0	3-4-0	7-6-0	0-0	0-0	0-0	3-2-0	3-4-0	6-6-0	W1	12/22/18 at Ten, W 25-16

^{*} Series vs. Los Angeles Rams includes Super Bowl XXXIV loss in Atlanta, Ga.

Notes: The Cardinals were previously the Phoenix Cardinals (1988-93), St. Louis Cardinals (1960-87) and Chicago Cardinals (1920-59). The Bears were previously the Decatur Staleys (1920) and Chicago Staleys (1921). The Browns did not play from 1996-98 and rejoined league as expansion team in 1999. The Colts were previously the Baltimore Colts (1953-83). The Chiefs were previously the Dallas Texans (1960-62). The Patriots were previously the Boston Patriots (1960-70). The Jets were previously the New York Titans (1960-62). The Raiders were previously the Oakland Raiders (1960-81 and 1995-2019) and the Los Angeles Raiders (1982-94). The Rams were previously the Cleveland Rams (1937-42, 1944-45) and the St. Louis Rams (1995-2015).

[^] Series vs. Los Angeles Chargers includes a 2018 road loss in London, U.K.

TEAM-BY-TEAM RESULTS

Oilers/Titans Home Stadium Dates

1960-64: Jeppesen Stadium, Houston 1965-67: Rice Stadium, Houston 1968-96: Astrodome, Houston

1997: Liberty Bowl, Memphis

1998: Vanderbilt Stadium, Nashville

1999-Present: Nissan Stadium, Nashville

Abbreviations

AFL Champ - AFL Championship game AFL Div - AFL Divisional playoff game WC - first round playoff game (Wild Card)

Div - Divisional playoff game

Champ - AFC Championship game SB - Super Bowl XXXIV



vs. ARIZONA CARDINALS

Regular Season: 4-8 (Home 2-5, Away 2-3) • Playoffs: 0-0

Date	Site	W/L	Score
11-1-70	St.L	L	0-44
10-20-74	Hou	L	27-31
10-7-79	Hou	L	17-24
10-27-85	St.L	W	20-10
11-20-88	Hou	W	38-20
12-4-94	Hou	L	12-30
10-26-97	Ariz	W	41-14
10-23-05	Ariz	L	10-20

Date	Site	W/L	Score
11-29-09	Tenn	W	20-17
12-15-13	Tenn	L	34-37 OT
12-10-17	Ariz	L	7-12
9-12-21	Tenn	L	13-38

Points: Titans 239, Cardinals 297 Longest Win Streak: 2 (1985-88) Longest Losing Streak: 3 (Twice, last 2013-21)

At Nissan Stadium: 1-2 At Univ. of Phoenix Stadium: 0-1

vs. ATLANTA FALCONS

Regular Season: 8-7 (Home 5-2, Away 3-5) • Playoffs: 0-0

Site	W/L	Score
∆t l	L	10-20
Hou	W	20-14
∆t l	L	14-20
Hou	L	27-31
٩tl	L	10-42
Hou	W	37-33
֡	Atl Hou Atl Hou Atl	Atl L Hou W Atl L Hou L Atl L

Date	Site	W/L	Score
9-9-90	Atl	L	27-47
12-5-93	Hou	W	33-17
10-13-96	Atl	W	23-13
12-19-99	Tenn	W	30-17
11-23-03	Atl	W	38-31
10-7-07	Tenn	W	20-13

Site	W/L	Score	
Atl	L	17-23	
Ten	L	7-10	
Atl	W	24-10	
	Atl Ten	Atl L Ten L	Ten L 7-10

Points: Titans 337, Falcons 341 Longest Win Streak: 5 (1993-2007) Longest Losing Streak: 3 (1978-84) At Nissan Stadium: 2-1

At Georgia Dome: 2-1

At Mercedes-Benz Stadium: 1-0



vs. BALTIMORE RAVENS

Regular Season: 11-10 (Home 6-5, Away 5-5) • Playoffs: 2-3 (Home 0-3, Away 2-0)

Date	Site	W/L	Score
9-15-96	Hou	W	29-13
12-22-96	Balt	W	24-21 OT
9-21-97	Tenn	L	10-36
12-14-97	Balt	L	19-21
10-11-98	Balt	W	12-8
12-6-98	Tenn	W	16-14
10-10-99	Tenn	W	14-11
12-5-99	Balt	L	14-41
10-22-00	Balt	W	14-6

Date	Site	W/L	Score
11-12-00	Tenn	L	23-24
1-7-01	Tenn	L	10-24 (Div)
10-7-01	Balt	L	7-26
11-12-01	Tenn	L	10-16
11-24-02	Balt	L	12-13
1-3-04	Balt	W	20-17 (WC)
9-18-05	Tenn	W	25-10
11-12-06	Tenn	L	26-27
10-05-08	Balt	W	13-10

Site W/L

W

Score

30-7

Date	Site	W/L	Score
1-10-09	Tenn	L	10-13 (Div)
9-18-11	Tenn	W	26-13
11-9-14	Balt	L	7-21
11-5-17	Tenn	W	23-20
10-14-18	Tenn	L	0-21
1-11-20	Balt	W	28-12 (Div)
11-22-20	Balt	W	30-24 OT
1-10-21	Tenn	L	13-20 (WC)

Points: Titans 435, Ravens 482 Longest Win Streak: 3 (1998-99) Longest Losing Streak: 5 (2000-02) At Nissan Stadium: 4-7 At M&T Bank Stadium: 6-4 Series Sweeps: Titans (1996, 98); Ravens (1997, 2001)



vs. BUFFALO BILLS

Date

10-27-68 Buff

Regular Season: 29-17 (Home 15-8, Away 14-9) • Playoffs: 1-2 (Home 1-0, Away 0-2)

Date	Site	W/L	Score
10-30-60	Buff	L	24-25
12-11-60	Hou	W	31-23
10-8-61	Hou	L	12-22
10-29-61	Buff	W	28-16
9-9-62	Buff	W	28-23
10-7-62	Hou	W	17-14
9-28-63	Buff	W	31-20
10-20-63	Hou	W	28-14
10-11-64	Hou	L	17-48
11-1-64	Buff	L	10-24
10-31-65	Buff	W	19-17
12-5-65	Hou	L	18-29
9-25-66	Buff	L	20-27
11-20-66	Hou	L	20-42
9-17-67	Buff	W	20-3
10-29-67	Hou	W	10-3

14//

12-7-68	Hou	W	35-6
9-21-69	Buff	W	17-3
10-5-69	Hou	W	28-14
12-12-71	Buff	W	20-14
11-10-74	Buff	W	21-9
9-19-76	Buff	W	13-3
10-15-78	Hou	W	17-10
9-25-83	Buff	L	13-30
11-10-85	Buff	L	0-20
12-21-86	Hou	W	16-7
9-20-87	Buff	L	30-34
1-1-89	Buff	L	10-17 (Div)
9-24-89	Hou	L	41-47 OT
11-26-90	Hou	W	27-24
12-27-92	Hou	W	27-3

Date	Site	W/L	Score
1-3-93	Buff	L	38-41 OT (WC)
10-11-93	Buff	L	7-35
9-18-94	Hou	L	7-15
12-24-95	Buff	W	28-17
11-23-97	Tenn	W	31-14
1-8-00	Tenn	W	22-16 (WC)
9-3-00	Buff	L	13-16
12-14-03	Tenn	W	28-26
12-24-06	Buff	W	30-29
11-15-09	Tenn	W	41-17
12-4-11	Buff	W	23-17
10-21-12	Buff	W	35-34
10-11-15	Tenn	L	13-14
10-7-18	Buff	L	12-13
10-6-19	Tenn	L	7-14
10-13-20	Tenn	W	42-16

Date	Site	W/L	Score		
10-18-21	Tenn	W	34-31		
Points: T	itans 1	,076,	Bills 949		
Longest	Win S	treak:	10 (1967-78)		
Longest	Losin	g Stre	ak: 3 (last		
2015-19)					
At Nissar	At Nissan Stadium: 5-1 overall (1-0				
post)					
At Ralph	Wilso	n Sta	dium: 6-7 over-		
all (0-2 postseason)					
At New E	ra Fie	ld: 0-	1 overall		
Series Sv	veeps	: Titar	ns (1962, 63, 67,		

68, 69); Bills (1964, 66)



vs. CAROLINA PANTHERS

Regular Season: 3-3 (Home 1-2, Away 2-1) • Playoffs: 0-0

Date	Site	W/L	Score
11-24-96	Hou	L	6-31
10-19-03	Car	W	37-17
11-4-07	Tenn	W	20-7
11-13-11	Car	W	30-3
11-15-15	Tenn	L	10-27

Date	Site	W/L	Score			
11-3-19	Car	L	20-30			

115 Longest Win Streak: 3 (2003-11) Longest Losing Streak: 2 (2015-19)

Total Points: Titans 123, Panthers

At Nissan Stadium: 1-1 At Bank of America Stadium: 2-1



vs. CHICAGO BEARS

Regular Season: 7-6 (Home 3-4, Away 4-2) • Playoffs: 0-0

Date	Site	VV/L	Score	
10-28-73	Chi	L	14-35	
11-6-77	Hou	W	47-0	
11-16-80	Chi	W	10-6	
10-12-86	Hou	L	7-20	
10-15-89	Chi	W	33-28	

Date	Site	W/L	Score
12-7-92	Hou	W	24-7
10-22-95	Chi	L	32-35
10-25-98	Tenn	L	20-23
11-14-04	Tenn	L	17-19 OT
11-9-08	Chi	W	21-14

Date	Site	W/L	Score
11-4-12	Tenn	L	20-51
11-27-16	Chi	W	27-21
11-8-20	Tenn	W	24-17

Total Points: Titans 296, Bears 266 Longest Win Streak: 2 (last 1989-92) Longest Losing Streak: 3 (1995-04) At Nissan Stadium: 1-2

At Nissan Stadium: 1-2 At Soldier Field: 4-2



vs. CINCINNATI BENGALS Regular Season: 40-34-1 (Home 23-13-1, Away 17-21) • Playoffs: 0-2 (Home 0-1, Away 0-1)

Date	Site	W/L	Score	Date	Site	W/L	Score	Date	Site	W/L	Score	Date	Site	W/L	Score
11-3-68	Cin	W	27-17	9-28-80	Cin	W	13-10	1-6-91	Cin	L	14-41 (WC)	1-6-02	Tenn	L	21-23
11-9-69	Hou	Т	31-31	10-26-80	Hou	W	23-3	9-8-91	Cin	W	30-7	10-27-02	Cin	W	30-24
10-4-70	Cin	W	20-13	10-4-81	Hou	W	17-10	10-27-91	Hou	W	35-3	10-31-04	Tenn	W	27-20
12-13-70	Hou	L	20-30	11-1-81	Cin	L	21-34	10-11-92	Cin	W	38-24	10-16-05	Tenn	L	23-31
10-31-71	Hou	W	10-6	9-12-82	Cin	L	6-27	10-25-92	Hou	W	26-10	11-25-07	Cin	L	6-35
11-21-71	Cin	L	13-28	1-2-83	Hou	L	27-35	10-24-93	Hou	W	28-12	9-14-08	Cin	W	24-7
10-29-72	Cin	L	7-30	11-6-83	Hou	L	14-55	11-14-93	Cin	W	38-3	11-6-11	Ten	L	17-24
12-17-72	Hou	L	17-61	11-20-83	Cin	L	10-38	9-25-94	Hou	W	20-13	9-21-14	Cin	L	7-33
9-23-73	Cin	L	10-24	10-7-84	Cin	L	3-13	11-13-94	Cin	L	31-34	11-12-17	Tenn	W	24-20
12-16-73	Hou	L	24-27	10-28-84	Hou	L	13-31	9-24-95	Cin	W	38-28	11-1-20	Cin	L	20-31
10-27-74	Cin	W	21-34	10-20-85	Hou	W	27-44	11-12-95	Hou	L	25-32	1-22-22	Tenn	L	16-19 (Div)
11-17-74	Hou	W	20-3	12-1-85	Cin	L	27-45	10-6-96	Cin	W	30-27 OT				
10-5-75	Hou	L	19-21	10-19-86	Cin	L	28-31	12-15-96	Hou	L	13-21	Total Poi	nts: Tit	tans 1	,761, Bengals
11-30-75	Cin	L	19-23	11-9-86	Hou	W	32-28	10-12-97	Tenn	W	30-7	1,804			
10-24-76	Hou	L	7-27	11-1-87	Cin	W	31-29	12-4-97	Cin	L	14-41	Longest	Win St	reak:	7 (last 1998-01
11-14-76	Cin	L	27-31	12-27-87	Hou	W	21-17	9-6-98	Cin	W	23-14	Longest	Losing	Stre	ak: 7 (1981-84
10-30-77	Cin	L	10-13 OT	10-23-88	Cin	L	21-44	10-18-98	Tenn	W	44-14	At Nissa	n Stad	ium:	4-4
12-18-77	Hou	W	21-16	12-11-88	Hou	W	41-6	9-12-99	Tenn	W	36-35	At Paul E	Brown	Stadi	um: 4-3
10-29-78	Cin	L	13-28	11-13-89	Hou	W	26-24	11-14-99	Cin	W	24-14	Series Sv	weeps:	: Titar	ns (1974, 79, 80
11-26-78	Hou	W	17-10	12-17-89	Cin	L	7-61	10-8-00	Cin	W	23-14	87, 91, 92	2, 93, 9	8, 99	, 00); Bengals
9-23-79	Cin	W	30-27 OT	10-14-90	Hou	W	48-17	12-10-00	Tenn	W	35-3	(1972, 73	, 75, 70	6, 82,	83, 84)
11-18-79	Hou	W	42-21	12-23-90	Cin	L	20-40	11-18-01	Cin	W	20-7	•			•
			'				'				'				



vs. CLEVELAND BROWNS Regular Season: 31-36 (Home 14-20, Away 17-16) • Playoffs: 1-0 (Home 0-0, Away 1-0)

Date	Site	W/L	Score	Date	Site	W/L	Score	Date	Site	W/L	Score	Date	Site	W/L	Score
11-22-70	Clev	L	14-28	9-15-80	Clev	W	7-16	11-18-90	Clev	W	35-23	12-7-08	Tenn	W	28-9
12-7-70	Hou	L	10-21	11-30-80	Hou	L	14-17	12-9-90	Hou	W	58-14	10-2-11	Clev	W	31-13
9-19-71	Clev	L	0-31	9-13-81	Clev	W	9-3	11-17-91	Hou	W	28-24	10-5-14	Tenn	L	28-29
11-28-71	Hou	L	24-27	12-3-81	Hou	W	17-13	12-15-91	Clev	W	17-14	9-20-15	Clev	L	14-28
10-22-72	Hou	L	17-23	12-26-82	Hou	L	14-20	11-8-92	Hou	L	14-24	10-16-16	Tenn	W	28-26
11-5-72	Clev	L	0-20	10-30-83	Clev	L	19-25 OT	12-20-92	Clev	W	17-14	10-22-17	Clev	W	12-9
10-21-73	Clev	L	13-42	12-11-83	Hou	W	27-34	11-21-93	Clev	W	27-20	9-8-19	Clev	W	43-13
11-11-73	Hou	L	13-23	11-25-84	Clev	L	10-27	12-12-93	Hou	W	19-17	12-6-20	Tenn	L	35-41
9-22-74	Clev	L	7-20	12-16-84	Hou	L	20-27	10-13-94	Hou	L	8-11				
12-15-74	Hou	W	24-28	10-13-85	Hou	L	6-21	11-27-94	Clev	L	10-34				
10-12-75	Clev	W	10-40	12-15-85	Clev	L	21-28	9-17-95	Hou	L	7-14	Total Poi	nts: Ti	tans 1	1,368, Browns
12-21-75	Hou	W	10-21	9-14-86	Hou	L	20-23	11-5-95	Clev	W	37-10	1,364			
11-7-76	Hou	L	7-21	11-30-86	Clev	L	10-13 OT	9-19-99	Tenn	W	26-9	Longest	Win S	treak	: 6 (1995-01)
12-5-76	Clev	L	10-13	10-11-87	Clev	W	15-10	11-28-99	Clev	W	33-21	Longest	Losin	g Stre	ak: 9 (1970-74)
10-16-77	Hou	L	23-24	11-22-87	Hou	L	7-40	11-19-00	Tenn	W	24-10	At Nissa	n Stad	ium:	4-4
12-11-77	Clev	W	15-19	11-7-88	Hou	W	24-17	12-17-00	Clev	W	24-0	At FirstE	nergy	Stadi	um: 6-2
10-1-78	Clev	W	13-16	12-18-88	Clev	L	23-28	12-2-01	Clev	W	31-15	Series S	veeps	: Titar	ns (1975, 78, 81,
11-5-78	Hou	W	10-14	12-24-88	Clev	W	24-23 (WC)	12-30-01	Tenn	L	38-41	90, 91, 93	3, 99, 0	00); B	rowns (1970, 71,
9-30-79	Hou	W	31-10	10-29-89	Clev	L	17-28	9-22-02	Tenn	L	28-31 OT	72, 73, 76	6, 84, 8	35, 86	, 89, 94)
12-2-79	Clev	L	7-14	12-23-89	Hou	L	20-24	11-6-05	Clev	L	14-20				



vs. DALLAS COWBOYS

Regular Season: 7-8 (Home 2-5, Away 5-3) • Playoffs: 0-0

Date	Site	W/L	Score	Date	S
12-20-70	Dal	L	10-52	11-27-97	
11-24-74	Hou	L	0-10	12-25-00	Т
11-22-79	Dal	W	30-24	9-15-02	
12-13-82	Hou	L	7-37	10-1-06	Т
9-29-85	Hou	L	10-17	10-10-10	
11-24-88	Dal	W	25-17	9-14-14	Т
11-10-91	Hou	W	26-23 OT	11-5-18	
9-11-94	Dal	L	17-20		

Date	Site	W/L	Score
11-27-97	Dal	W	27-14
12-25-00	Tenn	W	31-0
9-15-02	Dal	L	13-21
10-1-06	Tenn	L	14-45
10-10-10	Dal	W	34-27
9-14-14	Tenn	L	10-26
11-5-18	Dal	W	28-14

Total Points: Titans 282, Cowboys 347 Longest Win Streak: 2 (last 1997-00)

Longest Losing Streak: 2 (last

2002-06

At Nissan Stadium: 1-2 At AT&T Stadium: 2-0



vs. DENVER BRONCOS

Regular Season: 23-16-1 (Home 15-6, Away 8-10-1) • Playoffs: 1-2 (Home 1-0, Away 0-2)

~~	10											
Date	Site	W/L	Score	Date	Site	W/L	Score	Date	Site	W/L	Score	Date Site W/L Score
11-6-60	Den	W	45-25	10-1-67	Hou	W	10-6	10-6-85	Den	L	20-31	9-14-20 Den W 16-14
11-20-60	Hou	W	20-10	11-12-67	Den	W	20-18	10-4-87	Den	W	40-10	
11-5-61	Den	W	55-13	11-17-68	Hou	W	38-17	1-10-88	Den	L	10-34 (Div)	Total Points: Titans 1,056, Broncos
11-26-61	Hou	W	45-14	10-26-69	Hou	W	24-21	10-6-91	Hou	W	42-14	947
10-21-62	Den	L	10-20	11-16-69	Den	Т	20-20	1-4-92	Den	L	24-26 (Div)	Longest Win Streak: 5 (1962-65)
12-2-62	Hou	W	34-17	11-29-70	Hou	W	31-21	10-18-92	Den	L	21-27	Longest Losing Streak: 3 (1972-74,
9-14-63	Hou	W	14-20	9-17-72	Den	L	17-30	11-26-95	Hou	W	42-33	2004-10)
10-13-63	Den	W	33-24	10-14-73	Hou	L	20-48	12-25-04	Tenn	L	16-37	At Nissan Stadium: 2-2
9-27-64	Den	W	38-17	12-8-74	Den	L	14-38	11-19-07	Den	L	20-34	At Empower Field at Mile High: 1-3
12-20-64	Hou	W	34-15	10-10-76	Hou	W	17-3	10-3-10	Tenn	L	20-26	Series Sweeps: Titans (1960, 61, 63,
10-17-65	Den	L	17-28	12-4-77	Hou	L	14-24	9-25-11	Tenn	W	17-14	64, 67, 68); Broncos (1965)
11-14-65	Hou	L	21-31	12-23-79	Hou	W	13-7 (WC)	12-8-13	Den	L	28-51	
9-3-66	Hou	W	45-7	11-2-80	Den	W	20-16	12-11-16	Ten	W	13-10	
10-2-66	Den	L	38-40	10-9-83	Hou	L	14-26	10-13-19	Den	L	0-16	
												•

1	
9	

vs. DETROIT LIONS

Regular Season: 10-3 (Home 6-2, Away 4-1) • Playoffs: 0-0

Date	Site	W/L	Score	Date	Site	W/L	Score	
10-17-71	Hou	L	7-31	12-10-95	Hou	L	17-24	
10-26-75	Hou	W	24-8	10-21-01	Det	W	27-24	
11-13-83	Hou	W	27-17	1-2-05	Tenn	W	24-19	
10-5-86	Det	L	13-24	11-27-08	Det	W	47-10	
11-5-89	Hou	W	35-31	9-23-12	Tenn	W	44-41 OT	
11-26-92	Det	W	24-21	9-18-16	Det	W	16-15	

 Date
 Site
 W/L
 Score

 12-20-20
 Ten
 W
 46-25

Total Points: Titans 351, Lions 290 Longest Win Streak: 6 (2001-20) Longest Losing Streak: 1 (last 1995) At Nissan Stadium: 3-0

At Nissan Stadium: 3-0 At Ford Field: 2-0



vs. GREEN BAY PACKERS

Regular Season: 7-6 (Home 3-3, Away 4-3) • Playoffs: 0-0

Date	Site	W/L	Score
11-19-72	Hou	L	10-23
9-25-77	GB	W	16-10
12-14-80	GB	W	22-3
9-4-83	Hou	L	38-41 OT
9-7-86	GB	W	31-3
12-13-92	Ноп	- 1	14-16

Site W/L Score Date 12-20-98 GB 22-30 1 12-16-01 Tenn W 26-20 10-11-04 GB W 48-27 11-02-08 Tenn W 19-16 OT 12-23-12 GB L 7-55 11-13-16 Tenn W 47-25

 Date
 Site
 W/L
 Score

 12-27-20
 GB
 L
 14-40

Total Points: Titans 314, Packers

309

Longest Win Streak: 3 (last 2001-08) Longest Losing Streak: 2 (1992-98)

At Nissan Stadium: 3-0 At Lambeau Field: 4-3



vs. HOUSTON TEXANS

Regular Season: 22-18 (Home 12-8, Away 10-10) • Playoffs: 0-0

Date	Site	W/L	Score	Date	Site	W/L	Score	Date	Site	W/L	Score	Date	Site W/L So	core
11-10-02	Tenn	W	17-10	12-14-08	Hou	L	12-13	11-1-15	Hou	L	6-20	1-9-22	Hou W 28	3-25
12-29-02	Hou	W	13-3	9-20-09	Tenn	L	31-34	12-27-15	Tenn	L	6-34			
10-12-03	Tenn	W	38-17	11-23-09	Hou	W	20-17	10-2-16	Hou	L	20-27	Total Po	ints: Titans 860	, Texans 964
12-21-03	Hou	W	27-24	11-28-10	Hou	L	0-20	1-1-17	Tenn	W	24-17	Longest	t Win Streak: 7 ((2005-08)
10-17-04	Tenn	L	10-20	12-19-10	Tenn	W	31-17	10-1-17	Hou	L	14-57	Longest	t Losing Streak:	5 (2014-16)
11-28-04	Hou	L	21-31	10-23-11	Tenn	L	7-41	12-3-17	Tenn	W	24-13	At Nissa	an Stadium: 12-	8
10-9-05	Hou	W	34-20	1-1-12	Hou	W	23-22	9-16-18	Tenn	W	20-17	At NRG	Stadium: 10-10	1
12-11-05	Tenn	W	13-10	9-30-12	Hou	L	14-38	11-26-18	Hou	L	17-34	Series S	Sweeps: Titans (2002, 03, 05
10-29-06	Tenn	W	28-22	12-2-12	Tenn	L	10-24	12-15-19	Tenn	L	21-24	06, 07, 2	20); Texans (2004	4, 12, 14, 15
12-10-06	Hou	W	26-20 OT	9-15-13	Hou	L	24-30 OT	12-29-19	Hou	W	35-14			
10-21-07	Hou	W	38-36	12-29-13	Tenn	W	16-10	10-18-20	Tenn	W	42-36 OT			
12-2-07	Tenn	W	28-20	10-26-14	Tenn	L	16-30	1-3-21	Hou	W	41-38			
9-21-08	Tenn	W	31-12	11-30-14	Hou	L	21-45	11-21-21	Tenn	L	13-22			



vs. INDIANAPOLIS COLTS

Regular Season: 19-35 (Home 9-16, Away 10-19) • Playoffs: 1-0 (Home 0-0, Away 1-0)

Date	Site	W/L	Score	Date	Site	W/L	Score	Date	Site	W/L	Score	Date	Site	W/L	Score
10-11-70	Hou	L	20-24	12-7-03	Tenn	L	27-29	12-9-12	Ind	L	23-27	10-31-21	Ind	W	34-31 OT
11-4-73	Balt	W	31-27	9-19-04	Tenn	L	17-31	11-14-13	Tenn	L	27-30				
11-1-76	Balt	L	14-38	12-5-04	Ind	L	24-51	12-1-13	Ind	L	14-22				
10-14-79	Balt	W	28-16	10-2-05	Tenn	L	10-31	9-28-14	Ind	L	17-41	Total Poi	nts: Tit	tans 1	,128, Colts
9-21-80	Hou	W	21-16	12-4-05	Ind	L	3-35	12-28-14	Tenn	L	10-27	1,511			
12-18-83	Balt	L	10-20	10-8-06	Ind	L	13-14	9-27-15	Tenn	L	33-35	Longest	Win St	reak:	3 (current; las
9-9-84	Hou	L	21-35	12-3-06	Tenn	W	20-17	1-3-16	Ind	L	24-30	1999-02)			
12-22-85	Ind	L	16-34	9-16-07	Tenn	L	20-22	10-23-16	Tenn	L	26-34	Longest	Losing	Stre	ak: 11 (2011-
11-23-86	Hou	W	31-17	12-30-07	Ind	W	16-10	11-20-16	Ind	L	17-24	16)			
11-29-87	Ind	L	27-51	10-27-08	Tenn	W	31-21	10-16-17	Tenn	W	36-22	At Nissa	n Stad	ium: (6-14
9-4-88	Ind	W	17-14 OT	12-28-08	Ind	L	0-23	11-26-17	Ind	W	20-16	At RCA	ome:	5-8	
9-23-90	Hou	W	24-10	10-11-09	Tenn	L	9-31	11-18-18	Ind	L	10-38	At Lucas	Oil St	adiun	n: 4-10
9-13-92	Ind	W	20-10	12-06-09	Ind	L	17-27	12-30-18	Tenn	L	17-33	Series S	weeps:	: Titar	ns (2002, 17,
9-4-94	Ind	L	21-45	12-9-10	Tenn	L	28-30	9-15-19	Tenn	L	17-19	21); Colts	(2003	, 04, 0	05, 09, 10, 12
1-16-00	Ind	W	19-16 (Div)	1-2-11	Ind	L	20-23	12-1-19	Ind	W	31-17	13, 14, 1	5, 16, 1	8)	
11-3-02	Ind	W	23-15	10-30-11	Tenn	W	27-10	11-12-20	Tenn	L	17-34				
12-8-02	Tenn	W	27-17	12-18-11	Ind	L	13-27	11-29-20	Ind	W	45-26				
9-14-03	Ind	L	7-33	10-28-12	Tenn	L	13-19 OT	9-26-21	Tenn	W	25-16				



vs. JACKSONVILLE JAGUARS Regular Season: 33-21 (Home 18-9, Away 15-12) • Playoffs: 1-0 (Home 0-0, Away 1-0)

	עיי															
Date	Site	W/L	Score	Date	Site	W/L	Score	Date	Site	W/L	Score	Date	Site	W/L	Score	
9-3-95	Jax	W	10-3	10-28-03	Jax	W	30-17	12-24-11	Tenn	W	23-17	9-20-20	Tenn	W	33-30	
10-1-95	Hou	L	17-16	11-16-03	Tenn	W	10-3	11-25-12	Jax	L	19-24	12-13-20	Jax	W	31-10	
9-8-96	Jax	W	34-27	9-26-04	Tenn	L	15-12	12-30-12	Tenn	W	38-20	10-10-21	Jax	W	37-19	
12-8-96	Hou	L	17-23	11-21-04	Jax	W	18-15	11-10-13	Tenn	L	27-29	12-12-21	Tenn	W	20-0	
11-2-97	Tenn	L	24-30	11-20-05	Tenn	L	28-31	12-22-13	Jax	W	20-16					
11-16-97	Jax	L	9-17	1-1-06	Jax	L	13-40	10-12-14	Tenn	W	16-14	Total Po	ints: Ti	tans 1	I,198, Jag	uar
9-27-98	Tenn	L	22-27	11-5-06	Jax	L	7-37	12-18-14	Jax	L	13-21	1,016				
12-13-98	Jax	W	16-13	12-17-06	Tenn	W	24-17	11-19-15	Jax	L	13-19	Longest	Win S	treak:	: 5 (2019-	pres
9-26-99	Jax	W	20-19	9-9-07	Jax	W	13-10	12-6-15	Tenn	W	42-39	ent; last 2	2001-0	3)		
12-26-99	Tenn	W	41-14	11-11-07	Tenn	L	13-28	10-27-16	Tenn	W	36-22	Longest	Losin	g Stre	eak: 4 (19	96-9
1-23-00	Jax	W	33-14 (Champ)	9-7-08	Tenn	W	17-10	12-24-16	Jax	L	17-38	At Nissa	n Stad	lium:	18-5	
10-16-00	Tenn	W	27-13	11-16-08	Jax	W	24-14	9-17-17	Jax	W	37-16	At TIAA	Bank F	Field:	16-12	
11-26-00	Jax	L	13-16	10-4-09	Jax	L	17-37	12-31-17	Tenn	W	15-10	Series S	weeps	: Titar	ns (1999,	02,
9-23-01	Jax	L	6-13	11-1-09	Tenn	W	30-13	9-23-18	Jax	W	9-6	17, 18, 2	0, 21);	Jagua	ars (1997,	05)
11-4-01	Tenn	W	28-24	10-18-10	Jax	W	30-3	12-6-18	Tenn	W	30-9					
10-13-02	Tenn	W	23-14	12-5-10	Tenn	L	6-17	9-19-19	Jax	L	7-20					
12-22-02	Jax	W	28-10	9-11-11	Jax	L	14-16	11-24-19	Tenn	W	42-20					
				I				I				ı				



vs. KANSAS CITY CHIEFS

Regular Season: 24-27 (Home 14-10, Away 10-17) • Playoffs: 1-3 (Home 0-2, Away 1-1)

Site	W/L	Score	Date	Site	W/L	Score	Date	Site	W/L	Score	Date	Site	W/L	Score
Hou	W	20-10	10-22-67	KC	W	24-19	11-03-85	Hou	W	23-20	12-26-10	KC	L	14-34
Dal	L	0-24	9-09-68	Hou	L	21-26	9-21-86	KC	L	13-27	10-6-13	Tenn	L	17-26
Dal	L	21-26	11-28-68	KC	L	10-24	10-09-88	Hou	W	7-6	9-7-14	KC	W	26-10
Hou	W	38-7	10-12-69	KC	L	0-24	11-26-89	KC	L	0-34	12-18-16	KC	W	19-17
Hou	L	7-31	11-08-70	KC	L	9-24	12-16-90	KC	W	27-10	1-6-18	KC	W	22-21 (WC
Dal	W	14-6	9-26-71	Hou	L	16-20	9-16-91	Hou	W	17-7	11-10-19	Tenn	W	35-32
Hou	L	17-20 (AFL	11-18-73	KC	L	14-38	9-20-92	Hou	W	23-20	1-19-20	KC	L	24-35 (Cha
		Champ)	9-29-74	Hou	L	7-17	9-12-93	Hou	W	30-0	10-24-21	Tenn	W	27-3
KC	L	7-28	11-02-75	KC	W	17-13	1-16-94	Hou	L	20-28 (Div)				
Hou	W	28-7	11-27-77	Hou	W	34-20	12-18-94	KC	L	9-31	Total Po	ints: Ti	tans 1	,029, Chiefs
KC	L	7-28	9-10-78	KC	W	20-17	11-19-95	KC	L	13-20	1,188			
Hou	L	19-28	9-16-79	Hou	W	20-6	9-01-96	Hou	L	19-20	Longest	Win S	treak:	4 (last 2014
Hou	W	38-36	10-12-80	KC	L	20-21	9-10-00	Ten	W	17-14	Longest	Losin	g Stre	ak: 7 (1968
KC	L	21-52	11-15-81	KC	L	10-23	12-13-04	Ten	L	38-49	At Nissa	n Stad	lium:	3-2
KC	L	23-48	10-23-83	Hou	L	10-13	12-16-07	KC	W	26-17	At Arrov	vhead	Stadiı	ım: 9-9
Hou	L	20-25	11-11-84	KC	W	17-16	10-19-08	KC	W	34-10				
	Site Hou Dal Hou Dal Hou KC Hou KC Hou KC KC KC	Site W/L Hou W Dal L Hou W Hou L KC L Hou W KC L Hou L Hou L KC L	Site W/L Score Hou W 20-10 Dal L 0-24 Dal L 21-26 Hou W 38-7 Hou L 7-31 Dal W 14-6 Hou L 17-20 (AFL Champ) KC L KC L 7-28 Hou W 28-7 KC L 7-28 Hou L 19-28 Hou W 38-36 KC L 21-52 KC L 21-52 KC L 23-48	Site W/L Score Date Hou W 20-10 10-22-67 Dal L 0-24 9-09-68 Dal L 21-26 11-28-68 Hou W 38-7 10-12-69 Hou L 7-31 11-08-70 Dal W 14-6 9-26-71 Hou L 17-20 (AFL 11-18-73 Champ) P-29-74 11-02-75 HOU W 28-7 11-27-77 KC L 7-28 9-10-78 Hou L 19-28 9-16-79 Hou W 38-36 10-12-80 KC L 21-52 11-15-81 KC L 23-48 10-23-83	Site W/L Score Date Site Hou W 20-10 10-22-67 KC Dal L 0-24 9-09-68 Hou Dal L 21-26 11-28-68 KC Hou L 7-31 11-08-70 KC Dal W 14-6 9-26-71 Hou Hou L 17-20 (AFL 11-18-73 KC Champ) P-29-74 Hou KC L 7-28 11-02-75 KC Hou W 28-7 11-27-77 Hou Hou L 19-28 9-10-78 KC Hou L 19-28 9-16-79 Hou Hou W 38-36 10-12-80 KC KC L 21-52 11-15-81 KC KC L 23-48 10-23-83 Hou	Site W/L Score Date Site W/L Hou W 20-10 10-22-67 KC W Dal L 0-24 9-09-68 Hou L Dal L 21-26 11-28-68 KC L Hou W 38-7 10-12-69 KC L Hou L 7-31 11-08-70 KC L Hou L 17-20 (AFL 9-26-71 Hou L KC L 7-28 11-18-73 KC L Hou W 28-7 11-02-75 KC W KC L 7-28 11-02-75 KC W Hou L 19-28 9-16-79 Hou W Hou W 38-36 10-12-80 KC L KC L 21-52 11-15-81 KC L KC L 23-48 10-23-83 Hou L <td>Site W/L Score Date Site W/L Score Hou W 20-10 10-22-67 KC W 24-19 Dal L 0-24 9-09-68 Hou L 21-26 Dal L 21-26 11-28-68 KC L 10-24 Hou L 7-31 11-08-70 KC L 9-24 Dal W 14-6 9-26-71 Hou L 16-20 Hou L 17-20 (AFL 11-18-73 KC L 14-38 P-29-74 Hou L 7-17 KC L 7-17 KC L 7-28 11-02-75 KC W 17-13 Hou W 28-7 11-27-77 Hou W 34-20 KC L 7-28 9-10-78 KC W 20-17 Hou L 19-28 9-16-79 Hou W 20-6</td> <td>Site W/L Score Date Site W/L Score Date Hou W 20-10 10-22-67 KC W 24-19 11-03-85 Dal L 0-24 9-09-68 Hou L 21-26 9-21-86 Dal L 21-26 11-28-68 KC L 10-24 10-09-88 Hou W 38-7 10-12-69 KC L 0-24 11-26-89 Hou L 7-31 11-08-70 KC L 9-24 12-16-90 Dal W 14-6 9-26-71 Hou L 16-20 9-16-91 Hou L 17-20 (AFL 11-18-73 KC L 14-38 9-20-92 KC L 7-28 11-18-73 KC L 14-38 9-20-92 KC L 7-28 11-02-75 KC W 17-13 1-16-94 Hou W 28-7 11-27-77<td>Site W/L Score Date Site W/L Score Date Site W/L Score Date Site Site W/L Score 11-03-85 Hou L 24-19 11-03-85 Hou L 21-26 9-21-86 KC Date 9-21-86 KC W/L 11-02-4 10-09-88 Hou L 10-24 10-09-88 Hou L 10-09-88 Hou L 10-24 11-09-88 Hou L 11-02-4 11-09-88 Hou L 11-26-89 KC L 0-24 11-26-89 KC L 0-24 11-26-89 KC L 0-24 11-26-89 KC L 9-24 12-16-90 KC L 12-16-90 KC L 9-16-91 Hou 14-38 9-20-92 Hou 14-38</td><td>Site W/L Score Date Site W/L Score Date Site W/L Score Date Site W/L Score Date Site W/L W/L Score Date Site W/L W/L Score Date Site W/L Score Date Site W/L Score 11-03-85 Hou W W Date Site W/L Score 11-03-85 Hou W W Park Site W/L Score 11-03-85 Hou W Park Site W/L Score 11-02-75 KC L 10-24 11-03-85 Hou W W Mode L 10-09-88 Hou W Mode L 11-26-89 KC L 10-24 11-26-89<td>Site W/L Score Date Site W/L Score Hou W 20-10 10-22-67 KC W 24-19 11-03-85 Hou W 23-20 Dal L 0-24 9-09-68 Hou L 21-26 9-21-86 KC L 13-27 Dal L 21-26 11-28-68 KC L 10-24 10-09-88 Hou W 7-6 Hou W 38-7 10-12-69 KC L 0-24 11-26-89 KC L 0-34 Hou L 7-31 11-08-70 KC L 9-24 12-16-90 KC W 27-10 Dal W 14-6 9-26-71 Hou L 16-20 9-16-91 Hou W 23-20 Hou L 17-20 (AFL 11-18-73 KC L 14-38 9-20-92 Hou W 23-20 KC L 7-28<td>Site W/L Score Date Site W/L Score Date Site W/L Score Date <th< td=""><td>Site W/L Score Date Site W/L Score Date Site W/L Score Date Site Site W/L Score Date Site Site W/L Score Date Site W/L Score 12-26-10 KC L 12-26-10 KC W 23-20 10-6-13 Tenn Tenn Date Site W/L Score 10-6-13 Tenn P-21-4 HO-09-88 Hou W 7-6 9-7-14 KC KC Ho-24 11-08-78 KC L 0-24 11-26-89 KC L 0-34 12-18-16 KC Hou L 7-31 11-08-70 KC L 9-24 12-16-90 KC W 27-10 1-6-18 KC</td><td>Site W/L Score Date Site W/L Score Date <th< td=""></th<></td></th<></td></td></td></td>	Site W/L Score Date Site W/L Score Hou W 20-10 10-22-67 KC W 24-19 Dal L 0-24 9-09-68 Hou L 21-26 Dal L 21-26 11-28-68 KC L 10-24 Hou L 7-31 11-08-70 KC L 9-24 Dal W 14-6 9-26-71 Hou L 16-20 Hou L 17-20 (AFL 11-18-73 KC L 14-38 P-29-74 Hou L 7-17 KC L 7-17 KC L 7-28 11-02-75 KC W 17-13 Hou W 28-7 11-27-77 Hou W 34-20 KC L 7-28 9-10-78 KC W 20-17 Hou L 19-28 9-16-79 Hou W 20-6	Site W/L Score Date Site W/L Score Date Hou W 20-10 10-22-67 KC W 24-19 11-03-85 Dal L 0-24 9-09-68 Hou L 21-26 9-21-86 Dal L 21-26 11-28-68 KC L 10-24 10-09-88 Hou W 38-7 10-12-69 KC L 0-24 11-26-89 Hou L 7-31 11-08-70 KC L 9-24 12-16-90 Dal W 14-6 9-26-71 Hou L 16-20 9-16-91 Hou L 17-20 (AFL 11-18-73 KC L 14-38 9-20-92 KC L 7-28 11-18-73 KC L 14-38 9-20-92 KC L 7-28 11-02-75 KC W 17-13 1-16-94 Hou W 28-7 11-27-77 <td>Site W/L Score Date Site W/L Score Date Site W/L Score Date Site Site W/L Score 11-03-85 Hou L 24-19 11-03-85 Hou L 21-26 9-21-86 KC Date 9-21-86 KC W/L 11-02-4 10-09-88 Hou L 10-24 10-09-88 Hou L 10-09-88 Hou L 10-24 11-09-88 Hou L 11-02-4 11-09-88 Hou L 11-26-89 KC L 0-24 11-26-89 KC L 0-24 11-26-89 KC L 0-24 11-26-89 KC L 9-24 12-16-90 KC L 12-16-90 KC L 9-16-91 Hou 14-38 9-20-92 Hou 14-38</td> <td>Site W/L Score Date Site W/L Score Date Site W/L Score Date Site W/L Score Date Site W/L W/L Score Date Site W/L W/L Score Date Site W/L Score Date Site W/L Score 11-03-85 Hou W W Date Site W/L Score 11-03-85 Hou W W Park Site W/L Score 11-03-85 Hou W Park Site W/L Score 11-02-75 KC L 10-24 11-03-85 Hou W W Mode L 10-09-88 Hou W Mode L 11-26-89 KC L 10-24 11-26-89<td>Site W/L Score Date Site W/L Score Hou W 20-10 10-22-67 KC W 24-19 11-03-85 Hou W 23-20 Dal L 0-24 9-09-68 Hou L 21-26 9-21-86 KC L 13-27 Dal L 21-26 11-28-68 KC L 10-24 10-09-88 Hou W 7-6 Hou W 38-7 10-12-69 KC L 0-24 11-26-89 KC L 0-34 Hou L 7-31 11-08-70 KC L 9-24 12-16-90 KC W 27-10 Dal W 14-6 9-26-71 Hou L 16-20 9-16-91 Hou W 23-20 Hou L 17-20 (AFL 11-18-73 KC L 14-38 9-20-92 Hou W 23-20 KC L 7-28<td>Site W/L Score Date Site W/L Score Date Site W/L Score Date <th< td=""><td>Site W/L Score Date Site W/L Score Date Site W/L Score Date Site Site W/L Score Date Site Site W/L Score Date Site W/L Score 12-26-10 KC L 12-26-10 KC W 23-20 10-6-13 Tenn Tenn Date Site W/L Score 10-6-13 Tenn P-21-4 HO-09-88 Hou W 7-6 9-7-14 KC KC Ho-24 11-08-78 KC L 0-24 11-26-89 KC L 0-34 12-18-16 KC Hou L 7-31 11-08-70 KC L 9-24 12-16-90 KC W 27-10 1-6-18 KC</td><td>Site W/L Score Date Site W/L Score Date <th< td=""></th<></td></th<></td></td></td>	Site W/L Score Date Site W/L Score Date Site W/L Score Date Site Site W/L Score 11-03-85 Hou L 24-19 11-03-85 Hou L 21-26 9-21-86 KC Date 9-21-86 KC W/L 11-02-4 10-09-88 Hou L 10-24 10-09-88 Hou L 10-09-88 Hou L 10-24 11-09-88 Hou L 11-02-4 11-09-88 Hou L 11-26-89 KC L 0-24 11-26-89 KC L 0-24 11-26-89 KC L 0-24 11-26-89 KC L 9-24 12-16-90 KC L 12-16-90 KC L 9-16-91 Hou 14-38 9-20-92 Hou 14-38	Site W/L Score Date Site W/L Score Date Site W/L Score Date Site W/L Score Date Site W/L W/L Score Date Site W/L W/L Score Date Site W/L Score Date Site W/L Score 11-03-85 Hou W W Date Site W/L Score 11-03-85 Hou W W Park Site W/L Score 11-03-85 Hou W Park Site W/L Score 11-02-75 KC L 10-24 11-03-85 Hou W W Mode L 10-09-88 Hou W Mode L 11-26-89 KC L 10-24 11-26-89 <td>Site W/L Score Date Site W/L Score Hou W 20-10 10-22-67 KC W 24-19 11-03-85 Hou W 23-20 Dal L 0-24 9-09-68 Hou L 21-26 9-21-86 KC L 13-27 Dal L 21-26 11-28-68 KC L 10-24 10-09-88 Hou W 7-6 Hou W 38-7 10-12-69 KC L 0-24 11-26-89 KC L 0-34 Hou L 7-31 11-08-70 KC L 9-24 12-16-90 KC W 27-10 Dal W 14-6 9-26-71 Hou L 16-20 9-16-91 Hou W 23-20 Hou L 17-20 (AFL 11-18-73 KC L 14-38 9-20-92 Hou W 23-20 KC L 7-28<td>Site W/L Score Date Site W/L Score Date Site W/L Score Date <th< td=""><td>Site W/L Score Date Site W/L Score Date Site W/L Score Date Site Site W/L Score Date Site Site W/L Score Date Site W/L Score 12-26-10 KC L 12-26-10 KC W 23-20 10-6-13 Tenn Tenn Date Site W/L Score 10-6-13 Tenn P-21-4 HO-09-88 Hou W 7-6 9-7-14 KC KC Ho-24 11-08-78 KC L 0-24 11-26-89 KC L 0-34 12-18-16 KC Hou L 7-31 11-08-70 KC L 9-24 12-16-90 KC W 27-10 1-6-18 KC</td><td>Site W/L Score Date Site W/L Score Date <th< td=""></th<></td></th<></td></td>	Site W/L Score Date Site W/L Score Hou W 20-10 10-22-67 KC W 24-19 11-03-85 Hou W 23-20 Dal L 0-24 9-09-68 Hou L 21-26 9-21-86 KC L 13-27 Dal L 21-26 11-28-68 KC L 10-24 10-09-88 Hou W 7-6 Hou W 38-7 10-12-69 KC L 0-24 11-26-89 KC L 0-34 Hou L 7-31 11-08-70 KC L 9-24 12-16-90 KC W 27-10 Dal W 14-6 9-26-71 Hou L 16-20 9-16-91 Hou W 23-20 Hou L 17-20 (AFL 11-18-73 KC L 14-38 9-20-92 Hou W 23-20 KC L 7-28 <td>Site W/L Score Date Site W/L Score Date Site W/L Score Date <th< td=""><td>Site W/L Score Date Site W/L Score Date Site W/L Score Date Site Site W/L Score Date Site Site W/L Score Date Site W/L Score 12-26-10 KC L 12-26-10 KC W 23-20 10-6-13 Tenn Tenn Date Site W/L Score 10-6-13 Tenn P-21-4 HO-09-88 Hou W 7-6 9-7-14 KC KC Ho-24 11-08-78 KC L 0-24 11-26-89 KC L 0-34 12-18-16 KC Hou L 7-31 11-08-70 KC L 9-24 12-16-90 KC W 27-10 1-6-18 KC</td><td>Site W/L Score Date Site W/L Score Date <th< td=""></th<></td></th<></td>	Site W/L Score Date Site W/L Score Date Site W/L Score Date Date <th< td=""><td>Site W/L Score Date Site W/L Score Date Site W/L Score Date Site Site W/L Score Date Site Site W/L Score Date Site W/L Score 12-26-10 KC L 12-26-10 KC W 23-20 10-6-13 Tenn Tenn Date Site W/L Score 10-6-13 Tenn P-21-4 HO-09-88 Hou W 7-6 9-7-14 KC KC Ho-24 11-08-78 KC L 0-24 11-26-89 KC L 0-34 12-18-16 KC Hou L 7-31 11-08-70 KC L 9-24 12-16-90 KC W 27-10 1-6-18 KC</td><td>Site W/L Score Date Site W/L Score Date <th< td=""></th<></td></th<>	Site W/L Score Date Site W/L Score Date Site W/L Score Date Site Site W/L Score Date Site Site W/L Score Date Site W/L Score 12-26-10 KC L 12-26-10 KC W 23-20 10-6-13 Tenn Tenn Date Site W/L Score 10-6-13 Tenn P-21-4 HO-09-88 Hou W 7-6 9-7-14 KC KC Ho-24 11-08-78 KC L 0-24 11-26-89 KC L 0-34 12-18-16 KC Hou L 7-31 11-08-70 KC L 9-24 12-16-90 KC W 27-10 1-6-18 KC	Site W/L Score Date Site W/L Score Date <th< td=""></th<>



vs. LAS VEGAS RAIDERS

Regular Season: 21-26 (Home 15-14, Away 6-12) • Playoffs: 0-4 (Home 0-0, Away 0-4)

1 101	<i>1</i> °												
Date	Site	W/L	Score	Date	Site	W/L	Score	Date	Site	W/L	Score	Date	Site W/L Score
9-11-60	Oak	W	37-22	9-29-68	Hou	L	15-24	11-19-89	Hou	W	23-7	12-8-19	Oak W 42-21
9-25-60	Hou	L	13-14	9-14-69	Oak	L	17-21	9-1-91	Hou	W	47-17		
9-9-61	Hou	W	55-0	12-21-69	Oak	L	7-56 (AFL Div)	10-30-94	LA	L	14-17	Total Po	ints: Titans 1,153, Raiders
12-17-61	Oak	W	47-16	11-14-71	Oak	L	21-41	8-31-97	Tenn	W	24-21 OT	1,221	
11-11-62	Oak	W	28-20	10-9-72	Hou	L	0-34	12-9-99	Tenn	W	21-14	Longest	Win Streak: 4 (1961-62)
12-9-62	Hou	W	32-17	12-2-73	Hou	L	6-17	12-22-01	Oak	W	13-10	Longest	Losing Streak: 9 (1966-73)
9-7-63	Hou	L	13-24	12-14-75	Hou	W	27-26	9-29-02	Oak	L	25-52	At Nissa	nn Stadium: 4-4
12-22-63	Oak	L	49-52	9-26-76	Hou	L	13-14	1-19-03	Oak	L	24-41 (Champ)	At Oakla	and Alameda Coliseum:
9-19-64	Hou	W	42-28	11-13-77	Oak	L	29-34	9-7-03	Tenn	W	25-20	3-11	
11-15-64	Oak	L	10-20	10-8-78	Oak	L	17-21	12-19-04	Oak	L	35-40	At Alleg	iant Stadium: 0-0
9-26-65	Oak	L	17-21	11-11-79	Hou	W	31-17	10-30-05	Tenn	L	25-34	Series S	weeps: Titans (1961,62);
11-7-65	Hou	L	21-33	12-28-80	Oak	L	7-27 (WC)	10-28-07	Tenn	W	13-9	Raiders	(1963, 65)
9-10-66	Hou	W	31-0	11-8-81	Hou	W	17-16	9-12-10	Tenn	W	38-13		
11-6-66	Oak	L	23-38	9-11-83	LA	L	6-20	11-24-13	Oak	W	23-19		
12-10-67	Hou	L	7-19	9-2-84	Hou	L	14-24	11-29-15	Tenn	L	21-24		
12-31-67	Oak	L	7-40 (AFL	10-26-86	Hou	L	17-28	9-25-16	Tenn	L	10-17		
			Champ)	9-11-88	Hou	W	38-35	9-10-17	Tenn	L	16-26		



vs. LOS ANGELES CHARGERS Regular Season: 15-27-1 (Home 12-9, Away 3-18-1) • Playoffs: 3-1 (Home 1-0, Away 2-1)

Date	Site	W/L	Score	Date	Site	W/L	Score	Date	Site	W/L	Score	Total Points: Titans 1,001, Chargers
9-18-60	Hou	W	38-28	9-24-67	SD	L	3-13	9-30-90	SD	W	17-7	1,158
11-13-60	LA	L	21-24	12-16-67	Hou	W	17-24	9-27-92	Hou	W	27-0	Longest Win Streak: 4 (1961-62,
1-1-61	Hou	W	24-16 (AFL	9-21-68	SD	L	14-30	9-19-93	SD	L	17-18	1987-92)
			Champ)	11-27-69	Hou	L	17-21	9-13-98	Tenn	L	7-13	Longest Losing Streak: 9 (1993-
9-24-61	SD	L	24-34	10-25-70	SD	Τ	31-31	10-3-04	SD	L	17-38	2012)
12-3-61	Hou	W	33-13	12-19-71	Hou	W	49-33	9-17-06	SD	L	7-40	At Nissan Stadium: 2-2
12-24-61	SD	W	10-3 (AFL	11-26-72	SD	L	20-34	12-9-07	Tenn	L	17-23 OT	At Qualcomm Stadium: 3-13-1
			Champ)	9-15-74	Hou	W	21-14	1-6-08	SD	L	6-17 (WC)	At StubHub Center: 0-0
9-23-62	SD	W	42-17	9-28-75	Hou	W	33-17	12-25-09	Tenn	L	17-42	At SoFi Stadium: 0-0
11-25-62	Hou	W	33-27	10-17-76	SD	L	27-30	10-31-10	SD	L	25-33	*At Wembley Stadium: 0-1
12-1-63	SD	L	0-27	12-17-78	Hou	L	24-45	9-16-12	SD	L	10-38	Series Sweeps: Titans (1962); Char-
12-15-63	Hou	L	14-20	12-29-79	SD	W	17-14 (Div)	9-22-13	Tenn	W	20-17	gers (1963, 64, 65)
9-12-64	SD	L	21-27	9-16-84	SD	L	14-31	11-6-16	SD	L	35-43	
10-25-64	Hou	L	17-20	11-24-85	Hou	W	37-35	10-21-18	LA*	L	19-20	
10-3-65	SD	L	14-31	12-7-86	SD	L	0-27	10-20-19	Tenn	W	23-20	
12-12-65	Hou	L	26-37	12-6-87	Hou	W	33-18					
12-4-66	Hou	L	22-28	9-17-89	SD	W	34-27					



vs. LOS ANGELES RAMS

Regular Season: 6-7 (Home 3-4, Away 3-3) • Playoffs: 0-1 (Neutral Site 0-1)

Date	Site	W/L	Score	Date	Site	W/L	Score	Total Points: Titans 314, Rams 28
10-7-73	Hou	L	26-31	10-31-99	Tenn	W	24-21	Longest Win Streak: 2 (2009-13)
9-24-78	Hou	L	6-10	1-30-00	Atl	L	16-23 (SB 34)	Longest Losing Streak: 2 (last
9-6-81	LA	W	27-20	9-25-05	St.L	L	27-31	2000-05)
12-9-84	LA	L	16-27	12-13-09	Tenn	W	47-7	At Nissan Stadium: 2-1
9-13-87	Hou	W	20-16	11-3-13	StL	W	28-21	At Edward Jones Dome: 1-1
11-4-90	LA	L	13-17	12-24-17	Tenn	L	27-23	At L.A. Memorial Coliseum: 0-0
9-26-93	Hou	L	28-13	11-7-21	LAR	W	28-16	At SoFi Stadium: 1-0



vs. MIAMI DOLPHINS Regular Season: 17-21 (Home 9-8, Away 8-13) • Playoffs: 1-0 (Home 0-0, Away 1-0)

Date Site W/L Score 10-23-66 Hou L 13-20 12-18-66 Mia L 28-29 11-5-79 Mia W 9-6 11-9-03 Tenn L 23-31 12-3-67 Hou W 17-14 9-20-81 Hou L 10-16 9-11-04 Mia W 17-7 12-23-67 Mia W 41-10 12-4-83 Hou L 17-24 12-24-05 Mia L 10-24 9-14-68 Mia W 24-10 10-14-84 Mia L 10-28 9-24-06 Mia L 10-13 10-6-68 Hou L 7-24 9-8-85 Hou W 26-23 12-20-09 Tenn W 27-24 OT 9-28-69 Hou W 22-10 11-2-86 Mia L 7-28 11-14-10 Mia L 17-29 11-23-69 Mia W 32-7 10-18-19
12-18-66 Mia L 28-29 11-5-79 Mia W 9-6 11-9-03 Tenn W 31-7 12-3-67 Hou W 17-14 9-20-81 Hou L 10-16 9-11-04 Mia W 17-7 12-23-67 Mia W 41-10 12-4-83 Hou L 17-24 12-24-05 Mia L 10-24 9-14-68 Mia W 24-10 10-14-84 Mia L 10-28 9-24-06 Mia L 10-13 10-6-68 Hou L 7-24 9-8-85 Hou W 26-23 12-20-09 Tenn W 27-24 OT 9-28-69 Hou W 22-10 11-2-86 Mia L 7-28 11-14-10 Mia L 17-29 11-23-69 Mia W 32-7 10-1-89 Hou W 39-7 11-11-12 Mia W 37-3 9-27-70 Hou L 10-20 10-20-91 Mia W 17-13 10-18-15 Tenn L 10-38 9-24-72 Mia L 13-34 11-22-92 Mia L 16-19 10-9-16 Mia W 30-17 11-16-75 Hou W 20-19 11-17-96 Hou
12-3-67 Hou W 17-14 9-20-81 Hou L 10-16 9-11-04 Mia W 17-7 12-23-67 Mia W 41-10 12-4-83 Hou L 17-24 12-24-05 Mia L 10-24 9-14-68 Mia W 24-10 10-14-84 Mia L 10-28 9-24-06 Mia L 10-13 10-6-68 Hou L 7-24 9-8-85 Hou W 26-23 12-20-09 Tenn W 27-24 OT 9-28-69 Hou W 22-10 11-2-86 Mia L 7-28 11-14-10 Mia L 17-29 11-23-69 Mia W 32-7 10-1-89 Hou W 39-7 11-11-12 Mia W 37-3 9-27-70 Hou L 10-20 10-20-91 Mia W 17-13 10-18-15 Tenn L 10-38 9-24-72 Mia L 13-34 11-22-92 Mia L 16-19 10-9-16 Mia W 30-17 11-16-75 Hou W 20-19 11-17-96 Hou L 20-23 10-8-17 Mia L 10-16
12-23-67 Mia W 41-10
9-14-68 Mia W 24-10
10-6-68 Hou L 7-24 9-8-85 Hou W 26-23 12-20-09 Tenn W 27-24 OT 9-28-69 Hou W 22-10 11-2-86 Mia L 7-28 11-14-10 Mia L 17-29 11-23-69 Mia W 32-7 10-1-89 Hou W 39-7 11-11-12 Mia W 37-3 9-27-70 Hou L 10-20 10-20-91 Mia W 17-13 10-18-15 Tenn L 10-38 9-24-72 Mia L 13-34 11-22-92 Mia L 16-19 10-9-16 Mia W 30-17 11-16-75 Hou W 20-19 11-17-96 Hou L 20-23 10-8-17 Mia L 10-16
9-28-69 Hou W 22-10
11-23-69 Mia W 32-7 10-1-89 Hou W 39-7 11-11-12 Mia W 37-3 9-27-70 Hou L 10-20 10-20-91 Mia W 17-13 10-18-15 Tenn L 10-38 9-24-72 Mia L 13-34 11-22-92 Mia L 16-19 10-9-16 Mia W 30-17 11-16-75 Hou W 20-19 11-17-96 Hou L 20-23 10-8-17 Mia L 10-16
9-27-70 Hou L 10-20 10-20-91 Mia W 17-13 10-18-15 Tenn L 10-38 9-24-72 Mia L 13-34 11-22-92 Mia L 16-19 10-9-16 Mia W 30-17 11-16-75 Hou W 20-19 11-17-96 Hou L 20-23 10-8-17 Mia L 10-16
9-24-72 Mia L 13-34 11-22-92 Mia L 16-19 10-9-16 Mia W 30-17 11-16-75 Hou W 20-19 11-17-96 Hou L 20-23 10-8-17 Mia L 10-16
11-16-75 Hou W 20-19
10-2-77 Mia I 7-27 0-7-97 Mia I 13-16 OT 0-9-18 Mia I 20-27
10-2-11 IVIIA L 1-21 3-1-31 IVIIA L 13-10-01 3-3-10 IVIIA L 20-21
11-20-78 Hou W 35-30 11-7-99 Mia L 0-17 1-2-22 Tenn W 34-3



vs. MINNESOTA VIKINGS

Regular Season: 5-9 (Home 3-2, Away 2-7) • Playoffs: 0-0

0 190												
Date	Site	W/L	Score	Date	Site	W/L	Score	Date	Site	W/L	Score	Total Points: Titans 219, Vikings 350
10-13-74	Min	L	10-51	10-8-95	Min	L	17-23	9-11-16	Ten	L	16-25	Longest Win Streak: 1 (last 2020)
12-21-80	Hou	W	20-16	12-26-98	Tenn	L	16-26	9-27-20	Min	W	31-30	Longest Losing Streak: 4 (1995-04)
10-16-83	Min	L	14-34	12-9-01	Min	L	24-42					At Nissan Stadium: 1-0
12-14-86	Hou	W	23-10	10-24-04	Min	L	3-20					At Metrodome: 1-6
9-10-89	Min	L	7-38	9-28-08	Tenn	W	30-17					At U.S. Bank Stadium: 1-0
11-15-92	Min	W	17-13	10-7-12	Min	L	7-30					



vs. NEW ENGLAND PATRIOTS Regular Season: 16-24-1 (Home 11-7, Away 5-17-1) • Playoffs: 2-2 (Home 0-0, Away 2-2)

Date	Site	W/L	Score	Date	Site	W/L	Score	Date	Site	W/L	Score	Date	Site	W/L	Score
11-25-60	NE	W	24-10	11-5-67	NE	L	7-18	10-18-87	Hou	L	7-21	11-11-18	Tenn	W	34-10
12-18-60	Hou	W	37-21	11-26-67	Hou	W	27-6	9-25-88	Hou	W	31-6	1-4-20	NE	W	20-13 (WC)
10-13-61	NE	Т	31-31	10-13-68	NE	W	16-0	10-8-89	NE	L	13-23	11-28-21	NE	L	13-36
11-12-61	Hou	W	27-15	12-15-68	Hou	W	45-17	9-22-91	NE	L	20-24				
9-16-62	NE	L	21-34	11-2-69	NE	L	0-24	10-17-93	NE	W	28-14	Total Poi	nts: Tit	ans 9	04, Patriots
11-18-62	Hou	W	21-17	12-14-69	Hou	W	23-27	9-20-98	NE	L	16-27	1,118			
11-1-63	NE	L	3-45	11-7-71	NE	L	20-28	12-16-02	Tenn	W	24-7	Longest	Win St	reak:	4 (1975-80)
12-8-63	Hou	L	28-46	11-25-73	Hou	L	0-32	10-5-03	NE	L	30-38	Longest	Losing	Stre	ak: 6 (2003-15)
11-6-64	NE	L	24-25	9-21-75	NE	W	7-0	1-10-04	NE	L	14-17 (Div)	At Nissa	n Stadi	ium: 2	2-2
11-29-64	Hou	L	17-34	11-12-78	NE	W	26-23	12-31-06	Tenn	L	23-40	At Gillett	e Stad	ium:	1-6
9-19-65	Hou	W	10-31	12-31-78	NE	w	31-14 (Div)	10-18-09	NE	L	0-59	Series S	weeps:	Titan	s (1960, 68);
12-18-65	NE	L	14-42	11-10-80	Hou	W	38-34	9-9-12	Tenn	L	13-34	Patriots (1963, 6	4, 66)
9-25-66	NE	L	21-27	10-18-81	NE	L	10-38	12-20-15	NE	L	16-33				
11-13-66	Hou	L	14-38	11-28-82	NE	L	21-29	1-13-18	NE	L	14-35 (Div)				



vs. NEW ORLEANS SAINTS

Regular Season: 9-6-1 (Home 3-4-1, Away 6-2) • Playoffs: 0-0

Date	Site	W/L	Score	
10-3-71	Hou	Т	13-13	
10-3-76	NO	W	31-26	
12-10-78	NO	W	17-12	
11-22-81	Hou	L	24-27	
9-30-84	Hou	L	10-27	
12-13-87	NO	L	10-24	

Date	Site	VV/L	Score
10-21-90	Hou	W	23-10
9-5-93	NO	L	21-33
11-10-96	NO	W	31-14
10-17-99	NO	W	24-21
9-21-03	Tenn	W	27-12
9-24-07	NO	W	31-14

C:4- \M//

Date	Site	W/L	Score
12-11-11	Tenn	L	17-22
11-8-15	NO	W	34-28 OT
12-22-19	Tenn	L	28-38
11-14-21	Tenn	W	23-21

Total Points: Titans 364, Saints 342 Longest Win Streak: 4 (1996-07) Longest Losing Streak: 3 (1981-87) At Nissan Stadium: 2-2

At Nissan Stadium: 2-2 At Superdome: 6-2



vs. NEW YORK GIANTS

Regular Season: 6-6 (Home 3-3, Away 6-3) • Playoffs: 0-0

Date	Site	W/L	Score	
9-16-73	NY	L	14-34	
12-5-82	NY	L	14-17	
12-8-85	Hou	L	14-35	
12-21-91	NY	L	20-24	
11-21-94	Hou	L	10-13	

OT

Date	Site	W/L	Score
12-7-14	Tenn	L	7-36
12-16-18	NY	W	17-0

Date

Total Points: Titans 219, Giants 239 Longest Win Streak: 5 (1997-10) Longest Losing Streak: 5 (1973-94)

At Nissan Stadium: 2-1 At Giants Stadium: 1-2 At MetLife Stadium: 2-0



vs. NEW YORK JETS

Regular Season: 24-20-1 (Home 18-7, Away 6-13-1) • Playoffs: 1-0 (Home 1-0, Away 0-0)

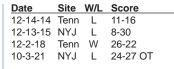
10-9-60	Hou	W	27-21	
10-23-60	NY	W	42-28	
11-19-61	Hou	W	49-13	
12-10-61	NY	W	48-21	
10-14-62	Hou	W	56-17	
12-15-62	NY	W	44-10	
9-22-63	NY	L	17-24	
11-10-63	Hou	W	31-27	
10-17-64	NY	L	21-24	
12-13-64	Hou	W	33-17	
9-12-65	Hou	W	27-21	
11-21-65	NY	L	14-41	
9-18-66	NY	L	13-52	

Site W/L Score

Date	Site	W/L	Score
10-15-67	NY	Т	28-28
10-20-68	Hou	L	14-20
11-10-68	NY	L	7-26
10-20-69	NY	L	17-26
12-6-69	Hou	L	26-34
10-1-72	Hou	W	26-20
11-3-74	NY	W	27-22
9-18-77	Hou	W	20-0
10-28-79	Hou	W	27-24
11-23-80	NY	L	28-31 OT
9-27-81	NY	L	17-33
11-18-84	Hou	W	31-20
9-18-88	NY	L	3-45
10-28-90	Hou	L	12-17

10-13-91	NY	W	23-20
12-29-91	Hou	W	17-10 (WC)
1-2-94	Hou	W	24-0
12-24-94	Hou	W	24-10
12-17-95	Hou	W	23-6
12-1-96	NY	W	35-10
11-22-98	Tenn	L	3-24
12-1-03	NY	L	17-24
9-10-06	Tenn	L	16-23
12-23-07	Tenn	W	10-6
11-23-08	Tenn	L	13-34
9-27-09	NY	L	17-24
12-17-12	Tenn	W	14-10
10-6-13	Tenn	W	38-13

Site W/L Score



Total Points: Titans 1,072, Jets 971 Longest Win Streak: 6 (last 1991-96) Longest Losing Streak: 4 (1968-69)

At Nissan Stadium: 4-3
At Giants Stadium: 2-3
At MetLife Stadium: 0-2
Series Sweeps: Titans (1960, 61, 62); Jets (1968, 69)



vs. PHILADELPHIA EAGLES

Regular Season: 5-7 (Home 3-3, Away 2-4) • Playoffs: 0-0

Date	Site	W/L	Score	
11-12-72	Hou	L	17-18	
12-16-79	Hou	L	20-26	
12-19-82	Phil	L	14-35	
10-2-88	Phil	L	23-32	
12-2-91	Hou	L	6-13	

10-16-66 Hou W 24-0

Date	Site	W/L	Score
10-24-94	Phil	L	6-21
12-3-00	Phil	W	15-13
9-8-02	Tenn	W	27-24
11-19-06	Phil	W	31-13
10-24-10	Tenn	W	37-19

Date	JILE	VV/L	SCOLE	
11-23-14	Phil	L	24-43	
9-30-18	Ten	W	26-23	

Total Points: Titans 246, Eagles 280 Longest Win Streak: 4 (2000-10) Longest Losing Streak: 6 (1972-94) At Nissan Stadium: 3-0

At Nissan Stadium: 3-0 At Lincoln Financial Field: 1-1



Date

vs. PITTSBURGH STEELERS

Regular Season: 31-45 (Home 19-19, Away 12-26) • Playoffs: 1-3 (Home 1-1, Away 0-2)

Date	0	**/-	000.0
9-20-70	Pitt	W	19-7
10-18-70	Hou	L	3-7
10-24-71	Pitt	L	16-23
12-5-71	Hou	W	29-3
10-15-72	Pitt	L	7-24
12-10-72	Hou	L	3-9
9-30-73	Hou	L	7-36
12-9-73	Pitt	L	7-33
10-6-74	Hou	L	7-13
12-1-74	Pitt	W	13-10
11-9-75	Pitt	L	17-24
11-24-75	Hou	L	9-32
11-21-76	Pitt	L	16-32
12-11-76	Hou	L	0-21
10-9-77	Hou	W	27-10
10-23-77	Pitt	L	10-27
10-23-78	Pitt	W	24-17
12-3-78	Hou	L	3-13
1-7-79	Pitt	L	5-34 (Champ)
9-9-79	Pitt	L	7-38
12-10-79	Hou	W	20-17
1-6-80	Pitt	L	13-27 (Champ)
9-7-80	Pitt	L	17-31

Site W/L Score

Date	Site	W/L	Score
12-4-80	Hou	W	6-0
10-26-81	Pitt	L	13-26
12-20-81	Hou	W	21-20
11-21-82	Hou	L	10-24
9-18-83	Hou	L	28-40
10-2-83	Pitt	L	10-17
11-4-84	Pitt	L	7-35
12-2-84	Hou	W	23-20 OT
9-22-85	Pitt	L	0-20
11-17-85	Hou	L	7-30
9-28-86	Hou	L	16-22 OT
11-16-86	Pitt	L	10-21
11-15-87	Pitt	W	23-3
12-20-87	Hou	W	24-16
10-16-88	Pitt	W	34-14
12-4-88	Hou	L	34-37
10-22-89	Hou	W	27-0
12-3-89	Pitt	W	23-16
12-31-89	Hou	L	26-23 OT (WC)
9-16-90	Pitt	L	9-20
12-30-90	Hou	W	34-14
11-24-91	Pitt	L	14-26
12-8-91	Hou	W	31-6
			1

Date	Site	W/L	Score
9-6-92	Hou	L	24-29
11-1-92	Pitt	L	20-21
11-28-93	Hou	W	23-3
12-19-93	Pitt	W	26-17
10-3-94	Pitt	L	14-30
11-6-94	Hou	L	9-12 OT
9-10-95	Hou	L	17-34
12-3-95	Pitt	L	7-21
9-29-96	Pitt	L	16-30
10-20-96	Hou	W	23-13
9-28-97	Pitt	L	24-37
12-21-97	Tenn	W	16-6
11-1-98	Pitt	W	41-31
11-15-98	Tenn	W	23-14
11-21-99	Tenn	W	16-10
1-2-00	Pitt	W	47-36
9-24-00	Pitt	W	23-20
11-5-00	Tenn	W	9-7
10-29-01	Pitt	L	7-34
11-25-01	Tenn	L	24-34
11-17-02	Tenn	W	31-23
1-11-03	Tenn	W	34-31 OT (Div)
9-28-03	Pitt	W	30-13

Date	Site	W/L	Score
9-11-05	Pitt	L	7-34
12-21-08	Tenn	W	31-14
9-10-09	Pitt	L	10-13 OT
9-19-10	Tenn	L	11-19
10-9-11	Pitt	L	17-38
10-11-12	Tenn	W	26-23
9-8-13	Pit	W	16-9
11-17-14	Tenn	L	24-27
11-16-17	Pit	L	17-40
10-25-20	Tenn	L	24-27
12-19-21	Pit	L	13-19
Total Poi	nts: Ti	tans 1	,406, Steelers

Total Points: Titans 1,406, Steelers 1,710 Longest Win Streak: 7 (1997-00)

Longest Losing Streak: 5 (last 1994-96)

At Nissan Stadium: 6-4 At Heinz Field: 2-6

Series Sweeps: Titans (1987, 89, 93, 98, 99, 00); Steelers (1972, 73, 75, 76, 83, 85, 86, 92, 94, 95, 01)



vs. SAN FRANCISCO 49ERS

Regular Season: 6-9 (Home 3-5, Away 3-4) • Playoffs: 0-0

Date	Site	W/L	Score	Date	Site	W/L	Score	
11-15-70	Hou	L	20-30	10-7-90	Hou	L	21-24	
2-7-75	SF	W	27-13	12-25-93	SF	W	10-7	
9-17-78	Hou	W	20-19	10-27-96	Hou	L	9-10	
12-13-81	SF	L	6-28	10-3-99	SF	L	22-24	
10-21-84	Hou	L	21-34	11-27-05	Tenn	W	33-22	
11-8-87	SF	L	20-27	11-8-09	SF	W	34-27	

Date	Site	VV/L	Score	
10-20-13	Tenn	L	17-31	
12-17-17	SF	L	23-25	
12-23-21	Tenn	W	20-17	

C:4- \M/I

Total Points: Titans 303, 49ers 338 **Longest Win Streak:** 2 (1975-78, 2005-09)

Longest Losing Streak: 4 (1981-90) At Nissan Stadium: 2-1 At Candlestick Park: 3-3 At Levi's Stadium: 0-1



vs. SEATTLE SEAHAWKS

Regular Season: 7-10 (Home 4-3, Away 3-7) • Playoffs: 1-0 (Home 1-0, Away 0-0)

Date	Site	W/L	Score	Date	Site	W/L	Score	Date	Site	W/L	Score
11-20-77	Sea	W	22-10	11-13-88	Sea	L	24-27	11-29-98	Sea	L	18-20
10-21-79	Sea	L	14-34	12-2-90	Sea	L	10-13 OT	12-18-05	Tenn	L	24-28
10-5-80	Hou	L	7-26	11-7-93	Hou	W	24-14	1-3-10	Sea	W	17-13
10-11-81	Hou	W	35-17	12-11-94	Hou	L	14-16	10-13-13	Sea	L	13-20
9-19-82	Hou	W	23-21	11-3-96	Sea	L	16-23	9-24-17	Tenn	W	33-27
1-3-88	Hou	W	23-20 OT (WC)	10-5-97	Sea	L	13-16	9-19-21	Sea	W	33-30 OT

Total Points: Titans 363, Seahawks 375 Longest Win Streak: 3 (1981-87)

Longest Losing Streak: 5 (1994-05) At Nissan Stadium: 1-1 At CenturyLink Field: 1-1 At Lumen Field: 1-0



vs. TAMPA BAY BUCCANEERS

Regular Season: 10-2 (Home 8-0, Away 2-2) • Playoffs: 0-0

Date	Site	W/L	Score	Date	Site	W/L	Score
9-12-76	Hou	W	20-0	10-14-01	Tenn	W	31-28 OT
10-19-80	Hou	W	20-14	12-28-03	Tenn	W	33-13
11-27-83	TB	L	24-33	10-14-07	TB	L	10-13
12-10-89	Hou	W	20-17	11-27-11	Tenn	W	23-17
10-29-95	Hou	W	19-7	9-13-15	TB	W	42-14
11-8-98	TB	W	31-22	10-27-19	Tenn	W	27-23

Total Points: Titans 300, Buccaneers 201
Longest Win Streak: 5 (1989-03)
Longest Losing Streak: 1 (1983, 2007)

At Nissan Stadium: 4-0 At Raymond James Stadium: 2-1

WY

vs. WASHINGTON COMMANDERS

Regular Season: 7-6 (Home 4-2, Away 3-4) • Playoffs: 0-0

Date	Site W/L	Score	Date	Site W/L	Score
10-10-71	Wash L	13-22	10-19-97	Tenn W	28-14
10-19-75	Hou W	13-10	10-30-00	Wash W	27-21
9-2-79	Wash W	29-27	10-6-02	Tenn L	14-31
9-15-85	Wash L	16-13	10-15-06	Wash W	25-22
10-30-88	Hou W	41-17	11-21-10	Tenn L	16-19 OT
11-3-91	Wash L	13-16 OT	10-20-14	Wash L	17-19

12-22-18 Tenn W 25-16

Total Points: Titans 258, Washington 231
Longest Win Streak: 2 (last 1997-00)

Longest Losing Streak: 2 (2010-14)

Site W/L Score

At Nissan Stadium: 1-2 At Fedex Field: 2-1



TITANS ALL-TIME FIRST-ROUND DRAFT PICKS

				and all-line lik
Year	Pick	Player	Pos.	College
2022	18	Treylon Burks	WR	Arkansas
2021	22	Caleb Farley	CB	Virginia Tech
2020	29	Isaiah Wilson	Τ	Georgia
2019	19	Jeffery Simmons	DT	Mississippi State
2018	22	Rashaan Evans	LB	Alabama
2017	5	Corey Davis	WR	Western Michigan
	18	Adoree' Jackson	CB	Southern California
2016	8	Jack Conklin	Т	Michigan State
2015	2	Marcus Mariota	QB	Oregon
2014	11	Taylor Lewan	Т	Michigan
2013	10	Chance Warmack	G	Alabama
2012	20	Kendall Wright	WR	Baylor
2011	8	Jake Locker	QB	Washington
2010	16	Derrick Morgan	DE	Georgia Tech
2009	30	Kenny Britt	WR	Rutgers
2008	24	Chris Johnson	RB	East Carolina
2007	19	Michael Griffin	DB	Texas
2006	3	Vince Young	QB	Texas
2005	6	Pacman Jones	CB	West Virginia
2004		(none)		
2003	28	Andre Woolfolk	CB	Oklahoma
2002	15	Albert Haynesworth	DT	Tennessee
2001		(none)		
2000	30	Keith Bulluck	LB	Syracuse
1999	16	Jevon Kearse	DE	Florida
1998	16	Kevin Dyson	WR	Utah
1997	18	Kenny Holmes	DE	Miami (Fla.)
1996	14	Eddie George	RB	Ohio State
1995	3	Steve McNair	QB	Alcorn State
1994	26	Henry Ford	DE	Arkansas
1993	13	Brad Hopkins	Т	Illinois
1992		(none)		
1991		(none)		
1990	15	Lamar Lathon	LB	Houston
1989	23	David Williams	Т	Florida
1988	22	Lorenzo White	RB	Michigan State
1987	3	Alonzo Highsmith	RB	Miami (Fla.)
	20	Haywood Jeffires	WR	North Carolina State

Year	Pick	Player	Pos.	College
1986	3	Jim Everett	QB	Purdue
1985	3	Ray Childress	DE	Texas A&M
	11	Richard Johnson	DB	Wisconsin
1984	2	Dean Steinkuhler	Т	Nebraska
1983	9	Bruce Matthews	G	Southern California
1982	8	Mike Munchak	G	Penn State
1981		(none)		
1980		(none)		
1979		(none)		
1978	1	Earl Campbell	RB	Texas
1977	11	Morris Towns	Т	Missouri
1976		(none)		
1975	6	Robert Brazile	LB	Jackson State
	15	Don Hardeman	RB	Texas A&M-Kingsville
1974		(none)		
1973	1	John Matuszak	DE	Tampa
	14	George Amundson	RB	Iowa State
1972	6	Greg Sampson	DE	Stanford
1971	3	Dan Pastorini	QB	Santa Clara
1970	14	Doug Wilkerson	G	North Carolina Central
1969	15	Ron Pritchard	LB	Arizona State
1968		(none)		
1967	5	George Webster	LB	Michigan State
	23	Tom Regner	G	Notre Dame
1966		Tommy Nobis	LB	Texas
1965		Lawrence Elkins	TE	Baylor
1964		Scott Appleton	DT	Texas
1963		Danny Brabham	LB	Arkansas
1962		Ray Jacobs	DT	Howard Payne
1961		Mlke Ditka	TE	Pittsburgh
1960		Billy Cannon	HB	Loiusiana State



The Titans drafted Jeffery Simmons in the first round of the 2019 NFL Draft.

ALL-TIME DRAFT SELECTIONS

2022

Rd.	Pick	Player	Pos.	College
1a	18	Treylon Burks	WR	Arkansas
1b	26	(Traded to N.Y. Jets)		
2a	35	Roger McCreary	CB	Auburn
2b	58	(Traded to Atlanta)		
3a	69	Nicholas Petit-Frere	OL	Ohio State
3b	86	Malik Willis	QB	Liberty
3c	90	(Traded to Las Vegas)		
3d	101	(Traded to N.Y. Jets)		
4a	131	Hassan Haskins	RB	Michigan
4b	143	Chig Okonkwo	TE	Maryland
5a	163	Kyle Philips	WR	UCLA
5b	169	(Traded to Las Vegas)		
6a	204	Theo Jackson	S	Tennessee
6b	219	Chance Campbell	LB	Mississippi
7	247	(Traded to Miami)		

Draft Notes

General Manager: Jon Robinson

- 4b, 6b Awarded as a compensatory selections
- 1a, 3d Picks acquired from Philadelphia for WR A.J. Brown
- 2b Pick traded with a fourth-round pick in 2023 to Atlanta for WR Julio Jones and a sixth-round pick in 2023
- 2a, 3a, 5a Picks acquired from N.Y. Jets for 1b, 3d
- 3b Pick acquired from Las Vegas for 3c and 5b
- 7 Pick traded with T Isaiah Wilson to Miami in 2021 (see 2021 7a)

2021

Rd.	Pick	Player	Pos.	College
1	22	Caleb Farley	CB	Virginia Tech
2	53	Dillon Radunz	Τ	North Dakota State
3a	85	(Traded to Green Bay)		
3b	92	Monty Rice	ILB	Georgia
3c	100	Elijah Molden	CB	Washington
4a	109	Dez Fitzpatrick	WR	Louisville
4b	126	(Traded to Carolina)		
4c	135	Rashad Weaver	OLB	Pittsburgh
5	166	(Traded to Carolina)		
6a	185	(Traded to L.A. Chargers)		
6b	205	Racey McMath	WR	Louisiana State
6c	215	Brady Breeze	S	Oregon
7a	232	(Traded to Carolina)		
7b	249	(Traded to L.A. Rams)		

Draft Notes

General Manager: Jon Robinson

- 3b, 4c Picks acquired from Green Bay for 3a
- 3c Awarded as a compensatory selection
- 4a Pick acquired from Carolina for 4b, 5 and 7a
- 6a Pick acquired from Jacksonville in 2020 for OLB Kamalei Correa and 7b; traded to L.A. Chargers in 2020 for CB Desmond King II
- 6c Pick acquired from Kansas City in 2020 (see 2020, 7b)
- 7a Pick acquired from Miami for T Isaiah Wilson and a seventh-round choice in 2022; traded with 4b and 5 to Carolina for 4a
- 7b Pick and OLB Kamalei Correa traded to Jacksonville in 2020 for 6a

2020

Rd.	Pick	Player	Pos.	College
1	29	Isaiah Wilson	Τ	Georgia
2	61	Kristian Fulton	CB	Louisiana State
3	93	Darrynton Evans	RB	Appalachian State
4	135	(Traded to Miami)		
5	174	Larrell Murchison	DL	North Carolina State
6	208	(Traded to Green Bay)		
7a	224	Cole McDonald	QB	Hawaii
7b	237	(Traded to Kansas City)		
7c	243	Chris Jackson	DB	Marshall

Draft Notes

General Manager: Jon Robinson

• 4 – Pick traded to Miami in 2019 (see 2019, 6a)

- 6 Pick traded to Green Bay in 2019 for OLB Reggie Gilbert
- 7a Pick acquired in a 2019 trade with Cleveland for WR Taywan Taylor
- 7b Pick acquired in a trade with Denver for DT Jurrell Casey and then traded to Kansas City for a sixth-round choice in 2021

2019

Rd.	Pick	Player	Pos.	College
1	19	Jeffery Simmons	DT	Mississippi State
2	51	A.J. Brown	WR	Mississippi
3	82	Nate Davis	OL	Charlotte
4a	116	Amani Hooker	DB	lowa
4b	121	(Traded to N.Y. Jets)		
5a	157	(Traded to N.Y. Jets)		
5b	168	D'Andre Walker	OLB	Georgia
6a	188	David Long	LB	West Virginia
6b	191	(Traded to Baltimore)		
7	233	(Traded to Miami)		

Draft Notes

General Manager: Jon Robinson

- 4a, 5b Picks acquired in a trade with N.Y. Jets for 4b and 5a
- 6a Pick and QB Ryan Tannehill acquired in a trade with Miami for a seventh-round pick (233 overall) and a fourth-round pick in 2020
- 6b Pick acquired in a trade with Baltimore for LB Kamalei Correa

2018

Rd.	Pick	Player	Pos.	College
1a	22	Rashaan Evans	LB	Alabama
1b	25	(traded to Baltimore)		
2a	41	Harold Landry	OLB	Boston College
2b	57	(traded to Oakland)		
3	89	(traded to Oakland)		
4	125	(traded to Baltimore)		
5a	152	Dane Cruikshank	DB	Arizona
5b	162	(traded to Baltimore)		
6a	199	Luke Falk	QB	Washington State
6b	215	(acquired from Baltimore	and trad	ed back to Baltimore)
7	243	(traded to Kansas City)		

Draft Notes

General Manager: Jon Robinson

- 1a, 6b Picks acquired in a trade with Baltimore for 1b and 4 (6b later traded back to Baltimore)
- 2a Pick acquired in a trade with Oakland for 2b and 3
- 5a Pick acquired in a trade with Baltimore for 5b and 6b (6b originally traded from Baltimore to Tennessee before being traded back to Baltimore)
- 7 Pick traded to Kansas City in 2017 for defensive lineman David King

2017

2017				
Rd.	Pick	Player	Pos.	College
1a	5	Corey Davis	WR	Western Michigan
1b	18	Adoree' Jackson	CB	Southern California
2	52	(traded to Cleveland)		
3a	72	Taywan Taylor	WR	Western Kentucky
3b	83	(traded to New England)		
3c	100	Jonnu Smith	TE	Florida International
4	124	(Traded to New England)		
5a	155	Jayon Brown	LB	UCLA
5b	164	(Traded to Philadelphia)		
6a	200	(Traded to N.Y. Giants)		
6b	203	(Traded to Denver)		
6c	207	(Traded to Cincinnati)		
6d	214	(Traded to Philadelphia)		
6e	217	Corey Levin	OL	Chattanooga
7a	227	Josh Carraway	OLB	Texas Christian
7b	236	Brad Seaton	Т	Villanova
7c	241	Khalfani Muhammad	RB	California

Draft Notes

General Manager: Jon Robinson

- 2 Pick traded to Cleveland during 2016 draft (see 2016, 1b)
- 3a, 6a Picks acquired in a trade with New England for 3b and 4

ALL-TIME DRAFT SELECTIONS

- 3c Compensatory selection; acquired in a trade with the Los Angeles Rams during the 2016 draft (see 2016, 1a)
- 5a Pick acquired in a trade with Philadelphia for 5b, 6d
- 6b Pick traded to Denver during 2016 draft (see 2016, 5b)
- 6c, 7c Picks acquired in a trade with the N.Y. Giants for 6a
- 6d Pick acquired in a trade with Atlanta in 2015 (see 2016, 6c)
- 6e, 7a Picks acquired in a trade with Cincinnati for 6c

2016

Rd.	Pick	Player	Pos.	College
1a	1	(traded to Los Angeles Ra	ams)	
1b	8	Jack Conklin	Т	Michigan State
1c	15	(traded to Cleveland)		
2a	33	Kevin Dodd	OLB	Clemson
2b	43	Austin Johnson	DL	Penn State
2c	45	Derrick Henry	RB	Alabama
3a	64	Kevin Byard	S	Middle Tennessee State
3b	76	(traded to Cleveland)		
4a	100	(traded to Philadelphia)		
4b	113	(traded to Los Angeles Ra	ams)	
5a	140	Tajae Sharpe	WR	Massachusetts
5b	157	LeShaun Sims	CB	Southern Utah
6a	176	(traded to Denver)		
6b	177	(traded to Los Angeles Ra	ams)	
6c	193	Sebastian Tretola	G	Arkansas
7a	222	Aaron Wallace	OLB	UCLA
7b	253	Kalan Reed	CB	Southern Mississippi

Draft Notes

General Manager: Jon Robinson

- 1b, 6a Picks acquired in a trade with Cleveland for 1c, 3b and a 2017 second-round choice
- 1c, 2b, 2c, 3b Picks and 2017 first-round and third-round choices acquired in a trade with the L.A. Rams for 1a, 4b and 6b
- 4b Pick acquired in a trade with Philadelphia for 4a and RB DeMarco Murray
- 5b, 7b Picks acquired in a trade with Denver for 6a and a 2017 sixth-round choice
- 6c Pick and a 2017 sixth-round choice acquired in 2015 from Atlanta for G Andy Levitre.

2015

	•				
Rd.	Pick	Player	Pos.	College	
1	2	Marcus Mariota	QB	Oregon	
2a	33	(traded to New York Gian	nts)		
2b	40	Dorial Green-Beckham	WR	Oklahoma	
3	66	Jeremiah Poutasi	OL	Utah	
4a	100	Angelo Blackson	DE	Auburn	
4b	108	Jalston Fowler	FB	Alabama	
5	138	David Cobb	RB	Minnesota	
6a	177	Deiontrez Mount	OLB	Louisville	
6b	208	Andy Gallik	С	Boston College	
7a	219	(traded to New England)			
7b	245	Tre McBride	WR	William & Mary	

Draft Notes

General Manager: Ruston Webster

- 2b, 4b, 7 Picks acquired from New York Giants for 2a.
- 6b Pick acquired in 2014 from New England for LB Akeem Ayers and 7a.

2014

Rd.	Pick	Player	Pos.	College
1	11	Taylor Lewan	Т	Michigan
2a	42	(traded to Philadelphia)		•
2b	54	Bishop Sankey	RB	Washington
3	77	(traded to San Francisco)		
4a	112	DaQuan Jones	DL	Penn State
4b	122	Marqueston Huff	DB	Wyoming
5	151	Avery Williamson	LB	Kentucky
6a	178	Zach Mettenberger	QB	Louisiana State
6b	186	(traded to Washington)		

7 228 (traded to Washington)

Draft Notes

General Manager: Ruston Webster

- 2b, 4b Picks acquired in trade with Philadelphia for 2a.
- 3 Pick traded to San Francisco during 2013 draft (see 2013, 2a).
- 6a Pick acquired in trade with Washington for 6b and 7.

2013

Rd.	Pick	Player	Pos.	College
1	10	Chance Warmack	G	Alabama
2a	34	Justin Hunter	WR	Tennessee
2b	40	(traded to San Francisco)		
3a	70	Blidi Wreh-Wilson	CB	Connecticut
3b	97	Zaviar Gooden	LB	Missouri
4	107	Brian Schwenke	С	California
5	142	Lavar Edwards	DE	Louisiana State
6a	176	(traded to Minnesota)		
6b	202	Khalid Wooten	CB	Nevada
7a	216	(traded to San Francisco)		
7b	248	Daimion Stafford	S	Nebraska

Draft Notes

General Manager: Ruston Webster

- 2a Pick acquired in trade with San Francisco for 2b, 7a and a third-round pick in 2014.
- 6a Pick traded to Minnesota in 2012 for a seventh-round pick in 2012.
- 3b, 6b, 7b Awarded as compensatory selections

2012

Rd.	Pick	Player	Pos.	College
1	20	Kendall Wright	WR	Baylor
2	52	Zach Brown	LB	North Carolina
3	82	Mike Martin	DT	Michigan
4	115	Coty Sensabaugh	CB	Clemson
5a	145	Taylor Thompson	TE	Southern Methodist
5b	155	(traded to Miami)		
6	190	Markelle Martin	S	Oklahoma State
7a	211	Scott Solomon	DE	Rice
7b	227	(traded to Miami)		

Draft Notes

General Manager: Ruston Webster

- 5a Pick acquired in trade with Miami for 5b and 7b
- 7a Pick acquired in trade with Minnesota for a sixth-round choice in 2013

2011

Rd.	Pick	Player	Pos.	College
1	8	Jake Locker	QB	Washington
2	39	Akeem Ayers	LB	UCLA
3	77	Jurrell Casey	DT	Southern California
4a	109	Colin McCarthy	LB	Miami (Fla.)
4b	130	Jamie Harper	RB	Clemson
5	142	Karl Klug	DL	lowa
6	175	Byron Stingily	Τ	Louisville
7a	212	Zach Clayton	DT	Auburn
7b	251	Tommie Campbell	DB	California (Pa.)

Draft Notes

General Manager: Mike Reinfeldt

• 4b, 7b - Awarded as compensatory selections

ALL-TIME DRAFT SELECTIONS

2010

Rd.	Pick	Player	Pos.	College
1	16	Derrick Morgan	DE	Georgia Tech
2	47	(traded to New England)		
3a	77	Damian Williams	WR	Southern California
3b	97	Rennie Curran	LB	Georgia
4a	104	Alterraun Verner	CB	UCLA
4b	111	(traded to Seattle)		
5	148	Robert Johnson	S	Utah
6a	176	Rusty Smith	QB	Florida Atlantic
6b	185	(traded to Seattle)		
6c	207	Myron Rolle	S	Florida State
7a	222	Marc Mariani	WR	Montana
7b	241	David Howard	DT	Brown

Draft Notes

General Manager: Mike Reinfeldt

- 3b, 6c, 7b Awarded as compensatory selections
- 2 Traded to New England in 2009 (see 2009 3a)
- 4a, 6a Picks acquired in trade with Seattle for RB LenDale White, DT Kevin Vickerson, 4b and 6b

2009

	•			
Rd.	Pick	Player	Pos.	College
1	30	Kenny Britt	WR	Rutgers
2	62	Sen'Derrick Marks	DT	Auburn
3a	89	Jared Cook	TE	South Carolina
3b	94	Ryan Mouton	CB	Hawaii
4a	130	Gerald McRath	LB	Southern Mississippi
4b	135	Troy Kropog	T/G	Tulane
5a	166	(Traded to Dallas)		
5b	173	Javon Ringer	RB	Michigan State
6a	203	Jason McCourty	CB	Rutgers
6b	206	Dominique Edison	WR	Stephen F. Austin
7a	239	Ryan Durand	G	Syracuse
7b	242	Nick Schommer	S	North Dakota State

Draft Notes

General Manager: Mike Reinfeldt

- 4b, 5b, 6b, 7b Awarded as compensatory selections
- 3a Pick acquired in trade with New England for second round pick in 2010
- 5a Pick traded to Dallas (see 2008 4c)

2008

Rd.	Pick	Player	Pos.	College
1	24	Chris Johnson	RB	East Carolina
2	54	Jason Jones	DL	Eastern Michigan
3	85	Craig Stevens	TE	California
4a	103	William Hayes	DE	Winston-Salem State
4b	124	(Traded to Washington)		
4c	126	Lavelle Hawkins	WR	California
4d	134	Stanford Keglar	LB	Purdue
5	157	(Traded to Washington)		
6	189	(Traded to Seattle)		
7	229	Cary Williams	CB	Washburn
D	Mataa			

Draft Notes

General Manager: Mike Reinfeldt

- 4d Awarded as compensatory selection
- 4a Pick acquired in trade with Washington for fourth round pick (#124 overall) and fifth round pick (#157 overall).
- 4b Traded to Washington (see 4a)
- 4c Pick acquired in trade with Dallas for Pacman Jones
- 5 Pick traded to Washington (see 4a)
- 6 Pick traded to Seattle for Bryce Fisher

2007

Rd.	Pick	Player	Pos.	College
1	19	Michael Griffin	S	Texas
2	50	Chris Henry	RB	Arizona
3	80	Paul Williams	WR	Fresno State
4a	115	Leroy Harris	G/C	North Carolina State
4b	128	Chris Davis	WR	Florida State
5	152	Antonio Johnson	DT	Mississippi State
6a	188	Joel Filani	WR	Texas Tech
6b	204	Jacob Ford	DE	Central Arkansas
6c	206	Ryan Smith	CB	Florida
7	223	Mike Otto	Т	Purdue

Draft Notes

General Manager: Mike Reinfeldt

- 4b Pick acquired in trade with Baltimore for Steve McNair in 2006.
- 6b Pick acquired in trade with San Diego for Billy Volek in 2006.
- 6c Pick acquired in trade with Indianapolis for seventh round pick (#238 overall) in 2006. That selection was originally obtained from Indianapolis for Rocky Calmus.

2006

Rd.	Pick	Player	Pos.	College
1	3	Vince Young	QB	Texas
2a	39	(Traded to Philadelphia)		
2b	45	LenDale White	RB	Southern California
3	70	(Traded to Buffalo)		
4a	102	Calvin Lowry	S	Penn State
4b	116	Stephen Tulloch	LB	North Carolina State
5a	137	Terna Nande	LB	Miami (Ohio)
5b	169	Jesse Mahelona	DT	Tennessee
6	172	Jonathan Orr	WR	Wisconsin
7a	215	Cortland Finnegan	CB	Samford
7b	238	(Traded to Indianapolis)		
7c	245	Spencer Toone	LB	Utah
7d	246	Quinton Ganther	RB	Utah

Draft Notes

General Manager: Floyd Reese

- 5b, 7c and 7d awarded as compensatory selections
- 2a Pick traded to Philadelphia (see 2b)
- 2b Pick acquired from Philadelphia along with 2006 fourth round pick (116 overall) for the Titans second round pick (39 overall)
- 3 Pick traded to Buffalo for RB Travis Henry in 2005
- 7b Pick acquired from Indianapolis for LB Rocky Calmus in 2005 and traded back to Indianapolis for sixth round selection in 2007

2005

Rd.	Pick	Player	Pos.	College
1	6	Adam Jones	CB	West Virginia
2a	37	(Traded to Detroit)		
2b	41	Michael Roos	Т	Eastern Washington
3a	68	Courtney Roby	WR	Indiana
3b	96	Brandon Jones	WR	Oklahoma
4a	108	Vincent Fuller	S	Virginia Tech
4b	113	David Stewart	Τ	Mississippi State
4c	136	Roydell Williams	WR	Tulane
5a	142	Damien Nash	RB	Missouri
5b	150	Daniel Loper	Τ	Texas Tech
6	179	Bo Scaife	TE	Texas
7	218	Reynaldo Hill	CB	Florida

Draft Notes

General Manager: Floyd Reese

- 3b and 4c awarded as compensatory selections
- 2a Pick traded to Detroit (see 2b)
- 2b Pick acquired from Detroit along with 2005 fourth round pick (113 overall) for the Titans second round pick (37 overall)
- 4b Pick acquired from Detroit (see 2b)
- 5b Pick acquired from Kansas City for DE Carlos Hall

ALL-TIME DRAFT SELECTIONS

2004

Rd.	Pick	Player	Pos.	College
1	27	(Traded to Houston)		
2a	40	Ben Troupe	TE	Florida
2b	42	Travis LaBoy	DE	Hawaii
2c	57	Antwan Odom	DE	Alabama
3a	71	Randy Starks	DT	Maryland
3b	92	Rich Gardner	CB	Penn State
4a	103	Bo Schobel	DE	Texas Christian
4b	124	Michael Waddell	CB	North Carolina
5a	138	Jacob Bell	G	Miami (Ohio)
5b	159	(Traded to Houston)		
5c	165	Robert Reynolds	LB	Ohio State
6	191	Troy Fleming	RB	Tennessee
7a	230	Jared Clauss	DT	Iowa
7b	239	Eugene Amano	С	S.E. Missouri State
7c	241	Sean McHugh	TE	Penn State

Draft Notes

General Manager: Floyd Reese

- 5c, 7b, 7c awarded as compensatory selections
- 1 Pick traded to Houston (see 2a)
- 2a Pick acquired from Houston along with 2004 third round pick (71 overall), fourth round pick (103 overall) and fifth round pick (138 overall) for the Titans 2004 first round pick (27 overall) and fifth round pick (159 overall)
- 2b Pick acquired from New York Jets for WR Justin McCariens
- 3a Pick acquired in Houston trade (see 2a)
- 4a Pick acquired in Houston trade (see 2a)
- 5a Pick acquired in Houston trade (see 2a)
- 5b Pick traded to Houston (see 2a)

2003

Rd.	Pick	Player	Pos.	College
1	28	Andre Woolfolk	CB	Oklahoma
2	60	Tyrone Calico	WR	Middle Tennessee State
3	93	Chris Brown	RB	Colorado
4	126	Rien Long	DT	Washington State
5a	154	Donnie Nickey	S	Ohio State
5b	164	(Traded to New England)		
6	201	(Traded to New England)		
7a	225	Todd Williams	Т	Florida State
7b	243	(Traded to New England)		

Draft Notes

General Manager: Floyd Reese

- 5a Pick acquired from New England along with 2003 seventh round pick (225 overall) for the Titans 2003 fifth round pick (164 overall), sixth round pick (201 overall) and seventh round pick (243 overall)
- 5b Pick traded to New England (see 5a)
- 6 Pick traded to New England (see 5a)
- 7a Pick acquired in New England trade (see 5a)
- 7b Pick traded to New England (see 5a)

2002

Rd.	Pick	Player	Pos.	College
1a	14	(Traded to N.Y. Giants)		-
1b	15	Albert Haynesworth	DT	Tennessee
2	45	Tank Williams	S	Stanford
3	77	Rocky Calmus	LB	Oklahoma
4a	110	Mike Echols	CB	Wisconsin
4b	115	Tony Beckham	CB	Wisconsin-Stout
4c	133	Rocky Boiman	LB	Notre Dame
5	151	Jake Schifino	WR	Akron
6	187	Justin Hartwig	G	Kansas
7a	225	Darrell Hill	WR	Northern Illinois
7b	240	Carlos Hall	DE	Arkansas

Draft Notes

General Manager: Floyd Reese

- 4c awarded as compensatory selection
- 1a Pick traded to N.Y. Giants (see 1b)

- 1b Pick acquired from the New York Giants along with 2002 fourth round pick (115 overall) for the Titans 2002 first round pick (14 overall)
- 4b Pick acquired in Giants trade (see 1b)
- 7b Pick acquired from Green Bay for DT Rod Walker

2001

Rd.	Pick	Player	Pos.	College
1	29	(Traded to St. Louis)		•
2	60	Andre Dyson	CB	Utah
3	90	Shad Meier	TE	Kansas State
4	124	Justin McCareins	WR	Northern Illinois
5	159	Eddie Berlin	WR	Northern Iowa
6a	192	Dan Alexander	RB	Nebraska
6b	199	Adam Haayer	Т	Minnesota
7a	229	(Traded to Oakland)		
7b	232	Keith Adams	LB	Clemson

Draft Notes

General Manager: Floyd Reese

- 6b, 7b awarded as compensatory selections
- 1 Pick traded to St. Louis for DE Kevin Carter
- 7a Pick traded to Oakland for C Gennaro DiNapoli

2000

Rd.	Pick	Player	Pos.	College
1	30	Keith Bulluck	LB	Syracuse
3a	68	Erron Kinney	TE	Florida
3b	93	Byron Frisch	DE	Brigham Young
4a	124	Bobby Myers	S	Wisconsin
4b	128	Peter Sirmon	LB	Oregon
5a	135	Aric Morris	S	Michigan State
5b	160	Frank Chamberlin	LB	Boston College
6	197	Robaire Smith	DE	Michigan State
7a	213	Mike Green	RB	Houston
7b	237	Wes Shivers	Т	Mississippi State

Draft Notes

General Manager: Floyd Reese

- 4b awarded as compensatory selection
- 7a Pick acquired from Chicago for LB Lemanski Hall

1999

Rd.	Pick	Player	Pos.	College
1	16	Jevon Kearse	DE	Florida
2a	46	(Traded to New England)		
2b	52	John Thornton	DT	West Virginia
3	81	Zach Piller	G	Florida
4a	114	Brad Ware	S	Auburn
4b	117	Donald Mitchell	CB	Southern Methodist
5	151	Kevin Daft	QB	California-Davis
6	186	Darran Hall	WR	Colorado State
7	222	Phil Glover	LB	Utah

Draft Notes

General Manager: Floyd Reese

- 2a Pick traded to New England (see 2b)
- 2b Pick acquired from New England along with 1999 fourth round pick (117 overall) for Titans 1999 second round pick (46 overall)
- 4b Pick acquired in New England trade (see 2b)

1998

Rd.	Pick	Player	Pos.	College
1	16	Kevin Dyson	WR	Utah
2	46	Samari Rolle	CB	Florida State
3	77	Dainon Sidney	CB	Alabama-Birmingham
4	107	Joe Salave'a	DT	Arizona
5	139	Benji Olson	G	Washington
6	168	Lee Wiggins	DB	South Carolina
7a	205	Jimmy Sprotte	LB	Arizona
7b	229	Kevin Long	С	Florida State

ALL-TIME DRAFT SELECTIONS

Draft Notes

General Manager: Floyd Reese

• 7b - awarded as a compensatory selection

1997

Rd.	Pick	Player	Pos.	College
1a	13	(Traded to Kansas City)		-
1b	18	Kenny Holmes	DE	Miami (Fla.)
2	46	Joey Kent	WR	Tennessee
3a	75	Denard Walker	CB	Louisiana State
3b	81	Scott Sanderson	Т	Washington State
4a	98	Derrick Mason	WR	Michigan State
4b	107	Pratt Lyons	DE	Troy State
4c	110	(Traded to Kansas City)		
4d	116	(Traded to New Orleans)		
5a	132	(Traded to Washington)		
5b	143	George McCullough	DB	Baylor
6a	165	(Traded to New Orleans)		
6b	179	(Traded to St. Louis)		
6c	181	Dennis Stallings	LB	Illinois
7	216	Armon Williams	DB	Arizona

Draft Notes

General Manager: Floyd Reese

- 1a Pick traded to Kansas City (see 1b)
- 1b Pick acquired from Kansas City along with 1997 third round pick (81 overall), fourth round pick (116 overall) and sixth round pick (181 overall) for Oilers 1997 first round pick (13 overall) and fourth round pick (110 overall)
- 3b Pick acquired from Kansas City (see 1b)
- 4a Pick acquired from Atlanta along with 1997 sixth round pick (165 overall) for QB Chris Chandler
- 4b Pick acquired from New Orleans for Oilers 1997 fourth round pick (116 overall) and sixth round pick (165 overall)
- 4c Pick traded to Kansas City (see 1b)
- 4d Pick acquired from Kansas City (see 1b) and traded to New Orleans (see 4b)
- 5a Pick traded to Washington
- 6a Pick acquired from Atlanta (see 4a) and traded to New Orleans (see 4h)
- 6b Pick traded to St. Louis for DE Robert Young
- 6c Pick acquired from Kansas City (see 1b)

1996

Rd.	Pick	Player	Pos.	College
1a	9	(Traded to Oakland)		<u>-</u>
1b	14	Eddie George	RB	Ohio State
1c	17	(Traded to Seattle)		
2a	38	Bryant Mix	DE	Alcorn State
2b	48	Jason Layman	G	Tennessee
3	74	Terry Killens	LB	Penn State
4a	107	Kendrick Burton	DE	Alabama
4b	109	Jon Runyan	Т	Michigan
5	143	Rayna Stewart	DB	Northern Arizona
6	177	Anthony Dorsett	LB	Pittsburgh
7	218	Mike Archie	RB	Penn State

Draft Notes

General Manager: Floyd Reese

- 1a Pick traded to Oakland for Raiders 1996 first round pick (17 overall), second round pick (48 overall) and fourth round pick (109 overall)
- 1b Pick acquired from Seattle for Oilers 1996 first round pick (17 overall) and Oilers DT Glenn Montgomery
- 1c Pick acquired from Oakland (see 1a) and traded to Seattle (see 1b)
- 2b Pick acquired in Oakland trade (see 1a)
- 4b Pick acquired in Oakland trade (see 1a)

1995

Rd.	Pick	Player	Pos.	College
1	3	Steve McNair	QB	Alcorn State
2	35	Anthony Cook	DT	South Carolina State
3a	67	Chris Sanders	WR	Ohio State
3b	89	Rodney Thomas	RB	Texas A&M
3c	95	Torey Hunter	DB	Washington State
4	101	Michael Roan	TE	Wisconsin
5a	137	(Awarded to Washington)		
5b	159	Gary Walker	DE	Auburn
6	174	Hicham El-Mashtoub	С	Arizona
7	211	C.J. Richardson	DB	Miami (Fla.)

Draft Notes

General Manager: Floyd Reese

- 3c awarded as a compensatory selection
- 3b Pick acquired from Minnesota along with 1994 fourth round pick (119 overall) for QB Warren Moon
- 5a Pick to Washington in Wilbur Marshall ruling
- 5b Pick awarded as compensation from New England for restricted free agent DE Tim Roberts

1994

Rd.	Pick	Player	Pos.	College
1	26	Henry Ford	DE	Arkansas
2	60	Jeremy Nunley	DE	Alabama
3a	97	(Awarded to Washington)		
3b	101	Malcolm Floyd (Seabron)	WR	Fresno State
4a	119	Mike Davis	DB	Cincinnati
4b	129	Sean Jackson	RB	Florida State
5a	157	Roderick Lewis	TE	Arizona
5b	161	Jim Reid	Т	Virginia
6a	187	Lee Gissendaner	WR	Northwestern
6b	194	Barron Wortham	LB	Texas El-Paso
7	220	Lemanski Hall	LB	Alabama

Draft Notes

General Manager: Floyd Reese

- 3b awarded as a compensatory selection
- 3a Pick to Washington in Wilber Marshall ruling
- 4a Pick acquired from Minnesota along with 1995 third round pick (89 overall) for QB Warren Moon

1993

Rd.	Pick	Player	Pos.	College
1a	13	Brad Hopkins	Τ	Illinois
1b	19	(Traded to Philadelphia)		
2	47	Mike Barrow	LB	Miami (Fla.)
3	75	(Traded to Philadelphia)		
4	102	Travis Hannah	WR	Southern California
5	131	John Henry Mills	TE	Wake Forest
6	158	Chuck Bradley	Τ	Kentucky
7	187	Patrick Robinson	WR	Tennessee State
8	214	Blaine Bishop	DB	Ball State

Draft Notes

General Manager: Mike Holovak

- 1a Pick acquired from Philadelphia for Oilers 1993 first round pick (19 overall) and third round pick (75 overall)
- 1b Pick traded to Philadelphia (see 1a)
- 3 Pick traded to Philadelphia (see 1a)

ALL-TIME DRAFT SELECTIONS

1992

Rd.	Pick	Player	Pos.	College
1	23	(Traded to San Diego)		<u>-</u>
2	50	Eddie Robinson	LB	Alabama State
3	77	Corey Harris	WR	Vanderbilt
4	108	Mike Mooney	Т	Georgia Tech
5a	133	Joe Bowden	LB	Oklahoma
5b	135	Tony Brown	DB	Fresno State
5c	136	Tim Roberts	DT	Southern Mississippi
6	162	Mario Bailey	WR	Washington
7	189	Elbert Turner	WR	Illinois
8	220	Bucky Richardson	QB	Texas A&M
9	247	Bernard Dafney	Т	Tennessee
10	274	Dion Johnson	WR	East Carolina
11	301	Anthony Davis	LB	Utah
12	332	Joe Wood	K	Air Force

Draft Notes

General Manager: Mike Holovak

- 1 Pick traded to San Diego along with WR Shawn Jefferson for Chargers DE Lee Williams in August of 1991
- 5a Pick acquired from New Orleans for Oilers RB Allen Pinkett
- 5c Pick acquired from Dallas along with 1991 second round pick (Minnesota's pick, 38 overall) for RB Alonzo Highsmith

1991

1001				
Rd.	Pick	Player	Pos.	College
1	17	(Traded to New England)		-
2a	28	Mike Dumas	DB	Indiana
2b	38	Darryll Lewis	DB	Arizona
2c	44	John Flannery	С	Syracuse
3a	71	Steve Jackson	DB	Purdue
3b	79	Kevin Donnalley	Т	North Carolina
4a	101	David Rocker	DT	Auburn
4b	102	Marcus Robertson	DB	Iowa State
5	129	Gary Wellman	WR	Southern California
6	157	(Pick traded to Philadelph	nia)	
7	183	Kyle Freeman	LB	Angelo State
8	214	Gary Brown	RB	Penn State
9	240	Shawn Jefferson	WR	Central Florida
10	267	Curtis Moore	LB	Kansas
11	294	James Smith	DB	Richmond
12	325	Alex Johnson	WR	Miami (Fla.)

Draft Notes

General Manager: Mike Holovak

- 1 Pick traded to New England for 1991 second round pick (28 overall) and fourth round pick (101 overall)
- 2a Pick acquired in New England trade (see 1)
- 2b Pick acquired from Dallas (originally Minnesota's selection) along with 1992 fourth round pick (136 overall) for RB Alonzo Highsmith
- 3b Pick acquired from Miami for LB John Grimsley
- 4a Pick acquired in New England trade (see 1)
- 6 Pick traded to Philadelphia for QB Don McPherson in 1990

1990

Rd.	Pick	Player	Pos.	College
1	15	Lamar Lathon	LB	Houston
2	41	Jeff Alm	DT	Notre Dame
3	72	Willis Peguese	DE	Miami (Fla.)
4	99	Eric Still	G	Tennessee
5	126	Richard Newbill	LB	Miami (Fla.)
6	153	Tony Jones	WR	Texas
7	184	Andy Murray	RB	Kentucky
8	211	Brett Tucker	DB	Northern Illinois
9	237	Pat Coleman	WR	Mississippi
10	264	Dee Thomas	DB	Nicholls State
11	295	Joey Banes	Т	Houston
12	321	Reggie Slack	QB	Auburn

Draft Notes

General Manager: Mike Holovak

1989

Rd.	Pick	Player	Pos.	College
1	23	David Williams	Т	Florida
2	50	Scott Kozak	LB	Oregon
3	77	Bubba McDowell	S	Miami (Fla.)
4	104	Rod Harris	WR	Texas A&M
5	131	Glenn Montgomery	DT	Houston
6	157	Bo Orlando	S	West Virginia
7	190	Tracy Rogers	LB	Fresno State
8	217	Alvoid Mays	CB	West Virginia
9	244	Bob Mrosko	TE	Penn State
10	271	Tracy Johnson	RB	Clemson
11	298	Brian Smider	Т	West Virginia
12	325	Chuck Hartlieb	QB	Iowa

Draft Notes

General Manager: Mike Holovak

1988

.000				
Rd.	Pick	Player	Pos.	College
1a	9	(Traded to Raiders)		
1b	22	Lorenzo White	RB	Michigan State
2	48	Quintin Jones	DB	Pittsburgh
3a	72	Greg Montgomery	Р	Michigan State
3b	74	(Traded to Raiders)		
4	102	(Traded to Raiders)		
5a	125	Cris Dishman	DB	Purdue
5b	130	Chris Verhulst	TE	Cal State-Chico
6	157	Kurt Crain	LB	Auburn
7	187	Tracey Eaton	DB	Portland State
8	214	David Viaene	С	Minnesota-Duluth
9	241	David Spradlin	LB	Texas Christian
10	271	Marco Johnson	WR	Hawaii
11	298	Jethro Franklin	DE	Fresno State
12	325	John Brantley	LB	Georgia

Draft Notes

General Manager: Ladd Herzeg

- 1a Pick traded (originally L.A. Rams pick from 1987 trade) to L.A. Raiders along with 1988 third round pick (74 overall) and fourth round pick (102 Overall) for DE Sean Jones, 1988 second round pick (48 overall, Oilers original pick) and third round pick (60 overall)
- 2 Pick reacquired from L.A. Raiders in trade (see 1a)

3a-Pick acquired from S.D. along with fifth round pick (125 overall) for the Oilers third round pick (60 overall)

- 3b Pick traded to L.A. Raiders (see 1a)
- 4 Pick traded to Raiders (see 1a)
- 5a Pick acquired in San Diego trade (see 3a)

1987

Rd.	Pick	Player	Pos.	College
1a	3	Alonzo Highsmith	RB	Miami (Fla.)
1b	8	(Traded to Buffalo)		
1c	20	Haywood Jeffires	WR	N.C. State
2a	36	(Traded to Buffalo)		
2b	46	Walter Johnson	LB	Louisiana Tech
3	64	Cody Carlson	QB	Baylor
4a	91	(Traded to L.A. Rams)		
4b	105	Mark Dusbabek	LB	Minnesota
5a	120	(Traded to Washington)		
5b	133	Spencer Tillman	RB	Oklahoma
6a	147	Al Smith	LB	Utah State
6b	159	Toby Caston	LB	Louisiana State
7	176	Robert Banks	DT	Notre Dame
8	202	Michel James	WR	Washington State
9	231	Wes Neighbors	С	Alabama
10	258	Curtis Duncan	WR	Northwestern
11	287	John Davis	G	Georgia Tech
12	314	Ira Valentine	RB	Texas A&M

Draft Notes

General Manager: Ladd Herzeg

ALL-TIME DRAFT SELECTIONS

- 1a Pick acquired from Buffalo for Oilers 1987 first round pick (8 overall) and second round pick (36 overall)
- 1b Pick traded to Buffalo (see 1a)
- 1c Pick acquired from L.A. Rams along with G Kent Hill, DE William Fuller, 1987 fifth round pick (133 overall) and 1988 first round pick (9 overall) for QB Jim Everett
- 2a Pick acquired from Detroit for T Harvey Salem and traded to Buffalo (see 1a)
- 2b Pick acquired from Kansas City along with 1987 fourth round pick (105 overall) for the Oilers second round pick (35 overall)
- 4a Pick traded to L.A. Rams along with 1986 seventh round pick (172 overall) for WR Drew Hill in 1986.
- 4b Pick acquired in Kansas City trade (see 2b)
- 5a Pick traded to Washington (eventually to Chicago) for PK Tony Zendejas
- 5b Pick acquired in L.A. Rams trade (see 1c)
- 6b Pick acquired from Kansas City for RB Larry Moriarity

1986

Rd.	Pick	Player	Pos.	College
1	3	Jim Everett	QB	Purdue
2	34	Ernest Givins	WR	Louisville
3	61	Allen Pinkett	RB	Notre Dame
4	87	(Traded to Kansas City)		
5	114	Jeff Parks	TE	Auburn
6	145	Ray Wallace	RB	Purdue
7	172	(Traded to L.A. Rams)		
8	199	Larry Griffin	DB	North Carolina
9	225	Bob Sebring	LB	Illinois
10	256	Don Sommer	G	Texas El-Paso
11	283	Mark Cochran	Τ	Baylor
12	310	Chuck Banks	RB	West Virginia Tech

Draft Notes

General Manager: Ladd Herzeg

- 4 Pick traded to Kansas City (see 1985, 5b)
- 7 Pick traded to L.A. Rams along with 1987 fourth round pick (91 overall) for WR Drew Hill

1985

Rd.	Pick	Player	Pos.	College
1a	2	(Traded to Minnesota)		-
1b	3	Ray Childress	DE	Texas A&M
1c	11	Richard Johnson	DB	Wisconsin
2a	31	(Traded to Denver)		
2b	36	Richard Byrd	DE	Southern Mississippi
3a	58	(Traded to N.Y. Giants)		
3b	80	(Traded to L.A. Raiders)		
3c	82	Mike Kelley	С	Notre Dame
4	87	Tom Briehl	LB	Stanford
5a	114	(Traded to Dallas)		
5b	133	Frank Bush	LB	North Carolina State
5c	138	Lee Johnson	K	Brigham Young
6a	143	(Traded to L.A. Raiders)		
6b	153	Joe Krakoski	LB	Washington
7	170	Mike Akiu	WR	Hawaii
8	199	Chuck Thomas	С	Oklahoma
9	226	Steve Tasker	KR	Northwestern
10	255	Mike Golic	DL	Notre Dame
11	281	Willie Drewrey	WR	West Virginia
12	311	Mark Vonderhaar	DT	Minnesota

Draft Notes

General Manager: Ladd Herzeg

- 1a Pick traded to Minnesota
- 1b Pick acquired from Minnesota
- 1c Pick acquired from New Orleans for RB Earl Campbell
- 2a Pick traded to Denver for second round pick (from Tampa Bay, 36 overall) and fifth round pick (138 overall)
- 2b Pick acquired from Denver (see 2a)
- 3a Pick traded to New York Giants for RB Butch Woolfolk
- 3b Pick traded to L.A. Raiders along with sixth round pick (143 overall)

for C Jim Romano

- 3c Pick acquired from Denver for WR Butch Johnson
- 5a Pick traded to Dallas (see 1984, 2b)
- 5b Pick acquired from Kansas City along with sixth round pick (153 overall) for DE Bob Hamm and 1986 fourth round pick (87 overall)
- 5c Pick acquired from Denver (see 2a)
- 6a Pick traded to L.A. Raiders (see 3b)
- 6b Pick acquired from Kansas City (see 5b)

1984

Rd.	Pick	Player	Pos.	College
1	2	Dean Steinkuhler	Т	Nebraska
2a	29	Doug Smith	DE	Auburn
2b	40	(Traded to Dallas)		
2c	54	Bo Eason	DB	California-Davis
3	58	Johnny Meads	LB	Nicholls State
4a	85	Mark Studaway	DE	Tennessee
4b	100	Patrick Allen	DB	Utah State
4c	102	(Traded to Washington)		
5	114	Robert Lyles	LB	Texas Christian
6a	141	John Grimsley	LB	Kentucky
6b	161	Eric Mullins	WR	Stanford
7	170	Willie Joyner	RB	Maryland
8	197	Kevin Baugh	WR	Penn State
9a	226	Jeff Donaldson	DB	Colorado
9b	227	Mike Johnson	DE	Illinois
9c	252	Mike Russell	LB	Toledo
10	253	(Traded to L.A. Rams)		
11	282	(Traded to L.A. Raiders)		
12	309	(Traded to L.A. Rams)		

Draft Notes

General Manager: Ladd Herzeg

- 2b Pick acquired from Minnesota (see 4b) and traded to Dallas along with 1985 fifth round pick (114 overall) and WR Mike Renfro for second round pick (54 overall) and WR Butch Johnson
- 2c Pick acquired from Dallas (see 2b)
- 4b Pick acquired from Minnesota along with second round pick (40 overall) for QB Archie Manning and TE Dave Casper
- 4c Pick acquired from L.A. Rams and traded to Washington for 1985 third round pick (80 overall)
- 6b Pick acquired from L.A. Rams (see 1983, 1a) and traded to Washington
- 9b Pick acquired from N.Y. Giants (see 1983, 11)
- 9c Pick acquired from L.A. Raiders for past considerations involving RB Tim Wilson for 11th round pick (282 overall)
- 10 Pick traded to L.A. Rams for T Doug France
- 11 Pick traded to L.A. Raiders (9c)
- 12 Pick traded to L.A. Rams for past considerations

1983

Rd.	Pick	Player	Pos.	College
1a	2	(Pick traded to L.A. Rams)	
1b	9	Bruce Matthews	G	Southern California
2a	30	Harvey Salem	Т	California
2b	42	Keith Bostic	DB	Michigan
3a	58	Tim Joiner	LB	Louisiana State
3b	69	Chris Dressel	TE	Stanford
3c	76	(Traded to Miami)		
3d	83	Steve Brown	DB	Oregon
4a	86	Greg Hill	DB	Oklahoma State
4b	88	Mike McCloskey	TE	Penn State
5a	114	Larry Moriarty	RB	Notre Dame
5b	139	Jerome Foster	DT	Ohio State
6	142	Steve Haworth	DB	Oklahoma
7	170	Herkie Walls	WR	Texas
8	198	Robert Thompson	LB	Michigan
9	226	Kevin Potter	DB	Missouri
10	253	(Traded to Green Bay)		
11	281	(Traded to N.Y. Giants)		
12	309	(Traded to N.Y. Giants)		

ALL-TIME DRAFT SELECTIONS

Draft Notes

General Manager: Ladd Herzeg

- 1a Pick traded to L.A. Rams for first round pick (3 overall), fourth round pick (88 overall) and 1984 fourth round pick (102 overall)
- 1b Pick acquired from Seattle along with second round pick (42 overall) and third round pick (69 overall) for Oilers first round pick (3 overall from L.A. Rams)
- 2b Pick acquired from Seattle (see 1b)
- 3b Pick acquired from Seattle (see 1b)
- 3c Pick acquired from Green Bay and traded to Miami (see 3d)
- 3d Pick acquired from Miami along with fifth round pick (139 overall) for third round pick (76 overall)
- 4b Pick acquired from L.A. Rams (see 1a)
- 5b Pick acquired from Miami (see 3d)
- 10 Pick traded to Green Bay for T Mark Koncar
- 11 Pick traded to N.Y. Giants along with 12th round pick (309 overall) for 1984 ninth round pick (228 overall)
- 12 Pick traded to N.Y. Giants (see 11)

1982

Rd.	Pick	Player	Pos.	College
1	8	Mike Munchak	G	Penn State
2a	35	(Pick traded to Oakland)		
2b	44	Oliver Luck	QB	West Virginia
3a	67	(Pick traded to L.A. Rams)	
3b	72	Stan Edwards	RB	Michigan
3c	77	Robert Abraham	LB	North Carolina State
4	94	Steve Bryant	WR	Purdue
5	121	Malcolm Taylor	DE	Tennessee State
6	148	Gary Allen	RB	Hawaii
7	175	(Traded to Detroit)		
8	207	(Traded to L.A. Rams)		
9	234	Matt Bradley	DB	Penn State
10	261	Ron Reeves	QB	Texas Tech
11	287	Jim Campbell	TE	Kentucky
12	314	Donnie Craft	RB	Louisville

Draft Notes

General Manager: Ladd Herzeg

- 2a Pick traded to Oakland (see 1981, 1)
- 2b Pick acquired from L.A. Rams along with 1982 third round pick (77 overall) for TE Mike Barber and 1982 third round pick (67 overall)
- 3a Pick traded to L.A. Rams (see 2b)
- 3b Pick acquired from N.Y. Giants for RB Rob Carpenter
- 7 Pick traded to Detroit for CB Luther Bradley
- 8 Pick traded to L.A. Rams TE Lewis Gilbert

1981

Rd.	Pick	Player	Pos.	College
1	21	(Traded to Oakland)		-
2	48	(Traded to Oakland)		
3	79	Mike Holston	WR	Morgan State
4	106	Nick Eyre	Т	Brigham Young
5	133	Delbert Fowler	LB	West Virginia
6	159	Bill Kay	DB	Purdue
7a	186	(Traded to Seattle)		
7b	193	Don Washington	DB	Texas A&M-Kingsville
8	217	Willie Tullis	WR	Troy State
9	243	Avon Riley	LB	UCLA
10	270	Larry Jones	RB	Colorado State
11	297	Claude Mathews	G	Auburn
12	324	Bill Capece	K	Florida State

Draft Notes

General Manager: Ladd Herzeg

- 1 Pick traded to Oakland along with 1981 second round pick (48 overall) and 1982 second round pick (35 overall) for TE Dave Casper
- 2 Pick traded to Oakland (see 1)
- 7a Pick traded to Seattle along with 1980 10th round pick (274 overall) for LB Sammy Green
- 7b Pick acquired from Oakland (see 1980, 7a)

1980

Rd.	Pick	Player	Pos.	College
1	25	(Traded to New England)		_
2a	38	Angelo Fields	Τ	Michigan State
2b	52	Daryle Skaugstad	DT	California
3	79	Tim Smith	WR	Nebraska
4	106	Chris Combs	TE	New Mexico
5	134	John Corker	LB	Oklahoma State
6	160	(Traded to New England)		
7a	182	Craig Bradshaw	QB	Utah State
7b	190	(Traded to N.Y. Jets)		
8	217	Harold Bailey	QB/TE	Oklahoma State
9	244	Ed Harris	RB	Bishop
10	274	(Traded to Seattle)		
11	301	Eddie Preston	WR	Western Kentucky
12	328	Wiley Pitts	WR	Temple

Draft Notes

General Manager: Bum Phillips

- 1 Pick traded to New England along with sixth round pick (160 overall) for T Leon Gray
- 2a Pick acquired from Kansas City for QB Steve Fuller
- 6 Pick traded to New England (see 1)
- 7a Pick acquired from Oakland along with 1981 seventh round pick (193 overall) for DB Jack Tatum
- 7b Pick traded to N.Y. Jets for WR Rich Caster
- 10 Pick traded to Seattle along with 1981 seventh round pick (186 overall) for LB Sammy Green

1979

Rd.	Pick	Player	Pos.	College
1	23	(Traded to Kansas City)		J
2a	31	Mike Stensrud	DE	Iowa State
2b	50	Jesse Baker	DE	Jacksonville State
3a	69	(Traded to Baltimore)		
3b	72	Kenny King	RB	Oklahoma
3c	78	(Traded to Tampa Bay)		
4	104	(Traded to San Diego)		
5	133	(Traded to Tampa Bay)		
6a	143	Daryl Hunt	LB	Oklahoma
6b	159	Mike Murphy	LB	S.W. Missouri
7	171	Tim Ries	DB	S.W. Missouri
8	214	Carter Hartwig	DB	Southern California
9	243	Rich Ellender	WR	McNeese State
10	(Pick us	ed in 1978 supplemental d	raft)	
11	298	Mike Taylor	Τ	Georgia Tech
12	324	Wayne Wilson	RB	Shepherd

Draft Notes

General Manager: Bum Phillips

- 1 Pick traded to Kansas City for 1979 second round pick (31 overall) and 1980 second round pick (38 overall)
- 2a Pick acquired in Kansas City trade (see 1)
- 3a Pick traded to Baltimore for 1979 third round pick (72 overall) and seventh round pick (171 overall)
- 3b Pick acquired in Baltimore trade (see 3a)
- 3c Pick traded to Tampa Bay (see 1978, 1a)
- 4 Pick traded to San Diego for QB Neal Jeffrey
- 5 Pick traded to Tampa Bay (see 1978, 1a)
- 6a Pick acquired from Buffalo for T Elbert Drungo
 7 Pick acquired in Baltimore trade (see 3a)
- 10 Pick used on WR Johnnie Dirden (Sam Houston State) in 1978 supplemental draft

ALL-TIME DRAFT SELECTIONS

1978

Pick	Player	Pos.	College
1	Earl Campbell	RB	Texas
17	(Traded to Tampa Bay)		
44	(Traded to Tampa Bay)		
73	Gifford Nielsen	QB	Brigham Young
98	Mike Renfro	WR	Texas Christian
127	(Traded to Kansas City)		
154	Conrad Rucker	TE	Southern
183	(Traded to Buffalo)		
210	J.C. Wilson	DB	Pittsburgh
239	Jim Mol	DE	Morningside
266	Steve Young	TE	Wake Forest
295	Willie Thicklen	WR	Alabama State
322	John Schuhmacher	G	Southern California
	1 17 44 73 98 127 154 183 210 239 266 295	1 Earl Campbell 17 (Traded to Tampa Bay) 44 (Traded to Tampa Bay) 73 Gifford Nielsen 98 Mike Renfro 127 (Traded to Kansas City) 154 Conrad Rucker 183 (Traded to Buffalo) 210 J.C. Wilson 239 Jim Mol 266 Steve Young 295 Willie Thicklen	1 Earl Campbell RB 17 (Traded to Tampa Bay) 44 (Traded to Tampa Bay) 73 Gifford Nielsen QB 98 Mike Renfro WR 127 (Traded to Kansas City) 154 Conrad Rucker TE 183 (Traded to Buffalo) 210 J.C. Wilson DB 239 Jim Mol DE 266 Steve Young TE 295 Willie Thicklen WR

Draft Notes

General Manager: Bum Phillips

- 1a Pick acquired from Tampa Bay for 1978 first round pick (17 overall) and second round pick (44 overall), 1979 third round pick (78 overall) and fifth round pick (133 overall) and TE Jimmie Giles
- 1b Pick traded to Tampa Bay (see 1a)
- 5 Pick traded to Kansas City for WR Otis Taylor
- 7 Pick traded to Buffalo for DE Jimmy Dean

1977

131				
Rd.	Pick	Player	Pos.	College
1	11	Morris Towns	Т	Missouri
2	38	George Reihner	G	Penn State
3a	65	(Traded to San Francisco)	
3b	66	Tim Wilson	RB	Maryland
3c	70	Jimmie Giles	TE	Alcorn State
3d	84	Rob Carpenter	RB	Miami (Ohio)
4a	95	(Traded to Kansas City)		
4b	98	Warren Anderson	WR	West Virginia State
5		(Choice forfeited)		
6a	148	Gary Woolford	DB	Florida State
6b	165	David Carter	С	Western Kentucky
7	178	(Traded to New York Gian	nts)	
8a	198	Steve Davis	WR	Georgia
8b	205	Eddie Foster	WR	Houston
9	232	Bill Currier	DB	South Carolina
10	262	Harvey Hull	LB	Mississippi State
11	289	Al Romano	LB	Pittsburgh
12	316	Ove Johansson	K	Abilene Christian

Draft Notes

General Manager: Bum Phillips

- 3a Pick traded to San Francisco along with 1976 first round pick (21 overall) for RB Vic Washington
- \bullet 3b Pick acquired from Green Bay along QB John Hadl and DB Ken Ellis for QB Lynn Dickey
- \bullet 3c Pick acquired from Miami along with fourth round pick (98 overall) for CB Ken Ellis
- \bullet 3d Pick acquired from Oakland for WR Emmett Edwards
- 4a Pick traded to Kansas City along with 1976 fifth round pick (144 overall) for WR Elmo Wright
- 4b Pick acquired in Miami trade (see 3c)
- 6b Pick acquired from New England
- 7 Pick traded to N.Y. Giants for RB Joe Dawkins
- 8a Pick acquired from Seattle for WR Steve Largent

1976

Rd.	Pick	Player	Pos.	College
1	21	(Traded to San Francisco)	
2	48	Mike Barber	TE	Louisiana Tech
3	79	(Traded to Kansas City)		
4a	113	(Traded to Oakland)		
4b	117	Steve Largent	WR	Tulsa
5	144	(Traded to Kansas City)		
6	173	Todd Simonsen	Т	South Dakota State
7a	197	Larry Harris	DT	Oklahoma State

7b	202	(Traded to New England)		
8	229	Bobby Simon	Т	Grambling State
9	256	Art Stringer	LB	Ball State
10	284	Steve Kincannon	QB	Humboldt State
11	311	Skip Walker	RB	Texas A&M
12a	324	Larry Bell	Т	East Texas State
12b	337	(Traded to San Diego)		
13	368	Dan O'Rourke	WR	Colorado State
14	395	John Reimer	Т	Wisconsin
15	422	Bobby Byars	DT	Cheyney
16	452	Claude Johnson	LB	Florida A&M
17	479	Allen Misher	WR	Louisiana State

Draft Notes

General Manager: Bum Phillips

- 1 Pick traded to San Francisco along with 1977 third round pick (65 overall) for RB Vic Washington
- 3 Pick traded to Kansas City
- 4a Pick traded to Oakland along with 1975 fifth round pick (115 overall) for S Tommy Maxwell
- 4b Pick acquired from L.A. Rams
- 5 Pick traded to Kansas City along with 1977 fourth round pick (95 overall) for WR Elmo Wright
- 7a Pick acquired from Denver for DB Jeff Severson
- 7b Pick traded to New England for TE Bob Adams
- 12a Pick acquired from Cleveland for WR Willie Miller
- 12b Pick traded to San Diego for WR Jerry LeVias

1975

Rd.	Pick	Player	Pos.	College
1a	6	Robert Brazile	LB	Jackson State
1b	15	Don Hardeman	RB	Texas A&M-Kingsville
2	40	Emmett Edwards	WR	Kansas
3	65	(Traded to Atlanta)		
4	90	(Traded to Dallas)		
5	115	(Traded to Oakland)		
6	146	Jesse O'Neal	DE	Grambling State
7a	162	Mike Biehle	Т	Miami (Ohio)
7b	171	Mark Cotney	DB	Cameron
8	196	Jerry Lawrence	DT	South Dakota State
9	221	Bob Bruer	TE	Minn StMankato
10	246	Alan Pringle	K	Rice
11	271	John Sawyer	TE	Southern Mississippi
12	302	Willie Miller	WR	Colorado State
13	327	Ricky Scales	WR	Virginia Tech
14	352	Jody Medford	G	Rice
15	377	Jack Holmes	RB	Texas Southern
16	402	Ken Lambert	DB	Virginia Tech
17	427	Ricky Seeker	С	Texas A&M

Draft Notes

General Manager: Bum Phillips

- 1a Pick acquired from Kansas City along with DT Curley Culp for DE John Matuszak
- 3 Pick traded to Atlanta for LB Buane Benson
- 4 Pick traded to Dallas for WR Mike Montgomery
- 5 Pick traded to Oakland along with 1976 fourth round pick (113 overall) for S Tommy Maxwell
- 7a Pick acquired from Kansas City for RB Bill Thomas

1974

Rd.	Pick	Player	Pos.	College
1	1	(Traded to Dallas)		
2	27	(Traded to Buffalo)		
3	53	(Traded to Dallas)		
4	79	Steve Manstedt	LB	Nebraska
5	105	(Traded to Washington)		
6a	131	(Traded to New Orleans)		
6b	154	Booker Brown	G	Southern California
7	157	Leonard Fairley	DB	Alcorn State
8	183	Mike McCoy	DB	Western Kentucky
9	209	(Traded to New England)		

ALL-TIME DRAFT SELECTIONS

10	235	(Traded to New Orleans)		
11	261	Steve Taylor	С	Auburn
12	287	Ricky Browne	LB	Florida
13	313	Dan Dixon	G	Boise State
14	339	(Traded to Buffalo)		
15	365	Billy Johnson	WR	Widener
16	391	Matthew Williams	RB	N.E. Louisiana
17	417	Bill Hedge	Т	N.W. Missouri State
_				

Draft Notes

General Manager: Sid Gillman

- 1 Pick traded to Dallas along with 1974 third round pick (53 overall) for DE Tody Smith and WR Billy Parks
- 2 Pick traded to Buffalo for LB Al Cowlings
- 3 Pick traded to Dallas (see 1)
- 5 Pick traded to Washington for S Alvin Haymond
- 6a Pick traded to New Orleans along with 10th round pick (235 overall) for RB James Ford
- 6b Pick acquired from L.A. Rams for DE Bob Crum
- 9 Pick traded to New England for LB Steve Kiner
- 10 Pick traded to New Orleans (see 6a)
- 14 Pick traded to Buffalo for T Levert Carr

1973

Rd.	Pick	Player	Pos.	College
1a	1	John Matuszak	DE	Tampa
1b	14	George Amundson	RB	Iowa State
2	27	(Traded to Kansas City)		
3a	53	(Traded to New Orleans)		
3b	61	(Traded to Baltimore)		
4	79	Gregg Bingham	LB	Purdue
5	105	Edesel Garrison	WR	Southern California
6	131	Ron Mayo	TE	Morgan State
7	157	Shelby Jordan	Т	Washington (Mo.)
8	183	Joe Blahak	DB	Nebraska
9	209	Mark Williams	K	Rice
10	235	Darrell Vaughn	DT	Northern Colorado
11	261	Larry Eaglin	DB	Stephen F. Austin
12	287	Brad Lyman	WR	UCLA
13	313	Willie Martin	G	N.E. Oklahoma
14	339	Ron Lou	С	Arizona State
15	365	Roger Goree	LB	Baylor
16	391	Tim Dameron	WR	East Carolina
17	417	Randy Braband	LB	Texas

Draft Notes

General Manager: Sid Gillman

- 1b Pick acquired from Atlanta for DT Mike Tilleman
- 2 Pick traded to Kansas City
- 3a Pick traded along with 1972 second round pick (31 overall) for DT Mike Tilleman
- 3b Pick acquired from Denver for QB Charley Johnson; Pick traded to Baltimore for C Bill Curry

1972

JJIZ				
Rd.	Pick	Player	Pos.	College
1	6	Greg Sampson	DE	Stanford
2	31	(Traded to New Orleans)		
3a	56	Lewis Jolley	RB	North Carolina
3b	75	Solomon Freelon	G	Grambling State
4	84	(Traded to St. Louis)		
5	109	(Traded to Denver)		
6a	134	Joe Bullard	DB	Tulane
6b	136	Elmer Allen	LB	Mississippi
7	162	Eric Hutchinson	DB	Northwestern
8	187	Guy Roberts	LB	Maryland
9	212	Willie Postler	Т	Montana
10a	240	Rhett Dawson	WR	Florida State
10b	259	Jimmy Butler	TE	Tulsa
11	264	Ron Evans	Т	Baylor
12	290	Willie Rodgers	RB	Jackson State
13	318	Willie Roberts	DB	Houston
14	343	Gary Crockett	С	Lamar

15	368	(Traded to Pittsburgh)		
16	396	Guy Murdock	С	Michigan
17	421	Kelly Cochrane	QB	Miami (Fla.)

Draft Notes

General Manager: John Breen

- 2 Pick traded along with 1973 third round pick (53 overall) for DT Mike Tilleman
- 3b Pick acquired from Kansas City
- 4 Pick traded to St. Louis for LB Dave Olerich
- 5 Pick traded to Denver for Cleo Johnson
- 6b Pick acquired from Denver
- 15 Pick traded to Pittsburgh for Worthy McClure

1971

1911				
Rd.	Pick	Player	Pos.	College
1	3	Dan Pastorini	QB	Santa Clara
2	31	(Traded to New Orleans)		
3	56	Lynn Dickey	QB	Kansas State
4	81	Larron Jackson	Т	Missouri
5	109	Willie Armstrong	RB	Grambling State
6	134	Willie Alexander	DB	Alcorn State
7a	159	Phil Croyle	LB	California
7b	174	Larry Watson	Т	Morgan State
8	187	(Traded to Denver)		
9	212	Floyd Rice	TE	Alcorn State
10	237	Russ Price	DE	North Carolina Central
11	265	Macon Hughes	WR	Rice
12	290	John Thompson	G	Minnesota
13	315	Joe Hoing	G	Arkansas Tech
14	343	Dick Adams	DB	Miami (Ohio)
15	368	Andy Hopkins	RB	Stephen F. Austin
16	393	Moses Denson	RB	Maryland-E. Shore
17	421	Calvin Fox	LB	Michigan State

Draft Notes

General Manager: John Breen
• 2 – Pick traded to New Orleans

- 7b Pick acquired from New York Giants
- 8 Pick traded to Denver

1970

Rd.	Pick	Player	Pos.	College
1	14	Doug Wilkerson	G	North Carolina Central
2a	31	Leo Brooks	DT	Texas
2b	40	Bill Dusenberry	RB	Johnson Smith
3	66	(Traded to Cleveland)		
4	92	Spike Jones	Р	Georgia
5a	110	Ron Saul	G	Michigan State
5b	118	Ed Duley	DT	Northern Arizona
6	144	Benny Johnson	DB	Johnson Smith
7	170	Charles Olson	DB	Concordia College
8	196	Mike McClish	Т	Wisconsin
9	222	Charles Blossom	DE	Texas Southern
10	248	Joe Dawkins	RB	Wisconsin
11	274	Robert Morris	С	Duke
12	300	Richard Dawkins	TE	Johnson Smith
13	326	Jess Lewis	LB	Oregon State
14	352	Claire Rasmussen	G	Wisconsin-Oshkosh
15	378	Dave Sharp	Т	Stanford
16		No choice		
17	430	Julian Fagan	Р	Mississippi

Draft Notes

General Manager: (none)

- 2a Pick acquired from Boston
- 3 Pick traded to Cleveland
- 5a Pick acquired from Cincinnati
- 16 Pick used on underclassman (WR Chris Myers, Kenyon)

ALL-TIME DRAFT SELECTIONS

1969

Rd.	Pick	Player	Pos.	College
1	15	Ron Pritchard	LB	Arizona State
2	40	Jerry LeVias	WR	Southern Methodist
3a	65	Elbert Drungo	Т	Tennessee State
3b	78	Rich Johnson	RB	Illinois
4a	93	Charlie Joiner	WR	Grambling
4b	96	Roy Gerela	K	New Mexico State
5	118	Johnny Peacock	S	Houston
6	143	Willie Grate	WR	South Carolina State
7	171	Mike Richardson	RB	Southern Methodist
8	196	Glenn Woods	DT	Prairie View
9	221	Ed Watson	LB	Grambling
10a	249	Joe Pryor	TE	Boston College
10b	256	Bob Naponic	QB	Illinois
11	274	Terry May	DE	Southern Methodist
12	299	George Resley	DT	Texas A&M
13	327	Richard Pickens	RB	Tennessee
14	352	Roy Don Reeves	DB	South Carolina
15	377	John Tyszkiewicz	G	Chattanooga
16	405	Lloyd Wainscott	LB	Texas
17	430	Hank Autry	С	Southern Mississippi

Draft Notes

General Manager: Don Klosterman

- 3b Pick acquired from New York Jets
- 4b Pick acquired from San Diego
- 10b Pick acquired from Oakland

1968

Rd.	Pick	Player	Pos.	College
1	22	(Traded to Kansas City)		
2	49	Mac Haik	WR	Mississippi
3	77	Elvin Bethea	DE	North Carolina A&T
4	105	Jim Beirne	WR	Purdue
5	133	Bob Longo	TE	Pittsburgh
6	160	(Traded to Cincinnati)		
7	187	Paul Toscano	DB	Wyoming
8	214	(Traded to New York)		
9a	224	Bob Robertson	Т	Illinois
9b	240	(Traded to Miami)		
10a	263	Joe Peace	LB	Louisiana Tech
10b	268	Tom Domres	DT	Wisconsin
11	295	Bill Halley	TE	La Verne
12	322	Barry Lischner	RB	Missouri
13	349	Jim Dousay	RB	Louisiana State
14	376	Rich Stotter	LB	Houston
15	403	(Traded to San Diego)		
16	430	Bob Smith	S	Miami (Ohio)
17	457	Billy Alsbrooks	DB	North Carolina Central

Draft Notes

General Manager: Don Klosterman

- 1 Pick traded to Kansas City along with QB Jacky Lee and DT Ernie Ladd for QB Pete Beathard
- 6 Pick traded to Cincinnati
- 8 Pick traded to New York Jets
- 9a Pick acquired from Boston
- 9b Pick traded to Miami
- 10a Pick acquired from San Diego
- 15 Pick traded to San Diego

1967

Rd.	Pick	Player	Pos.	College
1a	5	George Webster	LB	Michigan State
1b	23	Tom Regner	G	Notre Dame
2a	30	Bob Davis	QB	Virginia
2b	49	Roy Hopkins	RB	Texas Southern
3	56	Larry Carwell	CB	Iowa State
4	86	Carel Stith	DT	Nebraska
5a	111	Pete Johns	S	Tulane
5b	118	Willie Parker	DT	Arkansas AM&N

5c 6 7 8a 8b 9 10a 10b 11	127 136 164 189 201 214 242 261 267 292	Zeke Moore Pete Barnes Ed Carrington Johnny Brunson Sharon Washington Ken Houston Woody Campbell Tim Sheehan Harold Decker (Traded to Buffalo)	CB LB TE RB WR S RB C	Lincoln Southern Virginia Benedict N.E. Missouri Prairie View Northwestern Stanford Kalamazoo
13	319	(Traded to Buffalo)		
14	345	Henry Hailstock	G	Lincoln
15	370	Marvin McQueen	LB	Mississippi
16	398	Rex Keeling	K	Samford
17	423	Larry Lee	WR	Texas A&M

Draft Notes

General Manager: Don Klosterman

- 1b Pick acquired from Dallas along with second round pick (49 overall) and two fifth round picks (118 and 127 overall) for T Ralph Neely
- 2b Pick acquired from Dallas (see 1b)
- 5b Pick acquired from Dallas (see 1b)
- 5c Pick acquired from Dallas (see 1b)
- 8b Pick acquired from Oakland
- 10b Pick acquired from Kansas City for C Wayne Frazier in 1966
- 12 Pick traded to Buffalo
- 13 Pick traded to Buffalo

1966 Redshirt Draft

Rd.	Pick	Player	Pos.	College
1		Tom Fisher	LB	Tennessee
2		Tim Van Galder	QB	Iowa State
3		Ralph Dunlop	Т	Baylor
4		Bill Davis	QB	Lamar Tech
5		Richard Gover	Т	Virginia State
6		John Gary	Т	Grambling
7		Clyde Pettaway	T	North Carolina A&T
8		Roger Marshall	QB	Baylor
9		Lee Garner	LB	Mississippi
10		Dan Goich	Т	California
11		Charles Arkwright	Т	Georgia

Draft Notes

General Manager: Don Klosterman

1966

1000	•			
Rd.	Pick	Player	Pos.	College
1	5	Tommy Nobis	LB	Texas
2	12	Stan Hindman	G	Mississippi
3	21	George Rice	DT	Louisiana State
4	28	George Allen	Τ	West Texas State
5	37	Hoyle Granger	FB	Mississippi State
6	45	Dave Long	E	lowa
7	54	Hartwell Menefee	DB	New Mexico State
8	67	Dan Bland	DB	Mississippi State
9	77	Dick Suffell	DB	S.W. Texas State
10	86	Wilbur Aylor	G	S.W. Texas State
11	95	Monte Ledbetter	E	N.W. Louisiana
12	104	Harry Day	E	Memphis State
13	113	Fred Zimmerman	LB	Toledo
14	122	Butch Lince	Т	North Dakota
15	131	Tommy Dillard	T	Austin Peay
16	140	Steve Smith	E	Michigan
17	149	Lyle Loebach	Т	Simpson
18	158	Ed Buzzell	QB	Ottawa
19	167	Frank Fuller	Τ	Drake
20	176	Dave Odegaard	Т	Bemidji State

Draft Notes

General Manager: Don Klosterman

ALL-TIME DRAFT SELECTIONS

1965 Redshirt Draft

Rd.	Pick	Player	Pos.	College
1		Donny Anderson	HB	Texas Tech
2		Glen Ray Hines	Т	Arkansas
3		Mike Shinn	E	Kansas
4		Ollie Cordill	QB	Memphis State
5		Jerry Crumpler	Т	Missouri
6		(Pick to Oakland)		
7		Leo Lowery	FB	Texas Tech
8		Len Sears	Т	South Carolina
9		Tom Bleick	HB	Georgia Tech
10		George Hafner	QB	McNeese State
11		Bill Anderson	QB	Tulsa
12		Harlan Lane	E	Baylor

Draft Notes

General Manager: Carroll Martin

1965

1900				
Rd.	Pick	Player	Pos.	College
1	2	Lawrence Elkins	Е	Baylor
2a	10	Malcolm Walker	С	Rice
2b	15	Ralph Neely	Т	Oklahoma
3	18	Ernie Koy	HB	Texas
4	26	Bobby Maples	LB	Baylor
5	34	Frank Molden	Т	Jackson State
6	42	Dennis Murphy	Т	Florida State
7		(Pick to Kansas City)		
8a	58	Ray Ogden	HB	Alabama
8b	59	Roy Hilton	LB	Jackson State
9	66	George Kinney	DT	Wiley
10	74	Maxie Williams	G	S.E. Louisiana
11		(Pick to Oakland)		
12	90	Bob Reed	G	Tennessee State
13	98	Bob Felts	HB	Florida A&M
14	106	Norman Evans	Т	Texas Christian
15	114	Tony Guillory	LB	Lamar Tech
16	122	Junior Coffey	RB	Washington
17	130	Jim Grisham	FB	Oklahoma
18a	138	Russ Mundy	FB	West Texas State
18b	143	Russell Wayt	LB	Rice
19	146	Frank Fox	Т	Sam Houston State
20	154	Gus Brezina	G	Houston

Draft Notes

General Manager: Carroll Martin

- 2b Pick acquired from Boston
- 7 Pick traded to Kansas City
- 8b Pick acquired from Oakland
- 11 Pick traded to Oakland

1964

Rd.	Pick	Player	Pos.	College
1	6	Scott Appleton	DT	Texas
2a	9	Charley Taylor	HB	Arizona State
2b	14	Billy Truax	E	Louisiana State
3	22	Bobby Crenshaw	G	Baylor
4	30	Ode Burrell	HB	Mississippi State
5a	33	John Varnell	DT	West Texas State
5b	38	Sid Blanks	HB	Texas A&I
6	46	Dave Wilcox	DE	Oregon
7	54	(Traded to Denver)		
8	62	Ezell Seals	HB	Prairie View
9	70	Jerry Burton	HB	N.W. Louisiana
10	78	Sammy Odeom	LB	N.W. Louisiana
11	86	Owen Dejanovich	G	Arizona State
12	94	Benny Nelson	DB	Alabama
13	102	(Traded to Kansas City)		
14	110	Ken Henson	С	Texas Christian
15	118	Pat Crain	FB	Clemson
16	126	Bill Munson	QB	Utah State
17	134	Dick Leeuwenburg	Т	Stanford

18	142	Bob Nichols	Т	Stanford
19	150	Carl Robinson	Т	Prairie View
20	158	Pete Jaquess	DB	Eastern New Mexico
21	166	Jerry Cole	E	S.W. Texas State
22	174	Ed Kessler	FB	North Carolina
23	182	Jim Whitehead	Т	Georgia
24	190	John Garrett	LB	Oklahoma
25	198	Dick Bowe	Т	Rice
26	206	Alex Zenko	Т	Kent State

Draft Notes

General Manager: Carroll Martin

- 2a, 5a Picks acquired from Denver
- 7 Pick traded to Denver
- 13 Pick traded to Kansas City

1963

1963				
Rd.	Pick	Player	Pos.	College
1	6	Danny Brabham	LB	Arkansas
2	15	Don Estes	Т	Louisiana State
3	22	Jerry Cook	HB	Texas
4a	25	Lee Roy Caffey	LB	Texas A&M
4b	31	Jerry Hopkins	С	Texas A&M
5a	33	Homer Jones	RB	Texas Southern
5b	38	Don Chuy	Т	Clemson
6	47	Lionel Aldridge	DE	Utah State
7	54	Johnny Baker	LB	Mississippi State
8	63	Jim Burson	HB	Auburn
9	70	Ed Burke	Т	Notre Dame
10	78	(Traded to Denver)		
11a	84	Tom Brown	G	Pittsburgh
11b	86	(Traded to Boston)		
12	95	(Traded to Oakland)		
13	102	(Traded to Oakland)		
14	111	Don Trull	QB	Baylor
15	118	No choice		
16	127	Rex Benson	Т	Miami
17	134	Jerry Griffin	E	Louisiana Tech
18	143	Paul Lea	HB	Oklahoma
19	150	Bob Hoover	HB	Florida
20	159	Wayne Lee	С	Oklahoma
21	166	Staley Faulkner	Т	Texas
22	175	Sam Byer	LB	Texas A&M
23	182	Gene Raesz	E	Rice
24	191	Bob Burton	T	Grambling
25	198	Gary Kaltenbach	Т	Pittsburgh
26	207	Dave Thiesen	HB	Nebraska
27	214	Al Hildebrand	T	Stanford
28	223	Tim Stein	C	Miami (Ohio)
29	230	Oliver Ross	Т	West Texas State

Draft Notes

General Manager: Frank "Pop" Ivy

- 4a, 5a Picks acquired from Oakland
- 10 Pick traded to Denver
- 11a Pick acquired from Buffalo
- 11b Pick traded to Boston
- 12, 13 Picks traded to Oakland
- \bullet 15 Pick used on underclassman (HB Joe Don Looney, Oklahoma)

1962

Rd.	Pick	Player	Pos.	College
1	7	Ray Jacobs	DT	Howard Payne
2	15	Earl Gros	FB	Louisiana State
3	23	Pete Case	Т	Georgia
4a	30	Gary Cutsinger	DE	Oklahoma State
4b	31	(Traded to San Diego)		
5	39	Bill Rice	E	Alabama
6	47	Ray Pinion	G	Texas Christian
7	55	Gus Gonzales	G	Tulane
8	63	Clyde Brock	DT	Utah State
9	71	Larry Onesti	LB	Northwestern

ALL-TIME DRAFT SELECTIONS

10	79	Bob Moses	Е	Texas
11	87	John Thomas	G	McMurry
12	95	Jack Collins	HB	Texas
13	103	Royce Cassell	Е	New Mexico State
14	111	Glynn Griffing	QB	Mississippi
15	119	Ken Shaffer	Τ	Marquette
16	127	Bill Ray Adams	FB	Mississippi
17	135	Bill Miller	DT	N.M. Highlands
18	143	Art Perkins	HB	North Texas State
19	151	Bobby Jancik	DB	Lamar Tech
20	159	Joe Bob Isbell	G	Houston
21	167	Roland Jackson	FB	Rice
22	175	Ken Bolin	HB	Houston
23	183	Bill Van Buren	С	lowa
24	191	Boyd Melvin	Τ	Northwestern
25	199	Bob Johnson	Τ	Rice
26	207	Harold Hays	G	Mississippi Southern
27	215	Roger McFarland	HB	Kansas
28	223	Gary Henson	Е	Colorado
29	231	Ron Osborne	Т	Clemson
30	239	Bob Clemens	HB	Pittsburgh
31	247	Al Kimbrough	HB	Northwestern
32	255	Bernard Wyatt	HB	lowa
33	263	Al Lerderle	Е	Georgia Tech
34	271	Don Talbert	Τ	Texas

Draft Notes

General Manager: Don Suman • 4a – Pick acquired from Boston

• 4b – Pick traded to San Diego

1961

Rd.	Pick	Player	Pos.	College
1	8	Mike Ditka	E	Pittsburgh
2	16	Tom Goode	С	Mississippi State
3	24	Walter Suggs	Т	Mississippi State
4	32	Bobby Walden	HB	Georgia
5	40	Monte Lee	LB	Texas
6	48	Jake Gibbs	QB	Mississippi
7	56	Dick Reynolds	Т	North Carolina State
8	64	Houston Antwine	G	Southern Illinois
9	72	Ralph White	Т	Bowling Green
10	80	Charles Lee	С	Iowa
11	88	Robert Bird	G	Bowling Green
12	96	Bob McLeod	E	Abilene Christian
13	104	Gerald Hinton	G	Louisiana Tech
14	112	Jimmy King	Т	Clemson
15	120	Dennis Ferriter	С	Marquette
16	128	Larry Wood	HB	Northwestern
17	136	Sam Fewell	Т	South Carolina
18	144	Ike Grimsley	HB	Michigan State
19	152	Myron Pearson	HB	Colorado
20	160	Lewis Johnson	HB	Florida A&M
21	168	Ron Miller	QB	Wisconsin
22	176	Bob Kelly	Е	New Mexico State
23	184	James Anderson	FB	Mississippi
24	192	Ken Gregory	E	Whittier
25	200	Jack Kreider	HB	Tulsa
26	208	Don Fuell	QB	Mississippi Southern
27	216	Boyd King	С	Rice
28	224	John Frongillo	С	Baylor
29a	229	Tom Lewis	E	Lake Forest
29b	232	Errol Linden	DE	Houston
30	240	Jim Stroud	Т	Rice

Draft Notes

General Manager: Don Suman

• 29a – Pick acquired from N.Y. Titans

1960

First Selections

Player	Pos.	College
Peter Arena	G	Northwestern
Dick Bass	HB	Pacific West
William Bohler	T	St. Ambrose
Larry Cadwell	T	Louisville
Billy Cannon	HB	Louisiana State
Doug Cline	LB	Clemson
DeJustice Coleman	HB	Illinois
Bob Crandall	HB	New Mexico
Cleatus Drinnon	С	Hardin-Simmons
John Gremer	G	Illinois
George Herring	Т	North Texas State
Don Hitt	С	Oklahoma State
Steve Johnson	QB	Pepperdine
John Lands	E	Montana
Jacky Lee	QB	Cincinnati
Bruce Maher	HB	Detroit
Don Mattson	Т	Southern California
Mike McGee	G	Duke
Hugh McInnis	E	Mississippi State
Max Messner	Т	Cincinnati
George Mulholland	E	New Mexico State
Gary O'Steen	HB	Alabama
Gene Prebola	E	Boston University
Palmer Pyle	T	Michigan State
William Roach	T	Texas Christian
Christian Simms	E	Rutgers
Phillip Snowden	QB	Missouri
Don Underwood	T	McNeese State
Duane Whetstone	FB	George Washington
Bob White	FB	Ohio State
Maury Youmans	Т	Syracuse

Second Selections

UIIS		
Player	Pos.	College
Clair Branch	RB	Texas
Dave Chamberlain	HB	Miami (Ohio)
Stan Fanning	DE	Idaho
Don Cochran	Т	Alabama
Jim Glasgow	Т	Jackson State
Dave Graham	Е	Virginia
Bob Haas	HB	Missouri
Lowell Hughes	QB	Kent State
Dale Johannson	Т	Augustana
Jim Marshall	DT	Ohio State
Ron Morrison	Т	New Mexico
Jerry Muennink	С	Texas
Paul Oglesby	Т	UCLA
John Peppercorn	Е	Kansas
Bob Peterson	С	Oregon
Bob Talamini	G	Kentucky
Bob Towns	Е	Georgia
Bob Wasden	Е	Auburn
Jim Welch	HB	Southern Methodis
Jim Wolff	HB	Panhandle A&M

Draft Notes

General Manager: (none)

ALL-TIME TITANS/OILERS PICKS BY UNIVERSITY (1960-PRESENT)

School	Picks	School	Picks	School	Picks	School	Picks
Texas	20	Utah State	6	Mississippi Southern	2	La Verne	1
Auburn	15	Fresno State	5	Nicholls State	2	Lake Forest	1
Oklahoma	15	Iowa State	5	North Carolina A&T	2	Liberty	1
Alabama	14	Jackson State	5	North Dakota State	2	Marshall	1
Baylor	14	Louisiana Tech	5	North Texas State	2	Maryland-Eastern Shore	1
Louisiana State	14	Maryland	5	Northern Arizona	2	Massachusetts	1
Penn State	14	Minnesota	5	Southwest Missouri	2	McMurry	1
Michigan State	13	New Mexico State	5	Samford	2	Minnesota State-Mankato	1
Mississippi	13	Texas Tech	5	South Carolina State	2	Minnesota-Duluth	1
Rice	13	Tulane	5	South Dakota State	2	Morningside	1
Georgia	12	Washington State	5	Southern	2	North Dakota	1
Houston	12	Arizona State	4	Texas A&M-Kingsville	2	Northeast Louisiana	1
Mississippi State	12	Boston College	4	Toledo	2	Northeast Missouri	1
Southern California	12	Brigham Young	4	Troy State	2	Northeast Oklahoma	1
Tennessee	12	Colorado	4	Texas-El Paso	2	Northern Colorado	1
Texas A&M	12	Colorado State	4	Wake Forest	2	Northern Iowa	1
Miami (Fla.)	11	Lamar	4	Wyoming	2	Northwest Missouri State	1
Clemson	10	Prairie View	4	Air Force	1	New Mexico Highlands	1
Florida State	10	Syracuse	4	Akron	1	Nevada	1
Illinois	10	Tennessee State	4	Alabama-Birmingham	1	Oregon State	1
Northwestern	10	Texas Southern	4	Angelo State	1	Ottawa	1
Pittsburgh	10	Tulsa	4	Appalachian State	1	Pacific West	1
Purdue	10	Virginia	4	Arkansas AM&N	1	Panhandle A&M	1
Stanford	10	Virginia Virginia Tech	4	Arkansas Tech	1	Pepperdine	1
Wisconsin	10	Western Kentucky	4		1	Portland State	1
Florida	9	Cincinnati	3	Augustana Austin Peay	1	Richmond	1
			3	Bemidji State	1	Sam Houston State	1
Michigan Missouri	9 9	East Carolina Florida A&M		Benedict	1	Santa Clara	1
	9		3 3	Bishop	1	Shepherd	1
Notre Dame	-	Johnson Smith		Boise State	1		1
Texas Christian	9	McNeese State	3		-	Simpson	1
West Virginia	9	Montana Managa State	3	Boston University	1	Southeast Louisiana	1
Arizona California	8	Morgan State New Mexico	3	Brown Cal State-Chico	1 1	Southeast Missouri State Southern Illinois	1
	8		3		-		1
Grambling State	8	North Carolina Central	3	California, Pa.	1	Southern Utah	1
lowa	8	Northern Illinois	3	Cameron	1	St. Ambrose	1
Miami (Ohio)	8	Northwestern State (La.)	3	Central Arkansas	1	Tampa	1
Nebraska	8	Rutgers	3	Central Florida	1	Temple	1
Ohio State	8	Southwest Texas State	3	Charlotte	1	Texas A&I	1
UCLA	8	Stephen F. Austin	3	Cheyney	1	Vanderbilt	1
Utah	8	West Texas State	3	Concordia College (Minn.)	1	Villanova	1
North Carolina State	7	Abilene Christian	2	Connecticut	1	Virginia State	1
Oklahoma State	7	Alabama State	2	Detroit	1	Washburn	1
Oregon	7	Ball State	2	Drake	1	Washington (Mo.)	1
Washington	7	Bowling Green	2	East Texas State	1	West Texas State	1
Alcorn State	6	California-Davis	2	Eastern Michigan	1	West Virginia State	1
Arkansas	6	Chattanooga	2	Eastern New Mexico	1	West Virginia Tech	1
Georgia Tech	6	Duke	2	Eastern Washington	1	Western Michigan	1
Hawaii	6	Humboldt State	2	Florida Atlantic	1	Whittier	1
Kansas	6	Indiana	2	Florida International	1	Widener	1
Kentucky	6	Kansas State	2	George Washington	1	Wiley	1
Louisville	6	Kent State	2	Hardin-Simmons	1	William & Mary	1
North Carolina	6	Lincoln	2	Howard Payne	1	Winston-Salem State	1
South Carolina	6	Marquette	2	Idaho	1	Wisconsin-Oshkosh	1
Southern Methodist	6	Memphis State	2	Jacksonville State	1	Wisconsin-Stout	1
Southern Mississippi	6	Middle Tennessee State	2	Kalamazoo	1		
		l e e e e e e e e e e e e e e e e e e e		l			

TITANS TRADE HISTORY SINCE 1997

2022 TRADES

Trade Date/Teams	Compensation		Overal	I Player Selected	Note		
1. March 23, 2022 Tennessee Receives: L.A. Rams Receive:	Player: Draft Choice:	WR Robert Wood Round 6, 2023	ds				
2. April 28, 2022 (Draft D	ay Trade)						
Tennessee Receives:	Draft Choice: Draft Choice:	Round 1, 2022 Round 3, 2022	#18 #101	WR Treylon Burks TE Jeremy Ruckert	Pick originally from New Orleans Pick originally a New Orleans compensatory selection; traded to NY Jets		
Philadelphia Receives:	Player:	WR A.J. Brown					
3. April 28, 2022 (Draft D	ay Trade)						
Tennessee Receives:	Draft Choice: Draft Choice:	Round 2, 2022 Round 3, 2022	#35 #69	CB Roger McCreary OL Nicholas Petit-Frere			
N.Y. Jets Receive:	Draft Choice: Draft Choice:	Round 5, 2022 Round 1, 2022	#163 #26	WR Kyle Philips OLB Jermaine Johnson	Pick originally from Pittsburgh		
14. 1. Octo Receive.	Draft Choice:	Round 3, 2022	#101	TE Jeremy Ruckert	Pick originally a New Orleans compensatory selection		
4. April 29, 2022 (Draft Day Trade)							
Tennessee Receives:	Draft Choice:	Round 3, 2022	#86	QB Malik Willis			
Las Vegas Receives:	Draft Choice: Draft Choice:	Round 3, 2022 Round 5, 2022	#90 #169	G Dylan Parham RB Ty Chandler	Pick traded to Minnesota		

2021 TRADES

Trade Date/Teams	Compensation		Overal	Player Selected	Note
1. March 17, 2021	-				
Tennessee Receives:	Draft Choice:	Round 7, 2021	#232	DT Phil Hoskins	Pick originally from Atlanta; traded to Carolina
Miami Receives:	Player:	T Isaiah Wilson			
	Draft Choice:	Round 7, 2022	#247	QB Skylar Thompson	
2. April 30, 2021 (Draft Da	ay Trade)				
Tennessee Receives:	Draft Choice:	Round 3, 2021	#92	ILB Monty Rice	
	Draft Choice:	Round 4, 2021	#135	OLB Rashad Weaver	
Green Bay Receives:	Draft Choice:	Round 3, 2021	#85	WR Amari Rodgers	
3. May 1, 2021 (Draft Day	Trade)				
Tennessee Receives:	Draft Choice:	Round 4, 2021	#109	WR Dez Fitzpatrick	Pick originally from Houston
Carolina Receives:	Draft Choice:	Round 4, 2021	#126	RB Chuba Hubbard	3
	Draft Choice:	Round 5, 2021	#166	DB Keith Taylor	
	Draft Choice:	Round 7, 2021	#232	DT Phil Hoskins	Pick originally from Atlanta through Miami
4. June 6, 2021					
Tennessee Receives:	Player:	WR Julio Jones			
	Draft Choice:	Round 6, 2023			
Atlanta Receives:	Draft Choice:	Round 2, 2022	#58	LB Troy Andersen	
	Draft Choice:	Round 4, 2023		•	Conditional
		,			

Trade Date/Teams	Compensation		Overall	Player Selected	Note			
1. March 19, 2020 Tennessee Receives: Denver Receives:	Draft Choice: Player:	Round 7, 2020 DT Jurrell Casey	#237	CB Thakarius Keyes	Pick originally from New England; traded to Kansas City			
2. April 25, 2020 (Draft Day Trade)								
Tennessee Receives:	Draft Choice:	Round 6, 2021	#215	S Brady Breeze				
Kansas City Receives:	Draft Choice:	Round 7, 2020	#237	CB Thakarius Keyes	Pick originally from New England through Denver			
3. Oct. 14, 2020								
Tennessee Receives:	Draft Choice:	Round 6, 2021	#185	LB Nick Niemann	Pick traded to L.A. Chargers			
Jacksonville Receives:	Draft Choice:	Round 7, 2021	#249	WR Ben Skowronek	Pick traded to L.A. Rams			
	Player:	OLB Kamalei Cor	rea					

TITANS TRADE HISTORY SINCE 1997

4. Nov. 2, 2020

Tennessee Receives: Player: CB Desmond King II

L.A. Chargers Receive: Draft Choice: Round 6, 2021 #185 LB Nick Niemann Pick originally from Jacksonville

2019 TRADES

Trade Date/Teams	Compensation		Overal	Player Selected	Note
1. March 15, 2019					
Tennessee Receives:	Player:	QB Ryan Tanneh	ill		
	Draft Choice:	Round 6, 2019	#188	LB David Long	
Miami Receives:	Draft Choice:	Round 7, 2019	#233	RB Chandler Cox	
	Draft Choice:	Round 4, 2020	#135	G Kevin Dotson	Pick traded to Pittsburgh
2. April 27, 2019 (Draft D	ay Trade)				
Tennessee Receives:	Draft Choice:	Round 4, 2019	#116	DB Amani Hooker	Pick originally from Miami through New Orleans
	Draft Choice:	Round 5, 2019	#168	OLB D'Andre Walker	Pick originally from New Orleans
N.Y. Jets Receive:	Draft Choice:	Round 4, 2019	#121	TE Trevon Wesco	
	Draft Choice:	Round 5, 2019	#157	LB Blake Cashman	
3. August 29, 2019					
Tennessee Receives:	Player:	OLB Reggie Gilb	ert		
Green Bay Receives:	Draft Choice:	Round 6, 2020	#208	C Jake Hanson	
4. August 31, 2019					
Tennessee Receives:	Draft Choice:	Round 7, 2020	#224	QB Cole McDonald	
Cleveland Receives:	Player:	WR Taywan Taylo			
2.	,	,			

2018 TRADES

Trade Date/Teams	Compensation		Overal	I Player Selected	Note			
1. April 26, 2018 (Draft D	ay Trade)							
Tennessee Receives:	Draft Choice:	Round 1, 2018	#22	LB Rashaan Evans	Pick originally from Kansas City through Buffalo			
	Draft Choice:	Round 6, 2018	#215	C Bradley Bozeman	Pick traded back to Baltimore			
Baltimore Receives:	Draft Choice:	Round 1, 2018	#25	TE Hayden Hurst				
	Draft Choice:	Round 4, 2018	#125	DB Avonte Maddox	Pick traded to Philadelphia			
2. April 27, 2018 (Draft Day Trade)								
Tennessee Receives:	Draft Choice:	Round 2, 2018	#41	OLB Harold Landry				
Oakland Receives:	Draft Choice:	Round 2, 2018	#57	DT P.J. Hall				
	Draft Choice:	Round 3, 2018	#89	T Joseph Noteboom	Pick traded to L.A. Rams			
3. April 28, 2018 (Draft D	av Trade)							
Tennessee Receives:	Draft Choice:	Round 5, 2018	#152	DB Dane Cruikshank				
Baltimore Receives:	Draft Choice:	Round 5, 2018	#162	WR Jordan Lasley				
24	Draft Choice:	Round 6, 2018	#215	C Bradley Bozeman	Pick originally from Baltimore			
4. August 28, 2018								
Tennessee Receives:	Player:	OLB Kamalei Co	rrea					
Baltimore Receives:	Draft Choice:	Round 6, 2019		DB Marcus Epps	Pick traded to Minnesota			

Trade Date/Teams	Compensation		Overal	Player Selected	Note
1. April 28, 2017 (Draft D	ay Trade)			_	
Tennessee Receives:	Draft Choice:	Round 3, 2017	#72	WR Taywan Taylor	Pick originally from Carolina
	Draft Choice:	Round 6, 2017	#200	T Adam Bisnowaty	Pick traded to N.Y. Giants; originally from Indianapolis
New England Receives:	Draft Choice:	Round 3, 2017	#83	DE Derek Rivers	
Ü	Draft Choice:	Round 4, 2017	#124	LB Jalen Reeves-Maybin	Pick traded to Detroit
2. April 29, 2017 (Draft D	ay Trade)				
Tennessee Receives:	Draft Choice:	Round 5, 2017	#155	LB Jayon Brown	
Philadelphia Receives:	Draft Choice:	Round 5, 2017	#164	G Isaac Asiata	Pick traded to Miami
·	Draft Choice:	Round 6, 2017	#214	DT Elijah Qualls	Pick originally from Atlanta

TITANS TRADE HISTORY SINCE 1997										
3. April 29, 2017 (Draft Day Trade)										
Tennessee Receives:	Draft Choice: Draft Choice:	Round 6, 2017 Round 7, 2017	#207 #241	DB Brandon Wilson RB Khalfani Muhammad	Pick traded to Cincinnati					
N.Y. Giants Receive:	Draft Choice:	Round 6, 2017	17 #200 T Adam Bisnowaty Pick originally from Indianapolis thro New England		Pick originally from Indianapolis through New England					
4. April 29, 2017 (Draft D	Day Trade)									
Tennessee Receives:	Draft Choice: Draft Choice:	Round 6, 2017 Round 7, 2017	#217 #227	OL Corey Levin OLB Josh Carraway	Compensatory pick					
Cincinnati Receives:	Draft Choice:	Round 6, 2017	#207	DB Brandon Wilson	Pick originally from N.Y. Giants					
5. Sept. 1, 2017 Tennessee Receives: Kansas City Receives:	Player: Draft Choice:	DE David King Round 7, 2018	#243	DB Keion Crossen	Conditional draft choice; traded to New England					

2016 TRADES

Trade Date/Teams	Compensation		Overa	II Player Selected	Note
1. March 9, 2016					
Tennessee Receives:	Player:	RB DeMarco Mu	rray		
	Draft Choice:	Round 4, 2016	#113	LB Nick Kwiatkoski	Pick traded from Tennessee to Los Angeles to
Philadelphia Receives:	Draft Choice:	Round 4, 2016	#100	QB Connor Cook	Pick traded from Philadelphia to Cleveland to
					Oakland
					Chicago
2. April 14, 2016					
Tennessee Receives:	Draft Choice:	Round 1, 2016	#15	WR Corey Coleman	Pick traded from Tennessee to Cleveland
	Draft Choice:	Round 2, 2016	#43	DL Austin Johnson	Pick originally from Philadelphia
	Draft Choice:	Round 2, 2016	#45	RB Derrick Henry	
	Draft Choice:	Round 3, 2016	#76	T Shon Coleman	Pick traded from Tennessee to Cleveland
	Draft Choice:	Round 1, 2017	#5	WR Corey Davis	
	Draft Choice:	Round 3, 2017	#100	TE Jonnu Smith	Compensatory pick
Los Angeles Receives:	Draft Choice:	Round 1, 2016	#1	QB Jared Goff	
	Draft Choice:	Round 4, 2016	#113	LB Nick Kwiatkoski	Pick originally from Philadelphia; traded from Los
					Angeles to Chicago
	Draft Choice:	Round 6, 2016	#177	TE Temarrick Hemingway	
3. April 28, 2016 (Draft D	av Trade)				
Tennessee Receives:	Draft Choice:	Round 1, 2016	#8	T Jack Conklin	Pick originally from Miami through
		, , ,			Philadelphia
	Draft Choice:	Round 6, 2016	#176	RB Andy Janovich	Pick traded from Tennessee to Denver
Cleveland Receives:	Draft Choice:	Round 1, 2016	#15	WR Corey Coleman	Pick originally from Los Angeles
	Draft Choice:	Round 3, 2016	#76	T Shon Coleman	Pick originally from Los Angeles
	Draft Choice:	Round 2, 2017	#52	QB DeShone Kizer	<i>5</i> ,
4. April 30, 2016 (Draft D	lov Trada)				
Tennessee Receives:	Draft Choice:	Round 5, 2016	#157	CB LeShaun Sims	Pick originally from N.Y. Jets
Termessee Neceives.	Draft Choice:	Round 7, 2016	#253	CB Kalan Reed	Fick originally from N. 1. Jets
Denver Receives:	Draft Choice:	Round 6, 2016	#233 #176	RB Andy Janovich	Pick originally from Cleveland
Deriver Receives.	Draft Choice:	Round 6, 2017	#203	RB De'Angelo Henderson	0 ,
	Dian Choice.	1300110 0, 2017	#203	No be Aligelo Helidelsoli	
5. Aug. 16, 2016					
Tennessee Receives:	Player:	G/T Dennis Kelly	′		
Dhiladalahia Dasaiyas	Diame	M/D Daviel Cases	D = =1.h =		

Philadelphia Receives: Player: WR Dorial Green-Beckham

Trade Date/Teams	Compensation		Overal	I Player Selected	Note
1. May 1, 2015 (Draft Day	Trade)				
Tennessee Receives:	Draft Choice:	Round 2, 2015	#40	WR Dorial Green-Beckhai	m
	Draft Choice: Round 4, 2015		#108	#108 FB Jalston Fowler	
	Draft Choice:	Round 7, 2015	#245	WR Tre McBride	Pick originally from Denver
New York Giants Receive:	Draft Choice:	Round 2, 2015	#33	S Landon Collins	-
2. Sept. 4, 2015					
Tennessee Receives:	Draft Choice:	Round 6, 2016	#193	G Sebastian Tretola	
	Draft Choice:	Round 6, 2017	#214	DT Elijah Qualls	Pick traded to Philadelphia
Atlanta Receives:	Player:	G Andy Levitre		•	·

TITANS TRADE HISTORY SINCE 1997

3. Sept. 6, 2015

Tennessee Receives: Player: RB Terrance West

Cleveland Receives: Draft Choice: Conditional 2016 Pick (none) Conditions not met for Cleveland to receive pick

2014 TRADES

Trade Date/Teams	Compensation		Overal	I Player Selected	Note
1. May 9, 2014 (Draft Day	/ Trade)			_	
Tennessee Receives:	Draft Choice:	Round 2, 2014	#54	RB Bishop Sankey	
	Draft Choice:	Round 4, 2014	#122	DB Marqueston Huff	
Philadelphia Receives:	Draft Choice:	Round 2, 2014	#42	WR Jordan Matthews	
2. May 10, 2014 (Draft Da	y Trade)				
Tennessee Receives:	Draft Choice:	Round 6, 2014	#178	QB Zach Mettenberger	
Washington Receives:	Draft Choice:	Round 6, 2014	#186	RB Lache Seastrunk	
- -	Draft Choice:	Round 7, 2014	#228	K Zach Hocker	
3. Aug. 30, 2014					
Tennessee Receives:	Draft Choice:	Conditional 2015	Pick	(none)	Conditions not met for Tennessee to receive pick
Dallas Receives:	Player:	DE Lavar Edward	ds		
4. Oct. 22, 2014					
Tennessee Receives:	Draft Choice:	Round 6, 2015	#208	C Andy Gallik	
New England Receives:	Player:	LB Akeem Ayers	#040	II D Haves Dulland	Diele ber Clausland after trade from New Familia
	Draft Choice:	Round 7, 2015	#219	ILB Hayes Pullard	Pick by Cleveland after trade from New England

2013 TRADES

Trade Date/Teams	Compensation	Overall Player Selected			Note
1. April 26, 2013 (Draft D	ay Trade)			-	
Tennessee Receives:	Draft Choice:	Round 2, 2013	#34	WR Justin Hunter	
San Francisco Receives:	Draft Choice:	Round 2, 2013	#40	DE Cornellius Carradine	
	Draft Choice:	Round 7, 2013	#216	WR Charles Johnson	Pick by Green Bay after trade from SF
	Draft Choice:	Round 3, 2014	#77	LB Chris Borland	

2012 TRADES

Trade Date/Teams	Compensation		Overa	II Player Selected	Note
1. April 28, 2012 (Draft I	Day Trade)			_	
Tennessee Receives	Draft Choice:	Round 5, 2012	#145	TE Taylor Thompson	
Miami Receives:	Draft Choice:	Round 5, 2012	#155	LB Josh Kaddu	
	Draft Choice:	Round 7, 2012	#227	WR Rishard Matthews	
2. April 28, 2012 (Draft I	Day Trade)				
Tennessee Receives:	Draft Choice:	Round 7, 2012	#211	DE Scott Solomon	
Minnesota Receives:	Draft Choice:	Round 6, 2013	#176	T David Quessenberry	Pick by Houston after trade from MIN to AZ to OAK to HOU

2011 TRADES

Trade Date/Teams	Compensation	Overal	II Player Selected	Note
1. Sept. 3, 2011			_	
Tennessee Receives:	Player:	FB Quinn Johnson		
Green Bay Receives:	Draft Choice:	Conditional 2012 Pick	(none)	Conditions not met for Green Bay to receive pick

Trade Date/Teams	Compensation		Overa	I Player Selected	Note
1. April 24, 2010 (Draft I	Day Trade)			-	
Tennessee Receives:	Draft Choice:	Round 4, 2010	#104	CB Alterraun Verner	
	Draft Choice:	Round 6, 2010	#176	QB Rusty Smith	
Seattle Receives:	Draft Choice:	Round 4, 2010	#111	DB Walter Thurmond	
	Draft Choice:	Round 6, 2010	#185	TE Anthony McCoy	
	Player:	RB LenDale Whi	te		
	Player:	DT Kevin Vickers	son		

TITANS TRADE HISTORY SINCE 1997

2009 TRADES

Trade Date/Teams	Compensation	Overall Player Selected			Note
1. April 26, 2009 (Draft Da	ny)			_	
Tennessee Receives:	Draft Choice:	Round 3, 2009	#89	TE Jared Cook	
New England Receives:	Draft Choice:	Round 2, 2010	#47	LB Daryl Washington	Pick later traded to Arizona

2008 TRADES

Trade Date/Teams	Compensation		Overal	I Player Selected	Note
1. April 26, 2008 (Draft D	ay)			-	
Tennessee Receives:	Draft Choice:	Round 4, 2008	#126	WR Lavelle Hawkins	
Dallas Receives:	Player:	CB Pacman Jone	es		
	Draft Choice:	Round 5, 2009	#166	DB Michael Hamlin	
2. April 27, 2008 (Draft D	ay)				
Tennessee Receives:	Draft Choice:	Round 4, 2008	#103	DE William Hayes	Pick originally from Atlanta
Washington Receives:	Draft Choices:	Round 4, 2008	#124	CB Justin Tryon	
	Draft Choice:	Round 5, 2008	#157	G Roy Schuening	Pick later traded to St. Louis

2007 TRADES

Trade Date/Teams	Compensation		Overal	I Player Selected	Note	
1. Sept. 11, 2007				-		
Tennessee Receives:	Player:	DE Bryce Fisher				
Seattle Receives:	Draft Choice:	Round 6, 2008	#189	LS Tyler Schmitt		

2006 TRADES

Trade Date/Teams	Compensation		Overal	I Player Selected	Note
1. April 29, 2006 (Draft D	ay)			-	
Tennessee Receives:	Draft Choice:	Round 2, 2006	#45	RB LenDale White	
	Draft Choice:	Round 4, 2006	#116	LB Stephen Tulloch	
Philadelphia Receives:	Draft Choice:	Round 2, 2006	#39	T Winston Justice	
2. April 30, 2006 (Draft D	ay)				
Tennessee Receives:	Draft Choice:	Round 6, 2007	#206	CB Ryan Smith	
Indianapolis Receives:	Draft Choice:	Round 7, 2006	#238	CB T.J. Rushing	Pick originally obtained from Ind. for Rocky Calmus
3. June 9, 2006					
Tennessee Receives:	Draft Choice:	Round 4, 2007	#128	WR Chris Davis	
Baltimore Receives:	Player:	QB Steve McNair			
4. Sept. 20, 2006					
Tennessee Receives:	Draft Choice:	Round 6, 2007	#204	DE Jacob Ford	
San Diego Receives:	Player:	QB Billy Volek			

Trade Date/Teams	Compensation		Overall	Player Selected	Note
1. April 6, 2005 Tennessee Receives: Kansas City Receives:	Draft Choice: Player:	Round 5, 2005 DE Carlos Hall	#150	T Daniel Loper	
2. April 23, 2005 (Draft Da	ay)				
Tennessee Receives:	Draft Choice:	Round 2, 2005	#41	T Michael Roos	
	Draft Choice:	Round 4, 2005	#113	T David Stewart	
Detroit Receives:	Draft Choice:	Round 2, 2005	#37	DE Shaun Cody	
3. July 19, 2005					
Tennessee Receives:	Player:	RB Travis Henry			
Buffalo Receives:	Draft Choice:	Round 3, 2006	#70	CB Ashton Youboty	
4. Sept. 3, 2005					
Tennessee Receives: Indianapolis Receives:	Draft Choice: Player:	Round 7, 2006 LB Rocky Calmus	#238	CB T.J. Rushing	Pick traded back to Ind. on April 30, 2006

TITANS TRADE HISTORY SINCE 1997

2004 TRADES

2004 TRADES					
Trade Date/Teams	Compensation		Overal	Player Selected	Note
1. March 8, 2004					
Tennessee Receives:	Draft Choice:	Round 2, 2004	#42	DE Travis LaBoy	
New York Jets Receive:	Player:	WR Justin McCa	areins		
2. April 24, 2004 (Draft D	Day)				
Tennessee Receives:	Draft Choice:	Round 2, 2004	#40	TE Ben Troupe	
	Draft Choice:	Round 3, 2004	#71	DT Randy Starks	
	Draft Choice:	Round 4, 2004	#103	DE Bo Schobel	
	Draft Choice:	Round 5, 2004	#138	G Jacob Bell	
Houston Receives:	Draft Choice:	Round 1, 2004	#27	DE Jason Babin	
	Draft Choice:	Round 5, 2004	#159	T Sean Bubin	Pick later traded to Jacksonville
			2003	TRADES	
			2003	INADEO	
Trade Date/Teams	Compensation		Overal	Player Selected	Note
1. April 27, 2003 (Draft D	ay)				
Tennessee Receives:	Draft Choice:	Round 5, 2003	#154	S Donnie Nickey	Pick originally from Houston
	Draft Choice:	Round 7, 2003	#225	T Todd Williams	Pick originally from St. Louis
New England Receives:	Draft Choice:	Round 5, 2003	#164	C Dan Koppen	
-	Draft Choice:	Round 6, 2003	#201	QB Kliff Kingsbury	

2002 TRADES

Round 7, 2003 #243 DT Ethan Kelley

Draft Choice:

Trade Date/Teams	Compensation		Overa	II Player Selected	Note
1. April 20, 2002 (Draft D	Day)			-	
Tennessee Receives:	Draft Choice:	Round 1, 2002	#15	DT Albert Haynesworth	
	Draft Choice:	Round 4, 2002	#115	CB Tony Beckham	
N.Y. Giants Receive:	Draft Choice:	Round 1, 2002	#14	TE Jeremy Shockey	

2001 TRADES

Trade Date/Teams	Compensation		Overal	I Player Selected	Note
1. April 4, 2001				-	
Tennessee Receives:	Player:	DE Kevin Carter			
St. Louis Receives:	Draft Choice:	Round 1, 2001	#29	DT Ryan Pickett	
2. Sept. 2, 2001 Tennessee Receives: Green Bay Receives:	Draft Choice: Player:	Round 7, 2002 DT Rod Walker	#240	DE Carlos Hall	
3. Sept. 2, 2001 Tennessee Receives: Carolina Receives:	Draft Choice Player:	Conditional Futur S Perry Phenix	e Pick	(none)	Conditions not met for Tennessee to receive pick

Trade Date/Teams	Compensation		Overal	I Player Selected	Note
1. April 15, 2000 (Draft D	ay)				
Tennessee Receives:	Draft Choice:	Round 3, 2000	#68	TE Erron Kinney	
	Draft Choice:	Round 5, 2000	#135	S Aric Morris	
Philadelphia Receives:	Draft Choice:	Round 2, 2000	#61	G Bobby Williams	
2. Aug. 27, 2000					
Tennessee Receives:	Player:	C Gennaro DiNa	poli		
Oakland Receives:	Draft Choice:	Round 7, 2001	#229	WR Ken-Yon Rambo	

TITANS TRADE HISTORY SINCE 1997

1999 TRADES

Trade Date/Teams	Compensation		Overa	II Player Selected	Note
1. April 17, 1999 (Draft D	ay)			_	
Tennessee Receives:	Draft Choice:	Round 2, 1999	#52	DT John Thornton	
	Draft Choice:	Round 4, 1999	#117	CB Donald Mitchell	
New England Receives:	Draft Choice:	Round 2, 1999	#46	RB Kevin Faulk	
_					

1998 TRADES

Trade Date/Teams	Compensation		Overal	I Player Selected	Note	
1. Sept. 1, 1998				-		
Tennessee Receives:	Draft Choice:	Round 7, 2000	#213	RB Mike Green		
Chicago Receives:	Player:	LB Lemanski Hal	I			

Trade Date/Teams	Compensation		Overal	I Player Selected	Note
1. Feb. 24, 1997					
Tennessee Receives:	Draft Choice:	Round 4, 1997	#98	WR Derrick Mason	
	Draft Choice:	Round 6, 1997	#165	TE Nicky Savoie	Pick later traded to New Orleans
Atlanta Receives:	Player:	QB Chris Chandl	er		
2. April 19, 1997 (Draft D	ay)				
Tennessee Receives:	Draft Choice:	Round 1, 1997	#18	DE Kenny Holmes	
	Draft Choice:	Round 3, 1997	#81	T Scott Sanderson	
	Draft Choice:	Round 4, 1997	#116	WR Keith Poole	Pick later traded to New Orleans
	Draft Choice:	Round 6, 1997	#181	LB Dennis Stallings	
Kansas City Receives:	Draft Choice:	Round 1, 1997	#13	TE Tony Gonzalez	
	Draft Choice:	Round 4, 1997	#110	QB Pat Barnes	
3. April 20, 1997 (Draft D	ay)				
Tennessee Receives:	Draft Choice:	Round 4, 1997	#107	DE Pratt Lyons	
New Orleans Receives:	Draft Choice:	Round 4, 1997	#116	WR Keith Poole	Pick originally from Kansas City
	Draft Choice:	Round 6, 1997	#165	TE Nicky Savoie	Pick originally from Atlanta



The Titans traded for Ryan Tannehill in 2019.



Denico Autry was signed as an unrestricted free agent in 2021.

VETERAN FREE AGENCY HISTORY

2022

Players Signed (7)

RB Trenton Cannon TE Austin Hooper OL Jamarco Jones LB Justin Lawler WR Josh Malone DB A.J. Moore DL DeMarcus Walker

San Francisco Cleveland Seattle L.A. Rams Green Bay Houston Houston

Players Lost (11)

WR Cameron Batson Atlanta FB Khari Blasingame Chicago ILB Jayon Brown S Dane Cruikshank Chicago ILB Rashaan Evans Atlanta TE Anthony Firkser Atlanta RB D'Onta Foreman Carolina WR Marcus Johnson **RB Jeremy McNichols** Atlanta DT Kyle Peko Las Vegas **OL David Quessenberry** Buffalo

Las Vegas San Francisco

2021

Players Signed (22)

OLB Ola Adeniyi (Pittsburgh) DL Denico Autry (Indianapolis) LB B.J. Bello (L.A. Chargers) WR Fred Brown (Denver) DT Trevon Coley (N.Y. Jets) LS Morgan Cox (Baltimore) T Christian DiLauro (Pittsburgh) OLB Bud Dupree (Pittsburgh) S Matthias Farley (N.Y. Jets) DT Woodrow Hamilton IV (Carolina) DT Bruce Hector (Carolina) RB Brian Hill (Atlanta) CB Jackrabbit Jenkins (New Orleans) CB Kevin Johnson (Cleveland)

DT Abry Jones (Jacksonville)

CB Chris Jones (Minnesota)

T Kendall Lamm (Cleveland)

WR Kalija Lipscomb (Green Bay) CB Greg Mabin (Jacksonville) LB Justin March (Dallas) CB Kevin Peterson (Arizona) WR Josh Reynolds (L.A. Rams)

Players Lost (12)

OLB Jadeveon Clowney (Cleveland) WR Corey Davis (N.Y. Jets) DE Matt Dickerson (Las Vegas) G/C Jamil Douglas (Buffalo) DT DaQuan Jones (Carolina) DB Joshua Kalu (N.Y. Giants) CB Desmond King (Houston) CB Chris Milton (N.Y. Giants) TE MyCole Pruitt (San Francisco) WR Kalif Raymond (Detroit) TE Jonnu Smith (New England) CB Tye Smith (Minnesota)

2020

Players Signed (7)

OLB Vic Beasley, Jr. (Atlanta) DB Ibraheim Campbell (Green Bay) DL Jack Crawford (Atlanta) LB Nick Dzubnar (L.A. Chargers) CB Johnathan Joseph (Houston) RB Senorise Perry (Buffalo) T Ty Sambrailo (Atlanta)

Players Lost (6)

T Jack Conklin (Cleveland) WR Darius Jennings (L.A. Chargers) DL Austin Johnson (N.Y. Giants) QB Marcus Mariota (Las Vegas) WR Tajaé Sharpe (Minnesota) CB LeShaun Sims (Cincinnati)

Players Signed (7)

DL Frank Herron (New England) TE Ryan Hewitt (Indianapolis)

WR Cody Hollister (New England) WR Adam Humphries (Tampa Bay) G Rodger Saffold (L.A. Rams) DL Brent Urban (Baltimore) OLB Cameron Wake (Miami)

Players Lost (2)

TE Luke Stocker (Atlanta) G Quinton Spain (Buffalo)

Players Signed (10)

CB Malcolm Butler (New England) WR Michael Campanaro (Baltimore) LB Will Compton (Washington) QB Blaine Gabbert (Arizona) RB Dion Lewis (New England) S Kendrick Lewis (Baltimore) DL Bennie Logan (Kansas City) G Kevin Pamphile (Tampa Bay) OL Xavier Su'a-Filo (Houston) WR Nick Williams (Atlanta)

Players Lost (3)

DB Curtis Riley (N.Y. Giants) QB Brandon Weeden (Houston) LB Avery Williamson (N.Y. Jets)

2017

Players Signed (8)

LB Daren Bates (Oakland) S Johnathan Cyprien (Jacksonville) CB Demontre Hurst (Chicago) OL Tim Lelito (New Orleans) CB Logan Ryan (New England) S Brynden Trawick (Oakland) KR/WR Eric Weems (Atlanta) NT Sylvester Williams (Denver)

Players Lost (9)

LB David Bass (Seattle) T/G Byron Bell (Dallas)

VETERAN FREE AGENCY HISTORY

CB Valentino Blake (N.Y. Giants) TE Anthony Fasano (Miami) C/G Brian Schwenke (Indianapolis) LB Sean Spence (Indianapolis) S Daimion Stafford (Pittsburgh) G Chance Warmack (Philadelphia) WR Kendall Wright (Chicago)

2016

Players Signed (7)

CB Brice McCain (Miami)
C Ben Jones (Houston)
QB Matt Cassel (Dallas)
WR Rishard Matthews (Miami)
LB Sean Spence (Pittsburgh)
CB Antwon Blake (Pittsburgh)
S Rashad Johnson (Arizona)

Players Lost (5)

LB Zach Brown (Buffalo)
FB Steven Johnson (Pittsburgh)
OL Joe Looney (Dallas)
DT Mike Martin (Philadelphia)
CB Coty Sensabaugh (Los Angeles)

2015

Players Signed (7)

T Byron Bell (Carolina)
CB Perrish Cox (San Francisco)
WR Harry Douglas (Atlanta)
TE Anthony Fasano (Kansas City)
WR Hakeem Nicks (Indianapolis)
OLB Brian Orakpo (Washington)
S Da'Norris Searcy (Buffalo)

Players Lost (3)

CB Brandon Ghee (Cincinnati) FB Collin Mooney (Atlanta) WR Nate Washington (Houston)

2014

Players Signed (8)

RB Dexter McCluster (Kansas City)
DL Al Woods (Pittsburgh)
QB Charlie Whitehurst (San Diego)
LB Wesley Woodyard (Denver)
T Michael Oher (Baltimore)
LB Shaun Phillips (Denver)
G/C Eric Olsen (Pittsburgh)
WR Brian Robiskie (Atlanta)

Players Lost (4)

CB Alterraun Verner (Tampa Bay) WR Damian Williams (Miami) WR Kenny Britt (St. Louis) QB Rusty Smith (N.Y. Giants)

2013

Players Signed (14)

Flayers Signed (14)
S George Wilson (Buffalo)
LB Moise Fokou (Indianapolis)
RB Shonn Greene (N.Y. Jets)
DT Sammie Hill (Detroit)
G Andy Levitre (Buffalo)
TE Delanie Walker (San Francisco)
G/C Rob Turner (St. Louis)
QB Ryan Fitzpatrick (Buffalo)
S Bernard Pollard (Baltimore)
DE Ropati Pitoitua (Kansas City)
WR Kevin Walter (Houston)
C/G Chris Spencer (Chicago)

RB Jalen Parmele (Jacksonville) DT Antonio Johnson (Indianapolis)

Players Lost (5)

TE Jared Cook (St. Louis) LB Zac Diles (Kansas City) G Leroy Harris (Detroit) DT Sen'Derrick Marks (Jacksonville) DE Jarius Wynn (San Diego)

2012

Players Signed (7)

G Steve Hutchinson (Minnesota)
DE Kamerion Wimbley (Oakland)
DE Leger Douzable (Jacksonville)
LB Zac Diles (Indianapolis)
G Kyle DeVan (Philadelphia)
C Jon Cooper (Minnesota)
S Aaron Francisco (Detroit)

Players Lost (6)

WR Donnie Avery (Indianapolis)
CB Cortland Finnegan (St. Louis)
S Chris Hope (Atlanta)
DE William Hayes (St. Louis)
DE Jason Jones (Seattle)
LB Barrett Ruud (Seattle)

201

Players Signed (11)

QB Matt Hasselbeck (Seattle)
DT Shaun Smith (Kansas City)
TE Daniel Graham (Denver)
LB Barrett Ruud (Tampa Bay)
CB Frank Walker (Minnesota)
S Jordan Babineaux (Seattle)
T Pat McQuistan (Miami)
S Anthony Smith (Green Bay)
T Adam Terry (Jacksonville)
RB Kestahn Moore (Washington)
WR Kevin Curtis (Kansas City)

Players Lost (4)

DE Jason Babin (Philadelphia) QB Kerry Collins (Indianapolis) LB Stephen Tulloch (Detroit) TE Bo Scaife (Cincinnati)

2010

Players Signed (6) LB Will Witherspoon (Philadelphia)

P/K Ricky Schmitt (San Francisco)
DE Jason Babin (Philadelphia)
CB Tye Hill (Atlanta)
QB Chris Simms (Denver)
TE Sean Ryan (Washington)

Players Lost (2)

DE Kyle Vanden Bosch (Detroit) TE Alge Crumpler (New England)

2009

Players Signed (5)

CB DeMarcus Faggins (Houston) DT Jovan Haye (Tampa Bay) WR Mark Jones (Carolina) QB Patrick Ramsey (Denver) WR Nate Washington (Pittsburgh)

Players Lost (6)

CB Chris Carr (Baltimore)

DT Albert Haynesworth (Washington) WR Brandon Jones (San Francisco) CB Eric King (Detroit) T Daniel Loper (Detroit) QB Chris Simms (Denver)

2008

Players Signed (7)

TE Dwayne Blakley (Atlanta)
CB Chris Carr (RFA-Oakland)
TE Alge Crumpler (Atlanta)
DE Jevon Kearse (Philadelphia)
WR Justin McCareins (N.Y. Jets)
OT Jake Scott (Indianapolis)
LB Josh Stamer (Buffalo)

Players Lost (8)

RB Chris Brown (Houston)
LB Gilbert Gardner (Detroit)
TE Ben Hartsock (Atlanta)
DE Travis LaBoy (Arizona)
DE Antwan Odom (Cincinnati)
DT Randy Starks (Miami)
TE Ben Troupe (Tampa Bay)

2007

Players Signed (6)

LB Ryan Fowler (RFA-Dallas) WR Justin Gage (Chicago) CB Nick Harper (Indianapolis) CB Kelly Herndon (Seattle) QB Tim Rattay (Tampa Bay) S Bryan Scott (New Orleans)

Players Lost (3)

WR Drew Bennett (St. Louis) DT Robaire Smith (Cleveland) WR Bobby Wade (Minnesota)

2006

Players Signed (4)

WR David Givens (New England) S Chris Hope (Pittsburgh) C Kevin Mawae (N.Y. Jets) LB David Thornton (Indianapolis)

Players Lost (4)

LB Rocky Boiman (Dallas) C Justin Hartwig (Carolina) LB Brad Kassell (N.Y. Jets) S Tank Williams (Minnesota)

2005

Players Signed (1)

DE Kyle Vanden Bosch (Arizona)

Players Lost (4)

RB Antowain Smith (New Orleans) WR Eddie Berlin (Chicago) CB Andre Dyson (Seattle) TE Shad Meier (New Orleans)

2004

Players Signed (0)

Players Lost (2)

DE Jevon Kearse (Philadelphia) DT Robaire Smith (Houston)

VETERAN FREE AGENCY HISTORY

2003

Players Signed (0)

Players Lost (5)

WR Kevin Dyson (Carolina) DT John Thornton (Cincinnati) CB Dainon Sidney (Buffalo) CB Donald Mitchell (Dallas) S Rich Coady (Indianapolis)

2002

Players Signed (4)

S Lance Schulters (San Francisco) FB Greg Comella (N.Y. Giants) C Jeff Smith (Jacksonville) RB Robert Holcombe (St. Louis)

Players Lost (4)

DT Jason Fisk (San Diego) DT Josh Evans (N.Y. Jets) LB Greg Favors (Indianapolis) C Kevin Long (Jacksonville)

2001

Players Signed (2)

K Joe Nedney (Carolina) CB DeRon Jenkins (San Diego)

Players Lost (2)

DE Kenny Holmes (N.Y. Giants) CB Denard Walker (Denver)

2000

Players Signed (2)

LB Randall Godfrey (Dallas) T Fred Miller (St. Louis)

Players Lost (5)

LB Joe Bowden (Dallas) LB Doug Colman (Oakland) S Anthony Dorsett (Oakland) TE Jackie Harris (Dallas) T Jon Runyan (Philadelphia)

1999

Players Signed (5)

DT Jason Fisk (Minnesota) DT Mike Jones (New England) FB Lorenzo Neal (Tampa Bay) QB Neil O'Donnell (Cincinnati) DE Mike Frederick (Jets)

Players Lost (3)

DE Anthony Cook (Washington) C Mark Stepnoksi (Dallas) DT Gary Walker (Jacksonville)

1998

Players Signed (3)

TE Jackie Harris (Tampa Bay) P Craig Hentrich (Green Bay) WR Yancey Thigpen (Pittsburgh)

Players Lost (1)

G Kevin Donnalley (Miami)

1997

Players Signed (2)

QB Dave Krieg (Chicago) LB Lonnie Marts (Tampa Bay)

Players Lost (2)

LB Michael Barrow (Carolina) CB Cris Dishman (Washington)

1996

Players Signed (4)

WR Willie Davis (Kansas City) RB Ronnie Harmon (San Diego) S Rafael Robinson (Seattle) P Reggie Roby (Tampa Bay)

Players Lost (1)

LB Eddie Robinson (Jacksonville)

1995

Players Signed (5)

QB Chris Chandler (Rams)
KR Mel Gray (Detroit)
C Mark Stepnoski (Dallas)
T Irv Eatman (Atlanta)
WR Derek Russell (Denver)

Players Lost (5)

LB Lamar Lathon (Carolina) S Bo Orlando (San Diego) DE Tim Roberts (New England) G Bill Schultz (Denver) RB Lorenzo White (Cleveland)

1994

Players Signed (5)

TE Pat Carter (Rams)
P Rich Camarillo (Arizona)
QB Sean Salisbury (Minnesota)
DE Kenny Davidson (Pittsburgh)
RB Todd McNair (Kansas City)

Players Lost (3)

DE William Fuller (Philadelphia) DE Sean Jones (Green Bay) P Greg Montgomery (Detroit)

1993

Players Signed (2)

WR Willie Drewrey (Tampa Bay) LB Robert Lyles (Atlanta)

Players Lost (3)

LB Rick Graf (Washington)
CB Jerry Gray (Tampa Bay)
T Don Maggs (Denver)

1991

Plan B

Players Signed (3)

CB Jerry Gray (Los Angeles) WR Jeff Query (Green Bay) RB Spencer Tillman (San Francisco)

Players Lost (4)

LB Eric Fairs (Buffalo) WR Drew Hill (Atlanta) WR Alex Johnson (New England) WR Tony Jones (Atlanta)

1991

Plan B

Players Signed (7)

DE Robert Banks (Cleveland) S Eric Bergeson (Atlanta) LB Rick Graf (Miami) S John Hagy (Buffalo) WR Richard Johnson (Detroit) WR Cedric Jones (New England) RB Kerry Porter (Denver)

Players Lost (4)

CB Steve Brown (San Francisco) RB Victor Jones (New England) S Brett Tucker (Buffalo) K Tony Zendejas (Los Angeles)

1990

Plan B

Players Signed (8)

S David Arnold (Pittsburgh)
WR Bernard Ford (Dallas)
WR Carl Harry (Washington)
DE Ezra Johnson (Indianapolis)
S Terry Kinard (Giants)
S Leander Knight (Jets)
WR Geral McNeil (Cleveland)
G Tommy Robinson (Atlanta)

Players Lost (7)

S Jeff Donaldson (Chiefs) S Tracey Eaton (Arizona) FB Tracy Johnson (Atlanta) TE Bob Mrosko (Giants) DE Anthony Spears (Dallas) TE Chris Verhulst (Denver) C/G George Yarno (Green Bay)

1989

Plan B

Players Signed (7)

FB Carl Byrum (Buffalo)
DE Mark Garalczyk (Jets)
WR Kenny Jackson (Philadelphia)
TE Calvin Magee (Tampa Bay)
LB Matt Monger (Jets)
DE/TE Colin Scotts (Arizona)
C/G George Yarno (Atlanta)

Players Lost (13)

DE Robert Banks (Cleveland)
S Keith Bostic (Indianapolis)
LB Toby Caston (Detroit)
LB Kurt Crain (Green Bay)
T John Davis (Buffalo)
WR Willie Drewrey (Tampa Bay)
LB Mark Dusbabek (Minnesota)
QB Brent Pease (Miami)
RB Spencer Tillman (San Francisco)
T David Viaene (New England)
FB Ray Wallace (Pittsburgh)
T Doug Williams (Seattle)
TE Jamie Williams (San Francisco)

ALL-TIME COACHES ROSTER

Andrus, Bart	
April, Bobby	
# Armstrong, Neill	
Aukerman, Craig	2017-21
Baggett, Charlie	
Baugh, Sammy	
Beatty, Bruce	
Beightol, Larry	1995
Bell, Brian	
Bettis, Tom	1986-87, '93-94
# Biles, Ed	
Blaney, Brandon	
Boghosian, Sam	
Booker, Scott	
Bostad, Bob	
Bourgeois, Andy	
# Bowen, Shane	
Bratkowski, Bob	
Breaux, Don	
Brown, Greg	
Brown, Steve	
Bugel, Joe	
Burke, Matt	
Bush, Frank19	
Byner, Earnest	
Callahan, Ray	
Campbell, Hugh	
Carpenter, Lew	
Carter, Keith	
# Cecil, Chuck	
Childress, Joe	
Cioffi, Louie	
* Chow, Norm	
Conkright, W.F. "Red"	
Coombs, Kerry	
* Coury, Dick	
Croom, Sylvester	
Crow, Ryan	2018-21
Cunningham, Gunther	4002.04
* Dalton, O. Kay	
Devlin, John	
Devore, Hugh	
Dews, Tony Dickson, George	
* Downing, Todd	
Dry, F.A	1066 70
Durden, Earnel	
Eason, Nick	
# Eddy, Jim	
Edwards, Matt	
Ettinger, John	
* Faragalli, Joe	
#\$ Fisher, Jeff	
Frazier, Erik	
Fuller, Curtis	
Gaines, Gene	
Galat, Joe	
Galbraith, Marty	
Gambold, Bob	
Gannon, Jonathan	
Gee, Mondray	
Gilbert, O'Neill	
* Gilbride, Kevin	
Gillman, Sid	
# Glanville, Jerry	
Graves, Fred	
# Gray, Jerry19	
Grimm, Russ	
Haslett, Jim	
Hauck, Tim	
* Heimerdinger, Mike	2000-04, '08-10

Helton, Kim	1987-89
Henley, Chandler	2018-20
Herriey, Chandler	2010-20
Henning, Dan	
Henshaw, George 1997-	05, 2013
* Hill, King	1971-80
Hoffman, Steve	2013-17
Houghtaling, Jason	
Houston, Ken	1982-85
# Horton, Ray	2014-15
Huff, Gary	
Hughes, Ed	
nugnes, Ea	1971
Ivy, Frank "Pop"	
Jackson, Frisman	2017
Jackson, Milt	1986-88
Jackson, Steve	
James, Ned	2002-05
* Jamieson, Dick	1986-87
Jefferson, Shawn	
Johnson, Craig	2000 10
Jones, June	
Jones, Ronnie	1993
Kaczor, Nate	
Kanavy, Tom	
Kuhr, Zak	2020-21
* LaFleur, Matt	
# LeBeau, Dick	2015-17
Lemm, Wally	
Lemmerman, Bruce	
* Loggains, Dowell	2008-13
London, Charles	2011
Lowry, Alan	
Madro, Joe	
Matthews, Bruce	
Matthews, Cannon	2014-15
Maxie, Brett	
McCalmon, Miller	1986-87
McCalmon, Miller McCullough, Ken	1986-87 1976
McCalmon, Miller	1986-87 1976
McCalmon, Miller	1986-87 1976 1966-70
McCalmon, Miller	1986-87 1976 1966-70 .2004-11
McCalmon, Miller	1986-87 1976 1966-70 .2004-11 2018-19
McCalmon, Miller	1986-87 1976 1966-70 .2004-11 2018-19 2014-15
McCalmon, Miller	1986-87 1976 1966-70 .2004-11 2018-19 2014-15 2014-17
McCalmon, Miller	1986-87 1976 1966-70 .2004-11 2018-19 2014-15 2014-17
McCalmon, Miller	1986-87 1976 1966-70 .2004-11 2018-19 2014-15 2014-17 2020-21
McCalmon, Miller	1986-87 1976 1966-70 .2004-11 2018-19 2014-15 2014-17 2020-21 2012-13
McCalmon, Miller	1986-87 1976 1966-70 .2004-11 2018-19 2014-15 2014-17 2020-21 2012-13 1971-73
McCalmon, Miller	1986-87 1976 1966-70 .2004-11 2018-19 2014-15 2014-17 2020-21 2012-13 1971-73 2018-21
McCalmon, Miller	1986-87 1976 1966-70 .2004-11 2018-19 2014-15 2014-17 2020-21 2012-13 1971-73 2018-21
McCalmon, Miller	1986-87 1976 1966-70 .2004-11 2018-19 2014-15 2014-17 2020-21 2012-13 1971-73 2018-21 2014-17
McCalmon, Miller	1986-87 1976 1966-70 .2004-11 2018-19 2014-15 2014-17 2020-21 2012-13 1971-73 2018-21 2014-17 1995-13
McCalmon, Miller	1986-87 1976 1966-70 .2004-11 2018-19 2014-15 2014-17 2020-21 2012-13 1971-73 2018-21 2014-17 1995-13 1981
McCalmon, Miller	1986-87 1976 1966-70 .2004-11 2018-19 2014-15 2014-17 2020-21 2012-13 1971-73 2018-21 2014-17 1995-13 1981
McCalmon, Miller	1986-87 1976 1966-70 .2004-11 2018-19 2014-15 2014-17 2020-21 2012-13 1971-73 2018-21 2014-17 1995-13 1981
McCalmon, Miller	1986-87 1976 1966-70 .2004-11 2018-19 2014-15 2014-17 2020-21 2012-13 1971-73 2018-21 2014-17 1995-13 1981 1995-98 1989-94
McCalmon, Miller	1986-87 1976 1966-70 .2004-11 2018-19 2014-15 2014-17 2020-21 2012-13 1971-73 2018-21 2014-17 1995-13 1981 1995-98 1989-94 2018-21
McCalmon, Miller	1986-87 1976 1966-70 .2004-11 2018-19 2014-15 2014-17 2020-21 2012-13 1971-73 2018-21 2014-17 1995-13 1981 1995-98 1989-94 2018-21 1984-85
McCalmon, Miller	1986-87 1976 1966-70 .2004-11 2018-19 2014-15 2014-17 2020-21 2012-13 1971-73 2018-21 2014-17 1995-13 1981 1995-98 1989-94 2018-21 1984-85 2011-12
McCalmon, Miller	1986-87 1976 1966-70 .2004-11 2018-19 2014-15 2014-17 2020-21 2012-13 1971-73 2018-21 2014-17 1995-13 1981 1995-98 1989-94 2018-21 1984-85 2011-12 1990-94
McCalmon, Miller	1986-87 1976 1966-70 .2004-11 2018-19 2014-15 2014-17 2020-21 2012-13 1971-73 2018-21 2014-17 1995-13 1981 1995-98 1989-94 2018-21 1984-85 2011-12 1990-94
McCalmon, Miller	1986-87 1976 1966-70 .2004-11 2018-19 2014-15 2014-17 2020-21 2012-13 1971-73 2018-21 2014-17 1995-13 1981 1995-98 1989-94 2018-21 1984-85 2011-12 1990-94
McCalmon, Miller	1986-87 1976 1966-70 .2004-11 2018-19 2014-15 2014-17 2020-21 2012-13 1971-73 2018-21 2014-17 1995-13 1981 1995-98 1989-94 2018-21 1984-85 2011-12 1990-94 .2011-13
McCalmon, Miller	1986-87 1976 1966-70 .2004-11 2018-19 2014-15 2014-17 2020-21 2012-13 1971-73 2018-21 2014-17 1995-13 1981 1995-98 1989-94 2018-21 1984-85 2011-12 1990-94 .2011-13 2014
McCalmon, Miller	1986-871976 1966-70 .2004-11 2018-19 2014-15 2014-17 2020-21 2012-13 1971-73 2018-21 2014-17 1995-131981 1995-98 1989-94 2018-21 1984-85 2011-12 1990-94 .2011-132014
McCalmon, Miller	1986-87 1976 1966-70 .2004-11 2018-19 2014-15 2014-17 2020-21 2012-13 1971-73 2018-21 2014-17 1995-13 1981 1995-98 1989-94 2018-21 1990-94 .2011-13 2014 1972-75 2018-19
McCalmon, Miller	1986-87 1976 1966-70 .2004-11 2018-19 2014-15 2014-17 2020-21 2012-13 1971-73 2018-21 2014-17 1995-13 1981 1995-98 1989-94 2018-21 1990-94 .2011-13 2014 1972-75 2018-19
McCalmon, Miller	1986-871976 1966-70 .2004-11 2018-19 2014-15 2014-17 2020-21 2012-13 1971-73 2018-21 2014-17 1995-98 1989-94 2018-21 1990-94 .2011-132014 1972-75 2018-19 2018-191995
McCalmon, Miller	1986-871976 1966-70 .2004-11 2018-19 2014-15 2014-17 2020-21 2012-13 1971-73 2018-21 2014-17 1995-98 1989-94 2018-21 1984-85 2011-12 1990-94 .2011-132014 1972-75 2018-19 2018-191995
McCalmon, Miller	1986-871976 1966-70 .2004-11 2018-19 2014-15 2014-17 2020-21 2012-13 1971-73 2018-21 2014-17 1995-98 1989-94 2018-21 1984-85 2011-12 1990-94 .2011-132014 1972-75 2018-19 2018-191995 1995-96 1972-73
McCalmon, Miller	1986-871976 1966-70 .2004-11 2018-19 2014-15 2014-17 2020-21 2012-13 1971-73 2018-21 2014-17 1995-131981 1995-98 1989-94 2018-21 1984-85 2011-12 1990-94 .2011-132014 1972-75 2018-19 2018-191995 1995-96 1972-73 1974-77
McCalmon, Miller	1986-871976 1966-70 .2004-11 2018-19 2014-15 2014-17 2020-21 2012-13 1971-73 2018-21 2014-17 1995-131981 1995-98 1989-94 2018-21 1984-85 2011-12 1990-94 .2011-132014 1972-75 2018-19 2018-191995 1995-96 1972-73 1974-77
McCalmon, Miller	1986-871976 1966-70 .2004-11 2018-19 2014-15 2014-17 2020-21 2012-13 1971-73 2018-21 2014-17 1995-131981 1995-98 1989-94 2018-21 1984-85 2011-12 1990-94 .2011-132014 1972-75 2018-19 2018-191995 1995-96 1972-73 1974-77
McCalmon, Miller	1986-871976 1966-70 .2004-11 2018-19 2014-15 2014-17 2020-21 2012-13 1971-73 2018-21 2014-17 1995-131981 1995-98 1989-94 2018-21 1984-85 2011-12 1990-94 .2011-132014 1972-75 2018-19 2018-19 2018-19 2018-19 2018-19 31974-77 1974-80 1976-80
McCalmon, Miller	1986-871976 1966-70 .2004-11 2018-19 2014-15 2014-17 2020-21 2012-13 1971-73 2018-21 2014-17 1995-131981 1995-98 1989-94 2018-21 1984-85 2011-12 1990-94 .2011-132014 1972-75 2018-19 2018-191995 1995-96 1972-73 1974-77 1974-80 1976-80 2019-21
McCalmon, Miller	1986-871976 1966-70 .2004-11 2018-19 2014-15 2014-17 2020-21 2012-13 1971-73 2018-21 1995-131981 1995-98 1989-94 2018-21 1984-85 2011-12 1990-94 .2011-132014 1972-75 2018-19 2018-19 2018-19 1995-96 1972-73 1974-80 1976-80 2019-21 1981-83
McCalmon, Miller	1986-871976 1966-70 .2004-11 2018-19 2014-15 2014-17 2020-21 2012-13 1971-73 2018-21 2014-17 1995-131981 1995-98 1989-94 2018-21 1984-85 2011-12 1990-94 .2011-132014 1972-75 2018-19 2018-19 2018-19 1995-96 1972-73 1974-80 1976-80 2019-21 1981-83 71, 75-76
McCalmon, Miller	1986-871976 1966-70 .2004-11 2018-19 2014-15 2014-17 2020-21 2012-13 1971-73 2018-21 2014-17 1995-131981 1995-98 1989-94 2018-21 1984-85 2011-12 1990-94 .2011-132014 1972-75 2018-19 2018-19 2018-19 1995-96 1972-73 1974-80 1976-80 2019-21 1981-83 71, 75-76

Ragone, Dave	
Rapp, Vic	
Reese, Floyd	1986-89
* Rhome, Jerry	
Rice, George	
Roberts, Al	
Robertson, Marcus	
Robinson, Wayne	
* Robiskie, Terry	
Rocker, Tracy	
# Ryan, Buddy Rymkus, Lou	1060-61 '65
Saban, Nick	
#* Schlinkman, Walt	
	1965-71, 1976
# Schwartz, Jim 1	
Selcer, Dick	
Sherman, Ray 198	8-89. 2005-06
* Shipp, Ken	
Shively, Doug	1986-89
* Shofner, Jim	
# Sidwell, Steve	1995-96
Simmons, Warren	1996
Simpson, Jackie	1972
Skipper, Jim	2011-12
* Smith, Arthur	
Smith, Giff	
Smith, Jerry	
Smith, Richard	
Smith, Sherman	
Spanos, Lou	
Speedie, Mac	
Spencer, Joe	
Stanley, Jim	
Staub, Ralph	
Steber, John	
* Steckel, Les Steckel, Luke	
Stewart, Rayna	
Streicher, John	
# Studley, Chuck	
Sullivan, Mike	
Taylor, Hugh "Bones"	
Thomas, Pat	
Townsend, Deshea	
Tucker, Jason	
Udeze, Kenechi	
Valero, Art	2011
Vinklarek, Ronnie	2000
\$ Vrabel, Mike	2018-21
# Wallner, Fred	
Walsh, Bill	1983-86
Walters, Steve	
Washburn, Jim	1999-10
Watterson, Steve	
Wessman, Richie	
\$ Whisenhunt, Ken	
# Williams, Gregg 1	
Williams, Terrell	
Willis, Keith	
Withers, Everett	
Woolley, Joe Young, Bob	
Young, John Paul	
Yowarsky, Walt	
Zernhelt, John	
Zwahlen, Ernie	

* Indicates offensive coordinator during tenure # Indicates defensive coordinator during tenure \$ Indicates head coach during tenure

	ALL-T	IME HEA	D COACHE	S SUMM <i>a</i>	IRY		
COACH	YEARS	WON	LOST	TIED	PCT.	PTS.	ALLOWED
Lou Rymkus*	1960-61	12	7	1	.625	546	414
Wally Lemm	1961, 1966-70	38	40	4	.487	1,785	1,702
Frank "Pop" Ivy	1962-63	17	12	0	.586	706	662
Sammy Baugh	1964	4	10	0	.285	310	355
Hugh "Bones" Taylor	1965	4	10	0	.285	298	429
Ed Hughes	1971	4	9	1	.321	251	330
Bill Peterson**	1972-73	1	18	0	.052	241	553
Sid Gillman	1973-74	8	15	0	.347	358	556
O.A. "Bum" Phillips	1975-80	59	38	0	.608	1,857	1,741
Ed Biles***	1981-83	8	23	0	.258	526	774
Chuck Studley	1983	2	8	0	.200	179	286
Hugh Campbell****	1984-85	8	22	0	.266	487	787
Jerry Glanville	1985-89	35	35	0	.500	1,535	1,637
Jack Pardee#	1990-94	44	35	0	.556	1,771	1,418
Jeff Fisher	1994-2010	147	126	0	.538	5,872	5,719
Mike Munchak	2011-13	22	26	0	.458	1,017	1,069
Ken Whisenhunt##	2014-15	3	20	0	.130	379	597
Mike Mularkey	2015-17	21	22	0	.488	925	1,054
Mike Vrabel	2018-21	43	27	0	.614	1,723	1,526
TOTALS	1960-2021	480	503	6	.488	20,766	21,609
(includes postseason)							

^{*} Released after five games in 1961

Released after 10 games in 1994 ## Released after seven games in 2015



Mike Vrabel was hired as head coach in January 2018 and has led the team to three consecutive playoff appearances from 2019 to 2021.

^{**} Released after five games in 1973

^{***} Resigned after six games in 1983
**** Released after 14 games in 1985

	<u>A</u>	51	Bass, David, LB, Missouri Western State, 2015-16
92	Abdesmad, Mehdi, DE, Boston College, 2016	27	Bass, Glen, WR, East Carolina, 1967-68
	Abraham, Robert, LB, N.C. State, 1982-87	53/56	Bates, Daren, LB, Auburn, 2017-20
56 67		17/13	Batson, Cameron, WR, Texas Tech, 2018-21
67	Ackerman, Tom, G, Eastern Washington, 2002-03	22/44	Battle, Jackie, RB, Houston, 2013-14
92	Adeniyi, Ola, OLB, Toledo, 2021	63	Baumgartner, Steve, DE, Purdue, 1977-79
58	Adibi, Xavier, LB, Virginia Tech, 2012	78	Beams, Byron, DT, Notre Dame, 1961
38	Afalava, AI, S, Oregon State, 2012	44	Beasley Jr., Vic, OLB, Clemson, 2020
86	Akiu, Mike, WR, Hawaii, 1985-86	11	Beathard, Pete, QB, Southern California, 1967-69
95/88	Aldridge, Allen, DE, Prairie View, 1971-72	17	Beck, Braden, K, Stanford, 1971
79	Aldridge, Kevin, DE/DT, Southern Methodist, 2002	24	Beckham, Tony, CB, Wisconsin-Stout, 2002-05
36	Aldridge, Melvin, S, Murray State, 1993	81/88	Beirne, Jim, WR, Purdue, 1968-73, 1975-76
38	Alexander, Dan, RB/FB, Nebraska, 2001	33	Bell, Billy, CB, Lamar, 1989
19	Alexander, Willie, CB, Alcorn A&M, 1971-79	76	Bell, Byron, OL, New Mexico, 2015-16
76/80	Allen, Dalva, DE, Houston, 1960-61	60	Bell, Jacob, G/T, Miami (Ohio), 2004-07
31	Allen, Gary, RB, Hawaii, 1982	57	Belotti, George, C, Southern California, 1960-61
73	Allen, George, DT, West Texas State, 1966-67	83/19	Bennett, Drew, WR, UCLA, 2001-06
29	Allen, Patrick, CB, Utah State, 1985-90	52/50	
8	Allen, Ryan, P, Louisiana Tech, 2020		Benson, Duane, LB, Hamline, 1974-76
56	Allred, Colin, LB, Baylor, 2007-10	82 83	Berlin, Eddie, WR, Northern Iowa, 2001-04
76	Alm, Jeff, DT, Notre Dame, 1990-93		Bergey, Bruce, DT, UCLA, 1971
84/82	Alston, Mack, TE, Maryland State, 1973-76	65	Bethea, Elvin, DE, North Carolina A&T, 1968-83
54/64	Amano, Eugene, C/G, S.E. Missouri State, 2004-12	4	Beverly, David, P, Auburn, 1974
88	Amaro, Jace, TE, Texas Tech, 2016	82	Billingsley, Ron, DT, Wyoming, 1971-72
58	Amato, Ken, LS, Montana State, 2003-11	54	Bingham, Gregg, LB, Purdue, 1973-84
12	Amundson, George, RB, Iowa State, 1973-74	21	Birdsong, Craig, S, North Texas State, 1987
14	Anderson, Billy, QB, Tulsa, 1967	2	Bironas, Rob, K, Georgia Southern, 2005-13
1	Anderson, Gary, K, Syracuse, 2003-04	23	Bishop, Blaine, S, Ball State, 1993-2001
22	Anderson, Herbie, CB, Texas A&I, 1991	66	Bishop, Sonny, G, Fresno State, 1964-69
57	Anderson, James, LB, Virginia Tech, 2014	95	Blackson, Angelo, DE, Auburn, 2015-16
83	Anderson, Warren, WR, West Virginia State, 1978	27	Blahak, Joe, S, Nebraska, 1973
26	Andrews, Antonio, RB, Western Kentucky, 2014-16	47	Blake, Valentino, CB, Texas El Paso
95	Ankou, Eli, DT, UCLA, 2021	84	Blakley, Dwayne, TE, Missouri, 2008
70	Appleton, Scott, DT, Texas, 1964-66	16	Blanda, George, QB, Kentucky, 1960-66
32/22	Archie, Mike, RB, Penn State, 1996-98	42	Blanks, Sid, RB, Texas A&I, 1964-68
39	Armstrong, Adger, RB, Texas A&M, 1980-82	41/45	Blasingame, Khari, FB/RB, Vanderbilt, 2019-21
86/87	Arnold, Walt, TE, New Mexico, 1982-83	94	Bledsoe, Amani, DE, Oklahoma, 2021
84	Atchason, Jack, TE, Western Illinois, 1960	52	Bockwoldt, Colby, LB, Brigham Young, 2006
48	Atkins, Bob, S, Grambling, 1970-75	50	Boiman, Rocky, LB, Notre Dame, 2002-05
96	Atkins, James, DT, Virginia Union, 2002-03	33	Booker, Michael, CB, Nebraska, 2000-01
31	Aubrey, Josh, S, Stephen F. Austin, 2015	39	Borders, Breon, CB, Duke, 2020-21
96	Autry, Denico, DL, Mississippi State, 2021	25	Bostic, Keith, S, Michigan, 1983-88
61	Autry, Hank, C, Southern Mississippi, 1969-70	37	Botchan, Ron, LB, Occidental, 1961
82	Avery, Donnie, WR, Houston, 2011	77	Boucher, Scott, G, N.E. Louisiana*, 1987
42	Avery, Steve, FB, Northern Michigan, 1989	58/59	Bowden, Joe, LB, Oklahoma, 1992-99
56	Ayers, Akeem, LB, UCLA, 2011-14	52	Boyette, Garland, LB, Grambling, 1966-72
		85	Brabham, Danny, LB, Arkansas, 1963-67
	D	87	Brackett, Brett, TE, Penn State, 2014
	<u>B</u>	10	Bradshaw, Craig, QB, Utah State, 1980
33	Babb, Gene, LB, Austin College, 1962-63	58	Brantley, John, LB, Georgia, 1989
93	Babin, Jason, DE, Western Michigan, 2010	52	Brazile, Robert, LB, Jackson State, 1975-84
26	Babineaux, Jordan, S, Southern Arkansas, 2011-12	33	Breeze, Brady, S, Oregon, 2021
8	Badgley, Michael, K, Miami (Fla.), 2021	62	Brewer, Aaron, G/C, Texas State, 2020-21
80/11	Bailey, Harold, WR, Oklahoma State, 1981-83	21	Brezina, Bobby, RB, Houston, 1963
82	Bailey, Mario, WR, Washington, 1992	92	Briehl, Tom, LB, Stanford, 1985-87
57	Bailey, Patrick, LB, Duke, 2010-13	48	Brinkley, Beau, LS, Missouri, 2012-20
8	Baker, Ed, QB, Lafayette, 1972	18	Britt, Kenny, WR, Rutgers, 2009-13
75	Baker, Jesse, DE, Jacksonville State (Ala.), 1979-87	83	Broadnax, Jerry, TE, Southern, 1974
84	Baker, Johnny, LB, Mississippi State, 1963-66	35	Brock Sr., Tramaine, CB, Belhaven, 2019
83	Baker, Melvin, WR, Texas Southern, 1976	88	Brooks, Billy, WR, Oklahoma, 1981
99	Bakhtiari, Eric, DE, San Diego, 2009	73	Brooks, Leo, DT, Texas-Austin, 1970-72
70	Baldridge, Daniel, T, Marshall, 2012	11	Brown, A.J., WR, Mississippi, 2019-21
98	Ball, Dave, DE, UCLA, 2008-12	29	Brown, Chris, RB, Colorado, 2003-07
40	Banfield, Tony, CB, Oklahoma State, 1960-65	22	Brown, Don, RB, Houston, 1960
36	Banks, Chuck, FB, West Virginia Tech, 1987	33	Brown, Gary, RB, Penn State, 1991-95
97	Banks, Robert, DE, Notre Dame, 1988	55	Brown, Jayon, LB, UCLA, 2017-21
49/86	Barber, Mike, TE, Louisiana Tech, 1976-81	79	Brown, Kareem, DL, Miami (Fla.), 2010
28	Barclay, Chris, RB, Wake Forest, 2007	84	Brown, Larry, TE, Georgia, 1999-2000
81	Barden, Brandon, TE, Vanderbilt, 2012-13	17/89	Brown, Reggie, WR, Alabama State, 1993-94
3	Barnard, Austin, K/P, Samford, 2018	27	Brown, Sonny, S, Oklahoma, 1987
58	Barnes, Pete, LB, Southern, 1967-68	24	Brown, Steve, CB, Oregon, 1983-90
22/32	Barnes, Tomur, CB, North Texas, 1994-97	22	Brown, Tony, CB, Fresno State, 1992-93
56/51	Barrow, Micheal, LB, Miami (Fla.), 1993-96		- · · · · · · · · · · · · · · · · · · ·

	ALL-TIME PL	.1171	NOSTEN
97	Brown, Tony, DT, Memphis, 2006-10	86/85	Coffman, Chase, TE, Missouri, 2014-15
55	Brown, Zach, LB, North Carolina, 2012-15	53	Cole, Dylan, LB, Missouri State, 2021
38	Bryant, Domingo, S, Texas A&M, 1987-88	39	Cole, Lee, CB, Arizona State, 1996
81	Bryant, Steve, WR, Purdue, 1982-84	87	Cole, Linzy, WR, Texas Christian, 1971
14	Bullock, Randy, K, Texas A&M, 2021	17/80	Coleman, Chris, WR, N.C. State, 2000-01
53	Bulluck, Keith, LB, Syracuse, 2000-09	59	Colman, Doug, LB, Nebraska, 1999
55	Burke, Edward, G, Notre Dame, 1964	87	Coleman, Pat, WR, Mississippi, 1990-94
58	Burnett, Kaelin, LB, Nevada, 2014	47	Coleman, Ronnie, RB, Alabama A&M, 1974-81
25	Burrell, Ode, RB, Mississippi State, 1964-69	5	Collins, Kerry, QB, Penn State, 2006-10
00	Burrough, Ken, WR, Texas Southern, 1971-81	33	Comella, Greg, FB, Stanford, 2002
	Burton, AI, DE, Bethune-Cookman, 1976	20	Compton, Dick, WR, McMurray, 1965
68 94	Burton, Kendrick, DE, Alabama, 1996	51/53	Compton, Will, LB, Nebraska, 2018, 2020
94	Bush, Frank, LB, N.C. State, 1985-86	78	Conklin, Jack, T, Michigan State, 2016-19
87	Butler, Jim, TE, Tulsa, 1972	77	Conover, Sean, DE, Bucknell, 2006-07
21	Butler, Malcolm, CB, West Alabama, 2018-20	78	Cook, Anthony, DE/DT, South Carolina State, 1995-98
2	Butler, Skip, K, Texas-Arlington, 1972-77	89	Cook, Jared, TE, South Carolina, 2009-12
35	Butts, Marion, RB, Florida State, 1995	98	Cooks, Rayford, DE, North Texas State*, 1987
31	Byard, Kevin, S, Middle Tennessee State, 2016-21	8	Cooper, Joe, K, Cal-Berkeley, 1984
83	Byrd, Isaac, WR, Kansas, 1997-99	51	Cordova, Jorge, LB, Nevada, 2007
71	Byrd, Richard, DT, Southern Mississippi, 1985-89	57	Corker, John, LB, Oklahoma State, 1980-82
/ 1	byru, Kicharu, Dr., Southern Mississippi, 1905-09	44/40	Correa, Kamalei, OLB, Boise State, 2018-20
		33	Cotney, Mark, S, Cameron State, 1975
	<u>C</u>	76	Cowlings, Al, LB, Southern California, 1973-74
40	Cain, Jeremy, FB/LS, Massachusetts, 2007	46	Cox, Morgan, LS, Tennessee, 2021
79	Caldwell, Bryan, DE, Arizona State, 1984	29/20	Cox, Perrish, CB, Oklahoma State, 2015-16
87	Calico, Tyrone, WR, Middle Tennessee State, 2003-05	40	Craft, Donnie, RB, Louisville, 1982-83
54	Calmus, Rocky, LB, Oklahoma, 2002-04	89	Craig, Dobie, WR, Howard Payne, 1964
16	Camarillo, Rich, P, Washington, 1994-95	48	Cramer, Casey, TE, Dartmouth, 2006-08
34	Campbell, Earl, RB, Texas, 1978-84	94	Crawford, Jack, DE, Penn State, 2020
37	Campbell, Tommie, CB, California (Pa.), 2011-13	59	Croyle, Phil, LB, Cal-Berkeley, 1971-73
35	Campbell, Woody, RB, Northwestern, 1967-71	29	Cruikshank, Dane, DB, Arizona, 2018-21
20	Cannon, Billy, RB, Louisiana State, 1960-63	83	Crumpler, Alge, TE, North Carolina, 2008-09
14	Carlson, Cody, QB, Baylor, 1987-94	40	Cudjoe-Virgil, Yannik, LB, Maryland, 2015
26	Carpenter, Rob, RB, Miami (Ohio), 1977-81	78	Culp, Curley, DT, Arizona State, 1974-80
29	Carr, Chris, DB, Boise State, 2008	78	Culpepper, Ed, DT, Alabama, 1962-63
63	Carr, Levert, T, No. Central State, 1972-73	49	Cunningham, Dick, LB, Arkansas, 1973
44	Carraway, Josh, OLB, Texas Christian, 2017	41	Cunningham, Zach, LB, Vanderbilt, 2021
53	Carrell, John, LB, Texas Tech, 1966	53	Curran, Rennie, LB, Georgia, 2010
88	Carrington, Ed, TE, Virginia, 1969	20	Currier, Bill, DB, South Carolina, 1977-79
63	Carroll, Ronnie, G/DT, Sam Houston State, 1974-75	50	Curry, Bill, C, Georgia Tech, 1973
82	Carson, John, TE, Georgia, 1960	81	Curtis, Kevin, WR, Utah State, 2011
58	Carter, David, C, Western Kentucky, 1977-84	80	Cutsinger, Gary, DE, Oklahoma State, 1962-68
25	Carter, Jamal, S, Miami (Fla.), 2021	37	Cyprien, Johnathan, S, Florida International, 2017-18
93	Carter, Kevin, DE, Florida, 2001-04	"	Syprion, community of Florida International, 2017 10
85	Carter, Pat, TE, Florida State, 1994		D
44	Carter, Tory, FB, Louisiana State, 2021		<u>D</u>
41	Carwell, Larry, CB, Iowa State, 1967-68	13	Daft, Kevin, QB, California-Davis, 1999
99	Casey, Jurrell, DT, Southern California, 2011-19	12	Daniel, Trevor, P, Tennessee, 2020
87	Casper, Dave, TE, Notre Dame, 1980-83	87	Darby, AI, WR, Florida, 1976
16	Cassel. Matt, QB, Southern California, 2016-17	85	Darrington, Chris, WR, Weber State*, 1987
88	Caster, Rich, WR, Jackson State, 1978-80	88	Daum, Mitch, TE, Wyoming, 1987
56/90	Caston, Toby, LB, Louisiana State, 1987-88	66	Davidson, Greg, C, North Texas, 1980-82
51	Caveness, Ron, LB, Arkansas, 1966-68	90	Davidson, Kenny, DE, Louisiana State, 1994-95
26	Cecil, Chuck, S, Arizona, 1995	71	Davidson, Pete, WR, Citadel, 1960
57	Chamberlin, Frank, LB, Boston College, 2000-02	12	Davis, Austin, QB, Southern Mississippi, 2018
	Chancelor, Ken, C, Houston, 1964	12	Davis, Bob, QB, Virginia, 1967-69
12	Chandler, Chris, QB, Washington, 1995-96	77	Davis, Bruce, T, UCLA, 1987-89
25	Charles, John, S, Purdue, 1971-74	17	Davis, Chris, WR, Florida State, 2007-09
57	Cheek, Richard, G, Auburn, 1972	84	Davis, Corey, WR, Western Michigan, 2017-20
22	Cheeks, B.W., RB, Texas Southern, 1965	84	Davis, Donnie, TE, Southern, 1970
79	Childress, Ray, DL, Texas A&M, 1985-95	72	Davis, Hall, DE, Louisiana-Lafayette, 2010
55/58	Cindrich, Ralph, LB, Pittsburgh, 1973-75	73	Davis, John, G/C, Georgia Tech, 1987-88
42	Clark, Boobie, RB, Bethune-Cookman, 1979-80	58	Davis, Marvin, LB, Southern, 1974
96	Clauss, Jared, DT, Iowa, 2004-05	30	Davis, Mike, CB, Cincinnati, 1994
69	Clayton, Zach, DT, Auburn, 2011	64	Davis, Nate, G, Charlotte, 2019-21
31	Cline, Doug, LB, Clemson, 1960-66	12	Davis, Rashard, WR, James Madison, 2019 Davis, Willia, WR, Control Arkanaga, 1006,08
24	Clinton, Charles, CB, San Jose State*, 1987	86/84	Davis, Willie, WR, Central Arkansas, 1996-98
99	Clowney, Jadeveon, OLB, South Carolina, 2020	39/28	Dawkins, Dalyn, RB, Colorado State, 2018-19
29	Coady, Rich, S, Texas A&M, 2002	34/33	Dawkins, Joe, RB, Wisconsin, 1970-71, 1976
23	Cobb, David, RB, Minnesota, 2015	66 75	Dawson, Doug, G, Texas, 1990-93
35 16	Cobble, Eric, RB, S.W. Texas State*, 1987 Cochrane, Kelly, QB, Miami (Fla.), 1972	75 20	Dawson, Keyunta, DE, Texas Tech, 2012-13 Dawson, Rhett, WR, Florida State, 1972
10	ocomane, neny, QD, ivilanii (i ia.), 1312	1 20	Danison, Milett, Wit, I longa State, 1912

67 87	Dean, Jimmy, DE, Texas A&M, 1978 Decker, Eric, WR, Minnesota, 2017	73 78	Evans, Norman, T, Texas Christian, 1965 Eyre, Nick, T, Brigham Young, 1981
3	Del Greco, Al, K, Auburn, 1991-2000		_j :-,, -,g
23	Dempsey, Tom, K, Palomar J.C., 1977		<u>F</u>
62	DeVan, Kyle, C/G, Oregon State, 2012	29	Fairley, Leonard, S, Alcorn A&M, 1974
88	Dewveall, Willard, TE, Southern Methodist, 1961-64	51	Fairs, Eric, LB, Memphis State, 1986-91
35	Dickenson, Bo, RB, Southern Mississippi, 1963	86	Fanning, Stan, DE, Idaho, 1964
42	Dickerson, Dorin, TE, Pittsburgh, 2015	67	Fanucci, Mike, DE, Arizona State, 1973
92 10	Dickerson, Matt, DE, UCLA, 2018-20	3	Farley, Caleb, CB, Virginia Tech, 2021
9	Dickey, Lynn, QB, Kansas State, 1971-75 Dietrich, John, K, Ball State*, 1987	21	Farley, Matthias, S, Notre Dame, 2021
69	DiLauro, Christian, T, Illinois, 2021	20	Farr, Miller, CB, Wichita State, 1967-69
53/54	Diles, Zac, LB, Kansas State, 2012-13	53	Faryniarz, Brett, LB, San Diego State, 1994
66/64	DiNapoli, Gennaro, G, Virginia Tech, 2000-02	80	Fasano, Anthony, TE, Notre Dame, 2015-16
81	Dirden, Johnnie, WR, Sam Houston, 1978	71 51	Faulkner, Stanley, T, Texas, 1964 Favors, Greg, LB, Mississippi State, 1999-2001
28	Dishman, Cris, CB, Purdue, 1988-96	74	Ferguson, Gene, T, Norfolk State, 1971-72
64	Dixon, Joe, DT, Tulsa, 1987	77	Fields, Angelo, T, Michigan State, 1980-81
93/92	Dodd, Kevin, OLB, Clemson, 2016-17	56	Finch, Sharif, OLB, Temple, 2018-19, 21
50	Dodge, Kirk, LB, Nevada-Las Vegas, 1986	31	Finnegan, Cortland, CB, Samford, 2006-11
71	Domres, Tom, DT, Wisconsin, 1968-71 Donaldson, Jeff, S, Colorado, 1984-89	86	Firkser, Anthony, TE, Harvard, 2018-21
31 77	Donnalley, Kevin, T/G, North Carolina, 1991-97	94	Fisher, Bryce, DE, Air Force, 2007
57/56	Dorenbos, Jon, LS, Texas El-Paso, 2005-06	70/60	Fisher, Ed, G, Arizona State, 1974-82
69	Dorris, Andy, DE, New Mexico State, 1977-81	97	Fisk, Jason, DT, Stanford, 1999-2001
30/33	Dorsett, Anthony, CB, Pittsburgh, 1996-99	10	Fitzpatrick, Dez, WR, Louisville, 2021
83	Douglas, Harry, WR, Louisville, 2015-17	4	Fitzpatrick, Ryan, QB, Harvard, 2013
75	Douglas, Jamil, G, Arizona State, 2019-20	55 44	Flannery, John, G/C, Syracuse, 1991-94 Fleming, Troy, FB, Tennessee, 2004-05
21	Douglas, John, CB, Texas Southern, 1969	75	Floyd, Don, DE, Texas Christian, 1960-68
99	Douglas, Marques, DT, Howard, 2010	83	Floyd (Seabron), Malcolm, WR, Fresno State, 1994-96
78	Douzable, Leger, DE, Central Florida, 2012	32	Fluellen, David, RB, Toledo, 2016-19
88	Dressel, Chris, TE, Stanford, 1983-86	53	Fokou, Moise, LB, Maryland, 2013
82/85	Drewrey, Willie, WR, West Virginia, 1985-88, '93	11/13	Foote, James, QB, Delaware Valley, 1974, '76
75 30	Drungo, Elbert, T, Tennessee State, 1969-77	88	Ford, Bernard, WR, Central Florida, 1990
38	Dukes, Mike, LB, Clemson, 1960-63 Dumas, Mike, S, Indiana, 1991-93	92	Ford, Henry, DE, Arkansas, 1994-2002
31	Duncan, Brian, RB, Southern Methodist, 1978	78	Ford, Jacob, DE, Central Arkansas, 2007-10
80	Duncan, Curtis, WR, Northwestern, 1987-93	45/7	Foreman, D'Onta, RB, Texas, 2020-21
11	Duniven, Tom, QB, Texas Tech, 1977-78	89	Foster, Eddie, WR, Houston 1977-78
91	Dunn, Anthony, DE, Northern Colorado, 2003	78	Foster, Jerome, DE, Ohio State, 1983-84
48	Dupree, Bud, OLB, Kentucky, 2021	45	Fowler, Delbert, LB, West Virginia, 1981 Fowler, Jalston, FB, Alabama, 2015-18
77	Durand, Ryan, G, Syracuse, 2010, 2012	53	Fowler, Jerry, G, N.W. Louisiana, 1964
20	Durden, Kenneth, CB, Youngstown State, 2018	52	Fowler, Ryan, LB, Duke, 2007-08
17	Durham, Kris, WR, Georgia, 2014	59	Fox, Scott, LB, Austin Peay*, 1987
22 87	Dyson, Andre, CB, Utah, 2001-04 Dyson, Kevin, WR, Utah, 1998-2002	77	France, Doug, T, Ohio State, 1983-84
49	Dzubnar, Nick, LB, Cal Poly-San Luis Obispo, 2020-21	62	Franklin, Jerrell, G, Southern*, 1987
43	Dzubilai, Mick, EB, Gai'i Giy Gaii Euis Gbispo, 2020 21	28	Frazier, Charles, WR, Texas Southern, 1962-68
	E	56	Frazier, Wayne, C, Auburn, 1965
00	Earlin Lawre CD Charles 5 Austin 4072	83	Frazier, Willie, TE, Arkansas A&M, 1964-65, '71, '75
26 82	Eaglin, Larry, CB, Stephen F. Austin, 1973 Ealy, Biren, WR, Houston, 2007	94 69	Frederick, Mike, DE, Virginia, 1999 Freelon, Solomon, G, Grambling, 1972-74
21	Eason, Bo, S, California-Davis, 1984-87	62	Frey, Dick, G, Texas A&M, 1961
75	Eatman, Irv, T, UCLA, 1995-96	93	Frisch, Byron, DE, Brigham Young, 2000
21	Eaton, Tracey, S, Portland State, 1988-89	16	Fritsch, Toni, K, None, 1977-81
20/36	Echols, Mike, CB, Wisconsin, 2002-04	55	Frongillo, John, C, Baylor, 1962-66
87	Eccles, Scott, TE, E. New Mexico*, 1987	22	Fuller, Vincent, S, Virginia Tech, 2005-10
19	Edison, Dominique, WR, Stephen F. Austin, 2009	95	Fuller, William, DE, North Carolina, 1986-93
87	Edwards, Emmett, WR, Kansas, 1975	26	Fulton, Kristian, CB, Louisiana State, 2020-21
98	Edwards, Lavar, DE, Louisiana State, 2013	66	Funchess, Tom, T, Jackson State, 1971-73
35/32	Edwards, Stan, RB, Michigan, 1982-86	17	Furrer, Will, QB, Virginia Tech, 1995
79 26	Egboh, Pannel, DE, Stanford, 2012 Elkins, Lawrence, WR, Baylor, 1965-68		
6	Elkins, Mike, QB, Wake Forest, 1992		<u>G</u>
85	Ellender, Richard, WR, McNeese State, 1979	7	Gabbert, Blaine, QB, Missouri, 2018
8	Elling, Aaron, K, Wyoming, 2004	12	Gage, Justin, WR, Missouri, 2007-10
60	El-Mashtoub, Hicham, C, Arizona, 1995-96	69 35	Gallik, Andy, C/G, Boston College, 2015
96	Embray, Keith, DE, Utah, 2000-01	35 8	Ganther, Quinton, RB, Utah, 2006-08 Garcia, Teddy, K, N.E. Louisiana, 1990
52	Ena, Justin, LB, Brigham Young, 2004	30	Gardner, Rich, CB, Penn State, 2004-05
36	Evans, Darren, Virginia Tech, 2012	59	Gardner, Gilbert, LB, Purdue, 2007
32	Evans, Darrynton, Appalachian State, 2020-21	82	Garrison, Gary, WR, San Diego State, 1977
91 54	Evans, Josh, DT, Alabama Birmingham, 1995-99, 2001	38	Gehring, Mark, TE, Eastern Washington*, 1987
54 86	Evans, Rashaan, LB, Alabama, 2018-21 Evans, Robert, E, Texas A&M, 1965	73	Geisinger, Justin, C/G, Vanderbilt, 2006
50	=14.15, 1100011, E, 10.145 /4(II), 1000		

	ALL-TIME FL	ALEN I	
27	George, Eddie, RB, Ohio State, 1996-2003	96	Harris, DaJohn, DT, Southern California, 2012
35/26	George, Spencer, RB, Rice, 1997-99	88	Harris, Jackie, TE, N.E. Louisiana, 1998-99
		l	
3	Gerela, Roy, K, New Mexico State, 1969-70	61	Harris, Larry, G, Oklahoma State, 1978
29	Germany, Willie, S, Morgan State, 1975	80/83	Harris, Leonard, WR, Texas Tech, 1987-93
13	Gesser, Jason, QB, Washington State, 2003	64	Harris, Leroy, G/C, N.C. State, 2007-12
38	Ghee, Brandon, CB, Wake Forest, 2014	57	Harris, Nigel, LB, South Florida, 2018-19
93	Gilbert, Reggie, OLB, Arizona, 2019	27	Harris, Odie, S/CB, Sam Houston State, 1995
88	Giles, Jimmie, TE, Alcorn, 1977	26	Harris, Tuff, DB, Montana, 2008
87	Givens, David, WR, Notre Dame, 2006-07	68	Hart, Bobby, T, Florida State, 2021
81	Givins, Ernest, WR, Louisville, 1986-94	88/47	Hartsock, Ben, TE, Ohio State, 2006-07
27	Glick, Freddy, S, Colorado State, 1961-66	36	Hartwig, Carter, DB, Southern California, 1979-84
54		77	Hartwig, Justin, G, Kansas, 2002-05
	Glover, Phil, LB, Utah, 1999	l	
56	Godfrey, Randall, LB, Georgia, 2000-02	54/88	Harvey, Claude, LB, Prairie View, 1970-71
68	Golic, Mike, DT, Notre Dame, 1985-87	70	Harvey, Jim, G, Mississippi, 1972
69/68	Goode, Tom, C, Mississippi State, 1962-65	8	Hasselbeck, Matt, QB, Boston College, 2011-12
50	Gooden, Zaviar, LB, Missouri, 2013-14	21	Hatchett, Derrick, CB, Texas, 1983
68	Goodman, Brian, G, UCLA, 1973-74	70	Hatfield, Mark, T, Bishop's (Que.), 1995
99/96	Gordon, Amon, DT, Stanford, 2008, 2010	56	Havig, Dennis, G, Colorado, 1976
47	Gordon, Bobby, S, Tennessee, 1960	35	Hawkins, Chris, CB, Louisiana State, 2011
89	Gordon, Richard, TE, Miami (Fla.), 2014	87	Hawkins, Lavelle, WR, California, 2008-12
8	Gossett, Jeff, P, Eastern Illinois, 1987	86	Hawkins, Nat, WR, Nevada-Las Vegas, 1975
3	Gostkowski, Stephen, K, Memphis, 2020	75	Haye, Jovan, DT, Vanderbilt, 2009-10
		49	
93	Graf, Rick, LB, Wisconsin, 1991-92		Hayes, Chad, TE, Maine, 2002
60	Graham, Aaron, C, Nebraska, 2002	62	Hayes, Jim, DT, Jackson State, 1965-66
86	Graham, Daniel, TE, Colorado, 2011	71	Hayes, Melvin, T, Mississippi State, 1996-97
11	Graham, T.J., WR, North Carolina State, 2014	95	Hayes, William, DE, Winston-Salem State, 2008-11
32/30	Granger, Hoyle, RB, Mississippi State, 1966-70, '72	70	Hayman, Conway, G, Delaware, 1975-80
62	Grant, Ken, G, Howard Payne, 1970	13	Haymond, Alvin, S, Southern, 1973
52	Grasu, Hroniss, C, Oregon, 2019	92/91	Haynesworth, Albert, DT, Tennessee, 2002-08
21	Gray, Jerry, CB, Texas, 1992	38	Hebert, Jason, S, Rice, 2002
74	Gray, Leon, OT, Jackson State, 1979-81	72	Helluin, Jerry, DT, Tulane, 1960
21	Gray, Mel, KR/WR, Pudue, 1995-97	53	Henderson, Thomas, LB, Langston, 1980
65	Greaves, Gary, DE, Miami (Fla.), 1960	44	· · · · · · · · · · · · · · · · · · ·
		l .	Hendrickson, Steve, HB/F, California, 1995
11	Green, Dave, P, Ohio, 1973	37/87	Hennigan, Charlie, WR, N.W. Louisiana, 1960-66
20	Green, Mike, RB, Houston, 2000-02	42	Henry, Chris, RB, Arizona, 2007-09
17	Green-Beckham, Dorial, WR, Oklahoma, 2015	22	Henry, Derrick, RB, Alabama, 2016-21
23	Greene, Shonn, RB, Iowa, 2013-14	20	Henry, Travis, RB, Tennessee, 2005-06
36	Gresham, Bob, RB, West Virginia, 1973-74	15	Hentrich, Craig, P/K, Notre Dame, 1998-2009
33	Griffin, Michael, S, Texas, 2007-15	73	Herchman, Bill, DT, Texas Tech, 1962
22	Griffin, Larry, DB, North Carolina, 1986	41	Herndon, Kelly, CB, Toledo, 2007
59	Grimsley, John, LB, Kentucky, 1984-90	28	Hicks, Dwone, RB, Middle Tennessee State, 2003
89	Groman, Bill, WR, Heidelberg, 1960-62, '66	42	Hicks, Skip, RB, UCLA, 2001
81	Groth, Jeff, WR, Bowling Green, 1979-80	33	Hicks, W.K., CB, Texas Southern, 1964-69
53	Groves, Quentin, LB, Auburn, 2014	32	Highsmith, Alonzo, FB, Miami (Fla.), 1987-89
57	Gruneisen, Sam, C, Villanova, 1973	61	
			Highsmith, Walter, T, Florida A&M, 1972
85	Guenther, Gregg, TE, Southern California, 2005	80	Hill, Darrell, WR, Northern Illinois, 2002-04
60	Guy, Buzz, G, Duke, 1961	85	Hill, Drew, WR, Georgia Tech, 1985-91
46	Guidry, Paul, LB, McNeese State, 1973	23	Hill, Greg, CB, Oklahoma State, 1983
33	Guzik, John, LB, Pittsburgh, 1961	72	Hill, Kent, G, Georgia Tech, 1986-87
		21	Hill, Reynaldo, CB Florida, 2005-08
	<u>H</u>	94	Hill, Sammie, DT/NT, Stillman, 2013-15
70		40	Hilliard, Dontrell, RB, Tulane, 2021
70	Haayer, Adam, OT, Minnesota, 2001	78	Hines, Glen Ray, T, Arkansas, 1966-70
21	Hadl, John, QB, Kansas, 1976-77	87	Hinton, Eddie, WR, Oklahoma, 1973
80	Hagan, Derek, WR, Arizona State, 2014	27	Hoage, Terry, S, Georgia, 1993
	Hagwood, Rickey, DE, South Carolina*, 1987	53	Hoaglin, Fred, C, Pittsburgh, 1974-75
86	Haik, Mac, WR, Mississippi, 1968-71	3	Hodges, Reggie, P, Ball State, 2009
93	Halapin, Mike, DT, Pittsburgh, 1996-97	l .	
45	Hall, Ahmard, FB, Texas, 2006-11	34	Hoffman, Dalton, RB, Baylor, 1964-65
61	Hall, Barry, OT, Middle Tennessee State, 2001	18	Hogan, Kevin, QB, Stanford, 2021
97	Hall, Carlos, DE, Arkansas, 2002-04	35	Holcombe, Robert, RB, Illinois, 2002-04
21	Hall, Ken, RB, Texas A&M, 1960-61	16	Hollister, Cody, WR, Arkansas, 2019-21
51	Hall, Lemanski, LB, Alabama, 1994-97	99	Holmes, Kenny, DE, Miami (Fla.), 1997-2000
		79	Holmes, Pat, DE, Texas Tech, 1966-72
78	Hamilton IV, Woodrow, DT, Mississippi, 2021	39/36	Holmes, Robert, RB, Southern, 1971-72, 1975
90	Hamm, Bob, DE, Nevada-Reno, 1983-84	84	Holston, Mike, WR, Morgan State, 1981-84
78	Hand, Da'Shawn, DE, Alabama, 2021	37	Hood, Rod, CB, Auburn, 2009-10
82	Hannah, Travis, WR, Southern California, 1993-95	37	Hooker, Amani, DB, Iowa, 2019-21
30	Hardeman, Don, RB, Texas A&I, 1975-77	0,	Hooligan, Harry, RB, Bishop College, 1965
33	Harmon, Ronnie, RB, Iowa, 1996-97	24	
23	Harper, Jamie, RB, Clemson, 2011-12		Hope, Chris, S, Florida State, 2006-11
20	Harper, Nick, CB, Fort Valley State, 2007-09	28	Hopkins, Andy, RB, Stephen F. Austin, 1971
32	Harris, Brandon, CB, Miami (Fla.), 2014-15	72	Hopkins, Brad, T, Illinois, 1993-2005
86	Harris, Corey, WR, Vanderbilt, 1992	36	Hopkins, Roy, RB, Texas Southern, 1967-71
	, ,		

 Houston, Ken, S, Prairie View, 1967-72 Howard, Marcus, DE, Georgia, 2010 Howell, Pat, G, Southern California, 1983-85 Howfield, Ian, K, Tennessee, 1991 Hudson, Tommy, TE, Arizona State, 2021 Johnson, Robert, S, Utah, 2010 Johnson, Stafon, RB, Southern Johnson, Steve, LB, Kansas, 20 Johnson, Tracy, FB, Clemson, 1 Johnson, Walter, LB, Louisiana 	
 Howard, Marcus, DE, Georgia, 2010 Howell, Pat, G, Southern California, 1983-85 Howfield, Ian, K, Tennessee, 1991 Johnson, Stafon, RB, Southern 52 Johnson, Steve, LB, Kansas, 20 Johnson, Tracy, FB, Clemson, 1)-12
 Howell, Pat, G, Southern California, 1983-85 Howfield, Ian, K, Tennessee, 1991 Johnson, Steve, LB, Kansas, 20 Johnson, Tracy, FB, Clemson, 1 	
6 Howfield, Ian, K, Tennessee, 1991 45 Johnson, Tracy, FB, Clemson, 1	
89 Hudson, Tommy, TE, Arizona State, 2021 57 Johnson, Walter, LB, Louisiana	
	Tech, 1987-88
28 Huff, Marqueston , DB, Wyoming, 2014-15 41 Johnston , Mark , CB, Northwest	ern, 1960-63
11 Humphrey, Buddy, QB, Baylor, 1966 40/18 Joiner, Charlie , WR, Grambling,	. 1969-72
10 Humphries, Adam, WR, Clemson, 2019-20 57 Joiner, Tim, LB, Louisiana State	
51/52 Hunt, Calvin, C, Baylor, 1972-73 40 Jolley, Lewis, RB, North Carolin	
50 Hunt, Daryl, LB, Oklahoma, 1979-84 60 Jones, Ben, C, Georgia, 2016-2	.1
72 Hunt, Kevin, T, Doane (Neb.), 1973-77 81 Jones, Brandon, WR, Oklahoma	a, 2005-08
61 Hunt, Purvis, G/T, Mississippi State, 1995-96 23 Jones, Chris, CB, Nebraska, 20	21
30 Hunter, Herman, RB, Tennessee State, 1987 90 Jones, DaQuan, DL, Penn State	
	, 201 4 -20
Hunter, Justin, WR, Tennessee, 2013-15 25 Jones, Gene, CB, Rice, 1961	
25 Hunter, Torey, CB, Washington State, 1995 61 Jones, Harris, G, J.C. Smith, 19	73-74
20 Hurst, Demontre, CB, Oklahoma, 2018 91 Jones, Jason, DT, Eastern Mich	igan, 2008-11
82 Husmann, Ed, DT, Nebraska, 1961-65 42 Jones, Joe, LB, Northwestern, 2	2021
73 Hutchinson, Steve, G, Michigan, 2012 2 Jones, Julio, WR, Alabama, 202	
57 Jones, Lenoy, LB, Texas Christia	
, , , , , , , , , , , , , , , , , , ,	
Jones, Mark, WR, Tennessee, 2	
38 Ittersagen, Pete, CB, Wheaton, 2010 96 Jones, Mike, DT/DE, N.C. State	, 1999
UI IONES NAMIAN III MICHIGAN S	tate, 2021
96 Ivie, Joey, DT, Florida, 2019 32 Jones, Pacman, CB, West Virgin	nia. 2005-06
28 iwuoma, Chidi, CB, California, 2007 27/31 longs Quintin S Pittsburgh 10	,
85 Izzo, Ryan, TE, Florida State, 2021 96 Jones, Sean , DE, Northeastern,	
	1900-93
11 Jones, Spike, P, Georgia, 1970	
Jones, Terren, T, Alabama State 75 Jones, Terren, T, Alabama State) , 2014
25 Jackson, Adoree' , CB, Southern California, 2017-20 82/83 Jones, Tony, WR, Texas, 1990-9	91, 1993
39 Jackson, Andrew, RB, Iowa State, 1987 37/30 Jones, Victor, RB, Louisiana Sta	ate. 1990-91
46 Jackson, Bob , RB, New Mexico State, 1964 71 Jones, Willie , DE, Kansas State	
Jackson, Chris, WR, Washington State, 2000 7 Joseph, Greg, K, Florida Atlantic	•
35 Jackson, Chris, CB, Marshall, 2020-21 33 Joseph, Johnathan, CB, South	Carolina, 2020
86 Jackson, Kenny, WR, Penn State, 1989 31 Joyner, Larry, S, Minnesota*, 19) 87
33 Jackson, Ray, RB, Cincinnati, 2003 38 Joyner, Willie, RB, Maryland, 19	984
41 Jackson, Sean, RB, Florida State, 1994	
0.0000000000000000000000000000000000000	
No. 1 to the control of the control	
40 Jacobs, Ray, DT, Howard Payne, 1963 40 Kaesviharn, Kevin, S, Augustan	na (S.D.), 2009
49 James, Arrike, TE, Delta State, 1987	
6 James, John, P, Florida, 1982-84 70 James, John, P, Florida, 1982-84 Kalu, Joshua, DB, Nebraska, 20	
/// lamison Al Coldata 1960-62	
23 Jancik, Bobby, S, Lamar Tech, 1962-67 Kassell, Brad, LB, N. Texas Stat	ie, 2002-05
17 Januage Peta CR New Mexico 1964-65	
90 Kearse Jevon DE Florida 199	9-2003, 2008-09
50 Kenjar Stantorn i B Plirolle 21	.008-09
62 Kellemeyer Doug G Brigham	
84/80 Jeffires, Haywood, WR, N.C. State, 1987-95 58 Kelley, Mike, C/G, Notre Dame,	
25 Jankins DaRon CR Tennessee 2001	
20 Jenkins Jackraphit CB North Alahama 2021	
15 Jannings Darius WR Virginia 2017-19 4 Kempr, Florian, K, Peninsylvania	a, 1982-84
21 Johns, Pete, S, Tulane, 1967-68 34 Kendall, Chuck, S, UCLA, 1960	ł
	a. 1977-83
1 /1 Kannard Kan DE Andelo State	
81 Johnson, Andre, WR, Miami (Fla.), 2016 Kennard, Ken, DE, Angelo State	*
Johnson, Andre, WR, Miami (Fla.), 2016 Johnson, AI, S, Cincinnati, 1972-78 Kennard, Ken, DE, Angelo State 71 Kennard, Ken, DE, Angelo State 27 Kennard, Ken, DE, Angelo State 27 Kennard, Ken, DE, Angelo State 28 Kennedy, Mike, DB, Toledo, 198 Kennedy, Mike, DB, Toledo, 198	34
81 Johnson, Andre, WR, Miami (Fla.), 2016 15 Johnson, Al, S, Cincinnati, 1972-78 96/90 Johnson, Altonio, DT Mississinoi State, 2007, 2013 86 Kennard, Ken, DE, Angelo State Kennard, Kennard, Ken, DE, Mangelo State Kennard, Kennard, Ken, DE, Mangelo State Kennard, Kennard, Ken, DE, Mangelo State Kennard, Kennar	97-99
81 Johnson, Andre, WR, Miami (Fla.), 2016 15 Johnson, Al, S, Cincinnati, 1972-78 96/90 Johnson, Antonio, DT, Mississippi State, 2007, 2013 86 Johnson, Alex, WR, Miami (Fla.), 1991 Rennard, Ken, DE, Angelo State Kennedy, Mike, DB, Toledo, 198 Kent, Joey, WR, Tennessee, 198 Kerbow, Randy, WR, Rice, 1963	97-99
81 Johnson, Andre, WR, Miami (Fla.), 2016 15 Johnson, Al, S, Cincinnati, 1972-78 96/90 Johnson, Antonio, DT, Mississippi State, 2007, 2013 86 Johnson, Alex, WR, Miami (Fla.), 1991 94 Johnson, Austin, DL, Penn State, 2016-19 86 Kennedy, Mike, DB, Toledo, 198 86 Kent, Joey, WR, Tennessee, 198 86 Kerbow, Randy, WR, Rice, 1963 87 Kern, Brett, P, Toledo, 2009-21	97-99
81	97-99
81	34 97-99 3-64
81	34 97-99 3-64 18
81	18 1996-2000
81	18 1996-2000
81	18 1996-2000 State, 1965
81	18 1996-2000 State, 1965
81	18 197-99 3-64 18 1996-2000 0 State, 1965 074-78
State	18 197-99 3-64 18 1996-2000 0 State, 1965 074-78
State	18 197-99 3-64 18 1996-2000 0 State, 1965 074-78 61
81	18 197-99 3-64 1996-2000 0 State, 1965 074-78 61 17
State	18 197-99 3-64 1996-2000 0 State, 1965 074-78 61 17 120
State	18 18 1996-2000 0) State, 1965 074-78 61 17 120 106-08
State	18 197-99 3-64 18 1996-2000 0) State, 1965 074-78 61 17 120 106-08 179 0-06
State	18 197-99 3-64 18 1996-2000 0 State, 1965 074-78 61 17 120 106-08 179 0-06
State	18 197-99 3-64 18 1996-2000 0 State, 1965 074-78 61 17 120 106-08 179 0-06
State	18 197-99 3-64 18 1996-2000 0 State, 1965 074-78 61 117 120 106-08 179 0-06 65 ege, 2021
Marcus Johnson Andre WR Miami (Fla.) 2016 27 Kennard, Keh, DE, Angelo State 196/90 Johnson Antonio DT, Mississippi State 2007 2013 86 Johnson Alex, WR Miami (Fla.) 1991 86 Johnson Alex, WR Miami (Fla.) 1991 86 Kerbow, Randy WR Rice 1963 18 Kerbow, Randy WR Rice 1963 19 Kidd, Billy C, Houston, 1987 Kilgo, Darius, NT, Maryland 20 Kilgo, Darius,	18 197-99 3-64 18 1996-2000) State, 1965 074-78 61 17 120 106-08 179 0-06 65 199, 2021 19, 1977
State	18 197-99 3-64 18 1996-2000) State, 1965 074-78 61 17 120 106-08 179 0-06 65 199, 2021 19, 1977 6-18
Marcus Johnson Andre WR Miami (Fla.) 2016 27 Kennard, Keh, DE, Angelo State 196/90 Johnson Antonio DT, Mississippi State 2007 2013 86 Johnson Alex, WR Miami (Fla.) 1991 86 Johnson Alex, WR Miami (Fla.) 1991 86 Kerbow, Randy WR Rice 1963 18 Kerbow, Randy WR Rice 1963 19 Kidd, Billy C, Houston, 1987 Kilgo, Darius, NT, Maryland 20 Kilgo, Darius,	18 197-99 3-64 18 1996-2000) State, 1965 074-78 61 17 120 106-08 179 0-06 65 199, 2021 19, 1977 6-18

	ALL-TIME PLA	AYEK K	USTER
21	Knight, Leander, S, Montclair State, 1990	83/87	Mariani, Marc, WR, Montana, 2010-13, 2016
25	Knoff, Kurt, DB, Kansas, 1977-78	8	Mariota, Marcus, QB, Oregon, 2015-19
99	Kocurek, Kris, DT, Texas Tech, 2001-02	94	Marks, Sen'Derrick, DT, Auburn, 2009-12
72	Koncar, Mark, T, Colorado, 1982	77	Marshall, Rich, DT, Stephen F. Austin, 1967-68
56	Kozak, Scott, LB, Oregon, 1989-93	58	Marshall, Wilber, LB, Florida, 1993
	Kramer, Jordan, LB, Idaho, 2003-04		
57		94	Martin, Charles, DT, Livingston, 1987
17	Krieg, Dave, QB, Milton (Wisc.), 1997-98	20	Martin, Emanuel, CB, Alabama State, 1993
70	Kropog, Troy, OL, Tulane, 2009-10, 2012	31/26	Martin, Markelle, S, Oklahoma State, 2012-13
37	Kush, Rod, S, Nebraska-Omaha, 1985-86	68	Martin, Matt, T, Kansas State, 2002-03
		93	Martin, Mike, DL, Michigan, 2012-15
	L	56/51	Marts, Lonnie, LB, Tulane, 1997-98
91	LaBoy, Travis, DE, Hawaii, 2004-07	69	Marz, Tyler, T, Wisconsin, 2018
99	Ladd, Ernie, DT, Grambling, 1966	82/85	Mason, Derrick, WR, Michigan State, 1997-2004
71	Lamm, Kendall, T, Applachian State, 2021	47	Maston, Le'Shai, RB, Baylor, 1993-94
58		76	Mathews, Jason, T, Texas A&M, 1998-2004
	Landry III, Harold, OLB, Boston College, 2018-21	74	Matthews, Bruce, G/C/T, Southern California, 1983-2001
73/72	Lanphear, Dan, DE, Wisconsin, 1960, 1962	60/61	Matthews, Kevin, C, Texas A&M, 2010-13
34	Laraway, Jack, LB, Purdue, 1961	18	Matthews, Rishard, WR, Nevada, 2016-18
94	Larkin, Eric, T, Miami (Fla.)*, 1987	11	Matthews, Steve, QB, Memphis State, 1998
57	Lathon, Lamar, LB, Houston, 1990-94	66	Matias, Josue, G/T, Florida State, 2016
66	Layman, Jason, T/G, Tennessee, 1996-99	78	Matuszak, John, DT, Tampa, 1973
83	Leach, Mike, TE, William & Mary, 2000-01	55	Mauck, Carl, C, Southern Illinois, 1975-81
15	Lee, Jacky, QB, Cincinnati, 1960-63, 1966-67		
86	Ledbetter, Monte, WR, N.W. Louisiana, 1967	8	Mauck, Matt, QB, Louisiana State, 2005
62	LeMoine, Jim, G, Utah State, 1968-69	68	Mawae, Kevin, C, Louisiana State, 2006-09
23	LeVias, Jerry, WR, Southern Methodist, 1969-70	42	Maxwell, Tommy, S, Texas A&M, 1974
61	Levin, Corey, G/C, Chattanooga, 2017-18,21	77	Mayes, Ben, DT, Drake, 1969
67		80	Mayo, Ron, TE, Morgan State, 1973
	Levitre, Andy, G, Oregon State, 2013-14	86	Mays, Damon, WR, Missouri, 1992-93
77	Lewan, Taylor, T, Michigan, 2014-21	81	McAddley, Jason, WR, Alabama, 2004
29	Lewis, Darryll, CB, Arizona, 1991-98	16/10	McBride, Tre, WR, William & Mary, 2015-16
33	Lewis, Dion, RB, Pittsburgh, 2018-19	23	McCain, Brice, CB, Utah, 2016-17
37	Lewis, Jess, LB, Oregon State, 1970	60	McCanless, Jim, G, Clemson, 1960
28	Lewis, Kendrick, S, Mississippi, 2018	78	
45	Lewis, LaTroy, OLB, Tennessee, 2018		McCants, Keith, DE, Alabama, 1993-94
55	Lewis, Richard, LB, Portland State, 1972	86/19	McCareins, Justin, WR, Northern Illinois, 2001-03, 2008
49	Lewis, Roderick, TE, Arizona, 1994-97	52	McCarthy, Colin, LB, Miami, 2011-14
80	Little, John, DT, Oklahoma State, 1975-76	89	McCloskey, Mike, TE, Penn State, 1983-85
36	Little, Rafael, RB, Kentucky, 2008	22	McCluster, Dexter, RB, Mississippi, 2014-15
		71	McCollum, Bubba, DT, Kentucky, 1974
10	Locker, Jake, QB, Washington, 2011-14	59	McConnell, Brian, LB, Michigan, 1973
96	Logan, Bennie, DL, Louisiana State, 2018	30	McCourty, Jason, CB, Rutgers, 2009-16
59	Logan, James, LB, Memphis, 1995	28	McCullough, George, CB, Baylor, 1997-99
51	Long Jr., David, LB, West Virginia, 2019-21	62	McDaniel, Wahoo, LB, Oklahoma, 1960
60	Long, Kevin, C, Florida State, 1998-2001	84	McDole, Ron, DE, Nebraska, 1962
99	Long, Rien, DT, Washington State, 2003-06	31	McDonald, Keith, WR, San Jose State*, 1987
78	Looney, Joe, C, Wake Forest, 2015	30	
70	Loper, Daniel, OT, Texas Tech, 2005-08		McDougald, Bradley, S, Kansas, 2021
51/53	Lou, Ron, C, Arizona State, 1973, 1976	25	McDowell, Bubba, S, Miami (Fla.), 1989-94
36	Love, Jamar, CB, Arkansas, 2009	64	McFadin, Bud, DT, Texas, 1964-65
12	Loveall, Calvin, CB, Idaho, 1988	42	McGarrahan, Scott, S, New Mexico, 2003-04
37	Lowry, Calvin, S., Penn State, 2006-07	95	McGhee, Kanavis, DE, Colorado, 1995
	Luck, Oliver, QB, West Virginia, 1982-86	87	McKeehan, James, TE, Texas A&M, 1995-97
10 32	Luck, Oliver, QB, West Virginia, 1902-00 Lumpkin, Ron, CB, Arizona State, 1975	81	McLeod, Bob, TE, Abilene Christian, 1961-65
	• • • • • • • • • • • • • • • • • • • •	81	McMath, Racey, WR, Louisiana State, 2021
40	Lundy, Dennis, RB, Northwestern, 1995	26	McMillian, Audray, CB, Houston, 1985-87
72	Lutui, Deuce, G, Southern California, 2012	9	McNair, Steve, QB, Alcorn State, 1995-2005
28	Lyday, Allen, S, Nebraska, 1984-87	37/48	McNair, Todd, RB/FB, Temple, 1994-95
93	Lyles, Robert, LB, Texas Christian, 1984-90	89	McNeil, Gerald, WR, Baylor, 1990
41	Lynch, Corey, S, Appalachian State, 2013		
98	Lyons, Pratt, DT/DE, Troy State (Ala.), 1997-98	86	McNeil, Clifton, WR, Grambling, 1973
		30/28	McNichols, Jeremy, RB, Boise State, 2018, 2020-21
		6	McPherson, Don, QB, Syracuse, 1990
		72	McQuistan, Pat, G/T, Weber State, 2013
	<u>M</u>	51	McRath, Gerald, LB, Southern Mississippi, 2009-12
38/30	Mabin, Greg, CB, Iowa, 2020-21	26	Meadows, Darryl, DB, Toledo, 1983-84
97	Mack, Isaiah, DT, Chattanooga, 2019-20	91	Meads, Johnny, LB, Nicholls State, 1984-92
98	Madsen, Lynn, DE, Washington, 1986	84	Meier, Shad, TE, Kansas State, 2001-04
78	Maggs, Don, T/G, Tulane, 1986-92	74/75	Meredith, Dudley, DT, Lamar Tech, 1963, 1968
94	Mahelona, Jesse, DT, Tennessee, 2006-07	79	Meredith, Jamon, T, South Carolina, 2014-15
22	Majors, Joe, DB, Florida State, 1960	29/12/19	Merkens, Guido, DB/WR, Sam Houston State, 1978-80
50	Malast, Kevin, LB, Rutgers, 2011-12	7	
	, , , , , , , , , , , , , , , , , , , ,		Mettenberger, Zach, QB, Louisiana State, 2014-15
8	Manning, Archie, QB, Mississippi, 1982-83	54	Meyer, John, LB, Notre Dame, 1966-67
50	Maples, Bobby, C, Baylor, 1965-70	77	Michael, Rich, T, Ohio State, 1960-66
5	Marcol, Chester, K, Hillsdale, 1980	76	Mikolas, Doug, NT, Portland State, 1988
62	Marcontell, Ed, G, Lamar Tech, 1967	84	Miller, Bill, DT, New Mexico Highlands, 1962
	'	1	

	ALL-TIME PLA		ODIEN
66	Miller, Clay, T, Michigan*, 1987	14	O'Donnell, Neil, QB, Maryland, 1999-03
71	Miller, Fred, T, Baylor, 2000-04	72	Oher, Michael, T, Mississippi, 2014
			The state of the s
4	Miller, Josh, P, Arizona, 2007-08	23	Okotcha, Bennett, CB, Texas-San Antonio, 2016
62	Miller, Ralph, G, Alabama State, 1972-73	37	Olerich, Dave, LB, San Francisco, 1971
48/35/55	Mills, John Henry, TE/LB, Wake Forest, 1993-96	39	Oliver, Hubert, FB, Arizona, 1986
12	Milstead, Charles, QB, Texas A&M, 1960-61	69	Olsen, Eric, G/C, Notre Dame, 2014
30	Milton, Chris, CB, Georgia Tech, 2019-20	75	Olson, Benji, G, Washington, 1998-2007
89	Miotke, Frank, WR, Grand Valley State, 1991	45	Onesti, Larry, LB, Northwestern, 1962-65
30	Mitchell, Donald, CB, Southern Methodist, 1999-2002	98	Orakpo, Brian, OLB, Texas, 2015-18
41	Mitchell, Leroy, CB, Texas Southern, 1969-70	26	Orlando, Bo, S, West Virginia, 1990-94
97	Mix, Bryant, DT, Alcorn State, 1996-97	85	Orr, Jonathan, WR, Wisconsin, 2006
56	Moch, Dontay, OLB, Nevada, 2014	20/36	Orr, Kareem, CB, Chattanooga, 2019-20
24	Molden, Elijah, CB, Washington, 2021	44	Orzech, Matt, LS, Azusa Pacific, 2020
94	Montgomery, Glenn, DT, Houston, 1989-95	67	Otto, Bob, DE, Idaho State*, 1987
9	Montgomery, Greg, P, Michigan State, 1988-93	66	Otto, Mike, T, Purdue, 2007-13
24	Montgomery, Mike, WR, Kansas State, 1974	40	Ours, Wes, FB, West Virginia, 2001
1	Moon, Warren, QB, Washington, 1984-93	47	Overton, Matt, LS, Western Washington, 2020
42	Mooney, Collin, FB, Army, 2012-13	71	Owens, Joe, DE, Alcorn State, 1976
32	Moore, Ricky, FB, Alabama*, 1987		
22	Moore, Zeke, CB, Lincoln, 1967-77		_
76			<u>P</u>
	Moran, Eric, T, Washington, 1984-86	62	Page, Craig, C, Georgia Tech, 1999
90/91	Morgan, Derrick, DE/OLB, Georgia Tech, 2010-18	5	Palmer, Jordan, QB, Texas-El Paso, 2014
67	Morgan, Karl, DT, UCLA, 1986	50	Palmer, Nate, LB, Illinois State, 2016-18
30	Moriarty, Larry, FB, Notre Dame, 1983-86	66	Pamphile, Kevin, G/T, Purdue, 2018-19
6	Moroski, Mike, QB, California-Davis, 1985	74	Parker, Willie, DT, Arkansas AM&N, 1967-70
28	Morris, Aric, S, Michigan State, 2000-02		
50	Morris, Dennit, LB, Oklahoma, 1960-61	3	Parkey, Cody, K, Auburn, 2019
78	Morrison, Ron, T, New Mexico, 1960	20	Parks, Billy, WR, Cal State-Long Beach, 1973-75
11	Moseley, Mark, K, Stephen F. Austin, 1971-72	83	Parks, Dave, WR, Texas Tech, 1973
84	Moss, Randy, WR, Marshall, 2010	89	Parks, Jeff, TE, Auburn, 1986-87
	· · · · · · · · · · · · · · · · · · ·	30	Parrish, Bernie, CB, Florida, 1966
83	Moulds, Eric, WR, Mississippi State, 2007	18	Parsley, Cliff, P, Oklahoma State, 1977-82
53	Mount, Deiontrez, LB, Louisville, 2015	7	Pastorini, Dan, QB, Santa Clara, 1971-79
29	Mouton, Ryan, CB, Hawaii, 2009-12	68	Pasztor, Austin, OL, Virginia, 2018
87	Mrosko, Bob, TE, Penn State, 1989	33	Payton, Jarrett, RB, Miami (Fla.), 2005
28	Muhammad, Khalfani, RB, California, 2017	79	Patu, Saul, DT, Oregon, 2001
89	Mulligan, Matthew, TE, Maine, 2014	44	
80	Mullins, Eric, WR, Stanford, 1984-85		Peacock, Johnny, S, Houston, 1969-70
63	Munchak, Mike, G, Penn State, 1982-93	35	Pearman, Alvin, RB, Virginia, 2009
52	Munyer, Daniel, C, Colorado, 2020-21	10	Pease, Brent, QB, Montana, 1987-88
91	Murchison, Larrell, DL, North Carolina State, 2020-21	72	Peguese, Willis, DE, Miami (Fla.), 1990-92
50	Murdock, Guy, C, Michigan, 1972	95	Peko, Kyle, DT, Oregon State, 2021
		32	Pellerin, Micah, DB, Hampton, 2013
15	Murdock, O.J., WR, Fort Hays State, 2011	52	Pennison, Jay, C, Nicholls State, 1986-90
56	Murphy, Mike, LB, S.W. Missouri State, 1979	64	Perkins, Willis, G, Texas Southern, 1961, 1963
29	Murray, DeMarco, RB, Oklahoma, 2016-17	20	Perry, Senorise, RB, Louisville, 2020
77	Musgrove, Spain, DT, Utah State, 1970	32	Perry, Vernon, S, Jackson State, 1979-82
32	Myers, Bobby, S, Wisconsin, 2000-02	56	Perlo, Phil, G, Maryland, 1960
	M	69	Petersmark, Brett, C, Eastern Michigan*, 1987
	<u>N</u>	8	Peterson, Adrian, RB, Oklahoma, 2021
57	Nande, Terna, LB, Miami (Ohio), 2006	85	Petrowski, Jamie, TE, Indiana State, 2007
14	Naponic, Bob, QB, Illinois, 1970	67	Petrus, Mitch, G, Arkansas, 2012
42	Nash, Damien, RB, Missouri, 2005	77	Pettyjohn, Barry, T, Pittsburgh, 1987
48	Natkin, Brian, TE, Texas El-Paso, 2001	35	Phenix, Perry, S, Southern Mississippi, 1998-2001
41	Neal, Lorenzo, FB, Fresno State, 1999-00	58	Phillips, Shaun, OLB, Purdue, 2014
6	Nedney, Joe, K, San Jose State, 2001-04	61	Phillips, Wes, T, Lenoir Rhyne, 1979
46	Neighbors, Connor, FB, Louisiana State, 2015	86	Pickens, Carl, WR, Tennessee, 2000
75	Neil, Kenny, DE, Iowa State*, 1987	61	Pilgrim, Evan, G, Brigham Young, 1998
22	Nelson, Benny, S, Alabama, 1964	69/71	Piller, Zach, G, Florida, 1999-2006
83	Nery, Ron, DE, Kansas State, 1963	20	Pinkett, Allen, RB, Notre Dame, 1986-91
78	Newhouse, Marshall, T, Texas Christian, 2020	92	Pitoitua, Ropati, DE, Washington State, 2013-15
26/27	Newsom, Tony, CB, Stephen F. Austin, 1987	53	Pitts, Hugh, C, Texas Christian, 1960
46	Nicholson, Oliver, LB, Texas Southern, 1975	31	Pollard, Bernard, S, Purdue, 2013-14
23	Nickey, Donnie, S, Ohio State, 2003-10	88	Poole, Bob, TE, Clemson, 1966-67
14	Nielsen, Gifford, QB, Brigham Young, 1978-83	39	Poole, Larry, RB, Kent State, 1978
14	Nix, Kent, QB, Texas Christian, 1972	38	Poole, Tyrone, CB, Fort Valley State, 2008
64	Norgard, Erik, C/G, Colorado, 1990-98	44	Porter, Daryl, S, Boston College, 2001
43	Norton, Jim, S, Idaho, 1960-68	61	Portis, Marico, G, Alabama, 2004
93	Nunley, Jeremy, DE, Alabama, 1994-95	2	Post, Dickie, RB, Houston, 1971
	,,,, = =,	73	Poutasi, Jeremiah, G/T, Utah, 2015
		14	Preston, Michael, WR, Heidelberg, 2012-13
	<u>O</u>	84	
98	Odom, Antwan, DE, Alabama, 2004-07		Preston, Roell, WR, Mississippi, 1999 Pritchard Ron J.R. Arizona State 1969 73
52	Odom, Sammy, LB, N.W. Louisiana, 1964	58	Pritchard, Ron, LB, Arizona State, 1969-72
	· · · · · · · · · · · · · · · · · · ·	85	Pruitt, MyCole, TE, Southern Illinois, 2018-21

		26	Ryan, Logan, CB, Rutgers, 2017-19
	Q		
46	Queen, Jeff, TE, Morgan State, 1974		<u>S</u>
72	Quessenberry, David, San Jose State, 2019-21	76	Saffold III, Rodger, G, Indiana, 2019-21
54	Quinn, Steve, C, Notre Dame, 1968	95	Salave'a, Joe, DT, Arizona, 1998-2001
		73	Salem, Harvey, T, Cal-Berkeley, 1983-86
	R	70	Sambrailo, Ty, T, Colorado State, 2020-21
75	Radunz, Dillon, OL, North Dakota State, 2021	91/73	Sampson, Greg, DE/T, Stanford, 1972-78
11	Ramsey, Patrick, QB, Tulane, 2009	81/18	Sanders, Chris, WR, Ohio State, 1995-2002
31	Randall, Marcus, S, Louisiana State, 2005	73	Sanderson, Scott, T, Washington State, 1997-2000
68	Randall, Tom, G, Iowa State, 1979	40	Sandy, Justin, S, Northern Iowa, 2004-05
21	Randle, Tate, DB, Texas Tech, 1982	20	Sankey, Bishop, RB, Washington, 2014-15
12	Ransom, Brian, QB, Tennessee State, 1983-84	7	Santos, Cairo, K, Tulane, 2019
57	Ray, Wyatt, OLB, Boston College, 2020	3	Santoso, Ryan, K, Minnesota, 2019
14	Raymond, Kalif, WR, Holy Cross, 2019-20	38	Sargent, Mekhi, RB, Iowa, 2021
8	Reaves, John, QB, Florida, 1981	64	Saul, Ron, G, Michigan State, 1970-75
89	Reed, Alvin, TE, Prairie View, 1967-72	95	Savage, Josh, DE, Utah, 2006
42	Reed, Brooks, OLB, Arizona, 2020	81 80	Sawyer, John, TE, Southern Mississippi, 1975-76 Scaife, Bo, TE, Texas, 2005-10
66	Reed, Leo, G, Colorado State, 1961	57	Scanlon, Rich, LB, Syracuse, 2007
37/24	Reed, Kalan, CB, Southern Mississippi, 2016-17	81	Schiffino, Jake, WR, Akron, 2002-04
60	Regner, Tom, G, Notre Dame, 1967-72	35	Schillinger, Shann, S, Montana, 2013
97	Reid, Caraun, DT, Princeton, 2021	52	Schmidt, Bob, C, Minnesota, 1961-63
67	Reid, Jim, T/G, Virginia, 1994-95	95	Schobel, Bo, DE, Texas Christian, 2004-05
64	Reihner, George, G, Penn State, 1977-80, '82	39	Schommer, Nick, S, North Dakota State, 2010
37	Reinfeldt, Mike, S, Wisconsin-Milwaukee, 1976-83	62	Schuhmacher, John, G, Southern California, 78-85
82	Renfro, Mike, WR, Texas Christian, 1978-83	31	Schulters, Lance, S, Hofstra, 2002-04
25	Reynaud, Darius, RB/KR/PR, West Virginia, 2012-13	75	Schultz, Bill, G, Southern California, 1994
18	Reynolds, Josh, WR, Texas A&M, 2021	62	Schwenke, Brian, C, California, 2013-17
51	Reynolds, Robert, LB, Ohio State, 2004-06	78	Scott, DeQuincy, DE/DT, Southern Mississippi, 2006
17 80	Rhome, Jerry, QB, Tulsa, 1970	73	Scott, Jake, G, Idaho, 2008-11
85	Rice, Andy, DT, Texas Southern, 1967 Rice, Floyd, LB, Alcorn A&M, 1971-73	53	Seale, Eugene, LB, Lamar, 1987-92
72	Rice, George, DT, Louisiana State, 1966-70	21	Searcy, Da'Norris, S, North Carolina, 2015-17
56	Rice, Monty, LB, Georgia, 2021	24	Sensabaugh, Coty, CB, Clemson, 2012-15
7	Richardson, Bucky, QB, Texas A&M, 1992-94	37/45	Severson, Jeff, S, Cal State-Long Beach, 1973-74
24	Richardson, Mike, RB, Southern Methodist, 1969-71	19	Sharpe, Tajaé, WR, Massachusetts, 2016-19
83/81	Richardson, Rico, WR, Jackson State, 2014-15	59	Shaw, Tim, LB, Penn State, 2010-12
30	Rieves, Charles, LB, Houston, 1964	96	Sheppard, Malcolm, DT, Arkansas, 2010-11
37/28	Riggs, Cody, CB, Notre Dame, 2015-16	80	Shiancoe, Visanthe, TE, Morgan State, 2013
53	Riley, Avon, LB, UCLA, 1981-86	74	Shirkey, George, DT, Stephen F. Austin, 1960-61
46/35	Riley, Curtis, CB, Fresno State, 2015-17	37	Sidney, Dainon, CB, Alabama Birmingham, 1998-2002
21	Ringer, Javon, RB, Michigan State, 2009-12	51 98	Simerson, John, G, Purdue, 1960
16	Ritchey, James, QB, Stephen F. Austin, 1996	96 8/7	Simmons, Jeffery, DT, Mississippi State, 2019-21 Simms, Chris, QB, Texas, 2008, 2010
85	Roaches, Carl, KR, Texas A&M, 1980-84	96	Simon, Corey, DT, Florida State, 2007
46/80	Roan, Michael, TE, Wisconsin, 1995-99	45	Simon, John, RB, Louisiana Tech, 2002
50	Roberson, Derick, OLB, Sam Houston State, 2019-21	59	Simon, John, OLB, Ohio State, 2021
90	Roberson, James, DE, Florida State, 1996-98	71	Simonsen, Todd, T, South Dakota State, 1976
56	Roberts, Guy, LB, Maryland, 1972-75	36	Sims, LeShaun, CB, Southern Utah, 2016-19
68	Roberts, Tim, DT, Southern Mississippi, 1992-94	59	Sirmon, Peter, LB, Oregon, 2000-06
73 31	Robertson, Bob, T, Illinois, 1968 Robertson, Marcus, S, Iowa State, 1991-2000	90	Skaugstad, Daryle, DT, California-Berkeley, 1981-82
50/55	Robinson, Eddie, LB, Alabama State, 1992-95, 1998-2001	8	Skelton, John, QB, Fordham, 2013
18	Robinson, Paul, RB, Arizona, 1972-73	59	Skipper, Tuzar, OLB, Toledo, 2020
37	Robinson, Rafael, S, Wisconsin, 1996	38	Skrine, Buster, CB, Chattanooga, 2021
82	Roby, Courtney, WR, Indiana, 2005-06	10	Slack, Reggie, QB, Auburn, 1990-91
7	Roby, Reggie , P, Iowa, 1996-97	89/84	Slaughter, Webster, WR, San Diego State, 1992-94
34	Rodgers, Willie, RB, Kentucky State, 1972-75	41	Sledge, Leroy, RB, Bakersfield J.C., 1971
61	Rodriguez, Joel, C, Miami (Fla.), 2005	2	Sloman, Sam, K, Miami (Ohio), 2020
80	Rogers, Chester, WR, Grambling State, 2021	27	Small, Donovan, S, Minnesota*, 1987
21	Rolle, Samari, CB, Florida State, 1998-2004	18	Small, O.J., WR, Florida, 2005
55	Romano, Jim, C, Penn State, 1984-86	39 54	Smiley, Tom, RB, Lamar Tech, 1970
71	Roos, Michael, T, Eastern Washington, 2005-14	25	Smith, AI, LB, Utah State, 1987-96 Smith, Anthony, S, Syracuse, 2011
58	Rossovich, Tim, LB, Southern California, 1976	32	Smith, Antowain, RB, Houston, 2004
33/30	Rozier, Mike, RB, Nebraska, 1985-90	23	Smith, Bob, S, Miami (Ohio), 1968
87	Rucker, Conrad, TE, Southern, 1978-79	77	Smith, Bubba, DE, Michigan State, 1975-76
77	Rudolph, Council, DE, Kentucky State, 1972	32	Smith, Dave, RB, Ripon, 1960-64
69	Runyan, Jon, T, Michigan, 1996-99	87	Smith, Dave, WR, Indiana (Pa.), 1972
95	Rush, Anthony, DT, Alabama-Birmingham, 2021	20	Smith, D'Joun, CB, Florida Atlantic, 2016
55 06/05	Rushing, Marion, LB, Southern Illinois, 1968	99	Smith, Doug, DT, Auburn, 1985-92
86/85 55	Russell, Derek, WR, Arkansas, 1995-97	81	Smith, Jonnu, TE, Florida International, 2017-20
55	Ruud, Barrett, LB, Nebraska, 2011	54	Smith, Larry, LB, Kentucky*, 1987
	· · · · · · · · · · · · · · · · · · ·		

Smith, Robalire, DT. Michigan State, 2000-03, 2006 Smith, Rod, RB. Olio State, 2019 Smith, Sham, DT. South Carolina, 2011 Smith, Sham, DT. South Carolina, 2011 Smith, Sham, DT. South Carolina, 2011 Smith, Sham, DT. South Carolina, 1974 Smith, Tim, WR. Nebraska, 1980-86 Smith, Tye, CB. Towner, 2017-20 South, Carolina, 2017-20 South, Carolina, 2017-20 South, Carolina, 2017-20 South, St. State, 2012 South, Rich, DB. Accord State, 1979-8 Spears, Anthony, DE, Portland State, 1989 19 Spears, Anthony, DE, Portland State, 1989-19 Spears, Audin, S. Husbert Michigan, 2018-19 Spears, Anthony, DE, Portland State, 1989-19 Spears, State, 1989-19 Spears, Anthony, DE, Portland State, 1989-19 Spears, State, 1989-19 Spears, State, 1989-19 Spears, State, 1989-19 State, Sta				
Smith, Rod, RR, Chio State, 2019 Teleter, Mike, DE, Michigan, 1993-94 Teleter, Mike, DE, M	98/96	Smith, Robaire, DT, Michigan State, 2000-03, 2006	13	Taylor, Taywan, WR, Western Kentucky, 2017-18
1 Smith, Rusty, QB, Florida Alfandic, 2010-13 Smith, Shau, DT, South Carolina, 2011 Thomas, Shau, DT, South Carolina, 2011 Smith, Sid, C, Southern California, 1974 Softha, Brian, DT, NW, Oktobas, 1980-8 Smith, Twy, CB, Troxen, 2017-20 Sochia, Brian, DT, NW, Oktobas, 1980-8 Solomon, Scott, DE, Rice, 2012 Sovelas, Rich, DB, Alcon, State, 1975 Solomon, Scott, DE, Rice, 2012 Spanes, Authorn, UE, Potter State, 1989 Spanes, Authorn, UE, Nothern Melocal, 1989 State, Authorn, College, 1989 State, Authorn, UE, Totter State, 2017 Spanes, Authorn, UE, Totter State, 2017 State, Carol, College, 1989 State, Authorn, Authorn, 1989 Strong, Kevin, De, Totter, State, 1989 Strong, Kevin, De, Totter, 1989 Strong, Alex, Carol, Dr. Nathasia, 1987-88 Strong, Kevin, De, Totter, 1989 Strong, Alex, Carol, Dr. Nathasia, 1989-198 Strong, Kevin, De, Totter, 1989 Strong, Ale				
Smith, Shauin, DT South Carolina, 2011 Smith, Shauin, DT South Carolina, 2011 Smith, Tim, WR, Nebraska, 1980-86 Solonon, Soct, DE, Rice, 2012 Sochia, Brian, DT, N.W. Oklahoma, 1983-85 Solonon, Scott, DE, Rice, 2012 Sovells, Rich, DB, Alcom Slate, 1977 Sovells, Rich, DB, Alcom Slate, 1977 Sovells, Rich, DB, Alcom Slate, 1978 Sopera, Anthony, DE, Porland Slate, 1986 Speare, Anthony, DE, Porland Slate, 1986 Speare, San, LB, Main (Fal.), 2016 Speare, Cody, LB, North Teans, 2004-05 Spikes, Jack, RRM, Texas Christian, 1985 Spikes, Jack, RRM, Texas Christian, 1985 Spikes, Jack, RRM, Texas Christian, 1985 Stabler, Robert, LB, Wostern Michigan, 2011 Stabler, Robert, LB, Wostern Michigan, 2012 Stabler, Robert, LB, Wostern Michigan, 2018 Stabler, Alen, LG, Chillian, 1989-88 Statem, Josh, LB, South Dakota, 2008 Starles, Randy, DT, Mayland, 2004-07 Starles				•
77 Smith, Sid, C. Southern California, 1974 83 Smith, Tim, WR, Nebraska, 1980-86 57035 Smith, Tody, DE, Southern California, 1973-76 57035 Smith, Tody, DE, Southern California, 1973-76 570 Smith, Tody, DE, Southern California, 1973-76 571 Sharp, W. DE, Toward, 2017-20 572 Sparks, Atthony, DE, Potrada State, 1997 572 Sparks, Atthony, DE, Potrada State, 1998 573 Sparce, Judian, S., Huston-Filiston, 1980-81 574 Sparce, Sant, I.B., Miens, 1997-82 575 Sparce, Sant, I.B., Miens, 1997-83 576 Stafford, Dalmion, S. Nestroska, 2013-16 577 Stampan, Dennia, E.B., Ilmois, 1997-83 578 Stafford, Dalmion, S. Nestroska, 2013-16 579 Stafford, Dalmion, S. Nestroska, 2013-16 570 Stafford, Dalmion, S. Nestroska, 2013-16 571 Stafford, Dalmion, S. Nestroska, 2013-16 572 Stafford, Dalmion, S. Nestroska, 2013-16 573 Stafford, Dalmion, S. Nestroska, 2013-16 574 Stafford, Dalmion, S. Nestroska, 2013-16 575 Stafford, Dalmion, S. Nestroska, 2013-16 576 Stafford, Dalmion, S. Nestroska, 2013-16 577 Stafford, Dalmion, S. Nestroska, 2013-16 578 Stafford, Dalmion, S. Nestroska, 2013-16 579 Stafford, Dalmion, S. Nestroska, 2013-16 570 Stafford, Dalmion, S. Nestroska, 2013-16 577 Stampan, S. Dalmion, S. Nestroska, 2013-16 578 Stafford, Dalmion, S. Nestroska, 2013-16 579 Stafford, Dalmion, S. Nestroska, 2013-16 570 Stafford, Dalmion, S. Nestroska, 2013-17 571 Stafford, Dalmion, S. Nestroska, 2013-17 572 Stafford, Dalmion, S. Nestroska, 2013-18 573 Stafford, Dalmion, S. Nestroska, 2013-18 574 Stafford, Dalmion, S. Nestroska, 2013-18 575 Stemptick, Greep, C.B. Colorado State, 1978-82 576 Stemptick, Greep, C.B. Colorado State, 1978-85 577 Stafford, Dalmion, S. Nestroska, 2011-18 578 Stemptick, Greep, C.B. Colorado State, 1978-85 579 Stemptick, Greep, C.B. Colorado State, 2014-19 579 Stemptick, Greep, C.B. Colorado State, 2014-19 570 Stemptick, Greep, C.B. Colorado State, 2014-19 570 Stemptick, Greep, C.B. Colorado State, 2014-19 571 Stemptick, Greep, C.B. Colorado State, 2014-19 572 Stemptick, Greep, C.B. Co				
Samith, Tim, WR, Nebraska, 1980-86 Smith, Troy, CR, Southern California, 1973-76 Smith, Tye, CB, Towson, 2017-20 Smith, Tye, CB, CB, CB, CB, CB, CB, CB, CB, CB, CB				The state of the s
Smith, Tody, DE, Southern California, 1973-76 Solonia, Dr. N.W. Oklahoma, 1983-85 Solonia, Brian, DT, N.W. Oklahoma, 1983-85 74 Thomas, Juque, DE, Ciklahoma State, 2010-4 Thomas, State, De, Ciklahoma State, 2011-4 Thomas, State, De, Ciklahoma, State, 2011-4 Thomas, State, De, Ciklahoma, State, 2011-4 Thomas, State, D				
Sample S	83	Smith, Tim, WR, Nebraska, 1980-86	89	Thomas, Earl, WR/TE, Houston, 1976
Sample S	70/85	Smith, Tody, DE, Southern California, 1973-76	35	Thomas, Jemea, DB, Georgia Tech, 2014
Sochia, Brian, DT, N.W. Oklahoma, 1983-95 Solomon, Soott, DE, Rice, 2012 Sowells, Rich, DB, Alcom State, 1977 Sowells, Rich, DB, Alcom State, 1977 Sowells, Rich, DB, Alcom State, 1978 Sowells, Rich, DB, Alcom State, 1978 Sowels, Rich, CB, Wiss Wigning, 2013-14 Sowels, Rich, CB, Wiss Wigning, 2013-14 Sowels, Rich, CB, Wiss Wigning, 2013-14 Sowels, Rich, CB, Wiss Wigning, 2014-15 Sowels, Rich, CB, Wiss Wigning, 2014-15 Sowels, Rich, CB, Wiss Wigning, 2014-16 Solome, Robert, LB, Wissers Michigan, 2018 Statistic, All, CB, CB, CB, CB, CB, CB, CB, CB, CB, CB				
Solomon, Scott, DE, Rice, 2012 29 Sowells, Rich, DB, Acom State, 1977 5pain, Quinton, G, West Virginia, 2015-18 70 70 71 71 72 72 73 74 74 74 74 74 74 74				
Sowells, Rich, DB, Alcom State, 1977				
Spairs, Quinton, G, West Virginia, 2015-18 2 Sparses, Anthony, DE, Portland State, 1989 2 Sparses, Anthony, DE, Portland State, 1989 3 Sperces, Julian, S, Huston-Tillotson, 1960-61 5 Spencer, Cody, LB, North Toxas, 2004-05 5 Spencer, Cody, LB, North Toxas, 2004-05 5 Spencer, Cody, LB, North Toxas, 2004-05 5 Spliess, Jack, RBK. Texase Christian, 1965 5 Statings, Robert, LB, Vestern Michigan, 2018 5 Stafford, Dairoln, S, Nebraska, 2013-16 5 Stafford, Dairoln, S, Nebraska, 1984-91 5 Stevens, Craig, TE, California, 2008-15 5 Stepose, Justin, IB, Illinois, 2019-16 5 Stevens, Craig, TE, California, 2008-17		Solomon, Scott, DE, Rice, 2012		
Spears, Anthony, DE, Portland State, 1999	29	Sowells, Rich, DB, Alcorn State, 1977	16	Thomas, Sloan, WR, Texas, 2005
Spears, Anthony, DE, Portland State, 1999	60/67	Spain, Quinton, G. West Virginia, 2015-18	70	Thomas, Stan. T. Texas, 1993-95
24 Spence, Justina, S. Huston-Tilotson, 1960-61 55 Spence, Cente, G. San, Ita, Mismir (Fals.), 2016 60 Spencer, Corkis, G.C., Mississippi, 2013-14 51 Spencer, Corkis, G.C., Mississippi, 2013-14 52 Spilkes, Jack, R.B.Y. Texas Christian, 1965 53 Spencer, Corkis, G.C., Mississippi, 2013-14 53 Spilkes, Jack, R.B.Y. Texas Christian, 1965 54 Spilkes, Jack, R.B.Y. Texas Christian, 1965 55 Spencer, Corkis, G.C., Mississippi, 2013-14 56 Spencer, Corkis, G.P., Shahama, 1980-81 51 Stabler, Ken, C.B. Alabama, 1980-81 51 Stabler, K				
55 Spence, Sean, LB, Miami (Fla.), 2016 Spencer, Chris, GCV, Misssispip, 2013-14 Spencer, Cordy, LB, North Texas, 2004-05 Spillane, Robert, LB, Western Michigan, 2018 Spillane, Robert, LB, Western Michigan, 2018 Spillane, Robert, LB, Western Michigan, 2018 Stafford, Daimion, S. Nebraska, 2013-16 Stafford, Daimion, S. Nebraska, 2013-17 Stafford, Daimion, S. Nebraska, 2013-18 Stafford, Daimion, S. Nebras		• • •		
8 Spencer, Chris, G.C., Mississippi, 2013-14 5 Spikes, Jack, RBM, Texas Christian, 1965 5 Sporcer, Cody, LB, North Texas, 2004-05 5 Spikes, Jack, RBM, Texas Christian, 1965 5 Spikes, Jack, RBM, Texas Christian, 1965 5 Spikes, Jack, RBM, Texas Christian, 1965 5 Stafling, Robert, LB, Western Michigan, 2018 12 Stabler, Ken, OB, Alabama, 1980-81 13 Stabler, Ken, OB, Alabama, 1980-81 14 Stabler, Ken, OB, Alabama, 1980-81 15 Staflings, Dennis, LB, Illinois, 1997-90 5 Starper, Josh, LB, South Dakota, 2008 7 Stamer, Josh, LB, South Dakota, 2008 7 Stamer, Josh, LB, South Dakota, 2008 7 Starper, Josh, LB, South Dakota, 2008 7 Starper, Josh, LB, Chris, 1983 7 Steinfeld, Al, G.T. C.W, Post, 1983 7 Steinfeld, Al, G.T. C.W, Post, 1983 7 Steinrick, Greg, CB, Colorado State, 1975-62 8 Stenard, Mike, DT, Low Slate, 1979-63 8 Stevens, Craig, TE, Celifornia, 2008-15 8 Stevens, Craig, TE, Celifornia, 2008-16 8 Stocker, Luke, TE, Tennessee, 2017-18 9 Stifth, Carel, DT, Nebraska, 1967-69 9 Stope, New, K. South seriol 1962 9 Stope				
56 Spencer, Cody, LB, North Texas, 2004-05 25 Spillane, Robert, LB, Western Michigan, 2018 25 Spillane, Robert, LB, Western Michigan, 2018 27 Stafford, Daimion, S, Nebroska, 2013-16 28 Stafford, Daimion, S, Nebroska, 2013-16 29 Stallings, Dennis, LB, Illinois, 1994-99 20 Stafford, Daimion, S, Nebroska, 2013-16 27 Starks, Randy, DT, Maryland, 2004-07 28 Starks, Randy, DT, Maryland, 2004-07 29 Starks, Randy, DT, Maryland, 2004-07 20 Starks, Randy, DT, Maryland, 2004-07 20 Starks, Randy, DT, Maryland, 2004-07 21 Starks, Randy, DT, Maryland, 2004-07 22 Sternick, Greg, CB, Colorado State, 1975-82 23 Sternick, Greg, CB, Colorado State, 1975-82 24 Sternick, Greg, CB, Colorado State, 1975-82 25 Sternick, Greg, CB, Colorado State, 1975-82 26 Stewart, David, T, Mississippi State, 2005-13 27 Stewart, David, T, Mississippi State, 2005-13 28 Stewart, David, T, Mississippi State, 2005-13 28 Stewart, Bavart, Josh, WR, Chikhoma State, 2014 29 Stewart, Rayna, S/CB, Northern Arizona, 1996-97 29 Stem, Carl, Str., Callfornia, 2008-15 20 Stemer, Carl, Str., Callfornia, 2008-15 21 Stewart, Bavart, Josh, WR, Chikhoma State, 2014 21 Stone, Carl, Greg, CB, Colorado State, 1996-97 22 Stemer, Carl, Str., Callfornia, 2008-15 23 Stemer, Art. LB, Ball State, 1977-81 24 Strong, Kevin, DE, Texas-San Antonio, 2021 25 Stemer, Art. LB, Ball State, 1977-81 26 Stone, Donnie, RB, Arkansas, 1986 27 Strong, Kevin, DE, Texas-San Antonio, 2021 28 Stemer, Reh, LB, Holmon, 1995 29 Sucj., Bob, S, Michigan State, 1982 20 Sucj., Bob, S, Michigan State, 1982 21 Sucj., Bob, S, Michigan State, 1982 22 Sucj., Bob, S, Michigan State, 1982 23 Supernaw, Phillip, TE, Ouachita Baptist, 2015-17 24 Suttown, Mark, DE, Texas-San Antonio, 2021 24 Sarog, Sayer, PKR, LB, Holmon, 1995 25 Sternick, Steva, PK, Netul Arginiari, 1997 26 Surge, Walt, T, Missassippi State, 1982 27 Swaltand, Dick, G, Notre Dame, 1988 28 Superick, Steva, Pk, Netul Carolinia, 2015-17 28 Suttown, Mark, DE, Texas-San Antonio, 2021 29 Swaltand, Dick, G, Notre Dame, 1988 20 Superick, Steva, Pk, Netul A				Thompson, Lamont, S, Washington State, 2003-06
32 Spikes, Jack, RB/K, Texas Christian, 1965 42 Spillane, Robert, Lik, Western Michigan, 2018 43 Spillane, Robert, Lik, Western Michigan, 2018 43 Stabler, Ken, QB, Alabama, 1980-81 45 Stabler, Ken, QB, Alabama, 1980-81 57 Stamer, Josh, LB, South Dakota, 2008 57 Stamer, Josh, LB, South Dakota, 2008 57 Stamer, Josh, LB, South Dakota, 2008 58 Stay, Randy, DT, Mayland, 2004-07 59 Starks, Randy, DT, Mayland, 2004-07 59 Steinfeld, Al, GT, CW, Post, 1983 50 Steinreld, Al, GT, CW, Post, 1983 51 Steinreld, Al, GT, CW, Post, 1983 51 Steinreld, Al, GT, CW, Post, 1983 52 Steinreld, Al, GT, CW, Post, 1983 53 Stepnoski, Mark, C, Pitsburgh, 1985-85 53 Stepnoski, Mark, C, Pitsburgh, 1985-85 54 Stevent, Josh, WP, Oktahoma State, 2014 55 Stevent, Mark, C, Pitsburgh, 1985-85 55 Stepnoski, Mark, C, Pitsburgh, 1985-86 56 Stoter, Rich, LB, Houston, 1986 57 Steinreld, Al, CR, CW, Post, 1980 58 Stocker, Luke, TE, Tannessee, 2017-18 59 Stevent, Josh, LB, South Carolina, 2014-19 50 Stern, Abruh, DE, Texas Southern, 1985 50 Storpo, Forn, T, Tulsa, 1970 50 Storpo, Donine, RB, Kransas, 1986 51 Storpo, Donine, RB, Kransas, 1986 52 Storpo, Nark, Ost, Donine, RB, Arkansas, 1986 53 Stoter, Rich, LB, Houston, 1986 53 Storpo, Nark, C, Pitsburgh, 1987-88 54 Stocker, Luke, TE, Tennessee, 2017-18 55 Storpo, Nark, South Carolina, 2014-19 55 Storpo, Ryan, K, South Carolina, 2019-21 57 Swalland, Bob, G, Kentucky, 1980-87 57 Swalland, Mort, P, Cana, 1983 58 Superick, Steve, P, West Wigning, 1987-88 59 Superick, Steve, P, West Wigning, 1987-89 50 Suton, Micka, DE, Louisana Splats, 2015-17 51 Tallamini, Bob, G, Kentucky, 1980-87 51 Tallamini, Bo	60	Spencer, Chris, G/C, Mississippi, 2013-14	84	Thompson, Taylor, TE, Southern Methodist, 2012-14
32 Spikes, Jack, RB/K, Texas Christian, 1965 42 Spillane, Robert, Lik, Western Michigan, 2018 43 Spillane, Robert, Lik, Western Michigan, 2018 44 Spillane, Robert, Lik, Western Michigan, 2018 51 Stabler, Ken, OB, Alabama, 1980-81 51 Stabler, Ken, OB, Alabama, 1980-81 51 Stabler, Sen, OB, Alabama, 1980-81 51 Stallings, Dennis, LB, Illinois, 1997-80 51 Starker, Josh, LB, South Dakota, 2008 51 Starker, Josh, LB, South Dakota, 2008 51 Starker, Sandy, DT, Mayland, 2004-07 52 Staples, Justin, LB, Illinois, 1997-80 53 Staples, Justin, LB, Illinois, 1978-82 54 Stemick, Greg, CB, Colorado State, 1979-52 55 Stepnoski, Mark, C, Pitsburgh, 1998-84 56 Stepnoski, Mark, C, Pitsburgh, 1998-84 57 Stemick, Greg, CB, Colorado State, 1979-65 58 Stepnoski, Mark, C, Pitsburgh, 1998-84 58 Stepnoski, Mark, C, Pitsburgh, 1998-84 58 Stewart, Josh, WR, Oktahoma State, 2014 58 Stewart, Rayna, SCR, Sol, Nother Alabama, 1998-97 58 Stingliy, Byron, T, Louisville, 2011-14 58 Stine, Aaron, G, James Madison, 2018-19 59 Stifth, Carel, DT, Nebraska, 1966 50 Stoter, Rich, LB, Houston, 1968 51 Stope, Donnie, RB, Kanassa, 1966 51 Stope, Donnie, RB, Kanassa, 1966 52 Store, Luke, TE, Tennessee, 2017-18 53 Stope, Donnie, RB, Kanassa, 1966 53 Stope, Donnie, RB, Kanassa, 1966 53 Stoter, Rich, LB, Houston, 1968 54 Stocker, Luke, TE, Tennessee, 1984 55 Stope, Nark, S, Chul carolina, 2014-19 54 Succip, Ryan, K, South Carolina, 2014-19 55 Stope, Ryan, K, South Carolina, 2014-19 55 Stope, Ryan, K, South Carolina, 2014-19 55 Stope, Ryan, K, South Carolina, 2019-21 57 Swatland, Dick, G, Notre Dame, 1968 57 Syatland, Meth, P. California-Lubreran, 1991-193 58 Stoper, Ryan, South Carolina, 2014-19 59 Sutton, Micko, DE, Louislana Spatis, 2015-17 50 Sutton, Mickoy, S, Auburn, 1966 50 Sutton, Mickoy, S, Auburn, 1966 51 Talamini, Bob, G, Kentucky, 1980-87 51 Talamini, Bob, G,	56	Spencer, Cody, LB, North Texas, 2004-05	51	Thompson, Ted, LB, Southern Methodist, 1975-84
42 Spillane, Robert, L.B., Western Michigan, 2018 12 Stabler, Ken, Q.B., Albabama, 1980-81 39/24 Stafford, Daimion, S, Nebraska, 2013-16 9 Stallings, Dennis, L.B., Billinois, 1997-98 57 Staples, Justin, L.B., Billinois, 2970-41 90 Starks, Randy, DT, Maryland, 2004-07 91 Starick, Jagon, C.W., Post, 1980-3 70 Steinkuhler, Dean, G.T., Nebraska, 1984-91 71 Sternick, Greg, Q.B., Colorado State, 1975-82 72 Sternick, Greg, Q.B., Clorizado State, 1975-82 73 Stepnoski, Mark, C. Pittsburgh, 1995-98 74 Stevart, Josh, W.R., Oldahoma State, 2005-13 75 Steyens, Craig, T.E., California, 2008-15 76 Stevart, Bayns, S.C., Robert, P.B., 1980-97 78 Sternick, Greg, Q.B., Caller, 1980-97 81 Stevart, Caller, C.B., Caller, 1980-97 81 Stevart, Caller, C.	32	•	50	
39/24 Stafford, Dalmion, S, Nebraska, 2013-16 59 Stafflings, Dennis, LB, Illinois, 1997-89 51 Stafflings, Dennis, LB, Illinois, 1997-89 51 Staples, Justin, LB, Illinois, 2014-16 52 Starper, Josh, LB, South Dakota, 2008 57 Stamer, Josh, LB, South Dakota, 2008 57 Stamer, Josh, LB, South Dakota, 2008 57 Staples, Justin, LB, Illinois, 2014-16 50 Stafk, Randy, DT, Ilmayrland, 2004-07 59 Steinfeld, AI, OT, C.W. Post, 1983 51 Steinfeld, AI, OT, C.W. Post, 1983 52 Stemrick, Greg, CB, Colorado State, 1975-82 53 Stepnoski, Mark, C, Pittsburgh, 1995-98 53 Stepnoski, Mark, C, Pittsburgh, 1995-98 54 Stewart, David, T, Mississippi State, 2005-13 51 Stewart, Josh, WR, C. Edifornia, 2008-15 53 Stewart, Josh, WR, C. Edifornia, 2008-15 54 Stewart, Josh, WR, C. Louisville, 2011-14 55 Stewart, Josh, WR, C. Louisville, 2011-14 56 Stewart, Josh, WR, C. Louisville, 2011-14 57 Stift, Carel, DT, Nebraska, 1967-69 58 Stocker, Luke, TE, Tennessee, 2017-18 58 Stocker, Luke, TE, Tennessee, 2017-18 59 Stopen, Herry, T. Tuils, 1970 50 Store, Donnie, RB, Arkansas, 1966 51 Store, Donnie, RB, Arkansas, 1966 51 Store, Donnie, RB, Arkansas, 1966 51 Store, Donnie, RB, Arkansas, 1966 52 Storen, Meyn, DE, Tennessee, 1984 53 Stocker, Luke, TE, Tennessee, 2017-18 54 Strong, Jasper, WR, Illinois, 1995 55 Strong, Kevin, DE, Texas-SanAnionio, 2021 56 Strong, Kevin, DE, Texas-SanAnionio, 2021 57 Swill, AWR, C. Bo, S. Michigan State, 1982 58 Studdard, Les, C. Texas, 1983 59 Superiow, Phillip, TE, Ouachiat Baptist, 2015-17 50 Sulfivan, Ment, P. C. Louisiana State, 1995 51 Swill, W. Mich, DE, Louisiana State, 1995 52 Surgnaw, Phillip, TE, Ouachiat Baptist, 2015-17 53 Sulfivan, Roeft, P. E. Texas, 2020-21 54 Swatland, Dick, G, Notre Dame, 1968 55 Steve, P. West Virginia, 1987 59 Superiow, Phillip, TE, Ouachiat Baptist, 2015-17 50 Sulfivan, Roeft, P. C. Louisiana State, 1995 51 Tallin, W. Mich, DE, Louisiana State, 1995 52 Strong, Alex, DB, Monmouth, 2015-17 53				
187		•		
59 Stallings, Dennis, LB, Illinois, 1997-98 77 Stamer, Josh, LB, South Dakota, 2008 78 Staples, Justin, LB, Illinois, 2014-16 90 Starks, Randy, DT, Maryland, 2004-07 78 Steinfield, AI, G/T, C.W. Post, 1983 78 Steinfield, AI, G/T, C.W. Post, 1983 79 Steinkuhler, Dean, G/T, Nebraska, 1984-91 70 Steinkuhler, Dean, G/T, Nebraska, 1984-91 71 Stemrick, Greg, CB, Colorado State, 1975-82 72 Stemrick, Greg, CB, Colorado State, 1975-82 73 Stepnoski, Mark, C, Pittsburgh, 1995-98 74 Stewart, David, T, Mississippi State, 2005-13 75 Stewart, Josh, WR, C, Edifornia, 2008-15 76 Stewart, Josh, WR, C, Louiswille, 2011-14 78 Stewart, Josh, WR, C, Louiswille, 2011-14 78 Stewart, Josh, WR, C, Louiswille, 2011-14 79 Stith, Carel, DT, Nebraska, 1967-69 79 Stoop, Terry, T, Tiuska, 1970 70 Stith, Carel, DT, Nebraska, 1967-69 70 Stoker, Luke, TE, Tennessee, 2017-18 70 Store, Donnie, RB, Arkansas, 1966 71 Store, Store, Donnie, RB, Arkansas, 1966 72 Store, Store, P, West Virginia, 1987 73 Sullivan, Kent, P, C, Tennessee, 1984 74 Strong, Jasper, WR, Illinois, 1995 75 Strong, Kevin, DE, Tennessee, 1984 76 Store, Bob, S, Michigna State, 1992 77 Sullivan, Mike, DE, Louisiana State, 1993 78 Superick, Steve, P, West Virginia, 2014-19 79 Surdor, Mike, DE, Louisiana State, 1993 70 Sulton, Mike, DE, Louisiana State, 1993 71 Sullivan, Kent, P, Caliornia-Luherian, 1991, 1993 78 Superick, Steve, P, West Virginia, 2014-19 79 Surdor, Mike, DE, Louisiana State, 1996 70 Sulton, Mike, DE, Louisiana State, 1996 71 Talamini, Bob, G, Kentucky, 1960-67 72 Saylor, Altie, B, Unish State, 1996 73 Talyor, Altie, RB, Ulah State, 1996 74 Talamini, Bob, G, Kentucky, 1960-67 75 Talamini, Bob, G, Kentucky, 1960-67 76 Talamini, Bob, G, Kentucky, 1960-67 77 Talamini, Bob, G, Kentucky, 1960-67				The state of the s
75		Stafford, Daimion, S, Nebraska, 2013-16		Thurman, Andrae, WR, Southern Oregon, 2005
75 Stamer, Josh, LB, South Dakota, 2008 75 Staples, Justin, LB, Illinois, 2014-16 90 Starks, Randy, DT, Maryland, 2004-07 91 Starks, Randy, DT, Maryland, 2004-07 92 Steinkuhler, Dean, GT, Nebraska, 1984-91 93 Steinkuhler, Dean, GT, Nebraska, 1984-91 94 Toloin, Charles, RB, Nu Louisiana, 1960-66 95 Steinkuhler, Dean, GT, Nebraska, 1984-91 95 Steopnoski, Mark, C, Pitsburgh, 1995-98 95 Stevens, Craig, TE, California, 2008-15 96 Stewart, Layosh, WR, Oklahoma State, 2014 97 Stewart, David, T, Mississippi State, 2005-13 98 Stocker, Luke, TE, Leanessee, 2017-18 99 Stoepel, Terry, T, Tulsa, 1970 90 Stotter, Rich, LB, Houston, 1968 91 Stotter, Rich, LB, Houston, 1968 92 Stotter, Rich, LB, Houston, 1968 93 Stotter, Rich, LB, Houston, 1968 94 Stotter, Rich, LB, Houston, 1968 95 Storong, Aseyrin, DE, Texas-San Antonio, 2021 96 Storong, Aseyrin, DE, Texas-San Antonio, 2021 97 Sutlivan, Wark, DE, Tennessee, 1994 98 Stocker, Luke, TE, Reimessee, 2017-18 99 Storong, Mevin, DE, Texas-San Antonio, 2021 97 Strong, Aseyrin, PW, Illinois, 1997 98 Studaway, Mark, DE, Tennessee, 1994 99 Sucup, Walt, T, Mississippi State, 1962-71 91 Sullivan, Kent, P, California, 2016-19 91 Sullivan, Kent, P, California, 2016-19 91 Swatland, Dick, G, Notre Dame, 1968 91 Swatland, Dick, G, Notre Dame, 1968 91 Swatland, Dick, G, Notre Dame, 1968 91 Talamini, Bob, G, Kentucky, 1960-67 91 Tannen, Mike, SP, Leousiana State, 1998 91 Talamini, Bob, G, Kentucky, 1960-67 91 Tannen, Mike, DE, Lousiana State, 1998 91 Talamini, Bob, G, Kentucky, 1960-67 91 Tannen, Mike, DE, Lousiana State, 1998 91 Talamini, Bob, G, Kentucky, 1960-67 91 Tannen, Mike, DE, Lousiana State, 1998 91 Talamini, Bob, G, Kentucky, 1960-67 91 Tannen, Mike, DE, Lousiana State, 1998 91 Talamini, Bob, G, Kentucky, 1960-67 91 Tannen, Mike, DE, Lousiana State, 1998 91 Talamini, Bob, G, Kentucky, 1960-67 91 Tannen, Mike, DE, Lousiana State, 1998 91 Talamini, Bob, G, Kentucky, 1960-67 91 Tannen, Mike, DE, Lousiana State, 1998 91 Talamini, Bob, G, Kentucky, 1960-67 91 Tannen, Mike, DE, Lousiana St	59	Stallings, Dennis, LB, Illinois, 1997-98	58	Thweatt, Byron, LB, Virginia, 2001
Staples, Justin, LB, Illinois, 2014-16		Stamer, Josh, LB, South Dakota, 2008	78	Tilleman, Mike, DT, Montana, 1971-72
Starks, Randy, DT, Maryland, 2004-07				
Steinfeld, Al, GT, C.W. Post, 1983 70 Steinkulher, Dean, GT, Nebraska, 1984-91 72 73 74 74 75 75 75 75 75 75				
To Steinkuhler, Dean, G/T, Nebraska, 1984-91 42 Tolbert, Jim, CB, Lincoln, 1972 72 73 74 74 74 74 74 74 74				
27				
Stensrud, Milke, D.T, lowa State, 1979-85 Steyonski, Mark, C, Pittsburgh, 1995-98 Stevens, Craig, TE. California, 2008-15 Stewart, Josh, WR. Oklahoma State, 2014 Stewart, Josh, WR. Oklahoma State, 2014 Stewart, Rayna, S/CB, Northern Arizona, 1996-97 Stith, Carel, D.T, Louisville, 2011-14 Stinnie, Aaron, G, James Madison, 2018-19 Stocker, Luke, TE, Tennessee, 2017-18 Stocker, Luke, TE, Tennessee, 2017-18 Stone, Donnie, RB, Arkansas, 1966 Stocker, Luke, TE, Tennessee, 2017-18 Stone, Donnie, RB, Arkansas, 1966 Store, Donnie, RB, Arkansas, 1966 Storen, Jonnie, RB, Brass, Asm, 1995 Strahan, Arthur, DE, Texas Southern, 1965 Storen, Jonnie, RB, Arkansas, 1966 Storen, Jonnie, RB, Jonnie, Jonnie, RB, Jonnie, Jonnie	70	Steinkuhler, Dean, G/T, Nebraska, 1984-91	42	Tolbert, Jim, CB, Lincoln, 1972
Stensrud, Milke, D.T, lowa State, 1979-85 Steyonski, Mark, C, Pittsburgh, 1995-98 Stevens, Craig, TE. California, 2008-15 Stewart, Josh, WR. Oklahoma State, 2014 Stewart, Josh, WR. Oklahoma State, 2014 Stewart, Rayna, S/CB, Northern Arizona, 1996-97 Stith, Carel, D.T, Louisville, 2011-14 Stinnie, Aaron, G, James Madison, 2018-19 Stocker, Luke, TE, Tennessee, 2017-18 Stocker, Luke, TE, Tennessee, 2017-18 Stone, Donnie, RB, Arkansas, 1966 Stocker, Luke, TE, Tennessee, 2017-18 Stone, Donnie, RB, Arkansas, 1966 Store, Donnie, RB, Arkansas, 1966 Storen, Jonnie, RB, Brass, Asm, 1995 Strahan, Arthur, DE, Texas Southern, 1965 Storen, Jonnie, RB, Arkansas, 1966 Storen, Jonnie, RB, Jonnie, Jonnie, RB, Jonnie, Jonnie	27	Stemrick, Greg. CB. Colorado State, 1975-82	11	Tolliver, Billy Joe, QB, Texas Tech, 1994
Stepnoski, Mark, C, Pitsburgh, 1995-98 88 Stevens, Craig, TE, California, 2008-15 76 Stewart, David, T, Mississippi State, 2005-13 77 Tanneyl, Alex, Del. David, T, Mississippi State, 2014 78 78 78 78 78 78 78 7				
Stevens, Craig, TE, California, 2008-15 8 Townsend, Johnny, P. Florida, 2021 1 1 1 1 1 1 1 1 1				
Stewart, David, T. Mississippi State, 2005-13		• • • • • • • • • • • • • • • • • • •		
Stewart, Josh, WR, Oklahoma State, 2014 79		, , , , , , , , , , , , , , , , , , , ,		
26	76	Stewart, David, T, Mississippi State, 2005-13	47	Trammell, Allen, S, Florida, 1966
26	81	Stewart, Josh, WR, Oklahoma State, 2014	79	Trask, Orville, DT. Rice, 1960-61
68 Stingly, Byron, T, Louisville, 2011-14 79 Tretola, Sebastian, G, Arkansas, 2016 61 Stinne, Aaron, G, James Madison, 2018-19 86/84 Troupe, Ben, TE, Florida, 2004-07 70 Stith, Carel, DT, Nebraska, 1967-69 10 Troupe, Ben, TE, Florida, 2004-07 70 Stith, Carel, DT, Nebraska, 1967-69 10 Troupe, Ben, TE, Florida, 2004-07 88 Stocker, Luke, TE, Tennessee, 2017-78 98 Tullidi, DD, Troy State, 1981-84 85 Stotne, Donnie, RB, Arkansas, 1966 55 Tulloch, Stephen, LB, N.C. State, 2006-10 74 Strong, Asper, WR, Illinois, 1995 95 Turner, Rob, C/G, New Mexico, 2013 74 Strong, Asper, WR, Illinois, 1995 59 Turner, Rob, C/G, New Mexico, 2013 86 Stotder, G., Brigham Young, 1987-88 50 Turner, Rob, C/G, New Mexico, 2013 87 Studdard, Les, C., Texas, 1983 56 Turner, Rob, C/G, New Mexico, 2013 88 Studava, Les, C., Fensinessee, 1984 56 Urban, Brent, DE, Virginia, 2019 80 Studava, Les, C., Fensinessee, 1984 56 Urban, Brent, DE, Virginia, 2019 81 Suugs, Walt, T., Mississippi St			41	
61 Stinnif, Aaron, G. James Madison, 2018-19 70 Stith, Carel, DT, Nebraska, 1967-69 88 Stocker, Luke, TE, Tennessee, 2017-18 89 Stoepel, Terry, T. Tulsa, 1970 68 Stone, Donnie, RB, Arkansas, 1966 68 Stotter, Rich, LB, Houston, 1968 74 Strahan, Arthur, DE, Texas Southern, 1965 53/56 Stringer, Art, LB, Ball State, 1977-81 87 Strong, Kevin, DE, Texas-San Antonio, 2021 68/76/75 Stroth, Vince, G, Brigham Young, 1987-88 88 Studaway, Mark, DE, Tennessee, 1984 89 Sugerick, Steve, P, West Virginia*, 1997 778 Sullivan, Kent, P, California-Lutheran, 1991, 1993 80 Superraw, Phillip, TE, Ouachita Bapits, 2015-17 80 Sutton, Mike, DE, Louisiana State, 1998 81 Supernaw, Phillip, TE, Cuachita Bapits, 2015-17 82 Sutton, Mike, DE, Louisiana State, 1998 83 Supernaw, Phillip, TE, Cuachita Bapits, 2015-17 84 Swatland, Dick, G, Notre Dame, 1968 85 Swatland, Dick, G, Notre Dame, 1968 86 Sutdon, Mike, DE, Louisiana State, 1998 87 Swaim, Geoff, TE, Texas, 2020-21 80 Tasker, Steve, WR, Northwestern, 1985-86 87 Taylor, Lionel, WR, New Mexico Highlands, 1967-68 86 Stoter, Live, TE, Tennessee, 2017 87 Taylor, Lionel, Northwestern, 1985-86 88 Studaway, Mark, DE, Texas-Sudaway, Mark, DE, Texas A&M, 2019-21 89 Supernaw, Phillip, TE, Ouachita Bapits, 2015-17 80 Sutton, Mike, DE, Louisiana State, 1998 80 Supernaw, Phillip, TE, Cuachita Bapits, 2015-17 80 Sutton, Mike, DE, Louisiana State, 1998 81 Swatland, Dick, G, Notre Dame, 1968 81 Studaway, Mark, DE, Texas, 2020-21 81 Talamini, Bob, G, Kentucky, 1960-67 82 Taylor, Altie, RB, Ulah State, 1997 83 Tart, Teair, DT, Florida International, 2020-21 84 Taylor, Lionel, WR, New Mexico Highlands, 1967-68 85 Taylor, Lionel, WR, New Mexico Highlands, 1967-68 86 Stotter, RB, Texas, 1968-70 87 Taylor, Lionel, WR, New Mexico Highlands, 1967-68				
To				
Stocker, Luke, TE, Tennessee, 2017-18 98 Tuatagaloa, Natu, DT/DE, California, 1995 35 35 35 35 35 35 35				• • • • • •
Stoepe, Terry, T, Tulsa, 1970 20	70	Stith, Carel, DT, Nebraska, 1967-69	10	Trull, Don, QB, Baylor, 1964-69
Stoepe, Terry, T, Tulsa, 1970 20	88	Stocker, Luke, TE, Tennessee, 2017-18	98	Tuatagaloa, Natu, DT/DE, California, 1995
Stone, Donnie, RB, Arkansas, 1966 Stotter, Rich, LB, Houston, 1968 Stotter, Rich, LB, Houston, 1968 Strangar, Arthur, DE, Texas Southern, 1965 Strong, Jasper, WR, Illinois, 1995 Strong, Jasper, WR, Illinois, 1995 Strong, Jasper, WR, Illinois, 1995 Strong, Mevin, DE, Texas-San Antonio, 2021 Strong, Kevin, DE, Texas-San Antonio, 2021 Studaway, Mark, DE, Tennessee, 1984 Studaway, Mark, DE, Tennessee, 1984 Sutudard, Les, C. Texas, 1983 Studaway, Mark, DE, Tennessee, 1984 Succop, Ryan, K, South Carolina, 2014-19 Succop, Ryan, K, South Carolina, 2014-19 Suggs, Walt, T, Mississippi State, 1962 24 Vaccaro, Kenny, S, Texas, 2018-20 Valentine, Ira, RB, Texas A&M, 1987 Vanden Bosch, Kyle, DE, Nebraska, 2005-09 Vanden Bosch, Kyle,				
8		• • •		
74 Strahan, Arthur, DE, Texas Southern, 1965 59 Turner, Rob, C/G, New Mexico, 2013 53/56 Stringer, Art, LB, Ball State, 1977-81 86 Turzilli, Andrew, WR, Rutgers, 2015 97 Strong, Jasper, WR, Illinois, 1995 5 98 Stroth, Vince, G, Brigham Young, 1987-88 56 Underwood, Olen, LB, Texas, 1966-70 80 Studdavay, Mark, DE, Tennessee, 1984 56 Urban, Brent, DE, Virginia, 2019 81 Studdavay, Mark, DE, Tennessee, 1984 56 Urban, Brent, DE, Virginia, 2019 82 Sturd, Jerry, C, Illinois, 1971 40 Succop, Ryan, K, South Carolina, 2014-19 24 Vaccaro, Kenny, S, Texas, 2018-20 83 Suger, Walt, T, Mississippi State, 1962-71 45 Valentine, Ira, RB, Texas A&M, 1987 7/8 Sullivan, Kent, P, California-Lutheran, 1991, 1993 93 Vanden Bosch, Kyle, DE, Nebraska, 2005-09 89 Superick, Steve, P, West Virginia*, 1987 73 Vanden Bosch, Kyle, DE, Nebraska, 2005-09 40 Sutton, Mikey, DE, Louisiana State, 1998 61 Velasco, Fernando, C/G, Georgia, 2009-12 80 Verlus, LT, Stanford, 2014 88 Verhulst, Chris, TE, Chico State, 1988-89 <td></td> <td></td> <td></td> <td></td>				
Stringer, Art. LB. Ball State, 1977-81 86 Turzilli, Andrew, WR, Rutgers, 2015				
4 Strong, Jasper, WR, Illinois, 1995 97 Strong, Kevin, DE, Texas-San Antonio, 2021 868/7675 Stroth, Vince, G, Brigham Young, 1987-88 98 Studaway, Mark, DE, Tennessee, 1984 68 Studadard, Les, C, Texas, 1983 62 Sturm, Jerry, C, Illinois, 1971 84 Sucop, Ryan, K, South Carolina, 2014-19 22 Suci, Bob, S, Michigan State, 1962-71 76 Suggs, Walt, T, Mississippi State, 1962-71 778 Sullivan, Kent, P, California-Lutheran, 1991, 1993 8 Superick, Steve, P, West Virginia*, 1987 93 Suterick, Steve, P, West Virginia*, 1987 94 Sutton, Mike, DE, Louisiana State, 1998 95 Sutton, Mike, DE, Louisiana State, 1998 96 Vealsco, Fernando, C/G, Georgia, 2009-12 97 Vealsey, Craig, DT/DE, Houston, 1992-93, 1995 97 Swaim, Geoff, TE, Texas, 2020-21 98 Swatland, Dick, G, Notre Dame, 1968 99 Viltz, Theo, CB, Southern California, 1966 97 Vogel, Paul, LB, South Carolina, 1977 98 Tart, Teair, DT, Florida International, 2020-21 99 Tart, Teair, DT, Florida International, 2020-21 90 Tasker, Steve, WR, Northwestern, 1985-86 91 Tatum, Jack, DB, Ohio State, 1980 92 Waddell, Michael, CB, North Carolina, 2004-06 96 Waddell, Michael, CB, North Carolina, 2004-06 97 Taylor, Llonel, WR, New Mexico Highlands, 1967-68 98 Underwood, Olen, LB, Texas, 1966-70 Urban, Brent, DE, Virginia, 2019 94 Vaccaro, Kenny, S, Texas, 2018-20 Valentine, Ira, RB, Texas, 2018-20 Valentine, Ira, RB, Texas A&M, 1987 93 Vanden Bosch, Kyle, DE, Nebraska, 2005-09 94 Vanden Bosch, Kyle, DE, Nebraska, 2005-09 95 Veale, Demetrin, DT, Floriaska, 2005-09 97 Veale, Demetrin, DT, Floriaska, 2005-09 98 Vanden Bosch, Kyle, DE, Nebraska, 2005-09 99 Veale, Demetrin, DT, Floriaska, 2005-09 99 Veale, Demetrin, DT, Floriaska, 2005-09 90 Veale, Billy, QB, Fresno State, 2000-06 96 Vogel, Paul, LB, South Carolina, 1977 97 Volek, Billy, QB, Fresno State, 2000-06 98 Valden, Erik, OLB, Middle Tennessee State, 2017		Strahan, Arthur, DE, Texas Southern, 1965		
97 Strong, Kevin, DE, Texas-San Antonio, 2021 68/76/75 Stroth, Vince, G, Brigham Young, 1937-88 98 Studaway, Mark, DE, Tennessee, 1984 68 Studdard, Les, C, Texas, 1983 62 Sturn, Jerry, C, Illinois, 1971 84 Succop, Ryan, K, South Carolina, 2014-19 22 Suci, Bob, S, Michigan State, 1962 76 Suggs, Walt, T, Mississippi State, 1962-71 7/8 Sullivan, Kent, P, California-Lutheran, 1991, 1993 8 Superick, Steve, P, West Virginia*, 1987 93 Superiaw, Phillip, TE, Ouachita Baptist, 2015-17 94 Sutton, Mike, DE, Louisiana State, 1998 95 Sutton, Mike, DE, Louisiana State, 1998 96 Swatland, Dick, G, Notre Dame, 1968 97 Talamini, Bob, G, Kentucky, 1960-67 17 Tannehill, Ryan, QB, Texas A&M, 2019-21 17 Tanney, Alex, QB, Monmouth, 2015-17 18 Tasker, Steve, WR, Northwestern, 1985-86 18 Tatum, Jack, DB, Ohio State, 1980 19 Wade, Bobby, WR, Arizona, 2005-06 19 Wade, Bobby, WR, Arizona, 2005-06 19 Wade, Bobby, WR, Arizona, 2005-06 19 Wade, Cameron, OLB, Penn State, 2017 10 Taylor, Altie, RB, Utah State, 1976 10 Taylor, Altie, RB, Utah State, 1976 10 Taylor, Lionel, WR, New Mexico Highlands, 1967-68 10 Taylor, Lionel, WR, New Mexico Highlands, 1967-68 10 Taylor, Lionel, WR, New Mexico Highlands, 1967-68 11 Taylor, Lionel, WR, New Mexico Highlands, 1967-68 12 Taylor, Lionel, WR, New Mexico Highlands, 1967-68	53/56	Stringer, Art, LB, Ball State, 1977-81	86	Turzilli, Andrew, WR, Rutgers, 2015
97 Strong, Kevin, DE, Texas-San Antonio, 2021 68/76/75 Stroth, Vince, G, Brigham Young, 1937-88 98 Studaway, Mark, DE, Tennessee, 1984 68 Studdard, Les, C, Texas, 1983 62 Sturn, Jerry, C, Illinois, 1971 84 Succop, Ryan, K, South Carolina, 2014-19 22 Suci, Bob, S, Michigan State, 1962 76 Suggs, Walt, T, Mississippi State, 1962-71 7/8 Sullivan, Kent, P, California-Lutheran, 1991, 1993 8 Superick, Steve, P, West Virginia*, 1987 93 Superiaw, Phillip, TE, Ouachita Baptist, 2015-17 94 Sutton, Mike, DE, Louisiana State, 1998 95 Sutton, Mike, DE, Louisiana State, 1998 96 Swatland, Dick, G, Notre Dame, 1968 97 Talamini, Bob, G, Kentucky, 1960-67 17 Tannehill, Ryan, QB, Texas A&M, 2019-21 17 Tanney, Alex, QB, Monmouth, 2015-17 18 Tasker, Steve, WR, Northwestern, 1985-86 18 Tatum, Jack, DB, Ohio State, 1980 19 Wade, Bobby, WR, Arizona, 2005-06 19 Wade, Bobby, WR, Arizona, 2005-06 19 Wade, Bobby, WR, Arizona, 2005-06 19 Wade, Cameron, OLB, Penn State, 2017 10 Taylor, Altie, RB, Utah State, 1976 10 Taylor, Altie, RB, Utah State, 1976 10 Taylor, Lionel, WR, New Mexico Highlands, 1967-68 10 Taylor, Lionel, WR, New Mexico Highlands, 1967-68 10 Taylor, Lionel, WR, New Mexico Highlands, 1967-68 11 Taylor, Lionel, WR, New Mexico Highlands, 1967-68 12 Taylor, Lionel, WR, New Mexico Highlands, 1967-68	4	Strong, Jasper, WR, Illinois, 1995		
68/76/75 Stroth, Vince, G, Brigham Young, 1987-88 98 Studdaway, Mark, DE, Tennessee, 1984 68 Studdard, Les, C, Texas, 1983 62 Sturm, Jerry, C, Illinois, 1971 8/4 Succop, Ryan, K, South Carolina, 2014-19 22 Suci, Bob, S, Michigan State, 1962 76 Suggs, Walt, T, Mississippi State, 1962-71 7/8 Sullivan, Kent, P, California-Lutheran, 1991, 1993 8 Superick, Steve, P, West Virginia*, 1987 89 Supernaw, Phillip, TE, Ouachita Baptist, 2015-17 40 Sutton, Mickey, S, Auburn, 1966 90 Valentine, Ira, RB, Texas, 2018-20 41 Vaccaro, Kenny, S, Texas, 2018-20 42 Vaccaro, Kenny, S, Texas, 2018-20 43 Valentine, Ira, RB, Texas A&M, 1987 44 Vanden Bosch, Kyle, DE, Nebraska, 2005-09 45 Valentine, Ira, RB, Texas A&M, 1987 47 Vanden Bosch, Kyle, DE, Nebraska, 2005-09 48 Valentine, Ira, RB, Texas A&M, 1987 49 Valentine, Ira, RB, Texas A&M, 1987 40 Valentine, Ira, RB, Texas A&M, 1987 40 Valentine, Ira, RB, Texas A&M, 1987 41 Vanden Bosch, Kyle, DE, Nebraska, 2005-09 42 Vaccaro, Kenny, S, Texas, 2018-20 44 Vaccaro, Kenny, S, Texas, 2018-20 45 Valentine, Ira, RB, Texas A&M, 1987 47 Vanden Bosch, Kyle, DE, Nebraska, 2005-09 48 Valentine, Ira, RB, Texas A&M, 1987 49 Valentine, Ira, RB, Texas A&M, 1987 48 Valentine, Ira, RB, Texas A&M, 1987 49 Valentine, Ira, RB, Texas A&M, 1987 49 Vanden Bosch, Kyle, DE, Nebraska, 2005-09 40 Sutton, Mike, DE, Louisiana State, 1998 40 Sutton, Mike, DE, Louisiana State, 1998 41 Valentine, Ira, RB, Texas, 1869-70 42 Valentine, Ira, RB, Texas, 1866-70 45 Valentine, Ira, RB, Texas, 2018-20 45 Valentine, Ira, RB, Texas, 2018-20 45 Valentine, Ira, RB, Texas, A&M, 1987 45 Valentine, Ira, RB, Texas, A&M, 1987 48 Vanden Bosch, Kyle, DE, Nebraska, 2005-09 49 Valentine, Ira, RB, Texas, A&M, 1987 49 Valentine, Ira, RB, Texas, A&M, 1987 49 Valentine, Ira, RB, Texas, A&M, 1987 49 Vanden Bosch, Kyle, DE, Nebraska, 2005-09 40 Valentine, Ira, RB, Texas, A&M, 1987 40 Val		-		
Studaway, Mark, DE, Tennessee, 1984 96 Studadard, Les, C, Texas, 1983 Sturm, Jerry, C, Illinois, 1971				
Studdard, Les, C. Texas, 1983 96 Urban, Brent, DE, Virginia, 2019			56	Underwood, Olen, LB, Texas, 1966-70
Studard, Les, C, Texas, 1993 Exturn, Jerry, C, Illinois, 1971 Succop, Ryan, K, South Carolina, 2014-19 Succop, Ryan, K, South Carolina, 2014-19 Sugs, Walt, T, Mississippi State, 1962-71 Sullivan, Kent, P, California-Lutheran, 1991, 1993 Superick, Steve, P, West Virginia*, 1987 Supernaw, Phillip, TE, Ouachita Baptist, 2015-17 Sutton, Mickey, S, Auburn, 1966 Sutton, Mike, DE, Louisiana State, 1998 Sutton, Mike, DE, Louisiana State, 1998 Swaim, Geoff, TE, Texas, 2020-21 Swatland, Dick, G, Notre Dame, 1968 Talamini, Bob, G, Kentucky, 1960-67 Tannehill, Ryan, QB, Texas A&M, 2019-21 Tanney, Alex, QB, Monmouth, 2015-17 Tannehill, Ryan, QB, Texas A&M, 2019-21 Tasker, Steve, WR, Northwestern, 1985-86 Tatum, Jack, DB, Ohio State, 1980 Tavin, J.R., LB, Southern California, 2015 Taylor, Altie, RB, Utah State, 1976 Wale, Lex, C, Iexas, 2018-20 Vanccaro, Kenny, S, Texas, 2018-20 Valentine, Ira, RB, Texas, 2018-20 Veal, Denktin, ITa, Texas, 20			96	Urban, Brent, DE, Virginia, 2019
Succop, Ryan, K, South Carolina, 2014-19 22 Suci, Bob, S, Michigan State, 1962 76 Suggs, Walt, T, Mississippi State, 1962-71 78 Sullivan, Kent, P, California-Lutheran, 1991, 1993 8 Superick, Steve, P, West Virginia*, 1987 79 Sutton, Mickey, S, Auburn, 1966 70 Sutton, Mickey, S, Auburn, 1966 71 Swaim, Geoff, TE, Texas, 2020-21 70 Tannehill, Ryan, QB, Texas A&M, 2019-21 71 Tanney, Alex, QB, Monmouth, 2015-17 72 Taylor, Altie, RB, Utah State, 1980 73 Vanden Bosch, Kyle, DE, Nebraska, 2005-09 74 Vaal, Demetrin, DT, Tennessee, 2007 75 Veasey, Craig, DT/DE, Houston, 1992-93, 1995 76 Velasco, Fernando, C/G, Georgia, 2009-12 77 Veasey, Craig, DT/DE, Houston, 1992-93, 1995 78 Verhulst, Chris, TE, Chico State, 1988-89 79 Verner, Alterraun, CB, UCLA, 2010-13 70 Vickerson, Kevin, DT, Michigan State, 2007-09 71 Tannehill, Ryan, QB, Texas A&M, 2019-21 72 Tant, Teair, DT, Florida International, 2020-21 73 Taylor, Altie, RB, Utah State, 1976 74 Taylor, Altie, RB, Utah State, 1976 75 Taylor, Lionel, WR, New Mexico Highlands, 1967-68 76 Taylor, Lionel, WR, New Mexico Highlands, 1967-68				
22 Suci, Bob, S, Michigan State, 1962 24 Vaccaro, Kenny, S, Texas, 2018-20 76 Suggs, Walt, T, Mississippi State, 1962-71 45 Valentine, Ira, RB, Texas A&M, 1987 7/8 Sullivan, Kent, P, California-Lutheran, 1991, 1993 93 Vanden Bosch, Kyle, DE, Nebraska, 2005-09 8 Supernaw, Phillip, TE, Ouachita Baptist, 2015-17 73 Vanoy, Vernon, DT, Kansas, 1973 89 Sutton, Mickey, S, Auburn, 1966 71/75 Veal, Demetrin, DT, Tennessee, 2007 93 Sutton, Mike, DE, Louisiana State, 1998 61 Velasco, Fernando, C/G, Georgia, 2009-12 76 Svitek, Will, T, Stanford, 2014 88 Verhulst, Chris, TE, Chico State, 1988-89 87 Swatland, Dick, G, Notre Dame, 1968 96 Vickerson, Kevin, DT, Michigan State, 2007-09 16 Talamini, Bob, G, Kentucky, 1960-67 31 Viltz, Theo, CB, Southern California, 1966 17 Tannehill, Ryan, QB, Texas A&M, 2019-21 12/7 12/7 18 Tasker, Steve, WR, Northwestern, 1985-86 36 Waddell, Michael, CB, North Carolina, 2004-06 18 Tavia, J.R., LB, Southern California, 2015 53 Wainscott, Lloyd, LB, Texas, 1969-70 <	62	Sturm, Jerry, C, Illinois, 1971		
22 Suci, Bob, S, Michigan State, 1962 24 Vaccaro, Kenny, S, Texas, 2018-20 76 Suggs, Walt, T, Mississippi State, 1962-71 45 Valentine, Ira, RB, Texas A&M, 1987 7/8 Sullivan, Kent, P, California-Lutheran, 1991, 1993 93 Vanden Bosch, Kyle, DE, Nebraska, 2005-09 8 Supernaw, Phillip, TE, Ouachita Baptist, 2015-17 73 Vanoy, Vernon, DT, Kansas, 1973 89 Sutton, Mickey, S, Auburn, 1966 71/75 Veal, Demetrin, DT, Tennessee, 2007 40 Sutton, Mike, DE, Louisiana State, 1998 61 Velasco, Fernando, C/G, Georgia, 2009-12 70 Svitek, Will, T, Stanford, 2014 88 Verhulst, Chris, TE, Chico State, 1988-89 87 Swatland, Dick, G, Notre Dame, 1968 96 Vickerson, Kevin, DT, Michigan State, 2007-09 84 Swatland, Dick, G, Notre Dame, 1968 96 Vickerson, Kevin, DT, Michigan State, 2007-09 85 Viltz, Theo, CB, Southern California, 1966 Vogel, Paul, LB, South Carolina*, 1987 86 Viltz, Theo, CB, Southern California, 1977 87 Tannehill, Ryan, QB, Texas A&M, 2019-21 11 88 Tartum, Jack, DB, Ohio State, 1980 19 Waddell, Mic	8/4	Succop, Ryan, K, South Carolina, 2014-19		V
76			24	Vaccaro Kenny S Texas 2018-20
7/8 Sullivan, Kent, P, California-Lutheran, 1991, 1993 93 Vanden Bosch, Kyle, DE, Nebraska, 2005-09 8 Superick, Steve, P, West Virginia*, 1987 73 Vanoy, Vernon, DT, Kansas, 1973 89 Supernaw, Phillip, TE, Ouachita Baptist, 2015-17 99 Veal, Demetrin, DT, Tennessee, 2007 93 Sutton, Mike, DE, Louisiana State, 1998 61 Velasco, Fernando, C/G, Georgia, 2009-12 76 Svitek, Will, T, Stanford, 2014 88 Verhulst, Chris, TE, Chico State, 1988-89 87 Swaim, Geoff, TE, Texas, 2020-21 20 Verner, Alterraun, CB, UCLA, 2010-13 64 Swatland, Dick, G, Notre Dame, 1968 96 Vickerson, Kevin, DT, Michigan State, 2007-09 40 Yiltz, Theo, CB, Southern California, 1966 Vogel, Paul, LB, South Carolina, 1977 61 Talamini, Bob, G, Kentucky, 1960-67 31 Voight, Mike, RB, North Carolina, 1977 61 Tannehill, Ryan, QB, Texas A&M, 2019-21 12/7 Volek, Billy, QB, Fresno State, 2000-06 71 Tanney, Alex, QB, Monmouth, 2015-17 Malex, Cameron, OLB, Ponn State, 2000-06 Made, Bobby, WR, Arizona, 2005-06 80 Tasker, Steve, WR, Northwestern, 1985-86 36 Walden, Bobby, WR,				
8 Superick, Steve, P, West Virginia*, 1987 73 Vanoy, Vernon, DT, Kansas, 1973 89 Supernaw, Phillip, TE, Ouachita Baptist, 2015-17 99 Veal, Demetrin, DT, Tennessee, 2007 40 Sutton, Mickey, S, Auburn, 1966 71/75 Veasey, Craig, DT/DE, Houston, 1992-93, 1995 93 Sutton, Mike, DE, Louisiana State, 1998 61 Velasco, Fernando, C/G, Georgia, 2009-12 73 Verner, Alterraun, DT, Tennessee, 2007 Veasey, Craig, DT/DE, Houston, 1992-93, 1995 61 Svitek, Will, T, Stanford, 2014 88 Verhulst, Chris, TE, Chico State, 1988-89 8 Verner, Alterraun, CB, UCLA, 2010-13 Vickerson, Kevin, DT, Michigan State, 2007-09 96 Vickerson, Kevin, DT, Michigan State, 2007-09 34 Viltz, Theo, CB, Southern California, 1966 50 Vogel, Paul, LB, South Carolina*, 1987 10 Tannehill, Ryan, QB, Texas A&M, 2019-21 11 Tanney, Alex, QB, Monmouth, 2015-17 93 Tart, Teair, DT, Florida International, 2020-21 80 Tasker, Steve, WR, Northwestern, 1985-86 10 Tavai, J.R., LB, Southern California, 2015 10 Wade, Bobby, WR, Arizona, 2005-06				
89 Supernaw, Phillip, TE, Ouachita Baptist, 2015-17 99 Veal, Demetrin, DT, Tennessee, 2007 40 Sutton, Mickey, S, Auburn, 1966 71/75 Veasey, Craig, DT/DE, Houston, 1992-93, 1995 93 Sutton, Mike, DE, Louisiana State, 1998 61 Velasco, Fernando, C/G, Georgia, 2009-12 76 Svitek, Will, T, Stanford, 2014 88 Verhulst, Chris, TE, Chico State, 1988-89 87 Swaim, Geoff, TE, Texas, 2020-21 20 Verner, Alterraun, CB, UCLA, 2010-13 64 Swatland, Dick, G, Notre Dame, 1968 96 Vickerson, Kevin, DT, Michigan State, 2007-09 81 Talamini, Bob, G, Kentucky, 1960-67 31 Viltz, Theo, CB, Southern California, 1966 80 Vogel, Paul, LB, South Carolina*, 1987 Volek, Billy, QB, Fresno State, 2000-06 81 Tannehill, Ryan, QB, Texas A&M, 2019-21 12/7 82 Tast, Teair, DT, Florida International, 2020-21 36 83 Taster, Steve, WR, Northwestern, 1985-86 36 84 Taston, JR., LB, Southern California, 2005-06 85 Taston, JR., LB, Southern California, 2005-06 86 Waddell, Michael, CB, North Carolina, 2004-06 87 </td <td></td> <td></td> <td></td> <td></td>				
40 Sutton, Mickey, S, Auburn, 1966 71/75 Veasey, Craig, DT/DE, Houston, 1992-93, 1995 93 Sutton, Mike, DE, Louisiana State, 1998 61 Velasco, Fernando, C/G, Georgia, 2009-12 76 Svitek, Will, T, Stanford, 2014 88 Verhulst, Chris, TE, Chico State, 1988-89 87 Swaim, Geoff, TE, Texas, 2020-21 20 Verner, Alterraun, CB, UCLA, 2010-13 64 Swatland, Dick, G, Notre Dame, 1968 96 Vickerson, Kevin, DT, Michigan State, 2007-09 34 Viltz, Theo, CB, Southern California, 1966 Vogel, Paul, LB, South Carolina*, 1987 61 Talamini, Bob, G, Kentucky, 1960-67 31 Voight, Mike, RB, North Carolina, 1977 70 Tannehill, Ryan, QB, Texas A&M, 2019-21 12/7 Volek, Billy, QB, Fresno State, 2000-06 11 Tanney, Alex, QB, Monmouth, 2015-17 Tart, Teair, DT, Florida International, 2020-21 Tart, Teair, DT, Florida International, 2020-21 Waddell, Michael, CB, North Carolina, 2004-06 80 Tatum, Jack, DB, Ohio State, 1980 19 Wade, Bobby, WR, Arizona, 2005-06 41 Tavai, J.R., LB, Southern California, 2015 53 Wainscott, Lloyd, LB, Texas, 1969-70 42 Taylor, Lionel, WR, New Mexico Hig			73	
93	89	Supernaw, Phillip, TE, Ouachita Baptist, 2015-17	99	Veal, Demetrin, DT, Tennessee, 2007
93		Sutton, Mickey, S. Auburn, 1966	71/75	Veasev. Craig. DT/DE, Houston, 1992-93, 1995
76 Svitek, Will, T, Stanford, 2014 88 Verhulst, Chris, TE, Chico State, 1988-89 87 Swaim, Geoff, TE, Texas, 2020-21 20 Verner, Alterraun, CB, UCLA, 2010-13 64 Swatland, Dick, G, Notre Dame, 1968 96 Vickerson, Kevin, DT, Michigan State, 2007-09 34 Viltz, Theo, CB, Southern California, 1966 Vogel, Paul, LB, South Carolina*, 1987 61 Talamini, Bob, G, Kentucky, 1960-67 31 Voight, Mike, RB, North Carolina, 1977 77 Tannehill, Ryan, QB, Texas A&M, 2019-21 12/7 Volek, Billy, QB, Fresno State, 2000-06 11 Tanney, Alex, QB, Monmouth, 2015-17 W Volek, Billy, QB, Fresno State, 2000-06 12/7 Tasker, Steve, WR, Northwestern, 1985-86 36 Waddell, Michael, CB, North Carolina, 2004-06 28 Tatum, Jack, DB, Ohio State, 1980 19 Wade, Bobby, WR, Arizona, 2005-06 41 Tavai, J.R., LB, Southern California, 2015 53 Wainscott, Lloyd, LB, Texas, 1969-70 42 Taylor, Altie, RB, Utah State, 1976 91 Wake, Cameron, OLB, Penn State, 2019 87 Taylor, Lionel, WR, New Mexico Highlands, 1967-68 93 Walden, Erik, OLB, Middle Tennessee State, 2017				
87				
Swatland, Dick, G, Notre Dame, 1968 Talamini, Bob, G, Kentucky, 1960-67 Tannehill, Ryan, QB, Texas A&M, 2019-21 Tanney, Alex, QB, Monmouth, 2015-17 Tatt, Teair, DT, Florida International, 2020-21 Tatum, Jack, DB, Ohio State, 1980 Tavai, J.R., LB, Southern California, 2015 Taylor, Altie, RB, Utah State, 1976 Taylor, Lionel, WR, New Mexico Highlands, 1967-68 Vickerson, Kevin, DT, Michigan State, 2007-09 Viltz, Theo, CB, Southern California, 1987 Voight, Mike, RB, North Carolina, 1977 Volek, Billy, QB, Fresno State, 2000-06 Vogel, Paul, LB, South Carolina, 1977 Volek, Billy, QB, Fresno State, 2000-06 Vogel, Paul, LB, South Carolina, 1977 Volek, Billy, QB, Fresno State, 2000-06 Vogel, Paul, LB, South Carolina, 1977 Volek, Billy, QB, Fresno State, 2000-06 Vogel, Paul, LB, South Carolina, 1977 Volek, Billy, QB, Fresno State, 2000-06 Vogel, Paul, LB, South Carolina, 1977 Volek, Billy, QB, Fresno State, 2000-06 Vogel, Paul, LB, South Carolina, 1977 Volek, Billy, QB, Fresno State, 2000-06 Vogel, Paul, LB, South Carolina, 1977 Volek, Billy, QB, Fresno State, 2000-06 Vogel, Paul, LB, South Carolina, 1977 Volek, Billy, QB, Fresno State, 2000-06 Vogel, Paul, LB, South Carolina, 1977 Volek, Billy, QB, Fresno State, 2000-06 Vogel, Paul, LB, South Carolina, 1977 Volek, Billy, QB, Fresno State, 2000-06 Vogel, Paul, LB, South Carolina, 1977 Volek, Billy, QB, Fresno State, 2000-06 Vogel, Paul, LB, South Carolina, 1977 Volek, Billy, QB, Fresno State, 2000-06 Vogel, Paul, LB, South Carolina, 1977 Volek, Billy, QB, Fresno State, 2000-06 Vogel, Paul, LB, South Carolina, 1977 Volek, Billy, QB, Fresno State, 2000-06 Vogel, Paul, LB, South Carolina, 1977 Volek, Billy, QB, Fresno State, 2000-06 Vogel, Paul, LB, South Carolina, 1977 Volek, Billy, QB, Fresno State, 2000-06 Vogel, Paul, LB, South Carolina, 1977 Volek, Billy, QB, Fresno State, 2000-06 Vogel, Paul, LB, South Carolina, 1977 Volek, Billy, QB, Fresno State, 2000-06 Vogel, Paul, LB, South Carolina, 1977 Volek, Billy, QB, Fresno State, 2000-06 Vogel, Paul, LB				
Talamini, Bob, G, Kentucky, 1960-67 Tannehill, Ryan, QB, Texas A&M, 2019-21 Tanney, Alex, QB, Monmouth, 2015-17 Tasker, Steve, WR, Northwestern, 1985-86 Tatum, Jack, DB, Ohio State, 1980 Tavai, J.R., LB, Southern California, 2015 Taylor, Altie, RB, Utah State, 1976 Taylor, Lionel, WR, New Mexico Highlands, 1967-68 Vogel, Paul, LB, Southern California, 1987 Voight, Mike, RB, North Carolina, 1977 Volek, Billy, QB, Fresno State, 2000-06 Vogel, Paul, LB, South Carolina, 1977 Volek, Billy, QB, Fresno State, 2000-06 Vogel, Paul, LB, South Carolina, 1977 Volek, Billy, QB, Fresno State, 2000-06 Vogel, Paul, LB, South Carolina, 1977 Volek, Billy, QB, Fresno State, 2000-06 Vogel, Paul, LB, South Carolina, 1977 Volek, Billy, QB, Fresno State, 2000-06 Vogel, Paul, LB, South Carolina, 1977 Volek, Billy, QB, Fresno State, 2000-06 Vogel, Paul, LB, South Carolina, 1977 Volek, Billy, QB, Fresno State, 2000-06 Vogel, Paul, LB, South Carolina, 1977 Volek, Billy, QB, Fresno State, 2000-06 Vogel, Paul, LB, South Carolina, 1977 Volek, Billy, QB, Fresno State, 2000-06 Vogel, Paul, LB, South Carolina, 1977 Volek, Billy, QB, Fresno State, 2000-06 Vogel, Paul, LB, South Carolina, 1977 Volek, Billy, QB, Fresno State, 2000-06 Vogel, Paul, LB, South Carolina, 1977 Volek, Billy, QB, Fresno State, 2000-06 Vogel, Paul, LB, South Carolina, 1977 Volek, Billy, QB, Fresno State, 2000-06 Vogel, Paul, LB, South Carolina, 1977 Volek, Billy, QB, Fresno State, 2000-06 Vogel, Paul, LB, South Carolina, 1977 Volek, Billy, QB, Fresno State, 2000-06 Vogel, Paul, LB, South Carolina, 1977 Volek, Billy, QB, Fresno State, 2000-06 Vogel, Paul, LB, South Carolina, 1977 Volek, Billy, QB, Fresno State, 2000-06				
Talamini, Bob, G, Kentucky, 1960-67 Tannehill, Ryan, QB, Texas A&M, 2019-21 Tanney, Alex, QB, Monmouth, 2015-17 Tart, Teair, DT, Florida International, 2020-21 Tasker, Steve, WR, Northwestern, 1985-86 Tatum, Jack, DB, Ohio State, 1980 Tavai, J.R., LB, Southern California, 2015 Taylor, Altie, RB, Utah State, 1976 Taylor, Lionel, WR, New Mexico Highlands, 1967-68 Tolor, Altie, RB, Utah State, 1967-68 Tolor, Lionel, WR, New Mexico Highlands, 1967-68 Tolor, Mike, RB, North Carolina, 1977 Volek, Billy, QB, Fresno State, 2000-06 Waddell, Michael, CB, North Carolina, 2004-06 Waddell, Michael, CB, North Carolina, 2004-06 Wade, Bobby, WR, Arizona, 2005-06 Wainscott, Lloyd, LB, Texas, 1969-70 Wake, Cameron, OLB, Penn State, 2019 Walden, Erik, OLB, Middle Tennessee State, 2017	64	Swatland, Dick, G, Notre Dame, 1968		
Talamini, Bob, G, Kentucky, 1960-67 Tannehill, Ryan, QB, Texas A&M, 2019-21 Tanney, Alex, QB, Monmouth, 2015-17 Tart, Teair, DT, Florida International, 2020-21 Tasker, Steve, WR, Northwestern, 1985-86 Tatum, Jack, DB, Ohio State, 1980 Tavai, J.R., LB, Southern California, 2015 Taylor, Altie, RB, Utah State, 1976 Taylor, Lionel, WR, New Mexico Highlands, 1967-68 Touney, Alex, QB, Monmouth, 2019-21 Tanney, Alex, QB, Monmouth, 2019-21 Wolek, Billy, QB, Fresno State, 2000-06 Waddell, Michael, CB, North Carolina, 2004-06 Wade, Bobby, WR, Arizona, 2005-06 Wainscott, Lloyd, LB, Texas, 1969-70 Wake, Cameron, OLB, Penn State, 2019 Walden, Erik, OLB, Middle Tennessee State, 2017			34	Viltz, Theo, CB, Southern California, 1966
Talamini, Bob, G, Kentucky, 1960-67 Tannehill, Ryan, QB, Texas A&M, 2019-21 Tanney, Alex, QB, Monmouth, 2015-17 Tart, Teair, DT, Florida International, 2020-21 Tasker, Steve, WR, Northwestern, 1985-86 Tatum, Jack, DB, Ohio State, 1980 Tavai, J.R., LB, Southern California, 2015 Taylor, Altie, RB, Utah State, 1976 Taylor, Lionel, WR, New Mexico Highlands, 1967-68 Touney, Alex, QB, Monmouth, 2019-21 Tanney, Alex, QB, Monmouth, 2019-21 Wolek, Billy, QB, Fresno State, 2000-06 Waddell, Michael, CB, North Carolina, 2004-06 Wade, Bobby, WR, Arizona, 2005-06 Wainscott, Lloyd, LB, Texas, 1969-70 Wake, Cameron, OLB, Penn State, 2019 Walden, Erik, OLB, Middle Tennessee State, 2017		-		
12/7 Volek, Billy, QB, Fresno State, 2000-06 Tannehill, Ryan, QB, Texas A&M, 2019-21 Tanney, Alex, QB, Monmouth, 2015-17 Tart, Teair, DT, Florida International, 2020-21 Tasker, Steve, WR, Northwestern, 1985-86 Tatum, Jack, DB, Ohio State, 1980 Tavai, J.R., LB, Southern California, 2015 Taylor, Altie, RB, Utah State, 1976 Taylor, Lionel, WR, New Mexico Highlands, 1967-68 Tanney, Alex, QB, Kentucky, 1960-67 Volek, Billy, QB, Fresno State, 2000-06 Waddell, Michael, CB, North Carolina, 2004-06 Wade, Bobby, WR, Arizona, 2005-06 Wainscott, Lloyd, LB, Texas, 1969-70 Wake, Cameron, OLB, Penn State, 2019 Walden, Erik, OLB, Middle Tennessee State, 2017		<u> </u>		
Tannehill, Ryan, QB, Texas A&M, 2019-21 Tanney, Alex, QB, Monmouth, 2015-17 Tart, Teair, DT, Florida International, 2020-21 Tasker, Steve, WR, Northwestern, 1985-86 Tatum, Jack, DB, Ohio State, 1980 Tavai, J.R., LB, Southern California, 2015 Taylor, Altie, RB, Utah State, 1976 Taylor, Lionel, WR, New Mexico Highlands, 1967-68 Tannehill, Ryan, QB, Fresho State, 2000-06 Wade, Billy, QB, Fresho State, 2000-06 Waddell, Michael, CB, North Carolina, 2004-06 Wade, Bobby, WR, Arizona, 2005-06 Wainscott, Lloyd, LB, Texas, 1969-70 Wake, Cameron, OLB, Penn State, 2019 Walden, Erik, OLB, Middle Tennessee State, 2017	61	Talamini, Bob, G, Kentucky, 1960-67		
Tanney, Alex, QB, Monmouth, 2015-17 Tart, Teair, DT, Florida International, 2020-21 Tasker, Steve, WR, Northwestern, 1985-86 Tatum, Jack, DB, Ohio State, 1980 Tavai, J.R., LB, Southern California, 2015 Taylor, Altie, RB, Utah State, 1976 Taylor, Lionel, WR, New Mexico Highlands, 1967-68 Tanney, Alex, QB, Monmouth, 2015-17 Waddell, Michael, CB, North Carolina, 2004-06 Wade, Bobby, WR, Arizona, 2005-06 Wainscott, Lloyd, LB, Texas, 1969-70 Wake, Cameron, OLB, Penn State, 2019 Walden, Erik, OLB, Middle Tennessee State, 2017	17	Tannehill, Ryan, QB, Texas A&M, 2019-21	14/1	voier, Dilly, QD, i lestio State, 2000-00
Tart, Teair, DT, Florida International, 2020-21 Tasker, Steve, WR, Northwestern, 1985-86 Tatum, Jack, DB, Ohio State, 1980 Tavai, J.R., LB, Southern California, 2015 Taylor, Altie, RB, Utah State, 1976 Taylor, Lionel, WR, New Mexico Highlands, 1967-68 Tart, Teair, DT, Florida International, 2020-21 Waddell, Michael, CB, North Carolina, 2004-06 Wade, Bobby, WR, Arizona, 2005-06 Wainscott, Lloyd, LB, Texas, 1969-70 Wake, Cameron, OLB, Penn State, 2019 Walden, Erik, OLB, Middle Tennessee State, 2017				
Tasker, Steve, WR, Northwestern, 1985-86 Tatum, Jack, DB, Ohio State, 1980 Tavai, J.R., LB, Southern California, 2015 Taylor, Altie, RB, Utah State, 1976 Taylor, Lionel, WR, New Mexico Highlands, 1967-68 Waddell, Michael, CB, North Carolina, 2004-06 Wade, Bobby, WR, Arizona, 2005-06 Wainscott, Lloyd, LB, Texas, 1969-70 Wake, Cameron, OLB, Penn State, 2019 Walden, Erik, OLB, Middle Tennessee State, 2017				W
 Tatum, Jack, DB, Ohio State, 1980 Tavai, J.R., LB, Southern California, 2015 Taylor, Altie, RB, Utah State, 1976 Taylor, Lionel, WR, New Mexico Highlands, 1967-68 Wade, Bobby, WR, Arizona, 2005-06 Wainscott, Lloyd, LB, Texas, 1969-70 Wake, Cameron, OLB, Penn State, 2019 Walden, Erik, OLB, Middle Tennessee State, 2017 			26	
 Tavai, J.R., LB, Southern California, 2015 Taylor, Altie, RB, Utah State, 1976 Taylor, Lionel, WR, New Mexico Highlands, 1967-68 Wainscott, Lloyd, LB, Texas, 1969-70 Wake, Cameron, OLB, Penn State, 2019 Walden, Erik, OLB, Middle Tennessee State, 2017 				
 Taylor, Altie, RB, Utah State, 1976 Taylor, Lionel, WR, New Mexico Highlands, 1967-68 Wake, Cameron, OLB, Penn State, 2019 Walden, Erik, OLB, Middle Tennessee State, 2017 				
 Taylor, Altie, RB, Utah State, 1976 Taylor, Lionel, WR, New Mexico Highlands, 1967-68 Wake, Cameron, OLB, Penn State, 2019 Walden, Erik, OLB, Middle Tennessee State, 2017 	41	Tavai, J.R., LB, Southern California, 2015	53	Wainscott, Lloyd, LB, Texas, 1969-70
87 Taylor, Lionel, WR, New Mexico Highlands, 1967-68 93 Walden, Erik, OLB, Middle Tennessee State, 2017			91	Wake, Cameron, OLB. Penn State. 2019
10/11 1aylor, Malcolli, DE, Tellilessee State, 1902-03, 00 42 Walker, D Alidre, OED, Georgia, 2019				
	10/11	rayior, maiconn, DE, rennessee state, 1902-03, 00	42	Trainer, D Allure, OLD, Georgia, 2019

ALL-TIME PLAYER ROSTER

	ALL-11
82	Walker, Delanie, TE, Central Missouri, 2013-19
25	Walker, Denard, CB, Louisiana State, 1997-2000
96	Walker, Gary, DT, Auburn, 1995-98
29	Walker, Joe, S, Nebraska, 2001
77	Walker, Rod, DT, Troy State, 2000
15	Walker, Wayne, K, N.W. Louisiana, 1968
52	Wallace, Aaron, OLB, UCLA, 2016-18
89	Wallace, Cooper, TE, Auburn, 2006
35	Wallace, Ray, FB, Purdue, 1986-87
64	Wallner, Fred, G, Notre Dame, 1960
86/82/84	Walls, Herkie, WR, Texas, 1983-85
32	Walsh, Ward, RB, Colorado, 1971-72
87	Walter, Kevin, WR, Eastern Michigan, 2013
83	Walters, Joey, WR, Clemson, 1987
77	Walton, Sam, T, East Texas State, 1971
64	Wand, Seth, T, N.W. Missouri State, 2006
70	Warmack, Chance, G, Alabama, 2013-16
26/29 85	Washington, Leon, RB, Florida State, 2013-14 Washington, Nate, WR, Tiffin, 2009-14
53/59	Washington, Ted, LB, Mississippi Valley, 1973-82
23	Washington, Vic, RB, Wyoming, 1974
57	Watson, Ed, LB, Grambling, 1969
99	Weaver, Rashad, OLB, Pittsburgh, 2021
38	Webb, B.W., CB, William & Mary, 2015
90	Webster, George, LB, Michigan State, 1967-72
3	Weeden, Brandon, QB, Oklahoma State, 2017
14	Weems, Eric, WR, Bethune-Cookman, 2017
86	Wegener, Bucky, DT, Missouri, 1962-63
28	Weger, Mike, S, Bowling Green, 1976-77
20	Weir, Sammy, WR, Arkansas State, 1965
88	Wellman, Gary, WR, Southern California, 1991-94
56	Wells, Ray, LB, Arizona, 2003
70	Wells, Robert, T, J.C. Smith, 1972
41	Wells, Terence, RB, Southern Mississippi, 1974
35	West, Terrance, RB, Towson, 2015
15	Westbrook-Ikhine, Nick, WR, Indiana, 2020-21
63	Wharton, Hogan, G, Houston, 1960-63 White, Bob, RB, Ohio State, 1960
33 79	White, Jim, DE, Colorado State, 1974-75
86	White, John, TE, Texas Southern, 1960-61
25	White, LenDale, RB, Southern California, 2006-09
44	White, Lorenzo, RB, Michigan State, 1988-94
79	White, Marcus, DT, Murray State, 2005
29	White, Robert, CB, Lamar*, 1987
12	Whitehurst, Charlie, QB, Clemson, 2014-15
79	Whitley, Wilson, DT, Houston, 1983
38	Whittington, C.L., FS, Prairie View, 1974-78
89	Wick, Cole, TE, Incarnate Word, 2018
63	Wilkerson, Doug, G, North Carolina Central, 1970
33	Wilkins, Jordan, RB, Mississippi, 2021
42	Williams, Armon, S/LB, Arizona, 1997
41 17	Williams, Cary, CB, Washburn, 2008-09 Williams, Damien, WR, Southern Colifornia, 2010-13
73	Williams, Damian, WR, Southern California, 2010-13 Williams, David, T, Florida, 1989-95
69	Williams, Doug, T/G, Texas A&M, 1986-88
87	Williams, Jamie, TE, Nebraska, 1984-88
40	Williams, Jordan, OLB, Tennessee, 2019
97	Williams, Lee, DE, Bethune-Cookman, 1991-93
78	Williams, Maxie, G, S.E. Louisiana, 1965
18	Williams, Mike, WR, Southern California, 2007
14	Williams, Nick, WR, Connecticut, 2018
86	Williams, Oliver, WR, Illinois*, 1987
11	Williams, Paul, WR, Fresno State, 2007-08
68	Williams, Ralph, G, Southern, 1982
35	Williams, Richard, RB, Memphis State, 1984
86 40	Williams, Roydell, WR, Tulane, 2005-07 Williams, Sam, CR, New Maxico Highlands, 1076
49 96	Williams, Sam, CB, New Mexico Highlands, 1976 Williams, Sylvester, NT, North Carolina, 2017
96 25	Williams, Tank, S, Stanford, 2002-05
78	Williams, Todd, G/T, Florida State, 2003-05
54/53	Williamson, Avery, LB, Kentucky, 2014-17, 21
10	Williamson, Lee, QB, Presbyterian (SC), 1994

44	Willis, Fred, RB, Boston College, 1972-77
21	Wilson, George, S, Arkansas, 2013-14
79	Wilson, Isaiah, T, Georgia, 2020
33	Wilson, J.C., DB, Pittsburgh, 1978-83
82	Wilson, Sheddrick, WR, Louisiana State, 1996
45	Wilson, Tim, RB/TE, Maryland, 1977-82
35	Wilson, Tracy, S, Northern Illinois, 2012
8	Wilson, Tyler, QB, Arkansas, 2013
95	Wimbley, Kamerion, DE/OLB, Florida State, 2012-14
52	Winborn, Jamie, LB, Vanderbilt, 2009-10
79	Winkler, Ulrich, DE, None, 2008
22	Wisener, Gary, CB, Baylor, 1961
88	Witcher, Albert, S, Baylor, 1960
92	
	Witherspoon, Will, LB, Georgia, 2010-12
12	Witkowski, John, QB, Columbia, 1986-87
67	Wittenborn, John, G, S.E. Missouri, 1964-68
96	Woods, AI, NT, Louisiana State, 2014-16
75	Woods, Antwaun, NT, Southern California, 2016
80	Woods, Glenn, DT, Prairie View, 1969
49	Woods, LeVar, LB, Iowa, 2006-07
42	Woods, Robert, WR, Grambling, 1978
5	Woodside, Logan, QB, Toledo, 2020-21
59	Woodyard, Wesley, LB, Kentucky, 2014-19
26	Woolfolk, Andre, CB, Oklahoma, 2003-06
40	Woolfolk, Butch, RB, Michigan, 1985-86
36	Wooten, Khalid, CB, Nevada, 2013-14
52	Wortham, Barron, LB, Texas El-Paso, 1994-99
29/25	Wreh-Wilson, Blidi, CB, Connecticut, 2013-15
17	Wright, Elmo, WR, Houston, 1975
13	Wright, Kendall, WR, Baylor, 2012-16
37	Wright, Thomas, S, Michigan State, 2003
41	Wyatt, Alvin, CB, Bethune-Cookman, 1973
89	Wycheck, Frank, TE, Maryland, 1995-2003
19	Wylie, Devon, WR, Fresno State, 2013
79	Wynn, Jarius, DE, Georgia, 2012
	<u>Y</u>
84	Yamini, Bashir, WR, Iowa, 2000
	26 000 111 11 11 11 11 11 11 11 11 11 11 1

84	Yamini, Bashir, WR, Iowa, 2000
66	Yarno, George, C/G, Washington State, 1989
80	Yeats, James, TE, Florida, 1960
68	Young, Almon, G, Bethune-Cookman*, 1987
56/63	Young, Bob, G, Howad Payne, 1971, 1980
77	Young, James, DE, Texas Southern, 1977-79
99	Young, Robert, DE, Mississippi State, 1996
10	Young, Vince, QB, Texas, 2006-10



Zaeske, Paul, WR, North Park, 1969-70 Zendejas, Tony, K, Nevada-Reno, 1985-90 87

^{*} Played in replacement games only

ALL-TIME JERSEY NUMBERS

(* Played in replacement games only)

00

Ken Burrough, WR, Texas Southern, 1971-81

1

Warren Moon, QB, Washington, 1984-93 Gary Anderson, K, Syracuse, 2003-04

<u>2</u>

Dickie Post, RB, Houston, 1971 Skip Butler, K, Texas-Arlington, 1972-77 Rob Bironas, K, Georgia Southern, 2005-13 Sam Sloman, K, Miami (Ohio), 2020 Julio Jones, WR, Alabama, 2021

3

Roy Gerela, K, New Mexico State, 1969-70 Al Del Greco, K, Auburn, 1991-2000 Reggie Hodges, P, Ball State, 2009 Brandon Weeden, QB, Oklahoma State, 2017 Austin Barnard, K/P, Samford, 2018 Cody Parkey, K, Auburn, 2019 Ryan Santoso, K, Minnesota, 2019 Stephen Gostkowski, K, Memphis, 2020 Caleb Farley, CB, Virginia Tech, 2021

4

David Beverly, P, Auburn, 1974 Florian Kempf, K, Pennsylvania, 1982-84 Jasper Strong, WR, Illinois, 1995 Josh Miller, P, Arizona, 2007-08 Ryan Fitzpatrick, QB, Harvard, 2013 Ryan Succop, K, South Carolina, 2015-19

<u>5</u>

Chester Marcol, K, Hillsdale, 1980 Kerry Collins, QB, Penn State, 2006-10 Jordan Palmer, QB, Texas-El Paso, 2014 Logan Woodside, QB, Toledo, 2020-21

6

John James, P, Florida, 1982-84 Mike Moroski, QB, California-Davis, 1985 Don McPherson, QB, Syracuse, 1990 Ian Howfield, K, Tennessee, 1991 Mike Elkins, QB, Wake Forest, 1992 Joe Nedney, K, San Jose State, 2001-04 Brett Kern, P, Toledo, 2009-21

<u>7</u>

Dan Pastorini, QB, Santa Clara, 1971-79
Tony Zendejas, K, Nevada-Reno, 1985-90
Kent Sullivan, P, California-Lutheran, 1991
Bucky Richardson, QB, Texas A&M, 1992-94
Reggie Roby, P, Iowa, 1996-97
Billy Volek, QB, Fresno State, 2002-06
Chris Simms, QB, Texas, 2010
Zach Mettenberger, QB, Louisiana State, 2014-15
Blaine Gabbert, QB, Missouri, 2018
Cairo Santos, K, Tulane, 2019
Greg Joseph, K, Florida Atlantic, 2019
D'Onta Foreman, RB, Texas, 2021

8

Ed Baker, QB, Lafayette, 1972 John Reaves, QB, Florida, 1981 Archie Manning, QB, Mississippi, 1982-83 Joe Cooper, K, Cal-Berkeley, 1984

Jeff Gossett, P, Eastern Illinois, 1987 Steve Superick, P, West Virginia*, 1987 Teddy Garcia, K, N.E. Louisiana, 1990 Kent Sullivan, P, California-Lutheran, 1993 Aaron Elling, K, Wyoming, 2004 Matt Mauck, QB, Louisiana State, 2005 Chris Simms, QB, Texas, 2008 Matt Hasselbeck, QB, Boston College, 2011-12 John Skelton, QB, Fordham, 2013 Tyler Wilson, QB, Arkansas, 2013 Ryan Succop, K, South Carolina, 2014 Marcus Mariota, QB, Oregon, 2015-19 Ryan Allen, P, Louisiana Tech, 2020 Michael Badgley, K, Miami (Fla.), 2021 Johnny Townsend, P, Florida, 2021 Adrian Peterson, RB, Oklahaoma, 2021

9

John Dietrich, K, Ball State*, 1987 Greg Montgomery, P, Michigan State, 1988-93 Steve McNair, QB, Alcorn State, 1995-2005

10

Don Trull, QB, Baylor, 1964-69
Lynn Dickey, QB, Kansas State, 1971-75
Craig Bradshaw, QB, Utah State, 1980
Oliver Luck, QB, West Virginia, 1982-86
Brent Pease, QB, Montana, 1987-88
Reggie Slack, QB, Auburn, 1990-91
Lee Williamson, QB, Presbyterian (SC), 1994
Vince Young, QB, Texas, 2006-10
Jake Locker, QB, Washington, 2011-14
Tre McBride, WR, William & Mary, 2016
Adam Humphries, WR, Clemson, 2019-20
Dez Fitzpatrick, WR, Louisville, 2021

11

Buddy Humphrey, QB, Baylor, 1966 Pete Beathard, QB, Southern California, 1967-69 Spike Jones, P, Georgia, 1970 Mark Moseley, K, Stephen F. Austin, 1971-72 Dave Green, P, Ohio, 1973 James Foote, QB, Delaware Valley, 1974 Tom Duniven, QB, Texas Tech, 1977-78 Harold Bailey, WR, Oklahoma State, 1981 Lee Johnson, P, Brigham Young, 1985-87 Billy Joe Tolliver, QB, Texas Tech, 1994 Steve Matthews, QB, Memphis State, 1998 Paul Williams, WR, Fresno State, 2007-08 Patrick Ramsey, QB, Tulane, 2009 Rusty Smith, QB, Florida Atlantic, 2010-13 T.J. Graham, WR, North Carolina State, 2014 Alex Tanney, QB, Monmouth, 2015-17 A.J. Brown, WR, Mississippi, 2019-21

12

Charles Milstead, QB, Texas A&M, 1960-61
Bob Davis, QB, Virginia, 1967-69
Charley Johnson, QB, New Mexico State, 1970-71
George Amundson, RB, Iowa State, 1973-74
Guido Merkens, DB/WR, Sam Houston State, 1979
Ken Stabler, QB, Alabama, 1980-81
Brian Ransom, QB, Tennessee State, 1983-84
John Witkowski, QB, Columbia, 1986-87
Calvin Loveall, CB, Idaho, 1988
Chris Chandler, QB, Washington, 1995-96
Billy Volek, QB, Fresno State, 2000-01
Doug Johnson, QB, Florida, 2004
Justin Gage, WR, Missouri, 2007-10
Charlie Whitehurst, QB, Clemson, 2014-15
Austin Davis, QB, Southern Mississippi, 2018

Rashard Davis, WR, James Madison, 2019 Trevor Daniel, P, Tennessee, 2020 Mason Kinsey, WR, Berry College, 2021

<u>13</u>

Alvin Haymond, S, Southern, 1973
James Foote, QB, Delaware Valley, 1976
Kevin Daft, QB, California-Davis, 1999
Jason Gesser, QB, Washington State, 2003
Stafon Johnson, RB, Southern California, 2010
Kendall Wright, WR, Baylor, 2012-16
Taywan Taylor, WR, Western Kentucky, 2017-18
Cameron Batson, WR, Texas Tech, 2019-2021

14

Billy Anderson, QB, Tulsa, 1967
Bob Naponic, QB, Illinois, 1970
Kent Nix, QB, Texas Christian, 1972
Gifford Nielsen, QB, Brigham Young, 1978-83
Cody Carlson, QB, Baylor, 1987-94
Neil O'Donnell, QB, Maryland, 1999-03
Michael Preston, WR, Heidelberg, 2012-13
Damaris Johnson, WR, Tulsa, 2015
Eric Weems, WR, Bethune-Cookman, 2017
Nick Williams, WR, Connecticut, 2018
Kalif Raymond, WR, Holy Cross, 2019-20
Randy Bullock, K, Texas A&M, 2021

<u>15</u>

Jacky Lee, QB, Cincinnati, 1960-63, 1966-67 Wayne Walker, K, N.W. Louisiana, 1968 Al Johnson, S, Cincinnati, 1972-78 Craig Hentrich, P/K, Notre Dame, 1998-2009 O.J. Murdock, WR, Fort Hays State, 2011 Justin Hunter, WR, Tennessee, 2013-15 Darius Jennings, WR, Virginia, 2017-19 Nick Westbrook-Ikhine, WR, Indiana, 2020-21

<u>16</u>

George Blanda, QB, Kentucky, 1960-66 Kelly Cochrane, QB, Miami (Fla.), 1972 Toni Fritsch, K, None, 1977-81 Rich Camarillo, P, Washington, 1994-95 James Ritchey, QB, Stephen F. Austin, 1996 Sloan Thomas, WR, Texas, 2005 Tre McBride, WR, William & Mary, 2015 Matt Cassel, QB, Southern California, 2016-17 Cody Hollister, WR, Arkansas, 2019-21

17

Jerry Rhome, QB, Tulsa, 1970
Braden Beck, K, Stanford, 1971
Elmo Wright, WR, Houston, 1975
Reggie Brown, WR, Alabama State, 1993
Will Furrer, QB, Virginia Tech, 1995
Dave Krieg, QB, Milton (Wisc.), 1997-98
Chris Coleman, WR, N.C. State, 2000
Chris Davis, WR, Florida State, 2007-09
Damian Williams, WR, Southem California, 2010-13
Kris Durham, WR, Georgia, 2014
Dorial Green-Beckham, WR, Oklahoma, 2015
Cameron Batson, WR, Texas Tech, 2018
Ryan Tannehill, QB, Texas A&M, 2019-21

18

Randy Kerbow, WR, Rice, 1963-64 Charlie Joiner, WR, Grambling, 1970-72 Paul Robinson, RB, Arizona, 1972-73 Cliff Parsley, P, Oklahoma State, 1977-82 Chris Sanders, WR, Ohio State, 2002

ALL-TIME JERSEY NUMBERS

O.J. Small, WR, Florida, 2005 Andrae Thurman, WR, Southern Oregon, 2005 Mike Williams, WR, Southern California, 2007 Kenny Britt, WR, Rutgers, 2009-13 Rishard Matthews, WR, Nevada, 2016-18 Josh Reynolds, WR, Texas A&M, 2021 Kevin Hogan, QB, Stanford, 2021

Willie Alexander, CB, Alcorn A&M, 1971-79 Guido Merkens, DB/WR, Sam Houston State, 1980 Quintin Jones, S, Pittsburgh, 1989-90 Drew Bennett, WR, UCLA, 2001 Bobby Wade, WR, Arizona, 2005-06 Justin McCareins, WR, Northern Illinois, 2008 Dominique Edison, WR, Stephen F. Austin, 2009 Devon Wylie, WR, Fresno State, 2013 Tajaé Sharpe, WR, Massachusetts, 2016-19

20

Billy Cannon, RB, Louisiana State, 1960-63 Sammy Weir, WR, Arkansas State, 1965 Dick Compton, WR, McMurray, 1965 Miller Farr, CB, Wichita State, 1967-69 Rhett Dawson, WR, Florida State, 1972 Billy Parks, WR, Cal State-Long Beach, 1973-75 Bill Currier, DB, South Carolina, 1977-79 Willie Tullis, DB, Troy State, 1981-84 Allen Pinkett, RB, Notre Dame, 1986-91 Emanuel Martin, CB, Alabama State, 1993 Rodney Thomas, RB, Texas A&M, 1995-98 Mike Green, RB, Houston, 2000-02 Mike Echols, CB, Wisconsin, 2003-04 Travis Henry, RB, Tennessee, 2005-06 Nick Harper, CB, Fort Valley State, 2007-09 Alterraun Verner, CB, UCLA, 2010-13 Bishop Sankey, RB, Washington, 2014-15 Perrish Cox, CB Okalahoma State, 2016 D'Joun Smith, CB, Florida Atlantic, 2016 Demontre Hurst, CB, Oklahoma, 2017 Kenneth Durden, CB, Youngstown State, 2018 Kareem Orr, CB, Chattanooga, 2019 Senorise Perry, RB, Louisville, 2020 Jackrabbit Jenkins, CB, North Alabama, 2021

Ken Hall, RB, Texas A&M, 1960-61 Bobby Brezina, RB, Houston, 1963 Pete Johns, S, Tulane, 1967-68 John Douglas, CB, Texas Southern, 1969 John Hadl, QB, Kansas, 1976-77 Charles Jefferson, DB, McNeese State, 1979-80 Tate Randle, DB, Texas Tech, 1982 Derrick Hatchett, CB, Texas, 1983 Bo Eason, S, California-Davis, 1984-86 Craig Birdsong, S, North Texas State, 1987 Bo Eason, S. California-Davis, 1987 Tracey Eaton, S, Portland State, 1988-89 Leander Knight, S, Montclair State, 1990 Jerry Gray, CB, Texas, 1992 Mel Gray, KR/WR, Pudue, 1995-97 Samari Rolle, CB, Florida State, 1998-2004 Reynaldo Hill, CB Florida, 2005-08 Javon Ringer, RB, Michigan State, 2009-12 George Wilson, S, Arkansas, 2013-14 Da'Norris Searcy, S, North Carolina, 2015-17 Malcolm Butler, CB, West Alabama, 2018-20 Matthais Farley, S, Notre Dame, 2021

22 Don Brown, RB, Houston, 1960

Joe Majors, DB, Florida State, 1960 Gary Wisener, CB, Baylor, 1961 Bob Suci, S. Michigan State, 1962 Benny Nelson, S, Alabama, 1964 B.W. Cheeks, RB, Texas Southern, 1965 Zeke Moore, CB, Lincoln, 1967-77 Bill Kay, CB, Purdue, 1981-83 Larry Griffin, DB, North Carolina, 1986 Kenny Johnson, S, Mississippi State, 1986-89 Herbie Anderson, CB, Texas A&I, 1991 Tony Brown, CB, Fresno State, 1992-93 Tomur Barnes, CB, North Texas, 1994-96 Mike Archie, RB, Penn State, 1997-98 Andre Dyson, CB, Utah, 2001-04 Vincent Fuller, S, Virginia Tech, 2005-10 Jackie Battle, RB, Houston, 2013 Dexter McCluster, RB, Mississippi, 2014-15 Derrick Henry, RB, Alabama, 2016-21

Bobby Jancik, S, Lamar Tech, 1962-67 Bob Smith, S, Miami (Ohio), 1968 Jerry LeVias, WR, Southern Methodist, 1969-70 Vic Washington, RB, Wyoming, 1974 Tom Dempsey, K, Palomar J.C., 1977 Greg Hill, CB, Oklahoma State, 1983 Richard Johnson, CB, Wisconsin, 1985-92 Blaine Bishop, S, Ball State, 1993-2001 Donnie Nickey, S, Ohio State, 2003-10 Jamie Harper, RB, Clemson, 2011-12 Shonn Greene, RB, Iowa, 2013-14 David Cobb, RB, Minnesota, 2015 Brice McCain, CB, Utah, 2016-17 Tve Smith, CB, Towson, 2018-20 Chris Jones, CB, Nebraska, 2021

Julian Spence, S, Huston-Tillotson, 1960-61 Mike Richardson, RB, Southern Methodist, 1969-71 Mike Montgomery, WR, Kansas State, 1974 Steve Brown, CB, Oregon, 1983-87 Charles Clinton, CB, San Jose State*, 1987 Steve Brown, CB, Oregon, 1988-90 Steve Jackson, CB, Purdue, 1991-99 Tony Beckham, CB, Wisconsin-Stout, 2002-05 Chris Hope, S, Florida State, 2006-11 Coty Sensabaugh, CB, Clemson, 2012-15 Daimion Stafford, S, Nebraska, 2016 Kalan Reed, CB, Southern Mississippi, 2017 Kenny Vaccaro, S, Texas, 2018-20 Elijah Molden, CB, Washington, 2021

Gene Jones, CB, Rice, 1961 Ode Burrell, RB, Mississippi State, 1964-69 John Charles, S, Purdue, 1971-74 Kurt Knoff, DB, Kansas, 1977-78 Keith Bostic, S, Michigan, 1983-88 Bubba McDowell, S, Miami (Fla.), 1989-94 Torey Hunter, CB, Washington State, 1995 Denard Walker, CB, Louisiana State, 1997-2000 DeRon Jenkins, CB, Tennessee, 2001 Tank Williams, S, Stanford, 2002-05 LenDale White, RB, Southern California, 2006-09 Anthony Smith, S, Syracuse, 2011 Darius Reynaud, RB/KR/PR, West Virginia, 2012-13 Blidi Wreh-Wilson, CB, Connecticut, 2014-15 Rashad Johnson, S, Alabama, 2016 Adoree' Jackson, CB, Southern California, 2017-20 Jamal Carter, S, Miami (Fla.), 2021

<u> 26</u>

Lawrence Elkins, WR, Baylor, 1965-68 Larry Eaglin, CB, Stephen F. Austin, 1973 Rob Carpenter, RB, Miami (Ohio), 1977-81 Darryl Meadows, DB, Toledo, 1983-84 Audray McMillian, CB, Houston, 1985-87 Tony Newsom, CB, Stephen F. Austin*, 1987 Bo Orlando, S, West Virginia, 1990-94 Chuck Cecil, S, Arizona, 1995 Rayna Stewart, S/CB, Northern Arizona, 1996-97 Spencer George, RB, Rice, 1998-99 Andre Woolfolk, CB, Oklahoma, 2003-06 Tuff Harris, DB, Montana, 2008 Kevin Kaesviharn, S, Augustana (S.D.), 2009 Jordan Babineaux, S, Southern Arkansas, 2011-12 Markelle Martin, S, Oklahoma State, 2013 Leon Washington, RB, Florida State, 2013 Antonio Andrews, RB, Western Kentucky, 2014-16 Logan Ryan, CB, Rutgers, 2017-19 Kristian Fulton, CB, Louisiana State, 2020-21

Freddy Glick, S, Colorado State, 1961-66 Glen Bass, WR, East Carolina, 1967-68 Joe Blahak, S, Nebraska, 1973 Greg Stemrick, CB, Colorado State, 1975-82 Mike Kennedy, DB, Toledo, 1984 Sonny Brown, S, Oklahoma, 1987 Donovan Small, S, Minnesota*, 1987 Tony Newsom, CB, Stephen F. Austin, 1987 Quintin Jones, S, Pittsburgh, 1988-89 Terry Kinard, S, Clemson, 1990 Terry Hoage, S, Georgia, 1993 Odie Harris, S/CB, Sam Houston State, 1995 Eddie George, RB, Ohio State, 1996-2003

28

Charles Frazier, WR, Texas Southern, 1962-68 Andy Hopkins, RB, Stephen F. Austin, 1971 Bill Thomas, RB, Boston College, 1973 Mike Weger, S, Bowling Green, 1976-77 Jack Tatum, DB, Ohio State, 1980 Rich Thomaselli, RB, West Virginia-Wesleyan, 1981-82

Allen Lyday, S, Nebraska, 1984-87 Emmuel Thompson, CB, Texas A&I*, 1987 Cris Dishman, CB, Purdue, 1988-96 George McCullough, CB, Baylor, 1997-99 Aric Morris, S, Michigan State, 2000-02 Dwone Hicks, RB, Middle Tennessee State, 2003 Lamont Thompson, S, Washington State, 2004-06 Chris Barclay, RB, Wake Forest, 2007 Chidi Iwuoma, CB, California, 2007 Chris Johnson, RB, East Carolina, 2008-13 Marqueston Huff, DB, Wyoming, 2014-15 Cody Riggs, CB, Notre Dame, 2016 Khalfani Muhammad, RB, California, 2017 Kendrick Lewis, S, Mississippi, 2018 Dalyn Dawkins, RB, Colorado State, 2019 Jeremy McNichols, RB, Boise State, 2020-21

Ken Houston, S, Prairie View, 1967-72 Leonard Fairley, S, Alcorn A&M, 1974 Willie Germany, S, Morgan State, 1975 Rich Sowells, DB, Alcorn State, 1977 Guido Merkens, DB/WR, Sam Houston State, 1978 Patrick Allen, CB, Utah State, 1985-87 Robert White, CB, Lamar*, 1987 Patrick Allen, CB, Utah State, 1988-90 Darryll Lewis, CB, Arizona, 1991-98

ALL-TIME JERSEY NUMBERS

Joe Walker, S, Nebraska, 2001 Rich Coady, S, Texas A&M, 2002 Chris Brown, RB, Colorado, 2003-07 Chris Carr, DB, Boise State, 2008 Ryan Mouton, CB, Hawaii, 2009-12 Blidi Wreh-Wilson, CB, Connecticut, 2013 Leon Washington, RB, Florida State, 2014 Perrish Cox, CB, Oklahoma State, 2015 DeMarco Murray, RB. Oklahoma, 2016-17 Dane Cruikshank, DB, Arizona, 2018-21

<u>30</u>

Mike Dukes, LB, Clemson, 1960-63 Charles Rieves, LB, Houston, 1964 Bernie Parrish, CB, Florida, 1966 Hoyle Granger, RB, Mississippi State, 1972 Don Hardeman, RB, Texas A&I, 1975-77 Kenny King, RB, Oklahoma, 1979 Larry Moriarty, FB, Notre Dame, 1983-86 Mike Rozier, RB, Nebraska, 1987 Herman Hunter, RB, Tennessee State*, 1987 Mike Rozier, RB, Nebraska, 1988-90 Victor Jones. RB. Louisiana State. 1991 Mike Davis, CB, Cincinnati, 1994 Anthony Dorsett, CB, Pittsburgh, 1996-97 Donald Mitchell, CB, Southern Methodist, 1999-2002 Rich Gardner, CB, Penn State, 2004-05 Eric King, CB, Wake Forest, 2006-08 Jason McCourty, CB, Rutgers, 2009-16 Jeremy McNichols, RB, Boise State, 2018 Chris Milton, CB, Georgia Tech, 2019-20 Bradley McDougald, S, Kansas, 2021 Greg Mabin, CB, Iowa, 2021

<u>31</u>

Doug Cline, LB, Clemson, 1960-66 Mike Voight, RB, North Carolina, 1977 Brian Duncan, RB, Southern Methodist, 1978 Gary Allen, RB, Hawaii, 1982 Jeff Donaldson, S, Colorado, 1984-87 Larry Joyner, S. Minnesota*, 1987 Kurt Kafentzis, S, Hawaii*, 1987 Keith McDonald, WR, San Jose State*, 1987 Jeff Donaldson, S, Colorado, 1988-89 Quintin Jones, S, Pittsburgh, 1990 Marcus Robertson, S, Iowa State, 1991-2000 Lance Schulters, S, Hofstra, 2002-04 Marcus Randall, S, Louisiana State, 2005 Cortland Finnegan, CB, Samford, 2006-11 Markelle Martin, S, Oklahoma State, 2012 Bernard Pollard, S, Purdue, 2013-14 Josh Aubrey, S, Stephen F. Austin, 2015 Kevin Byard, S, Middle Tennessee State, 2016-21

32

Dave Smith, RB, Ripon, 1960-64 Jack Spikes, RB/K, Texas Christian, 1965 Hoyle Granger, RB, Mississippi State, 1966-70 Ward Walsh, RB, Colorado, 1971-72 Ron Lumpkin, CB, Arizona State, 1975 Vernon Perry, S, Jackson State, 1979-82 Stan Edwards, RB, Michigan, 1984-86 Alonzo Highsmith, FB, Miami (Fla.), 1987 Ricky Moore, FB, Alabama*, 1987 Alonzo Highsmith, FB, Miami (Fla.), 1988-89 Spencer Tillman, RB, Oklahoma, 1992-94 Mike Archie, RB, Penn State, 1996 Tomur Barnes, CB, North Texas, 1997 Bobby Myers, S, Wisconsin, 2000-02 Antowain Smith, RB, Houston, 2004 Pacman Jones, CB, West Virginia, 2005-06

Robert Johnson, S, Utah, 2010-12 Micah Pellerin, DB, Hampton, 2013 Brandon Harris, CB, Miami (Fla.), 2014-15 David Fluellen, RB, Toledo, 2016-19 Darrynton Evans, RB, Appalachian State, 2020-21

<u>33</u>

Bob White, RB, Ohio State, 1960 John Guzik, LB, Pittsburgh, 1961 Gene Babb, LB, Austin College, 1962-63 W.K. Hicks, CB, Texas Southern, 1964-69 Benny Johnson, CB, J.C. Smith, 1970-73 Mark Cotney, S, Cameron State, 1975 Joe Dawkins, RB, Wisconsin, 1976 J.C. Wilson, DB. Pittsburgh, 1978-83 Mike Rozier, RB, Nebraska, 1985-86 Spencer Tillman, RB, Oklahoma, 1987-88 Billy Bell, CB, Lamar, 1989 Gary Brown, RB, Penn State, 1991-95 Ronnie Harmon, RB, Iowa, 1996-97 Anthony Dorsett, CB, Pittsburgh, 1998-99 Michael Booker, CB, Nebraska, 2000-01 Greg Comella, FB, Stanford, 2002 Ray Jackson, RB, Cincinnati, 2003 Jarrett Payton, RB, Miami (Fla.), 2005 Michael Griffin, S, Texas, 2007-15 Tye Smith, CB, Towson, 2017 Dion Lewis, RB, Pittsburgh, 2018-19 Johnathan Joseph, CB, South Carolina, 2020 Desmond King II, CB, Iowa, 2020 Brady Breeze, S, Oregon, 2021 Jordan Wilkins, RB, Mississippi, 2021

<u>34</u>

Chuck Kendall, S, UCLA, 1960
Jack Laraway, LB, Purdue, 1961
Dalton Hoffman, RB, Baylor, 1964-65
Theo Viltz, CB, Southern California, 1966
Joe Dawkins, RB, Wisconsin, 1970-71
Willie Rodgers, RB, Kentucky State, 1972-75
Earl Campbell, RB, Texas, 1978-84

<u>35</u>

Bo Dickenson, RB, Southern Mississippi, 1963 John H. Johnson, RB, Arizona State, 1966 Woody Campbell, RB, Northwestern, 1967-71 Stan Edwards, RB, Michigan, 1982-83 Richard Williams, RB, Memphis State, 1984 Ray Wallace, FB, Purdue, 1986-87 Eric Cobble, RB, S.W. Texas State*, 1987 John Henry Mills, TE/LB, Wake Forest, 1995 Marion Butts, RB, Florida State, 1995 Spencer George, RB, Rice, 1997 Perry Phenix, S, Southern Mississippi, 1998-2001 Robert Holcombe, RB, Illinois, 2002-04 Quinton Ganther, RB, Utah, 2006-08 Alvin Pearman, RB, Virginia, 2009 Chris Hawkins, CB, Louisiana State, 2011 Tracy Wilson, S, Northern Illinois, 2012 Shann Schillinger, S, Montana, 2013 Jemea Thomas, DB, Georgia Tech, 2014 Terrance West, RB, Towson, 2015 Curtis Riley, DB, Fresno State, 2016-17 Tramaine Brock Sr., CB, Belhaven, 2019 Chris Jackson, DB, Marshall, 2020-21

36

Donnie Stone, RB, Arkansas, 1966 Roy Hopkins, RB, Texas Southern, 1967-71 Bob Gresham, RB, West Virginia, 1973-74 Robert Holmes, RB, Southern, 1975 Carter Hartwig, DB, Southern California, 1979-84
Chuck Banks, FB, West Virginia Tech, 1987
Dee Thomas, CB, Nicholls State, 1990
Melvin Aldridge, S, Murray State, 1993
Mike Echols, CB, Wisconsin, 2002
Michael Waddell, CB, North Carolina, 2004-06
Rafael Little, RB, Kentucky, 2008
Jamar Love, CB, Arkansas, 2009
Darren Evans, Virginia Tech, 2012
Khalid Wooten, CB, Nevada, 2013-14
LeShaun Sims, CB, Southern Utah, 2016-19
Kareem Orr, CB, Chattanooga, 2020

<u>37</u>

Charlie Hennigan, WR, N.W. Louisiana, 1960 Ron Botchan, LB, Occidental, 1961 Jess Lewis, LB, Oregon State, 1970 Dave Olerich, LB, San Francisco, 1971 Jeff Severson, S, Cal State-Long Beach, 1973 Mike Reinfeldt, S, Wisconsin-Milwaukee, 1976-83 Rod Kush, S, Nebraska-Omaha, 1985-86 Victor Jones, RB, Louisiana State, 1990 Todd McNair, RB/FB, Temple, 1994 Rafael Robinson, S, Wisconsin, 1996 Dainon Sidney, CB, Alabama Birmingham, 1998-2002 Thomas Wright, S. Michigan State, 2003 Lamont Thompson, S, Washington State, 2003 Calvin Lowry, S, Penn State, 2006-07 Rod Hood, CB, Auburn, 2009-10 Tommie Campbell, CB, California (Pa.), 2011-13 Cody Riggs, CB, Notre Dame, 2015 Kalan Reed, CB, Southern Mississippi, 2016 Johnathan Cyprien, S, Florida International, 2017-18 Amani Hooker, DB, Iowa, 2019-2021

38

Rich Johnson, RB, Illinois, 1969 C.L. Whittington, FS, Prairie View, 1974-78 Willie Joyner, RB, Maryland, 1984 Domingo Bryant, S, Texas A&M, 1987 Mark Gehring, TE, Eastern Washington*, 1987 Domingo Bryant, S, Texas A&M, 1988 Mike Dumas, S, Indiana, 1991-93 Dan Alexander, RB/FB, Nebraska, 2001 Jason Hebert, S, Rice, 2002 Tyrone Poole, CB, Fort Valley State, 2008 Pete Ittersagen, CB, Wheaton, 2010 Al Afalava, S, Oregon State, 2012 Brandon Ghee, CB, Wake Forest, 2014 B.W. Webb, CB, William & Mary, 2015 Greg Mabin, CB, Iowa, 2020 Mekhi Sargent, RB, Iowa, 2021 Buster Skrine, CB, Chattanooga, 2021

<u>39</u>

Tom Smiley, RB, Lamar Tech, 1970 Robert Holmes, RB, Southern, 1971-72 Larry Poole, RB, Kent State, 1978 Adger Armstrong, RB, Texas A&M, 1980-82 Hubert Oliver, FB, Arizona, 1986 Andrew Jackson, RB, Iowa State, 1987 Lee Cole, CB, Arizona State, 1996 Nick Schommer, S, North Dakota State, 2010 Daimion Stafford, S, Nebraska, 2013-15 Dalyn Dawkins, RB, Colorado State, 2018 Breon Borders, CB, Duke, 2020-21

<u>40</u>

Tony Banfield, CB, Oklahoma State, 1960-65 Mickey Sutton, S, Auburn, 1966 Charlie Joiner, WR, Grambling, 1969

ALL-TIME JERSEY NUMBERS

Lewis Jolley, RB, North Carolina, 1972-73 Donnie Craft, RB, Louisville, 1982-83 Butch Woolfolk, RB, Michigan, 1985-86 Dennis Lundy, RB, Northwestern, 1995 Wes Ours, FB, West Virginia, 2001 Justin Sandy, S, Northern Iowa, 2004-05 Jeremy Cain, FB/LS, Massachusetts, 2007 Yannik Cudjoe-Virgil, LB, Maryland, 2015 Jordan Williams, OLB, Tennessee, 2019 Kamalei Correa, OLB, Boise State, 2020 Dontrell Hilliard, RB, Tulane, 2021

<u>41</u>

Mark Johnston, CB, Northwestern, 1960-63 Keith Kinderman, RB, Florida State, 1965 Larry Carwell, CB, Iowa State, 1967-68 Leroy Mitchell, CB, Texas Southern, 1969-70 Leroy Sledge, RB, Bakersfield J.C., 1971 Alvin Wyatt, CB, Bethune-Cookman, 1973 Terence Wells, RB, Southern Mississippi, 1974 Sean Jackson, RB, Florida State, 1994 Lorenzo Neal, FB, Fresno State, 1999-2000 Kelly Herndon, CB, Toledo, 2007 Cary Williams, CB, Washburn, 2008-09 Corey Lynch, S, Appalachian State, 2013 J.R. Tavai, LB, Southern California, 2015 Brynden Trawick, S, Troy, 2017-18 Khari Blasingame, FB/RB, Vanderbilt, 2019-21 Zach Cunningham, LB, Vanderbilt, 2021

<u>42</u>

Sid Blanks, RB, Texas A&I, 1964-68 Jim Tolbert, CB, Lincoln, 1972 Tommy Maxwell, S, Texas A&M, 1974 Altie Taylor, RB, Utah State, 1976 Robert Woods, WR, Grambling, 1978 Boobie Clark, RB, Bethune-Cookman, 1979-80 Steve Avery, FB, Northern Michigan, 1989 Armon Williams, S/LB, Arizona, 1997 Skip Hicks, RB, UCLA, 2001 Scott McGarrahan, S, New Mexico, 2003-04 Damien Nash, RB, Missouri, 2005 Chris Henry, RB, Arizona, 2007-09 Collin Mooney, FB, Army, 2012-13 Dorin Dickerson, TE, Pittsburgh, 2015 Robert Spillane, LB, Western Michigan, 2018 D'Andre Walker, OLB, Georgia, 2019 Brooks Reed, OLB, Arizona, 2020 Joe Jones, LB, Northwestern, 2021

43

Jim Norton, S, Idaho, 1960-68

44

Charles Tolar, RB, N.W. Louisiana, 1960-66 Johnny Peacock, S, Houston, 1969-70 Fred Willis, RB, Boston College, 1972-77 Lorenzo White, RB, Michigan State, 1988-94 Steve Hendrickson, HB/F, California, 1995 Daryl Porter, S, Boston College, 2001 Troy Fleming, FB, Tennessee, 2004-05 Quinn Johnson, FB, Louisiana State, 2011 Jackie Battle, RB, Houston, 2014 Josh Carraway, OLB, Texas Christian, 2017 Kamalei Correa, OLB, Boise State, 2018-19 Vic Beasley Jr., OLB, Clemson, 2020 Matt Orzech, LS, Azusa Pacific, 2020 Tory Carter, FB, Louisiana State, 2021

<u>45</u>

Larry Onesti, LB, Northwestern, 1962-65

Jeff Severson, S, Cal State-Long Beach, 1974
Tim Wilson, RB/TE, Maryland, 1977-82
Ira Valentine, RB, Texas A&M, 1987
Tracy Johnson, FB, Clemson, 1989
John Simon, RB, Louisiana Tech, 2002
Ahmard Hall, FB, Texas, 2006-11
Quinn Johnson, FB, Louisiana State, 2012-13
Jalston Fowler, FB, Alabama, 2015-18
LaTroy Lewis, OLB, Tennessee, 2018
Rod Smith, RB, Ohio State, 2019
D'Onta Foreman, RB, Texas, 2020
Khari Blasingame, FB/RB, Vanderbilt, 2021

46

Claude King, RB, Houston, 1961
Bob Jackson, RB, New Mexico State, 1964
Paul Guidry, LB, McNeese State, 1973
Jeff Queen, TE, Morgan State, 1974
Oliver Nicholson, LB, Texas Southern, 1975
Michael Roan, TE, Wisconsin, 1995
Connor Neighbors, FB, Louisiana State, 2015
Curtis Riley, CB, Fresno State, 2015
Joshua Kalu, DB, Nebraska, 2018-20
Morgan Cox, LS, Tennessee, 2021

<u>47</u>

Bobby Gordon, S, Tennessee, 1960 Bill Tobin, RB, Missouri, 1963 Pete Jaquess, CB, New Mexico, 1964-65 Allen Trammell, S, Florida, 1966 Ronnie Coleman, RB, Alabama A&M, 1974-81 Le'Shai Maston, RB, Baylor, 1993-94 Ben Hartsock, TE, Ohio State, 2006 Valentino Blake, CB, Texas El Paso, 2016 Matt Overton, LS, Western Washington, 2020

48

Bob Atkins, S, Grambling, 1970-75 John Henry Mills, TE/LB, Wake Forest, 1993-94 Todd McNair, RB/FB, Temple, 1995 Brian Natkin, TE, Texas El-Paso, 2001 Casey Cramer, TE, Dartmouth, 2006-08 Beau Brinkley, LS, Missouri, 2012-20 Bud Dupree, OLB, Kentucky, 2021

49

Dick Cunningham, LB, Arkansas, 1973
Mike Barber, TE, Louisiana Tech, 1976
Sam Williams, CB, New Mexico Highlands, 1976
Arrike James, TE, Delta State, 1987
Roderick Lewis, TE, Arizona, 1994-97
Chad Hayes, TE, Maine, 2002
Spencer Toone, LB, Utah, 2006
LeVar Woods, LB, Iowa, 2006-07
Nick Dzubnar, LB, Cal Poly-San Luis Obispo, 2020-21

<u>50</u>

Dennit Morris, LB, Oklahoma, 1960-61
Bobby Maples, C, Baylor, 1965-70
Guy Murdock, C, Michigan, 1972
Bill Curry, C, Georgia Tech, 1973
Duane Benson, LB, Hamline, 1975-76
Daryl Hunt, LB, Oklahoma, 1979-84
Kirk Dodge, LB, Nevada-Las Vegas, 1986
Billy Kidd, C, Houston, 1987
Paul Vogel, LB, South Carolina*, 1987
Eddie Robinson, LB, Alabama State, 1992-95
Terry Killens, LB, Penn State, 1996-2000
Rocky Boiman, LB, Notre Dame, 2002-05
David Thornton, LB, North Carolina, 2006-10

Kevin Malast, LB, Rutgers, 2011-12 Zaviar Gooden, LB, Missouri, 2013-14 Nate Palmer, LB Illinois State, 2016-18 Derick Roberson, OLB, Sam Houston State, 2019-21

<u>51</u>

John Simerson, G, Purdue, 1960 Ron Caveness, LB, Arkansas, 1966-68 Calvin Hunt, C, Baylor, 1972 Ron Lou, C, Arizona State, 1973 Ted Thompson, LB, Southern Methodist, 1975-84 Eric Fairs, LB, Memphis State, 1986-91 Micheal Barrow, LB, Miami (Fla.), 1993 Lemanski Hall, LB, Alabama, 1994-97 Lonnie Marts, LB, Tulane, 1998 Greg Favors, LB, Mississippi State, 1999-2001 Robert Reynolds, LB, Ohio State, 2004-06 Jorge Cordova, LB, Nevada, 2007 Gerald McRath, LB, Southern Mississippi, 2009-12 David Bass, LB, Missouri Western State, 2015-16 Will Compton, LB, Nebraska, 2018 David Long Jr., LB, West Virginia, 2019-21

52

Bob Schmidt, C, Minnesota, 1961-63 Sammy Odom, LB, N.W. Louisiana, 1964 Garland Boyette, LB, Grambling, 1966-72 Calvin Hunt, C, Baylor, 1973 Duane Benson, LB, Hamline, 1974 Robert Brazile, LB, Jackson State, 1975-84 Jay Pennison, C, Nicholls State, 1986 Billy Kidd, C, Houston*, 1987 Jay Pennison, C, Nicholls State, 1987-90 Barron Wortham, LB, Texas El-Paso, 1994-99 Justin Ena, LB, Brigham Young, 2004 Colby Bockwoldt, LB, Brigham Young, 2006 Ryan Fowler, LB, Duke, 2007-08 Jamie Winborn, LB, Vanderbilt, 2009-10 Colin McCarthy, LB, Miami, 2011-14 Steve Johnson, LB, Kansas, 2015 Aaron Wallace, LB, UCLA, 2016-18 Hroniss Grasu, C, Oregon, 2019 Daniel Munyer, C, Colorado, 2020-21

<u>53</u>

Hugh Pitts, C, Texas Christian, 1960 Jerry Fowler, G, N.W. Louisiana, 1964 John Carrell, LB, Texas Tech, 1966 Lloyd Wainscott, LB, Texas, 1969-70 Ted Washington, LB, Mississippi Valley, 1973 Fred Hoaglin, C, Pittsburgh, 1974-75 Ron Lou, C, Arizona State, 1976 Art Stringer, LB, Ball State, 1977-79 Thomas Henderson, LB, Langston, 1980 Avon Riley, LB, UCLA, 1981-86 Eugene Seale, LB, Lamar, 1987 Thad Jefferson, LB, Hawaii*, 1987 Eugene Seale, LB, Lamar, 1988-92 Brett Faryniarz, LB, San Diego State, 1994 Mark Stepnoski, C, Pittsburgh, 1995-98 Keith Bulluck, LB, Syracuse, 2000-09 Rennie Curran, LB, Georgia, 2010 Zac Diles, LB, Kansas State, 2012 Moise Fokou, LB, Maryland, 2013 Quentin Groves, LB, Auburn, 2014 Deiontrez Mount, LB, Louisville, 2015 Daren Bates, LB, Auburn, 2017-19 Will Compton, LB, Nebraska, 2020 Sharif Finch, OLB, Temple, 2021 Avery Williamson, LB, Kentucky, 2021 Dylan Cole, LB, Missouri State, 2021

ALL-TIME JERSEY NUMBERS

<u>54</u>

John Meyer, LB, Notre Dame, 1966-67 Steve Quinn, C, Notre Dame, 1968 Claude Harvey, LB, Prairie View, 1971 Gregg Bingham, LB, Purdue, 1973-84 Al Smith, LB, Utah State, 1987 Larry Smith, LB, Kentucky*, 1987 Al Smith, LB, Utah State, 1988-96 Phil Glover, LB, Utah, 1999 Rocky Calmus, LB, Oklahoma, 2002-04 Eugene Amano, C/G, S.E. Missouri State, 2005-12 Zac Diles, LB, Kansas State, 2013 Avery Williamson, LB, Kentucky, 2014-17 Rashaan Evans, LB, Alabama, 2018-21

<u>55</u>

John Frongillo, C, Baylor, 1962-66
Marion Rushing, LB, Southern Illinois, 1968
Richard Lewis, LB, Portland State, 1972
Ralph Cindrich, LB, Pittsburgh, 1973-74
Carl Mauck, C, Southern Illinois, 1975-81
Jim Romano, C, Penn State, 1984-86
John Flannery, G/C, Syracuse, 1991-94
John Henry Mills, TE/LB, Wake Forest, 1995-96
Eddie Robinson, LB, Alabama State, 1998-2001
Brad Kassell, LB, N. Texas State, 2002-05
Stephen Tulloch, LB, N.C. State, 2006-10
Barrett Ruud, LB, Nebraska, 2011
Zach Brown, LB, North Carolina, 2012-15
Sean Spence, LB, Miami (Fla.), 2016
Jayon Brown, LB, UCLA, 2017-21

56

Phil Perlo, G, Maryland, 1960 Wayne Frazier, C, Auburn, 1965 Olen Underwood, LB, Texas, 1966-70 Bob Young, G, Howad Payne, 1971 Guy Roberts, LB, Maryland, 1972-75 Dennis Havig, G, Colorado, 1976 Mike Murphy, LB, S.W. Missouri State, 1979 Art Stringer, LB, Ball State, 1980-81 Robert Abraham, LB, N.C. State, 1982-87 Toby Caston, LB, Louisiana State, 1988 Scott Kozak, LB, Oregon, 1989-93 Micheal Barrow, LB, Miami (Fla.), 1994-96 Lonnie Marts, LB, Tulane, 1997 Randall Godfrey, LB, Georgia, 2000-02 Ray Wells, LB, Arizona, 2003 Cody Spencer, LB, North Texas, 2004-05 Jon Dorenbos, LS, Texas El-Paso, 2006 Colin Allred, LB, Baylor, 2007-10 Akeem Ayers, LB, UCLA, 2011-14 Dontay Moch, OLB, Nevada, 2014 Sharif Finch, OLB, Temple, 2018-19 Daren Bates, LB, Auburn, 2020 Monty Rice, LB, Georgia, 2021

<u>57</u>

George Belotti, C, Southern California, 1960-61 Ed Watson, LB, Grambling, 1969 Richard Cheek, G, Auburn, 1972 Sam Gruneisen, C, Villanova, 1973 Steve Kiner, LB, Tennessee, 1974-78 John Corker, LB, Oklahoma State, 1980-82 Tim Joiner, LB, Louisiana State, 1983-84 Walter Johnson, LB, Louisiana Tech, 1987 Byron Johnson, LB, Baylor*, 1987 Walter Johnson, LB, Louisiana Tech, 1988 Lenoy Jones, LB, Texas Christian, 1996-98 Frank Chamberlin, LB, Boston College, 2000-02 Jordan Kramer, LB, Idaho, 2003-04 Jon Dorenbos, LS, Texas El-Paso, 2005 Terna Nande, LB, Miami (Ohio), 2006 Rich Scanlon, LB, Syracuse, 2007 Josh Stamer, LB, South Dakota, 2008 Patrick Bailey, LB, Duke, 2010-13 James Anderson, LB, Virginia Tech, 2014 Justin Staples, LB, Illinois, 2014-16 Nigel Harris, LB, South Florida, 2018-19 Wyatt Ray, OLB, Boston College, 2020

58

Pete Barnes, LB, Southern, 1967-68 Ron Pritchard, LB, Arizona State, 1969-72 Marvin Davis, LB, Southern, 1974 Ralph Cindrich, LB, Pittsburgh, 1975 Tim Rossovich, LB, Southern California, 1976 David Carter, C, Western Kentucky, 1977-84 Mike Kelley, C/G, Notre Dame, 1985-87 John Brantley, LB, Georgia, 1989 Joe Bowden, LB, Oklahoma, 1992 Wilber Marshall, LB, Florida, 1993 Joe Bowden, LB, Oklahoma, 1995-99 Byron Thweatt, LB, Virginia, 2001 Ken Amato, LS, Montana State, 2003-11 Xavier Adibi, LB, Virginia Tech, 2012 Shaun Phillips, OLB, Purdue, 2014 Kaelin Burnett, LB, Nevada, 2014 Harold Landry III, OLB, Boston College, 2018-21

<u>59</u>

Phil Croyle, LB, Cal-Berkeley, 1971-73 Brian McConnell, LB, Michigan, 1973 Ted Washington, LB, Mississippi Valley, 1974-82 John Grimsley, LB, Kentucky, 1984-87 Scott Fox, LB, Austin Peay*, 1987 John Grimsley, LB, Kentucky, 1988-90 Joe Bowden, LB, Oklahoma, 1993-94 James Logan, LB, Memphis, 1995 Dennis Stallings, LB, Illinois, 1997-98 Doug Colman, LB, Nebraska, 1999 Peter Sirmon, LB, Oregon, 2000-06 Gilbert Gardner, LB, Purdue, 2007 Stanford Keglar, LB, Purdue, 2008-09 Tim Shaw, LB, Penn State, 2010-12 Rob Turner, C/G, New Mexico, 2013 Wesley Woodyard, LB, Kentucky, 2014-19 Tuzar Skipper, OLB, Toledo, 2020 John Simon, OLB, Ohio State, 2021

<u>60</u>

Jim McCanless, G, Clemson, 1960
Buzz Guy, G, Duke, 1961
Tom Regner, G, Notre Dame, 1967-72
Al Jenkins, G, Morris Brown, 1973
Ed Fisher, G, Arizona State, 1975-82
Hicham El-Mashtoub, C, Arizona, 1995-96
Kevin Long, C, Florida State, 1998-2001
Aaron Graham, C, Nebraska, 2002
Jacob Bell, G/T, Miami (Ohio), 2004-07
Kevin Matthews, C, Texas A&M, 2010-12
Chris Spencer, G/C, Mississippi, 2013-14
Quinton Spain, G, West Virginia, 2015
Ben Jones, C, Georgia, 2016-21

61

Bob Talamini, G, Kentucky, 1960-67 Hank Autry, C, Southern Mississippi, 1969-70 Walter Highsmith, T, Florida A&M, 1972 Harris Jones, G, J.C. Smith, 1973-74 Larry Harris, G, Oklahoma State, 1978 Wes Phillips, T, Lenoir Rhyne, 1979
Purvis Hunt, G/T, Mississippi State, 1995-96
Evan Pilgrim, G, Brigham Young, 1998
Barry Hall, OT, Middle Tennessee State, 2001
Marico Portis, G, Alabama, 2004
Joel Rodriguez, C, Miami (Fla.), 2005
Fernando Velasco, C/G, Georgia, 2009-12
Kevin Matthews, C, Texas A&M, 2013
Corey Levin, G/C, Chattanooga, 2017
Aaron Stinnie, G, James Madison, 2018-19
Corey Levin, G/C, Chattanooga, 2021

62

Wahoo McDaniel, LB, Oklahoma, 1960 Dick Frey, G, Texas A&M, 1961 Jim Hayes, DT, Jackson State, 1965-66 Ed Marcontell, G, Lamar Tech, 1967 Jim LeMoine, G, Utah State, 1968-69 Ken Grant, G, Howard Payne, 1970 Jerry Sturm, C, Illinois, 1971 Ralph Miller, G, Alabama State, 1972-73 John Schuhmacher, G, Southern California, 1978-85 Jerrell Franklin, G. Southern*, 1987 Doug Kellemeyer, G, Brigham Young*, 1987 Craig Page, C, Georgia Tech, 1999 Kyle DeVan, C/G, Oregon State, 2012 Brian Schwenke, C, California, 2013-17 Corey Levin, G/C, Chattanooga, 2018 Aaron Brewer, G/C, Texas State, 2020-21

<u>63</u>

Hogan Wharton, G, Houston, 1960-63 Doug Wilkerson, G, North Carolina Central, 1970 Levert Carr, T, No. Central State, 1972-73 Ronnie Carroll, G/DT, Sam Houston State, 1974-75 Steve Baumgartner, DE, Purdue, 1977-79 Bob Young, G, Howad Payne, 1980 Mike Munchak, G, Penn State, 1982-93

<u>64</u>

Fred Wallner, G, Notre Dame, 1960
Willis Perkins, G, Texas Southern, 1961, 1963
Bud McFadin, DT, Texas, 1964-65
Dick Swatland, G, Notre Dame, 1968
Ron Saul, G, Michigan State, 1970-75
George Reihner, G, Penn State, 1977-80, 1982
Joe Dixon, DT, Tulsa, 1987
Erik Norgard, C/G, Colorado, 1990-98
Gennaro DiNapoli, G, Virginia Tech, 2002
Eugene Amano, C/G, S.E. Missouri State, 2004
Seth Wand, T, N.W. Missouri State, 2006
Leroy Harris, G/C, N.C. State, 2007-12
Josh Kline, G, Kent State, 2016-18
Nate Davis, G, Charlotte, 2019-21

65

Gary Greaves, DE, Miami (Fla.), 1960 Elvin Bethea, DE, North Carolina A&T, 1968-83

66

Leo Reed, G, Colorado State, 1961 Sonny Bishop, G, Fresno State, 1964-69 Tom Funchess, T, Jackson State, 1971-73 Greg Davidson, C, North Texas, 1980-82 Pat Howell, G, Southern California, 1983-85 Clay Miller, T, Michigan*, 1987 George Yarno, C/G, Washington State, 1989 Doug Dawson, G, Texas, 1990-93 Jason Layman, T/G, Tennessee, 1996-99 Gennaro DiNapoli, G, Virginia Tech, 2000-01 Mike Otto, T, Purdue, 2007-13

ALL-TIME JERSEY NUMBERS

Josue Matias, G/T, Florida State, 2016 Kevin Pamphile, G/T, Purdue, 2018-19

67

John Wittenborn, G, S.E. Missouri, 1964-68
Mike Fanucci, DE, Arizona State, 1973
Jimmy Dean, DE, Texas A&M, 1978
Mike Stensrud, DT, Iowa State, 1979-85
Karl Morgan, DT, UCLA, 1986
Bob Otto, DE, Idaho State*, 1987
Jim Reid, T/G, Virginia, 1994-95
Tom Ackerman, G, Eastern Washington, 2002-03
Mitch Petrus, G, Arkansas, 2012
Andy Levitre, G, Oregon State, 2013-14
Quinton Spain, G, West Virginia, 2016-18

68

Tom Goode, C, Mississippi State, 1963-65 Rich Stotter, LB, Houston, 1968 Brian Goodman, G, UCLA, 1973-74 Al Burton, DE, Bethune-Cookman, 1976 Tom Randall, G, Iowa State, 1979 Ralph Williams, G, Southern, 1982 Les Studdard, C, Texas, 1983 Mike Golic, DT, Notre Dame, 1985-87 Vince Stroth, G, Brigham Young, 1987 Almon Young, G, Bethune-Cookman*, 1987 Tim Roberts, DT, Southern Mississippi, 1992-94 Matt Martin, T, Kansas State, 2002-03 Kevin Mawae, C, Louisiana State, 2006-09 Byron Stingily, T, Louisville, 2011-14 Austin Pasztor, OL, Virginia, 2018 Bobby Hart, T, Florida State, 2021

69

Tom Goode, C, Mississippi State, 1962
Terry Stoepel, T, Tulsa, 1970
Solomon Freelon, G, Grambling, 1972-74
Andy Dorris, DE, New Mexico State, 1977-81
Al Steinfeld, G/T, C.W. Post, 1983
Doug Williams, T/G, Texas A&M, 1986-87
Brett Petersmark, C, Eastern Michigan*, 1987
Doug Williams, T/G, Texas A&M, 1988
Jon Runyan, T, Michigan, 1996-99
Zach Piller, G, Florida, 2000-2006
Zach Clayton, DT, Auburn, 2011
Eric Olsen, G/C, Notre Dame, 2014
Andy Gallik, C/G, Boston College, 2015
Tyler Marz, T, Wisconsin, 2018
Christian DiLauro, T, Illinois, 2021

70

Al Jamison, T, Colgate, 1960-62 Scott Appleton, DT, Texas, 1964-66 Carel Stith, DT, Nebraska, 1967-69 Jim Harvey, G, Mississippi, 1972 Robert Wells, T, J.C. Smith, 1972 Tody Smith, DE, Southern California, 1973 Ed Fisher, G, Arizona State, 1974 Conway Hayman, G, Delaware, 1975-80 Malcolm Taylor, DE, Tennessee State, 1982-83 Dean Steinkuhler, G/T. Nebraska, 1984-91 Stan Thomas, T, Texas, 1993-95 Mark Hatfield, T, Bishop's (Que.), 1995 Adam Haayer, OT, Minnesota, 2001 Daniel Loper, OT, Texas Tech, 2005-08 Troy Kropog, OL, Tulane, 2009-10, 2012 Daniel Baldridge, T, Marshall, 2012 Chance Warmack, G, Alabama, 2013-16 Ty Sambrailo, T, Colorado State, 2020-21

<u>71</u>

Pete Davidson, WR, Citadel, 1960 Stanley Faulkner, T, Texas, 1964 Willie Jones, DE, Kansas State, 1967 Tom Domres, DT, Wisconsin, 1968-71 Bubba McCollum, DT, Kentucky, 1974 Todd Simonsen, T, South Dakota State, 1976 Joe Owens, DE, Alcorn State, 1976 Ken Kennard, DE, Angelo State, 1977-83 Richard Byrd, DT, Southern Mississippi, 1985-89 Craig Veasey, DT/DE, Houston, 1992 Mike Teeter, DE, Michigan, 1993-94 Craig Veasey, DT/DE, Houston, 1995 Melvin Hayes, T, Mississippi State, 1996-97 Zach Piller, G, Florida, 1999 Fred Miller, T, Baylor, 2000-04 Michael Roos, T, Eastern Washington, 2005-14 Dennis Kelly, T, Purdue, 2016-20 Kendall Lamm, T, Appalachian State, 2021

<u>72</u>

Jerry Helluin, DT, Tulane, 1960 Bob Kelly, DT, New Mexico State, 1962 Dan Lanphear, DE, Wisconsin, 1962 Jack Klotz, T, Penn State, 1964 George Rice, DT, Louisiana State, 1966-70 Kevin Hunt, T, Doane (Neb.), 1973-77 Mark Koncar, T, Colorado, 1982 Brian Sochia, DT, N.W. Oklahoma, 1983-85 Kent Hill, G, Georgia Tech, 1986-87 Willis Pequese, DE, Miami (Fla.), 1990-92 Brad Hopkins, T, Illinois, 1993-2005 Hall Davis, DE, Louisiana-Lafayette, 2010 Deuce Lutui, G, Southern California, 2012 Pat McQuistan, G/T, Weber State, 2013 Michael Oher, T, Mississippi, 2014 David Quessenberry, OL, San Jose State, 2019-21

73

Dan Lanphear, DE, Wisconsin, 1960 Bob Kelly, DT, New Mexico State, 1961 Bill Herchman, DT, Texas Tech, 1962 Bob Kelly, DT. New Mexico State, 1963-64 Norman Evans, T, Texas Christian, 1965 George Allen, DT, West Texas State, 1966-67 Bob Robertson, T. Illinois, 1968 Leo Brooks, DT, Texas-Austin, 1970-72 Vernon Vanoy, DT, Kansas, 1973 Greg Sampson, T, Stanford, 1973-78 Harvey Salem, T, Cal-Berkeley, 1983-86 John Davis, G/C, Georgia Tech, 1987-88 David Williams, T, Florida, 1989-95 Scott Sanderson, T, Washington State, 1997-2000 Justin Geisinger, C/G, Vanderbilt, 2006 Jake Scott, G, Idaho, 2008-11 Steve Hutchinson, G, Michigan, 2012 Jeremiah Poutasi, G/T, Utah, 2015

<u>74</u>

George Shirkey, DT, Stephen F. Austin, 1960-61 Dudley Meredith, DT, Lamar Tech, 1963 Arthur Strahan, DE, Texas Southern, 1965 Willie Parker, DT, Arkansas AM&N, 1967-70 Gene Ferguson, T, Norfolk State, 1971-72 Lee Thomas, DE, Jackson State, 1975 Leon Gray, OT, Jackson State, 1979-81 Bruce Matthews, G/C/T, Southern California, 1983-2001

75

Don Floyd, DE, Texas Christian, 1960-68

Dudley Meredith, DT, Lamar Tech, 1968
Elbert Drungo, T, Tennessee State, 1969-77
Jesse Baker, DE, Jacksonville State (Ala.), 1979-87
Kenny Neil, DE, Iowa State*, 1987
Vince Stroth, G, Brigham Young, 1988
Craig Veasey, DT/DE, Houston, 1993
Bill Schultz, G, Southern California, 1994
Irv Eatman, T, UCLA, 1995-96
Benji Olson, G, Washington, 1998-2007
Jovan Haye, DT, Vanderbilt, 2009-10
Keyunta Dawson, DE, Texas Tech, 2012-13
Terren Jones, T, Alabama State, 2014
Antwaun Woods, NT, Southern California, 2016
Jamil Douglas, G, Arizona State, 2019-20
Dillon Radunz, OL, North Dakota State, 2021

<u>76</u>

Dalva Allen, DE, Houston, 1960
Walt Suggs, T, Mississippi State, 1962-71
Al Cowlings, LB, Southern California, 1973-74
Morris Towns, T, Missouri, 1977-83
Eric Moran, T, Washington, 1984-86
Vince Stroth, G, Brigham Young, 1987
Doug Mikolas, NT, Portland State, 1988
Jeff Alm, DT, Notre Dame, 1990-93
Jason Mathews, T, Texas A&M, 1998-2004
David Stewart, T, Mississippi State, 2005-13
Will Svitek, T, Stanford, 2014
Byron Bell, OL, New Mexico, 2015-16
Rodger Saffold III, G, Indiana, 2019-21

77

Rich Michael, T, Ohio State, 1960-66 Rich Marshall, DT, Stephen F. Austin, 1967-68 Ben Mayes, DT, Drake, 1969 Spain Musgrove, DT, Utah State, 1970 Sam Walton, T, East Texas State, 1971 Council Rudolph, DE, Kentucky State, 1972 Sid Smith, C, Southern California, 1974 Bubba Smith, DE, Michigan State, 1975-76 James Young, DE, Texas Southern, 1977-79 Angelo Fields, T, Michigan State, 1980-81 Doug France, T, Ohio State, 1983-84 Malcolm Taylor, DE, Tennessee State, 1986 Barry Pettyjohn, T, Pittsburgh, 1987 Scott Boucher, G, N.E. Louisiana*, 1987 Bruce Davis, T, UCLA, 1987-89 Kevin Donnalley, T/G, North Carolina, 1991-97 Rod Walker, DT. Trov State, 2000 Justin Hartwig, G, Kansas, 2002-05 Sean Conover, DE, Bucknell, 2006-07 Ryan Durand, G, Syracuse, 2010, 2012 Taylor Lewan, T, Michigan, 2014-21

78

Ron Morrison, T, New Mexico, 1960
Byron Beams, DT, Notre Dame, 1961
Ed Culpepper, DT, Alabama, 1962-63
Maxie Williams, G, S.E. Louisiana, 1965
Glen Ray Hines, T, Arkansas, 1966-70
Mike Tilleman, DT, Montana, 1971-72
John Matuszak, DT, Tampa, 1973
Curley Culp, DT, Arizona State, 1974-80
Nick Eyre, T, Brigham Young, 1981
Jerome Foster, DE, Ohio State, 1983-84
Don Maggs, T/G, Tulane, 1986-92
Keith McCants, DE, Alabama, 1993-94
Anthony Cook, DE/DT, South Carolina State, 1995-98

John Thornton, DT, West Virginia, 1999-2002 Todd Williams, G/T, Florida State, 2003-05

ALL-TIME JERSEY NUMBERS

DeQuincy Scott, DE/DT, Southern Mississippi, 2006 Jacob Ford, DE, Central Arkansas, 2007-10 Leger Douzable, DE, Central Florida, 2012 Joe Looney, C, Wake Forest, 2015 Jack Conklin, T, Michigan State, 2016-19 Marshall Newsome, T, Texas Christian, 2020 Woodrow Hamilton IV, DT, Mississippi, 2021 Da'Shawn Hand, DE, Alabama, 2021

79

Orville Trask, DT, Rice, 1960-61 Pat Holmes, DE, Texas Tech, 1966-72 Jim White, DE, Colorado State, 1974-75 Ernest Kirk, DE, Howard Payne, 1977 Wilson Whitley, DT, Houston, 1983 Bryan Caldwell, DE, Arizona State, 1984 Ray Childress, DL, Texas A&M, 1985-95 Saul Patu, DT, Oregon, 2001 Kevin Aldridge, DE/DT, Southern Methodist, 2002 Marcus White, DT, Murray State, 2005 Ulrich Winkler, DE, None, 2008 Kareem Brown, DL, Miami (Fla.), 2010 Pannel Egboh, DE, Stanford, 2012 Jarius Wynn, DE, Georgia, 2012 Jamon Meredith, T, South Carolina, 2014-15 Sebastian Tretola, G. Arkansas, 2016 Isaiah Wilson, T, Georgia, 2020

<u>80</u>

James Yeats, TE, Florida, 1960 Dalva Allen, DE, Houston, 1961 Gary Cutsinger, DE, Oklahoma State, 1962-67 Andy Rice, DT, Texas Southern, 1967 Gary Cutsinger, DE, Oklahoma State, 1968 Glenn Woods, DT, Prairie View, 1969 Ron Mayo, TE, Morgan State, 1973 John Little, DT, Oklahoma State, 1975-76 Harold Bailey, WR, Oklahoma State, 1982-83 Eric Mullins, WR, Stanford, 1984-85 Steve Tasker, WR, Northwestern, 1985-86 Curtis Duncan, WR, Northwestern, 1987 Leonard Harris, WR, Texas Tech*, 1987 Curtis Duncan, WR, Northwestern, 1988-93 Haywood Jeffires, WR, N.C. State, 1994 James Thornton, TE, Cal State-Fullerton, 1995 Michael Roan, TE, Wisconsin, 1996-99 Chris Coleman, WR, N.C. State, 2001 Darrell Hill, WR, Northern Illinois, 2002-04 Bo Scaife, TE, Texas, 2005-10 Visanthe Shiancoe, TE, Morgan State, 2013 Derek Hagan, WR, Arizona State, 2014 Anthony Fasano, TE, Notre Dame, 2015-16 Chester Rogers, WR, Grambling State, 2021

81

Bob McLeod, TE, Abilene Christian, 1961-65 Jim Beirne, WR, Purdue, 1968-73 John Sawyer, TE, Southern Mississippi, 1975-76 Johnnie Dirden, WR, Sam Houston, 1978 Jeff Groth, WR, Bowling Green, 1979-80 Steve Bryant, WR, Purdue, 1982-84 Ernest Givins, WR, Louisville, 1986-94 Chris Sanders, WR, Ohio State, 1995-2001 Jake Schifino, WR, Akron, 2002-04 Jason McAddley, WR, Alabama, 2004 Brandon Jones, WR, Oklahoma, 2005-08 Kevin Curtis, WR, Utah State, 2011 Brandon Barden, TE, Vanderbilt, 2012-13 Josh Stewart, WR, Oklahoma State, 2014 Rico Richardson, WR, Jackson State, 2015 Jonnu Smith, TE, Florida International, 2017-20 Racey McMath, WR, Louisiana State, 2021

82

John Carson, TE, Georgia, 1960 Ed Husmann, DT, Nebraska, 1961-65 Ron Billingsley, DT, Wyoming, 1971-72 Mack Alston, TE, Maryland State, 1974-76 Gary Garrison, WR, San Diego State, 1977 Mike Renfro, WR, Texas Christian, 1978-83 Herkie Walls, WR, Texas, 1984 Willie Drewrey, WR, West Virginia, 1985-88 Tony Jones, WR, Texas, 1990-91 Mario Bailey, WR, Washington, 1992 Travis Hannah, WR, Southern California, 1993-95 Sheddrick Wilson, WR, Louisiana State, 1996 Derrick Mason, WR, Michigan State, 1997 Yancey Thigpen, WR, Winston-Salem State, 1998-2000 Eddie Berlin, WR, Northern Iowa, 2001-04 Courtney Roby, WR, Indiana, 2005-06 Biren Ealy, WR, Houston, 2007 Donnie Avery, WR, Houston, 2011

<u>83</u>

Delanie Walker, TE, Central Missouri, 2013-19

Ron Nery, DE, Kansas State, 1963 Willie Frazier, TE, Arkansas A&M, 1964-65, 1971 Bruce Bergey, DT, UCLA, 1971 Dave Parks, WR, Texas Tech, 1973 Jerry Broadnax, TE, Southern, 1974 Willie Frazier, TE, Arkansas A&M, 1975 Melvin Baker, WR, Texas Southern, 1976 Warren Anderson, WR, West Virginia State, 1978 Tim Smith, WR, Nebraska, 1980-86 Joey Walters, WR, Clemson, 1987 Leonard Harris, WR, Texas Tech, 1988-93 Tony Jones, WR, Texas, 1993 Malcolm Flovd (Seabron), WR, Fresno State, 1994-96 Isaac Byrd, WR, Kansas, 1997-99 Mike Leach, TE, William & Mary, 2000-01 Drew Bennett, WR, UCLA, 2002-06 Eric Moulds, WR, Mississippi State, 2007 Alge Crumpler, TE, North Carolina, 2008-09 Marc Mariani, WR, Montana, 2010-13 Rico Richardson, WR, Jackson State, 2014 Harry Douglas, WR, Louisville, 2015-17 Ryan Izzo, TE, Florida State, 2021

84

Jack Atchason, TE, Western Illinois, 1960 Ron McDole, DE, Nebraska, 1962 Bill Miller, DT, New Mexico Highlands, 1962 Ray Jacobs, DT, Howard Payne, 1963 Johnny Baker, LB, Mississippi State, 1963-66 Donnie Davis, TE, Southern, 1970 Mack Alston, TE, Maryland State, 1973 Billy Johnson, WR/KR, Widener, 1974-80 Mike Holston, WR, Morgan State, 1981-84 Herkie Walls, WR, Texas, 1985 Haywood Jeffires, WR, N.C. State, 1987-93 Webster Slaughter, WR, San Diego State, 1994 Haywood Jeffires, WR, N.C. State, 1995 Willie Davis, WR, Central Arkansas, 1997-98 Roell Preston, WR, Mississippi, 1999 Larry Brown, TE, Georgia, 1999-2000 Bashir Yamini, WR, Iowa, 2000 Chris Jackson, WR, Washington State, 2000 Shad Meier, TE, Kansas State, 2001-04 Ben Troupe, TE, Florida, 2005-07 Dwayne Blakley, TE, Missouri, 2008 Mark Jones, WR, Tennessee, 2009

Randy Moss, WR, Marshall, 2010 Taylor Thompson, TE, Southern Methodist, 2012-14 Corey Davis, WR, Western Michigan, 2017-20

85

Danny Brabham, LB, Arkansas, 1963-67 Floyd Rice, LB, Alcorn A&M, 1971-73 Tody Smith, DE, Southern California, 1974-76 Richard Ellender, WR, McNeese State, 1979 Carl Roaches, KR, Texas A&M, 1980-84 Drew Hill, WR, Georgia Tech, 1985-87 Chris Darrington, WR, Weber State*, 1987 Drew Hill, WR, Georgia Tech, 1988-91 Willie Drewrey, WR, West Virginia, 1993 Pat Carter, TE, Florida State, 1994 Derek Russell, WR, Arkansas, 1996-97 Derrick Mason, WR, Michigan State, 1998-2004 Gregg Guenther, TE, Southern California, 2005 Jonathan Orr, WR, Wisconsin, 2006 Jamie Petrowski, TE, Indiana State, 2007 Nate Washington, WR, Tiffin, 2009-14 Chase Coffman, TE, Missouri, 2015 MyCole Pruitt, TE, Southern Illinois, 2018-21

86

John White, TE, Texas Southern, 1960-61 Bucky Wegener, DT, Missouri, 1962-63 Stan Fanning, DE, Idaho, 1964 Robert Evans, E, Texas A&M, 1965 Monte Ledbetter, WR, N.W. Louisiana, 1967 Mac Haik, WR, Mississippi, 1968-71 Clifton McNeil, WR, Grambling, 1973 Nat Hawkins, WR, Nevada-Las Vegas, 1975 Mike Barber, TE, Louisiana Tech, 1977-81 Walt Arnold, TE, New Mexico, 1982 Herkie Walls, WR, Texas, 1983 Mike Akiu, WR, Hawaii, 1985-86 Oliver Williams, WR. Illinois*, 1987 Kenny Jackson, WR, Penn State, 1989 Alex Johnson, WR, Miami (Fla.), 1991 Corey Harris, WR, Vanderbilt, 1992 Damon Mays, WR, Missouri, 1992-93 Derek Russell, WR, Arkansas, 1995 Willie Davis, WR, Central Arkansas, 1996 Joey Kent, WR, Tennessee, 1997-99 Carl Pickens, WR, Tennessee, 2000 Justin McCareins, WR, Northern Illinois, 2001-03 Ben Troupe, TE, Florida, 2004 Roydell Williams, WR, Tulane, 2005-07 Daniel Graham, TE, Colorado, 2011 Chase Coffman, TE, Missouri, 2014 Andrew Turzilli, WR, Rutgers, 2015 Anthony Firkser, TE, Harvard, 2018-21

87

Charlie Hennigan, WR, N.W. Louisiana, 1961-66 Lionel Taylor, WR, New Mexico Highlands, 1967-68 Paul Zaeske, WR, North Park, 1969-70 Linzy Cole, WR, Texas Christian, 1971 Jim Butler, TE, Tulsa, 1972 Dave Smith, WR, Indiana (Pa.), 1972 Eddie Hinton, WR, Oklahoma, 1973 Emmett Edwards, WR, Kansas, 1975 Al Darby, WR, Florida, 1976 Conrad Rucker, TE, Southern, 1978-79 Dave Casper, TE, Notre Dame, 1980-83 Walt Arnold, TE, New Mexico, 1983 Jamie Williams, TE, Nebraska, 1984-87 Scott Eccles, TE, E. New Mexico*, 1987 Jamie Williams, TE, Nebraska, 1988 Bob Mrosko, TE, Penn State, 1989

Pat Coleman, WR, Mississippi, 1990-94 James McKeehan, TE, Texas A&M, 1995-97 Kevin Dyson, WR, Utah, 1998-2002 Tyrone Calico, WR, Middle Tennessee State, 2003-05

David Givens, WR, Notre Dame, 2006-07 Lavelle Hawkins, WR, California, 2008-12 Kevin Walter, WR, Eastern Michigan, 2013 Brett Brackett, TE, Penn State, 2014 Marc Mariani, WR, Montana, 2016 Eric Decker, WR, Minnesota, 2017 Geoff Swaim, TE, Texas, 2020-21

88

Albert Witcher, S, Baylor, 1960 Willard Dewveall, TE, Southern Methodist, 1961-64 Bob Poole, TE, Clemson, 1966-67 Ed Carrington, TE, Virginia, 1969 Claude Harvey, LB, Prairie View, 1970 Allen Aldridge, DE, Prairie View, 1972 Jim Beirne, WR, Purdue, 1975-76 Jimmie Giles, TE, Alcorn, 1977 Rich Caster, WR, Jackson State, 1978-80 Billy Brooks, WR, Oklahoma, 1981 Chris Dressel, TE, Stanford, 1983-86 Mitch Daum, TE, Wyoming, 1987 Chris Verhulst, TE, Chico State, 1988-89 Bernard Ford, WR, Central Florida, 1990 Gary Wellman, WR, Southern California, 1991-94 Jackie Harris, TE, N.E. Louisiana, 1998-99 Erron Kinney, TE, Florida, 2000-06 Ben Hartsock, TE, Ohio State, 2007 Craig Stevens, TE, California, 2008-15 Jace Amaro, TE, Texas Tech, 2016 Luke Stocker, TE, Tennessee, 2017-18 Marcus Johnson, WR, Texas, 2021

<u>89</u>

Bill Groman, WR, Heidelberg, 1960-62 Dobie Craig, WR, Howard Payne, 1964 George Kinney, DE, Wylie, 1965 Bill Groman, WR, Heidelberg, 1966 Alvin Reed, TE, Prairie View, 1967-72 Earl Thomas, WR/TE, Houston, 1976 Eddie Foster, WR, Houston 1977-78 Mike McCloskey, TE, Penn State, 1983-85 Jeff Parks, TE, Auburn, 1986-87 Gerald McNeil, WR, Baylor, 1990 Frank Miotke, WR, Grand Valley State, 1991 Webster Slaughter, WR, San Diego State, 1992-93 Reggie Brown, WR, Alabama State, 1994 Frank Wycheck, TE, Maryland, 1995-2003 Cooper Wallace, TE, Auburn, 2006 Jared Cook, TE, South Carolina, 2009-12 Richard Gordon, TE, Miami (Fla.), 2014 Matthew Mulligan, TE, Maine, 2014 Phillip Supernaw, TE, Ouachita Baptist, 2015-17 Cole Wick, TE, Incarnate Word, 2018 Tommy Hudson, TE, Arizona State, 2021

an

George Webster, LB, Michigan State, 1967-72
Daryle Skaugstad, DT, California-Berkeley, 1981-82
Bob Hamm, DE, Nevada-Reno, 1983-84
Toby Caston, LB, Louisiana State, 1987
Ezra Johnson, DE, Morris Brown, 1990-91
Kenny Davidson, DE, Louisiana State, 1994-95
James Roberson, DE, Florida State, 1996-98
Jevon Kearse, DE, Florida, 1999-2003
Randy Starks, DT, Maryland, 2004-07
Jevon Kearse, DE, Florida, 2008-09
Marcus Howard, DE, Georgia, 2010
Derrick Morgan, DE/OLB, Georgia Tech, 2010-11
Scott Solomon, DE, Rice, 2012

Antonio Johnson, DT, Mississippi State, 2013 DaQuan Jones, DL, Penn State, 2014-20 Naquan Jones, DT, Michigan State, 2021

91

Greg Sampson, T, Stanford, 1972-73 Johnny Meads, LB, Nicholls State, 1984-92 Josh Evans, DT, Alabama Birmingham, 1995-99, 2001 Albert Haynesworth, DT, Tennessee, 2002

Albert Haynesworth, DT, Tennessee, 2002 Anthony Dunn, DE, Northern Colorado, 2003 Travis LaBoy, DE, Hawaii, 2004-07 Jason Jones, DT, Eastern Michigan, 2008-11 Derrick Morgan, DE/OLB, Georgia Tech, 2012-18 Cameron Wake, OLB, Penn State, 2019 Larrell Murchison, DL, North Carolina State, 2020-21

92

Tom Briehl, LB, Stanford, 1985-87 Anthony Spears, DE, Portland State, 1989 Henry Ford, DE, Arkansas, 1994-2002 Albert Haynesworth, DT, Tennessee, 2003-08 Will Witherspoon, LB, Georgia, 2010-12 Ropati Pitoitua, DE, Washington State, 2013-15 Mehdi Abdesmad, DE, Boston College, 2016 Kevin Dodd, OLB, Clemson, 2017 Matt Dickerson, DE, UCLA, 2018-20 Ola Adeniyi, OLB, Toledo, 2021

<u>93</u>

Robert Lyles, LB, Texas Christian, 1984-90
Rick Graf, LB, Wisconsin, 1991-92
Jeremy Nunley, DE, Alabama, 1994-95
Mike Halapin, DT, Pittsburgh, 1996-97
Mike Sutton, DE, Louisiana State, 1998
Byron Frisch, DE, Brigham Young, 2000
Kevin Carter, DE, Florida, 2001-04
Kyle Vanden Bosch, DE, Nebraska, 2005-09
Jason Babin, DE, Western Michigan, 2010
Shaun Smith, DT, South Carolina, 2011
Mike Martin, DL, Michigan, 2012-15
Kevin Dodd, OLB, Clemson, 2016
Erik Walden, OLB, Middle Tennessee State, 2017
Reggie Gilbert, OLB, Arizona, 2019
Teair Tart, DT, Florida International, 2020-21

94

Frank Bush, LB, N.C. State, 1985-86
Charles Martin, DT, Livingston, 1987
Eric Larkin, T, Miami (Fla.)*, 1987
Glenn Montgomery, DT, Houston, 1989-95
Kendrick Burton, DE, Alabama, 1996
Mike Frederick, DE, Virginia, 1999
Juqua Thomas, DE, Oklahoma State, 2001-04
Jesse Mahelona, DT, Tennessee, 2006-07
Bryce Fisher, DE, Air Force, 2007
Sen'Derrick Marks, DT, Auburn, 2009-12
Sammie Hill, DT/NT, Stillman, 2013-15
Austin Johnson, DL, Penn State, 2016-19
Jack Crawford, DE, Penn State, 2020
Amani Bledsoe, DE, Oklahoma, 2021

<u>95</u>

Allen Aldridge, DE, Prairie View, 1971
William Fuller, DE, North Carolina, 1986-87
Dwain Turner, DT, Rice*, 1987
William Fuller, DE, North Carolina, 1988-93
Kanavis McGhee, DE, Colorado, 1995
Joe Salave'a, DT, Arizona, 1998-2001
Bo Schobel, DE, Texas Christian, 2004-05
Josh Savage, DE, Utah, 2006
William Hayes, DE, Winston-Salem State, 2008-11
Kamerion Wimbley, DE/OLB, Florida State, 2012-14

Angelo Blackson, DE, Auburn, 2015-16 David King, DE, Oklahoma, 2017 Anthony Rush, DT, Alabama-Birmingham, 2021 Eli Ankou, DT, UCLA, 2021 Kyle Peko, DT, Oregon State, 2021

<u>96</u>

Sean Jones, DE, Northeastern, 1988-93 Gary Walker, DT, Auburn, 1995-98 Mike Jones, DT/DE, N.C. State, 1999 Keith Embray, DE, Utah, 2000-01 James Atkins, DT, Virginia Union, 2002-03 Jared Clauss, DT, Iowa, 2004-05 Robaire Smith, DT, Michigan State, 2006 Antonio Johnson, DT, Mississippi State, 2007 Corey Simon, DT, Florida State, 2007 Kevin Vickerson, DT, Michigan State, 2007-09 Amon Gordon, DT, Stanford, 2010 Malcolm Sheppard, DT, Arkansas, 2010-11 DaJohn Harris, DT, Southern California, 2012 Al Woods, NT, Louisiana State, 2014-16 Sylvester Williams, NT, North Carolina, 2017 Bennie Logan, DL, Louisiana State, 2018 Brent Urban, DE, Virginia, 2019 Joey Ivie, DT, Florida, 2019 Denico Autry, DL, Mississippi State, 2021

97

Mike Johnson, DE, Illinois, 1984-85 Robert Banks, DE, Notre Dame, 1988 Lee Williams, DE, Bethune-Cookman, 1991-93 Bryant Mix, DT, Alcorn State, 1996-97 Jason Fisk, DT, Stanford, 1999-2001 Carlos Hall, DE, Arkansas, 2002-04 Tony Brown, DT, Memphis, 2006-10 Karl Klug, DT, Iowa, 2011-17 Darius Kilgo, NT, Maryland, 2018 Isaiah Mack, DT, Chattanooga, 2019-20 Caraun Reid, DT, Princeton, 2021 Kevin Strong, DE, Texas-San Antonio, 2021

98

Mark Studaway, DE, Tennessee, 1984
Lynn Madsen, DE, Washington, 1986
Rayford Cooks, DE, North Texas State*, 1987
Natu Tuatagaloa, DT/DE, California, 1995
Pratt Lyons, DT/DE, Troy State (Ala.), 1997-98
Robaire Smith, DT, Michigan State, 2000-03
Antwan Odom, DE, Alabama, 2004-07
Dave Ball, DE, UCLA, 2008-12
Lavar Edwards, DE, Louisiana State, 2013
Brian Orakpo, LB, Texas, 2015-18
Jeffery Simmons, DT, Mississippi State, 2019-2021

99

Ernie Ladd, DT, Grambling, 1966
Doug Smith, DT, Auburn, 1985-92
Robert Young, DE, Mississippi State, 1996
Kenny Holmes, DE, Miami (Fla.), 1997-2000
Kris Kocurek, DT, Texas Tech, 2001-02
Rien Long, DT, Washington State, 2003-06
Demetrin Veal, DT, Tennessee, 2007
Amon Gordon, DT, Stanford, 2008
Eric Bakhtiari, DE, San Diego, 2009
Marques Douglas, DT, Howard, 2010
Jurrell Casey, DT, Southern California, 2011-19
Jadeveon Clowney, OLB, South Carolina, 2020
Rashad Weaver, OLB, Pittsburgh, 2021

* Played in replacement games only

ALL-TIME PRACTICE SQUAD PLAYERS

1989	(Bold denotes pro	moted to active roster)	Florine, Ron	Т	Ford, Willie	DB
Bell Billy 1909						
Bell, Billy CB Stanflery, John LB Stanflery, John TE S		1989	· · · · · · · · · · · · · · · · · · ·		· ·	
Brantley, John	Bell, Billy		O .			
	Brantley, John	LB	Sanders, Chris	I E		
Adams Luis List L	Hartlieb, Chuck	QB			′	=
	•					
Spears, Anthony		_			**	
1990 1990						
1990 Schaft, Tim	Spears, Anthony	DE				
Toology			· ·			2002
Bands, Joby Coleman, Pat Fibrury, Keith Composition Fibrury Fibr		<u>1990</u>			Plaklay Dwayna	
1995	Banes, Joey		wasnington, n.J.	'	31	
Finding Refin Lib El	Coleman, Pat			4000		
Floding Scott						
Libyd, 2006 Ris Gishert, Lornine G Slack, Reggie Gishert, Lornine Lib Syryder, Shent Lib Syryder, Shent 1991 Sackson, Brad Lib Syryder, Shent Syryder, Shent Lib Syryder, Shent Syryder, Shen						
Stack, Reggie QB	,					
Sack, Reggie	· ·		The state of the s			
1991 Anderson, Herbie Johnson, Ezra DE Ward, Chris DE Lewis, Jarmaine WR Law Lewis, Jarmaine DE Lowe, Ormare DE DE Lowe, Ormare DE L						RB
1991 Anderson, Herbile CB DE DE DE DE De De De De	Snyder, Brent	QB	3.			LB
Anderson, Herbie DE DE Down, Olmare DE De Down, Carra DE DE De De De De De De			' '		Lewis, Jermaine	WR
Anderson, Hernbe Johnson, Ezra Johnson, Ezra Rocker, David Johnson, Seggie Rocker, David Johnson, Roggie Rocker, David Johnson, Roggie Rocker, Rod Johnson, Roggie Rocker, Rod Johnson, Roggie Rocker, Rod Roberts, Cleve Johnson, Shawn McCopy Berek Payton, Jarrett Robert, WR Payton, Jarrett Robert, WR Payton, Jarrett Robert, WR Payton, Jarrett Robert, WR Payton, Jarret Robert, WR Payton, Jarret Robert, WR Payton, Jarret Robert, WR Payton, Jaren Robe		<u>1991</u>			Lowe, Omare	DB
Done	Anderson, Herbie	СВ			Portis, Marico	
Slack, Reggie	Johnson, Ezra	DE	vvaiu, Cilis	DE	Powell, Jamal	
Thomas, Scott T				4000		
Mellman, Gary	Slack, Reggie					
1992 Gold, Garett FB Gold, Garett FB Gold, Garett FB Jonielsen, Lane WR Page, Craig C Danielsen, Lane Deve, Todd WR Danielsen, Lane Deve, Todd WR Danielsen, Lane Danielsen,	·				Walker, Marquise	WR
1992 Jones, Chris LB Danielsen, Lane WR WR Danielsen, Lane WR Herring, Isaac T Johnson, Shawn DE Gisler, Mike G Walker, Rod DT Johnson, Shawn DE Green, Anthony WR Wrater, Brad Ware, Brad DT Kramer, Jordan LB LeJeune, Norman LEJeune, N	Wellman, Gary	WR				
1992						2004
Salley, Mario WR Page, Craig C Danielsen, Lane WR Page, Craig C Devoe, Todd WR Page, Craig C C Devoe, Todd WR Page, Craig C C C C C C C C C		1992	· ·		Cramer, Casev	
Page, Clargy Page	Bailey, Mario		· ·			WR
Roberts, Cleve		WR			Devoe, Todd	WR
Davis, Anthony Cisler, Mike G Gisler, Mike G Gisler, Mike G Gray, Terry G G Green, Anthony WR Mays, Damon WR Pharms, Charles S Coleman, Chris Dearth, James TE Sandy, Justin S Spencer, Cody LB Sandy, Justin S Spencer, Cody LB Sandy, Justin S Spencer, Cody LB LB LB LB LB LB LB L	Campbell, Joe	RB	**		Herring, Isaac	Т
Mare	Davis, Anthony	LB	· · · · · · · · · · · · · · · · · · ·		Johnson, Shawn	DE
Creen, Anthony WR Mays, Damon WR Pharms, Charles S Coleman, Chris WR Portis, Marico Gavadza, Jason TE Spencer, Cody LB Spencer, Cody Spencer, Cody LB Spencer, Cody Spencer, Cody LB	Gisler, Mike	G	*		Kramer, Jordan	LB
Mays, Damon	Gray, Terry	_	Wale, Diau	3	LeJeune, Norman	S
Pharms, Charles				0000		
1993 1993 1993 1993 1993 1993 1993 1993 1994 1994 1994 1994 1994 1995 1995 1995 1996 1995 1996	• '					
1993	Pharms, Charles	S	· ·			
Aldridge, Melvin S						
Aldridge, Melvin Benton, Gerald WR Leach, Mike TE McCullough, Andy WR Maston, Le'Shai RB Page, Craig C Bergeron, David LB Bergeron,		1993				
Denton, Gerald WR	Aldridge Melvin				Swaggert, Brent	ı
Martin, Emanuel Maston, Le'Shai CB RB McCullough, Andy Page, Craig WR Anderson, Jason WR Neal, Jeff Truitt, Leroy G/T Rafferty, Ian G Walker, Rod DT Harris, Antoine Douglas, Robert FB Williams, James DB Walker, Rod DT Harris, Antoine DB Williamson, Lee QB Alexander, Dan RB Payton, Jarrett RB Bailey, Mario WR Arp, Donovan DT Randall, Marcus S Barnes, Tomur Hall, Lemanski LB Combs, Derek DT Rodriguez, Joel C Hall, Lemanski LB Combs, Derek BB Sandy, Justin S Jennings, Willie DT Costa, Dave G Small, O.J. WR Williamson, Lee QB Kocurek, Kris DT Thomas, Sloan WR Brown, Charlie RB Taylor, Chris WR Brown, Charlie RB Thomas, Tarlos T Thurman, Andrae White, Marcus Brown, Charlie RB White, Reggi			· ·			
Maston, Le'Shai Neal, Jeff G/T Truitt, Leroy T Williams, James Williamson, Lee DB Walker, Rod Yamini, Bashir CB Bailey, Mario Barnes, Tomur Hall, Lemanski Jennings, Willie Williamson, Lee RB Williamson, Lee CB Combs, Derek Costa, Dave Williamson, Lee Costa, Dave Williamson, Lee RB Costa, Dave Williamson, Lee RB Costa, Dave Wourek, Kris DT Natkin, Brian Natkin, Brian Natkin, Brian Natkin, Brian TE Thomas, Sloan Thomas, Sloan Thomas, Tarlos Thoma						<u>2005</u>
Neal, Jeff Truitt, Leroy			Page Crain		Anderson, Jason	
Truit, Leroy Williams, James Williamson, Lee Williamson, Lee QB Alexander, Dan Arp, Donovan Barnes, Tomur Hall, Lemanski Jennings, Willie DT Costa, Dave GB Kocurek, Kris Natkin, Brian Patu, Saul Patu, Saul Patu, Saul DT Thomas, Tarlos Thurman, Andrae WR Natkin, Brian Patu, Saul DT Thomas, Tarlos Thurman, Andrae WR Thomas, Tarlos Thurman, Andrae WR WR Thomas, Tarlos Thweatt, Byron White, Reggie WR Aldridge, Kevin Atkins, James Branch, Bruce Mauck, Matt QB Harris, Antoine Leverette, Otis DE Mauck, Matt QB Nack, Matt QB Mauck, Matt QB Nack, Matt QB Combs De Mauck, Matt QB Nack, Matt QB Nande, Terna LB Lougals, Robert FB FB Harris, Antoine DB Leverette, Otis DE Mauck, Matt QB Narrett RB Sandy, Justin S Sandy, Justin S Sandy, Justin S Sandy, Justin S Sandl, O.J. WR Thomas, Sloan Thurman, Andrae WR White, Marcus DT Conover, Sean Ganther, Quinton RB Geisinger, Justin G Geisinger, Justin G Matua, Fred G Matua, Fred G Mauck, Matt QB Nande, Terna LB	Neal, Jeff			G		
Williamson, Lee Williamson, Lee Williamson, Lee QB Alexander, Dan Arp, Donovan CB Chambers, Derrick DT Combs, Derek RB Sandy, Justin Senings, Willie DT Costa, Dave GB Natkin, Brian Natkin, Brian Patu, Saul Patu, Saul Brown, Charlie Evans, Josh Harden, Linc Lunc Lunc Lunc Lunc Lunc Lunc Lunc Lu	Truitt, Leroy	Т	**			
Williamson, Lee QB 2001 Alexander, Dan Arp, Donovan Barnes, Tomur Hall, Lemanski Jennings, Willie Williamson, Lee QB RB RB RB RB Randall, Marcus S Chambers, Derrick DT Rodriguez, Joel C Combs, Derek RB Sandy, Justin S Costa, Dave G Kocurek, Kris DT Thomas, Sloan WR Natkin, Brian TE Thurman, Andrae WR Natkin, Brian TE Thurman, Andrae WR Brown, Charlie Evans, Josh Harden, Linc LB LB Lundy, Dennis RB Lundy, Dennis RB Richardson, C.J. Strong, Jasper WR Aldridge, Kevin Atkins, James DT Mauck, Matt Newberry, Jared RB Payton, Jarrett RB Payton, Jarrett RB Payton, Jarrett RB Sandy, Justin S Sandy, Justin S Sandl, O.J. WR WR Thomas, Sloan WR Thomas, Sloan WR Thurman, Andrae White, Marcus DT Conover, Sean Ganther, Quinton RB Geisinger, Justin G Geisinger, Justin G Geisinger, Justin G Geisinger, Justin G Mauck, Matt QB Matua, Fred G Matua, Fred G Matua, Fred G Matua, Fred G Mauck, Matt QB Nande, Terna LB	Williams, James	DB			· ·	
Bailey, Mario Barnes, Tomur Hall, Lemanski Jennings, Willie Williamson, Lee Brown, Charlie Evans, Josh Harden, Linc Logan, James Lundy, Dennis Rundy, Joele Combon, Joele	Williamson, Lee	QB	,		' '	
Bailey, Mario Barnes, Tomur Hall, Lemanski Jennings, Willie Williamson, Lee Brown, Charlie Evans, Josh Harden, Linc Logan, James Lundy, Dennis RB Railey, Mario RB Arp, Donovan Arp, Donovan Arp, Donovan Arp, Donovan Chambers, Derrick Combs, Derek RB Combs, Derek RB Sandy, Justin S Sandly, Justin S Sandly, Justin S Sandly, Justin S Small, O.J. WR Williamson, Lee WR Natkin, Brian TE Thurman, Andrae WR WR Taylor, Chris Thomas, Sloan Thurman, Andrae WR White, Marcus DT Thomas, Sloan Thurman, Andrae WR White, Marcus DT Thomas, Sloan Thurman, Andrae WR White, Marcus DT Thomas, Sloan RB RB RB RB RB Taylor, Chris Thomas, Tarlos Thurman, Andrae WR White, Marcus DT Conover, Sean Ganther, Quinton Ganther, Quinton RB RB RB Richardson, C.J. S Strong, Jasper WR Aldridge, Kevin Atkins, James Branch, Bruce CB Nande, Terna LB				2001		
Bailey, Mario Barnes, Tomur Hall, Lemanski Jennings, Willie Williamson, Lee Brown, Charlie Evans, Josh Harden, Linc Logan, James Lundy, Dennis Richardson, C.J. Strong, Jasper MRR Arp, Donovan Arp, Donovan Charlie Chambers, Derrick Combs, Derek RB Combs, Derek RB Coombs, Derek RB Coombs, Derek RB Coombs, Derek RB Coombs, Derek RB Cootsta, Dave RB Cootsta, Dave RB Cootsta, Dave RB RB RS Roctrek, Kris DT Thomas, Sloan Thurman, Andrae WR White, Marcus DT White, Marcus DT Thomas, Tarlos T T Agulor, Chris T Berown, Charlie Evans, Josh WR Aldridge, Kevin Atkins, James DT Matua, Fred G Matua, Fred G Mauck, Matt QB Mauck, Matt QB Mauck, Matt QB Nande, Terna LB		1994	Alexander Den		31	
Barnes, Tomur Hall, Lemanski Jennings, Willie Williamson, Lee CB LB Combs, Derek Combs, Derek RB Costa, Dave RC Kocurek, Kris Natkin, Brian Patu, Saul DT Thomas, Sloan Thurman, Andrae WR Taylor, Chris Thomas, Tarlos Thomas, Tarlos Thomas, Tarlos Thomas, Tarlos Thweatt, Byron Harden, Linc Logan, James Lundy, Dennis RB Richardson, C.J. Strong, Jasper Chambers, Derrick RB Combs, Derek RB Cootsta, Dave RB Kocurek, Kris DT Thomas, Sloan Thurman, Andrae WR WR Thomas, Tarlos T Thomas, Tarlos T Thweatt, Byron White, Reggie RB Conover, Sean Ganther, Quinton RB Geisinger, Justin Harris, Antoine CB Nadua, Fred G Matua, Fred G Mauck, Matt QB Branch, Bruce CB Nande, Terna LB	Bailey. Mario					
Hall, Lemanski Jennings, Willie Williamson, Lee LB Combs, Derek Costa, Dave G Small, O.J. WR WR Williamson, Lee RB Kocurek, Kris Natkin, Brian FE Thurman, Andrae WR Patu, Saul DT White, Marcus DT White, Marcus DT White, Marcus DT Thomas, Tarlos T Thomas, Tarlos T Thomas, Tarlos T Thomas, Tarlos T Thuran, Andrae WR Evans, Josh Harden, Linc Logan, James Lundy, Dennis RB Richardson, C.J. Strong, Jasper WR Aldridge, Kevin Atkins, James Branch, Bruce CB Nande, Terna LB Mauck, Matt QB Nande, Terna LB LB Nande, Terna LB					,	
Jennings, Willie Williamson, Lee QB Kocurek, Kris DT Thomas, Sloan WR Kocurek, Kris DT Thomas, Sloan Thurman, Andrae WR Natkin, Brian Patu, Saul DT White, Marcus DT White, Marcus DT Taylor, Chris Thomas, Tarlos Theath, Linc LB LB Logan, James LB Lundy, Dennis RB Richardson, C.J. Strong, Jasper WR Aldridge, Kevin Atkins, James DT Mauck, Matt QB Branch, Bruce Costa, Dave Ge Small, O.J. WR Thomas, Sloan WR Thomas, Sloan Thurman, Andrae WR Thurman, Andrae WR Conover, Sean Ganther, Quinton RB Geisinger, Justin Harris, Antoine CB Matua, Fred G Matua, Fred G Mauck, Matt QB Branch, Bruce CB Nande, Terna LB	•		· · · · · · · · · · · · · · · · · · ·			
Williamson, Lee QB Kocurek, Kris Natkin, Brian TE Thurman, Andrae WR Patu, Saul DT White, Marcus Thomas, Sloan Thurman, Andrae WR Thurman, Andrae Thurman, Andrae WR WR Thurman, Andrae WR WR Thurman, Andrae WR WR Thurman, Andrae WR Conover, Sean Ganther, Quinton RB Lundy, Dennis RB Richardson, C.J. Strong, Jasper WR Aldridge, Kevin Atkins, James DT Mauck, Matt QB Branch, Bruce CB Nande, Terna LB MR Natkin, Brian TE Thomas, Sloan Thurman, Andrae WR Conover, Sean Ganther, Quinton Geisinger, Justin Harris, Antoine CB Matua, Fred G Mauck, Matt QB Nande, Terna LB			· · · · · · · · · · · · · · · · · · ·			
Brown, Charlie Evans, Josh Harden, Linc Logan, James Lundy, Dennis Richardson, C.J. Strong, Jasper RB Aldridge, Kevin Atkins, James Brown, Charlie Evans, Josh Harden, Linc LB	Williamson, Lee	QB				
Brown, Charlie RB Evans, Josh DT Harden, Linc LB Lundy, Dennis RB Richardson, C.J. S Strong, Jasper WR Patu, Saul DT White, Marcus DT Conover, Sean Ganther, Quinton RB Geisinger, Justin Harris, Antoine CB Matua, Fred G Matua, Fred G Matua, Fred G Mauck, Matt QB Branch, Bruce CB Nande, Terna LB						
Brown, Charlie RB DT Harden, Linc LB Logan, James Lundy, Dennis Richardson, C.J. S Strong, Jasper WR Atkins, James DT Mauck, Matt QB Branch, Bruce CB Nande, Terna LB Branch, Bruce CB Nande, Terna LB Conover, Sean Ganther, Quinton RB CC Conover, Sean Ganther, Quinton RB Geisinger, Justin Harris, Antoine CB Matua, Fred G Matua, Fred G Mauck, Matt QB Branch, Bruce CB Nande, Terna LB		1995	*		′	
Evans, Josh DT Harden, Linc LB Logan, James LB Lundy, Dennis RB Richardson, C.J. S Strong, Jasper WR Atkins, James DT Mauck, Matt QB Branch, Bruce CB Nande, Terna LB Conover, Sean Ganther, Quinton RB Matua, Fred G Mauck, Matt QB Branch, Bruce CB Nande, Terna LB	Brown Charlie		· ·		,	
Harden, Linc Logan, James Lundy, Dennis Richardson, C.J. Strong, Jasper Harden, Linc LB White, Reggie Thweatt, Byron White, Reggie RB	·		* '			2006
Logan, James Lundy, Dennis Richardson, C.J. Strong, Jasper White, Reggie RB Ganther, Quinton Geisinger, Justin Harris, Antoine CB Matua, Fred G Mauck, Matt QB Branch, Bruce CB Nande, Terna LB	•		· ·		Conover See	
Lundy, Dennis Richardson, C.J. Strong, Jasper WR Aldridge, Kevin Atkins, James Branch, Bruce CB Nande, Terna RB Geisinger, Justin G Harris, Antoine CB Matua, Fred G Mauck, Matt QB Nande, Terna LB	·		White, Reggie	RB		
Richardson, C.J. S Strong, Jasper WR Aldridge, Kevin Atkins, James Branch, Bruce CB Matua, Fred Mauck, Matt QB Nande, Terna LB					•	
Strong, Jasper WR Aldridge, Kevin DE Matua, Fred G Mauck, Matt QB Branch, Bruce CB Nande, Terna LB	-			2002	•	
Atkins, James DT Mauck, Matt QB Branch, Bruce CB Nande, Terna LB						
1996 Branch, Bruce CB Nande, Terna LB	- •		• •			
TE D. TE		1996				
7	Cole. Lee		· · · · · · · · · · · · · · · · · · ·			
	,		1		1	

ALL-TIME PRACTICE SQUAD PLAYERS

Ross, Richie	WR	Ittersagen, Pete	СВ	Smallwood, Yawin	LB
· ·				*	
Snell, Isaac	G	Matthews, Kevin	C	Sorensen, Brad	QB
Toone, Spencer	LB	Rolle, Myron	S	Staples, Justin	LB
Wallace, Cooper	TE	Trahan, Patrick	LB	Sutton, Chaz	LB
				Tanney, Alex	QB
	2007				
	<u>2007</u>	<u>2011</u>		004E	
Allred, Colin	LB	Donaldson, Herb	RB	<u>2015</u>	
Birdine, Larry	DE			Ankrah, Jason	OLB
Cain, Jeremy	LB/FB	Durand, Ryan	G	Aubrey, Josh	S
Campbell, Kurt	LB	Egboh, Pannel	DE	Cudjoe-Virgill, Yannik	OLB
		Graham, Cameron	TE	, ,	
Cole, Marquice	СВ	Johnson, Robert	S	Farrell, Dillon	C/G
Ealy, Biren	WR	Kirkendoll, James	WR	Fluellen, David	RB
Ganther, Quinton	RB	Kropog, Troy	T	Greene, Kevin	TE
Martin, Ingle	QB			Harwell, Nick	WR
Matua, Fred	G	Preston, Michael	WR	Kafka, Mike	QB
Murphy, Jason	C	Wheatley, Terrence	CB	Lutman, Gavin	WR
	Ť				
Otto, Mike		2042		Matias, Josue	G
Pakulak, Glenn	Р	<u>2012</u>		McBride, Tre	WR
Petrowski, Jamie	TE	Alexander, Alvester	RB	Pierce-Brewster, Markus	LB
Snell, Isaac	G	Barden, Brandon	TE	Poehls, Will	T
Vickerson, Kevin	DT	Borel, Diondre	WR	Renner, Brvn	QB
Wallace, Cooper	TE	Clayton, Zach	DT	Richardson, Rico	WR
Winkler, Ulrich	DE	Creer, Lennon	RB	Richardson, Shaquille	СВ
		DeGeare, Chris	G	Staples, Justin	LB
	2008	Evans, Darren	RB	Tavai, J.R.	OLB
5 " 0		Gibson, Thaddeus	DE	Webb, B.W.	СВ
Bennett, Charles	DE	Hazelton, Vidal	WR	Westbrook, Tevin	TE
Datish, Doug	C/G	Horn, Tyler	C	Westbrook, Tevili	
Davis, Tanard	СВ				
Ealy, Biren	WR	Mohamed, Mike	LB	2016	
Gordon, Amon	DT	Mooney, Collin	FB	Abdesmad, Mehdi	DE
•	DB	Preston, Michael	WR		G
Harris, Tuff		Tuimaunei, Suaesi	S	Barton, Karim	
Johnson, Antonio	DT	Webb, Martell	TE	Brown, Kourtnei	OLB
Jones, Derrick	DT	Wilson, Tracy	S	Cunningham, Jerome	TE
Martin, Ingle	QB	wiison, macy	3	Fluellen, David	RB
Mulligan, Matthew	TE			Krause, Jonathan	WR
•		0040		,	WR
Murnhy Jacon	C	201.5	•	l Aslia Iordan	
Murphy, Jason	C	2013		Leslie, Jordan	
Parsons, Preston	QB	Adams, Jeff	Т	Marz, Tyler	Т
Parsons, Preston Petrowski, Jamie	QB TE	Adams, Jeff Anunoby, Chigbo	T DT	Marz, Tyler Maye, K.J.	T WR
Parsons, Preston	QB	Adams, Jeff	Т	Marz, Tyler	Т
Parsons, Preston Petrowski, Jamie Velasco, Fernando	QB TE	Adams, Jeff Anunoby, Chigbo	T DT	Marz, Tyler Maye, K.J.	T WR
Parsons, Preston Petrowski, Jamie	QB TE C/G	Adams, Jeff Anunoby, Chigbo Baker, George Charles, Stefan	T DT CB DT	Marz, Tyler Maye, K.J. McBride, Tre McKinnon, Jeremiah	T WR WR CB
Parsons, Preston Petrowski, Jamie Velasco, Fernando	QB TE C/G CB	Adams, Jeff Anunoby, Chigbo Baker, George Charles, Stefan Copeland, Brandon	T DT CB DT LB	Marz, Tyler Maye, K.J. McBride, Tre McKinnon, Jeremiah Patrick, Ronald	T WR WR CB C
Parsons, Preston Petrowski, Jamie Velasco, Fernando	QB TE C/G	Adams, Jeff Anunoby, Chigbo Baker, George Charles, Stefan Copeland, Brandon Gaskins, Kendall	T DT CB DT LB RB	Marz, Tyler Maye, K.J. McBride, Tre McKinnon, Jeremiah Patrick, Ronald Reed, Kalan	T WR WR CB C CB
Parsons, Preston Petrowski, Jamie Velasco, Fernando Williams, Cary	QB TE C/G CB	Adams, Jeff Anunoby, Chigbo Baker, George Charles, Stefan Copeland, Brandon Gaskins, Kendall Horn, Tyler	T DT CB DT LB RB C/G	Marz, Tyler Maye, K.J. McBride, Tre McKinnon, Jeremiah Patrick, Ronald Reed, Kalan Riggs, Cody	T WR WR CB C CB
Parsons, Preston Petrowski, Jamie Velasco, Fernando Williams, Cary	QB TE C/G CB	Adams, Jeff Anunoby, Chigbo Baker, George Charles, Stefan Copeland, Brandon Gaskins, Kendall Horn, Tyler Johnson, Oscar	T DT CB DT LB RB C/G G	Marz, Tyler Maye, K.J. McBride, Tre McKinnon, Jeremiah Patrick, Ronald Reed, Kalan Riggs, Cody Riley, Curtis	T WR WR CB C CB CB
Parsons, Preston Petrowski, Jamie Velasco, Fernando Williams, Cary Bakhtiari, Eric Ball, Lance	QB TE C/G CB 2009 DE RB	Adams, Jeff Anunoby, Chigbo Baker, George Charles, Stefan Copeland, Brandon Gaskins, Kendall Horn, Tyler	T DT CB DT LB RB C/G G	Marz, Tyler Maye, K.J. McBride, Tre McKinnon, Jeremiah Patrick, Ronald Reed, Kalan Riggs, Cody Riley, Curtis Smith, D'Joun	T WR WR CB C CB CB
Parsons, Preston Petrowski, Jamie Velasco, Fernando Williams, Cary Bakhtiari, Eric Ball, Lance Booty, John David	QB TE C/G CB 2009 DE RB QB	Adams, Jeff Anunoby, Chigbo Baker, George Charles, Stefan Copeland, Brandon Gaskins, Kendall Horn, Tyler Johnson, Oscar	T DT CB DT LB RB C/G G	Marz, Tyler Maye, K.J. McBride, Tre McKinnon, Jeremiah Patrick, Ronald Reed, Kalan Riggs, Cody Riley, Curtis	T WR WR CB C CB CB
Parsons, Preston Petrowski, Jamie Velasco, Fernando Williams, Cary Bakhtiari, Eric Ball, Lance Booty, John David Brown, Kareem	QB TE C/G CB 2009 DE RB QB DL	Adams, Jeff Anunoby, Chigbo Baker, George Charles, Stefan Copeland, Brandon Gaskins, Kendall Horn, Tyler Johnson, Oscar Kearse, Frank	T DT CB DT LB RB C/G G	Marz, Tyler Maye, K.J. McBride, Tre McKinnon, Jeremiah Patrick, Ronald Reed, Kalan Riggs, Cody Riley, Curtis Smith, D'Joun Staples, Justin	T WR WR CB C CB CB
Parsons, Preston Petrowski, Jamie Velasco, Fernando Williams, Cary Bakhtiari, Eric Ball, Lance Booty, John David Brown, Kareem Durand, Ryan	QB TE C/G CB 2009 DE RB QB DL G	Adams, Jeff Anunoby, Chigbo Baker, George Charles, Stefan Copeland, Brandon Gaskins, Kendall Horn, Tyler Johnson, Oscar Kearse, Frank Netter, Al Ojomo, Adewale	T DT CB DT LB RB C/G G DT T DE	Marz, Tyler Maye, K.J. McBride, Tre McKinnon, Jeremiah Patrick, Ronald Reed, Kalan Riggs, Cody Riley, Curtis Smith, D'Joun Staples, Justin Tanney, Alex	T WR WR CB C CB CB LB QB
Parsons, Preston Petrowski, Jamie Velasco, Fernando Williams, Cary Bakhtiari, Eric Ball, Lance Booty, John David Brown, Kareem Durand, Ryan Edison, Dominiqu	QB TE C/G CB 2009 DE RB QB DL G G WR	Adams, Jeff Anunoby, Chigbo Baker, George Charles, Stefan Copeland, Brandon Gaskins, Kendall Horn, Tyler Johnson, Oscar Kearse, Frank Netter, Al Ojomo, Adewale Preston, Michael	T DT CB DT LB RB C/G G DT T DE WR	Marz, Tyler Maye, K.J. McBride, Tre McKinnon, Jeremiah Patrick, Ronald Reed, Kalan Riggs, Cody Riley, Curtis Smith, D'Joun Staples, Justin Tanney, Alex Tavai, J.R.	T WR WR CB C CB CB DB CB LB QB
Parsons, Preston Petrowski, Jamie Velasco, Fernando Williams, Cary Bakhtiari, Eric Ball, Lance Booty, John David Brown, Kareem Durand, Ryan	QB TE C/G CB 2009 DE RB QB DL G G WR	Adams, Jeff Anunoby, Chigbo Baker, George Charles, Stefan Copeland, Brandon Gaskins, Kendall Horn, Tyler Johnson, Oscar Kearse, Frank Netter, Al Ojomo, Adewale Preston, Michael Ross, Rashad	T DT CB DT LB RB C/G G DT T DE WR	Marz, Tyler Maye, K.J. McBride, Tre McKinnon, Jeremiah Patrick, Ronald Reed, Kalan Riggs, Cody Riley, Curtis Smith, D'Joun Staples, Justin Tanney, Alex	T WR WR CB C CB CB LB QB
Parsons, Preston Petrowski, Jamie Velasco, Fernando Williams, Cary Bakhtiari, Eric Ball, Lance Booty, John David Brown, Kareem Durand, Ryan Edison, Dominiqu	QB TE C/G CB 2009 DE RB QB DL G G WR	Adams, Jeff Anunoby, Chigbo Baker, George Charles, Stefan Copeland, Brandon Gaskins, Kendall Horn, Tyler Johnson, Oscar Kearse, Frank Netter, Al Ojomo, Adewale Preston, Michael Ross, Rashad Schiltz, Adam	T DT CB DT LB RB C/G G DT T DE WR WR TE	Marz, Tyler Maye, K.J. McBride, Tre McKinnon, Jeremiah Patrick, Ronald Reed, Kalan Riggs, Cody Riley, Curtis Smith, D'Joun Staples, Justin Tanney, Alex Tavai, J.R. Woods, Antwaun	T WR WR CB C CB CB DB CB LB QB
Parsons, Preston Petrowski, Jamie Velasco, Fernando Williams, Cary Bakhtiari, Eric Ball, Lance Booty, John David Brown, Kareem Durand, Ryan Edison, Dominiqu Ferguson II, Rodne King, Mitch	QB TE C/G CB 2009 DE RB QB DL G B DL G WR Y RB DT	Adams, Jeff Anunoby, Chigbo Baker, George Charles, Stefan Copeland, Brandon Gaskins, Kendall Horn, Tyler Johnson, Oscar Kearse, Frank Netter, Al Ojomo, Adewale Preston, Michael Ross, Rashad Schiltz, Adam Smith, Rusty	T DT CB DT LB RB C/G G DT T DE WR WR TE QB	Marz, Tyler Maye, K.J. McBride, Tre McKinnon, Jeremiah Patrick, Ronald Reed, Kalan Riggs, Cody Riley, Curtis Smith, D'Joun Staples, Justin Tanney, Alex Tavai, J.R. Woods, Antwaun	T WR WR CB C CB CB DB CB LB QB
Parsons, Preston Petrowski, Jamie Velasco, Fernando Williams, Cary Bakhtiari, Eric Ball, Lance Booty, John David Brown, Kareem Durand, Ryan Edison, Dominiqu Ferguson II, Rodne King, Mitch Morris, Phillip	QB TE C/G CB 2009 DE RB QB DL G B DL G WR Y RB DT WR	Adams, Jeff Anunoby, Chigbo Baker, George Charles, Stefan Copeland, Brandon Gaskins, Kendall Horn, Tyler Johnson, Oscar Kearse, Frank Netter, Al Ojomo, Adewale Preston, Michael Ross, Rashad Schiltz, Adam	T DT CB DT LB RB C/G G DT T DE WR WR TE	Marz, Tyler Maye, K.J. McBride, Tre McKinnon, Jeremiah Patrick, Ronald Reed, Kalan Riggs, Cody Riley, Curtis Smith, D'Joun Staples, Justin Tanney, Alex Tavai, J.R. Woods, Antwaun	T WR WR CB CB CB DB CB LB QB OLB NT
Parsons, Preston Petrowski, Jamie Velasco, Fernando Williams, Cary Bakhtiari, Eric Ball, Lance Booty, John David Brown, Kareem Durand, Ryan Edison, Dominiqu Ferguson II, Rodne King, Mitch Morris, Phillip Rivera, Mike	QB TE C/G CB 2009 DE RB QB DL G B UR G WR Y RB DT WR LB	Adams, Jeff Anunoby, Chigbo Baker, George Charles, Stefan Copeland, Brandon Gaskins, Kendall Horn, Tyler Johnson, Oscar Kearse, Frank Netter, Al Ojomo, Adewale Preston, Michael Ross, Rashad Schiltz, Adam Smith, Rusty	T DT CB DT LB RB C/G G DT T DE WR WR TE QB	Marz, Tyler Maye, K.J. McBride, Tre McKinnon, Jeremiah Patrick, Ronald Reed, Kalan Riggs, Cody Riley, Curtis Smith, D'Joun Staples, Justin Tanney, Alex Tavai, J.R. Woods, Antwaun	T WR WR CB CB CB DB CB LB QB OLB NT
Parsons, Preston Petrowski, Jamie Velasco, Fernando Williams, Cary Bakhtiari, Eric Ball, Lance Booty, John David Brown, Kareem Durand, Ryan Edison, Dominiqu Ferguson II, Rodne King, Mitch Morris, Phillip Rivera, Mike Schommer, Nick	QB TE C/G CB 2009 DE RB QB DL G WR Y RB DT WR LB S	Adams, Jeff Anunoby, Chigbo Baker, George Charles, Stefan Copeland, Brandon Gaskins, Kendall Horn, Tyler Johnson, Oscar Kearse, Frank Netter, Al Ojomo, Adewale Preston, Michael Ross, Rashad Schiltz, Adam Smith, Rusty Taufa'Asau, Kurt Willard, Jonathan	T DT CB DT LB RB C/G G DT T DE WR WR TE QB DT LB	Marz, Tyler Maye, K.J. McBride, Tre McKinnon, Jeremiah Patrick, Ronald Reed, Kalan Riggs, Cody Riley, Curtis Smith, D'Joun Staples, Justin Tanney, Alex Tavai, J.R. Woods, Antwaun Page 17 Board, C.J. Carraway, Josh	T WR WR CB CB CB DB CB LB QB OLB NT
Parsons, Preston Petrowski, Jamie Velasco, Fernando Williams, Cary Bakhtiari, Eric Ball, Lance Booty, John David Brown, Kareem Durand, Ryan Edison, Dominiqu Ferguson II, Rodne King, Mitch Morris, Phillip Rivera, Mike Schommer, Nick Trapasso, A.J.	QB TE C/G CB 2009 DE RB QB DL G WR Y RB DT WR LB S P	Adams, Jeff Anunoby, Chigbo Baker, George Charles, Stefan Copeland, Brandon Gaskins, Kendall Horn, Tyler Johnson, Oscar Kearse, Frank Netter, Al Ojomo, Adewale Preston, Michael Ross, Rashad Schiltz, Adam Smith, Rusty Taufa'Asau, Kurt Willard, Jonathan Wooten, Khalid	T DT CB DT LB RB C/G G DT T DE WR WR TE QB DT LB CB	Marz, Tyler Maye, K.J. McBride, Tre McKinnon, Jeremiah Patrick, Ronald Reed, Kalan Riggs, Cody Riley, Curtis Smith, D'Joun Staples, Justin Tanney, Alex Tavai, J.R. Woods, Antwaun 2017 Board, C.J. Carraway, Josh Cunningham, Jerome	T WR WR CB CB CB DB CB LB QB OLB NT WR OLB TE
Parsons, Preston Petrowski, Jamie Velasco, Fernando Williams, Cary Bakhtiari, Eric Ball, Lance Booty, John David Brown, Kareem Durand, Ryan Edison, Dominiqu Ferguson II, Rodne King, Mitch Morris, Phillip Rivera, Mike Schommer, Nick	QB TE C/G CB 2009 DE RB QB DL G WR Y RB DT WR LB S P	Adams, Jeff Anunoby, Chigbo Baker, George Charles, Stefan Copeland, Brandon Gaskins, Kendall Horn, Tyler Johnson, Oscar Kearse, Frank Netter, Al Ojomo, Adewale Preston, Michael Ross, Rashad Schiltz, Adam Smith, Rusty Taufa'Asau, Kurt Willard, Jonathan	T DT CB DT LB RB C/G G DT T DE WR WR TE QB DT LB	Marz, Tyler Maye, K.J. McBride, Tre McKinnon, Jeremiah Patrick, Ronald Reed, Kalan Riggs, Cody Riley, Curtis Smith, D'Joun Staples, Justin Tanney, Alex Tavai, J.R. Woods, Antwaun Page 17 Board, C.J. Carraway, Josh	T WR WR CB CB CB DB CB LB QB OLB NT
Parsons, Preston Petrowski, Jamie Velasco, Fernando Williams, Cary Bakhtiari, Eric Ball, Lance Booty, John David Brown, Kareem Durand, Ryan Edison, Dominiqu Ferguson II, Rodne King, Mitch Morris, Phillip Rivera, Mike Schommer, Nick Trapasso, A.J. Velasco, Fernando	QB TE C/G CB 2009 DE RB QB DL G WR Y RB DT WR LB S P	Adams, Jeff Anunoby, Chigbo Baker, George Charles, Stefan Copeland, Brandon Gaskins, Kendall Horn, Tyler Johnson, Oscar Kearse, Frank Netter, Al Ojomo, Adewale Preston, Michael Ross, Rashad Schiltz, Adam Smith, Rusty Taufa'Asau, Kurt Willard, Jonathan Wooten, Khalid Wylie, Devon	T DT CB DT LB RB C/G G DT T DE WR WR TE QB DT LB CB	Marz, Tyler Maye, K.J. McBride, Tre McKinnon, Jeremiah Patrick, Ronald Reed, Kalan Riggs, Cody Riley, Curtis Smith, D'Joun Staples, Justin Tanney, Alex Tavai, J.R. Woods, Antwaun 2017 Board, C.J. Carraway, Josh Cunningham, Jerome Durden, Kenneth	T WR WR CB CB CB DB CB LB QB OLB NT WR OLB TE
Parsons, Preston Petrowski, Jamie Velasco, Fernando Williams, Cary Bakhtiari, Eric Ball, Lance Booty, John David Brown, Kareem Durand, Ryan Edison, Dominiqu Ferguson II, Rodne King, Mitch Morris, Phillip Rivera, Mike Schommer, Nick Trapasso, A.J. Velasco, Fernando Williams, Cary	QB TE C/G CB 2009 DE RB QB DL G WR Y RB DT WR LB S P C/G CB	Adams, Jeff Anunoby, Chigbo Baker, George Charles, Stefan Copeland, Brandon Gaskins, Kendall Horn, Tyler Johnson, Oscar Kearse, Frank Netter, Al Ojomo, Adewale Preston, Michael Ross, Rashad Schiltz, Adam Smith, Rusty Taufa'Asau, Kurt Willard, Jonathan Wooten, Khalid Wylie, Devon	T DT CB DT LB RB C/G G DT T DE WR WR TE QB DT LB CB	Marz, Tyler Maye, K.J. McBride, Tre McKinnon, Jeremiah Patrick, Ronald Reed, Kalan Riggs, Cody Riley, Curtis Smith, D'Joun Staples, Justin Tanney, Alex Tavai, J.R. Woods, Antwaun 2017 Board, C.J. Carraway, Josh Cunningham, Jerome Durden, Kenneth Ferguson, Tyler	T WR WR CB CB CB DB CB LB QB OLB NT WR OLB TE CB QB
Parsons, Preston Petrowski, Jamie Velasco, Fernando Williams, Cary Bakhtiari, Eric Ball, Lance Booty, John David Brown, Kareem Durand, Ryan Edison, Dominiqu Ferguson II, Rodne King, Mitch Morris, Phillip Rivera, Mike Schommer, Nick Trapasso, A.J. Velasco, Fernando	QB TE C/G CB 2009 DE RB QB DL G WR Y RB DT WR LB S P C/G	Adams, Jeff Anunoby, Chigbo Baker, George Charles, Stefan Copeland, Brandon Gaskins, Kendall Horn, Tyler Johnson, Oscar Kearse, Frank Netter, Al Ojomo, Adewale Preston, Michael Ross, Rashad Schiltz, Adam Smith, Rusty Taufa'Asau, Kurt Willard, Jonathan Wooten, Khalid Wylie, Devon	T DT CB DT LB RB C/G G DT T DE WR WR TE QB DT LB CB WR	Marz, Tyler Maye, K.J. McBride, Tre McKinnon, Jeremiah Patrick, Ronald Reed, Kalan Riggs, Cody Riley, Curtis Smith, D'Joun Staples, Justin Tanney, Alex Tavai, J.R. Woods, Antwaun 2017 Board, C.J. Carraway, Josh Cunningham, Jerome Durden, Kenneth Ferguson, Tyler Jennings, Darius	T WR WR CB CB CB CB CB LB QB OLB NT WR OLB TE CB QB QB WR
Parsons, Preston Petrowski, Jamie Velasco, Fernando Williams, Cary Bakhtiari, Eric Ball, Lance Booty, John David Brown, Kareem Durand, Ryan Edison, Dominiqu Ferguson II, Rodne King, Mitch Morris, Phillip Rivera, Mike Schommer, Nick Trapasso, A.J. Velasco, Fernando Williams, Cary	QB TE C/G CB 2009 DE RB QB DL G WR Y RB DT WR LB S P C/G CB WR	Adams, Jeff Anunoby, Chigbo Baker, George Charles, Stefan Copeland, Brandon Gaskins, Kendall Horn, Tyler Johnson, Oscar Kearse, Frank Netter, Al Ojomo, Adewale Preston, Michael Ross, Rashad Schiltz, Adam Smith, Rusty Taufa'Asau, Kurt Willard, Jonathan Wooten, Khalid Wylie, Devon	T DT CB DT LB RB C/G G DT T DE WR WR TE QB DT LB CB WR	Marz, Tyler Maye, K.J. McBride, Tre McKinnon, Jeremiah Patrick, Ronald Reed, Kalan Riggs, Cody Riley, Curtis Smith, D'Joun Staples, Justin Tanney, Alex Tavai, J.R. Woods, Antwaun 2017 Board, C.J. Carraway, Josh Cunningham, Jerome Durden, Kenneth Ferguson, Tyler Jennings, Darius Johnson, Denzel	T WR WR CB CB CB DB CB LB QB NT WR OLB TE CB QB WR S
Parsons, Preston Petrowski, Jamie Velasco, Fernando Williams, Cary Bakhtiari, Eric Ball, Lance Booty, John David Brown, Kareem Durand, Ryan Edison, Dominiqu Ferguson II, Rodne King, Mitch Morris, Phillip Rivera, Mike Schommer, Nick Trapasso, A.J. Velasco, Fernando Williams, Cary	QB TE C/G CB 2009 DE RB QB DL G WR Y RB DT WR LB S P C/G CB WR	Adams, Jeff Anunoby, Chigbo Baker, George Charles, Stefan Copeland, Brandon Gaskins, Kendall Horn, Tyler Johnson, Oscar Kearse, Frank Netter, Al Ojomo, Adewale Preston, Michael Ross, Rashad Schiltz, Adam Smith, Rusty Taufa'Asau, Kurt Willard, Jonathan Wooten, Khalid Wylie, Devon Anderson, Ri'Shard Andrews, Antonio	T DT CB DT LB RB C/G G DT T DE WR WR TE QB DT LB CB WR	Marz, Tyler Maye, K.J. McBride, Tre McKinnon, Jeremiah Patrick, Ronald Reed, Kalan Riggs, Cody Riley, Curtis Smith, D'Joun Staples, Justin Tanney, Alex Tavai, J.R. Woods, Antwaun 2017 Board, C.J. Carraway, Josh Cunningham, Jerome Durden, Kenneth Ferguson, Tyler Jennings, Darius Johnson, Denzel Marz, Tyler	T WR WR CB CB CB DB CB LB QB NT WR OLB TE CB QB WR S T
Parsons, Preston Petrowski, Jamie Velasco, Fernando Williams, Cary Bakhtiari, Eric Ball, Lance Booty, John David Brown, Kareem Durand, Ryan Edison, Dominiqu Ferguson II, Rodne King, Mitch Morris, Phillip Rivera, Mike Schommer, Nick Trapasso, A.J. Velasco, Fernando Williams, Cary Williams, Paul	QB TE C/G CB 2009 DE RB QB DL G WR Y RB DT WR LB S P C/G CB WR	Adams, Jeff Anunoby, Chigbo Baker, George Charles, Stefan Copeland, Brandon Gaskins, Kendall Horn, Tyler Johnson, Oscar Kearse, Frank Netter, Al Ojomo, Adewale Preston, Michael Ross, Rashad Schiltz, Adam Smith, Rusty Taufa'Asau, Kurt Willard, Jonathan Wooten, Khalid Wylie, Devon Anderson, Ri'Shard Andrews, Antonio Anunoby, Chigbo	T DT CB DT LB RB C/G G DT T DE WR TE QB DT LB CB WR	Marz, Tyler Maye, K.J. McBride, Tre McKinnon, Jeremiah Patrick, Ronald Reed, Kalan Riggs, Cody Riley, Curtis Smith, D'Joun Staples, Justin Tanney, Alex Tavai, J.R. Woods, Antwaun 2017 Board, C.J. Carraway, Josh Cunningham, Jerome Durden, Kenneth Ferguson, Tyler Jennings, Darius Johnson, Denzel Marz, Tyler Maxey, Johnny	T WR WR CB C CB CB DB CB LB QB NT WR OLB TE CB QB WR S T DE
Parsons, Preston Petrowski, Jamie Velasco, Fernando Williams, Cary Bakhtiari, Eric Ball, Lance Booty, John David Brown, Kareem Durand, Ryan Edison, Dominiqu Ferguson II, Rodne King, Mitch Morris, Phillip Rivera, Mike Schommer, Nick Trapasso, A.J. Velasco, Fernando Williams, Cary Williams, Paul	QB TE C/G CB 2009 DE RB QB DL G WR Y RB DT WR LB S P C/G CB WR TE TE	Adams, Jeff Anunoby, Chigbo Baker, George Charles, Stefan Copeland, Brandon Gaskins, Kendall Horn, Tyler Johnson, Oscar Kearse, Frank Netter, Al Ojomo, Adewale Preston, Michael Ross, Rashad Schiltz, Adam Smith, Rusty Taufa'Asau, Kurt Willard, Jonathan Wooten, Khalid Wylie, Devon Anderson, Ri'Shard Andrews, Antonio Anunoby, Chigbo Askew, Nate	T DT CB DT LB RB C/G G DT T DE WR WR TE QB DT LB CB WR	Marz, Tyler Maye, K.J. McBride, Tre McKinnon, Jeremiah Patrick, Ronald Reed, Kalan Riggs, Cody Riley, Curtis Smith, D'Joun Staples, Justin Tanney, Alex Tavai, J.R. Woods, Antwaun 2017 Board, C.J. Carraway, Josh Cunningham, Jerome Durden, Kenneth Ferguson, Tyler Jennings, Darius Johnson, Denzel Marz, Tyler Maxey, Johnny Moore, Steven	T WR WR CB CB CB CB CB LB QB NT WR OLB TE CB QB WR S T DE T
Parsons, Preston Petrowski, Jamie Velasco, Fernando Williams, Cary Bakhtiari, Eric Ball, Lance Booty, John David Brown, Kareem Durand, Ryan Edison, Dominiqu Ferguson II, Rodne King, Mitch Morris, Phillip Rivera, Mike Schommer, Nick Trapasso, A.J. Velasco, Fernando Williams, Cary Williams, Paul Butler, Carson Corcoran, Jack	QB TE C/G CB 2009 DE RB QB DL G WR Y RB DT WR LB S P C/G CB WR TE FB	Adams, Jeff Anunoby, Chigbo Baker, George Charles, Stefan Copeland, Brandon Gaskins, Kendall Horn, Tyler Johnson, Oscar Kearse, Frank Netter, Al Ojomo, Adewale Preston, Michael Ross, Rashad Schiltz, Adam Smith, Rusty Taufa'Asau, Kurt Willard, Jonathan Wooten, Khalid Wylie, Devon Anderson, Ri'Shard Andrews, Antonio Anunoby, Chigbo	T DT CB DT LB RB C/G G DT T DE WR TE QB DT LB CB WR	Marz, Tyler Maye, K.J. McBride, Tre McKinnon, Jeremiah Patrick, Ronald Reed, Kalan Riggs, Cody Riley, Curtis Smith, D'Joun Staples, Justin Tanney, Alex Tavai, J.R. Woods, Antwaun 2017 Board, C.J. Carraway, Josh Cunningham, Jerome Durden, Kenneth Ferguson, Tyler Jennings, Darius Johnson, Denzel Marz, Tyler Maxey, Johnny	T WR WR CB C CB CB DB CB LB QB NT WR OLB TE CB QB WR S T DE
Parsons, Preston Petrowski, Jamie Velasco, Fernando Williams, Cary Bakhtiari, Eric Ball, Lance Booty, John David Brown, Kareem Durand, Ryan Edison, Dominiqu Ferguson II, Rodne King, Mitch Morris, Phillip Rivera, Mike Schommer, Nick Trapasso, A.J. Velasco, Fernando Williams, Cary Williams, Paul Butler, Carson Corcoran, Jack Davis, Hall	QB TE C/G CB 2009 DE RB QB DL G WR Y RB DT WR LB S P C/G CB WR TE FB DE	Adams, Jeff Anunoby, Chigbo Baker, George Charles, Stefan Copeland, Brandon Gaskins, Kendall Horn, Tyler Johnson, Oscar Kearse, Frank Netter, Al Ojomo, Adewale Preston, Michael Ross, Rashad Schiltz, Adam Smith, Rusty Taufa'Asau, Kurt Willard, Jonathan Wooten, Khalid Wylie, Devon Anderson, Ri'Shard Andrews, Antonio Anunoby, Chigbo Askew, Nate	T DT CB DT LB RB C/G G DT T DE WR WR TE QB DT LB CB WR	Marz, Tyler Maye, K.J. McBride, Tre McKinnon, Jeremiah Patrick, Ronald Reed, Kalan Riggs, Cody Riley, Curtis Smith, D'Joun Staples, Justin Tanney, Alex Tavai, J.R. Woods, Antwaun 2017 Board, C.J. Carraway, Josh Cunningham, Jerome Durden, Kenneth Ferguson, Tyler Jennings, Darius Johnson, Denzel Marz, Tyler Maxey, Johnny Moore, Steven	T WR WR CB CB CB CB CB LB QB NT WR OLB TE CB QB WR S T DE T
Parsons, Preston Petrowski, Jamie Velasco, Fernando Williams, Cary Bakhtiari, Eric Ball, Lance Booty, John David Brown, Kareem Durand, Ryan Edison, Dominiqu Ferguson II, Rodne King, Mitch Morris, Phillip Rivera, Mike Schommer, Nick Trapasso, A.J. Velasco, Fernando Williams, Cary Williams, Paul Butler, Carson Corcoran, Jack Davis, Hall Donaldson, Herb	QB TE C/G CB 2009 DE RB QB DL G WR V RB DT WR LB S P C/G CB WR V TE FB DE RB	Adams, Jeff Anunoby, Chigbo Baker, George Charles, Stefan Copeland, Brandon Gaskins, Kendall Horn, Tyler Johnson, Oscar Kearse, Frank Netter, Al Ojomo, Adewale Preston, Michael Ross, Rashad Schiltz, Adam Smith, Rusty Taufa'Asau, Kurt Willard, Jonathan Wooten, Khalid Wylie, Devon 2014 Anderson, Ri'Shard Andrews, Antonio Anunoby, Chigbo Askew, Nate Brackett, Brett Charles, Orson	T DT CB DT LB RB C/G G DT T DE WR TE QB DT LB CB WR	Marz, Tyler Maye, K.J. McBride, Tre McKinnon, Jeremiah Patrick, Ronald Reed, Kalan Riggs, Cody Riley, Curtis Smith, D'Joun Staples, Justin Tanney, Alex Tavai, J.R. Woods, Antwaun 2017 Board, C.J. Carraway, Josh Cunningham, Jerome Durden, Kenneth Ferguson, Tyler Jennings, Darius Johnson, Denzel Marz, Tyler Maxey, Johnny Moore, Steven Muhammad, Khalfani Pascal, Zach	T WR WR CB C CB C
Parsons, Preston Petrowski, Jamie Velasco, Fernando Williams, Cary Bakhtiari, Eric Ball, Lance Booty, John David Brown, Kareem Durand, Ryan Edison, Dominiqu Ferguson II, Rodne King, Mitch Morris, Phillip Rivera, Mike Schommer, Nick Trapasso, A.J. Velasco, Fernando Williams, Cary Williams, Paul Butler, Carson Corcoran, Jack Davis, Hall Donaldson, Herb Durand, Ryan	QB TE C/G CB 2009 DE RB QB DL G WR Y RB DT WR LB S P C/G CB WR V R B S P C/G CB CB CB CG CB CB CG CB CG CB CG CB CG CB CG CG CB CG	Adams, Jeff Anunoby, Chigbo Baker, George Charles, Stefan Copeland, Brandon Gaskins, Kendall Horn, Tyler Johnson, Oscar Kearse, Frank Netter, Al Ojomo, Adewale Preston, Michael Ross, Rashad Schiltz, Adam Smith, Rusty Taufa'Asau, Kurt Willard, Jonathan Wooten, Khalid Wylie, Devon Anderson, Ri'Shard Andrews, Antonio Anunoby, Chigbo Askew, Nate Brackett, Brett Charles, Orson Copeland, Brandon	T DT CB DT LB RB C/G G DT T DE WR TE QB DT LB CB WR CB RD LB TE OLB	Marz, Tyler Maye, K.J. McBride, Tre McKinnon, Jeremiah Patrick, Ronald Reed, Kalan Riggs, Cody Riley, Curtis Smith, D'Joun Staples, Justin Tanney, Alex Tavai, J.R. Woods, Antwaun 2017 Board, C.J. Carraway, Josh Cunningham, Jerome Durden, Kenneth Ferguson, Tyler Jennings, Darius Johnson, Denzel Marz, Tyler Maxey, Johnny Moore, Steven Muhammad, Khalfani Pascal, Zach Seaton, Brad	T WR WR CB C CB C
Parsons, Preston Petrowski, Jamie Velasco, Fernando Williams, Cary Bakhtiari, Eric Ball, Lance Booty, John David Brown, Kareem Durand, Ryan Edison, Dominiqu Ferguson II, Rodne King, Mitch Morris, Phillip Rivera, Mike Schommer, Nick Trapasso, A.J. Velasco, Fernando Williams, Cary Williams, Paul Butler, Carson Corcoran, Jack Davis, Hall Donaldson, Herb	QB TE C/G CB 2009 DE RB QB DL G WR Y RB DT WR LB S P C/G CB WR V R B S P C/G CB CB CB CG CB CB CG CB CG CB CG CB CG CB CG CG CB CG	Adams, Jeff Anunoby, Chigbo Baker, George Charles, Stefan Copeland, Brandon Gaskins, Kendall Horn, Tyler Johnson, Oscar Kearse, Frank Netter, Al Ojomo, Adewale Preston, Michael Ross, Rashad Schiltz, Adam Smith, Rusty Taufa'Asau, Kurt Willard, Jonathan Wooten, Khalid Wylie, Devon Anderson, Ri'Shard Andrews, Antonio Anunoby, Chigbo Askew, Nate Brackett, Brett Charles, Orson Copeland, Brandon McCray, Justin	T DT CB DT LB RB C/G G DT T DE WR WR TE QB DT LB CB WR CB RB DL LB TE OLB G	Marz, Tyler Maye, K.J. McBride, Tre McKinnon, Jeremiah Patrick, Ronald Reed, Kalan Riggs, Cody Riley, Curtis Smith, D'Joun Staples, Justin Tanney, Alex Tavai, J.R. Woods, Antwaun 2017 Board, C.J. Carraway, Josh Cunningham, Jerome Durden, Kenneth Ferguson, Tyler Jennings, Darius Johnson, Denzel Marz, Tyler Maxey, Johnny Moore, Steven Muhammad, Khalfani Pascal, Zach Seaton, Brad Semisch, Tim	T WR WR CB C CB C
Parsons, Preston Petrowski, Jamie Velasco, Fernando Williams, Cary Bakhtiari, Eric Ball, Lance Booty, John David Brown, Kareem Durand, Ryan Edison, Dominiqu Ferguson II, Rodne King, Mitch Morris, Phillip Rivera, Mike Schommer, Nick Trapasso, A.J. Velasco, Fernando Williams, Cary Williams, Paul Butler, Carson Corcoran, Jack Davis, Hall Donaldson, Herb Durand, Ryan Edison, Dominique	QB TE C/G CB 2009 DE RB QB DL G WR Y RB DT WR LB S P C/G CB WR V R B S P C/G CB CB CB CG CB CB CG CB CG CB CG CB CG CB CG CG CB CG	Adams, Jeff Anunoby, Chigbo Baker, George Charles, Stefan Copeland, Brandon Gaskins, Kendall Horn, Tyler Johnson, Oscar Kearse, Frank Netter, Al Ojomo, Adewale Preston, Michael Ross, Rashad Schiltz, Adam Smith, Rusty Taufa'Asau, Kurt Willard, Jonathan Wooten, Khalid Wylie, Devon Anderson, Ri'Shard Andrews, Antonio Anunoby, Chigbo Askew, Nate Brackett, Brett Charles, Orson Copeland, Brandon McCray, Justin Moch, Dontay	T DT CB DT LB RB C/G G DT T DE WR TE QB DT LB CB WR CB RB DL LB TE OLB G OLB	Marz, Tyler Maye, K.J. McBride, Tre McKinnon, Jeremiah Patrick, Ronald Reed, Kalan Riggs, Cody Riley, Curtis Smith, D'Joun Staples, Justin Tanney, Alex Tavai, J.R. Woods, Antwaun 2017 Board, C.J. Carraway, Josh Cunningham, Jerome Durden, Kenneth Ferguson, Tyler Jennings, Darius Johnson, Denzel Marz, Tyler Maxey, Johnny Moore, Steven Muhammad, Khalfani Pascal, Zach Seaton, Brad Semisch, Tim Warmsley, Julius	T WR WR CB C CB C
Parsons, Preston Petrowski, Jamie Velasco, Fernando Williams, Cary Bakhtiari, Eric Ball, Lance Booty, John David Brown, Kareem Durand, Ryan Edison, Dominiqu Ferguson II, Rodne King, Mitch Morris, Phillip Rivera, Mike Schommer, Nick Trapasso, A.J. Velasco, Fernando Williams, Cary Williams, Paul Butler, Carson Corcoran, Jack Davis, Hall Donaldson, Herb Durand, Ryan Edison, Dominique Egboh, Pannel	QB TE C/G CB 2009 DE RB QB DL G WR Y RB DT WR LB S P C/G CB WR V 2010 TE FB DE RB G WR DE	Adams, Jeff Anunoby, Chigbo Baker, George Charles, Stefan Copeland, Brandon Gaskins, Kendall Horn, Tyler Johnson, Oscar Kearse, Frank Netter, Al Ojomo, Adewale Preston, Michael Ross, Rashad Schiltz, Adam Smith, Rusty Taufa'Asau, Kurt Willard, Jonathan Wooten, Khalid Wylie, Devon Anderson, Ri'Shard Andrews, Antonio Anunoby, Chigbo Askew, Nate Brackett, Brett Charles, Orson Copeland, Brandon McCray, Justin Moch, Dontay Moye, Derek	T DT CB DT LB RB C/G G DT T DE WR WR TE QB DT LB CB RB DL LB TE OLB G OLB WR	Marz, Tyler Maye, K.J. McBride, Tre McKinnon, Jeremiah Patrick, Ronald Reed, Kalan Riggs, Cody Riley, Curtis Smith, D'Joun Staples, Justin Tanney, Alex Tavai, J.R. Woods, Antwaun 2017 Board, C.J. Carraway, Josh Cunningham, Jerome Durden, Kenneth Ferguson, Tyler Jennings, Darius Johnson, Denzel Marz, Tyler Maxey, Johnny Moore, Steven Muhammad, Khalfani Pascal, Zach Seaton, Brad Semisch, Tim Warmsley, Julius Washington Jr., Tony	T WR WR CB C CB C
Parsons, Preston Petrowski, Jamie Velasco, Fernando Williams, Cary Bakhtiari, Eric Ball, Lance Booty, John David Brown, Kareem Durand, Ryan Edison, Dominiqu Ferguson II, Rodne King, Mitch Morris, Phillip Rivera, Mike Schommer, Nick Trapasso, A.J. Velasco, Fernando Williams, Cary Williams, Paul Butler, Carson Corcoran, Jack Davis, Hall Donaldson, Herb Durand, Ryan Edison, Dominique Egboh, Pannel Gamble, Joel	QB TE C/G CB 2009 DE RB QB DL G WR Y RB DT WR LB S P C/G CB WR 2010 TE FB DE RB G WR DE FB/TE	Adams, Jeff Anunoby, Chigbo Baker, George Charles, Stefan Copeland, Brandon Gaskins, Kendall Horn, Tyler Johnson, Oscar Kearse, Frank Netter, Al Ojomo, Adewale Preston, Michael Ross, Rashad Schiltz, Adam Smith, Rusty Taufa'Asau, Kurt Willard, Jonathan Wooten, Khalid Wylie, Devon Anderson, Ri'Shard Andrews, Antonio Anunoby, Chigbo Askew, Nate Brackett, Brett Charles, Orson Copeland, Brandon McCray, Justin Moch, Dontay	T DT CB DT LB RB C/G G DT T DE WR TE QB DT LB CB WR CB RB DL LB TE OLB G OLB	Marz, Tyler Maye, K.J. McBride, Tre McKinnon, Jeremiah Patrick, Ronald Reed, Kalan Riggs, Cody Riley, Curtis Smith, D'Joun Staples, Justin Tanney, Alex Tavai, J.R. Woods, Antwaun 2017 Board, C.J. Carraway, Josh Cunningham, Jerome Durden, Kenneth Ferguson, Tyler Jennings, Darius Johnson, Denzel Marz, Tyler Maxey, Johnny Moore, Steven Muhammad, Khalfani Pascal, Zach Seaton, Brad Semisch, Tim Warmsley, Julius	T WR WR CB C CB C
Parsons, Preston Petrowski, Jamie Velasco, Fernando Williams, Cary Bakhtiari, Eric Ball, Lance Booty, John David Brown, Kareem Durand, Ryan Edison, Dominiqu Ferguson II, Rodne King, Mitch Morris, Phillip Rivera, Mike Schommer, Nick Trapasso, A.J. Velasco, Fernando Williams, Cary Williams, Paul Butler, Carson Corcoran, Jack Davis, Hall Donaldson, Herb Durand, Ryan Edison, Dominique Egboh, Pannel Gamble, Joel Geer, Riar	QB TE C/G CB 2009 DE RB QB DL G WR Y RB DT WR LB S P C/G CB WR V R LB S P C/G CB WR DE FB/TE TE	Adams, Jeff Anunoby, Chigbo Baker, George Charles, Stefan Copeland, Brandon Gaskins, Kendall Horn, Tyler Johnson, Oscar Kearse, Frank Netter, Al Ojomo, Adewale Preston, Michael Ross, Rashad Schiltz, Adam Smith, Rusty Taufa'Asau, Kurt Willard, Jonathan Wooten, Khalid Wylie, Devon Anderson, Ri'Shard Andrews, Antonio Anunoby, Chigbo Askew, Nate Brackett, Brett Charles, Orson Copeland, Brandon McCray, Justin Moch, Dontay Moye, Derek	T DT CB DT LB RB C/G G DT T DE WR WR TE QB DT LB CB RB DL LB TE OLB G OLB WR	Marz, Tyler Maye, K.J. McBride, Tre McKinnon, Jeremiah Patrick, Ronald Reed, Kalan Riggs, Cody Riley, Curtis Smith, D'Joun Staples, Justin Tanney, Alex Tavai, J.R. Woods, Antwaun 2017 Board, C.J. Carraway, Josh Cunningham, Jerome Durden, Kenneth Ferguson, Tyler Jennings, Darius Johnson, Denzel Marz, Tyler Maxey, Johnny Moore, Steven Muhammad, Khalfani Pascal, Zach Seaton, Brad Semisch, Tim Warmsley, Julius Washington Jr., Tony	T WR WR CB C CB C
Parsons, Preston Petrowski, Jamie Velasco, Fernando Williams, Cary Bakhtiari, Eric Ball, Lance Booty, John David Brown, Kareem Durand, Ryan Edison, Dominiqu Ferguson II, Rodne King, Mitch Morris, Phillip Rivera, Mike Schommer, Nick Trapasso, A.J. Velasco, Fernando Williams, Cary Williams, Paul Butler, Carson Corcoran, Jack Davis, Hall Donaldson, Herb Durand, Ryan Edison, Dominique Egboh, Pannel Gamble, Joel Geer, Riar Hansen, Jeff	QB TE C/G CB 2009 DE RB QB DL G WR Y RB DT WR LB S P C/G CB WR V R LB S P C/G CB WR V R LB S F P C/G CB	Adams, Jeff Anunoby, Chigbo Baker, George Charles, Stefan Copeland, Brandon Gaskins, Kendall Horn, Tyler Johnson, Oscar Kearse, Frank Netter, Al Ojomo, Adewale Preston, Michael Ross, Rashad Schiltz, Adam Smith, Rusty Taufa'Asau, Kurt Willard, Jonathan Wooten, Khalid Wylie, Devon 2014 Anderson, Ri'Shard Andrews, Antonio Anunoby, Chigbo Askew, Nate Brackett, Brett Charles, Orson Copeland, Brandon McCray, Justin Moch, Dontay Moye, Derek Poehls, Will Richardson, Rico	T DT CB DT LB RB C/G DT T DE WR TE QB DT LB CB WR CB RB DL LB ETE OG B WR T WR TWR	Marz, Tyler Maye, K.J. McBride, Tre McKinnon, Jeremiah Patrick, Ronald Reed, Kalan Riggs, Cody Riley, Curtis Smith, D'Joun Staples, Justin Tanney, Alex Tavai, J.R. Woods, Antwaun 2017 Board, C.J. Carraway, Josh Cunningham, Jerome Durden, Kenneth Ferguson, Tyler Jennings, Darius Johnson, Denzel Marz, Tyler Maxey, Johnny Moore, Steven Muhammad, Khalfani Pascal, Zach Seaton, Brad Semisch, Tim Warmsley, Julius Washington Jr., Tony Wichmann, Cody	T WR WR CB C CB C
Parsons, Preston Petrowski, Jamie Velasco, Fernando Williams, Cary Bakhtiari, Eric Ball, Lance Booty, John David Brown, Kareem Durand, Ryan Edison, Dominiqu Ferguson II, Rodne King, Mitch Morris, Phillip Rivera, Mike Schommer, Nick Trapasso, A.J. Velasco, Fernando Williams, Cary Williams, Paul Butler, Carson Corcoran, Jack Davis, Hall Donaldson, Herb Durand, Ryan Edison, Dominique Egboh, Pannel Gamble, Joel Geer, Riar	QB TE C/G CB 2009 DE RB QB DL G WR Y RB DT WR LB S P C/G CB WR V R LB S P C/G CB WR DE FB/TE TE	Adams, Jeff Anunoby, Chigbo Baker, George Charles, Stefan Copeland, Brandon Gaskins, Kendall Horn, Tyler Johnson, Oscar Kearse, Frank Netter, Al Ojomo, Adewale Preston, Michael Ross, Rashad Schiltz, Adam Smith, Rusty Taufa'Asau, Kurt Willard, Jonathan Wooten, Khalid Wylie, Devon 2014 Anderson, Ri'Shard Andrews, Antonio Anunoby, Chigbo Askew, Nate Brackett, Brett Charles, Orson Copeland, Brandon McCray, Justin Moch, Dontay Moye, Derek Poehls, Will	T DT CB DT LB RB C/G DT T DE WR WR TE QB DT LB CB RB DL LB TE OG WR T	Marz, Tyler Maye, K.J. McBride, Tre McKinnon, Jeremiah Patrick, Ronald Reed, Kalan Riggs, Cody Riley, Curtis Smith, D'Joun Staples, Justin Tanney, Alex Tavai, J.R. Woods, Antwaun 2017 Board, C.J. Carraway, Josh Cunningham, Jerome Durden, Kenneth Ferguson, Tyler Jennings, Darius Johnson, Denzel Marz, Tyler Maxey, Johnny Moore, Steven Muhammad, Khalfani Pascal, Zach Seaton, Brad Semisch, Tim Warmsley, Julius Washington Jr., Tony Wichmann, Cody	T WR WR CB C CB C

ALL-TIME PRACTICE SQUAD PLAYERS

		•			
<u>2018</u>		Daniel, Trevor	Р	Jones, Naquan	DT
Batson, Cameron	WR	Davis II, Jamal	OLB	Kinsey, Mason	WR
Cunningham, Jerome	TE	Davis, Rashard	WR	Kizer, DeShone	QB
Dawkins, Dalyn	RB	Foreman, D'Onta	RB	Levin, Corey	С
Douglas, Jamil	G	Hesse, Parker	TE	Mack, Austin	WR
Durden, Kenneth	СВ	Hollister, Cody	WR	McDougald, Bradley	S
Firkser, Anthony	TE	Hudson, Tommy	TE	McNichols, Jeremy	RB
Hansen, Chad	WR	Kemp, Brandon	Т	Munyer, Daniel	С
Harris, Nigel	LB	Kizer, DeShone	QB	Murray, Jimmy	С
Jordan, Mike	DB	Mabin, Greg	СВ	Ogbuehi, Cedric	Т
Kalu, Joshua	DB	McCann, Tucker	K	Peko, Kyle	DT
Kilgo, Darius	NT	Munyer, Daniel	С	Peterson, Adrian	RB
Lewis, LaTroy	LB	Nelson, Picasso	DB	Pruitt, MyCole	TE
Lewis Jr., Roger	WR	Newhouse, Marshall	T	Reid, Caraun	DT
Marz, Tyler	T	Orchard, Nate	OLB	Roos, Jordan	G
Morgan, Jordan	OL	Orr, Kareem	СВ	Rowland, Chris	WR
President, Gimel	OLB	Orzech, Matt	LS	Santoso, Ryan	K
Proehl, Austin	WR	Overton, Matt	LS	Sargent, Mekhi	RB
Quessenberry, David	OL	Quessenberry, David	Т	Scott, Caleb	WR
Raymond, Kalif	WR	Ray, Wyatt	OLB	Scott, Niles	NT
Ross, Devin	WR	Reed, Brooks	OLB	Simon, John	OLB
Shelton, Coleman	C/G	Rogers, Chester	WR	Skipper, Tuzar	OLB
Silberman, Ian	OL	Siemian, Trevor	QB	Smith, Rodney	RB
Simon, Deon	DL	Skipper, Tuzar	OLB	Strong, Kevin	DE
Spillane, Robert	LB	Sloman, Sam	K	Tate, Golden	WR
Stringfellow, Damore'ea	WR	Smith, Kobe	NT	Wilkins, Jordan	RB
Vickers, Kendal	DE	Smith, Maurice	DB	·	
Webb, Damon	S	Tart, Teair	DT		
Woodside, Logan	QB	Tavecchio, Gio	K	(Bold denotes promoted to acti	ve roster)
Woodside, Logan	QD.				
2040		<u> 2021</u>			
<u>2019</u>	D.E.	Adams, Paul	Т		
Bledsoe, Amani	DE	Anderson, Abdullah	DE		
Davis II, Jamal	OLB	Ankou, Eli	DT		
Davis, Rashard	WR	Badgley, Michael	K		
Dawkins, Dalyn	RB	Barkley, Matt	QB		
Durden, Kenneth	CB LB	Bledsoe, Amani	DE		
Eligwe, Ukeme	LB LB	Boddy-Calhoun, Briean	CB		
Harris, Nigel Hesse, Parker	TE	Borders, Breon	СВ		
Hollister, Cody	WR	Brooks, Nate	СВ		
lvie, Joey	DT	Brown, Andrew	DL		
Johnson, Lyndon	DT	Bullock, Randy	K		
Munyer, Daniel	C	Carter, Jamal	S		
Orr, Kareem	СВ	Carter, Shyheim	DB		
Pankey, Adam	OL	Carter, Tory	FB		
Quessenberry, David	OL	Clemons, Rodney	DB		
Raymond, Kalif	WR	Cole, Dylan	LB		
Roberson, Derick	OLB	DiLauro, Christian	T		
Smith, Josh	OLB	Finch, Sharif	OLB		
Stinnie, Aaron	G	Fitzpatrick, Dez	WR		
Thompson, Trevion	WR	Foreman, D'Onta	RB		
White, Papi	WR	Forristall, Miller	TE		
Wilson, Shaun	RB	Fort, Austin	TE		
Woodside, Logan	QB	Gray, Derwin	OL		
1100a0.a0, <u>10</u> ga	ς	Hamilton IV, Woodrow	DT		
2020		Hand, Da'Shawn	DE		
<u>2020</u>	_	Hart, Bobby	Т		
Adams, Paul	T	Hilliard, Dontrell	RB		
Allen, Ryan	P	Hogan, Kevin	QB		
Bates, Daren	LB	Hollister, Cody	WR		
Batson, Cameron	WR	Hudson, Tommy	TE		
Borders, Breon	СВ	Johnson, Jan	LB		
Brown, Miles	DL	Jones, Chris	СВ		
Compton, Will	LB	Jones, Joe	LB	l	

ALL-TIME NFL EUROPA PLAYERS

(Bold denotes played on Titans active roster) 2002 2005 Carson, Elliott ΤE Scotland Herrell, Ben Amsterdam Cooper, Rafael RB Amsterdam S Amsterdam 1998 LeJeune. Norman QB Daft, Kevin Amsterdam Massey, Sam CB Berlin McCullough, George CB Barcelona Amsterdam Rafferty, Ian G Amsterdam Payton, Jarrett RB Mustafa, Isaiah WR Barcelona Raynock, Chase Т Amsterdam Smith, Joe RB Rhein Ritchey, James QB Barcelona Snelling, Robbie TE DE Rhein Barcelona Strong, Derrick Williams, Armon S Barcelona Thomas, Mark TE Rhein Т Cologne Swaggert, Brent Witczak, Jason Κ Rhein 1999 2006 Byrd, Israel СВ Berlin 2003 Anderson, Jason WR Frankfurt DE Sutton, Mike Rhein Aldridge, Kevin DE Barcelona Erickson, Mike G Berlin Hayes, Chad TE Berlin Newberry, Jared LB Frankfurt 2000 Rodriguez, Joel С Berlin Daft, Kevin QB Scotland Sandy, Justin S **Frankfurt** 2004 Glover, Phil LB Scotland Small, O.J. WR Amsterdam Blakley, Dwayne ΤE Rhein Ware, Brad S Barcelona Branch, Mario Т Amsterdam **2007** Jackson, Ray RB Berlin 2001 Smith, Steve CB Cologne Adibi, Nathaniel DE Hamburg Brown, Demario RΒ Rhein Washburn, Brady Τ Amsterdam Douglas, Cody G Cologne Coleman, Chris WR **Amsterdam** Ρ Amsterdam Wright, Thomas S Scotland Pakulak, Glenn Davis, Wade CB Berlin Petrowski, Jamie TE Frankfurt RB Green, Mike Barcelona Ross, Richie WR Amsterdam

ALL-TIME STARTING QUARTERBACK SUMMARY (REGULAR SEASON)

Quarterback	Seasons	Wins	Losses	Ties	Pct.
George Blanda	1960-66	44	38	0	.537
Jacky Lee	1960-67	4	5	1	.450
Don Trull	1964-69	4	9	2	.333
Buddy Humphrey	1966	0	1	0	.000
Pete Beathard	1967-69	15	11	0	.577
Bob Davis	1967-69	3	2	1	.583
Charley Johnson	1970-71	3	11	0	.214
Jerry Rhome	1970	0	3	1	.125
Dan Pastorini	1971-79	53	54	0	.495
Lynn Dickey	1971-74	2	7	1	.250
Kent Nix	1972	0	2	0	.000
John Hadl	1976-77	1	5	0	.167
Gifford Nielsen	1978-83	3	11	0	.214
Ken Stabler	1980-81	16	12	0	.571
John Reaves	1981	1	1	0	.500
Archie Manning	1982-83	0	8	0	.000
Oliver Luck	1982-86	3	6	0	.333
Warren Moon	1984-93	70	69	0	.504
Brent Pease	1987-88	2	1	0	.667
Cody Carlson	1987-94	11	8	0	.579

Quarterback	Seasons	Wins	Losses	Ties	Pct.
Billy Joe Tolliver	1994	0	7	0	.000
Bucky Richardson	1992-94	1	3	0	.250
Chris Chandler	1995-96	11	14	0	.440
Steve McNair	1995-05	76	55	0	.580
Neil O'Donnell	1999-03	6	2	0	.750
Billy Volek	2000-06	3	7	0	.300
Matt Mauck	2005	0	1	0	.000
Vince Young	2006-10	30	17	0	.638
Kerry Collins	2006-10	15	17	0	.469
Rusty Smith	2010-11	0	1	0	.000
Matt Hasselbeck	2011-12	11	10	0	.524
Jake Locker	2011-14	9	14	0	.391
Ryan Fitzpatrick	2013	3	6	0	.333
Charlie Whitehurst	2014	1	4	0	.200
Zach Mettenberger	2014-15	0	10	0	.000
Marcus Mariota	2015-19	29	32	0	.475
Matt Cassel	2016-17	1	1	0	.500
Blaine Gabbert	2018	2	1	0	.667
Ryan Tannehill	2019-21	30	13	0	.698



Ryan Tannehill led the Titans to 18 regular season wins and a pair of playoff appearances in his first two seasons with the club.

YEAR-BY-YEAR STARTING QUARTERBACKS

2021 ((12-5)
--------	--------

,	. –		
Date	W-L	Opponent	Starter
Sept. 12	L	Arizona	Tannehill
Sept. 19	W	Seattle	Tannehill
Sept. 27	W	Indianapolis	Tannehill
Oct. 3	L	New York Jets	Tannehill
Oct. 10	W	Jacksonville	Tannehill
Oct. 18	W	Buffalo	Tannehill
Oct. 24	W	Kansas City	Tannehill
Oct. 31	W	Indianapolis	Tannehill
Nov. 7	W	L.A. Rams	Tannehill
Nov. 14	W	New Orleans	Tannehill
Nov. 21	L	Houston	Tannehill
Nov. 28	L	New England	Tannehill
Dec. 12	W	Jacksonville	Tannehill
Dec. 19	L	Pittsburgh	Tannehill
Dec. 23	W	San Francisco	Tannehill
Jan. 2	W	Miami	Tannehill
Jan. 9	W	Houston	Tannehill
Divisona	al		
Jan. 22	L	Cincinnati	Tannehill

Tannehill (12-5, 0-1)

2020 (11-5)

2020 (2020 (11-5)					
Date	W-L	Opponent	Starter			
Sept. 14	W	at Denver	Tannehill			
Sept. 20	W	Jacksonville	Tannehill			
Sept. 27	W	at Minnesota	Tannehill			
Oct. 13	W	Buffalo	Tannehill			
Oct. 18	W	Houston	Tannehill			
Oct. 25	L	Pittsburgh	Tannehill			
Nov. 1	L	at Cincinnati	Tannehill			
Nov. 8	W	Chicago	Tannehill			
Nov. 12	L	Indianapolis	Tannehill			
Nov. 22	W	at Baltimore	Tannehill			
Nov. 29	W	at Indianapolis	Tannehill			
Dec. 6	L	Cleveland	Tannehill			
Dec. 13	W	at Jacksonville	Tannehill			
Dec. 20	W	Detroit	Tannehill			
Dec. 27	L	at Green Bay	Tannehill			
Jan. 3	W	at Houston	Tannehill			
Wild Cal	rd					
Jan. 10	L	Baltimore	Tannehill			

Tannehill (11-5, 0-1)

2019 (9-7)

2019 (9	9-7)				
Date	W-L	Opponent	Starter		
Sept. 8	W	at Cleveland	Mariota		
Sept. 15	L	Indianapolis	Mariota		
Sept. 19	L	at Jacksonville	Mariota		
Sept. 29	W	at Atlanta	Mariota		
Oct. 6	L	Buffalo	Mariota		
Oct. 13	L	at Denver	Mariota		
Oct. 20	W	L.A. Chargers	Tannehill		
Oct. 27	W	Tampa Bay	Tannehill		
Nov. 3	L	at Carolina	Tannehill		
Nov. 10	W	Kansas City	Tannehill		
Nov. 24	W	Jacksonville	Tannehill		
Dec. 1	W	at Indianapolis	Tannehill		
Dec. 8	W	at Oakland	Tannehill		
Dec. 15	L	Houston	Tannehill		
Dec. 22	L	New Orleans	Tannehill		
Dec. 30	W	at Houston	Tannehill		
Wild Ca	rd				
Jan. 4	W	at New England	Tannehill		
Division	ıal				
Jan. 11	W	at Baltimore	Tannehill		
AFC Championship					
Jan. 19	L	at Kansas City	Tannehill		
Mariota (2-4), Tannehill (7-3, 2-1)					

2018 (9-7)

Date	W-L	Opponent	Starter
Sept. 9	L	at Miami	Mariota
Sept. 16	W	Houston	Gabbert
Sept. 23	W	at Jacksonville	Gabbert
Sept. 30	W	Philadelphia	Mariota
Oct. 7	L	at Buffalo	Mariota
Oct. 14	L	Baltimore	Mariota
Oct. 21	L	at L.A. Chargers	Mariota
Nov. 5	W	at Dallas	Mariota
Nov. 11	W	New England	Mariota
Nov. 18	L	at Indianapolis	Mariota
Nov. 26	L	at Houston	Mariota
Dec. 2	W	N.Y. Jets	Mariota
Dec. 6	W	Jacksonville	Mariota
Dec. 16	W	at N.Y. Giants	Mariota
Dec. 22	W	Washington	Mariota
Dec. 30	L	Indianapolis	Gabbert

Mariota (7-6), Gabbert (2-1)

2017 (9-7)

Date	W-L	Opponent	Starter
Sept. 10	L	Oakland	Mariota
Sept. 17	W	at Jacksonville	Mariota
Sept. 24	W	Seattle	Mariota
Oct. 1	L	at Houston	Mariota
Oct. 8	L	at Miami	Cassel
Oct. 16	W	Indianapolis	Mariota
Oct. 22	W	at Cleveland	Mariota
Nov. 5	W	Baltimore	Mariota
Nov. 12	W	Cincinnati	Mariota
Nov. 16	L	at Pittsburgh	Mariota
Nov. 26	W	at Indianapolis	Mariota
Dec. 3	W	Houston	Mariota
Dec. 10	L	at Arizona	Mariota
Dec. 17	L	at San Francisco	Mariota
Dec. 24	L	Los Angeles Rams	Mariota
Dec. 31	W	Jacksonville	Mariota
Wild Car	rd		
Jan. 6	W	at Kansas City	Mariota
Division	al		
Jan. 13	L	at New England	Mariota

2016 (9-7)

Mariota (9-6, 1-1), Cassel (0-1)

2010 (2010 (3-1)				
Date	W-L	Opponent	Starter		
Sept. 11	L	Minnesota	Mariota		
Sept. 18	W	at Detroit	Mariota		
Sept. 25	L	Oakland	Mariota		
Oct. 2	L	at Houston	Mariota		
Oct. 9	W	at Miami	Mariota		
Oct. 16	W	Cleveland	Mariota		
Oct. 23	L	Indianapolis	Mariota		
Oct. 27	W	Jacksonville	Mariota		
Nov. 6	L	at San Diego	Mariota		
Nov. 13	W	Green Bay	Mariota		
Nov. 20	L	at Indianapolis	Mariota		
Nov. 27	W	at Chicago	Mariota		
Dec. 11	W	Denver	Mariota		
Dec. 18	W	at Kansas City	Mariota		
Dec. 24	L	at Jacksonville	Mariota		
Jan. 1	W	Houston	Cassel		

Mariota (8-7), Cassel (1-0)

2015 (3-13)

Date	W-L	Opponent	Starter
Sept. 13	W	at Tampa Bay	Mariota
Sept. 20	L	at Cleveland	Mariota
Sept. 27	L	Indianapolis	Mariota
Oct. 11	L	Buffalo	Mariota

0-4 40	1	Miami	Mariata
Oct. 18	L	Mami	Mariota
Oct. 25	L	Atlanta	Mettenberger
Nov. 1	L	at Houston	Mettenberger
Nov. 8	W	at New Orleans	Mariota
Nov. 15	L	Carolina	Mariota
Nov. 19	L	at Jacksonville	Mariota
Nov. 29	L	Oakland	Mariota
Dec. 6	W	Jacksonville	Mariota
Dec. 13	L	at N.Y. Jets	Mariota
Dec. 20	L	at New England	Mariota
Dec. 27	L	Houston	Mettenberger
<u>Jan. 3</u>	L	at Indianapolis	Mettenberger

Mariota (3-9), Mettenberger (0-4)

2014 (2-14)

Date	W-L	Opponent	Starter	
Sept. 7	W	at Kansas City	Locker	
Sept. 14	L	Dallas	Locker	
Sept. 21	L	at Cincinnati	Locker	
Sept. 28	L	at Indianapolis	Whitehurst	
Oct. 5	L	Cleveland	Locker	
Oct. 12	W	Jacksonville	Whitehurst	
Oct. 19	L	at Washington	Whitehurst	
Oct. 26	L	Houston	Mettenberger	
Nov. 9	L	at Baltimore	Mettenberger	
Nov. 17	L	Pittsburgh	Mettenberger	
Nov. 23	L	at Philadelphia	Mettenberger	
Nov. 30	L	at Houston	Mettenberger	
Dec. 7	L	N.Y. Giants	Mettenberger	
Dec. 14	L	N.Y. Jets	Locker	
Dec. 18	L	at Jacksonville	Whitehurst	
Dec. 28	L	Indianapolis	Whitehurst	
Locker (1-4), Whitehurst (1-4), Mettenberger				

(0-6)

2013 (7-9)

Date	W-L	Opponent	Starter
Sept. 8	W	at Pittsburgh	Locker
Sept. 15	L	at Houston	Locker
Sept. 22	W	San Diego	Locker
Sept. 29	W	N.Y. Jets	Locker
Oct. 6	L	Kansas City	Fitzpatrick
Oct. 13	L	at Seattle	Fitzpatrick
Oct. 20	L	San Francisco	Locker
Nov. 3	W	at St. Louis	Locker
Nov. 10	L	Jacksonville	Locker
Nov. 14	L	Indianapolis	Fitzpatrick
Nov. 24	W	at Oakland	Fitzpatrick
Dec. 1	L	at Indianapolis	Fitzpatrick
Dec. 8	L	at Denver	Fitzpatrick
Dec. 15	L	Arizona	Fitzpatrick
Dec. 22	W	at Jacksonville	Fitzpatrick
Dec. 29	W	Houston	Fitzpatrick

Locker (4-3), Fitzpatrick (3-6)

2012 (6-10)

2012 (0-10)				
Date	W-L	Opponent	Starter	
Sept. 9	L	New England	Locker	
Sept. 16	L	at San Diego	Locker	
Sept. 23	W	Detroit	Locker	
Sept. 30	L	at Houston	Locker	
Oct. 7	L	at Minnesota	Hasselbeck	
Oct. 11	W	Pittsburgh	Hasselbeck	
Oct. 21	W	at Buffalo	Hasselbeck	
Oct. 28	L	Indianapolis	Hasselbeck	
Nov. 4	L	Chicago	Hasselbeck	
Nov. 11	W	at Miami	Locker	
Nov. 25	L	at Jacksonville	Locker	
Dec. 2	L	Houston	Locker	
Dec. 9	L	at Indianapolis	Locker	
Dec. 17	W	N.Y. Jets	Locker	

YEAR-BY-YEAR	STARTING O	HARTERRACKS
TRUN DI TRUN	STUNITURE 6	

Locker (4	4-7).	Hasselbeck (2-3)	
Dec. 30	W	Jacksonville	Locker
Dec. 23	L	at Green Bay	Locker

2011 (9-7)

Date	W-L	Opponent	Starter
Sept. 11	L	at Jacksonville	Hasselbeck
Sept. 18	W	Baltimore	Hasselbeck
Sept. 25	W	Denver	Hasselbeck
Oct. 2	W	at Cleveland	Hasselbeck
Oct. 9	L	at Pittsburgh	Hasselbeck
Oct. 23	L	Houston	Hasselbeck
Oct. 30	W	Indianapolis	Hasselbeck
Nov. 6	L	Cincinnati	Hasselbeck
Nov. 13	W	at Carolina	Hasselbeck
Nov. 20	L	at Atlanta	Hasselbeck
Nov. 27	W	Tampa Bay	Hasselbeck
Dec. 4	W	at Buffalo	Hasselbeck
Dec. 11	L	New Orleans	Hasselbeck
Dec. 18	L	at Indianapolis	Hasselbeck
Dec. 24	W	Jacksonville	Hasselbeck
Jan. 1	W	at Houston	Hasselbeck

Hasselbeck (9-7)

2010 (6-10)

Young (4-4), Collins (2-5), Smith (0-1)

2009 (8-8)

2003 (0-0)				
W-L	Opponent	Starter		
L	at Pittsburgh	Collins		
L	Houston	Collins		
L	at N.Y. Jets	Collins		
L	at Jacksonville	Collins		
L	Indianapolis	Collins		
L	at New England	Collins		
W	Jacksonville	Young		
W	at San Francisco	Young		
W	Buffalo	Young		
W	at Houston	Young		
W	Arizona	Young		
L	at Indianapolis	Young		
W	St. Louis	Young		
W	Miami	Young		
L	San Diego	Young		
W	at Seattle	Young		
	W-L L L L W W W W W W L W L	W-L Opponent L at Pittsburgh L Houston L at N.Y. Jets L at Jacksonville L Indianapolis L at New England W Jacksonville W at San Francisco W Buffalo W at Houston W Arizona L at Indianapolis W St. Louis W Miami L San Diego		

Young (8-2), Collins (0-6)

2008 (13-3)

Date	W-L	Opponent	Starter	
Sept. 7	W	Jacksonville	Young	
Sept. 14	W	at Cincinnati	Collins	
Sept. 21	W	Houston	Collins	
Sept. 28	W	Minnesota	Collins	
Oct. 5	W	at Baltimore	Collins	

Oct. 19	W	at Kansas City	Collins	
Oct. 27	W	Indianapolis	Collins	
Nov. 2	W	Green Bay	Collins	
Nov. 9	W	at Chicago	Collins	
Nov. 16	W	at Jacksonville	Collins	
Nov. 23	L	N.Y. Jets	Collins	
Nov. 27	W	at Detroit	Collins	
Dec. 7	W	Cleveland	Collins	
Dec. 14	L	at Houston	Collins	
Dec. 21	W	Pittsburgh	Collins	
Dec. 28	L	at Indianapolis	Collins	
Divisional				
Jan. 10	L (P)	Baltimore	Collins	
Value (4.0) Callina (40.0.0.4)				

Young (1-0), Collins (12-3, 0-1)

2007 (10-6)

	,		
Date	W-L	Opponent	Starter
Sept. 9	W	at Jacksonville	Young
Sept. 16	L	Indianapolis	Young
Sept. 24	W	at New Orleans	Young
Oct. 7	W	Atlanta	Young
Oct. 14	L	at Tampa Bay	Young
Oct. 21	W	at Houston	Collins
Oct. 28	W	Oakland	Young
Nov. 4	W	Carolina	Young
Nov. 11	L	Jacksonville	Young
Nov. 19	L	at Denver	Young
Nov. 25	L	at Cincinnati	Young
Dec. 2	W	Houston	Young
Dec. 9	L	San Diego	Young
Dec. 16	W	at Kansas City	Young
Dec. 23	W	N.Y. Jets	Young
Dec. 30	W	at Indianapolis	Young
Wild Car	rd		
Jan. 6	L(P)	at San Diego	Young
Vauna /		1) Calling (1.0)	

Young (9-6, 0-1), Collins (1-0)

2006 (8-8)

2000 (0	, ,		
Date	W-L	Opponent	Starter
Sept. 10	L	N.Y. Jets	Collins
Sept. 17	L	at San Diego	Collins
Sept. 24	L	at Miami	Collins
Oct. 1	L	Dallas	Young
Oct. 8	L	at Indianapolis	Young
Oct. 15	W	at Washington	Young
Oct. 29	W	Houston	Young
Nov. 5	L	at Jacksonville	Young
Nov. 12	L	Baltimore	Young
Nov. 19	W	at Philadelphia	Young
Nov. 26	W	N.Y. Giants	Young
Dec. 3	W	Indianapolis	Young
Dec. 10	W	at Houston	Young
Dec. 17	W	Jacksonville	Young
Dec. 24	W	at Buffalo	Young
Dec. 31	L	New England	Young

Young (8-5), Collins (0-3)

2005 (4-12)

Date	W-L	Opponent	Starter
Sept. 11	L	at Pittsburgh	McNair
Sept. 18	W	Baltimore	McNair
Sept. 25	L	at St. Louis	McNair
Oct. 2	L	Indianapolis	McNair
Oct. 9	W	at Houston	McNair
Oct. 16	L	Cincinnati	McNair
Oct. 23	L	at Arizona	Volek
Oct. 30	L	Oakland	McNair
Nov. 6	L	at Cleveland	McNair
Nov. 20	L	Jacksonville	McNair
Nov. 27	W	San Francisco	McNair
Dec. 4	L	at Indianapolis	McNair

Jan. 1	 	at Jacksonville , Volek (0-1), Mau	Mauck	
Dec. 24	L	at Miami	McNair	
Dec. 18	L	Seattle	McNair	
Dec. 11	W	Houston	McNair	

2004 (5-11)

Date	VV-L	Opponent	Starter
Sept.11	W	at Miami	McNair
Sept.19	L	Indianapolis	McNair
Sept. 26	L	Jacksonville	McNair
Oct. 3	L	at San Diego	Volek
Oct. 11	W	at Green Bay	McNair
Oct. 17	L	Houston	McNair
Oct. 24	L	at Minnesota	McNair
Oct. 31	W	Cincinnati	Volek
Nov. 14	L	Chicago	Volek
Nov. 21	W	at Jacksonville	McNair
Nov. 28	L	at Houston	McNair
Dec. 5	L	at Indianapolis	Volek
Dec. 13	L	Kansas City	Volek
Dec. 19	L	at Oakland	Volek
Dec. 25	L	Denver	Volek
Jan. 2	W	Detroit	Volek

Volek (2-6), McNair (3-5)

2003 (12-4)

Date	W-L	Opponent	Starter
Sept. 7	W	Oakland	McNair
Sept. 14	L	at Indianapolis	McNair
Sept. 21	W	New Orleans	McNair
Sept. 28	W	at Pittsburgh	McNair
Oct. 5	L	at New England	McNair
Oct. 12	W	Houston	McNair
Oct. 19	W	at Carolina	McNair
Oct. 26	W	at Jacksonville	McNair
Nov. 9	W	Miami	McNair
Nov. 16	W	Jacksonville	McNair
Nov. 23	W	at Atlanta	McNair
Dec. 1	L	at N.Y. Jets	McNair
Dec. 7	L	at Indianapolis	McNair
Dec. 14	W	Buffalo	Volek
Dec. 21	W	at Houston	McNair
Dec. 28	W	Tampa Bay	O'Donnell
Wild Cal	rd		
Jan. 3	W (P)	at Baltimore	McNair
Division	al		
Jan. 10	L (P)	at New England	McNair
McNair ((10-4,	1-1), Volek (1-0),	O'Donnell (1-0)

2002 (11-5)

(/			
Date	W-L	Opponent	Starter	
Sept. 8	W	Philadelphia	McNair	
Sept. 15	L	at Dallas	McNair	
Sept. 22	L	Cleveland	McNair	
Sept. 28	L	at Oakland	McNair	
Oct. 6	L	Washington	McNair	
Oct. 13	W	Jacksonville	McNair	
Oct. 27	W	at Cincinnati	McNair	
Nov. 3	W	at Indianapolis	McNair	
Nov. 10	W	Houston	McNair	
Nov. 17	W	Pittsburgh	McNair	
Nov. 24	L	at Baltimore	McNair	
Dec. 1	W	at N.Y. Giants	McNair	
Dec. 8	W	Indianapolis	McNair	
Dec. 16	W	New England	McNair	
Dec. 22	W	at Jacksonville	McNair	
Dec. 29	W	at Houston	McNair	
Divisional				
Jan. 11	W (P)	Pittsburgh	McNair	
AFC Championship				

YEAR-BY-YEAR STARTING QUARTERBACKS

Jan. 19	L (P)	at Oakland	McNair
McNair	(11-5,	1-1)	

2001 (7-9)

Date	W-L	Opponent	Starter
Sept. 9	L	Miami	McNair
Sept. 23	L	at Jacksonville	O'Donnell
Oct. 7	L	at Baltimore	McNair
Oct. 14	W	Tampa Bay	McNair
Oct. 21	W	at Detroit	McNair
Oct. 29	L	at Pittsburgh	McNair
Nov. 4	W	Jacksonville	McNair
Nov. 12	L	Baltimore	McNair
Nov. 18	W	at Cincinnati	McNair
Nov. 25	L	Pittsburgh	McNair
Dec. 2	W	at Cleveland	McNair
Dec. 9	L	at Minnesota	McNair
Dec. 16	W	Green Bay	McNair
Dec. 22	W	at Oakland	McNair
Dec. 30	L	Cleveland	McNair
Jan. 6	L	Cincinnati	McNair

McNair (7-8), O'Donnell (0-1)

2000 (13-3)

_555 (
Date	W-L	Opponent	Starter			
Sept. 3	L	at Buffalo	McNair			
Sept. 10	W	Kansas City	McNair			
Sept. 24	W	at Pittsburgh	O'Donnell			
Oct. 1	W	N.Y. Giants	McNair			
Oct. 8	W	at Cincinnati	McNair			
Oct. 16	W	Jacksonville	McNair			
Oct. 22	W	at Baltimore	McNair			
Oct. 30	W	at Washington	McNair			
Nov. 5	W	Pittsburgh	McNair			
Nov. 12	L	Baltimore	McNair			
Nov. 19	W	Cleveland	McNair			
Nov. 26	L	at Jacksonville	McNair			
Dec. 3	W	at Philadelphia	McNair			
Dec. 10	W	Cincinnati	McNair			
Dec. 17	W	at Cleveland	McNair			
Dec. 25	W	Dallas	McNair			
Division	al					
Jan. 7	L (P)	Baltimore	McNair			

McNair (12-3, 0-1), O'Donnell (1-0)

1999 (13-3)

1999 (13-3 <i>)</i>		
Date	W-L	Opponent	Starter
Sept. 12	W	Cincinnati	McNair
Sept. 19	W	Cleveland	O'Donnell
Sept. 26	W	at Jacksonville	O'Donnell
Oct. 3	L	at San Francisco	O'Donnell
Oct. 10	W	Baltimore	O'Donnell
Oct. 17	W	at New Orleans	O'Donnell
Oct. 31	W	St. Louis	McNair
Nov. 7	L	at Miami	McNair
Nov. 14	W	at Cincinnati	McNair
Nov. 21	W	Pittsburgh	McNair
Nov. 28	W	at Cleveland	McNair
Dec. 5	L	at Baltimore	McNair
Dec. 9	W	Oakland	McNair
Dec. 19	W	Atlanta	McNair
Dec. 26	W	Jacksonville	McNair
Jan. 2	W	at Pittsburgh	McNair
Wild Ca	rd		
Jan. 8	W (P)	Buffalo	McNair
Division	nal		
Jan. 16	W (P)	at Indianapolis	McNair
AFC Ch	ampio	nship	
Jan. 23	W (P)	at Jacksonville	McNair
Super E	Bowl XX	XXIV	
Jan. 30	L (P)	St. Louis	McNair

McNair (9-2, 3-1), O'Donnell (4-1)

1998 (8-8)

Date	W-L	Opponent	Starter
Sept. 6	W	at Cincinnati	McNair
Sept. 13	L	San Diego	McNair
Sept. 20	L	at New England	McNair
Sept. 27	L	Jacksonville	McNair
Oct. 11	W	at Baltimore	McNair
Oct. 18	W	Cincinnati	McNair
Oct. 25	L	Chicago	McNair
Nov. 1	W	at Pittsburgh	McNair
Nov. 8	W	at Tampa Bay	McNair
Nov. 15	W	Pittsburgh	McNair
Nov. 22	L	N.Y. Jets	McNair
Nov. 29	L	at Seattle	McNair
Dec. 6	W	Baltimore	McNair
Dec. 13	W	at Jacksonville	McNair
Dec. 20	L	at Green Bay	McNair
Dec. 26	L	Minnesota	McNair

McNair (8-8)

1997 (8-8)

Date	W-L	Opponent	Starter
Aug. 31	W	Oakland	McNair
Sept. 7	L	at Miami	McNair
Sept. 21	L	Baltimore	McNair
Sept. 28	L	at Pittsburgh	McNair
Oct. 5	L	at Seattle	McNair
Oct. 12	W	Cincinnati	McNair
Oct. 19	W	Washington	McNair
Oct. 26	W	at Arizona	McNair
Nov. 2	L	Jacksonville	McNair
Nov. 9	W	N.Y. Giants	McNair
Nov. 16	L	at Jacksonville	McNair
Nov. 23	W	Buffalo	McNair
Nov. 27	W	at Dallas	McNair
Dec. 4	L	at Cincinnati	McNair
Dec. 14	L	at Baltimore	McNair
Dec. 21	W	Pittsburgh	McNair

McNair (8-8)

1996 (8-8)

Date	W-L	Opponent	Starter	
Sept. 1	L	Kansas City	Chandler	
Sept. 8	W	at Jacksonville	Chandler	
Sept. 15	W	Baltimore	Chandler	
Sept. 29	L	at Pittsburgh	Chandler	
Oct. 6	W	at Cincinnati	Chandler	
Oct. 13	W	at Atlanta	Chandler	
Oct. 20	W	Pittsburgh	Chandler	
Oct. 27	L	San Francisco	Chandler	
Nov. 3	L	at Seattle	McNair	
Nov. 10	W	at New Orleans	Chandler	
Nov. 17	L	Miami	Chandler	
Nov. 24	L	Carolina	Chandler	
Dec. 1	W	N.Y. Jets	McNair	
Dec. 8	L	Jacksonville	McNair	
Dec. 15	L	Cincinnati	Chandler	
Dec. 22	W	at Baltimore	McNair	
Chandler (6-6) McNair (2-2)				

Chandler (6-6), McNair (2-2)

1995 (7-9)

Date	W-L	Opponent	Starter
Sept. 3	W	at Jacksonville	Chandler
Sept. 10	L	Pittsburgh	Chandler
Sept. 17	L	Cleveland	Furrer
Sept. 24	W	at Cincinnati	Chandler
Oct. 1	L	Jacksonville	Chandler
Oct. 8	L	at Minnesota	Chandler
Oct. 22	L	at Chicago	Chandler

Oct. 29	W	Tampa Bay	Chandler	
Nov. 5	W	at Cleveland	Chandler	
Nov. 12	L	Cincinnati	Chandler	
Nov. 19	L	at Kansas City	Chandler	
Nov. 26	W	Denver	Chandler	
Dec. 3	L	at Pittsburgh	Chandler	
Dec. 10	L	Detroit	Chandler	
Dec. 17	W	N.Y. Jets	McNair	
Dec. 24	W	Buffalo	McNair	

Chandler (5-8), McNair (2-0), Furrer (0-1)

1994 (2-14) Date W-L Opponent

Date	W-L	Opponent	Starter
Sept. 4	L	at Indianapolis	Carlson
Sept. 11	L	at Dallas	Richardson
Sept. 18	L	Buffalo	Richardson
Sept. 25	W	Cincinnati	Carlson
Oct. 3	L	at Pittsburgh	Carlson
Oct. 13	L	Cleveland	Richardson
Oct. 24	L	at Philadelphia	Carlson
Oct. 30	L	at L.A. Raiders	Tolliver
Nov. 6	L	Pittsburgh	Carlson
Nov. 13	L	at Cincinnati	Tolliver
Nov. 21	L	N.Y. Giants	Tolliver
Nov. 27	L	at Cleveland	Tolliver
Dec. 4	L	Arizona	Tolliver
Dec. 11	L	Seattle	Tolliver
Dec. 18	L	at Kansas City	Tolliver
Dec. 24	W	N.Y. Jets	Richardson
	/a =\	0 1 (4 A) D:	

Tolliver (0-7), Carlson (1-4), Richardson (1-3)

1993 (12-4) Date W-L Opponent

Date	W-L	Opponent	Starter		
Sept. 5	L	at New Orleans	Moon		
Sept. 12	W	Kansas City	Moon		
Sept. 19	L	at San Diego	Moon		
Sept. 26	L	L.A. Rams	Moon		
Oct. 11	L	at Buffalo	Moon		
Oct. 17	W	at New England	Carlson		
Oct. 24	W	Cincinnati	Moon		
Nov. 7	W	Seattle	Moon		
Nov. 14	W	at Cincinnati	Moon		
Nov. 21	W	at Cleveland	Moon		
Nov. 28	W	Pittsburgh	Moon		
Dec. 5	W	Atlanta	Moon		
Dec. 12	W	Cleveland	Moon		
Dec. 19	W	at Pittsburgh	Moon		
Dec. 25	W	at San Francisco	Moon		
Jan. 2	W	N.Y. Jets	Carlson		
Divisional					
Jan. 16	L (P)	Kansas City	Moon		
Moon (1	0-4, 0-	1), Carlson (2-0)			

1992 (10-6)

Date	W-L	Opponent	Starter
Sept. 6	L	Pittsburgh	Moon
Sept. 13	W	at Indianapolis	Moon
Sept. 20	W	Kansas City	Moon
Sept. 27	W	San Diego	Moon
Oct. 11	W	at Cincinnati	Moon
Oct. 18	L	at Denver	Moon
Oct. 25	W	Cincinnati	Moon
Nov. 1	L	at Pittsburgh	Moon
Nov. 8	L	Cleveland	Moon
Nov. 15	W	at Minnesota	Moon
Nov. 22	L	at Miami	Carlson
Nov. 26	W	at Detroit	Carlson
Dec. 7	W	Chicago	Carlson
Dec. 13	L	Green Bay	Carlson
Dec. 20	W	at Cleveland	Carlson
Dec. 27	W	Buffalo	Carlson

History Tennessee Titans 2022 Media Guide

YEAR-BY-YEAR STARTING QUARTERBACKS

Jan. 3	L (P)	at Buffalo	Moon			
Moon (6	Moon (6-4, 0-1), Carlson (4-2)					
1991 (1	1-5)					
Date	W-L	Opponent	Starter			
Sept. 1	W	L.A. Raiders	Moon			
Sept. 8	W	at Cincinnati	Moon			
Sept. 16	W	Kansas City	Moon			
Sept. 22	L	at New England	Moon			
Oct. 6	W	Denver	Moon			
Oct. 13	W	at N.Y. Jets	Moon			
Oct. 20	W	at Miami	Moon			
Oct. 27	W	Cincinnati	Moon			
Nov. 3	L	at Washington	Moon			
Nov. 10	W	Dallas	Moon			
Nov. 17	W	Cleveland	Moon			
Nov. 24	L	at Pittsburgh	Moon			
Dec. 2	L	Philadelphia	Moon			
Dec. 8	W	Pittsburgh	Moon			
Dec. 15	W	at Cleveland	Moon			
Dec. 21	L	at N.Y. Giants	Moon			
Wild Card						
Dec. 29	W (P)	N.Y. Jets	Moon			
Divisional						
Jan. 4	L(P)	at Denver	Moon			
Moon (11-5, 1-1)						

4	~	20		
1	u	an i	ı /u	 ١.
	J,	JU		 ,

Wild Card

1000 (0.1)					
Date	W-L	Opponent	Starter		
Sept. 9	L	at Atlanta	Moon		
Sept. 16	L	at Pittsburgh	Moon		
Sept. 23	W	Indianapolis	Moon		
Sept. 30	W	at San Diego	Moon		
Oct. 7	L	San Francisco	Moon		
Oct. 14	W	Cincinnati	Moon		
Oct. 21	W	New Orleans	Moon		
Oct. 28	L	N.Y. Jets	Moon		
Nov. 4	L	at L.A. Rams	Moon		
Nov. 18	W	at Cleveland	Moon		
Nov. 25	W	Buffalo	Moon		
Dec. 2	L	at Seattle	Moon		
Dec. 9	W	Cleveland	Moon		
Dec. 16	W	at Kansas City	Moon		
Dec. 23	L	at Cincinnati	Moon		
Dec. 30	W	Pittsburgh	Carlson		
Wild Card					
Jan. 6	L (P)	at Cincinnati	Carlson		
Moon (8-7), Carlson (1-0, 0-1)					

1989 (9-7)

1303 (3	, , ,			
Date	W-L	Opponent	Starter	
Sept. 10	L	at Minnesota	Moon	
Sept. 17	W	at San Diego	Moon	
Sept. 24	L	Buffalo	Moon	
Oct. 1	W	Miami	Moon	
Oct. 8	L	at New England	Moon	
Oct. 15	W	at Chicago	Moon	
Oct. 22	W	Pittsburgh	Moon	
Oct. 29	L	at Cleveland	Moon	
Nov. 5	W	Detroit	Moon	
Nov. 13	W	Cincinnati	Moon	
Nov. 19	W	L.A. Raiders	Moon	
Nov. 26	L	at Kansas City	Moon	
Dec. 3	W	at Pittsburgh	Moon	
Dec. 10	W	Tampa Bay	Moon	
Dec. 17	L	at Cincinnati	Moon	
Dec. 23	L	Cleveland	Moon	
Wild Card				
Dec. 31	L(P)	Pittsburgh	Moon	
Moon (9-7, 0-1)				

1988 (10-6)					
Date	W-L	Opponent	Starter		
Sept. 4	W	at Indianapolis	Moon		
Sept. 11	W	L.A. Raiders	Carlson		
Sept. 18	L	at N.Y. Jets	Carlson		
Sept. 25	W	New England	Carlson		
Oct. 2	L	at Philadelphia	Carlson		
Oct. 9	W	Kansas City	Carlson		
Oct. 16	W	at Pittsburgh	Moon		
Oct. 23	L	at Cincinnati	Moon		
Oct. 30	W	Washington	Moon		
Nov. 7	W	Cleveland	Moon		
Nov. 13	L	at Seattle	Moon		
Nov. 20	W	Phoenix	Moon		
Nov. 24	W	at Dallas	Moon		
Dec. 4	L	Pittsburgh	Moon		
Dec. 11	W	Cincinnati	Moon		
Dec. 18	L	at Cleveland	Moon		
Wild Card					
Dec. 24	W (P)	at Cleveland	Moon		
Divisional					
Jan. 1	L (P)	at Buffalo	Moon		
Moon (7-4, 1-1), Carlson (3-2)					

Moon (7-4, 1-1), Carlson (3-2)

1987 (9-6)

Date	W-L	Opponent	Starter			
Sept. 13	W	L.A. Rams	Moon			
Sept. 20	L	at Buffalo	Moon			
Oct. 4	W	at Denver	Pease			
Oct. 11	W	at Cleveland	Pease			
Oct. 18	L	New England	Pease			
Oct. 25	W	Atlanta	Moon			
Nov. 1	W	at Cincinnati	Moon			
Nov. 8	L	at San Francisco	Moon			
Nov. 15	W	at Pittsburgh	Moon			
Nov. 22	L	Cleveland	Moon			
Nov. 29	L	at Indianapolis	Moon			
Dec. 6	W	San Diego	Moon			
Dec. 13	L	at New Orleans	Moon			
Dec. 20	W	Pittsburgh	Moon			
Dec. 27	W	Cincinnati	Moon			
Wild Ca	Wild Card					
Jan. 3	W (P)	Seattle	Moon			
Division	Divisional					
Jan. 10	L (P)	at Denver	Moon			
Moon (7-5, 1-1), Pease (2-1)						

1986 (5-11)

(- /					
Date	W-L	Opponent	Starter		
Sept. 7	W	at Green Bay	Moon		
Sept. 1	4 L	Cleveland	Moon		
Sept. 2	1 L	at Kansas City	Moon		
Sept. 2	8 L	Pittsburgh	Moon		
Oct. 5	L	at Detroit	Moon		
Oct. 12	: L	Chicago	Moon		
Oct. 19	L	at Cincinnati	Moon		
Oct. 26	L	L.A. Raiders	Moon		
Nov. 2	L	at Miami	Moon		
Nov. 9	W	Cincinnati	Moon		
Nov. 16	3 L	at Pittsburgh	Moon		
Nov. 23	3 W	Indianapolis	Moon		
Nov. 30) L	at Cleveland	Moon		
Dec. 7	L	at San Diego	Luck		
Dec. 14	1 W	Minnesota	Moon		
Dec. 2	1 W	Buffalo	Moon		
Moon (5-10) Luck (0-1)					

Moon (5-10), Luck (0-1)

1985 (5-11)

Date		W-L	Opponent	Starter
Sept.	8	W	Miami	Moon
Sept.	15	L	at Washington	Moon

Sept. 22	L	at Pittsburgh	Moon
Sept. 29	L	Dallas	Moon
Oct. 6	L	at Denver	Moon
Oct. 13	L	Cleveland	Moon
Oct. 20	W	Cincinnati	Moon
Oct. 27	W	at St. Louis	Moon
Nov. 3	W	Kansas City	Moon
Nov. 10	L	at Buffalo	Moon
Nov. 17	L	Pittsburgh	Moon
Nov. 24	W	San Diego	Luck
Dec. 1	L	at Cincinnati	Luck
Dec. 8	L	N.Y. Giants	Moon
Dec. 15	L	at Cleveland	Moon
Dec. 22	L	at Indianapolis	Moon
Man / 4	40\	L l. /4 4\	

Moon (4-10), Luck (1-1)

1984 (3-13) Date W-L Opponent

Date	VV-L	Opponent	Starter
Sept. 2	L	L.A. Raiders	Moon
Sept. 9	L	Indianapolis	Moon
Sept. 16	L	at San Diego	Moon
Sept. 23	L	at Atlanta	Moon
Sept. 30	L	New Orleans	Moon
Oct. 7	L	at Cincinnati	Moon
Oct. 14	L	at Miami	Moon
Oct. 21	L	San Francisco	Moon
Oct. 28	L	Cincinnati	Moon
Nov. 4	L	at Pittsburgh	Moon
Nov. 11	W	at Kansas City	Moon
Nov. 18	W	N.Y. Jets	Moon
Nov. 25	L	at Cleveland	Moon
Dec. 2	W	Pittsburgh	Moon
Dec. 9	L	at L.A. Rams	Moon
Dec. 16	L	Cleveland	Moon
Moon (3	12\		

Moon (3-13)

1983 (2-14)

Date	W-L	Opponent	Starter
Sept. 4	L	Green Bay	Manning
Sept. 11	L	at L.A. Raiders	Manning
Sept. 18	L	Pittsburgh	Manning
Sept. 25	L	at Buffalo	Nielsen
Oct. 2	L	at Pittsburgh	Nielsen
Oct. 9	L	Denver	Nielsen
Oct. 16	L	at Minnesota	Nielsen
Oct. 23	L	Kansas City	Nielsen
Oct. 30	L	at Cleveland	Nielsen
Nov. 6	L	Cincinnati	Nielsen
Nov. 13	W	Detroit	Luck
Nov. 20	L	at Cincinnati	Luck
Nov. 27	L	at Tampa Bay	Luck
Dec. 4	L	Miami	Luck
Dec. 11	W	Cleveland	Luck
Dec. 18	L	at Baltimore	Luck
Mieleen	/n 7\	Luck (2.4) Monn	in a (0.2)

Nielsen (0-7), Luck (2-4), Manning (0-3)

1982 (1-8)

Date	W-L	Opponent	Starter
Sept. 12	L	at Cincinnati	Nielsen
Sept. 19	W	Seattle	Nielsen
Nov. 21	L	Pittsburgh	Nielsen
Nov. 28	L	at New England	Manning
Dec. 5	L	at N.Y. Giants	Manning
Dec. 13	L	Dallas	Manning
Dec. 19	L	at Philadelphia	Manning
Dec. 26	L	Cleveland	Manning
Jan. 2	L	Cincinnati	Nielsen

Nielsen (1-3), Manning (0-5)

1981 (7-9) Date W-L Opponent Starter

YEAR-BY-YEAR STARTING QUARTERBACKS

Sept. 6	W	at L.A. Rams	Stabler
Sept. 13	W	at Cleveland	Stabler
Sept. 20	L	Miami	Stabler
Sept. 27	L	at N.Y. Jets	Stabler
Oct. 4	W	Cincinnati	Stabler
Oct. 11	W	Seattle	Stabler
Oct. 18	L	at New England	Stabler
Oct. 26	L	at Pittsburgh	Stabler
Nov. 1	L	at Cincinnati	Stabler
Nov. 8	W	Oakland	Reaves
Nov. 15	L	at Kansas City	Reaves
Nov. 22	L	New Orleans	Stabler
Nov. 29	L	Atlanta	Stabler
Dec. 3	W	Cleveland	Stabler
Dec. 13	L	at San Francisco	Nielsen
Dec. 20	W	Pittsburgh	Nielsen
Ctables /	E 7\	Danisa (4.4) Nial	(4 4)

Stabler (5-7), Reaves (1-1), Nielsen (1-1)

1980 (11-5)

Date	W-L	Opponent	Starter		
Sept. 7	L	at Pittsburgh	Stabler		
Sept.15	W	at Cleveland	Stabler		
Sept. 21	W	Baltimore	Stabler		
Sept. 28	W	at Cincinnati	Stabler		
Oct. 5	L	Seattle	Stabler		
Oct. 12	L	at Kansas City	Stabler		
Oct. 19	W	Tampa Bay	Stabler		
Oct. 26	W	Cincinnati	Stabler		
Nov. 2	W	at Denver	Stabler		
Nov. 10	W	New England	Stabler		
Nov. 16	W	at Chicago	Stabler		
Nov. 23	L	at N.Y. Jets	Stabler		
Nov. 30	L	Cleveland	Stabler		
Dec. 4	W	Pittsburgh	Stabler		
Dec. 14	W	at Green Bay	Stabler		
Dec. 21	W	Minnesota	Stabler		
Wild Card					
Dec. 28	L (P)	at Oakland	Stabler		
Stabler (11-5, 0-1)					

1979 (11-5)

1919 (11-3)					
Date	W-L	Opponent	Starter		
Sept. 2	W	at Washington	Pastorini		
Sept. 9	L	at Pittsburgh	Pastorini		
Sept. 16	W	Kansas City	Nielsen		
Sept. 23	W	at Cincinnati	Pastorini		
Sept. 30	W	Cleveland	Pastorini		
Oct. 7	L	St. Louis	Pastorini		
Oct. 14	W	at Baltimore	Pastorini		
Oct. 21	L	at Seattle	Pastorini		
Oct. 28	W	N.Y. Jets	Pastorini		
Nov. 5	W	at Miami	Pastorini		
Nov. 11	W	Oakland	Pastorini		
Nov. 18	W	Cincinnati	Pastorini		
Nov. 22	W	at Dallas	Pastorini		
Dec. 2	L	at Cleveland	Pastorini		
Dec. 10	W	Pittsburgh	Pastorini		
Dec. 16	L	Philadelphia	Pastorini		
Wild Cal	rd				
Dec. 23	W (P)	Denver	Pastorini		
Divisional					
Dec. 29	W (P)	at San Diego	Nielsen		
AFC Championship					
		at Pittsburgh	Pastorini		
Pastorini (10-5, 1-1), Nielsen (1-0, 1-0)					

1978 (10-6)

Date	W-L	Opponent	Starter
Sept. 3	L	at Atlanta	Pastorini
Sept. 10	W	at Kansas City	Pastorini
Sept. 17	W	San Francisco	Pastorini

Sept. 24	L	L.A. Rams	Pastorini			
Oct. 1	W	at Cleveland	Pastorini			
Oct. 8	L	at Oakland	Pastorini			
Oct. 15	W	Buffalo	Pastorini			
Oct. 23	W	at Pittsburgh	Pastorini			
Oct. 29	L	at Cincinnati	Pastorini			
Nov. 5	W	Cleveland	Pastorini			
Nov. 12	W	at New England	Pastorini			
Nov. 20	W	Miami	Pastorini			
Nov. 26	W	Cincinnati	Pastorini			
Dec. 3	L	Pittsburgh	Pastorini			
Dec. 10	W	at New Orleans	Pastorini			
Dec. 17	L	San Diego	Pastorini			
Wild Ca	rd					
Dec. 24	W (P)	at Miami	Pastorini			
Divisional						
Dec. 31	W (P)	at New England	Pastorini			
AFC Championship						
Jan. 7	L (P)	at Pittsburgh	Pastorini			
Pastorini (10-6, 2-1)						

1977 (8-6)

Date	W-L	Opponent	Starter
Sept. 18	W	N.Y. Jets	Pastorini
Sept. 25	W	at Green Bay	Pastorini
Oct. 2	L	at Miami	Pastorini
Oct. 9	W	Pittsburgh	Pastorini
Oct. 16	L	Cleveland	Hadl
Oct. 23	L	at Pittsburgh	Pastorini
Oct. 30	L	at Cincinnati	Hadl
Nov. 6	W	Chicago	Pastorini
Nov. 13	L	at Oakland	Pastorini
Nov. 20	W	at Seattle	Pastorini
Nov. 27	W	Kansas City	Pastorini
Dec. 4	L	Denver	Pastorini
Dec. 11	W	at Cleveland	Pastorini
Dec. 18	W	Cincinnati	Pastorini

Pastorini (8-4), Hadl (0-2)

1976 (5-9)

Date	W-L	Opponent	Starter
Sept. 12	W	Tampa Bay	Pastorini
Sept. 19	W	at Buffalo	Pastorini
Sept. 26	L	Oakland	Pastorini
Oct. 3	W	at New Orleans	Pastorini
Oct. 10	W	Denver	Pastorini
Oct. 17	L	at San Diego	Pastorini
Oct. 24	L	Cincinnati	Pastorini
Nov. 1	L	at Baltimore	Pastorini
Nov. 7	L	Cleveland	Pastorini
Nov. 14	L	at Cincinnati	Hadl
Nov. 21	L	at Pittsburgh	Hadl
Nov. 28	W	Atlanta	Hadl
Dec. 5	L	at Cleveland	Hadl
Dec. 11	L	Pittsburgh	Pastorini
Doctorin	: // 6	Hodi (4.2)	

Pastorini (4-6), Hadl (1-3)

1975 (10-4)

Date	W-L	Opponent	Starter
Sept. 21	W	at New England	Pastorini
Sept. 28	W	San Diego	Pastorini
Oct. 5	L	Cincinnati	Pastorini
Oct. 12	W	at Cleveland	Pastorini
Oct. 19	W	Washington	Pastorini
Oct. 26	W	Detroit	Pastorini
Nov. 2	W	at Kansas City	Pastorini
Nov. 9	L	at Pittsburgh	Pastorini
Nov. 16	W	Miami	Pastorini
Nov. 24	L	Pittsburgh	Pastorini
Nov. 30	L	at Cincinnati	Pastorini
Dec. 7	W	at San Francisco	Pastorini
Dec. 14	W	at Oakland	Pastorini

Dec. 21	V V	Cievelariu	rasionin			
Pastorin	Pastorini (10-4)					
1974 (7	7-7)					
Date	W-L	Opponent	Starter			
Sept. 15	W	San Diego	Dickey			
Sept. 22	L	at Cleveland	Dickey			
Sept. 29	L	Kansas City	Dickey			
Oct. 6	L	Pittsburgh	Dickey			
Oct. 13	L	at Minnesota	Pastorini			
Oct. 20	L	St. Louis	Pastorini			
Oct. 27	W	at Cincinnati	Pastorini			
Nov. 3	W	at N.Y. Jets	Pastorini			
Nov. 10	W	at Buffalo	Pastorini			
Nov. 17	W	Cincinnati	Pastorini			
Nov. 24	L	Dallas	Pastorini			
Dec. 1	W	at Pittsburgh	Pastorini			
Dec. 8	L	at Denver	Pastorini			
Dec. 15	W	Cleveland	Pastorini			

Pastorini (6-4), Dickey (1-3)

1973 (1-13)

W-L	Opponent	Starter
L	at N.Y. Giants	Pastorini
L	at Cincinnati	Pastorini
L	Pittsburgh	Pastorini
L	L.A. Rams	Pastorini
L	Denver	Pastorini
L	at Cleveland	Pastorini
L	at Chicago	Pastorini
W	at Baltimore	Dickey
L	Cleveland	Dickey
L	at Kansas City	Dickey
L	New England	Dickey
L	Oakland	Pastorini
L	at Pittsburgh	Pastorini
L	Cincinnati	Pastorini
		L at N.Y. Giants L at Cincinnati L Pittsburgh L L.A. Rams L Denver L at Cleveland L at Chicago W at Baltimore L Cleveland L at Kansas City L New England L Oakland L at Pittsburgh

Pastorini (0-10), Dickey (1-3)

1972 (1-13)

Date	W-L	Opponent	Starter
Sept. 17	L	at Denver	Pastorini
Sept. 24	L	at Miami	Pastorini
Oct. 1	W	N.Y. Jets	Pastorini
Oct. 9	L	Oakland	Pastorini
Oct. 15	L	at Pittsburgh	Pastorini
Oct. 22	L	Cleveland	Pastorini
Oct. 29	L	at Cincinnati	Pastorini
Nov. 5	L	at Cleveland	Pastorini
Nov. 12	L	Philadelphia	Pastorini
Nov. 19	L	Green Bay	Pastorini
Nov. 26	L	at San Diego	Pastorini
Dec. 3	L	at Atlanta	Nix
Dec. 10	L	Pittsburgh	Pastorini
Dec. 17	L	Cincinnati	Nix

Pastorini (1-11), Nix (0-2)

1971 (4-9-1)

Date	W-L	Opponent	Starter
Sept. 19	L	at Cleveland	Johnson
Sept. 26	L	Kansas City	Johnson
Oct. 3	Τ	New Orleans	Dickey
Oct. 10	L	at Washington	Johnson
Oct. 17	L	Detroit	Pastorini
Oct. 24	L	at Pittsburgh	Pastorini
Oct. 31	W	Cincinnati	Pastorini
Nov. 7	L	at New England	Pastorini
Nov. 14	L	at Oakland	Dickey
Nov. 21	L	at Cincinnati	Pastorini
Nov. 28	L	Cleveland	Johnson
Dec. 5	W	Pittsburah	Pastorini

YEAR-BY-YEAR STARTING QUARTERBACKS

Johnson	(0-4).	Pastorini (4-4),	Dickey (0-1-1)
Dec. 19	W	San Diego	Pastorini
Dec. 12	VV	at Buffalo	Pastorini

1970 (3-10-1)

Date	W-L	Opponent	Starter
Sept. 20	W	at Pittsburgh	Johnson
Sept. 27	L	Miami	Johnson
Oct. 4	W	at Cincinnati	Johnson
Oct. 11	L	Baltimore	Johnson
Oct. 18	L	Pittsburgh	Johnson
Oct. 25	Τ	at San Diego	Rhome
Nov. 1	L	at St. Louis	Rhome
Nov. 8	L	at Kansas City	Johnson
Nov. 15	L	San Francisco	Johnson
Nov. 22	L	at Cleveland	Johnson
Nov. 29	W	Denver	Johnson
Dec. 7	L	Cleveland	Johnson
Dec. 13	L	Cincinnati	Rhome
Dec. 20	L	at Dallas	Rhome

Johnson (3-7), Rhome (0-3-1)

1969 (6-6-2)

V-L	Opponent	Starter
L	at Oakland	Beathard
W	at Buffalo	Beathard
W	Miami	Beathard
W	Buffalo	Beathard
L	at Kansas City	Beathard
L	at N.Y. Jets	Beathard
W	Denver	Beathard
L	at Boston	Beathard
Т	Cincinnati	Trull
Т	at Denver	Trull
W	at Miami	Beathard
L	San Diego	Beathard
L	N.Y. Jets	Trull
W	Boston	Beathard
(P)	at Oakland	Beathard
,	L W W L L W L T T W L L W	L at Oakland W at Buffalo W Miami W Buffalo L at Kansas City L at N.Y. Jets W Denver L at Boston T Cincinnati T at Denver W at Miami L San Diego L N.Y. Jets

Beathard (6-5, 0-1), Trull (0-1-2)

1968 (7-7)

Date	W-L	Opponent	Starter
Sept. 9	L	Kansas City	Beathard
Sept. 14	W	at Miami	Beathard
Sept. 21	L	at San Diego	Beathard
Sept. 29	L	Oakland	Beathard
Oct. 6	L	Miami	Davis
Oct. 13	W	at Boston	Davis
Oct. 20	L	N.Y. Jets	Davis
Oct. 27	W	at Buffalo	Trull
Nov. 3	W	at Cincinnati	Trull
Nov. 10	L	at N.Y. Jets	Trull
Nov. 17	W	Denver	Beathard
Nov. 28	L	at Kansas City	Beathard
Dec. 7	W	Buffalo	Beathard
Dec. 15	W	Boston	Trull

Beathard (3-4), Trull (3-1), Davis (1-2)

1967 (9-4-1)

Date	W-L	Opponent	Starter
Sept. 9	L	Kansas City	Lee
Sept. 17	W	at Buffalo	Lee
Sept. 24	L	at San Diego	Lee
Oct. 1	W	Denver	Davis
Oct. 15	Т	at N.Y. Jets	Davis
Oct. 22	W	at Kansas City	Beathard
Oct.29	W	Buffalo	Beathard
Nov. 5	L	at Boston	Beathard
Nov. 12	W	at Denver	Beathard

Nov. 26	W	Boston	Beathard		
Dec. 3	W	Miami	Beathard		
Dec. 10	L	Oakland	Beathard		
Dec. 16	W	San Diego	Beathard		
Dec. 23 W a		at Miami	Beathard		
AFL Championship					
Dec. 31 L (P) at Oakland Beathard					
Beathard (7-2, 0-1), Lee (1-2), Davis (1-0-1)					

1966 (3-11)

Date	W-L	Opponent	Starter
Sept. 3	W	Denver	Blanda
Sept. 10	W	Oakland	Blanda
Sept. 18	L	at N.Y. Jets	Blanda
Sept. 25	L	at Buffalo	Blanda
Oct. 2	L	at Denver	Blanda
Oct. 16	W	N.Y. Jets	Blanda
Oct. 23	L	Miami	Blanda
Oct. 30	L	at Kansas City	Blanda
Nov. 6	L	at Oakland	Trull
Nov. 13	L	at Boston	Trull
Nov. 20	L	Buffalo	Trull
Dec. 4	L	San Diego	Trull
Dec. 11	L	Boston	Humphrey
Dec. 18	L	at Miami	Trull

Blanda (3-5), Trull (0-5), Humphrey (0-1)

1965 (4-10)

Date	W-L	Opponent	Starter
Sept. 12	W	N.Y. Jets	Blanda
Sept. 19	W	Boston	Blanda
Sept. 26	L	at Oakland	Blanda
Oct. 3	L	at San Diego	Blanda
Oct. 17	L	at Denver	Blanda
Oct. 24	W	Kansas City	Trull
Oct. 31	W	at Buffalo	Trull
Nov. 7	L	Oakland	Blanda
Nov. 14	L	Denver	Blanda
Nov. 21	L	at N.Y. Jets	Blanda
Nov. 28	L	at Kansas City	Blanda
Dec. 5	L	Buffalo	Blanda
Dec. 12	L	San Diego	Trull
Dec. 18	L	at Boston	Blanda

Blanda (2-9), Trull (2-1)

1964 (4-10)

Date	W-L	Opponent	Starter
Sept. 12	L	at San Diego	Blanda
Sept. 19	W	Oakland	Blanda
Sept. 27	W	at Denver	Blanda
Oct. 4	L	at Kansas City	Blanda
Oct. 11	L	Buffalo	Blanda
Oct. 17	L	at N.Y. Jets	Blanda
Oct. 25	L	San Diego	Blanda
Nov. 1	L	at Buffalo	Blanda
Nov. 6	L	at Boston	Blanda
Nov. 15	L	at Oakland	Blanda
Nov. 22	L	Kansas City	Trull
Nov. 29	L	Boston	Blanda
Dec. 13	W	N.Y. Jets	Blanda
Dec. 20	W	Denver	Blanda
Diamete /	4 0)	FII (0.4)	

Blanda (4-9), Trull (0-1)

1963 (6-8)

Date	W-L	Opponent	Starter	
Sept. 7	L	Oakland	Blanda	
Sept. 14	W	Denver	Blanda	
Sept. 22	L	at N.Y. Jets	Blanda	
Sept. 28	W	Buffalo	Blanda	
Oct. 6	L	Kansas City	Blanda	
Oct. 13	W	Denver	Blanda	

Oct. 20	W	Buffalo	Blanda
Oct. 27	W	Kansas City	Blanda
Nov. 1	L	at Boston	Blanda
Nov. 10	W	N.Y. Jets	Blanda
Dec. 1	L	at San Diego	Blanda
Dec. 8	L	Boston	Blanda
Dec. 15	L	San Diego	Lee
Dec. 22	L	at Oakland	Blanda

Blanda (6-7), Lee (0-1)

1962 (11-3)

Date	W-L	Opponent	Starter	
Sept. 9	W	at Buffalo	Blanda	
Sept. 16	L	at Boston	Blanda	
Sept. 23	W	at San Diego	Blanda	
Oct. 7	W	Buffalo	Blanda	
Oct. 14	W	N.Y. Titans	Blanda	
Oct. 21	L	at Denver	Blanda	
Oct. 28	L	Dallas	Blanda	
Nov. 4	W	at Dallas	Blanda	
Nov. 11	W	at Oakland	Blanda	
Nov. 18	W	Boston	Blanda	
Nov. 25	W	San Diego	Blanda	
Dec. 2	W	Denver	Blanda	
Dec. 9	W	Oakland	Blanda	
Dec. 15	W	at N.Y. Titans	Blanda	
AFL Cha	mpio	nship		
Dec. 23	L (P)	Dallas	Blanda	
Blanda (11-3.	0-1)		

1961 (10-3-1)

Date	W-L	Opponent	Starter			
Sept. 9	W	Oakland	Blanda			
Sept. 24	L	at San Diego	Blanda			
Oct. 1	L	at Dallas	Blanda			
Oct. 8	L	Buffalo	Lee			
Oct. 13	Τ	at Boston	Lee			
Oct. 22	W	Dallas	Lee			
Oct. 29	W	at Buffalo	Blanda			
Nov. 5	W	at Denver	Blanda			
Nov. 12	W	Boston	Blanda			
Nov. 19	W	N.Y. Titans	Blanda			
Nov. 26	W	Denver	Blanda			
Dec. 3	W	San Diego	Blanda			
Dec. 10	W	at N.Y. Titans	Blanda			
Dec. 17	W	at Oakland	Blanda			
AFL Cha	ampio	nship				
Dec. 24	W (P)	at San Diego	Blanda			
Blanda (9-2, 1-0), Lee (1-1-1)						

1960 (10-4)

Date	W-L	Opponent	Starter
Sept. 11	W	at Oakland	Blanda
Sept. 18	W	L.A. Chargers	Blanda
Sept. 25	L	Oakland	Blanda
Oct. 9	W	N.Y. Titans	Blanda
Oct. 16	W	Dallas	Blanda
Oct. 23	W	at N.Y. Titans	Blanda
Oct. 30	L	at Buffalo	Blanda
Nov. 6	W	at Denver	Blanda
Nov. 13	L	at L.A. Chargers	Blanda
Nov. 20	W	Denver	Lee
Nov. 25	W	at Boston	Lee
Dec. 4	L	at Dallas	Lee
Dec. 11	W	Buffalo	Blanda
Dec. 18	W	Boston	Blanda
AFL Cha	ampio	nship	
Jan. 1	W (P)	L.A. Chargers	Blanda
Blanda (8-3. 1-	-0). Lee (2-1)	

ALL-TIME ALL-PRO SELECTIONS

AFL ALL-PRO

1960 George Blanda, QB (Honorable Mention, UPI)

Billy Cannon, RB (Second Team, UPI, OF)

Mike Dukes, LB (First Team, UPI)

Don Floyd, DE (Honorable Mention, UPI)

Bill Groman, E (First Team, UPI, OF)

Charlie Hennigan, RB (Honorable Mention, UPI)

Al Jamison, T (First Team, AP, Second Team OF)

Mark Johnston, S (First Team, AP, Second Team, UPI, OF)

Rich Michael, T (First Team, UPI, OF)

Dennit Morris, LB (Second Team OF, Honorable Mention, UPI)

Jim Norton, S (Honorable Mention, UPI)

Hugh Pitts, LB (Honorable Mention, UPI)

Dave Smith, (First Team, AP, UPI, OF)

Julian Spence, CB (First Team, UPI)

Orville Trask, DT (Second Team, UPI, OF)

Fred Wallner, T (Honorable Mention, UPI) 1961 Tony Banfield, CB (First Team, AP, UPI, OF, SN, Second Team, NY)

George Blanda, QB (First Team, AP, UPI, OF, SN, NY)

Billy Cannon, HB (First Team, AP, UPI, OF, SN, NY)

Don Floyd, DE (First Team, OF)

Bill Groman, E (First Team, AP, SN, Second Team, UPI, NY)

Charlie Hennigan, E (First Team, AP, UPI, OF, SN, NY)

Ed Husmann, DT (Second Team, UPI, NY)

Al Jamison, T (First Team, AP, UPI, OF, SN, NY)

Mark Johnston, S (First Team, NY)

Jim Norton, S (Second Team, UPI, NY)

Bob Schmidt, C (Second Team, OF)

Bob Talamini, G (Second Team, OF, UPI)

Charley Tolar, FB (Second Team, UPI, OF)

1962 Tony Banfield, CB, (First Team, AP, UPI, OF)

George Blanda, QB (Second Team, AP, UPI)

Doug Cline, OLB (Second Team, AP UPI)

Don Floyd, DE (First Team, AP, UPI, OF) Charlie Hennigan, E (First Team, AP, UPI, OF)

Ed Husmann, DT (First Team AP, UPI)

Al Jamison, T (First Team, AP, UPI)

Jim Norton, S (First Team, UPI, Second Team, AP)

Bob Schmidt, C (Second Team, AP, UPI)

Bob Talamini, G (First Team UPI, OF)

Charley Tolar, FB (Second Team, AP, UPI)

1963 Tony Banfield, CB (First Team, AP, UPI, OF, PF)

George Blanda, QB (Second Team, AP, NY)

Doug Cline, OLB (Second Team, AP, NY, UPI)

Don Floyd, DE (Second Team, NY)

Fred Glick, S (First Team, AP, UPI, OF, NEA, NY)

Charlie Hennigan, E (Second Team, NEA, NY, Honorable Mention, AP)

Ed Husmann, DT (Second Team, UPI)

Bobby Jancik, S (Second Team, NY, Honorable Mention, AP, UPI)

Rich Michael, T (Honorable Mention, UPI)

Bob Schmidt, C (Second Team, UPI, NEA)

Bob Talamini, G (First Team, AP, OF, NEA, NY, Second Team, UPI)

Hogan Wharton, G (Honorable Mention, AP)

1964 Sonny Bishop, T (Second Team, UPI)

Sid Blanks, T (Second Team, UPI)

Don Floyd, DE (Second Team, UPI)

Fred Glick, S (First Team, OF, Second Team, NEA)

Charlie Hennigan, E (First Team, AP, UPI, NEA, OF, NY)

Pete Jaquess, CB (Second Team, AP)

Bob Talamini, G (First Team, NEA, OF, Second Team, AP, UPI, NY)

1965 Sonny Bishop, G (Second Team, NY)

Ode Burrell, RB (Second Team, NY)

Willie Frazier, TE (First Team, AP, UPI, OF, NEA, NY)

W.K. Hicks, CB (Second Team, AP, UPI, NY)

Bob Talamini, G (First Team, AP, UPI, OF, NY)

1966 Johnny Baker, OLB (Second Team, NEA)

George Blanda, K (Second Team, NY)

Walter Suggs, T (Second Team, UPI, NEA)

Bob Talamini, G (First Team, OF, Second Team, UPI, NEA, NY)

1967 Miller Farr, CB (First Team, AP, UPI, NEA, SN, FN, NY, DE)

LEGEND

AP-**Associated Press**

CP-College & Pro Football Newsweekly

DMN -**Dallas Morning News**

DB -Dick Butkus Football Network

DE -**Detroit News**

DH -Don Heinrich (Pro Football Scouts)

DP -Diet Pepsi Rookie Rookie of the Year

DZ -Paul Zimmerman (N.Y. Post, 1969 -78; Sports III., 1979-present)

FD-Football Digest

FI-NFL Films

FN -Football News

FO-Gordon Forbes, USA Today

FW-Pro Football Weekly

FX -Larry Fox, N.Y. Daily News

GN -Gannett News Service

HF-Pro Football Hall of Fame

JT -Joe Theismann

NA-The National

NBC -NBC Sports.com

NEA -Newspaper Enterprise Association

NY -New York Daily News

OA-Bob Oates, L.A. Times

OF -Official AFL Team

PF-Pro Football Digest

PK -Peter King, Sports Illust.

RS-Pamela Robbins Scott

SI -Sports Illustrated

SN-The Sporting News

TP-Topps All-Pro Team

UPI -United Press International

USA -**USA Today**

WA -Pro Football Writers of America

Hoyle Granger, RB (Second Team, AP, UPI, NEA)

Pat Holmes, DE (First Team, AP, UPI, NEA, FN, DE, Second Team, SN. NY)

Bobby Maples, C (Second Team, AP, UPI, NY)

Jim Norton, S (First Team, FN, DE, Second Team, AP, UPI, NY) Walter Suggs, T (First Team, SN, FN, Second Team, AP, UPI, NEA) Bob Talamini, G (First Team, AP, UPI, NEA, SN, FN, DE)

George Webster, OL (First Team, AP, UPI, NEA, SN, FN, NY, DE)

1968 Miller Farr, CB (First Team, PF, AP, UPI, NEA, SN, FN, NY, FW) Hoyle Granger, RB (Second Team, FN)

Ken Houston, S (Second Team, SN, NEA)

Alvin Reed, TE (First Team, SN, FN, NY, Second Team, AP, UPI) Walter Suggs, T (First Team, SN, Second Team, AP, UPI, NEA, FN) George Webster, OLB (First Team, PF, WA, AP, UPI, NEA, SN, FN, NY, FW)

1969 Elvin Bethea, DE (Second Team, UPI)

Sonny Bishop, G (Second Team, SN, Honorable Mention, UPI) Garland Boyette, MLB (Honorable Mention, UPI)

Miller Farr, CB (First Team, SN, Second Team, AP, UPI, NEA, NY,

Hoyle Granger, RB (Second Team, SI, Honorable Mention, UPI, PF) Ken Houston, S (First Team, NY, SI, Second Team, AP, UPI, SN,

ALL-TIME ALL-PRO SELECTIONS

FN)

Alvin Reed, TE (First Team, SN, Second Team, AP, UPI, NEA, NY, SI, PF)

Tom Regner, G (Honorable Mention, UPI)

George Webster, OLB (First Team, WA, AP, UPI, NEA, SN, NY, SI, PF, Second Team, HF, NEA)

Walter Suggs, T (Second Team, AP, UPI, NEA, NY)

NFL ALL-PRO

1970 Ken Houston, S (Second Team, NEA)

1971 Ken Houston, S (First Team, DZ, TP, FW, Second Team, WA, NEA, FN)

1972 Ken Houston, S (Second Team, WA, NEA)

1973 Elvin Bethea, DE (Second Team, NEA)

1975 Elvin Bethea, DE (First Team, FN, CP, Second Team, AP, NEA)
Robert Brazile, OLB (First Team, DZ)
Curley Culp, DT (First Team, AP, WA, NEA, NY, FW)
Billy Johnson, KR (First Tean, FW, Second Team, FN)

1976 Robert Brazile, OLB (First Team, WA, FN, NY, Second Team, AP)

1977 Robert Brazile, OLB (First Team, NEA, Second Team, AP) Ken Burrough, WR (Second Team, AP, NEA) Curley Culp, DT (Second Team, NEA) Billy Johnson, KR (First Team, AP, WA, TP, NY, FX, CP, RS, FW)

1978 Elvin Bethea, DE (Second Team, NEA) Robert Brazile, OLB (First Team, AP, WA, NEA, CP, FW) Earl Campbell, RB (First Team, AP, WA, NEA, CP, DZ, NY, FX, FW) Curley Culp, DT (Second Team, AP, NEA)

1979 Elvin Bethea, DE (Second Team, AP)

Robert Brazile, OLB (First Team, AP, FW, NEA, WA) Earl Campbell, RB (First Team, AP, SN, FW, NEA, WA) Curly Culp, DT (Second Team, AP) Toni Fritsch, PK (First Team, AP, WA, NEA, DZ) Leon Gray, T (First Team, AP, WA, NEA, CP, FW)

Vernon Perry, S (First Team, DZ)

Mike Reinfeldt, S (First Team, AP, WA, NEA, CP, NY, FX, FW) 1980 Gregg Bingham, ILB (First Team, FX)

Robert Brazile, OLB (First Team, WA, NEA, SN, CP, FD, FX, FW, Second Team, AP)

Earl Campbell, RB (First Team, AP, WA, NEA, SN, CP, FD, DZ, NY, FX, FW)

Leon Gray, T (First Team, AP, WA, SN, FD, FW, Second Team, NEA)

Bob Young, G (First Team, FD)

1981 Gregg Bingham, ILB (Honorable Mention, DH) Robert Brazile, OLB (Second Team, AP, DH) Earl Campbell, RB (First Team, CP, Second Team, DH) Dave Casper, TE (Honorable Mention, DH) Vernon Perry, S (First Team, CP, Honorable Mention, DH)

1982 Earl Campbell, RB (Honorable Mention, DH)
Dave Casper, TE (Honorable Mention, OA)

1983 Earl Campbell, RB (Honorable Mention, DH) Mike Munchak, G (Second Team, NEA)

1984 Mike Munchak, G (Second Team, NEA, DH)

1985 Bo Eason, S (Second Team, NEA)

Bruce Matthews, T (Honorable Mention, DH)

Mike Munchak, T (First Team, FD, Second Team, AP, NEA, DH)

1986 Bruce Matthews, T (Third Team, GN)

1987 Keith Bostic, S (First Team, NEA, FD, FI, Second Team, AP, DH) Ray Childress, DE (Honorable Mention, DH)

Ernest Givins, WR (Honorable Mention, DH)

Warren Moon, QB (Honorable Mention, DH)

Mike Munchak, G (First Team, AP, WA, NEA, SN, FO, FD, TP, DH) Mike Rozier, RB (Honorable Mention, DH)

1988 Patrick Allen, CB (Honorable Mention, AP)

Keith Bostic, S (Honorable Mention, AP)

Ray Childress, DE (Second Team, AP, NEA, CP, FD, Honorable Mention, DH)

Jeff Donaldson, S (Second Team, CP, Honorable Mention, AP, DH) Drew Hill, WR (First Team, DH, Honorable Mention, AP)

Bruce Matthews, G (First Team, AP, WA, SN, FD, FO, DZ, DH, FW, Second Team, NEA, CP)

Warren Moon, QB (Honorable Mention, DH)

Mike Munchak, G (First Team, WA, NEA, FO, FW, Second Team, AP)

1989 Ray Childress, DE (Second Team, AP, Honorable Mention, DH) Bruce Matthews, G (First Team, AP, SN, DZ, FD, FI, FW, Second Team, NEA, CP)

Greg Montgomery, P (First Team, NEA, Honorable Mention, DH) Warren Moon, QB (Honorable Mention, DH)

Mike Munchak, G (First Team, NEA, FO, Second Team, AP) Eugene Seale, ST (First Team, FW)

1990 Ray Childress, DE (First Team, WA, CP, FO, DZ, SN, DH, Second Team, AP, NEA, NA, Honorable Mention, PK)

Ernest Givins, WR (Second Team, AP, Honorable Mention, DH, PK) Drew Hill, WR (Honorable Mention, AP, DH)

Haywood Jeffires, WR (Second Team, CP, NA, Honorable Mention,

Richard Johnson, CB (Second Team, CP, Honorable Mention, AP) Terry Kinard, S (Honorable Mention, AP)

Bruce Matthews, G (First Team, AP, WA, NEA, CP, FO, SN, FI, DH, FW, Second Team, PK)

Bubba McDowell, S (Honorable Mention, AP, DH)

Greg Montgomery, P (Honorable Mention, AP, DH)

Warren Moon, QB (First Team, SN, FI, Second Team, AP, DH, Honorable Mention, FD, PK)

Mike Munchak, G (Second Team, AP, DH)

1991 Ray Childress, DT (First Team, NEA, CP, FO, FD, FI, DH, Honorable Mention, AP)

Cris Dishman, CB (First Team, AP, FO, FD, FI, DH, FW, Second Team, CP)

William Fuller, DE (Honorable Mention, AP, DH)

Haywood Jeffires, WR (First Team, AP, WA, FD, FI, Second Team, NEA, CP, DH)

Bruce Matthews, C (First Team, NEA, FD, FI, FW, Second Team, AP, CP)

Bubba McDowell, S (Second Team, AP, CP, DH)

Warren Moon, QB (Honorable Mention, AP, DH)

Mike Munchak, G (First Team, AP, WA, FW, CP, FD, Second Team, NEA, Honorable Mention, DH)

ream, NEA, Honorable Mention, DH)

Bo Orlando, S (Honorable Mention, AP)

Al Smith, MLB (First Team, WA, FW, Second Team, CP, DH, Honorable Mention, AP)

1992 Ray Childress, DT (First Team, AP, WA, NEA, CP, FO, DZ, FI, JT) Cris Dishman, S (Honorable Mention, AP)

William Fuller, DE (Honorable Mention, AP, JT)

Ernest Givins, WR (Honorable Mention, JT)

Haywood Jeffires, WR (Honorable Mention, AP, JT)

Bruce Matthews, C (First Team, AP, WA, NEA, SN, FD, JT, Second Team, CP)

Bubba McDowell, S (First Team, JT, Honorable Mention, AP)

Greg Montgomery, P (Honorable Mention, AP, JT)

Mike Munchak, G (Second Team, AP, CP, JT)

Al Smith, MLB (First Team, AP, FD, Second Team, NEA, CP, FO, Honorable Mention, JT)

Lorenzo White, RB (Honorable Mention, AP, JT)

1993 Ray Childress, DT (First Team, FO, Second Team, AP, CP, FD, Honorable Mention, JT)

Al Del Greco, K (Second Team, FD, Honorable Mention, AP)

Cris Dishman, CB (Honorable Mention, AP, JT)

Sean Jones, DE (Honorable Mention, AP, JT)

Bruce Matthews, C (First Team, WA, SN, CP, FD, FI, Second Team, AP)

Greg Montgomery, P (First Team, AP, WA, SN, CP, FD, FI, Honorable Mention, JT)

Warren Moon, QB (Honorable Mention, AP, JT)

Mike Munchak, G (First Team, FD, FI, Second Team, AP, CP)

Bo Orlando, S (Honorable Mention, AP)

Marcus Robertson, S (First Team, AP, SN, JT, Second Team, CP) Webster Slaughter, WR (Honorable Mention, AP)

Al Smith, MLB (Honorable Mention, AP)

1994 Rich Camarillo, P (Honorable Mention, AP)

Bruce Matthews, C (Honorable Mention, AP)

1995 Michael Barrow, MLB (First Team, DZ)

ALL-TIME ALL-PRO SELECTIONS

Blaine Bishop, S (First Team, DZ, Second Team, FD, Honorable Mention, AP)

Darryll Lewis, CB (First Team, FD, TJ, Honorable Mention, AP) Bruce Matthews, G (Second Team, BM, Honorable Mention, AP) Mark Stepnoski, C (Honorable Mention, AP)

1996 Blaine Bishop, S (Honorable Mention, AP) Al Del Greco, K (Honorable Mention, AP) Cris Dishman, CB (Honorable Mention, AP) Mel Gray, KR (Honorable Mention, AP)

> Bruce Matthews, G, (First Team, DB, Second Team, AP, FD) John Henry Mills, ST (Second Team, FI)

Mark Stepnoski, C (Second Team, AP, FD)

1997 Blaine Bishop, S (Honorable Mention, AP) Brad Hopkins, T (First Team, DZ, Honorable Mention, AP) Bruce Matthews, G (Honorable Mention, AP)

Marcus Robertson, S (First Team, DZ, Honorable Mention, AP) Craig Hentrich, P (First Team, AP, WA, CP, SN, FD, USA) Bruce Matthews, G (First Team, AP, WA, SN, USA, Second Team,

Frank Wycheck, TE (First Team, DZ, Second Team, CP, FD)

1999 Eddie George, RB (Second Team, AP, CP, FD) Jevon Kearse, DE (First Team, AP, DZ, CP, SN, FD, FW, WA) Bruce Matthews, G (First Team, AP, FD, FW, WA)

Jon Runyan, T (Second Team, AP, FD) 2000 Blaine Bishop, S (First Team, FD, Second Team, AP)

> Keith Bulluck, ST (Second Team, FD) Eddie George, RB (First Team, AP, CP, FD, FW, WA)

Jevon Kearse, DE (First Team, FO)

Derrick Mason, KR (First Team, AP, CP, DZ, FO, FW, SN, WA, Second Team, FD)

Bruce Matthews, G (First Team, AP, FW, SN, FD, WA) Samari Rolle, CB (First Team, AP, CP, FD, FW, SN, WA)

2001 Frank Wycheck, TE (Second Team, AP)

2002 Keith Bulluck, LB (Second Team, AP)

2003 Keith Bulluck, LB (First Team, AP, DZ, FW, WA, PK) Steve McNair, QB (Second Team, AP, FD, First Team, DZ) Craig Hentrich, P (First Team, PD)

2004 Keith Bulluck, LB (First Team, DZ)

Albert Haynesworth, DT (First Team, AP, DZ, FW, WA) Rob Bironas, K (First Team, AP, SN, SI)

2008 Albert Haynesworth, DT (First Team, AP, SN, SI, NBC, DMN) Cortland Finnegan, CB (First Team, AP, SN, SI, NBC, DMN) Kevin Mawae, C (First Team, AP, NBC) Michael Roos, OT (First Team, AP, SN, SI, DMN) David Stewart, OT (Second Team, AP)

2009 Tony Brown, DT (SI) Chris Johnson, RB (First Team, AP, SN, SI, FW/WA) Michael Roos, OT (First Team, DMN, Second Team, AP)

2010 Michael Griffin, S (Second Team, AP)

2011 Michael Roos, OT (First Team, SN)

2013 Jurrell Casey, DT (Second Team, AP)

Alterraun Verner, CB (First Team, SI, Second Team, AP)

2016 Jack Conklin, T (First Team, AP)

2017 Kevin Byard, S (First Team, AP, WA) Brett Kern, P (First Team, SN, Second Team, AP) Taylor Lewan, T (First Team, SN)

2018 Kevin Byard, S (Second Team, WA)

2019 Derrick Henry, RB (First Team, WA, Second Team, AP) Derrick Henry, Flex (Second Team, AP) Brett Kern, P (First Team, AP, WA, SN)

2020 Derrick Henry, RB (First Team, AP, WA, SN)

2021 Kevin Byard, S (First Team, AP, WA, SN) Jeffery Simmons, DT (Second Team, AP)

ALL-AFC

1970 Elvin Bethea, DE (Honorable Mention, UPI) Glen Ray Hines, T (Honorable Mention, UPI) Ken Houston, S (First Team, FW, Second Team, UPI) Jerry LeVias, WR (Honorable Mention, UPI) Zeke Moore, CB (Honorable Mention, UPI) Ron Pritchard, OLB (Second Team, UPI)

Alvin Reed, TE (First Team, UPI, FW) Walter Suggs, T (Honorable Mention, UPI)

1971 Elvin Bethea, DE (First Team, FW, Second Team, UPI) Ken Houston, S (First Team, UPI, SN, FW) Ron Pritchard, OLB (Second Team, UPI)

1972 Elvin Bethea, DE (First Team, SN, Second Team, UPI) Ken Houston, S (Second Team, UPI) Guy Murdock, C (All-Rookie) Mike Tilleman, DT (Honorable Mention, UPI)

1973 Gregg Bingham, LB (All-Rookie) Elvin Bethea, DE (Second Team, UPI) John Matuszak, DT (All-Rookie)

1974 Elvin Bethea, DE (First Team, FW, TP, Second Team, UPI) Gregg Bingham, MLB (Honorable Mention, UPI) Ken Burrough, WR (Honorable Mention, UPI)

1975 Elvin Bethea, DE (First Team, NY) Robert Brazile, OLB (Second Team, UPI, All-Rookie) Curley Culp, DT (First Team, AP, UPI, SN, FW, NY, TP) Billy Johnson, KR (First Team, FW, TP)

1976 Elvin Bethea, DE (Honorable Mention, UPI) Robert Brazile, OLB (First Team, UPI, SN, FW, NY, TP, PB) Curley Culp, DT (First Team, SN, FW, TP, PB, Second Team, UPI)

1977 Elvin Bethea, DE (Honorable Mention, UPI) Robert Brazile, OLB (Second Team, UPI) Ken Burrough, WR (Second Team, UPI) Rob Carpenter, RB (All-Rookie)

Curley Culp, DT (First Team, FW, Honorable Mention, UPI)

Bill Currier, DB (All-Rookie)

Billy Johnson, KR (First Team, FW, NY) George Reihner, G (All-Rookie)

1978 Elvin Bethea, DE (First Team, UPI, FW, NY, FX) Robert Brazile, OLB (First Team, UPI, SN, FW, FX, TP) Earl Campbell, RB (First Team, UPI, SN, FW, NY, FX, TP, All-Rook-

Curley Culp, DT (Second Team, UPI) Greg Sampson, T (Second Team, UPI)

1979 Jesse Baker, DE (All-Rookie)

Robert Brazile, OLB (First, UPI, SN, FW)

Earl Campbell, RB (First Team, UPI, SN, FW, NY, FX, TP)

Curley Culp, DT (Second Team, UPI)

Toni Fritsch, PK (First Team, UPI, SN, FW, NY, FX, TP)

Leon Gray, T (First Team, UPI, SN, FW) Carl Mauck, C (Second Team, UPI) Vernon Perry, S (All-Rookie)

Mike Reinfeldt, S (First Team, UPI, SN, FW, NY, FX, TP)

1980 Gregg Bingham, ILB (First Team, FX) Robert Brazile, OLB (First Team, UPI, FW, NY, FX, TP, PB)

Earl Campbell, RB (First Team, UPI, FW, NY, FX, TP, PB)

Leon Gray, T (First Team, UPI, FW, TP)

Carl Mauck, C (First Team, FX, Honorable Mention, UPI)

Vernon Perry, S (Second Team, UPI) Mike Reinfeldt, S (Second Team, UPI) Carl Roaches, KR (All-Rookie)

Greg Stemrick, CB (Second Team, UPI)

1981 Robert Brazile, OLB (First Team, TP, Second Team, UPI) Earl Campbell, RB (First Team, FX, NY, Second Team, UPI) Leon Gray, T (Second Team, UPI) Vernon Perry, S (First Team, FX) Carl Roaches, KR (First Team, FW, TP)

1982 Robert Brazile, OLB (First Team, UPI) Steve Brown, CB (All-Rookie)

Bruce Matthews, T (All-Rookie) Harvey Salem, T (All-Rookie)

> Tim Smith, WR (First Team, FW) Brian Sochia, DT (All-Rookie)

1984 Warren Moon (All-Rookie)

Mike Munchak, G (First Team, FW, Second Team, UPI) Dean Steinkuhler, T (All-Rookie)

Ray Childress, DE (All-Rookie, WA)

Mike Munchak, G (First Team, FN, Second Team, FN, UPI)

Ray Childress, DE (First Team, FN) Ernest Givins, WR (All-Rookie, FW, WA)

ALL-TIME ALL-PRO SELECTIONS

1987 Keith Bostic, S (First Team, UPI, FW)
Mike Munchak, G (First Team, UPI, FW, FN)
Mike Rozier, RB (Second Team, UPI)

1988 Ray Childress, DE (First Team, UPI, FW)
Drew Hill, WR (Second Team, UPI)
Bruce Matthews, G (First Team, UPI, FW, FN)
Warren Moon, QB (Second Team, UPI)
Mike Munchak, G (First Team, FW, Second Team, UPI)
Eugene Seale, ST (First Team, FW)

1989 Ray Childress, DE (Second Team, UPI)
John Grimsley, ILB (Second Team, UPI)
Bruce Matthews, G (First Team, UPI, FW, FN)
Bubba McDowell, CB (All-Rookie, FW, WA)
Greg Montgomery, P (First Team, UPI, FW)
Warren Moon, QB (First Team, UPI, FN)
Mike Munchak, G (First Team, UPI, FW)
Tony Zendejas, K (Second Team, UPI)

1990 Ray Childress, DT (First Team, FN, Second Team, UPI) Ernest Givins, WR (First Team, UPI) Drew Hill, WR (First Team, FN, Second Team, UPI) Bruce Matthews, G (First Team, UPI, FW, FN) Warren Moon, QB (First Team, UPI, FW, FN) Mike Munchak, G (First Team, FN, Second Team, UPI)

1991 Ray Childress, DT (First Team, UPI, FW)
Cris Dishman, CB (First Team, UPI, FW, FN)
John Flannery, G/C (All-Rookie, FW, WA)
William Fuller, DE (First Team, UPI, FW, FN)
Haywood Jeffires, WR (First Team, UPI, FW, FN)
Bruce Matthews, C (First Team, FW)
Mike Munchak, G (First Team, UPI, FW, FN)
Al Smith, (First Team, UPI, FW, FN)

1992 Ray Childress, DT (First Team, FW)
Haywood Jeffires, WR (First Team, UPI, FW, FN)
Bruce Matthews, C (First Team, UPI, FW, FN)
Greg Montgomery, P (First Team, UPI)
Mike Munchak, G (First Team, UPI, FW, FN)
Eddie Robinson, LB (All-Rookie, FW, WA)
Al Smith. MLB (First Team, FW, FN)

1993 Ray Childress, DT (First Team, UPI, FW, FN)
Brad Hopkins, T (All-Rookie, FW, WA)
Bruce Matthews, C (First Team, UPI, FW, FN)
Greg Montgomery, P (First Team, UPI, FW, FN)
Mike Munchak, G (First Team, UPI, FW, FN)

1995 Blaine Bishop, S (First Team, UPI, FW, FN)
Darryll Lewis, CB (First Team, FN, Second Team, UPI)
Bruce Matthews, G (First Team, UPI, FW, FN)
Marcus Robertson, S (First Team, UPI, FW)
Chris Sanders, WR (All-Rookie, FW, WA)
Gary Walker, DT (All-Rookie, FW, WA)

1996 Blaine Bishop, S (Second Team, UPI)

Al Del Greco, K (Second Team, UPI)
Eddie George, RB (Second Team, UPI, All-Rookie, FW, WA)
Bruce Matthews, G (First Team, UPI, FW, FN)
John Henry Mills, ST (First Team, FW)
Mark Stepnoski, C (Second Team, UPI)
1997 Kenny Holmes, DE (All-Rookie, FW, WA)
Bruce Matthews, G (First Team, FW, FN)

1998 Craig Hentrich, P (First Team, FW, FN) Kevin Long, C (All-Rookie, FW, WA) Bruce Matthews, G (First Team, FW, FN)

2000 Blaine Bishop, S (First Team, FN)

1999 Eddie George, RB (First Team, FW) Jevon Kearse, DE (First Team, FW, FN, All-Rookie, FW, WA) Bruce Matthews, G (First Team, FW, FN) John Thornton, DT (All-Rookie, FW, WA)

Eddie George, RB (First Team, FN, FW)
Brad Hopkins, T (First Team, FW)
Derrick Mason, KR (First Team, FN, FW), PR (First Team, FW)
Bruce Matthews, G (First Team, FN, FW)
Samari Rolle, CB (First Team, FW, FN)

2002 Jeff Fisher (Coach of the Year, FD) Steve McNair, QB (First Team, SI) (3rd in MVP voting, AP) Carlos Hall, DE (All-Rookie, FW, WA) Keith Bulluck, LB (First Team, FW, FD) (Second Team All-Pro, AP) Lance Schulters, S (First Team, FW) Kevin Carter, DE (Second Team, FD)

2005 Pacman Jones, CB/PR/KR (All-Rookie, CP, FW, WA)

2006 Vince Young, QB (All-Rookie, PF, WA)2007 Kevin Mawae, C (First Team, PK)

2008 Cortland Finnegan, CB (First Team, WA) Chris Johnson, RB (First Team, WA, All-Rookie, FW, WA, SN) Kevin Mawae, C (First Team, WA)

2009 Chris Johnson, RB (First Team, WA)

2010 Marc Mariani, PR/KR (All-Rookie, FW, WA, SN) 2013 Jurrell Casev. DT (First Team. WA)

2016 DeMarco Murray, RB (First Team, WA)
2017 Kevin Byard, S (First Team, WA)
Brett Kern, P (First Team, WA)
2018 Derrick Henry, RB (First Team, WA)

Brett Kern, P (First Team, WA)
Taylor Lewan, T (First Team, WA)

2019 Derrick Henry, RB (First Team, WA) Brett Kern, P (First Team, WA)

2020 Derrick Henry, RB (First Team, WA)

2021 Kevin Byard, S (First Team, AP, WA, SN) Jeffery Simmons, DT (Second Team, AP)



Punter Brett Kern was named first team Associated Press All-Pro and was selected to his third consecutive Pro Bowl in 2019.

ALL-TIME HONORS

(Number of individual Pro Bowls selected in			Miller Farr, CB (3)		William Fuller, DE (1)
parenthesis)			Glen Ray Hines, T (2)		Haywood Jeffires, WR (1)
	LL CTARC		Ken Houston, S (2) Jerry LeVias, WR (1)		Bruce Matthews, C (4) Warren Moon, QB (4)
1961	LL-STARS		Zeke Moore, CB (1)		Mike Munchak, G (7)
1901	Tony Banfield, CB (1) George Blanda, QB (1)		Alvin Reed, TE (2)		Al Smith, MLB (1)
	Billy Cannon, HB (1)		George Webster, LB (3)	1992	Ray Childress, DT (4)
	Don Floyd, DE (1)				Curtis Duncan, WR (1)
	Charlie Hennigan, E (1)	AFC P	RO BOWL		Ernest Givins, WR (2)
	Ed Husmann, DT (1)	1970	Ken Houston, S (3)		Haywood Jeffires, WR (2) Bruce Matthews, C (5)
	Al Jamison, T (1) Mark Johnston, S (1)	4074	Zeke Moore, CB (2)		Warren Moon, QB (5)
	Bob McLeod, E (1)	1971	Elvin Bethea, DE (2) Ken Houston, S (4)		Mike Munchak, G (8)
	Dennit Morris, LB (1)	1972	Elvin Bethea, DE (3)		Al Smith, MLB (2)
	Bob Schmidt, C (1)		Ken Houston, S (5)		Lorenzo White, RB (1)
	Charley Tolar, FB (1)	1973	Elvin Bethea, DE (4)	1993	Ray Childress, DT (5)
1962	Tony Banfield, CB (2)	1974	Elvin Bethea, DE (5)		Haywood Jeffires, WR (3) Sean Jones, DE (1)
	George Blanda, QB (2) Willard Dewveall, E (1)	1975	Elvin Bethea, DE (6) Ken Burrough, WR (1)		Bruce Matthews, C (6)
	Don Floyd, DE (2)		Curley Culp, DT (1)		Greg Montgomery, P (1)
	Fred Glick, S (1)		Billy Johnson, KR (1)		Warren Moon, QB (6)
	Charlie Hennigan, E (2)		Dan Pastorini, QB (1)		Mike Munchak, G (9)
	Ed Husmann, DT (2)	1976	Robert Brazile, OLB (1)	1994	Webster Slaughter, WR (2,1) Bruce Matthews, C (7)
	Al Jamison, T (2)	4077	Curley Culp, DT (2)	1994	Blaine Bishop, S (1)
	Rich Michael, T (1) Jim Norton, S (1)	1977	Robert Brazile, OLB (2) Ken Burrough, WR (2)	1333	Darryll Lewis, CB (1)
	Bob Schmidt, C (2)		Curley Culp, DT (3)		Bruce Matthews, C (8)
	Bob Talamini, G (1)		Billy Johnson, KR (2)		Mark Stepnoski, C (4, 1)
	Charley Tolar, FB (2)	1978	Elvin Bethea, DE (7)	1996	Blaine Bishop, S (2)
1963	Tony Banfield, CB (3)		Robert Brazile, OLB (3)		Bruce Matthews, G (9) John Henry Mills, ST (1)
	George Blanda, QB (3)		Earl Campbell, RB (1)		Mark Stepnoski, C (5, 2)
	Fred Glick, S (2) Charlie Hennigan, E (3)	1979	Curley Culp, DT (4) Elvin Bethea, DE (8)	1997	Blaine Bishop, S (3)
	Ed Husmann, DT (3)	10.0	Robert Brazile, OLB (4)		Eddie George, RB (1)
	Rich Michael, T (2)		Earl Campbell, RB (2)		Bruce Matthews, G (10)
	Jim Norton, S (2)		Toni Fritsch, K (1)	1998	Eddie George, RB (2)
	Bob Schmidt, C (3)		Leon Gray, T (1)		Craig Hentrich, P (1) Bruce Matthews, G (11)
1964	Bob Talamini, G (2) Sid Blanks, RB (1)	1980	Mike Reinfeldt, S (1) Robert Brazile, OLB (5)		Frank Wycheck, TE (1)
1304	Don Floyd, DE (3)	1300	Dave Casper, TE (1)	1999	Eddie George, RB (3)
	Fred Glick, S (3)		Earl Campbell. RB (3)		Jevon Kearse, DE (1)
	Charlie Hennigan, E (4)		Greg Stemrick, CB (1)		Frank Wycheck, TE (2)
	Pete Jaquess, CB (1)	1981	Robert Brazile, OLB (6)	2000	Bruce Matthews, G (12) Blaine Bishop, S (4)
1965	Bob Talamini, G (3) Ode Burrell, RB (2)		Earl Campbell, RB (4) Leon Gray, T (2)	2000	Eddie George, RB (4)
1903	Willie Frazier, TE (1)		Carl Roaches, KR (1)		Brad Hopkins, T (1)
	Charlie Hennigan, E (5)	1982	Robert Brazile, OLB (7)		Jevon Kearse, DE (2)
	Bob Talamini, G (4)	1983	Earl Campbell, RB (5)		Derrick Mason, KR (1)
1966	Charles Frazier, E (1)	1984	Mike Munchak, G (1)		Bruce Matthews, G (13) Steve McNair, QB (1)
	W.K. Hicks, CB (1)	1985	Mike Munchak, G (2) Keith Bostic, S (1)		Samari Rolle, CB (1)
1967	Bob Talamini, G (5) Woody Campbell, RB (1)	1987	Mike Munchak, G (3)		Frank Wycheck, TE (3)
1007	Miller Farr, CB (1)		Mike Rozier, RB (1)	2001	Bruce Matthews, G (14)
	Hoyle Granger, RB (1)	1988	Keith Bostic, S (2)		Jevon Kearse, DE (3)
	Pat Holmes, DE (1)		Ray Childress, DE (1)	2002	Kevin Carter, DE (2, 1)
	Jim Norton, S (3)		John Grimsley, ILB (1)	2003	Steve McNair, QB (2) Keith Bulluck, LB (1)
	Walter Suggs, T (1) Bob Talamini, G (6)		Drew Hill, WR (1) Bruce Matthews, G (1)		Brad Hopkins, OT (2)
	George Webster, LB (1)		Warren Moon, QB (1)		Craig Hentrich, P (2)
1968	Sonny Bishop, G (1)		Mike Munchak, G (4)		Derrick Mason, WR (2)
	Garland Boyette, MLB (1)		Mike Rozier, RB (2)	2005	Steve McNair, QB (3)
	Miller Farr, CB (2)	1989	Bruce Matthews, G (2)	2006	Kyle Vanden Bosch, DE (1) Vince Young, QB (1)
	Hoyle Granger, RB (2)		Warren Moon, QB (2)	2007	Rob Bironas, K (1)
	Glen Ray Hines, T (1) Pat Holmes, DE (2)	1990	Mike Munchak, G (5) Ray Childress, DT (2)		Albert Haynesworth, DT (1)
	Bobby Maples, C (1)	.550	Ernest Givins, WR (1)		Kyle Vanden Bosch, DE (2)
	Alvin Reed, TE (1)		Drew Hill, WR (2)	2008	Cortland Finnegan, CB (1)
	Walter Suggs, T (2)		Bruce Matthews, G (3)		Albert Haynesworth, DT (2)
4000	George Webster, LB (2)		Warren Moon, QB (3)		Kevin Mawae, C (7, 1) Chris Hope, S (1)
1969	Jim Beirne, WR (1) Elvin Bethea, DE (1)	1991	Mike Munchak, G (6) Ray Childress, DT (3)		Chris Johnson, RB (1)
	Garland Boyette, MLB (2)	1991	Cris Dishman, CB (1)		Michael Roos, OT (1)
		1	· · · · · · · · · · · · · · · · ·	l e	, ,

ALL-TIME HONORS

	Kerry Collins, QB (2, 1)
2009	Michael Griffin, S (1) Chris Johnson, RB (2)
2009	
	Kevin Mawae, C (8, 2)
	Kyle Vanden Bosch, DE (3)
0040	Vince Young, QB (2)
2010	Jason Babin, DE (1)
	Michael Griffin, S (2)
	Chris Johnson, RB (3)
	Marc Mariani, KR/PR (1)
2013	Alterraun Verner, CB (1)
2015	Jurrell Casey, DT (1)
	Delanie Walker, TE (1)
2016	DT Jurrell Casey (2)
	T Taylor Lewan (1)
	RB DeMarco Murray (3, 1)
	OLB Brian Orakpo (4, 1)
	TE Delanie Walker (2)
2017	S Kevin Byard (1)
	DT Jurrell Casey (3)
	P Brett Kern (1)
	T Taylor Lewan (2)
	ST Brynden Trawick (1)
	TE Delanie Walker (3)
2018	DT Jurrell Casey (4)
	P Brett Kern (2)
	T Taylor Lewan (3)
2019	DT Jurrell Casey (5)
	RB Derrick Henry (1)
	P Brett Kern (3)
	QB Ryan Tannehill (1)
2020	WR A.J. Brown (1)
	RB Derrick Henry (2)
2021	S Kevin Byard (2)
	OLB Harold Landry III (1)
	G Rodger Saffold III (1)
	DT Jeffery Simmons (1)
	, , ,

ASSOCIATED PRESS NFL MVP

1979 Earl Campbell, RB 2003 Steve McNair, QB

ASSOCIATED PRESS COMEBACK PLAYER OF THE YEAR

Ryan Tannehill, QB 2019

ASSOCIATED PRESS COACH OF THE YEAR

2021 Mike Vrabel

PRO FOOTBALL WRITERS ASSOCI-ATION COACH OF THE YEAR

2021 Mike Vrabel

BERT BELL TROPHY

(NFL Most Valuable Player presented by Philadelphia Maxwell Club)

1979 Earl Campbell, RB

BERT BELL ROOKIE OF YEAR

(NFL Rookie Most Valuable Player presented by Philadelphia Maxwell Club)

Eddie George, RB 1996

AFL PLAYER OF YEAR

1961 George Blanda, QB (UPI, SN) George Blanda, QB (SN) 1967

AFL DEFENSIVE ROOKIE OF YEAR

1967 George Webster, LB (SN)

NFL PLAYER OF THE YEAR

1978 Earl Campbell, RB (NEA, WA, FD, NY) Earl Campbell, RB (NEA,WA) 1979 1980 Earl Campbell, RB (NEA, NY, CP) Steve McNair, QB (DZ) 2003

NFL OFFENSIVE PLAYER OF YEAR

Earl Campbell, RB (AP) 1978 Earl Campbell, RB (AP, FW) 1979 Earl Campbell, RB (AP) 1980 1990 Warren Moon, QB (AP) Chris Johnson, RB (AP) 2009 2020 Derrick Henry, RB (AP)

NFL DEFENSIVE PLAYER OF YEAR

1975 Curley Culp, DT (NEA) 1979 Jesse Baker, DT (FW)

NFL ROOKIE OF YEAR

1978 Earl Campbell, RB (AP) 1979 Jesse Baker, DT (FW) 1996 Eddie George, RB (SN, FW, SI) 2006 Vince Young, QB (SI, DP)

NFL OFFENSIVE ROOKIE OF YEAR

Earl Campbell, RB (FW) 1978 1996 Eddie George, RB (AP, FW, FD, CP) 2006 Vince Young, QB (AP, PF, WA)

NFL DEFENSIVE ROOKIE OF YEAR

1975 Robert Brazile, LB (AP) 1979 Jesse Baker, DT (FW)

Jevon Kearse, DE (AP, FN, FW, CP, FD) 1999

AFC PLAYER OF YEAR

1978 Earl Campbell, RB (SN, NY) 2000 Eddie George, RB (FN)

AFC OFFENSIVE PLAYER OF YEAR

1978 Earl Campbell, RB (UPI, KC) 1990 Warren Moon, QB (UPI)

AFC DEFENSIVE PLAYER OF YEAR

1975 Robert Brazile, LB (SN) Jesse Baker, DT (FW) 1979 Mike Reinfeldt, S (KC)

DIET PEPSI ROOKIE OF YEAR

2006 Vince Young, QB

1984

ED BLOCK COURAGE AWARD

(nominee from each NFL team for courage in battling injuries)

1985 Pat Howell 1986 Dean Steinkuhler 1987 Kent Hill Alonzo Highsmith 1988 Doug Smith 1989 1990 Mike Munchak Bubba McDowell 1991 1992 Warren Moon Curtis Duncan 1993

Bob Hamm

1994 Marcus Robertson 1995 Barron Wortham

Blaine Bishop 1996 1997 **Bruce Matthews**

Steve Jackson 1999 Steve McNair 2000 Kenny Holmes 2001 Kevin Dyson 2002 Eddie George 2003 Kevin Carter 2004 Keith Bulluck 2005 Tank Williams 2006 **Brandon Jones** 2007 **David Thornton** 2008 Chris Hope 2009 Kevin Mawae Will Witherspoon 2010 2011 Derrick Morgan 2012 Kenny Britt **David Stewart** 2013 Michael Griffin 2014 2015 Craig Stevens 2016 Jason McCourty Karl Klug 2017 2018 Jack Conklin 2019 Jonnu Smith 2020 Jeffery Simmons Nick Westbrook-Ikhine 2021

1998

TITANS MAN OF THE YEAR

(nominee from each NFL team for Walter Payton NFL Man of the Year)

1996 Marcus Robertson 1997 Al Del Greco 1998 Al Del Greco 1999 **Chris Sanders** 2000 Kenny Holmes 2001 Jason Fisk **Kevin Carter** 2002 2003 Kevin Carter 2004 Kevin Carter 2005 Steve McNair 2006 Keith Bulluck Keith Bulluck 2007 2008 **David Thornton** 2009 Kyle Vanden Bosch 2010 Cortland Finnegan 2011 Cortland Finnegan 2012 Jared Cook 2013 Delanie Walker 2014 Jason McCourty Delanie Walker 2015

Jurrell Casey 2016 Wesley Woodyard 2017 2018 Jurrell Casey 2019 Ben Jones

2020 Kevin Byard 2021 Derrick Henry

NFL PLAYER OF WEEK

Larry Moriarty, RB, Week 11 1984 (AFC Offensive) Steve Brown, CB, Week 1 1985 (AFC Defensive)

Bo Eason, S, Week 12 (AFC Defensive)

1987 Eugene Seale, LB, Week 4 (AFC Defensive)

Ray Childress, DT, Week 1 1988 (AFC Defensive)

Allen Pinkett, RB, Week 4 (AFC Offensive)

Drew Hill, WR, Week 9 (AFC Offensive)

1989 Warren Moon, QB, Week 6

(AFC Offensive)

ALL-TIME HONORS

1990	Warren Moon, OR, Wook 6	1999	Al Del Greco, K, Divisional		(AFC Special Teams)
1990	Warren Moon, QB, Week 6 (AFC Offensive)	1999	(AFC Special Teams)		Rob Bironas, K, Week 17
	Johnny Meads, LB, Week 7		Steve McNair, QB, Week 8, 16,		(AFC Special Teams)
	(AFC Defensive)		AFC Champ.	2008	Cortland Finnegan, Week 1
	Warren Moon, QB, Week 11		(AFC Offensive)		(AFC Defensive)
	(AFC Offensive)		Derrick Mason, WR/KR,		Keith Bulluck, LB, Week 2
	Lorenzo White, RB, Week 12		Week 12, AFC Champ.		(AFC Special Teams)
	(AFC Offensive)		(AFC Special Teams)		Craig Hentrich, P, Week 10
	Warren Moon, QB, Week 15 (AFC Offensive)		Eddie Robinson, LB, Week 14 (AFC Defensive)		(AFC Special Teams) Chris Hope, S, Week 8
	Cody Carlson, QB, Week 17		Kevin Dyson, Frank Wycheck,		(AFC Defensive)
	(AFC Offensive)		Wild Card	2009	Chris Johnson, RB, Week 8
1991	Lamar Lathon, LB, Week 2		(AFC Special Teams)		(AFC Offensive)
	(AFC Defensive)	2000	Derrick Mason, KR/PR, Week 4		Vince Young, QB, Week 12
	Ernest Givins, WR, Week 6		(AFC Special Teams)		(AFC Offensive)
	(AFC Ofensive)		Randall Godfrey, LB, Week 8, 17		Keith Bulluck, LB, Week 14
	Haywood Jeffires, WR, Week 7 (AFC Offensive)		(AFC Defensive) Samari Rolle, CB, Week 9	2010	(AFC Defensive) Chris Johnson, RB, Week 5
	Warren Moon, QB, Week 12		(AFC Defensive)	2010	(AFC Offensive)
	(AFC Offensive)		Al Del Greco, K, Week 14		Marc Mariani, KR/PR, Week 11
	Ray Childress, DT, Week 15		(AFC Special Teams)		(AFC Special Teams)
	(AFC Defensive)		Eddie Robinson, LB, Week 14	2011	Marc Mariani, KR/PR, Week 10
	William Fuller, DE, Week 16		(AFC Defensive)		(AFC Special Teams)
1992	(AFC Defensive)		Eddie George, RB, Week 16 (AFC Offensive)		Chris Johnson, RB, Week 12 (AFC Offensive)
1332	Cody Carlson, QB, Week 13 (AFC Offensive)	2001	Joe Nedney, K, Week 5		Colin McCarthy, LB, Week 13
	Lorenzo White, RB, Week 16	2001	(AFC Special Teams)		(AFC Defensive)
	(AFC Offensive)		Joe Nedney, K, Week 6	2012	Darius Reynaud, KR/PR, Week 3
	Ray Childress, DT, Week 17		(AFC Special Teams)		(AFC Special Teams)
	(AFC Defensive)		Steve McNair, QB, Week 8		Chris Johnson, RB, Week 7
1993	Marcus Robertson, S, Week 2		(AFC Offensive)		(AFC Offensive)
	(AFC Defensive) Greg Montgomery, P, Week 7		Derrick Mason, WR, Week 10 (AFC Special Teams)		Darius Reynaud, KR/PR, Week 17 (AFC Special Teams)
	(AFC Special Teams)		Steve McNair, QB, Week 12	2013	Alterraun Verner, CB, Week 4
	Warren Moon, QB, Week 8		(AFC Offensive)		(AFC Defensive)
	(AFC Offensive)	2002	Carlos Hall, DÉ, Week 1	2014	Jurrell Casey, DT, Week 6
	Gary Brown, RB, Week 11		(AFC Defensive)		(AFC Defensive)
	(AFC Offensive) Marcus Robertson, S, Week 12		Steve McNair, QB, Week 9	2015	Marcus Mariota, QB, Week 1, 9
	(AFC Defensive)		(AFC Offensive) Frank Wycheck, TE, Divisional	2016	(AFC Offensive) Marcus Mariota, QB, Week 10
	William Fuller, DE, Week 13		(NFL Offensive)	20.0	(AFC Offensive)
	(AFC Defensive)	2003	Craig Hentrich, P, Week 1		Ryan Succop, K, Week 15
	Steve Jackson, CB, Week 14		(AFC Special Teams)		(AFC Special Teams)
	(AFC Defensive)		Rocky Boiman, LB, Week 4	2017	Ryan Succop, K, Week 6
	Gary Brown, RB, Week 16 (AFC Offensive)		(AFC Defensive) Jevon Kearse, DE, Week 7		(AFC Special Teams)
	Blaine Bishop, S, Week 17		(AFC Defensive)		Kevin Byard, S, Week 7, 17 (AFC Defensive)
	(AFC Defensive)		Justin McCareins, WR, Week 12	2018	Dane Cruikshank, S, Week 2
	Ray Childress, DT, Week 18		(AFC Special Teams)		(AFC Special Teams)
	(AFC Defensive)		Craig Hentrich, P, Week 16		Marcus Mariota, QB, Week 4
1995	Chris Chandler, QB, Week 4		(AFC Special Teams)		(AFC Offensive)
	(AFC Offensive)		Gary Anderson, K, Week 17		Wesley Woodyard, LB, Week 10
	John Henry Mills, LB, Week 4 (AFC Special Teams)		(AFC Special Teams) Gary Anderson, K, Wild Card		(AFC Defensive) Derrick Henry, RB, Week 14
	Cris Dishman, CB, Week 9		(AFC Special Teams)		(AFC Offensive)
	(AFC Defensive)	2004	Chris Brown, RB, Week 5	2019	Cameron Wake, OLB, Week 1
1996	Eddie George, RB, Week 2		(AFC Offensive)		(AFC Defensive)
	(AFC Offensive)	2005	Pacman Jones, CB, Week 14		Ryan Tannehill, QB, Week 14
	Mel Gray, KR, Week 6	2000	(AFC Special Teams)		(AFC Offensive)
1997	(AFC Defensive) Eddie George, RB, Week 1	2006	Vince Young, QB, Week 16 (AFC Offensive)		Derrick Henry, RB, Week 17 (AFC Offensive)
1331	(AFC Offensive)		Casey Cramer, TE, Week 6	2020	Stephen Gostkowski, K, Week 3
	M. Robertson, FS, Week 14		(AFC Special Teams)	2020	(AFC Special Teams)
	(AFC Defensive)		Rob Bironas, K, Week 13		Derrick Henry, RB, Week 6, 17
1998	Blaine Bishop, SS, Week 6		(AFC Special Teams)		(AFC Offensive)
	(AFC Defensive)	2007	Chris Brown, RB, Week 1		Jeffery Simmons, DT, Week 9
	Mike Archie, RB, Week 7		(AFC Offensive)	0004	(AFC Defensive)
	(AFC Special Teams) Eddie George, RB, Week 10		Keith Bulluck, LB, Week 3	2021	Derrick Henry, RB, Week 2 (AFC Offensive)
	(AFC Offensive)		(AFC Defensive) Kyle Vanden Bosch, DE, Week 16		Derrick Henry, RB, Week 6
	Craig Hentrich, P, Week 10		(AFC Defensive)		(AFC Offensive)
	(AFC Special Teams)		Rob Bironas, K, Week 7		Randy Bullock, K, Week 8
		1		1	

ALL-TIME HONORS

	(150 o 115 o				
	(AFC Special Teams)	2007	Chris Brown, RB, Week 1		Harvey Salem, T
	Ryan Tannehill, QB, Week 18	2009	Chris Johnson, RB, Week 8	1004	Brian Sochia, DT
	(AFC Offensive)	2042	Chris Johnson, RB, Week 12	1984	Warren Moon, QB
		2012	Chris Johnson, RB, Week 7	4005	Dean Steinkuhler, T
	OM ALL-HEART	2013 2016	Chris Johnson, RB, Week 9 DeMarco Murray, RB, Week 10	1985 1986	Ray Childress, DT Ernest Givins, WR
PLAYE	R OF WEEK	2018	Derrick Henry, RB, Week 14	1989	Bubba McDowell, S
2000	Eddie George, RB, Week 6	2010	Derrick Henry, RB, Week 15	1991	John Flannery, C
	Bruce Matthews, G, Week 7	2019	Derrick Henry, RB, Week 10	1992	Eddie Robinson, LB
		2013	Derrick Henry, RB, Week 12	1993	Brad Hopkins, T
NFL P	LAYER OF MONTH		Derrick Henry, RB, Week 13	1995	Chris Sanders, WR
1988	Drew Hill, WR, September		Derrick Henry, RB, Week 14		Gary Walker, DT
	(AFC Offensive)		Derrick Henry, RB, Week 17	1996	Eddie George, RB
1990	Warren Moon, QB, November	2020	Derrick Henry, RB, Week 6	1997	Kenny Holmes, DE
	(AFC Offensive)		Derrick Henry, RB, Week 11	1998	Kevin Long, C
1991	Cris Dishman, CB, October		Derrick Henry, RB, Week 12	1999	Jevon Kearse, DE
4000	(AFC Defensive)		Derrick Henry, RB, Week 14		John Thornton, DT
1992	Lorenzo White, RB, December		Derrick Henry, RB, Week 15	2002	Carlos Hall, DE
4000	(AFC Offensive)	2021	Derrick Henry, RB, Week 2	2004	Jacob Bell, G
1993	Gary Brown, RB, November (AFC Offensive)		Derrick Henry, RB, Week 3	2005	Pacman Jones, CB/PR/KR
	Al Del Greco, K, November		Derrick Henry, RB, Week 5	2006	Vince Young, QB
	(AFC Special Teams)			2008	Chris Johnson, RB
	Cris Dishman, CB, December		X GROUND PLAYER OF YEAR	2010	Marc Mariani, PR/KR
	(AFC Defensive)	2009	Chris Johnson, RB	2014	Taylor Lewan, T
1996	Al Del Greco, K, October	2019	Derrick Henry, RB	2016 2019	Jack Conklin, T A.J. Brown, WR
	(AFC Special Teams)	2020	Derrick Henry, RB	2019	A.J. BIOWII, WK
1998	Craig Hentrich, P, November			DDO E	BOWL PLAYER OF GAME
	(AFC Special Teams)	NFL R	OOKIE OF MONTH	_	
1999	Jevon Kearse, DE, December	1996	Eddie George, RB, Sept.	1976	Billy Johnson, PR
	(AFC Defensive)	1999	Jevon Kearse, DE, Sept., Nov., Dec.	2017	Delanie Walker, TE (Offensive MVP)
2000	Derrick Mason, KR/PR, October	2008	Chris Johnson, RB, Sept.	NE	E4L ANNUVEDOADY TEAM
	(AFC Special Teams)	2015	Marcus Mariota, QB, Sept.	NFL /	5th ANNIVERSARY TEAM
2002	Steve McNair, QB, December	2019	A.J. Brown, WR, Dec.		Ken Houston, S
	(AFC Offensive)				Billy Johnson, PR
2003	Steve McNair, QB, October	PEPSI	NFL ROOKIE OF THE WEEK	A = 1 A	TIME TEAM
2007	(AFC Offensive)	2006	Vince Young, QB, Week 12	AFLA	LL-TIME TEAM
2007	Rob Bironas, K, October		Vince Young, QB, Week 13		George Blanda, K (First Team) Miller Farr, CB (Second Team)
2008	(AFC Special Teams) Albert Haynesworth, DT, September		Vince Young, QB, Week 14		Charlie Hennigan, WR (Second Team)
2000	(AFC Defensive)		Vince Young, QB, Week 16		Bob Talamini, G (Second Team)
2009	Chris Johnson, RB, November	2008	Chris Johnson, RB, Week 7		George Webster, LB (First Team)
2000	(AFC Offensive)		Chris Johnson, RB, Week 9		Coorge Webster, EB (First Team)
2010	Michael Griffin, S, October	2011	Colin McCarthy, LB, Week 13	N.E. A	LL DECADE TEAM
	(AFC Defensive)	2015	Marcus Mariota, QB, Week 1		LL-DECADE TEAM
2012	Darius Reynaud, KR/PR, September	2019	A.J. Brown, WR, Week 12	1970s	Robert Brazile, LB (Second Team)
	(AFC Special Teams)	450.0	NEEDWONE BOOKIE OF VEAR		Earl Campbell, RB (Second Team)
2016	Marcus Mariota, QB, November		OFFENSIVE ROOKIE OF YEAR		Ken Houston, S (First Team) Billy Johnson, KR (Second Team)
	(AFC Offensive)	1996	Eddie George, RB (PF, FD, CP)	1980s	Billy Johnson, PR (First Team)
2017	Ryan Succop, K, September	2006	Vince Young, QB (AP, PF, WA)	13003	Mike Munchak, G (Second Team)
	(AFC Special Teams)	4505	AFFENOWE BOOKIE OF VEAR	1990s	Mel Gray, PR & KR (Second Team)
2018	Derrick Henry, RB, December		DEFENSIVE ROOKIE OF YEAR	,.,,	Bruce Matthews, G (First Team)
2040	(AFC Offensive)	1999	Jevon Kearse, DE (AP, PFW, FN,		Mark Stepnoski, C (Second Team)
2019	Ryan Tannehill, QB, December (AFC Offensive)		CPFW)	2000s	Kevin Mawae, C (First Team)
2020	Stephen Gostkowski, K, September	A = 1 A	LL BOOKIE		•
2020	(AFC Special Teams)		LL-ROOKIE	PRO F	OOTBALL HALL OF FAME
	Derrick Henry, RB, October	1967	George Webster, LB		IME TEAM
	(AFC Offensive)		LL BOOKE	ALL-1	Bruce Matthews, G
2021	Kevin Byard, S, October		LL-ROOKIE		George Blanda, K
	(AFC Defensive)	1972	Guy Murdock, C		George Blanda, IX
	,	1973	Gregg Bingham, LB	NELA	LUMNI
FEDE)	(AIR PLAYER OF WEEK	1975	John Matuszak, DT Robert Brazile, LB	1999	Jevon Kearse, DE
2003	Steve McNair, QB, Week 6	1973	Rob Carpenter, RB	1999	(Pass Rusher of the Year)
2004	Billy Volek, QB, Week 14	13//	Bill Currier, DB	2000	Bruce Matthews, G
2015	Marcus Mariota, QB, Week 9		George Reihner, G	2000	(Offensive Lineman of the Year)
2016	Marcus Mariota, QB, Week 10	1978	Earl Campbell, RB		(= or and roar)
2019	Ryan Tannehill, QB, Week 14	1979	Jesse Baker, DT	TFAM	CAPTAINS (SINCE 2007)
2020	Ryan Tannehill, QB, Week 6		Vernon Perry, S	2007	Vince Young, QB (offense)
		1980	Carl Roaches, KR	_30.	Kevin Mawae, C (offense)
	(GROUND PLAYER OF WEEK	1983	Steve Brown, CB		Keith Bulluck, LB (defense)
2004	Chris Brown, RB, Week 5		Bruce Matthews, T		Kyle Vanden Bosch, DE (defense)
					, ,

ALL-TIME HONORS

2008	Craig Hentrich, P (special teams) Vince Young, QB (offense) Kevin Mawae, C (offense) Keith Bulluck, LB (defense) Kyle Vanden Bosch, DE (defense) Craig Hentrich, P (special teams)	2015	Nate Washington, WR (offense) Jurrell Casey, DT (defense) Wesley Woodyard, LB (defense) George Wilson, S (special teams) Taylor Lewan, T (offense) Delanie Walker, TE (offense)	2019	Daren Bates, LB (special teams) Ben Jones, C (offense) Marcus Mariota, QB (offense) Kevin Byard, S (defense) Jurrell Casey, DT (defense) Wesley Woodyard, LB (special teams)
2009	Kerry Collins, QB (offense) Kyle Vanden Bosch, DE (defense) Craig Hentrich, P (special teams) Donnie Nickey, S (special teams)		Jurrell Casey, DT (defense) Marcus Mariota, QB (offense) Dexter McCluster, RB (offense) Jason McCourty, CB (defense)	2020	Derrick Henry, RB (offense) Ryan Tannehill, QB (offense) Kevin Byard, S (defense) DaQuan Jones, NT (defense)
2010	Vince Young, QB (offense) Ahmard Hall, FB (offense) Stephen Tulloch, LB (defense) Donnie Nickey, S (special teams)	2016	Brian Orakpo, OLB (defense) Wesley Woodyard, LB (special teams) Marcus Mariota, QB (offense) Delanie Walker, TE (offense)	2021	Brett Kern, P (special teams) Derrick Henry, RB (offense) Ryan Tannehill, QB (offense) Kevin Byard, S (defense)
2011	Matt Hasselbeck, QB (offense) Cortland Finnegan, CB (defense) Tim Shaw, LB (special teams)		Jurrell Casey, DT (defense) Brian Orakpo, OLB (defense) Daimion Stafford, S (special teams)		Jeffery Simmons, DT (defense) Brett Kern, P (special teams)
2012	Jake Locker, QB (offense) Steve Hutchinson, G (offense) Jason McCourty, CB (defense) Colin McCarthy, LB (defense) Tim Shaw, LB (special teams) Jake Locker, QB (offense)	2017	Wesley Woodyard, LB (special teams) Marcus Mariota, QB (offense) Delanie Walker, TE (offense) Jurrell Casey, DT (defense) Brian Orakpo, OLB (defense) Tim Shaw, Alumni (special teams)		
2014	Michael Roos, T (offense) Nate Washington, WR (offense) Jason McCourty, CB (defense) Bernard Pollard, S (defense) Patrick Bailey, LB (special teams) Jake Locker, QB (offense)	2018	Wesley Woodyard, LB (special teams) Ben Jones, C (offense) Marcus Mariota, QB (offense) Delanie Walker, TE (offense) Jurrell Casey, DT (defense) Wesley Woodyard, LB (defense)		

TITANS/OILERS HALL OF FAME

In recognition of the 40th season of the Houston Oilers/Tennessee Titans organization in 1999, the team's late owner K.S. "Bud" Adams, Jr. created an official team Hall of Fame, featuring players and staff from the past, while creating a special place for Titans stars of the future to be recognized. Through 2021, 17 individuals were named to the franchise's Hall of Fame. During the 2021 season, the franchise added former head coaches Bum Phillips and Jeff Fisher and former general manager Floyd Reese to the Hall of Fame.

NAME	POSITION	YEARS WITH FRANCHISE	INDUCTED
K.S. "Bud" Adams, Jr.	Team Owner/Founder	1959-2013	Sept. 7, 2008
Elvin Bethea	Defensive End	1968-83	Dec. 9, 1999
George Blanda	Quarterback/Kicker	1960-66	Dec. 9, 1999
Robert Brazile	Linebacker	1975-84	Oct. 14, 2018
Earl Campbell	Running Back	1978-84	Dec. 9, 1999
Jeff Fisher	Head Coach	1994-2010	Nov. 21, 2021
Eddie George	Running Back	1996-2003	Oct. 27, 2008
Mike Holovak	General Manager	1981-99	Dec. 9, 1999
Ken Houston	Safety	1967-72	Dec. 9, 1999
Bruce Matthews	Offensive Lineman	1983-2002	Dec. 8, 2002
Steve McNair	Quarterback	1995-2005	Oct. 27, 2008
Warren Moon	Quarterback	1984-93	Oct. 1, 2006
Mike Munchak	Guard	1982-93	Dec. 9, 1999
Jim Norton	Safety/Punter	1960-68	Dec. 9, 1999
Floyd Reese	General Manager	1986-2006	Nov. 21, 2021
O.A. "Bum" Phillips	Head Coach	1975-80	Sept. 26, 2021
Frank Wycheck	Tight End	1995-2003	Oct. 27, 2008

FRANCHISE PRO FOOTBALL HALL OF FAMERS





GEORGE BLANDA

QUARTERBACK/KICKER • 6'2" • 215 lbs • COLLEGE: KENTUCKY NFL SEASONS: 26 • YEARS WITH OILERS: 7 (1960-66) HOMETOWN: YOUNGWOOD, PA. • BORN: SEPT. 27, 1927 GAMES PLAYED: 340 • HALL OF FAME INDUCTION: 1981



George Blanda, who came out of retirement with the emergence of the American Football League in 1960, was the offensive catalyst for the explosive Oiler squads of the early 1960s. He played quarterback and handled the placekicking chores in Columbia blue for seven of his NFL-record 26 seasons in the league. Blanda was the team's leading passer and scorer in each of those seven seasons and still owns franchise records for most extra points (299), most touchdown passes in a season (36) and most touchdown passes in a game (7). He is also third in points scored with 596. The 36 scoring tosses stood as an NFL record for an astounding 23 years. Blanda's NFL career records included most games

(340), most points (2,002) and most extra points (943). He also passed for 236 touchdowns. Blanda captained the Oilers to two consecutive AFL titles in 1960 and 1961, earning AFL Player of the Year honors in 1961. Blanda's career was divided into three distinct parts, 10 years with the Chicago Bears, seven seasons with the Houston Oilers and nine years with the Oakland Raiders. In 1970, he became the oldest quarterback to play in a title game. He was just a month shy of his 49th birthday when he retired before the 1976 season. Blanda passed away at age 83 on Sept. 27, 2010.





			Р	ASSING					RU	SHING		
Year	Team	GP	Att	Cmp	Yds	TD	Int	Rating	Att	Yds	Avg	TD
1949-58	Chicago	116	988	445	5,936	48	70	51.3	91	312	3.4	5
1960-66	Houston	98	2,784	1,347	19,149	165	189	73.8	41	28	-0.6	4
1967-75	Oakland	126	235	119	1,835	23	18	69.4	3	4	1.3	0
Totals		340	4,007	1,911	26,920	236	277	60.6	135	344	2.5	9
			K	ICKING								
Year	Team	GP	FG	FGA	Pct.	PATs	Pts Pts					
1949-58	Chicago	116	82	201	40.8	247	541					
1960-66	Houston	98	91	187	48.6	301	598					
1967-75	Oakland	126	162	249	65.1	395	863					
Totals		340	335	637	52.6	943	2,002					

FRANCHISE PRO FOOTBALL HALL OF FAMERS






KEN HOUSTON

SAFETY • 6'3" • 197 lbs • COLLEGE: PRAIRIE VIEW A&M NFL SEASONS: 14 • YEARS WITH OILERS: 6 (1967-72) HOMETOWN: LUFKIN, TEXAS • BORN: NOV. 12, 1944 GAMES PLAYED: 196 • HALL OF FAME INDUCTION: 1986



Considered one of the best safeties in football history, Ken Houston picked off 49 passes (898 yards), recovered 21 fumbles and scored 12 touchdowns over his 14-season NFL career, earning Pro Bowl honors 12 consecutive times (1968-69 AFL, 1970-79 NFL). Houston returned an NFL-record nine interceptions for a touchdown in his six seasons as an Oiler. Four of those scores came in 1971, tying an NFL record. He returned two in one game against San Diego in the 1971 season finale, which also ties an NFL mark. His other three touchdowns came on a punt return, a fumble return and a blocked field goal return. Houston also holds the Oilers record for most career interception return yards with 650. With a long, fluid stride, Houston had excellent speed and quickness. His 6-3, 197-pound frame made him an ideal pass defender. Yet his lean, muscular body helped him to become a punishing tackler. Originally a ninth-round draft

choice out of Prairie View A&M, Houston earned a starter's role by the third game of his rookie season. Two weeks later in a game against the New York Jets, he scored two touchdowns, one on a 71-yard blocked field goal attempt, and the other on a 43-yard interception return. After excelling for six years with the Oilers, Ken was traded to the Washington for five veteran players in 1973. Washington once referred to Houston as "pro football's most underrated superstar," but his capabilities were widely recognized. He won all-league acclaim with the Oilers in 1969 and 1971, and then was either All-Pro or All-NFC with Washington every year from 1973 to 1979. He was selected for either the AFL All-Star game or the AFC-NFC Pro Bowl 12 straight seasons from 1968 through 1979. He played in 183 consecutive games before suffering a broken arm against the New York Giants Nov. 25, 1979.





		KEN	HOUS1	ion's C	AREER S	STATIST	ics	
Year	Team	G	Int	Yds	Avg	TD	FR	TD
1967-72	Houston	84	25	650	26.0	9	11	1
1973-80	Washington	112	24	248	10.3	0	10	0
Totals		196	49	898	18.3	9	21	1

Additional Career Statistics: Punt Returns: 51 returns for 333 yards, 1 TD; Kickoff Returns: 3 returns for 80 yards

FRANCHISE PRO FOOTBALL HALL OF FAMERS

BA



EARL CAMPBELL


RUNNING BACK • 5'11" • 232 lbs • COLLEGE: TEXAS NFL SEASONS: 8 • YEARS WITH OILERS: 7 (1978-84) HOMETOWN: TYLER, TEXAS • BORN: MARCH 29, 1955 GAMES PLAYED: 115 • HALL OF FAME INDUCTION: 1991



Earl Campbell, a 5-11, 232-pound ball-carrying dynamo from the University of Texas, joined the Houston Oilers as the first player taken in the 1978 National Football League Draft. The first player to earn All-Southwest Conference honors four years, Campbell was a consensus All-America and the Heisman Trophy winner in 1977. Campbell took the NFL by storm from the outset. In 1978, he was named the NFL's Most Valuable Player, All-Pro, and Rookie of the Year. He won the league rushing championship with a club-record 1,450 yards and was named to the AFC Pro Bowl squad. It was more of the same the next two years with NFL rushing titles, MVP honors, and consensus All-Pro acclaim each season. He followed his rookie campaign with 1,697 yards in 1979, but his finest year came in 1980 when he rushed for 1,934 yards, which at the time was second only to 0. J. Simpson's 2,003 yards gained in 1973. That year, Campbell gained over 200 yards in four games. In 1981, he won his fourth straight AFC rushing title with 1.376 vards. A sensational runner, Campbell was picked for the Pro Bowl five of his first six NFL seasons (1978-81, 1983). In his eightyear career, which finished in New Orleans, Campbell rushed 2,187 times

for 9,407 yards, and 74 touchdowns, retiring as the NFL's seventh all-time leading rusher. He also gained 806 yards on 121 receptions to bring his career combined net yards total to 10,213. He set Oilers records for most career yards (8,574), most career attempts (1,979), most touchdown runs (73) and most consecutive games with a rushing touchdown (5). His most famous performance came in a Monday night game against Miami in his rookie season. That night, he rushed for 199 yards and four touchdowns to lead the Oilers to a spectacular 35-30 victory. In spite of the constant pounding he took from opposing defenders, Earl missed only six games out of 115 because of injuries. Midway into his seventh season, he was traded by the Oilers to the New Orleans Saints for a first-round draft pick. He played a season and a half with the Saints before retiring after the 1985 campaign. Campbell is one of just four people officially designated a Texas Legend by the Texas State Legislature. The others are Davy Crockett, Sam Houston and Stephen F. Austin. Campbell was the only designee of the 20th century.





			EARL C	AMPBEL	L'S CAI	REER S	TATISTIC	S			
			R	USHING				RE	CEIVING		
Years	Team	G	Att	Yds	Avg	TD	Rec	Yds	Avg	Lg	TD
1978-84	Houston	91	1,979	8,574	4.3	73	115	718	6.2	66	0
1984-85	New Orleans	24	208	833	4.0	1	6	88	14.7	39	0
Totals		115	2,187	9,407	4.3	74	121	806	6.7	66	0

Additional Career Statistics: Passing: 1 for 3 for 57 yards, 1 TD, 1 Int

FRANCHISE PRO FOOTBALL HALL OF FAMERS

18




CHARLIE JOINER


WIDE RECEIVER • 5'11" • 188 lbs • COLLEGE: GRAMBLING NFL SEASONS: 18 • YEARS WITH OILERS: 4 (1969-72) HOMETOWN: MANY, LA. • BORN: OCT. 14, 1947 GAMES PLAYED: 239 • HALL OF FAME INDUCTION: 1996



Charlie Joiner played 18 seasons in the NFL, including his first four with the Houston Oilers. One of the league's most prolific receivers, he amassed 750 career receptions for 12,146 yards and 65 touchdowns, ranking as the league's leading receiver of all-time when he retired at the age of 39 in 1986. His 18 seasons played were longer than any other wide receiver in history at the time of his retirement. The Oilers originally targeted Joiner for the defensive backfield when they picked the 5-11, 180-pounder from Grambling in the fourth round of the 1969 AFL-NFL Draft. Joiner played briefly on defense and the kickoff return team but soon became established as a premier pass catcher. Joiner caught 82 of his 750 career passes as an Oiler, totaling 1,480 yards and 12 touchdowns. He paced the squad with 681 yards and seven touchdown grabs in 1971. In his fourth season in 1972, Houston sent him to the Cincinnati Bengals in a four-player swap. Four years later in 1976, he was traded to San Diego. With the Chargers, Joiner blossomed into super-stardom. He and quarterback Dan Fouts

formed a lethal pass-catch team that accounted for the preponderance of his 586 receptions as a Charger. During his 11 years in San Diego, Joiner caught 50 or more passes seven times and had 70 or more receptions three seasons. Injuries cut into his playing time at the beginning, but in a 193-game span over his final 13 seasons, Joiner missed only one game. He was an All-NFL pick in 1980 and a Pro Bowl choice three times. In the 1980 AFC title game, he led the Chargers with six receptions for 130 yards and two touchdowns. Blessed with excellent speed and tantalizing moves, Joiner averaged 16.2 yards per catch and accounted for 12,146 yards and 65 touchdowns. When he was inducted into the Pro Football Hall of Fame in 1996, Joiner ranked fifth in receptions and sixth in receiving yardage on the NFL's all-time list. Joiner was once described by San Francisco 49ers coaching great Bill Walsh as "the most intelligent, the smartest, the most calculating receiver the game has ever known."





CHARLIE JOINER'S CAREER STATISTICS

			R	ECEIVING		
Years	Team	G	Rec	Yds	Avg	TD
1969-72	Houston	48	106	1,919	18.1	14
1972-75	Cincinnati	39	82	1,463	17.8	6
1976-86	San Diego	152	562	8,764	15.6	45
Totals		239	750	12,146	16.2	65

Additional Career Statistics: Passing: 0-1; Rushing: 8 rushes for 22 yards; Kickoff Returns: 10 returns for 94 yards

FRANCHISE PRO FOOTBALL HALL OF FAMERS





MIKE MUNCHAK

GUARD • 6'3" • 281 lbs • COLLEGE: PENN STATE

NFL SEASONS: 12 • YEARS WITH OILERS: 12 (1982-93)

HOMETOWN: SCRANTON, PA. • BORN: MARCH 5, 1960

GAMES PLAYED: 159 • HALL OF FAME INDUCTION: 2001



Mike Munchak was the eighth player overall and the first offensive lineman chosen in the 1982 National Football League draft. Selected by the Oilers, the former Penn State standout was an immediate success with the Houston club, earning the starting left guard spot in his first training camp. The 6-3, 281-pound lineman wasted little time establishing himself as one of the premier guards in the NFL. In 1984, in just his third year in the league, he was named to the first of seven All-AFC teams. That same year he received the first of nine Pro Bowl invitations. Not coincidentally, the Oilers' on-the-field successes increased as Munchak's development and experience increased. From their dismal 1-8 record in the strike-shortened 1982 season, the Oilers improved nearly every year that Munchak played. Along the way, the team advanced to the playoffs seven consecutive years (1987-1993) and captured the 1991 and 1993 AFC Central Divisional crowns. Munchak was a devastating blocker and considered the key to an offensive line that kept the Oilers at or near the top of the NFL's offensive statistical categories. In 1988 he led the Oilers' offensive line that gave

up just 24 quarterback sacks which was third in the NFL. It was also the fewest sacks allowed by the team in 10 seasons. The following season the offensive line held opponents to no sacks in six games. In 1991, the Oilers offensive line finished second in the AFC and fourth in the NFL in the fewest guarterback sacks allowed. Behind the Munchak-led line, Houston led the NFL in total offense in 1990 and passing offense in 1990 and 1991. The Oilers finished second in points scored in 1990 and second in total offense in 1991. Equally effective as a run blocker, Munchak led the Oilers offensive charge in 1993 as the team finished fourth in the NFL in both average gain per rushing play (4.4) and average gain per offensive play (5.3). Although he suffered from chronic knee problems, Munchak played in 159 regular season games. His 12 seasons with the Oilers tied him for second longest in the franchise's history at the time of his retirement. He became the first player inducted into the Hall of Fame who played his entire career with the Oilers. Long-time teammate Bruce Matthews presented Munchak for induction.





MIKE MUNCHAK'S CAREER STATISTICS

Career Games Played/Started (Playoffs): 1982: 4/3, 1983: 16/16, 1984: 16/16, 1985: 16/16, 1986: 6/6, 1987: 12/12 (2/2), 1988: 16/16 (2/2), 1989: 16/16 (1/1), 1990: 16/16 (1/1), 1991: 13/13 (2/2), 1992: 15/14 (1/1), 1993: 13/12 (1/1) Totals: 159/156 (10/10)

Additional Statistics: 1 TD (1-yard fumble recovery vs. Cleveland, 9/14/86)

FRANCHISE PRO FOOTBALL HALL OF FAMERS






ELVIN BETHEA

DEFENSIVE END • 6'2" • 260 lbs • COLLEGE: NORTH CAROLINA A&T NFL SEASONS: 16 • YEARS WITH OILERS: 16 (1968-83) HOMETOWN: TRENTON, N.J. • BORN: MARCH 1, 1946 GAMES PLAYED: 210 • HALL OF FAME INDUCTION: 2003



Defensive end Elvin Bethea, an eight-time Pro Bowl selection during his outstanding career with the Houston Oilers, was named to the five-man class of the 2003 Pro Football Hall of Fame that included running back Marcus Allen, guard Joe DeLamielleure, wide receiver James Lofton, and coach Hank Stram. A third-round draft pick in 1968 (77th player overall) Bethea played in 210 games over 16 seasons, never missing a game until breaking his arm on Nov. 13, 1977. He was considered a "steal" in a draft class that produced three future Hall of Fame players in Larry Csonka, Art Shell, and Ron Yary. When he retired, he held three team records relating to career service: most seasons (16), most career regular season games played (210), and most consecutive regular season games played (135). Having led the team in sacks in six seasons, Bethea's unofficial 105-career sack total still ranks first in franchise history, including his team-best 17 sacks in 1973. He recorded four sacks and a fumble recovery in his best single game performance against San Diego in 1976. He played in eight playoff games and posted 691 career tackles. Bethea also played in eight

Pro Bowls (1970, 1972-1976, 1979, 1980) and earned All-Pro second-team honors in 1973, 1975, 1978, and 1979. More than just a pass rusher, Bethea was also effective against the run. Eventhough 1974 was the first year such statistics were compiled by the Oilers, his 691 career tackles, are still among the best in franchise history, even excluding the first six years of his career. "When people ask me who the best guy I ever played against was I always tell them Elvin Bethea and Lyle Alzado because both of them were complete ballplayers," said Art Shell, Hall of Fame member of the Oakland Raiders. "Elvin was one of the quickest guys I've ever been around. We always had to double-team him. There were times when I was supposed to block him when he would get by me so quick. And then Gene Upshaw was supposed to pick him up and he also got by him so quick that we would get back to the huddle and Upshaw would say, 'Did you see that?' and I'd say, 'Yeah, I saw that. He just beat the heck out of me too!' Elvin was just a great player."





		Ξ	LVIN BET	THEA'S C	AREER	STATIST	rics	
Years	Team	GP	Tackles	Sacks	FR	Int	Yds	TD
1968-83	Houston	210	691	105.0	16	0	0	1
Totals		210	691	105.0	16	0	0	1

Additional Career Statistics: Safeties - 2, Fumble Return for TD - 1

FRANCHISE PRO FOOTBALL HALL OF FAMERS

5



WARREN MOON

QUARTERBACK • 6'3" • 212 lbs • COLLEGE: WASHINGTON NFL SEASONS: 17 • YEARS WITH OILERS: 10 (1984-93) HOMETOWN: LOS ANGELES, CALIF. • BORN: NOVEMBER 18, 1956 GAMES PLAYED: 208 • HALL OF FAME INDUCTION: 2006



Warren Moon, the fourth leading passer in NFL history, was inducted into the 2006 class of the Pro Football Hall of Fame. Moon played 10 years (1984-93) with the Oilers/Titans organization and holds the franchise records for passing yards (33,685) and touchdowns (196), while leading the Oilers to seven consecutive playoff appearances from 1987-93. During a 17-year NFL career, Moon played for the Houston Oilers, Minnesota Vikings, Seattle Seahawks and Kansas City Chiefs and amassed 49,325 passing yards, 291 touchdowns and 102 wins. He earned nine Pro Bowl invitations (tied for the most by a quarterback with John Elway and Dan Marino), posted nine 3,000 yard seasons, 49 300-yard games and led his team to nine playoff appearances. His eight consecutive playoff berths matched a feat accomplished by Terry Bradshaw and Joe Montana. At the time of his retirement, he held the single-season passing yardage record for three different franchises: Oilers (4,367 in 1991), Vikings (4,364 in 1994) and Seahawks (3,678 in 1997). Moon tallied many accomplishments during his Oiler career. His finest season came in 1990, throwing for 4,689 yards (363 for 584) and 33 touchdowns in only 15 games. He earned AP

NFL Offensive Player of the Year for his efforts and his third of nine Pro Bowl invitations. Against Kansas City in 1990, Moon threw for 527 yards, which ranks as the second highest single-game total in NFL history (Norm Van Brocklin, 554 yards in 1951). In 1991, he surpassed the previous season's yardage total with 4,690 yards and became just the third player (Marino, Fouts) in NFL history to produce consecutive 4,000 yard passing seasons. Moon joined the Oilers and the NFL in 1984, after six seasons in the Canadian Football League, where he led his team to five Grey Cups (League Champions). In the CFL, Moon threw for 21,228 yards and 144 touchdowns. Moon was driven to play in the CFL after drawing little interest from the NFL as a starting quarterback following his senior season at the University of Washington. Moon became the first African-American quarterback to be inducted into the Pro Football Hall of Fame and his legacy as a minority quarterback cannot be underestimated. At the time of his arrival in the NFL only two black quarterbacks had been significant starters for their NFL teams (Shack Harris, Rams; Doug Williams, Tampa Bav).





			WAI	RREN N	MOON'S C	AREER	STAT	ISTICS				
					PASSING				R	USHING		
Year	Team	G	Att	Comp	Yds	TD	Int	Rating	Att	Yds	Avg	TD
1978-83	Edmonton	96	2,382	1,369	21,228	144	77	93.8	330	1,700	5.2	16
1984-1993	Houston	141	4,546	2,632	33,685	196	166	80.3	439	1,461	3.3	21
1994-96	Minnesota	39	1,454	882	10,102	58	42	80.0	69	143	2.1	0
1997-98	Seattle	25	786	458	5,310	36	24	80.2	33	50	1.5	1
1999-00	Kansas City	3	37	16	228	1	1	59.8	2	2	1_	0
CFL Totals	i	96	2,382	1,369	21,228	144	77	93.8	330	1,700	5.2	16
NFL Totals	i	208	6,823	3,988	49,325	291	233	80.9	543	1,736	3.2	22
Career Total	als	304	9,205	4,157	70,553	435	310	87.4	873	3,436	4.2	38
								'				

FRANCHISE PRO FOOTBALL HALL OF FAMERS

7/4]



BRUCE MATTHEWS

GUARD/TACKLE/CENTER • 6'5" • 305 lbs • COLLEGE: USC NFL SEASONS: 19 • YEARS WITH OILERS: 19 (1983-2001) HOMETOWN: ARCADIA, CALIF. • BORN: AUGUST 8, 1961 GAMES PLAYED: 296 • HALL OF FAME INDUCTION: 2007



Arguably one of the best offensive linemen to ever play the game, Bruce Matthews became the first Tennessee Titan to be inducted into the Pro Football Hall of Fame. At the time of his retirement, Matthews played in more NFL games (296) than any non-kicker in the league's history. Longevity and durability were his hallmarks, but that coupled with his unparalleled play, earning a league record 14 consecutive Pro Bowl (9 at guard and 6 at center) selections (tied with Merlin Olsen) and seven times named AP All-Pro, made him one of the all-time greats. He rose to the challenges presented to him in starting at every position on the offensive line during his NFL career (87 C, 99 LG, 67 RG, 22 RT, 17 LT). He becomes the first Hall of Fame offensive lineman to play significant time at all five offensive line positions. A constant for the Oilers/Titans franchise, Matthews started in a team record 229 consecutive games (streak started at Indianapolis, Nov. 29, 1987) and never missed a game because of injury. His 19 seasons also are a team record and he ranks second in NFL history for years with one team behind Jackie Slater, who spent 20 seasons with the Rams. Matthews and G Randall McDaniel (Vikings) were the only two NFL players to play in every game during the decade of the 90's. Matthews was a part of nearly one-half of the franchise's first 42-years of history and helped the team win 146 games, make the playoffs

nine times, earn the only three AFC Central titles in team history, earn an AFC Championship and the franchise's only Super Bowl appearance. He blocked for 15 quarterbacks and 27 running backs, including five different 1,000-yard rushers (Earl Campbell, Mike Rozier, Lorenzo White, Gary Brown and Eddie George). During his career, he played in offenses that produced nine 1,000-yard rushing seasons and eight 3,000-yard passers. Additionally, he played in 42 different stadiums during his NFL career. During his career, Matthews blocked on a line that helped produce 65 100-yard rushing performances and 48 300-yard passing performances. Originally drafted by the Houston Oilers in the first round (ninth overall) of the 1983 NFL Draft, Matthews earned All-America honors at the University of Southern California. Matthews and his brother, Clay, each played 19 NFL seasons and the duo set an NFL record for games played by a pair of brothers with 574 games. Clay Matthews played in 278 games during his NFL career. Matthews had his number 74 iersev retired by the team and was inducted into the organization's Hall of Fame during a December, 2002 ceremony. Matthews joined a 2007 Hall of Fame class that included Dallas Cowboys WR Michael Irvin, Buffalo Bills RB Thurman Thomas, Detroit Lions TE Charlie Sanders, Cleveland Browns G Gene Hickerson, and St. Louis CB Roger Wehrli.





BRUCE MATTHEWS' CAREER STATISTICS

Career Games Played/Started (Playoffs): 1983: 16/15, 1984: 16/16, 1985: 16/16, 1986: 16/16, 1987: 8/5 (2/2), 1988: 16/16 (2/2), 1989: 16/16 (1/1), 1990: 16/16 (1/1), 1991: 16/16 (2/2), 1992: 16/16 (1/1), 1993: 16/16 (1/1), 1994:16/16, 1995: 16/16, 1996: 16/16, 1997: 16/16, 1998: 16/16, 1999: 16/16 (4/4), 2000: 16/16 (1/1), 2001: 16/16, **Totals: 296/292 (15/15)**

Career Starts Breakdown by Position: 1983, RG 15; 1984, C 9, RG 1, RT 6; 1985, RT 16; 1986, LT 16; 1987, RG 5; 1988, RG 16; 1989, RG 15, C 1; 1990, RG 15, C 1; 1991, C 16; 1992, C 16; 1993, C 16; 1994, C 15, LT 1; 1995, LG 16; 1996, LG 16; 1997, LG 16; 1998, LG 16; 1999, LG 12, C 4; 2000, LG 16; 2001, LG 7, C 9; Totals: 87 C, 99 LG, 67 RG, 22 RT, 17 LT

FRANCHISE PRO FOOTBALL HALL OF FAMERS

78




CURLEY CULP

DEFENSIVE TACKLE • 6'2" • 265 lbs • COLLEGE: ARIZONA STATE NFL SEASONS: 14 • YEARS WITH OILERS: 7 (1974-1980) HOMETOWN: YUMA, ARIZ. • BORN: MARCH 10, 1946 GAMES PLAYED: 179 • HALL OF FAME INDUCTION: 2013



Curley Culp was voted into the Pro Football Hall of Fame in 2013. A sixtime Pro Bowl selection, Culp played in 179 games during his NFL career with the Kansas City Chiefs (1968-1974), Houston Oilers (1974-1980) and Detroit Lions (1980-81). He was considered the prototypical nose tackle and helped pioneer the 3-4 defense. Hailing from Arizona State, where he was an All-American in both football and wrestling, Culp was selected in the second round of the 1968 NFL Draft by the Denver Broncos, who intended to use him as an offensive guard. However, his brief stint in Denver ended when he was traded to the Chiefs, who inserted him permanently on the defensive side. In 1969, the Chiefs won Super Bowl IV, and Culp was an instrumental member of one of the league's top defenses. He helped the Chiefs defeat the Oakland Raiders in the AFL Championship Game and the Minnesota Vikings in the Super Bowl. In 1974, during his seventh campaign in Kansas City, Culp was traded to the Oilers along with a first-round draft pick (used to select Robert Brazile) in exchange for John Matuszak. The move paid almost immediate dividends for the Oilers, who previously suffered through 1-13 records in both 1972 and 1973. In 1975, Culp's first full season in Houston, he helped the Oilers to a record of 10-4,

the first winning mark for the club in eight years. With Culp anchoring the defense, the Oilers finished with the AFC's top-ranked run defense (third in the NFL). Individually, Culp produced arguably the finest season of his career, recording 11.5 sacks and earning NFL Defensive Player honors by the Newspaper Enterprise Association. Culp continued as a leader of the Oilers defense that culminated in back-to-back appearances in the AFC championship games in 1978 and 1979. He was named to one AFL All-Star Game and five Pro Bowls during his career. Culp also was picked as a first-team All-Pro in 1975 and a second-team selection in 1971, 1977, 1978, and 1979. He was selected first- or second-team All-AFC five times. "Curley Culp was perhaps the strongest man I ever lined up against," said Raiders Hall of Fame center Jim Otto. Culp used his strong wrestling background to create havoc for opposing guards and centers. He was the 1968 NCAA heavyweight wrestling champion and was named to the U.S. Olympic wrestling team that year. Culp joined a 2013 Hall of Fame class that included offensive linemen Larry Allen and Jonathan Ogden, wide receiver Cris Carter, coach Bill Parcells, linebacker Dave Robinson and defensive lineman Warren Sapp.





CURLET CULP	S CAREER STATISTICS

Years	Team	GP
1968-74	Kansas City	82
1974-80	Houston	92
<u>1980-81</u>	Detroit	5
Totals		179

FRANCHISE PRO FOOTBALL HALL OF FAMERS






ROBERT BRAZILE


LINEBACKER • 6'4" • 241 lbs • COLLEGE: JACKSON STATE NFL SEASONS: 10 • YEARS WITH OILERS: 10 (1975-1984) HOMETOWN: MOBILE, ALA. • BORN: FEB. 7, 1953 GAMES PLAYED: 147 • HALL OF FAME INDUCTION: 2018



Robert Brazile was elected into the Pro Football Hall of Fame in 2018. As a rookie in 1975, he made an instant impact as he helped Houston notch the franchise's first winning season in eight years with a 10-4 record. He went on to win Defensive Rookie of the Year in 1975. With his speed, strength, tackling and coverage ability, Brazile helped revolutionize the outside linebacker position in a 3-4 defense. Nicknamed 'Dr. Doom,' Brazile started all 147 regular season games during his career and made seven postseason starts, including back-to-back AFC Championship Games (1978-79). He recorded nine tackles and one fumble recovery in the 1978 AFC Championship game. He was elected to seven career Pro

Bowls and named All-Pro for five consecutive seasons (1976-80). Brazile registered a career-best 185 tackles in 1978 on his way to helping the Oilers secure three consecutive 10-win seasons and three consecutive playoff berths (1987-80). His career statistics include 13 interceptions, 14 fumble recoveries and 6.5 sacks in both 1976 and 1980. Brazile was named to the NFL's All-Decade Team of the 1970s.





ROBERT BRAZILE'S CAREER STATISTICS							
Team	GP	Tackles	Sacks	FR	Int	Yds	TD
Houston	147	1,281	48.0	14	13	201	0
	147	1,281	48.0	14	13	201	0
		Team GP Houston 147	TeamGPTacklesHouston1471,281	TeamGP TacklesSacksHouston1471,28148.0	Team GP Tackles Sacks FR Houston 147 1,281 48.0 14	Team GP Tackles Sacks FR Int Houston 147 1,281 48.0 14 13	Team GP Tackles Sacks FR Int Yds Houston 147 1,281 48.0 14 13 201

FRANCHISE PRO FOOTBALL HALL OF FAMERS





KEVIN MAWAE

CENTER • 6'4" • 289 lbs • COLLEGE: LOUISIANA STATE NFL SEASONS: 16 • YEARS WITH TITANS: 4 (2006-09) HOMETOWN: LEEVILLE, LA. • BORN: JANUARY 23, 1971 GAMES PLAYED: 241 • HALL OF FAME INDUCTION: 2019



Kevin Mawae was elected to the Pro Football Hall of Fame Class of 2019 and became the first established Titan without connections to the Houston Oilers to receive the honor. He played four seasons (2006-09) in Tennessee. Mawae entered the NFL as a second-round pick of the Seattle Seahawks in the 1994 NFL Draft. He began his career at right guard before being moved to center at the start of the 1996 season and remained at that position for the rest of his NFL career. After four seasons (1994-97) in the Northwest, the Louisiana State product signed a free agent deal with the New York Jets in 1998. In his first season in New York, Mawae helped running back Curtis Martin rush for a Jets franchise record eight 100-yard rushing games en route to 1,287-yard season. In 1999, he was named to his first of eight Pro Bowls and paved the way for Martin's then franchise-record 1,464 rushing yards. The 6-foot-4-inch, 289-pounder played in an astounding 177 consecutive games before a serious triceps

injury ended his 2005 campaign after six games. Mawae signed a free agent deal with the Titans in 2006. In his first season with Tennessee, he made an immediate impact and was a part of an offense that ranked third in the AFC and fifth in the NFL in rushing with 2,214 yards. Three seasons later, he helped Chris Johnson amass a franchise-best 2,006 rushing yards, becoming just the sixth player all-time to accomplish the feat. In 241 career games over 16 seasons, Mawae was extremely durable and known for his toughness in the trenches. He was a first-team, all-decade center for the 2000s and blocked for a 1,000-yard rusher in 13 of his 16 seasons. Running backs Chris Warren (1,545 yards in 1994), Martin (1,697 in 2004), LenDale White (1,110 in 2007) and Johnson (2,006 in 2009) had the highest season rushing totals of their careers with Mawae on the line. He played 90 games in which there was a 100-yard rusher, the most by any offensive lineman in NFL history.





KEVIN MAWAE'S CAREER STATISTICS

Career Games Played/Started (Playoffs): 1994: 14/11, 1995: 16/16, 1996: 16/16, 1997: 16/16, 1998: 16/16 (2/2), 1999: 16/16, 2000: 16/16, 2001: 16/16 (1/1), 2002: 16/16, 2002: 16/16 (2/2), 2003: 16/16, 2004: 16/16 (2/2), 2005: 6/6, 2006: 16/16, 2007: 14/14, 2008: 15/15, 2009: 16/16 Totals: 241/238 (7/7)

RETIRED JERSEY NUMBERS

In the history of the Oilers/Titans franchise, only six players have had the distinction of having their jersey number retired — **Jim Norton** (No. 43), **Elvin Bethea** (No. 65), **Earl Campbell** (No. 34), **Mike Munchak** (No. 63), **Bruce Matthews** (No. 74), and **Warren Moon** (No. 1).

Additionally, the team announced plans in June 2019 to retire **Steve McNair's** jersey No. 9 and **Eddie George's** jersey No. 27 during a ceremony on Sept. 15, 2019.



Jim Norton played nine seasons for the Oilers (1960-68) as a safety and as a punter, establishing team records at both positions. As a rookie from the University of Idaho, Norton was a member of the Oilers' 1960 AFL Championship team. A four-time league all-star, he holds the club record for most interceptions in a career with 45. Also an accomplished punter, Norton was tops in club history with 519 career punts for a 42.3-yard career average and a long kick of 79 yards (11/22/64 vs. Kansas City).



Elvin Bethea joined the Oilers in 1968 after an outstanding career at North Carolina A&T. He started at defensive end in the 1968 season opener and didn't miss a game until breaking his arm in November 1977. That streak of 135 consecutive games played stands third in team history. An eight-time Pro Bowler (1970, 1972-76, 1978-80), Bethea ranks second for most seasons played (16, 1968-83), while his 210 games played (1968-83) also stands second behind Bruce Matthews. Bethea led the team

in sacks six times, including a career-best mark of 17 in 1973. The Oilers honored him with an "Elvin Bethea Appreciation Night" on Aug. 4, 1983. He became the sixth player in franchise history to be inducted into the Pro Football Hall of Fame on Aug. 3, 2003.



Earl Campbell, the franchise's second leading rusher and a member of the Pro Football Hall of Fame, was honored by having his number retired at ceremonies on Aug. 13, 1987. He set a single-season club record with a league-leading 1,450 yards his rookie season. Campbell followed that performance with 1,697 yards in 1979 and an astounding 1,934 yards in 1980. Both those totals led the NFL and the latter was second only to O.J. Simpson's 2,003 yards in 1973. Campbell was selected to five Pro Bowls

(1978-81, 1983) and retired as the NFL's seventh all-time leading rusher (9,407). He ranks second in franchise history in career rushing yards (8,574) and attempts (1,979), first in touchdown runs (73) and first in most consecutive games with a rushing touchdown (5).



Mike Munchak joined the Oilers as a first-round draft pick in 1982 out of Penn State. He was the first offensive lineman selected in the draft and the eighth overall selection. Munchak won the starting left guard position as a rookie and went on to play in 12 campaigns (1982-93) and 159 games (156 starts) for the Oilers. He is tied for third on the team's all-time list for seasons played and ranks fifth in games played. Munchak became a fixture on an offensive line that helped the Oilers to seven consecutive playoff

appearances (1987-93). One of the premier guards in the National Football League, Munchak was selected to NFL's "Team of the Decade" for the 1980s and was chosen in 1989 to Oilers' 30th Anniversary "Dream Team." He ranks second in club annals with nine Pro Bowl selections, seven as a starter. Munchak announced his retirement on July 21, 1994, and on the same day, K.S. "Bud" Adams, Jr,. announced that jersey No. 63 would be retired on "Mike Munchak Appreciation Day" on Nov. 6, 1994.



Bruce Matthews played in more games (296) than any non-kicker in NFL history. Longevity and durability were his hallmark. And that, coupled with his unparalleled play, in which he tied a league record with 14 Pro Bowl selections (tied with Merlin Olsen) and earned All-Pro honors six times, made him one of the all-time greats. He rose to the challenges presented to him in playing every position on the offensive line during his NFL career (87 at center, 99 at left guard, 67 at right guard, 22 at right tackle,

and 17 at left tackle). His number was retired during a halftime ceremony in Nashville on Dec. 8, 2002.



Warren Moon, the fourth leading passer in NFL history, played 10 years (1984-93) with the organization and holds the franchise records for passing yards (33,685) and touchdowns (196), while leading the Oilers to seven consecutive playoff appearances from 1987-93. Moon's finest season came in 1990, throwing for 4,689 yards (363-for-584) and 33 touchdowns in only 15 games and becoming the third player in NFL history to produce consecutive 4,000-yard passing seasons. He earned AP NFL Offensive

Player of the Year for his efforts and his third Pro Bowl berth. His jersey was retired in a halftime ceremony in Nashville on Oct. 1, 2006.



Eddie George is the franchise's record holder for career rushing yards (10,009) and is also the organization's all-time scrimmage yards leader (12,153). During his playing days in Tennessee (1996-2003), he never missed a game – a span of 128 starts. George was a 1,000-yard rusher seven times, and a four-time Pro Bowler. George racked up 36 100-yard games, and the Titans recorded a 30-6 record in those games. George helped the Titans reach the playoffs four times in his eight years in Nashville, including a

Super Bowl, and two AFC title games. George went over 1,300 yards in a season four times, and averaged 1,160 rushing yards per season during his nine-year NFL career. His jersey was retired in a halftime ceremony in Nashville on Sept. 15, 2019.



Steve McNair was the third overall draft pick by the Houston Oilers in 1995. In 11 seasons (1995-2005) with the franchise, McNair accumulated the most wins of any quarterback in Titans/Oilers history. He was a four-time Pro Bowler, and was named the NFL's co-MVP with Colts quarterback Peyton Manning in 2003. McNair finished his career with 31,304 yards passing and 174 touchdowns. As a member of the Titans, he was credited with 20 game-winning drives in the regular season and postsea-

son, finishing second all-time behind Warren Moon (23). McNair, who led Tennessee's famous drive that ended up a yard short of forcing overtime in Super Bowl XXXIV, also made a big impact in the Nashville community through the Steve McNair Foundation. He was selected as the 2005 Titans Walter Payton Award Winner, given to the team's Community Man of the Year. His jersey was retired in a halftime ceremony in Nashville on Sept. 15, 2019.

OILERS LOGO HISTORY

The original Oilers helmet, circa 1960, was blue with a white stripe down the middle. The oil derrick logo was also white. Although the derrick itself remained, many subtle changes were made to the helmets over the years. In 1964, two red stripes were added to the white striping on top of the helmet. Two years later, the helmet color was changed to silver with red and blue striping. The derrick, meanwhile, was changed to blue with a red outline and white background. In 1972, the helmet color was switched back to blue with red and white striping, while the derrick was changed to white with a red outline. Three years later, the helmet color was changed to its familiar white with red and blue striping. The derrick was then switched to blue with a red outline. The helmets boasted a gray facemask. In 1981, the facemask was switched to red. In 1997, the Oilers added the Tennessee logo to the back of their helmet upon their relocation to Nashville. In 1999, the franchise unveiled a new logo as the team was renamed the Tennessee Titans.













The original Houston Oilers helmet from 1960-65 was blue with a white stripe down the middle.















HELMET HISTORY



1960-1965, 1994 Throwback Games (Red stripe added in 1964)



1975-1980



1966-1970



1981-1998



1971 (Additional silver stripe was used for some games; gap between the blue and red stripe pictured)



1999-2017




1972-1974



2018-present

STADIUM HISTORY

JEPPESEN STADIUM — Houston



Years Played 1960-64 **Record** 26-11

First Game. 9/18/60 — Oilers 38, Los Angeles Chargers 28 (20,156)

Last Game 12/20/64 — Oilers 34, Denver 15 (15.839)

Highlights: Oilers capture inaugural AFL Championship with a 24-16 win over the San Diego Chargers at Jeppesen Stadium (1/1/61)...Oilers defend that title the following year with a 10-3 win at San Diego...Jeppesen record crowd of 37,981 watches Dallas nip Oilers 20-17 in overtime in the 1962 AFL Championship Game (12/23/62).

RICE STADIUM — Houston



Years Played 1965-67 Record 11-10

First Game. 9/12/65 — Oilers 27, New York Jets 21 (52,680)

Last Game 12/16/67 — Oilers 24, San Diego 17 (19,870)

Highlights: Oilers wallop Denver 45-7 (9/3/66), setting an AFL record by not allowing a Broncos first down...after four straight losing seasons, Oilers clinch Eastern Division title with 24-17 win over Chargers (12/17/67)...in 1967, Oilers become first team to go from last in the division to first in one season.

ASTRODOME — Houston



Years Played 1968-96

Record 113-103-2 (regular season), 3-2 (playoffs) First Game. 9/9/68 — Kansas City 26, Oilers 21 (45,083) Last Game 12/15/96 — Cincinnati 21, Oilers 13 (15,131)

Highlights: Astrodome was the first domed stadium in the NFL...Oilers 3-2 in playoff games at Astrodome...Oilers appeared in 16 "Monday Night Football" telecasts, going 10-6...in 1980 season finale against Minnesota (12/21/80), Earl Campbell sets NFL record with his fourth 200-yard rushing game of the season... Campbell finishes with 1,934 yards, then the second-highest total in league history...Oilers set team record for points in a game with 58-14 drubbing of Cleveland (12/9/90)...Oilers beat Steelers 31-6 to win first-ever undisputed AFC Central Division title (12/8/91)...Oilers win club-record 11th consecutive game with 24-0 win over the New York Jets (1/2/94)...three former Oilers — Elvin Bethea (No. 65), Campbell (No. 34) and Mike Munchak (No. 63) — have their numbers retired.

LIBERTY BOWL — Memphis



Year Played 1997 **Record** 6-2

First Game. 8/31/97 — Oilers 24, Oakland 21, OT (30,171) **Last Game.....** 12/21/97 — Oilers 16, Pittsburgh 6 (50,677)

Highlights: The Oilers played their first season in Tennessee at the Liberty Bowl in Memphis...Eddie George ties a franchise record with 216 yards rushing as the Tennessee Oilers win their inaugural game in Tennessee, a 24-21 overtime win over Oakland in Memphis...Oilers close out season with 16-6 win over division-winner Pittsburgh.

DUDLEY FIELD (VANDERBILT STADIUM) — Nashville



Year Played.....1998 Record......3-5

First Game......9/13/98 — San Diego 13, Oilers 7 (41,089) **Last Game......** 12/26/98 — Minnesota 26, Oilers 16 (41,121)

Highlights: Frank Wycheck catches pass from Steve McNair to score club's first touchdown in Nashville (9/13)...Oilers pummel Cincinnati 44-14 for first win in Nashville (10/18)...Al Del Greco kicks game-winning field goal to secure season sweep of Pittsburgh (11/15).

NISSAN STADIUM — Nashville



Years Played 1999-Present

Record 107-78 (regular season), 2-4 (playoffs)

First Game. 9/12/99 — Tennessee 36, Cincinnati 35 (65,272)

Highlights: At Nissan Stadium, the Tennessee Titans have recorded a 109-82 home record (combined regular season and playoffs through 2021), including an undefeated 9-0 home mark in 1999. Adelphia Coliseum, as the stadium was first named, opened its doors in the national spotlight with a preseason victory over the Atlanta Falcons on Aug. 27, 1999. Tennessee opened the regular season with a come-from-behind 36-35 victory over Cincinnati. But the most memorable victory of the season came in a 22-16 Wild Card victory over Buffalo on Jan. 8, 2000. In that game, Kevin Dyson fielded a lateral pass from Frank Wycheck with 16 seconds left and raced 75 yards down the sideline for the winning score. That play, which propelled Tennessee into an AFC Divisional showdown at Indianapolis the following week, was immediately dubbed "The Music City Miracle" and will go down as one of the most memorable moments in NFL history. The Titans won 12 consecutive games to open their new stadium, breaking the NFL record. The Coliseum's name was changed to LP Field in 2006. On June 25, 2015. Nissan and the Titans announced a 20-year stadium naming rights agreement.

HISTORICAL HIGHLIGHTS

THE "FOOLISH CLUB"

In 1959, after numerous failed attempts to enter the NFL as owners through expansion or purchase (Chicago Cardinals), Lamar Hunt and K.S. "Bud" Adams, Jr. agree that forming a new league is a viable option to NFL ownership. They would recruit a number of other future owners, who like themselves were looking to enter the world of football ownership, but had been rebuffed. The eight original teams, which would later be dubbed the "Foolish Club" for taking on the NFL were: Dallas (Hunt), Houston (Adams), Denver (Bob Howsam), New York (Harry Wismer), Los Angeles (Barron Hilton), Buffalo (Ralph Wilson), Boston (William Sullivan) and Oakland (Wayne Valley). Minneapolis was set to become one of the original AFL teams, but they were replaced by Oakland when the NFL awarded an expansion franchise to the Minneapolis market in 1960.

All eight teams agreed to contribute \$25,000 to create a league office, which was headed by the first AFL commissioner, Joe Foss. The AFL held their first draft on Nov. 22, 1959 and began play in the fall of 1960 with games televised on ABC.

1959

August 3 - K.S. "Bud" Adams, Jr., announces Houston's entry into the American Football League.

August 15 – AFL formally organized with six cities: Los Angeles, New York, Denver, Dallas, Houston and Minneapolis-St Paul.

 ${\bf October~31}$ – Adams names the team "Oilers" — "for sentimental and social reasons."

November 22 – AFL conducts first player draft. Oilers select Heisman Trophy winner Billy Cannon of LSU.

December 8 – Oilers sign first players, Don Hitt and Tony Banfield, both of Oklahoma State.

1960

January 1 - Oilers sign their first draft choice in LSU's Billy Cannon.

January 3 – Oilers name former Cleveland great Lou Rymkus as first head coach.

February 20 - Oilers sign veteran pro quarterback George Blanda.

March 8 – Houston School Board approves lease of Jeppesen Stadium to K.S. "Bud" Adams, Jr., and gives permission to increase seating capacity from 22,000 to 36,000.

June 21 – Court rules that Billy Cannon will play with the Houston Oilers. July 15 – Houston opens first training camp at the University of Houston with daily practices to be held at Busch Field during season.

August 6 - Oilers lose 27-10 to Dallas Texans in first preseason game at Tulsa.

August 20 – Oilers defeat Denver 42-3 before 18,500 in home debut at Jeppesen.

September 11 – Oilers win first regular season contest 37-22 over Oakland at San Francisco. Charles Hennigan scores first Oiler TD on a 43-yard pass from George Blanda. Dave Smith scores first Oiler rushing TD on eight-yard run.

December 11 – Oilers clinch AFL Eastern Division title with 31-23 win over Buffalo at Houston.

December 29 - Lou Rymkus named AFL's first Coach of the Year.

1961

January 1 – Oilers win first AFL Championship by defeating Los Angeles Chargers 24-16 before 32,000 fans at Jeppesen Stadium. Billy Cannon is named game's MVP; Blanda completes 16 of 32 passes for 301 yards and three TDs. Winning players share: \$1,016.42.

September 9 – Oilers open regular season with a 55-0 rout of Oakland at Jeppesen despite threats from Hurricane Carla.

October 16 - Wally Lemm replaces Lou Rymkus as head coach after Oilers open with 1-3-1 record.

October 22 – Oilers defeat Dallas Texans 38-7 in first outing under Wally Lemm. George Blanda comes off the bench to throw three TD passes, make a 53-yard field goal, and kick three PAT's.

October 29 – George Blanda sets AFL passing record with 464 yards on 18-of-32 passing for four TDs as Oilers win 28-16 at Buffalo.

November 19 – George Blanda throws seven touchdown passes against New York in 49-13 win to set AFL record and the all-time pro record.

December 3 – Oilers defeat previously unbeaten San Diego 33-13 before Houston's largest crowd, 37,845. Charles Hennigan catches 10 passes for 214 yards and three TDs. George Blanda hits on 20 of 34 attempts for 351 yards and four TDs and kicks AFL-record 55-yard field goal.

December 17 – Oilers win second consecutive Eastern Division crown by beating Oakland 47-16 in Oakland. Oilers become first pro team in history to score over 500 points in one season with 513 points in 14 games.

December 20 - Wally Lemm is named AFL Coach of the Year.

December 23 - George Blanda is named AFL Player of the Year.

December 24 – Oilers win second consecutive AFL title, defeating Chargers 10-3 at San Diego. Billy Cannon wins MVP award for second consecutive year. Winning players share: \$1,724.00.

1962

February 23 – Wally Lemm resigns to become the head coach of St. Louis Cardinals.

March 5 - Oilers name Frank "Pop" Ivy as head coach.

September 16 – Oilers lose to Boston 34-21 in first pro game in historic Harvard Stadium.

October 14 - Oilers set AFL scoring record with 56-17 win over New York

EARLY DOMINANCE & AFL SUPREMACY

With a mix of cast-off players from other professional leagues (QB George Blanda, C Bob Schmidt, T Al Jamison), pro football rookies (RB Billy Cannon, G Bob Talamini) and local college players who never entered the NFL (WR Charles Hennigan, DT Orville Trask), the Oilers quickly became the dominant team in the newly formed American Football League. In each of the league's first three years, the Oilers advanced to the AFL title game, winning the first two league championships (1960 and 1961). Amazingly, the Oilers reached each of those title games under three different coaches: Lou Rymkus (1960), Wally Lemm (1961) and Frank "Pop" Ivy (1962).

The fiery Rymkus led the inaugural Oilers to the Eastern Division title with a 10-4 mark. They met the Western Division winner Los Angeles Chargers at Jeppesen Stadium in Houston to crown the first AFL champion. The two teams split their two matchups during the regular season. The Oilers took a one-point lead into the fourth quarter and then Blanda hit Cannon for an 88-yard score early in the fourth quarter to end the scoring, 24-16. Blanda tallied 301 passing yards and three touchdowns in the game.

After the Oilers opened the 1961 season 1-3-1, head coach Lou Rymkus was replaced by Wally Lemm, who had been on the 1960 staff but left for private business prior to the 1961 season. The Oilers would win nine consecutive games under Lemm to end the regular season with a 10-3-1 mark and first place in the Eastern Division. The 1961 AFL Championship game was a defensive struggle as the Oilers defeated the San Diego Chargers 10-3 in San Diego.

After leading the Oilers to a second title, the St. Louis Cardinals hired Wally Lemm as their head coach for the 1962 season. The Oilers tabbed Frank "Pop" lvy to lead the team in 1962. The team again won the Eastern Division with an 11-3 record and faced the Dallas Texans at Jeppesen Stadium for the 1962 AFL title. Dallas raced out to a 17-0 halftime lead, but the Oilers mounted a second half rally to knot the scored at 17 with five minutes remaining in the game. The game would go to overtime and was eventually decided in double overtime (6th quarter) with a Dallas 25-yard field goal.

HISTORICAL HIGHLIGHTS

OILERS' AFL SUMMARY

In the 10-year history of the AFL from 1960-69, the Oilers amassed a 70-66-5 record, reached the AFL title game four times (1960, '61, '62, '67) and won two AFL titles (1960 and 1961). They had some of the greats of the game, including QB George Blanda, WR Charlie Hennigan, G Bob Talamini, CB Ken Houston and DE Elvin Bethea. Four decades removed from their playing days, these names still sit atop several catagories throughout the franchise record book: Blanda threw a franchise-best 36 touchdowns in 1961, Hennigan caught a franchise-best 101 balls in 1964, Houston returned nine interceptions for touchdowns during his Oilers career, and Bethea (unofficially) totaled 105 sacks during his career. The Oilers also saw profound popularity growth as they averaged 20,000 fans in their inaugural 1960 season at Jeppesen Stadium all the way to moving into the Astrodome in 1968, and averaging 44,000 fans in their final AFL campaign.

as George Blanda throws six TD passes.

December 15 – Oilers win third consecutive Eastern Division title with 44-10 victory over New York. Charlie Tolar gets 107 yards on 18 carries to become the first Oiler back to gain over 1,000 yards in a season. Oilers compile best regular season record in club's history with 11-3 mark.

December 23 – Oilers lose AFL title to Dallas Texans 20-17 in historic six-quarter game.

1963

December 22 – Oilers lose 52-49 at Oakland in "Pop" Ivy's final game as head coach.

1964

March 1 – Oilers announce building of a new training site at Fannin and Braeswood in Houston.

June 2 – Frank "Pop" Ivy relieved of head coach-general manager duties. "Bud" Adams names Sammy Baugh as head coach and Carroll Martin as general manager.

July 15 – Oilers open training camp at new site—Fannin and Braeswood.
September 8 – Oilers trade Billy Cannon to Oakland for Bob Jackson,
Sonny Bishop and Dobie Craig.

September 13 – Rookie Sid Blanks sets AFL record with 91-yard TD run against New York at Houston.

December 18 - Sammy Baugh resigns as Oiler head coach.

December 20 – Oilers play final game in Jeppesen Stadium, defeating Denver 34-15 to end season with 4-10 record. Charles Hennigan catches 101st pass of season to set new all-time pro record.

December 22 – Hugh "Bones" Taylor named Oiler head coach as Sammy Baugh stays on staff as assistant.

1965

June 5 – Oilers announce they will not play in Harris County Dome Stadium because of "unrealistic lease agreement"; sign five-year lease with Rice University for use of Rice Stadium.

1966

January 13 – K.S. "Bud" Adams, Jr., names Don Klosterman as Oilers' Executive Vice-President and General Manager.

January 29 – Wally Lemm is named Oiler Head Coach by Dan Klosterman. **June 8** – Oilers sign Ernie Ladd; Commissioner awards Willie Frazier and Pete Jaquess to San Diego in compensation.

June 9 – The AFL and NFL announce plans to merge into one league by 1970. Common draft and championship game are scheduled immediately. September 3 – Oilers open regular season play with 45-7 home victory over the Denver Broncos. Denver was held to no first downs, an AFL record.

1967

March 14 - First common draft between AFL and NFL; Oilers take

Michigan State All-America George Webster as their No. 1 choice.

April 2 – Oilers announce they will hold 1967 training camp at Schreiner Institute in Kerrville, Texas. Only third time in history Oilers will have trained outside Houston.

December 17 – Oilers clinch Eastern Division title with 24-17 win over San Diego at Rice Stadium and become first team to go from cellar to division title in one season, a feat accomplished with 15 rookies on the squad.

December 20 – Four Oilers are named to All-AFL team. DE Pat Holmes, CB Miller Farr, G Bob Talamini and rookie LB George Webster named to AFL elite unit.

December 23 – Oiler LB George Webster is unanimous choice as AFL's Defensive Rookie of the Year.

December 31 – Oakland Raiders break open close game in second quarter and defeat Oilers 40-7 in AFL Championship Game. The only Oiler touchdown comes in fourth quarter on pass from Pete Beathard to Charles Frazier.

1968

February 10 – Oiler owner K.S. "Bud" Adams, Jr., announces that the Oilers will move to the Harris County Dome Stadium for the 1968 season. Contract with Rice will be settled.

September 9 – Oilers play their first game in the Astrodome, a 25-21 loss to Kansas City before 45,083 fans, and become the first professional football team to play their home games in a domed stadium.

1969

January 25 – Oiler LB George Webster is one of four AFL players named to Pro Football Writers Association's first combined All-Pro team.

April 15 – Jim Norton, last of the original Houston Oilers, announces his retirement after nine years and Oiler owner K.S. "Bud" Adams, Jr., retires his No. 43 jersey.

December 14 – Oilers need victory over Boston in Astrodome to assure playoff spot as runner-up team in Eastern Division despite 5-6-2 record. Oilers come from behind to take 27-23 triumph.

December 21 – Oilers lose bid for championship in 56-7 loss to Oakland in playoff game. Daryle Lamonica hurls six TD passes for Raiders.

1970

January 15 – Oiler LB George Webster named to Pro Football Hall of Fame's All-Time AFL defensive unit. The three-year Oiler veteran was youngest player named to the team.

June 30 – Oiler veterans join NFL Players Association strike. Owners bar veterans from training camps. Dispute revolved around pension plan.

July 14 – Oilers open training camp at Schreiner Institute in Kerrville, Texas with only rookies reporting.

August 3 – Veterans report to training camp after settlement of NFL-NFLPA pension dispute.

November 1 – Oiler Head Coach Wally Lemm, who led Oilers to AFL title in 1961 and to Eastern Division title in 1967, announces he will retire at the end of 1970 season.

1971

January 21 – Oiler owner K.S. "Bud" Adams, Jr., names Ed Hughes to be the sixth head coach in Oiler history.

January 26 - Oilers trade RB Hoyle Granger, T Terry Stoepel and DE Charles Blossom to New Orleans for DT Dave Rowe and WR Ken Burrough.

January 28 – The Oilers, who pick third behind Boston and New Orleans in the college draft, select QB Dan Pastorini of Santa Clara in the first round and grab QB Lynn Dickey of Kansas State in the third round.

May 5 – Oilers name John W. Breen as general manager, replacing Bob Brodhead. Breen was the first employee hired by Oiler owner K.S. "Bud" Adams, Jr., in 1959 when the American Football League was formed.

December 12 – S Ken Houston ties all-time pro record for touchdowns on interceptions with theft against Buffalo in Oilers' 20-14 victory. Houston tied record of seven set by Erich Barnes and Herb Adderley.

December 19 – Oilers close out season with third straight victory by blasting San Diego 49-33 for highest point production since 1963. S Ken Houston establishes all-time pro record with two touchdowns on interceptions. The five-year veteran intercepted successive John Hadl passes in the third quarter and returned them for touchdowns of 35 and 29 yards to run his

HISTORICAL HIGHLIGHTS

career total to nine. His four returns of interceptions for TDs in one year is also an NFL record.

December 24 – Oiler DE Elvin Bethea and S Ken Houston are named to AFC Pro Bowl squad. It is second straight selection for Houston.

December 30 – Oilers name former Florida State and Rice University coach Bill Peterson as their new head coach.

1972

March 21 - K.S. "Bud" Adams, Jr., spearheads a drive which lands the 1974 Super Bowl game for Houston. The game will be played in Rice Stadium on January 13, 1974.

October 1 - Oilers stun Joe Namath and New York Jets 26-20 in the Astrodome for only victory of 1972 season.

1973

March 2 – Veteran coach and front office executive Sid Gillman accepts position of Executive Vice-President and General Manager of Houston Oilers, replacing John Breen, who retired.

October 16 – Bill Peterson is fired as head coach of Oilers after 48-20 loss to Denver, making Peterson's regular season record in 1 1/2 years 1-18. Sid Gillman assumes dual role of General Manager/Head Coach for the rest of year.

November 5 – Oilers win only game of 1973 season, 31-27, over Baltimore Colts as QB Lynn Dickey completes 22-of-32 passes for 340 yards and three touchdowns.

December 19 – Oiler DE Elvin Bethea named to Pro Bowl team for third straight year.

1974

January 18 – Sid Gillman announces decision to remain as General Manager/Head Coach for at least one more season, ending speculation that a new head coach would be named.

February 8 – Former New Orleans and New York Jets coach Ed Biles joins Oilers as defensive assistant.

March 7 - O.A. "Bum" Phillips, a veteran Texas high school and college coach who was with Sid Gillman at San Diego, is hired by Oilers as defensive coordinator.

August 28 - Oiler T John Matuszak tries to jump his contract and sign with World Football League Houston Texans. Oilers obtain temporary restraining order and present it to Matuszak at Texans' game with New York Stars. Matuszak is put on inactive list until trial.

September 9 – State District Judge Arthur Lesher grants temporary injunction against John Matuszak playing for any other team than Oilers until further court hearings. Matuszak remains on inactive list.

October 22 – Oilers trade John Matuszak and No. 3 draft choice to Kansas City for Curley Culp and draft choice, ending court battle.

BUM PHILLIPS

If ever there was a coach made for a team and a team that embodied their coach, it was the marriage between O.A. "Bum" Phillips and the Houston Oilers. A native of Orange, Texas, Phillips spent the majority of his first 15 years in coaching in the Texas high school ranks before moving up the ladder as a defensive coordinator in the college and pro level. He would join the Oilers as a defensive coordinator in 1974 and was named head coach in 1975, where he would remain through the 1980 season. Known for strolling the sidelines in his cowboy hat and boots, he was the face of the Oilers for six seasons (59-38 record) and saw the birth of the "Luv Ya Blue" era. In 1978, he led the Oilers back to the playoffs for the first time in 11 years with their march to the AFC Championship. The Oilers would again reach the AFC Championship game in 1979 and wild card round in 1980. Phillips was let go by the Oilers following the 1980 season.

LUV YA BLUE!

With Oiler fever in full bloom following the march to the AFC Championship game in the 1978 season, the team looked to tap into the frenzy with a marketing campaign that captured that team spirit. The result was the "Luv Ya Blue!" phrase that would sweep the area and be forever remembered with the 1979 and 1980 seasons. The phrase was trademarked by the team and became as popular as regular Oilers merchandise. The campaign included a song which was written and sung by Mack Hayes, a local musician and was performed before each game at the Astrodome during those seasons.

1975

January 25 – O.A. "Bum" Phillips named Oiler head coach by Sid Gillman, who says he will remain in single role as general manager.

February 14 – Sid Gillman leaves Oilers as general manager by mutual consent with owner "Bud" Adams. Bum Phillips adds title of general manager to head coaching duties.

October 19 – Oilers come from behind to defeat Washington 13-10 in Astrodome for first win ever over NFC team.

November 16 – Oilers get 20-19 win over Miami as Billy Johnson ties all-time pro record for return TDs in one season (4).

December 21 – Oilers close out finest season since 1962 with 21-10 win over Cleveland, giving Bum Phillips a 10-4-0 record in his first year as a head coach. Oilers set a new home attendance record, averaging 48,000 in seven home games.

1976

February 10 – Wade Phillips, son of Head Coach Bum Phillips, named to Oiler coaching staff as LB coach. Phillips had been an assistant at University of Kansas.

April 1 – Oilers lose Fred Hoaglin, Mark Cotney and Jesse O'Neal in NFL expansion draft.

April 2 – Oilers trade QB Lynn Dickey to Green Bay for QB John Hadl, CB Ken Ellis, draft choices and cash.

1977

October 9 – Oilers march into first place in the AFC Central Division after whipping Pittsburgh 27-10 at the Astrodome, but lose Dan Pastorini to an ankle and back injury.

November 13 – Oakland holds off Oilers 34-29 as Houston DE Elvin Bethea suffers a broken arm after playing in 135 consecutive games, a team record.

1978

January 7 – Owner K.S. "Bud" Adams, Jr., announces the appointment of Ladd K. Herzeg as Senior Vice-President and Chief Administrative Officer of the Houston Oilers.

January 24 – Curley Culp, Ken Burrough, Billy Johnson and Robert Brazile play for AFC on Pro Bowl team.

April 24 – Oilers trade three draft picks and TE Jimmie Giles to Tampa Bay for rights to 1978 number one draft selection in order to choose Texas All-America and Heisman Trophy winner Earl Campbell.

October 23 – Houston ends Pittsburgh's seven-game win streak with Monday night victory over the Steelers, 21-17. It marks Houston's first win ever on Monday Night Football.

November 12 – Houston comes from 23-0 deficit to capture 26-23 win over New England Patriots.

November 20 – Earl Campbell rushes for four touchdowns against Miami Dolphins in Oilers' 35-30 victory. Campbell's two Monday night appearances net him 7 of his 13 season TDs.

November 26 – Earl Campbell gains 100 yards rushing vs. Cincinnati before home crowd to tie NFL record for most 100-yard games by a rookie – 7 (ties Franco Harris and Don Woods). Also breaks Oiler single season records for most yards rushing (Hoyle Granger, 1,194 yards in 1967) and most rushing attempts (Charlie Tolar, 224 yards in 1962).

December 10 - Houston captures 17-12 decision over New Orleans Saints

HISTORICAL HIGHLIGHTS

EARL CAMPBELL

Tabbed the "Tyler Rose", Earl Campbell was a Texas high school legend who would go on to the University of Texas and earn the 1977 Heisman Trophy. The Oilers pulled off a draft blockbuster to acquire Campbell, trading four picks and TE Jimmie Giles to acquire the first pick in the 1978 draft from the Tampa Bay Buccaneers. Campbell made an immediate impact as a rookie, gaining 1,450 yards and scoring 13 touchdowns in his initial campaign and earning NFL Rookie of the Year and NFL Offensive Player of the Year honors. In one of the most famous performances in Monday Night Football history, Campbell gained 199 yards and scored four touchdowns on 28 carries against the Miami Dolphins in November of 1978. From 1978 to 1984 Campbell led the Oilers to three playoff appearances, gained 8,547 yards and earned five Pro Bowl invitations. During the 1984 season, Campbell was traded to New Orleans to be reunited with Bum Phillips for a first round draft choice. He was inducted into the Pro Football Hall of Fame in 1991.

to clinch berth in AFC Wild Card game versus Miami.

December 24 – Houston wins first playoff game since 1961 by defeating Miami 17-9 in the Orange Bowl.

December 31 – Oilers continue playoff march with 31-14 win against New England before 61,297 chilled fans in Foxboro, Mass.

1979

January 7 – Houston playoff dreams end as Pittsburgh takes 34-5 victory in AFC Championship Game. Oilers welcomed by 50,000 loyal fans in the Astrodome as radio station KILT sponsors homecoming.

January 30 – Earl Campbell, Elvin Bethea, Robert Brazile and Curley Culp represent Houston in the Pro Bowl in Los Angeles.

August 3 – Oiler T Greg Sampson undergoes brain surgery which signals the end to a promising career.

December 10 – Before national television audience, Houston defeats division nemesis Pittsburgh 20-17, giving Oilers spot in 1979 playoffs.

December 17 – Several Oilers lock up individual titles: Earl Campbell is NFL rushing champion for the second consecutive year; Mike Reinfeldt captures the crown for most interceptions in NFL with 12; Toni Fritsch is the most accurate field goal kicker, connecting on 21-25 attempts; and Jesse Baker leads the AFC in QB sacks with 15 1/2.

December 23 – In first playoff game played in Houston since 1962, Oilers defeat Denver Broncos 13-7. Key offensive players Earl Campbell, Dan Pastorini and Ken Burrough are all injured in the contest.

December 29 – Oilers defeat San Diego 17-14 without injured Earl Campbell, Dan Pastorini and Ken Burrough. Backup QB Gifford Nielsen plays conservative offense as Rob Carpenter, who was injured earlier in the week and was on crutches the night before the game, gains 67 yards rushing in his best effort of the season. The big star of the game is S Vernon Perry, as he intercepts an NFL-record four passes in a playoff game.

1980

January 6 – In a rematch of the 1978 AFC Championship Game, the Steelers win 27-13 in a game that saw a controversial call keep Mike Renfro from scoring what would have been the tying score late in third quarter.

January 7 – In the wee hours of the morning, the Oilers return from Pittsburgh to an excited throng of 70,000 people at the Astrodome.

January 28 – Six Oilers represent Houston in the Pro Bowl: RB Earl Campbell, T Leon Gray, PK Toni Fritsch, LB Robert Brazile, S Mike Reinfeldt and DE Elvin Bethea.

September 15 – Before the largest stadium crowd to ever witness an Oilers' game (80,243), Houston defeats the Browns in Cleveland Stadium 16-7. The game was also televised before a national audience on Monday Night Football.

October 14 - Oilers acquire All-Pro TE Dave Casper from Oakland for undisclosed draft picks.

October 19 – Earl Campbell becomes only the second RB in the history of the Oiler franchise to rush for over 200 yards in a single game when he leads the Oilers to a 21-14 triumph over Tampa Bay with 206 yards. Club rushing record for single game is 216 yards by Billy Cannon (Dec. 10, 1961 vs. New York Titans).

October 26 – Earl Campbell ties NFL record for most consecutive 200-yard games rushing (two) with 202 yards vs. Cincinnati in the Astrodome. Campbell now shares record with O.J. Simpson (Buffalo, 1973, 1976). Oilers defeat Bengals 23-3.

December 4 – Houston's defense shuts out the Pittsburgh Steelers 6-0. Toni Fritsch provides all the points the Oilers need with two field goals. This marked the third evening prime-time win of the season for the Oilers as the game was played in the Astrodome before a sellout crowd and a national television audience. It marked the first shutout registered by the Oilers since a 47-0 win over the Chicago Bears. (November 6, 1977).

December 21 – Oilers clinch third playoff spot in as many years with 20-16 victory over the Minnesota Vikings in the Astrodome. Earl Campbell sets NFL record by rushing for over 200 yards in single game four times in one season. He finishes season with 1,934 yards, second highest total in NFL history behind O.J. Simpson's 2,003 yards in 1973. The Oilers must wait until the final game of the season to see who their playoff opponent will be, as their 11-5 record equals that of division foe Cleveland, but Oilers become Wild Card participant due to tie-breaker procedures.

December 28 – Oilers season comes to an end with disappointing AFC Wild Card loss at the hands of the eventual Super Bowl champion Oakland Raiders. The loss marks the third consecutive year that the Oilers have been eliminated from the playoff picture by the eventual Super Bowl champions (Pittsburgh Steelers in both 1978 and 1979).

December 31 – K.S. "Bud" Adams Jr., relieves Bum Phillips of his duties as Head Coach and General Manager. Ladd K. Herzeg is promoted from post of Senior Vice-President/Chief Administrative Officer to the position of Executive Vice-President and General Manager of the Oilers.

1981

January 3 – announce the selection of Ed Biles as their new head coach. Biles had been Oilers' defensive coordinator since 1975.

February 8 – Dick Nolan, former Head Coach for the New Orleans Saints and the San Francisco 49ers. is named defensive coordinator.

February 15 – Mike Holovak is named as Assistant General Manager by the Oilers.

September 6 – Oilers defeat Rams at season opener at Los Angeles 27-20 as rookie Willie Tullis returns kickoff 95 yards for score in final minute of game. Win gives Ed Biles his first as head coach of NFL club.

1982

January 19 – Former All-Pro S Ken Houston returns to Oilers as defensive assistant assigned to work with the DBs. Houston had been All-Pro performer before being traded to Washington where he retired following 1980 season.

January 31 – Oilers open 2.5 million dollar training facility less than two miles from Astrodome. Owner-President K.S. "Bud" Adams, Jr., provides funds for what is considered one of top facilities in the NFL.

February 3 – Oilers announce new three-year contract with Mutual Broadcasting System for radio rights to Houston's games. KTRH-AM in Houston will serve as flagship station.

March 18 - Oilers announce that head coach Ed Biles has been given a contract extension.

April 28 – Oilers select Penn State G Mike Munchak in first round of NFL draft. It is the first number one choice in the draft that Oilers have had since Earl Campbell was selected in first round in 1978.

May 3 - Computer added to Oilers offices to assist club with player personnel, college scouting, ticket and business operations as well as many other functions within the organization.

September 17 – Oilers acquire QB Archie Manning from New Orleans Saints in one-for-one swap for T Leon Gray.

September 20 - NFL Players Association strike announced.

November 16 – Settlement of 57-day player strike announced by NFL Management Council and NFL Players Association.

1983

January 2 - Oilers fall to Cincinnati Bengals 35-27 to conclude 1982

HISTORICAL HIGHLIGHTS

regular season play in a game that was re-scheduled from November 14 (canceled due to players' strike).

January 25 – Chuck Studley joins Oilers as defensive coordinator after successful stints with San Francisco 49ers (Super Bowl champs following '81 season) and Cincinnati Bengals.

February 1 – Oilers perennial All-Pro DE Elvin Bethea decides not to retire following 1982 season and will return for his 16th year in the NFL, all with the Oilers.

February 2 – Oilers announce promotion of Mike Holovak from Assistant General Manager to VP/Player Personnel.

April 23 – The Oilers announce trade of their second pick in first round to Los Angeles Rams for the third pick overall in draft. Oilers receive Rams' fourth-round choice in 1983 and fourth-round choice in 1984 for moving down one notch in first round.

April 24 – The Oilers announce their second trade in as many days involving Oilers' first-round draft pick. Oilers trade third choice overall in first round to Seattle for ninth choice overall in first round plus Seahawks' second- and third-round picks in 1983 (combining trades of April 24-25, Oilers moved from second position in first round to ninth and acquired Seahawks' second- and third-round choice in 1983 and Rams' fourth round choice in 1983 and 1984, a total of four additional picks).

April 26 – Oilers select T Bruce Matthews from USC in round one of NFL draft with the ninth choice in the round. Also, for first time since 1969, the Oilers had each of their choices through the first nine rounds.

August 4 – In preseason opener, ceremonies honoring Elvin Bethea's 16 years with the club occur at halftime. Bethea's jersey, No. 65, will be retired at the conclusion of the season.

October 10 - Head Coach Ed Biles resigns after two and one-half years as head coach.

October 11 – The Oilers appoint Defensive Coordinator Chuck Studley as interim head coach.

October 20 – Oilers trade QB Archie Manning and TE Dave Casper to Minnesota for second- and fourth-round picks in 1984 draft.

December 18 – Oilers close season with 20-10 loss at Baltimore in what would be the Colts' final game played in Baltimore before moving to Indianapolis.

1984

January 3 - The Oilers name Hugh Campbell as new head coach.

January 30 – Announcement is made that Kay Dalton will remain as offensive coordinator and also that Jerry Glanville will become new defensive coordinator.

February 3 – The Oilers announce that they win the "recruiting war" for free agent QB Warren Moon.

February 10 – Entire organization loses tremendous friend with the passing of radio talk-show host John Breen. Breen was first employee hired by the Oilers in 1959 and served in numerous front office capacities, including General Manager and Director of Player Personnel.

May 1 – Oilers draft Dean Steinkuhler among a total of 14 players during the one-day marathon. Of the 14 players selected, 10 were defensive players.

September 6 – Oilers and City of Houston celebrate 25th season of professional football at "Silver Salute," which is held on the floor of the Astrodome. The black-tie gala consists of dinner, dancing and an auction with all proceeds benefiting the Ronald McDonald House. This date is also proclaimed "Houston Oilers Day" by Mayor Kathryn J. Whitmire.

October 9 – Oilers trade RB Earl Campbell to New Orleans Saints for first round choice in 1985 draft. The Oilers also obtain C Jim Romano from Raiders for Houston's third- and sixth-round picks in 1985.

October 26 – Oilers announce that KODA-FM will be new flagship station for Oilers' radio broadcasts beginning in 1985. The Oilers and KODA-FM sign a multi-year contract.

November 11 – Oilers defeat Chiefs 17-16 in Kansas City after losing opening 10 games of the season, as Hugh Campbell gets first win as NFL head coach.

December 2 – Houston defeats Steelers in overtime thriller 23-20 for third win in four weeks before home crowd. Joe Cooper kicks winning field goal with 5:53 elapsed in extra period. It is the first overtime loss in Steeler history.

December 12 – G Mike Munchak is selected to play in the AFC-NFC Pro Bowl game in Honolulu.

December 17 – Warren Moon completes his first NFL season with 3,338 yards passing, breaking the team record set by George Blanda in 1961 (3,330). Tim Smith's 1,141 yards receiving enabled him to become third player in Oilers' history to post consecutive 1,000-yard receiving seasons after gaining 1,176 in 1983. Bill Groman (1960-61) and Charlie Hennigan (1963-64) were the others.

1985

July 1 – The Oilers sign 1983 Heisman Trophy winner Mike Rozier. Rozier was selected by the Oilers in the first round of the 1984 Supplemental Draft of USFL players.

July 2 - WR Drew Hill is acquired by the Oilers in a trade with the Los Angeles Rams.

August 3 – The Oilers battle the New York Giants in the annual NFL Hall of Fame Game in Canton, Ohio, with the Giants winning 21-20. The game also makes radio history as the first stereo broadcast of an NFL game on KODA-FM.

December 9 – Hugh Campbell is relieved of his duties as head coach. The club names Defensive Coordinator Jerry Glanville as interim head coach for the season's remaining two games.

1986

January 2 – The Oilers release seven assistant coaches from their employment contracts: John Devlin, Joe Faragalli, Gene Gaines, Ken Houston, Bruce Lemmerman, Bob Padilla and Al Roberts.

January 20 – Jerry Glanville signs a five-year contract as Head Coach of the Oilers.

February 2 – G Mike Munchak starts for the AFC in the annual Pro Bowl in Honolulu, Hawaii.

April 29 – The Oilers select Purdue QB Jim Everett with their first selection in the 1986 NFL Draft. The team follows by selecting Louisville WR Ernest Givins in the second round and RB Allen Pinkett of Notre Dame in the third round.

September 18 – The Oilers trade QB Jim Everett, the third player selected in the 1986 draft, to the Los Angeles Rams in exchange for G Kent Hill, DE William Fuller, the Rams' number one draft choices in 1987 and '88 and L.A.'s fifth rounder in 1987.

December 21 – Houston concludes the 1986 season on a positive note, defeating the Buffalo Bills 16-7. WR Drew Hill catches five passes for 114 yards giving him 1,112 yards for the season as he joins rookie Ernest Givins (1,062 yards) to form the 19th tandem in NFL history to each surpass the 1,000-yard receiving mark. In addition, QB Warren Moon throws for 208 yards to finish the year with 3,489 yards and break his own single-season club record. PK Tony Zendejas connects on all three of his field goal attempts and his 22 three-pointers establishes a new Oiler high.

1987

July 1 – The Oilers announce plans to retire the No. 34 jersey of former RB Earl Campbell, the leading rusher in club history. The ceremony is scheduled for August 13.

October 4 – The Oilers win their first "replacement" game in Denver 40-10 as QB Brent Pease throws for 260 yards and a TD and LB Eugene Seale returns an interception 73 yards for a touchdown.

October 25 – With the players' strike over, the Oiler "regulars" return to action with a 37-33 win over the Falcons as RB Mike Rozier rushes for 144 yards while rookie WR Curtis Duncan catches two TD passes including the game-winner.

October 28 – First-round draftee FB Alonzo Highsmith ends his holdout by agreeing to a multi-year contract.

November 3 – The Oilers acquire veteran T Bruce Davis from the Raiders for what later becomes a 1988 second-round draft choice.

November 4 – T/G Bruce Matthews ends his holdout by agreeing to terms with the Oilers.

December 15 – Along with several prominent Houston business leaders, K.S. "Bud" Adams, Jr., holds a press conference to announce that the goal of marketing 75% of the new Columbia Suites by December 15 has been met

December 23 – The Oilers place three players on the AFC Pro Bowl roster, their largest contingent since 1981. Chosen to play in the Honolulu all-star game are S Keith Bostic, G Mike Munchak and RB Mike Rozier.

December 27 – The Oilers clinch their first playoff berth since 1980 as they

HISTORICAL HIGHLIGHTS

defeat the Bengals 21-17 before an SRO crowd at the Astrodome. Rookie FB Alonzo Highsmith scores two TDs and QB Warren Moon throws his 21st scoring pass of the season. That marks the most TD passes by an Oiler since George Blanda tossed 24 in 1963.

1988

January 3 – In an AFC Wild Card Playoff, the Oilers defeat the Seahawks 23-20 in overtime on Tony Zendejas' 42-yard field goal.

January 10 – The Oilers' season ends as the Broncos defeat them 34-10 in an AFC Divisional Playoff before 75,968 fans in Mile High Stadium.

April 21 – The Oilers acquire DE Sean Jones from Raiders along with L.A.'s second-round draft choice. Houston gives up one of its first-round draft picks, a fourth-round selection and changes places with Raiders in the third round.

May 6 – The Oilers announce that they will hold training camp at Southwest Texas State University in San Marcos. SWTSU thus becomes the Oilers' eighth training camp site since the team's inception in 1960.

May 17 - Oilers re-assign Mike Holovak as Assistant to the General Manager.

November 7 – The Oilers appear on Monday Night Football for the first time since 1982 and defeat the Cleveland Browns 24-17.

December 14 – The rosters for the AFC-NFC Pro Bowl are released and feature eight Oilers: DE Ray Childress, WR Drew Hill, G Bruce Matthews, QB Warren Moon, G Mike Munchak and RB Mike Rozier.

December 24 – The Oilers beat the Cleveland Browns 24-23 in an AFC Wild Card Playoff Game as RB Allen Pinkett scores two touchdowns.

1989

January 1 – In an AFC Divisional Playoff Game, the Oilers drop a 17-10 decision to the Bills before 79,532 fans at Rich Stadium in Buffalo.

February 1 – Executive Vice-President/General Manager Ladd K. Herzeg announces his resignation.

February 2 – The Oilers announce the promotion of Mike Holovak to General Manager, replacing Ladd Herzeg. Also, under NFL's new "Plan B" free agency, 21 Oilers are left unprotected while 37 are protected.

February 22 – The Oilers name Kevin Gilbride to the post of Quarterbacks Coach. He joins the club after serving as Offensive Coordinator at East Carolina.

April 1 – The Oilers end up losing 15 players and signing seven under the NFL's first "Plan B" free agency system.

April 7 – The Oilers sign QB Warren Moon to a new long-term contract. **September 24** – Despite a sellout crowd in the first game in the newly-expanded Astrodome, the Oilers lose to the Buffalo Bills, 47-41 in OT.

October 1 – The Oilers defeat the Miami Dolphins 39-7 as QB Warren Moon completes a career-best 82.6% of his passes (19/23). In addition, Houston's defense holds Dolphin QB Dan Marino to his worst game as a starter (11/29, 103 yds.).

October 22 – The Oilers record the ninth shutout in club history and their first in nine years (spanning 132 games) with a 27-0 whitewash of the Pittsburgh Steelers. Pittsburgh manages just 132 total yards, the fewest yards allowed by Houston in 12 seasons.

December 3 – The Oilers win at Pittsburgh 23-16 despite a blizzard and windchill temperatures of -20 degrees. RB Lorenzo White's one-yard run with 21 seconds remaining wins it as the Oilers claim sole possession of first place after the season's 13th game, the latest the team has been in first place in a season since 1967.

December 10 – The Oilers honor their 30th Anniversary "Dream Team" while defeating the T.B. Buccaneers 20-17.

December 20 – G Bruce Matthews, QB Warren Moon and G Mike Munchak are named starters for the February 4 Pro Bowl.

December 23 – In a regular season finale battle for the AFC Central Division title, the Oilers lose to the Cleveland Browns 24-20 on RB Kevin Mack's TD with 39 seconds left. The Oilers fall short after battling back from a 17-0 deficit as QB Warren Moon establishes personal bests for attempts (51), completions (32) and yards (414, most since George Blanda's 418 in 1961). Oilers set all-time single season attendance record with 451,027 fans, eclipsing 411,652 in 1978.

December 31 – In an AFC Wild Card playoff game, the Oilers lose a 26-23 OT decision to the Pittsburgh Steelers as PK Gary Anderson kicks a 50-yard field goal. Houston WR Ernest Givins catches 11 passes for 136 yards and two TDs.

MOON ERA

In February of 1984, the Oilers won a recruiting battle for a fivetime Canadian Football League champion quarterback named Warren Moon and by doing so, changed the future of the franchise. Houston had a leg up on the competition with the hiring of Hugh Campbell, who coached Moon for five seasons in Canada, just a month earlier. Moon would play 10 seasons for the Oilers and lead them to the playoffs in each of his final seven seasons (1987-93) with the team and earn six Pro Bowl invitations. Moon established many of the franchise's passing records, including career passing yards (33,685), career touchdowns (196), single season passing yards (4,690 in 1991), passing yards in a game (527 at KC in 1990) and career 300-yard passing games (38). His quick release, decision-making and mobility made him a perfect fit for the Oilers high-octane passing offense. Moon's reign at quarterback for the Oilers came to end with the advent of the salary cap prior to the 1994 season. Most of the Oilers' high-priced talent was released or traded away to comply with the new NFL structure, including Moon, who was traded to Minnesota in April 1994. In 2006, Moon became the first African-American quarterback to be inducted into the Pro Football Hall of Fame.

1990

January 6 – Jerry Glanville leaves his position as Oilers' head coach by "mutual agreement."

January 9 – Jack Pardee signs a five-year contract to become the 14th head coach in Houston Oiler history. Pardee joins the Oilers after enjoying a successful three seasons as the head coach at the University of Houston. January 30 – The Oilers extend the contract of Executive Vice President/ General Manager Mike Holovak. In addition, the team names former LBs Coach Floyd Reese to the newly-created position of Assistant General Manager and promotes Quarterbacks Coach Kevin Gilbride to Offensive Coordinator. Also, the team announces the signing of a multi-year contract that allows KTRH-AM/KLOL-FM to broadcast all Oiler football games beginning in 1990.

September 23 – The Oilers win their 1990 home opener 24-10 over the Indianapolis Colts as QB Warren Moon becomes the all-time leading passer in club history. Moon throws for 308 yards (plus three TDs) to surpass George Blanda's team record of 19,149 yards. The record fell on a third quarter seven-yard pass to WR Haywood Jeffires. WR Drew Hill catches ten passes for 123 yards to help key the victory.

October 14 – QB Warren Moon passes for 369 yards and a career-best five TDs as the Oilers hammer the Cincinnati Bengals 48-17. Moon thus becomes the first player in pro football history to throw for over 20,000 yards in two different leagues (21,228 in Canadian Football League).

December 9 – The Oilers shatter several team records while drubbing Cleveland 58-14. Included among the records set are most points in a game, in a quarter (31) and in a half (45). RB Lorenzo White ties a club mark with four rushing touchdowns, the first time that has been accomplished in the NFL in two years.

December 16 – The Oilers win a key road game, beating Kansas City 27-10 at Arrowhead Stadium. QB Warren Moon again supplies the big news, completing 27-of-45 passes for 527 yards. That represents the second-best single-game passing performance in NFL history. The record belongs to the Rams' Norm Van Brocklin, who threw for 554 yards against the New York Yanks on September 28, 1951. Moon had an opportunity to break the record but declined to do so based on the Oilers' comfortable lead. Almost overshadowed by Moon's effort was WR Haywood Jeffires catching nine balls for 245 yards (including an 87-yard TD), which marked the second best receiving day in Oiler history. Charles Hennigan had 272 receiving yards versus the Patriots on October 13, 1961.

December 19 – Six Oilers are named to the AFC squad for the Feb. 3 Pro Bowl. The six include starters G Bruce Matthews, QB Warren Moon and G Mike Munchak, plus reserves DT Ray Childress, WR Ernest Givins and WR Drew Hill.

HISTORICAL HIGHLIGHTS

RUN 'N SHOOT

Born in the 1970's under the offensive master "Mouse" Davis, the "Run 'N Shoot" offense and its concepts started to enter the NFL in the late 1980's. The Houston Oilers were one of the first teams to run the pass oriented offense that featured one running back and four wide receivers. The Oilers hired June Jones, a Mouse Davis disciple, in 1987 as quarterback coach and he integrated some of the "Run 'N Shoot" concepts into offense. Jones left following the 1988 season to join Wayne Fontes in Detroit. Kevin Gilbride, who also had worked with Davis, took over in 1989 and continued to mold the offense. With Jack Pardee's arrival as head coach in 1990, the Oilers offense became a full-time "Run 'N Shoot" offense, where in previous years it was only used in passing situations. During a three-year stretch (1990-92), the Oilers ranked first in the NFL in passing yards (avg. 4,485 passing yards per season) and second in total yards (avg. 5,954 yards per season). They set a then-franchise record for points scored in 1990 with 405. Warren Moon drove the offense and under his leadership the offense took flight and his receiving corps of Drew Hill, Haywood Jeffires, Ernest Givens and Curtis Duncan totaled unbelievable numbers as they tortured NFL defenses. Head coach Jack Pardee was relieved of his duties 10 games into the 1994 season and with that came the death of the "Run 'N Shoot" offense. New head coach Jeff Fisher moved the offense back to a conventional approach in 1995.

December 30 – Led by backup QB Cody Carlson, who played for the injured Warren Moon (dislocated thumb), the Oilers earn a Wild Card playoff berth by defeating the Pittsburgh Steelers 34-14 in the Astrodome. Carlson completes 22 of 29 passes for 247 yards and three TDs. With the victory, the Oilers end up in a three-way tie for first place with Cincinnati and Pittsburgh in the AFC Central.

1991

January 6 – The Oilers' 1990 season comes to a close as they are eliminated from the playoffs by the Cincinnati Bengals. Houston loses at Riverfront Stadium 41-14 in an AFC Wild Card game.

January 26 – It is announced that Earl Campbell has been voted into the Pro Football Hall of Fame. The announcement is made in Tampa, Florida. Campbell is to be enshrined on July 27.

May 17 – The Oilers and the City of San Antonio formally sign six-year contract which will allow the Oilers to hold training camp there. Trinity University is chosen as the host school.

September 16 – In a pre-game ceremony, Earl Campbell receives his Hall of Fame ring from Hall Executive Director Pete Elliott. In the game that follows, the Oilers defeat Kansas City 17-7 to signal the first 3-0 start in franchise history.

October 13 – In a 23-20 victory over the Jets at Giants Stadium, WR Haywood Jeffires ties Charlie Hennigan's 30-year-old team record for receptions in a game with 13 (186 yards). QB Warren Moon completes 35-of-50 passes for 423 yards, which is the fifth-best total in team annals. Also, WR Drew Hill surpasses Hennigan's 410 catches to become the all-time leading receiver in Oiler history.

November 3 – Despite a 16-13 OT loss at Washington, WR Drew Hill moves past WR Ken Burrough's 6,907 receiving yards to become the Oilers' all-time leader in that category.

November 10 – QB Warren Moon establishes career highs for completions (41) and attempts (56) as he throws for 432 yards, which is fourth best in team history, in Oilers' 26-23 OT victory over Dallas. Moon also passes Fran Tarkenton's 47,003 yards and moves into second place behind Ron Lancaster on all-time professional passing yards chart.

December 8 – The Oilers defeat the Steelers 31-6 in the Astrodome as Houston captures its first-ever undisputed AFC Central Division championship. QB Warren Moon throws for 254 yards and becomes just the third QB in NFL history (Miami's Dan Marino, San Diego's Dan Fouts) to have back-to-back 4,000-yard seasons.

December 15 - QB Warren Moon surpasses Dan Marino's NFL record

(378 in 1986) for completions in a season as the Oilers beat the Browns 17-14.

December 18 – Eight Oilers (tied NFL-best), including a league-high six starters are named to the AFC team for the February 2 Pro Bowl. The six starters include CB Cris Dishman, DE William Fuller, WR Haywood Jeffires, C Bruce Matthews, G Mike Munchak and LB Al Smith. DT Ray Childress and QB Warren Moon are also named to the squad although Childress was eventually unable to play because of a back/rib injury.

December 21 – WR Haywood Jeffires becomes just the fifth player in NFL history to record 100 receptions in a single season despite the Oilers' 24-20 road loss to the Giants. Coupled with Drew Hill's 90 catches, that pair's 190 represents the most receptions by two teammates in one season in league annals. In addition, QB Warren Moon eclipses Dan Marino's NFL record (623 in 1986) for attempts in a season. DE William Fuller registers his 15th sack of the season and thus becomes the first Oiler ever to lead the conference in that category.

December 29 – The Oilers defeat the New York Jets 17-10 in an AFC Wild Card playoff game before 61,485 fans in the Astrodome. S Bubba McDowell intercepts two key passes inside the Oiler five-yard line to preserve the win.

1992

January 4 – After leading for most of the game, the Oilers end up losing a 26-24 decision to the Denver Broncos in an AFC Divisional Playoff game in front of 75,301 fans at Mile High Stadium. PK David Treadwell's 28-yard field goal with 16 seconds left in the game proves to be the deciding points. The loss mars a great performance by Oiler QB Warren Moon, who completes 75% of his passes (27 of 36) for 325 yards and three touchdowns.

March 6 – The Oilers name Steve Underwood as General Counsel. Underwood joins the Oilers from the Houston firm of Caldwell and Hurst where he has handled most of the team's legal work since 1977.

August 1 – The Oilers defeat the Dallas Cowboys 34-23 in the American Bowl in Tokyo, Japan, which marks Houston's first game outside of the United States.

August 31 – The Oilers and QB Warren Moon reach agreement on a new multi-year contract that includes a settlement of a controversial escalator clause.

September 29 – The Oilers sign free agent WR Webster Slaughter to a two-year contract. Slaughter had been one of four players who were declared free agents by a Minneapolis judge on September 24.

October 11 – In a 38-24 win at Cincinnati, QB Warren Moon ties a personal best with five TD passes to eclipse George Blanda's team record for career touchdown passes (165, Moon now has 169). Also, WR Haywood Jeffires catches three TD passes to tie the franchise record, and RB Lorenzo White rushes for a career-best 149 yards.

October 18 – QB Warren Moon becomes the leading passer in professional football history by surpassing Ron Lancaster's 50,535 yards (in 19 years). After the Oilers' heartbreaking 27-21 loss at Denver, Moon now has 50,589 yards. Moon's total, accumulated in less than 15 seasons, includes 21,228 yards in the CFL and 29,361 yards in the NFL.

November 15 – In Houston's 17-13 win at Minnesota, QB Warren Moon suffers a fractured upper left arm on a fourth quarter hit by Viking S Vencie Glenn and misses the next five games. Despite the injury, Moon becomes just the 14th NFL QB to surpass 30,000 passing yards as he accomplishes that faster (125 games) than any player in league history except for Miami's Dan Marino (114 games).

November 26 – Subbing for the injured Warren Moon, QB Cody Carlson throws for a career-high 338 yards as the Oilers defeat the Lions 24-21 on Thanksgiving Day in Detroit.

December 11 – After being diagnosed with kidney cancer, Offensive Coordinator Kevin Gilbride undergoes surgery for the removal of his cancerous kidney. He misses two games as Receivers Coach Chris Palmer and injured QB Warren Moon help to handle Gilbride's game day responsibilities.

December 23 – An NFL-best nine Oilers earn Pro Bowl honors with four players designated as starters for the February 7 game. The starters include WR Haywood Jeffires, C Bruce Matthews, G Mike Munchak and LB Al Smith. The Houston reserves feature DT Ray Childress, WR Curtis Duncan, WR Ernest Givins, QB Warren Moon and RB Lorenzo White. The inclusion of Jeffires, Givins and Duncan represents the first time ever that

HISTORICAL HIGHLIGHTS

three receivers from the same team have been designated as Pro Bowlers. **December 20** – Shortly after their exciting, come-from-behind 17-14 win at Cleveland, the Oilers learn that they have clinched a playoff berth for the sixth straight season. That represents the longest current post-season streak in the NFL.

December 27 – As Houston routs Buffalo 27-3 in the regular season finale, WR Haywood Jeffires catches six passes to finish with 90 receptions. He thus leads the AFC in that category for the third straight season, becoming only the second player since the 1970 AFL-NFL merger to accomplish that feat.

1993

January 3 – The Oilers lose a 41-38 OT decision at Buffalo in an AFC Wild Card playoff game. QB Warren Moon completes 36 of 50 passes for 371 yards and four first-half touchdowns.

January 29 - The Oilers name Buddy Ryan as the team's defensive coordinator.

July 2 – NFL Commissioner Paul Tagliabue rules in a dispute between the Oilers and Washington. Tagliabue completes a trade which sends Washington LB Wilber Marshall to Houston in exchange for the Oilers' thirdround draft choice in 1994 and their fifth-round selection in 1995.

November 21 – RB Gary Brown explodes for 194 rushing yards to lead Houston to its fifth consecutive win, a 27-20 victory at Cleveland. Brown's rushing total is the highest by any AFC back in three years and the most by an Oiler in 13 years. His back-to-back running sum of 360 yards is also the team's best in 13 seasons. Brown becomes the first NFL back in ten years to gain over 100 yards in his first two career starts.

November 28 – In the Oilers' 23-3 Astrodome victory over the Steelers, WR Ernest Givins passes Drew Hill's 480 catches to become Houston's all-time leading receiver.

December 5 – As Houston captures its seventh straight win with a 33-17 home decision over Atlanta, the Oilers' defense forces seven turnovers (including a team record-tying six interceptions) for its highest such total in 16 years.

December 14 – Oilers DT Jeff Alm commits suicide following the death of his best friend in a traffic accident. The Oilers hold a memorial service for their teammate the following day.

December 19 – The Oilers clinch their second outright AFC Central Division championship with a 26-17 win over the Steelers at Three Rivers Stadium. Houston thus cements a playoff berth for the seventh consecutive season, the longest current streak in the NFL. The Oilers also become just the second team since the 1970 AFL-NFL merger to go undefeated within the AFC's Central Division (also 1975 Steelers). Against Pittsburgh, PK Al Del Greco surpasses the team record of 115 points in a single season. **December 28** – G Mike Munchak establishes an Oiler record by being named to the Pro Bowl for the ninth time (Elvin Bethea had eight appearances).

1994

January 2 – The Oilers close the regular season with their club record 11th consecutive win, a 24-0 shutout of the Jets in the Astrodome. The winning streak is the longest in the NFL in nine years as the Oilers become just the fifth team in league history to close a season with 11 straight victories. The Oilers also set a franchise record with 12 wins for the season and go undefeated in both November and December for just the third time ever. Amazingly, RB Gary Brown finished with 1,002 yards in just eight starts.

January 27 – The Oilers promote Assistant General Manager Floyd Reese to the position of Executive Vice-President/General Manager. Reese succeeds Mike Holovak, who assumes the title of Vice-President/Player Personnel and Scouting.

February 9 – Houston names Jeff Fisher as its new Defensive Coordinator, replacing Buddy Ryan, who left the Oilers to become General Manager/Head Coach of the Arizona Cardinals.

April 13 – The Minnesota Vikings announce that they have reached an agreement to acquire QB Warren Moon from the Oilers in exchange for draft choices.

August 15 – The Oilers defeat the Dallas Cowboys 6-0 before 112,376 fans at Azteca Stadium in Mexico City. The in-house attendance is the largest ever for an NFL game.

September 4 – WR Ernest Givins becomes Oilers' all-time receiving yardage leader, surpassing Drew Hill's mark of 7,477. Givins would end the

season with 7,935 yards on 542 career receptions.

November 6 – G Mike Munchak, who announced his retirement on July 21, 1994 to join the Oilers under the title of Assistant to Football Operations, is honored by Oiler Owner/President K.S. "Bud" Adams, Jr., by having his No. 63 jersey retired at halftime ceremonies of Oilers-Steelers game.

November 14 – After a 1-9 start, Head Coach Jack Pardee and Assistant Head Coach/Offense Kevin Gilbride are relieved of their duties. Jeff Fisher is elevated to title of Head Coach/Defensive Coordinator.

December 24 – Houston closes out season with 24-10 victory over the N.Y. Jets for Fisher's first win as a head coach.

1995

January 5 – Oilers announce that Jeff Fisher will remain as head coach, officially becoming the 15th head coach in franchise history.

January 17 – As his first hire, Fisher brings in Jerry Rhome under the title of Offensive Coordinator.

March 3 – The Oilers jump into the free-agent pool and sign the NFL's all-time leading kickoff returner, Mel Gray. Gray joins the Oilers after successful stints with the Detroit Lions and New Orleans Saints.

March 7 – The team announces five-year contract with KHTV/Channel 39 to broadcast Oilers' preseason games. The pact reunites the team and KHTV, which carried Oilers preseason action in '89.

March 23 – Houston lures in one of the most coveted unrestricted free agents by signing C Mark Stepnoski from the Dallas Cowboys.

March 28 - The Oilers sign veteran QB Chris Chandler from the Rams.

April 22 – With the third overall choice in the draft, Houston selects Alcorn State QB Steve McNair.

July 25 - QB Steve McNair signs contract at press conference held at Oilers' training camp.

August 11 – Tennessee newspaper reports that Nashville Mayor Phil Bredesen is meeting with Oiler officials. Nashville is willing to build new stadium if it will attract a professional team. K.S. "Bud" Adams, Jr. and Bredesen execute an agreement that gives the City of Nashville a 70-day exclusive negotiating period with the Houston Oilers to build a stadium and relocate the team.

August 19 – Oilers-Chargers preseason game is canceled by NFL after field is deemed unplayable for safety reasons.

September 3 – The Oilers travel to Jacksonville and defeat the Jaguars 10-3 in the expansion team's inaugural game.

September 24 – QB Chris Chandler connects on 23 of 26 passes for 352 yards and four touchdowns, leading Oilers to a 38-28 win over the Bengals at Riverfront Stadium. Chandler's 88.46 completion percentage misses the NFL record by one completion. Chandler, who hooked up with rookie WR Chris Sanders on touchdown passes of 58 and 46 yards, is named AFC Offensive Player of the Week.

November 2 – Oilers' long-time equipment assistant Bill "Mojo" Lackey passes away after a massive stroke.

November 5 – Oilers win 37-10 over Browns and dedicate game to "Mojo" and his family. The win marks the Oilers' largest margin of victory at Cleveland since a 40-10 decision on Oct. 12, 1975.

November 12 – K.S. "Bud" Adams, Jr. and the Oilers announce the establishment of the Bill "Mojo" Lackey Memorial Award, which would be given to the player, coach or front office staff member that best exemplifies the qualities of the former equipment assistant. A \$10,000 check is given to the winner to be awarded to charity in his or her name.

November 16 – K.S. "Bud" Adams, Jr. and Nashville Mayor Phil Bredesen sign a relocation agreement to move the Oilers to Tennessee.

December 14 – G Bruce Matthews, S Blaine Bishop, CB Darryll Lewis and C Mark Stepnoski are selected to the Pro Bowl. Matthews sets the Oiler mark for consecutive selections with his eighth consecutive Pro Bowl honor.

December 17 – Paul "Hoss" Noska, equipment assistant, is honored with the first Bill "Mojo" Lackey Memorial Award.

1996

March 26 - Oilers sign veteran WR Willie Davis from the Kansas City Chiefs.

April 20 – After trading down in the first round (from 9th to 17th) to acquire extra picks from Oakland, General Manager Floyd Reese and Head Coach

HISTORICAL HIGHLIGHTS

McNAIR AND GEORGE

First round draft picks in consecutive years, QB Steve McNair (drafted in 1995) and RB Eddie George (drafted in 1996) became the centerpieces of a team that advanced to the playoffs in four of five years (1999, 2000, 2002, 2003). From 1997, McNair's first season as a starter, until Eddie George's final season as a Titan in 2003, the two combined to pull the franchise to new heights, including the team's first Super Bowl appearance (XXXIV).

The duo started in the same backfield 107 times during their seven seasons together and posted a 67-40 record (.626 winning percentage) in those games, and 5-4 in postseason. The 2003 season would be memorable for both as McNair was named Co-MVP of the NFL, becoming only the franchise's second player to garner the honor (Campbell in 1979) and George became the franchise's all-time leading rusher, passing Earl Campbell and becoming only the 17th running back to reach 10,000 career rushing yards.

Each player personified toughness with legendary stories told of McNair returning from injuries to lead his team to victory and George never missing a start in his eight year franchise career - 128 games - which represented the most consecutive starts in NFL history for a running back to start a career.

On June 12, 2019, Titans controlling owner Amy Adams Strunk announced that McNair's No. 9 jersey and George's No. 27 jersey would be retired by the club.

Jeff Fisher execute a trade with the Seattle Seahawks to move back up to the 14th spot in the 1996 draft to select Heisman Trophy winner Eddie George from Ohio State. Sent to the Seahawks in the trade was DT Glenn Montgomery.

April 30 – The National Football League approves the team's relocation to Nashville in a special owners' meeting held in Atlanta, Ga.

May 3 – Adding more weapons to the offense, the Oilers agree to terms with RB Ronnie Harmon from the San Diego Chargers.

May 7 – Voters of Davidson County in Nashville, Tenn., overwhelmingly approve a referendum held to decide on the use of public funding for a new downtown stadium.

October 20 – With a 22-yard field goal, K Al Del Greco sets the club record for most career field goals, surpassing K Tony Zendejas (117).

October 27 – Del Greco kicks the longest field goal in team history with a 56-yarder at the end of the first half versus the 49ers.

November 17 – In a clash with the Miami Dolphins, G Bruce Matthews becomes the Oilers' all-time leader in games played with his 211th contest, breaking Elvin Bethea's mark of 210. Matthews would go on to also set the team marks for most consecutive games played and started.

December 12 – G Bruce Matthews, S Blaine Bishop, C Mark Stepnoski and ST player John Henry Mills are selected to the Pro Bowl. Matthews extends the Oiler mark for consecutive selections (9) and ties G Mike Munchak for most overall selections (9).

December 15 – Oilers play their final game in Houston with a 21-13 loss to the Cincinnati Bengals in the Astrodome.

December 22 – RB Eddie George finishes the 1996 season with 1,368 yards rushing en route to Rookie of the Year accolades. In addition, George's ground totals were only 82 yards shy of RB Earl Campbell's rookie record of 1,450. On this day, George would also help the Oilers to a 24-21 win over the Baltimore Ravens for a franchise-best 6-2 road record.

1997

January 1 – The team promotes linebackers coach Gregg Williams to defensive coordinator.

January 3 – After relieving Jerry Rhome of his duties, the Oilers make wide receivers coach Les Steckel the team's offensive coordinator/quarterbacks

coach.

February 24 – Oilers trade QB Chris Chandler to the Atlanta Falcons for two 1997 draft choices (4th and 6th).

May 3 – City of Nashville holds ground-breaking ceremonies for the team's downtown stadium.

May 8 – After formulating an agreement earlier with Harris County (Houston), K.S. "Bud" Adams, Jr. and Astrodome USA owner Drayton McLane, Jr. reach a settlement for the final year of Oilers' lease at the Astrodome. Under appointed mediator Alice Oliver Parrott, the two sides clear the biggest step in the team's ability to play games in Tennessee for the 1997 season.

June 5 – Oilers reach agreement with Memphis Sports Authority, clearing the way for the team to play its games in the Liberty Bowl.

June 12 – Oilers hold press conference in Nashville to formally announce the club's intention to play the 1997 season in Tennessee, and introduce an inaugural patch and logo which merges the Oilers traditional "Oil derrick" with the Tennessee state flag.

July 18 – Oilers players report to Tennessee State University for their first training camp in the state of Tennessee. Also, Oilers sign DE Kenny Holmes, 1997 first-round selection, to a four-year contract.

July 19 - Oilers sign GM Floyd Reese to a four-year extension running through 2001 season.

August 2 – Oilers play first preseason game of 1997 season at Liberty Bowl in Memphis, falling to the New Orleans Saints 21-12.

August 9 – Oilers play their first ever game at Vanderbilt Stadium, an 18-12 preseason loss to Washington.

August 15 – Oilers move into their temporary training facility in Bellevue.

August 23 – Oilers promote Don MacLachlan to Executive Vice President of Marketing, Broadcasting, and Ticketing.

August 27 - Oilers sign free agent SS Blaine Bishop.

August 31 – Oilers open their inaugural season in the state of Tennessee with a 24-21 overtime win over the Oakland Raiders at Liberty Bowl. RB Eddie George ties Billy Cannon's franchise record for rushing yards in a game with 216 yards on 35 carries. With the game-winning field goal in overtime, K Al Del Greco becomes the Oilers all-time points leader, surpassing George Blanda's total of 596 points.

October 27 - In their first-ever trip to Arizona, the Oilers defeat the Cardinals 41-14.

November 27 – Oilers defeat Dallas 27-14 on Thanksgiving Day in front of a national-television audience. It marked the first regular season game in Texas for the Oilers since their move to Tennessee.

December 11 – G Bruce Matthews, RB Eddie George, and SS Blaine Bishop are selected to the Pro Bowl. Matthews extends the mark for consecutive selections (10) and surpasses G Mike Munchak for most overall selections (9).

December 14 – Oilers fall to the Baltimore Ravens 21-19 in the final game at Baltimore's Memorial Stadium. It marked the second time the Oilers closed the stadium, because on Dec. 18, 1983, the Oilers played at the Baltimore Colts in what would be their final game in Baltimore.

December 21 – Oilers close their inaugural season in Tennessee with an 8-8 record after a 16-6 win over Pittsburgh in Memphis.

1998

February 14 – Oilers agree to terms with free agent WR Yancey Thigpen from Pittsburgh.

February 19 – Oilers agree to terms with free agent P/K Craig Hentrich from Green Bay.

February 24 – Oilers reach agreement with Shelby County Sports Authority and Memphis Park Commission to be released from the final year of their lease at the Liberty Bowl.

March 4 – Oilers and Vanderbilt University reach tentative agreement for the Oilers to play at Vanderbilt Stadium for the 1998 season.

March 11 - Oilers agree to terms with free agent TE Jackie Harris from Tampa Bay.

April 16 – A tornado rips through Nashville, damaging three cranes and 10 portable trailers at the Oilers East Bank Stadium construction site.

April 18 - In the franchise's first draft as the Tennessee Oilers, the club selects WR Kevin Dyson from Utah with its first-round selection (16th

HISTORICAL HIGHLIGHTS

HOUSTON OILERS TO TENNESSEE TITANS

After trying unsuccessfully for many years to construct a deal with the city of Houston for a new football or multi-use stadium, Oilers owner K.S. "Bud" Adams, Jr. decided that moving his franchise to another city might be the only solution left to keep the team financially competitive. In the spring of 1995, research was completed and several cities were identified as desirable for relocation and at the top of the list was Nashville, Tenn.


In the summer of 1995, Adams contacted Nashville's mayor, Phil Bredesen, to see if the city would be interested in having the team relocate to the region. A 70-day exclusive negotiating period was agreed to and in November the two had signed a relocation agreement that would bring the Oilers to Nashville. In April of 1996, the NFL approved the team's relocation and on May 7th, the voters of Davidson County approved a referendum on using public funding for the new downtown stadium.

Dec. 15, 1996 would mark the Oilers final home game at the Astrodome in Houston – a 21-13 loss to Cincinnati in front of 15, 131 fans. In May of 1997, the team reached a settlement with the Astrodome that let them escape the final year of the contract and allowing the team to play the 1997 season in Tennessee.

With the new stadium in Nashville still two years from completion, the team decided to play at Memphis' Liberty Bowl until the stadium was complete. The Tennessee Oilers opened their inaugural season in the state of Tennessee with a 24-21 overtime win over the Oakland Raiders at the Liberty Bowl in front only 30,000 fans.

The Oilers struggled with low attendance throughout the 1997 season and by March of 1998, the Oilers reached an agreement to play the 1998 season at Vanderbilt Stadium in Nashville. Crowds at Vanderbilt Stadium were an improvement from the previous year, but the team could only muster a 3-5 home mark. During the 1998 season, Adams announced the Oilers name would be retired and the team would be renamed the Titans as they entered their new stadium for the 1999 season.

In April of 1999, the team unveiled their new Titans uniforms and in August the team played its first game at Nissan Stadium (named Adelphia Coliseum at the time. The 1999 season ended with the franchise's first Super Bowl berth in the team's 40-year history. A total of 20 players endured the entire odyssey of playing in Houston in 1996, Memphis in 1997, Vanderbilt in 1998 and LP Field in 1999.



Bud Adams presents Nashville Mayor Phil Bredesen with an official team jersey.

overall) in the NFL Draft.

April 23 – Oilers finalize deal to play at Vanderbilt Stadium for the 1998 season.

May 15 – Oilers finalize deal to acquire land in MetroCenter for a permanent practice facility to be finished in the summer of 1999.

May 28 – Oilers reach agreement with Tennessee State University to hold the Oilers 1998 Training Camp on TSU's campus. It marks the first time in club history that the Oilers have had consecutive training camps outside the state of Texas.

July 29 – Owner K.S. "Bud" Adams, Jr., listens to the Tennesssee fans and announces that he will change the name of the team. An advisory council is later formed to research names and a "Guess the Name" contest is introduced to fans to gain additional feedback.

Oct. 18 - Oilers win first home game in Nashville, a 44-14 victory over Cincinnati.

Oct. 29 – Former Oiler and nine-time Pro Bowl Guard Mike Munchak is announced among 76 nominees for the Pro Football Hall of Fame.

Sept. 12 – Oilers play first regular season home game in Nashville vs. San Diego Chargers.

Nov. 4 - First Oilers coach, Lou Rymkus, passes away at 78.

Nov. 14 – Oilers owner K.S. "Bud" Adams, Jr., announces that the Oilers will become the "Tennessee Titans" beginning in 1999. "We wanted a new nickname to reflect strength, leadership and other heroic qualities," Adams said.

Dec. 22 – Oilers owner K.S. "Bud" Adams, Jr., unveils new Tennessee Titans logo and colors, featuring the fire of the Titans and exemplifying power, strength, knowledge and excellence. "I feel we have developed a logo that fans throughout the state of Tennessee and around the country will embrace for years to come," Adams said.

Dec. 26 - Oilers era comes to end against Minnesota Vikings.

1999

January 1 – G Bruce Matthews and P Craig Hentrich earn All-Pro honors. **February 8 –** G Bruce Matthews, P Craig Hentrich, RB Eddie George & TE Frank Wycheck represent AFC in Pro Bowl.

February 26 - Steve Walters (WR's) and Jim Washburn (DL) added to coaching staff.

April 13 – Titans unveil new uniforms and helmets before packed crowd at the new stadium.

April 17 – Titans make Florida DE Jevon Kearse their first selection in the 1999 NFL Draft.

May 3 – Veteran players tour stadium and practice facilty. Mr. Adams presents pair of tickets to each stadium worker in appreciation of their hard work

May 3 – George Henshaw promoted to Assistant Head Coach/Running game. Jim Schwartz added to staff as Defensive Assistant/Quality Control Coach.

May 8 - Final auditions determine first ever Titans cheerleading squad.

May 13 - 11-time Pro Bowl offensive lineman Bruce Matthews re-signs with team.

May 14 - Stadium lights turned on for 100-hour test.

May 17 - Titans announce that 1999 training camp will be held at Baptist



Eddie George, Frank Wycheck, Craig Hentrich and Blaine Bishop model the Titans' new uniforms in 1999.

HISTORICAL HIGHLIGHTS

HOME SWEET HOME

The newly-named Tennessee Titans opened their new stadium, Adelphia Coliseum (eventually to be named Nissan Stadium) with the regular season opener on Sept. 12, 1999 against the Cincinnati Bengals. The back and forth game would end with the Titans hanging on for a 36-35 win. The win would start a historic streak of 12 consecutive wins to open the new stadium. The 12 consecutive wins were the most in the modern era for a new stadium (Texas Stadium, 9 wins in 1971) and one short of the all-time record by the Buffalo Americans in 1920. The Titans first loss in their new home would come against the Baltimore Ravens on Nov. 12, 2000. The winning streak actually began in the spring of 1998, when a devastating tornado ripped through Nashville, but only gave a glancing blow to the under construction stadium and sparing it from destruction.

Sports Park in Bellevue.

May 18 - Stadium sod is laid down.

July 8 - Adelphia Coliseum name and logo are unveiled at a downtown ceremony.

July 23 - Titans name former Minnesota Senior Vice President Jeff Diamond President and Chief Operating Officer, and agree to terms with former Pittsburgh Pro Bowl guarterback Neil O'Donnell.

July 27 - The Titans sign their first-round draft selection, Florida DE Jevon Kearse, to a multi-year contract.

August 15 - The Tennessee franchise plays its first preseason game under the name Titans, a 22-20 loss at Kansas City. The game is the first in franchise history played in a uniform other than the Oilers.

August 27 - Titans defeat Atlanta, 17-3, in the first preseason game at Adelphia

September 2 - Owner K.S. "Bud" Adams, Jr. and his wife, Nancy, announce the creation of the Tennessee Titans Foundation, an organization established to serve the charitable interests of the state of Tennessee by providing financial Faith Hill sings at inaugural game support and other resources to non-profit of the new stadium. organizations, enriching and strengthening



communities throughout the state. Adams donates \$500,000 to start the foundation.

September 5 - Cornerback Darryll Lewis, the team leader in interceptions in each of the past five seasons, is released.

September 12 - Al Del Greco kicks a 33-yard field goal to lift the Titans to a 36-35 win over Cincinnati in the first regular season game and victory at Adelphia Coliseum. The win, in front of 65,272 fans, is the team's first as the Titans, and quarterback Steve McNair passes for a career-high 341 vards in the victory.

September 26 - The team wins its first road contest as the Titans, a 20-19 victory at Jacksonville sealed by a Samari Rolle interception in the end zone with under a minute remaining.

October 31 - Steve McNair returns after missing five games because of a back injury to lead the Titans to defeat the previously-unbeaten St. Louis Rams, 24-21 at Adelphia Coliseum. McNair is named Miller Lite NFL Player of the Week for his performance in the victory.

December 19 - Tennessee clinches the franchise's first playoff berth since 1993 with a 30-17 win over Atlanta at Adelphia Coliseum.

December 22 - G Bruce Matthews, RB Eddie George, DE Jevon Kearse and TE Frank Wycheck are named to the AFC team for the Pro Bowl. Matthews extends his franchise records for consecutive and overall selections (12), and Kearse becomes the first rookie defensive end selected to the Pro Bowl in AFC history and the first in the NFL since 1978. December 26 – Tennessee defeats Jacksonville for the fourth consecutive time, a 41-14 victory in which Steve McNair throws five touchdown passes. McNair earns his first AFC Offensive Player of the Week and his second Miller Lite NFL Player of the Week honor this season for his efforts. The win completes the first unbeaten home regular season in club history.

2000

January 8 - In a play known as the "Music City Miracle," Kevin Dyson returns a Frank Wycheck lateral on a kickoff return 75 yards for a touchdown, lifting the Titans to a 22-16 victory in the AFC Wild Card playoff game over the Buffalo Bills. The improbable play, which occurred with just 16 seconds remaining in the game, gives the franchise its first playoff win in Tennessee in addition to its first since 1993.

January 16 - Eddie George rushes for 162 yards, including a 68-yard touchdown run, as the Titans defeat the Indianapolis Colts, 19-16, in an AFC Divisional Playoff game at the RCA Dome.



Kevin Dyson races down the sideline in the Music City Miracle.

January 23 - The Titans beat Jacksonville for the third time of the season and fifth consecutive time, using 23 second-half points en route to a 33-14 win at Alltel Stadium in Jacksonville. Steve McNair runs for two touchdowns and Derrick Mason returns a kickoff 80 yards in the win. The win sends Tennessee to its first Super Bowl in franchise history and its first AFC/AFL Championship since 1961.

January 30 - The Titans fall short in their quest to win Super Bowl XXXIV. as Kevin Dyson is stopped one yard short of the end zone on the final play of the game in a 23-16 St. Louis Rams victory.



The Titans battle the Rams at Super Bowl XXXIV in Atlanta.

February 16 - The Titans sign unrestricted free agents LB Randall Godfrey (Dallas) and T Fred Miller (St. Louis).

March 7 - Mike Heimerdinger is named offensive coordinator, replacing Les Steckel.

March 13 - Craig Johnson (quality control/offense) and Ronnie Vinklarek (quality control/defense) are added to the coaching staff, while Jim Schwartz is promoted to linebackers coach.

June 15 - The Titans extend the contract of Head Coach Jeff Fisher and expand his title to Executive Vice President.

July 19 - The Titans extend the contract of RB Eddie George.

August 14 - The Titans host Monday Night Football for the first time since moving to Tennessee. A sell-out crowd of 68,072 at Adelphia Coliseum watch the Titans defeat St. Louis, 30-3, in a preseason Super Bowl XXXIV rematch.

October 16 - The Titans host their first regular season Monday Night Football game at Adelphia Coliseum, a 27-13 victory over the Jacksonville

November 12 - Tennessee's NFL record of 12 consecutive victories to

HISTORICAL HIGHLIGHTS

open a new stadium ends in a 24-23 loss to the Baltimore Ravens.

December 14 – S Blaine Bishop, RB Eddie George, T Brad Hopkins, DE Jevon Kearse, KR Derrick Mason, G Bruce Matthews, CB Samari Rolle and TE Frank Wycheck are named to the AFC team for the Pro Bowl. QB Steve McNair is added as an alternate, giving the Titans nine players on the Pro Bowl roster, the most for the franchise since nine players were selected in 1992.

December 17 – At Cleveland, Bruce Matthews passes brother Clay on NFL games played list at 279 games. Both are honored in pre-game ceremony. **December 25** – The Titans clinch the AFC Central Division Championship with a 31-0 victory against the Dallas Cowboys, earning a 13-3 record for the second-consecutive season and home-field advantage throughout the playoffs. The defensive unit finishes the season ranked first overall in the NFL.

2001

January 7 – Baltimore defeats the Titans, 24-10, in an AFC Divisional Playoff game at Adelphia Coliseum.

February 1 – Defensive coordinator Gregg Williams is hired as head coach of the Buffalo Bills.

February 2 – Jim Schwartz is promoted to defensive coordinator.

February 6 – Gunther Cunningham, former Kansas City Chiefs head coach, is named assistant head coach defense/linebackers.

February 22 - Everett Withers is named defensive backs coach.

March 2 - The Titans re-sign unrestricted free agent WR/KR Derrick Mason, who set an NFL record in 2000 with 2,690 all-purpose yards.

March 7 – The Titans agree to terms with unrestricted free agent K Joe Nedney from the Carolina Panthers.

March 8 – Former Pro Bowl safety Chuck Cecil is hired as defensive quality control coach.

March 28 – The Titans agree to trade their first pick (29th overall) in the 2001 NFL Draft to the St. Louis Rams for defensive end Kevin Carter.

April 21 – The Titans select DB Andre Dyson with their first selection (2nd round/60th overall) in the 2001 NFL Draft.

May 22 – The NFL announces its plans to realign divisions beginning in 2002, placing the Titans in the new AFC South with the Jacksonville Jaguars, Indianapolis Colts and expansion Houston Texans.

August 4 – Mike Munchak, Titans offensive line coach and former Houston Oilers guard, is inducted in the Pro Football Hall of Fame after being selected for enshrinement on Jan. 27.

September 25 – Former Nashville Kats (Arena Football League) Head Coach Pat Sperduto is hired as director of arena football league operations. October 7 – Starting at center in Baltimore, Bruce Matthews plays in his 283rd NFL game and surpasses Jim Marshall for first place on league's all-time list for games played among non-kickers.

December 30 – Eddie George records a season-high 130 yards rushing against Cleveland, marking the 30th 100-yard game of his career. Additionally, George becomes the first RB in franchise history to post 200 career pass receptions.

2002

January 2 – Bruce Matthews is named to his 14th consecutive Pro Bowl, tying him with Merlin Olsen for the most Pro Bowl selections in league history. Jevon Kearse also is selected for the third consecutive year.

April 5 – The team begins its fifth annual Tennessee Titans Caravan. With 16 players plus staff participating, Titans Caravan V goes on to make 64 stops, including 27 schools, in Tennessee, Kentucky and Alabama over a two-week period.

April 20 – The Titans select DT Albert Haynesworth with their first pick (15th overall) in the 2002 NFL Draft.

April 30 – Titans owner K.S. "Bud" Adams announces that he has purchased an expansion Arena Football League team that will begin play in Nashville in 2004. The team will keep the name of the previous AFL team that played in Nashville, the Nashville Kats.

May 15 – The Titans reach an agreement with Citadel Communications to move the Titans' flagship radio station to Nashville's 103 WKDF (103.3 FM).

May 30 - Craig Johnson is promoted to quarterbacks coach. Ned James

is hired as offensive assistant.

June 4 – The Titans reach a tentative agreement with Adelphia Business Solutions to have Adelphia's name removed from the coliseum, pending court approval.

July 15 – Offensive lineman Bruce Matthews officially announces his NFL retirement from the offices of Titans owner K.S. "Bud" Adams, Jr., in Houston, Texas

September 7 – Titans owner Bud Adams unveils his team's PSL Founder's Club display at Coliseum.

December 1 – RB Eddie George becomes franchise's all-time leading rusher, passing Earl Campbell, in victory at New York Giants.

December 8 – Former Titans/Oilers offensive lineman Bruce Matthews is inducted into Titans' Hall of Fame and has his jersey retired during special halftime ceremony during Colts game.

December 22 – Titans clinch inaugural AFC South Division with 28-10 victory at Jacksonville.

December 29 – Titans go undefeated in inaugural AFC South division with 13-3 victory at Houston, securing a first-round bye in playoffs. The Titans become NFL's third team to advance to playoffs after starting their season 1-4.

2003

January 1 – QB Steve McNair finishes third in league MVP voting behind Rich Gannon and Brett Favre.

January 11 – Titans defeat Steelers 34-31 in bruising AFC Divisional Playoff Game.

January 19 – Titans play in franchise's fourth AFC Championship Game, but fall short at Oakland, 41-24.

January 25 – Former Houston Oilers DE Elvin Bethea named to the Pro Football Hall of Fame's 2003 class.

February 3 – Head coach Jeff Fisher coaches the AFC to a 45-20 victory in Pro

February 7 – Titans president Jeff Diamond signs a new one-year contract.

April 26 – Titans select CB Andre Woolfolk with their first pick (28th overall) in the 2003 NFL Draft.

Joe Nedney's field goal beats Steelers.

June 25 – Head coach Jeff Fisher agrees to terms on a long-term contract extension.

December 7 – Frank Wycheck becomes the fourth tight end in NFL history to record 500 career receptions in Tennessee's 29-27 loss at home to Indianapolis.

December 7 – WR Derrick Mason catches six passes for 64 yards at home vs. Indianapolis to record his third consecutive 1,000-yard receiving season.

December 18 – The NFL announces that four Titans are going to the 2004 Pro Bowl – QB Steve McNair (named the starter), along with LB Keith Bulluck, WR Derrick Mason, and P Craig Hentrich. OT Brad Hopkins would later be named to the Pro Bowl as a reserve.

December 21 – QB Steve McNair leads a miraculous comeback at Houston, throwing the game-winning touchdown to Drew Bennett with 17 seconds left in Tennessee's 27-24 victory on the road. In the process, McNair surpasses 3,000 passing yards for the season, joining Warren Moon as only the second QB in franchise history to do so four times.

December 28 – Recently re-signed QB Neil O'Donnell starts following injuries to Steve McNair and Billy Volek. He threw for 232 yards and a pair of touchdowns in Tennessee's season-ending 33-13 victory over the defending Super Bowl Champion Tampa Bay Buccaneers. It marked O'Donnell's last NFL game as he would announce his retirement following the season. Eddie George becomes the 17th running back in NFL history to record 10,000 rushing yards in the team's victory over the Bucs. George rushes for 87 yards to push him over the 1,000-yard rushing mark for the seventh time in his eight NFL seasons. It marked the final regular season game and the final home game for George as a Titan.

HISTORICAL HIGHLIGHTS



Eddie George salutes the fans following his final home game as a Titan.

2004

January 2 – QB Steve McNair named NFL's co-MVP along with Colts QB Peyton Manning. Each player receives 16 votes from a national panel of 50 journalists.

January 3 – Titans defeat Ravens 20-17 in AFC Wild Card Playoff Game in Baltimore. January 10 – Titans fall at New England in AFC Divisional Playoff Game, the coldest playoff game in franchise history (four degrees, minus 10 wind chill).

January 11 – K Gary Anderson, the NFL's all-time leading scorer (2,346 points), announces his retirement after 22 seasons. January 20 – Titans owner K.S. "Bud" Adams re-assumes team president role after Jeff Diamond's contract expires.

January 23 – TE Frank Wycheck announces his retirement from the NFL after 11 seasons in the league.

April 24 – Titans select a league-high 13 players in the 2004 NFL Draft, including three players in the second round (the team



Steve McNair is named NFL co-MVP at the conclusion of the 2003 season.

traded its first-round pick) - TE Ben Troupe, DE Travis LaBoy and DE Antwan Odom.

July 22 - Titans release RB Eddie George.

September 11 – The Titans season opener at Miami is played on Saturday instead of Sunday due to impending Hurricane Ivan. Titans running back Chris Brown rushes for 100 yards in his first NFL start en route to the team's 17-7 victory.

October 11 – On Monday Night Football, Steve McNair quarterbacks the Titans to a 48-27 victory over Green Bay to give him 71 career wins as a starter, surpassing Warren Moon's previous franchise record of 70 victories. The 48 points set a Lambeau Field record for a visiting team. Also in the game, running back Chris Brown carries 27 times for 148 yards and two touchdowns, joining Stump Mitchell (St. Louis Cardinals) and Don Calhoun (New England Patriots) to become the third player in NFL history to gain 100 or more rushing yards in four of his first five NFL starts.

December 13 – Running back Chris Brown totals 91 yards against Kansas City to become the franchise's eighth player to eclipse 1,000 season rushing yards. He finishes the season with 1,067 yards on 220 carries.

December 19 – Titans quarterback Billy Volek becomes fourth quarterback in NFL history to pass for 400 or more yards in two consecutive games after passing for 426 yards against Kansas City (12/13) and 492 yards at Oakland (12/19). The 918-yard total is the second-best two-game total in NFL history behind Phil Simms' record of 945 yards (1985).

2005

January 28 – The Arena Football League's Nashville Kats begin play under owner K.S. "Bud" Adams, Jr., winning 47-38 at the Columbus Destroyers. February 9 – University of Southern California assistant Norm Chow is hired as Titans offensive coordinator after a 32-year career in college football.

February 21 – Titans part ways with six veterans – K Joe Nedney, DE Kevin Carter, CB Samari Rolle, RB/FB Robert Holcombe, T Fred Miller and WR Derrick Mason – due to salary cap concerns.

April 23 – Titans select West Virginia cornerback Adam "Pacman" Jones with the sixth overall pick in the 2005 NFL Draft.

May 6 – Titans owner K.S. "Bud" Adams, Jr. pledges \$600,000 over three years for scholarship program that provides money for college for one student-athlete from every high school in Tennessee.

September 6 – Through his foundation, quarterback Steve McNair organizes a relief drive for victims of Hurricane Katrina. Titans fans respond in droves, arriving at LP Field to fill over 20 tractor trailers worth of goods to be sent to the Gulf Coast region.

September 18 – Titans General Manager Floyd Reese becomes the first GM in team history to record 100 wins as the Titans defeat the Ravens by a score of 25-10.

October 9 – Head Coach Jeff Fisher becomes the 34th coach in NFL history and the first in franchise history to notch 100 wins as the Titans win at Houston by a score of 34-20. Also in the game, quarterback Steve McNair became the 49th player in NFL history and second player in franchise history to reach 25,000 career passing yards.

2006

February 12 – Titans defensive end Kyle Vanden Bosch plays in his first career Pro Bowl. In his first season with the Titans, Vanden Bosch finished fourth in the NFL with 12.5 sacks, the most by a team member since 1999. **February 24 –** K.S. "Bud" Adams, Jr. is inducted into the Tennessee Sports Hall of Fame.

March 13-15 – After a delay to the start of the NFL year due to collective bargaining talks between the league and the NFL Players Association, the Titans strike quickly in the initial days of free agency. They agree to terms with four veteran unrestricted free agents – linebacker David Thornton (Indianapolis), wide receiver David Givens (New England), center Kevin Mawae (N.Y. Jets) and safety Chris Hope (Pittsburgh) – within a three day span.

April 29 – Titans select quarterback Vince Young out of the University of Texas with the third overall pick in the 2006 NFL Draft.

June 6 – Titans and Louisiana Pacific Corporation reach an agreement on a new naming rights sponsorship that calls for the team's home stadium to be named LP Field. LP obtains the naming rights for 10 years.

June 9 – Titans trade quarterback Steve McNair to the Baltimore Ravens in exchange for a fourth-round draft choice in 2007.

June 14 – Offensive tackle Brad Hopkins announces his retirement from the NFL. Hopkins retires after playing in 194 games, the third-most in franchise history at the time (Matthews, Bethea). His 188 starts were the second-most in team history for an offensive lineman (Matthews).

July 29 - Titans sign first-round pick, QB Vince Young.

August 26 – Steve Underwood promoted to Senior Executive Vice President/Chief Operating Officer.

September 3 – Titans bring back Robaire Smith after the defensive tackle was waived by Houston.

August 5 – Former Houston Oilers QB Warren Moon is inducted into the Pro Football Hall of Fame.

November 26 – Trailing 21-0 entering the fourth quarter, Vince Young leads the Titans to 24 unanswered points, posting the largest comeback by a rookie QB in NFL history. Rob Bironas' 49-yard field goal caps the stunning victory over the Giants at LP Field.

December 3 – Rob Bironas kicks franchise-long 60-yard field goal to beat the Colts, 20-17, at LP Field. The 60-yarder tied Steve Cox and Morten Andersen for the fourth-longest field goal in NFL history.

December 10 – Vince Young returns to his hometown and runs for a 39-yard touchdown in overtime to defeat the Texans, 26-20, at Reliant Stadium.

December 31 – Titans exercise 2007 option on head coach Jeff Fisher's contract.

2007

January 3 – Vince Young named the Associated Press Offensive Rookie of the Year.

HISTORICAL HIGHLIGHTS

January 5 – After 13 seasons at the helm, Floyd Reese resigns as general manager of the Titans.

February 1 - Vince Young named Diet Pepsi NFL Rookie of the Year.

February 3 – Former offensive lineman Bruce Matthews becomes the first franchise player that wore the Titans uniform to be voted into the Pro Football Hall of Fame.

February 10 – Vince Young becomes the first rookie quarterback in NFL history to play in the Pro Bowl.

February 12 – Titans name former Oilers safety Mike Reinfeldt the team's new General Manager.

February 28 – Vincent Marino hired from NFL office as Senior Director of Football Administration.

April 10 - NFL suspends Adam "Pacman" Jones for 2007 season.

April 23 - Titans hire Lake Dawson as Director of Pro Personnel.

April 28 – Titans select Texas DB Michael Griffin with the 19th overall pick in the NFL Draft.

May 3 – Titans announce they will conduct 2007 training camp at Baptist Sports Park.

August 4 - Bruce Matthews inducted into Pro Football Hall of Fame.

August 4 – NFL Commissioner Roger Goodell visits Titans training camp. **September 24** – Keith Bulluck intercepts a career-high three passes as the Titans cruise to a 31-14 victory at New Orleans on Monday Night Football. **October 21** – Rob Bironas kicks an NFL-record eight field goals, including a game-winning 29-yarder, as the Titans defeat the Houston Texans 38-36 at Reliant Stadium.

December 30 – Titans win last three regular season games, including a 16-10 victory at Indianapolis in the season finale to clinch the AFC's final playoff spot and the team's first postseason berth since 2003.

2008

January 6 – Vince Young becomes the youngest quarterback in franchise history to start in playoffs as the Titans fall 17-6 at San Diego in an AFC Wild Card game.

January 15 - Titans release offensive coordinator Norm Chow of his duties.

January 17 - Titans hire Mike Heimerdinger as offensive coordinator.

February 10 – Albert Haynesworth, Kyle Vanden Bosch and Rob Bironas play in Pro Bowl.

February 20 - Titans use franchise tag on DT Albert Haynesworth.

February 27 - Titans agree to terms with WR Justin Gage to long-term contract.

March 6 - Titans sign former Eagles DE Jevon Kearse as unrestricted free agent.

March 12 – Titans sign former Jets WR Justin McCareins as an unrestricted free agent.

March 27 - Veteran guard Benji Olson announces retirement after 10 NFL seasons.

April 5 – Titans unveil new logo to celebrate team's 10th anniversary.

April 17 – Titans hold press conference honoring retirement of former franchise QB Steve McNair.

April 26 – Titans select East Carolina RB Chris Johnson with first pick (24th overall) in NFL Draft.

April 26 – Titans trade CB Pacman Jones to Dallas Cowboys for fourth-round draft pick and additional considerations (resulted in 4th-round pick in 2009 from Titans to Cowboys).

July 25 – The Titans reach a one-year contract agreement with franchised free agent defensive tackle Albert Haynesworth.

September 7 – On the same day Titans owner K.S. "Bud" Adams, Jr. is added to the Titans/Oilers Hall of Fame, he unveils a Titans/Oilers Ring of Honor at LP Field during the season opener against Jacksonville. The initial members of the Ring of Honor include Adams, Elvin Bethea, George Blanda, Earl Campbell, Mike Holovak, Ken Houston, Mike Munchak, Jim Norton, Warren Moon and Bruce Matthews.

September 21 – Cornerback Cortland Finnegan sets a club record with a 99-yard INT return for a TD in a win against the Houston Texans.

September 28 – A 30-17 victory over the Minnesota Vikings at LP Field gives the Titans four consecutive wins to open the season for the first time in franchise history.

October 19 – In a 34-10 victory at Kansas City, the Titans set a franchise rushing record with 332 rushing yards, including 168 yards by Chris Johnson and 149 yards by LenDale White.

October 27 – At halftime of a Monday night game against the Colts at LP Field, the Titans induct Steve McNair, Eddie George and Frank Wycheck to the Titans/Oilers Hall of Fame and the Ring of Honor.

November 2 – On a day in which the Titans win in overtime against the Green Bay Packers, the club celebrates its 100th consecutive sellout at LP Field, including every preseason, regular season and playoff game from the time the stadium opened in 1999.



Jevon Kearse celebrates the Titans' 10-0 start in 2008.

November 16 - With a 24-14 win at

Jacksonville, the Titans win their 10th consecutive game to open the 2008 season and their 13th consecutive regular season game dating back to the last three regular season games of 2007.

November 27 – At Detroit on Thanksgiving, the Titans defeat the Lions 47-10, the team's seventh-highest margin of victory of all-time and Detroit's highest margin of defeat on Thanksgiving.

December 7 – The Titans clinch the AFC South title with a 28-9 victory over the Cleveland Browns at LP Field. It is the ninth division crown in club history.

December 16 – Six Titans are selected to the Pro Bowl – center Kevin Mawae, left tackle Michael Roos, running back Chris Johnson, defensive tackle Albert Haynesworth, safety Chris Hope and cornerback Cortland Finnegan. Additionally, quarterback Kerry Collins and safety Michael Griffin are named to the roster at a later date as alternates.

December 31 – The Titans defeat the Pittsburgh Steelers 31-14 to secure home-field advantage throughout the AFC Playoffs and tie the franchise record for most regular season wins (13).

2009

February 1 – Nancy Adams, co-owner, vice chairman of the board and wife of K.S. "Bud" Adams, Jr., passes away in Houston at the age of 84.

February 12 – Chuck Cecil is elevated from secondary coach to defensive coordinator, replacing Jim Schwartz, who was hired as head coach by the Detroit Lions.

February 27 – The Titans re-sign unrestricted free agent quarterback Kerry Collins.

April 1 – The Titans unveil a new logo to celebrate the club's 50th season, incorporating the Oilers' oil derrick logo with the fireball logo and the number 50.

 ${\bf March\ 2}$ – The Titans sign unrestricted free agent wide receiver Nate Washington from the Pittsburgh Steelers.

April 25 – The Titans select Rutgers WR Kenny Britt with the 24th overall selection in the 2009 NFL Draft, the first of 11 Titans draft choices.

July 4 – Former Titans quarterback Steve McNair is shot and killed in Nashville.

July 8-9 – The Titans open LP Field to the public for fans to pay their respects to Steve McNair. On July 9, a memorial service is held at Mt. Zion Baptist Church in Whites Creek, Tenn.

July 11 – After a funeral service at Reed Green Coliseum in Hattiesburg, Miss., Steve McNair's body is laid to rest at Griffith Cemetery, approximately 20 miles from his home in Mt. Olive, Miss.

August 3 – The Titans celebrate the 50th anniversary (Aug. 3, 1959) of K.S. "Bud" Adams, Jr.'s announcement of Houston's entry in the American Football League.

August 6 – The Titans announce that they will wear a "9" helmet sticker during the season to honor the late Steve McNair. The sticker appears on the back of the helmet and remains in place throughout the entire 2009 season.

August 9 – In a 21-18 Hall of Fame Game victory over the Buffalo Bills in Canton, Ohio, the Titans debut their 50th anniversary "legacy" uniforms.

HISTORICAL HIGHLIGHTS

They wear the uniforms a total of four times in 2009.

September 10 – The Titans open the season with a 13-10 overtime loss at Pittsburgh in the NFL's Thursday night season opener.

October 18 – The Titans suffer the worst loss in franchise history at New England, losing 59-0 in their sixth consecutive loss to open the season. After a bye the next week, they win five consecutive games and finish at 8-8, becoming the only team in NFL history to win more than six games after starting the season at 0-6.

November 1 – At LP Field, Chris Johnson rushes for 228 yards in a victory over the Jacksonville Jaguars to set a new franchise single-game rushing record.

November 29 – Quarterback Vince Young leads a 99-yard drive in the final minutes of a game against the Arizona Cardinals to give the Titans a 20-17 win at LP Field. Young connects with rookie wide receiver Kenny Britt on a 10-yard touchdown pass as time expires.

2010

January 3 – With a 134-yard rushing performance in the season finale at Seattle, running back Chris Johnson becomes the sixth player in NFL history to reach 2,000 rushing yards in a season. Totaling 2,006 yards on 358 carries, he joined Eric Dickerson, Jamal Lewis, Barry Sanders, Terrell Davis and O.J. Simpson as the only players to accomplish the feat. He also set a new team single-season rushing record (Earl Campbell), and he became the NFL's new single-season leader in total yards from scrimmage (2,509), surpassing Marshall Faulk's former record. The Titans defeat the Seahawks 17-13.



Johnson poses with offensive players and coaches after becoming just the sixth player in NFL history to reach 2,000 yards rushing in a season.

January 13 – Running back Chris Johnson is named Associated Press NFL Offensive Player of the Year.

February 18 – The Titans' all-time leading punter, Craig Hentrich, announces his NFL retirement.

April 22 – The Titans select Georgia Tech defensive end Derrick Morgan with the 16th overall pick in the NFL Draft.

October 24 – The Titans open the season with a 5-2 start after defeating the Philadelphia Eagles 37-19. Wide receiver Kenny Britt amasses the fifthmost receiving yards in franchise history with 225 yards on a career-high seven receptions with three touchdowns.

November 21 – Marc Mariani returns a punt 87 yards for a touchdown against Washington becoming just the second Titans/Oilers player to record a punt return and a kickoff return for touchdowns in the same regular season.

2011

January 21 – The Titans release defensive coordinator Chuck Cecil of his duties.

January 28 – The Titans and head coach Jeff Fisher agree to part ways. **February 7** – The Titans name Mike Munchak the 16th head coach in franchise history.

February 8 – The Titans release offensive coordinator Mike Heimerdinger of his duties.

February 12 - The Titans hire Jerry Gray as defensive coordinator.

February 15 - The Titans hire Chris Palmer as offensive coordinator.

March 4 – The Collective Bargaining Agreement between the NFL and the Players Association expires.

March 11 – NFL players are locked out of team facilities due to the collective bargaining stalemate between the clubs and NFL Players Association.

April 28 – The Titans select Washington quarterback Jake Locker with the eighth overall pick in the NFL Draft.

July 25 - The lockout ends after a new CBA is reached.

July 28 - The Titans terminate quarterback Vince Young's contract.

July 29 – On the day players report to training camp, the Titans sign unrestricted free agent quarterback Matt Hasselbeck. In total, within a week of the lockout ending, the Titans sign contracts with nine draft choices, 14 rookie free agents, three restricted free agents and eight unrestricted free agents.

September 1 – The Titans and Chris Johnson agree to terms on a new, multi-year contract, ending the running back's holdout.

September 18 – Mike Munchak notches his first victory as a head coach as the Titans defeat the Baltimore Ravens 26-13 at LP Field.

October 19 – The Titans and Nashville Mayor Karl Dean announce proposed renovation plans for LP Field, including much larger and sharper video screens, a greatly enhanced sound system, elevators to provide service for upper deck seat holders, and general improvements to LP Field infrastructure. The team announces that the improvements would not require new revenues, but instead will be covered by user fees already being collected.

December 7 – Metro Council approves a bond issuance of up to \$28 million to finance renovations at LP Field.

2012

January 1 – With a 23-22 victory in the season finale at Houston, the franchise records its 400th all-time win in the regular season and playoffs, all under the ownership of K.S. "Bud" Adams, Jr. In the victory, Matt Hasselbeck eclipses 3,500 passing yards on the season and Nate Washington reaches the 1,000-yard receiving mark. Additionally, Chris Johnson records 1,000 rushing yards for the fourth consecutive season.

January 18 – The Titans elevate Mike Reinfeldt to senior executive vice president/chief operating officer and Ruston Webster to executive vice president/general manager. Lake Dawson is promoted to vice president of player personnel.

February 4 – Titans Owner K.S. "Bud" Adams, Jr. is named the first winner of the NFL's Salute To Service Award. Adams is recognized at the NFL Honors event for his outstanding efforts in supporting U.S. service members and veterans.

March 5 – The Titans use the franchise tag on safety Michael Griffin, who was scheduled to become an unrestricted free agent on March 13.

April 26 – The Titans select Baylor wide receiver Kendall Wright with the 20th overall pick in the 2012 NFL Draft.

June 19 – The Titans reach an agreement with franchise player Michael Griffin on a long-term contract.

July 30 – Wide receiver O.J. Murdock is found dead in Tampa, Fla., of a self-inflicted wound.

August 3 – Former Titans linebacker Keith Bulluck announces his retirement from the NFL during a press conference at Baptist Sports Park. **September 9** – Quarterback Jake Locker records his first career NFL start, as the Titans fall to the Patriots 34-13 in the season opener.

September 23 – In a 44-41 overtime victory over the Detroit Lions, the Titans become the first team in NFL history to score five touchdowns of 60 yards or longer in a game, reaching the end zone on a punt return by Tommie Campbell, a kickoff return by Darius Reynaud, a fumble return by Alterraun Verner and touchdown receptions by Jared Cook and Nate Washington. Locker passes for 378 yards in his first career win as a starter. November 26 – The Titans dismiss offensive coordinator Chris Palmer and name quarterbacks coach Dowell Loggains as the new offensive coordinator.

December 17 – In a 14-10 victory over the New York Jets on *Monday Night Football*, Chris Johnson sets a franchise record with a 94-yard touchdown run.

HISTORICAL HIGHLIGHTS

December 30 – The Titans defeat the Jacksonville Jaguars 38-20 and become the first team in NFL history with two punt return touchdowns (both by Darius Reynaud) and two interception return touchdowns (both by Zach Brown) in the same game. They also become only the second team in NFL history with four total return touchdowns in a game.

December 31 – Mike Reinfeldt is dismissed as senior executive vice president/chief operating officer.

2013

February 2 – Former Oilers defensive tackle Curley Culp is selected for enshrinement in the Pro Football Hall of Fame.

February 7 – The Titans add Gregg Williams to the coaching staff as senior assistant/defense.

March 14 – The Titans sign tight end Delanie Walker as an unrestricted free agent from the San Francisco 49ers.

April 1 - Former Oilers head coach Jack Pardee passes away.

April 25 – The Titans select Alabama guard Chance Warmack with the 10th overall pick in the 2013 NFL Draft.

July 11 – Titans team headquarters is renamed Saint Thomas Sports Park after Saint Thomas Hospital announces it is renaming its Baptist Hospital properties

October 18 - Former Oilers head coach Bum Phillips passes away.

October 21 – At his home in Houston, Titans Founder, Owner, Chariman of the Board, President and CEO K.S. "Bud" Adams, Jr. passes away from natural causes at the age of 90. Called a "pioneer and innovator" by NFL Commissioner Roger Goodell upon his death, Adams was in his 54th year leading the organization.

October 28 - K.S. "Bud" Adams, Jr. is entombed at Forest Park Westheimer Cemetery in Houston.

October 29 – The Titans announce Tommy Smith will be team president and chief executive officer; Susie Adams Smith and Amy Adams Hunt will serve as co-chairpersons; and Kenneth Adams IV will join the Titans board as a director.

2014

January 4 – The Titans and head coach Mike Munchak agree to part ways. January 13 – San Diego Chargers offensive coordinator and former Arizona Cardinals head coach Ken Whisenhunt is hired as the 17th head coach in Titans/Oilers history.

April 4 – The Titans release running back Chris Johnson.

May 8 - The Titans select Michigan tackle Taylor Lewan with the 11th overall pick in the 2014 NFL Draft.

2015

March 20 – President and CEO Tommy Smith announces he is retiring from that role. The Titans begin the search process for a new team CEO/ president and install Steve Underwood as interim president.

April 30 – The Titans select Oregon quarterback Marcus Mariota with the second overall pick in the 2015 NFL Draft.

June 25 – The Titans and Nissan announce a 20-year agreement to rename the team's home venue Nissan Stadium.

September 1 – Following a bout with cancer, 85-year-old Titans scout C.O. Brocato dies. Brocato spent 40 years with the organization after joining the club in 1975.

September 13 – Quarterback Marcus Mariota makes his regular season debut, completing 13 of 15 passes for 209 yards with four touchdowns and no interceptions (158.3 passer rating). He becomes the second rookie in NFL history to throw four touchdown passes in a season opener, joining Fran Tarkenton (1961).

November 3 – The Titans relieve head coach Ken Whisenhunt of his duties and name assistant head coach/tight ends Mike Mularkey as interim head coach for the remainder of the season.

2016

January 4 – The Titans relieve general manager Ruston Webster of his duties. Steve Underwood is named as the team's president and chief executive officer on a permanent basis, with the interim tag removed from his title.

January 14 – The Titans hire Tampa Bay Buccaneers director of player personnel Jon Robinson as general manager.

January 16 – Mike Mularkey is named as the 18th head coach in franchise history, taking over the role after serving the final nine games of 2015 as the interim head coach.

April 14 – Two weeks prior to the 2016 NFL Draft, the Titans trade the first overall pick to the Los Angeles Rams. The Titans also deal a fourth-round pick and a sixth-round pick in the deal. In exchange, the Titans receive a first-round pick (15th overall), a pair of second-round picks and a third-round pick in 2016, plus the Rams' 2017 first- and third-rounders.

December 20 – Running back DeMarco Murray, tight end Delanie Walker, tackle Taylor Lewan, outside linebacker Brian Orakpo and defensive tackle Jurrell Casey are named to the Pro Bowl, giving the Titans five or more Pro Bowl selections for the first time since 2008.

2017

January 5 – Jon Robinson is promoted to executive vice president/general manager.

April 27 – The Titans select wide receiver Corey Davis (fifth overall) and cornerback Adoree' Jackson (18th overall) in the first round of the 2017 NFL Draft, marking the first time the team makes two picks in the first round since 1987.

December 19 – Defensive tackle Jurrell Casey, punter Brett Kern and tackle Taylor Lewan are named to the Pro Bowl. Safety Kevin Byard, special teamer Brynden Trawick and tight end Delanie Walker are later named to the squad, giving the Titans five or more Pro Bowl selections in consecutive seasons.

December 31 – The Titans clinch their 22nd playoff berth in franchise history with a 15-10 victory over the Jacksonville Jaguars in the regular season finale at Nissan Stadium.

2018

January 6 – The Titans open the NFL postseason with a 22-21 win over the Kansas City Chiefs at Arrowhead Stadium, giving the franchise its first postseason win since Jan. 3, 2004. After the Titans trailed 21-3 at the start of the second half, their victory tied for the second-largest comeback by a road team in NFL playoff history.

January 15 – The Titans and head coach Mike Mularkey agree to part ways.

January 20 – Houston Texans defensive coordinator Mike Vrabel is hired as the 19th head coach in Titans/Oilers history.

February 3 – Former Oilers outside linebacker Robert Brazile is elected to the Pro Football Hall of Fame (inducted Aug. 4, 2018).

April 4 – In downtown Nashville, the Titans unveil new uniforms in front of an estimated audience of 15,000-20,000 fans. The event marked the first significant uniform alterations for the club since 1999.



April 26 – The Titans select Alabama linebacker Rashaan Evans with the 22nd overall pick in the 2018 NFL Draft.

May 23 – In Atlanta at the annual Spring League Meeting, the NFL announces that the 2019 NFL Draft will take place in Nashville.

HISTORICAL HIGHLIGHTS

September 9 – The Titans and Dolphins open the 2018 season with a seven-hour, 10-minute contest, the longest NFL game since the 1970 merger. The game features two seperate lightning delays that totaled three hours and 59 minutes.

October 21 – The Titans travel to London to face the Los Angeles Chargers at Wembley Stadium. The contest marks the franchise's first regular season game at an overseas location.

December 6 – Running back Derrick Henry sets a franchise record with 238 rushing yards and ties a franchise mark with four rushing touchdowns, including an NFL-record-tying 99-yard rushing score against Jacksonville. **December 20** – Defensive tackle Jurrell Casey, punter Brett Kern and

tackle Taylor Lewan are named to the Pro Bowl.

2019

February 2 – Former Titans center Kevin Mawae is elected to the Pro Football Hall of Fame (inducted Aug. 3, 2019).

April 25-27 – The 2019 NFL Draft is held in downtown Nashville. Nashville shatters a draft record with more than 600,000 fans attending during the three-day event and sets another draft record with more than 47.5 million television viewers. For the city of Nashville, the event generated a record \$133 million in direct spending, a 79 percent increase over the previous draft in Dallas (\$74 million). The economic impact was another record-breaker at \$224 million, also a 79 percent increase over the \$125 million in 2018.



April 25 – The Titans select Mississippi State defensive lineman Jeffery Simmons with the 19th overall pick in the first round of the 2019 NFL Draft. **June 12** – Titans controlling owner Amy Adams Strunk announces that the franchise will retire Steve McNair's No. 9 jersey and Eddie George's No. 27 jersey.

July 30 – Titans controlling owner Amy Adams Strunk announces \$450,000 in grant funding to 10 local non-profit organizations in the spaces of education, African American history and culture, social justice, diversionary and re-entry programs, immigrant outreach and domestic violence and sexual assault. The National Museum of African American Music and the NAACP Freedom Fund each receive \$100,000 grants.

September 15 – During a halftime ceremony in a game against the Indianapolis Colts, the Titans retire Steve McNair's No. 9 jersey and Eddie George's No. 27 jersey.

November 13 – The Titans announce plans to begin a 60,000-square-foot expansion of Saint Thomas Sports Park, nearly doubling the footprint of the team's headquarters in Nashville.

December 13 – The Titans hold a groundbreaking ceremony for the expansion of Saint Thomas Sports Park. Controlling owner Amy Adams Strunk is joined by Tennessee Governor Bill Lee and U.S. Senators Lamar Alexander and Marsha Blackburn.

December 29 – The Titans conclude the 2019 season with a 35-14 victory at Houston. They finish the regular season 9-7 and clinch a wild card playoff berth. Derrick Henry rushes for 211 yards (fifth-most in franchise history) and three touchdowns, and in the process, he captures the 2019 NFL rushing title with 1,540 rushing yards. A.J. Brown's 124 yards in the game

make him the franchise's third 1,000-yard rookie receiver (Bill Groman and Ernest Givins).

2020

January 4 – The Titans defeat the New England Patriots 20-13 in a wild card game. Derrick Henry rushes for 182 yards to set a new franchise postseason record.

January 11 – The Titans defeat the Baltimore Ravens 28-12 in a divisional playoff game. Derrick Henry rushes for 195 yards to establish a franchise postseason record for the second consecutive week.



January 19 – The Titans play at Kansas City in their first AFC Championship Game since Jan. 19, 2003. Their playoff run comes to an end with a 35-24 loss to the Chiefs.

March 4 – The Titans Foundation and controlling owner Amy Adams Strunk announce a donation of \$1 million to The Community Foundation of Middle Tennessee following the devastation of an EF-3 tornado that swept through the region on the night of March 2-3. The NFL Foundation also contributes \$250,000. On March 6, Titans players and staff members volunteer with the cleanup and relief effort in Nashville.

March 15 – A new collective bargaining between the NFL and NFL Players Association is ratified. The agreement runs through the 2030 season.

March 15 - The Titans announce a multi-year contract extension with quarterback Ryan Tannehill.

March 16 – The NFL announces the postponement of all in-person offseason programs in response to the coronavirus pandemic. Teams are later given the option of conducting virtual offseason programs but are prohibited from gathering at team facilities for the duration of the offseason. **March 16** – The Titans place the franchise tag on running back Derrick Henry and later come to terms on a long-term contract agreement.

April 23 – The 2020 NFL Draft is held in a virtual setting with all team personnel and draftees at their own homes due to the COVID-19 pandemic. **May 8** – The Titans elevate Burke Nihill to team president/CEO after Steve Underwood announces his retirement from a full-time role.

June 11 – Titans controlling owner Amy Adams Strunk adds her voice and the voice of the organization to support the peaceful protests calling for equality and denouncing racism in the wake of the death of George Floyd. "Hearts, minds and institutions need to change throughout our country," she says. "Those who face racism need to be heard, and more importantly, understood by those who haven't listened before ... Hearing our players and coaches speak over the last two weeks has been constructive to this vital discussion. I support our players using peaceful protests and their platforms to advance us as a nation. I would encourage those who haven't thought about these issues before to understand the pain, anger and frustration of the black community. Black lives matter. We should all agree on that."

July 25 - The NFL cancels all 2020 preseason contests and modifies all team's training camps because of safety protocols involving the COVID-19 pandemic. However, the 2020 regular season starts as scheduled.

October 13 - The Titans defeat the Buffalo Bills 42-16 at Nissan Stadium in the NFL's second Tuesday game since 1946. Positive COVID-19 test results force the Titans to close their headquarters on Tuesday, Sept. 29,

HISTORICAL HIGHLIGHTS

and reschedule their game with the Pittsburgh Steelers. The facility does not reopen until Saturday, Oct. 10. Following just three days of in-person activities, the Titans take the field against the previously unbeaten Bills and win convincingly. At the time of the Bills game, the Titans had eight players on their reserve/COVID-19 lists, including five from their active/inactive roster. At the outbreak's peak, there were a total of 14 players on the reserve/COVID-19 lists.

December 18 - The Titans and the City of Nashville announce that they are engaged in formal discussions regarding the future of Nissan Stadium. The discussions aim to secure the Titans' future in Nashville and facilitate the creation of a new Nashville neighborhood surrounding the facility.

2021

January 3 - The Titans clinch the AFC South division crown with a 41-38 victory over the Houston Texans after practice squad call-up kicker Sam Sloman bounces a 37-yard field goal attempt off the right upright and through as time expires in regulation. It gives the Titans their first AFC South championship since 2008. In the victory, Derrick Henry captures his second consecutive NFL rushing title after posting a franchise-record 250 rushing yards. He accumulates 2,027 rushing yards on the 2020 season, making him just the eighth player in NFL history to reach the 2,000-yard rushing mark.



February 6 – Running back Derrick Henry is named Associated Press NFL Offensive Player of the Year.

June 6 – The Titans acquire wide receiver Julio Jones in a trade with the Atlanta Falcons. The Titans send a 2022 second-round pick and a conditional 2023 fourth-round selection to Atlanta in exchange for Jones and a 2023 sixth-round pick.

September 26 - The Titans induct former Oilers coach O.A. "Bum" Phillips into the franchise's Ring of Honor. Phillips was the personification of the 'Luv Ya Blue Era' as the head coach of the Oilers for six seasons (1975-80). Upon leaving the organization, he owned a .608 winning percentage (59-38), the best at that time by any Oilers head coach with at least two full seasons.

November 21 - The Titans induct former head coach Jeff Fisher and former general manager Floyd Reese into the franchise's Ring of Honor. Fisher is the winningest coach in franchise history, amassing 147 wins from 1994-2010 and the team's only Super Bowl appearance following the 1999 season. Reese had a 21-year run (1986-2006) with the Oilers/Titans as a coach and executive and is the winningest general manager in franchise history.

2022

January 2 - The Titans defeat the Miami Dolphins 34-3 at Nissan Stadium, clinching their second consecutive AFC South division title. It was the organization's first back-to-back division titles since the Oilers won the AFL Eastern division each season from 1960 to 1962.



January 9 - The Titans finish the 2021 regular season with a 28-25 victory at Houston and in the process earned the No. 1 seed in the AFC playoffs for the first time since 2008. The Titans set an NFL record for a non-strike year by using 91 total players in 2021.

February 10 - Mike Vrabel is named the Associated Press NFL Coach of the Year, becoming the franchise's first head coach to accomplish the feat. He also earned NFL Coach of the Year honors from the Pro Football Writers of America, Sporting News, 101 Awards and the NFL on FOX Awards.

April 28 - During the first round of the 2022 NFL Draft, the Titans trade wide receiver A.J. Brown to the Philadelphia Eagles in exchange for a first-round pick (18th overall) and a third-round pick (101st overall).

HOME/AWAY WIN-LOSS RECORDS

		REGULA		
Year	w	HOME	RECOI	RD Pct.
1960	VV	1	0	.857
1961	6	1	0	.857
1962	6	1	0	.857
1963	4	3	0	.571
1964	3	4	0	.429
1965	3	4	0	.429
1966	3	4	0	.429
1967	5	2	0	.714
1968	3	4	0	.429
1969	4	2	1	.643
1970	1	6	0	.143
1971	3	3	1	.500
1972	1	6	0	.143
1972	0	7	0	.000
1974	3	4	0	.429
1975	5	2	0	.714
1976	3	4	0	.429
1977	5	2	0	.714
1978	5	3	0	.625
1979	6	2	0	.750
1980	6	2	0	.750
1981	5	3	0	.625
1982	1	4	0	.200
1983	2	6	0	.250
1984	2	6	0	.250
1985	4	4	0	.500
1986	4	4	0	.500
1987	5	2	0	.714
1988	7	1	0	.875
1989	6	2	0	.750
1990	6	2	0	.750
1991	7	1	0	.875
1992	5	3	0	.625
1993	7	1	0	.875
1994	2	6	0	.250
1995	3	5	0	.375
1996	2	6	0	.250
1997	6	2	0	.750
1998	3	5	0	.375
1999	8	0	0	1.000
2000	7	1	0	.875
2001	3	5	0	.375
2002	6	2	0	.750
2003	7	1	0	.875
2004	2	6	0	.250
2005	3	5	0	.375
2006	4	4	0	.500
2007	5	3	0	.625
2008	7	1	0	.875
2009	5	3	0	.625
2010	3	5	0	.375
2011	5	3	0	.625
2012	4	4	0	.500
2013	3	5	0	.375
2013	1	7	0	.125
2015	1	7	0	.125
2016	5	3	0	.625
2017	6	2	0	.750
2018	6	2	0	.750
2019	4	4	0	.500
2020	5	3	0	.625
2021	7	2	0	.778
Totals:	265	208	2	.560

ALL-TIME FRANCHISE TOTALS (REGULAR SEASON ONLY)

 W
 L
 T
 Pct.

 Totals:
 463
 480
 6
 .491

MONTH-BY-MONTH WIN-LOSS RECORDS

YEAR	AUG.	SEPT.	ост.	NOV.	DEC.	JAN.	TOTAL
1960	0-0	2-1	3-1	3-1	2-1	0-0	10-4
1961	0-0	1-1	2-2-1	4-0	3-0	0-0	10-3-1
1962	0-0	2-1	2-2	4-0	3-0	0-0	11-3
1963	0-0	2-2	3-1	1-2	0-3	0-0	6-8
1964	0-0	2-1	0-4	0-5	2-0	0-0	4-10
1965	0-0	2-1	2-2	0-4	0-3	0-0	4-10
1966	0-0	2-2	1-3	0-3	0-3	0-0	3-11
1967	0-0	1-2	3-0-1	2-1	3-1	0-0	9-4-1
1968	0-0	1-3	2-2	2-2	2-0	0-0	7-7
1969	0-0	2-1	2-2	1-2-2	1-1	0-0	6-6-2
1970	0-0	1-1	1-2-1	1-4	0-3	0-0	3-10-1
1971	0-0	0-2	1-3-1	0-4	3-0	0-0	4-9-1
1972	0-0	0-2	1-4	0-4	0-3	0-0	1-13
1973	0-0	0-3	0-4	1-3	0-3	0-0	1-13
1974	0-0	1-2	1-3	3-1	2-1	0-0	7-7
1975	0-0	2-0	3-1	2-3	3-0	0-0	10-4
1976	0-0	2-1	2-2	1-4	0-2	0-0	5-9
1977	0-0	2-0	1-4	3-1	2-1	0-0	8-6
1978	0-0	2-2	3-2	4-0	1-2	0-0	10-6
1979	0-0	4-1	2-2	4-0	1-2	0-0	11-5
1980	0-0	3-1	2-2	3-2	3-0	0-0	11-5
1981	0-0	2-2	2-2	1-4	2-1	0-0	7-9
1982	0-0	1-1	0-0	0-2	0-4	0-1	1-8
1983	0-0	0-4	0-5	1-3	1-2	0-0	2-14
1984	0-0	0-5	0-4	2-2	1-2	0-0	3-13
1985	0-0	1-3	2-2	2-2	0-4	0-0	5-11
1986	0-0	1-3	0-4	2-3	2-1	0-0	5-11
1987	0-0	1-1	3-1	2-3	3-1	0-0	9-6
1988	0-0	3-1	3-2	3-1	1-2	0-0	10-6
1989	0-0	1-2	3-2	3-1	2-2	0-0	9-7
1990	0-0	2-2	2-2	2-1	3-2	0-0	9-7
1991	0-0	3-1	4-0	2-2	2-2	0-0	11-5
1992	0-0	3-1	2-1	2-3	3-1	0-0	10-6
1993	0-0	1-3	2-1	4-0	4-0	1-0	12-4
1994	0-0	1-3	0-4	0-4	1-3	0-0	2-14
1995	0-0	2-2	1-3	2-2	2-2	0-0	7-9
1996	0-0	2-2	3-1	1-3	2-2	0-0	8-8
1997	1-0	0-3	3-1	3-2	1-2	0-0	8-8
1998	0-0	1-3	2-1	3-2	2-2	0-0	8-8
1999	0-0	3-0	3-1	3-1	3-1	1-0	13-3
2000	0-0	2-1	5-0	2-2	4-0	0-0	13-3
2001	0-0	0-2	2-2	2-2	3-2	0-1	7-9
2002	0-0	1-3	2-1	3-1	5-0	0-0	11-5
2003	0-0	3-1	3-1	3-0	3-2	0-0	12-4
2004	0-0	1-2	2-3	1-2	0-4	1-0	5-11
2005	0-0	1-2	1-4	1-2	1-3	0-1	4-12
2006	0-0	0-3	2-2	2-2	4-1	0-0	8-8
2007	0-0	2-1	3-1	1-3	4-1	0-0	10-6
2008	0-0	4-0	3-0	4-1	2-2	0-0	13-3
2009	0-0	0-3	0-3	5-0	2-2	1-0	8-8
2010	0-0	2-1	3-2	0-3	1-3	0-1	6-10
2011	0-0	2-1	2-2	2-2	2-2	1-0	9-7
2012	0-0	1-3	2-2	1-2	2-3	0-0	6-10
2013	0-0	3-1	0-3	2-2	2-3	0-0	7-9
2014	0-0	1-3	1-3	0-4	0-4	0-0	2-14
2015	0-0	1-2	0-3	1-4	1-3	0-1	3-13
2016	0-0	1-2	3-2	2-2	2-1	1-0	9-7
2017	0-0	2-1	2-2	3-1	2-3	0-0	9-7
2018	0-0	3-1	0-3	2-2	4-1	0-0	9-7
2019	0-0	2-2	2-2	2-1	3-2	0-0	9-7
2020	0-0	3-0	2-1	3-2	2-2	1-0	11-5
2021	0-0	2-1	4-1	2-2	2-1	2-0	12-5
TOTALS	1-0	99-108	116-128-4	121-129-2	117-110	9-5	463-480-6

SITUATIONAL REGULAR SEASON WIN-LOSS RECORD

VS. AFL TEAMS

Total: 70-66-4 Home: 44-26-1 Away: 26-40-3

VS. AFC TEAMS (1970-PRESENT)

Total: 291-319-1 Home: 170-135-0 Away: 121-184-1

VS. AFC SOUTH TEAMS

Total: 60-60-0 Home: 33-27-0 Away 27-33-0

VS. AFC NORTH TEAMS (2002-PRESENT)

Total: 19-22-0 Home: 10-10-0 Away: 9-12-0

VS. AFC CENTRAL TEAMS (1970-2001)

Total: 100-110-0 Home: 55-51-0 Away: 45-59-0

VS. AFC EAST TEAMS

Total: 56-61-0 Home: 34-21-0 Away: 22-40-0

VS. AFC WEST TEAMS

Total: 56-66-1 Home: 38-26-0 Away: 18-40-1

VS. NFC TEAMS (1970-PRESENT)

Total: 102-95-1 Home: 52-47-1 Away: 50-48-0

VS. NFC SOUTH TEAMS

Total: 14-7-0 Home: 7-4-0 Away: 7-3-0

VS. NFC NORTH TEAMS (2002-PRESENT)

Total: 13-7-0 Home: 7-3-0 Away: 6-4-0

VS. NFC CENTRAL TEAMS (1970-2001)

Total: 21-18-0 Home: 12-8-0 Away: 9-10-0

VS. NFC EAST TEAMS

Total: 28-31-0 Home: 13-16-0 Away: 15-15-0

VS. NFC WEST TEAMS

Total: 26-32-1 Home: 13-16-1 Away: 13-16-0

MONDAY NIGHT FOOTBALL

Total: 25-18-0 Home: 15-9-0 Away: 10-9-0

WEEK AFTER MNF

Total: 21-22-0 Home: 15-8-0 Away: 6-14-0

SUNDAY NIGHT FOOTBALL

Total: 12-11-0 (ESPN 8-6; TNT 2-2; NBC 2-3) Home: 8-5-0

Away: 4-6-0

TUESDAY FOOTBALL

Total: 1-0-0 (CBS 1-0) Home: 1-0-0 Away: 0-0-0

THURSDAY NIGHT FOOTBALL

Total: 7-10-0 (ABC 2-0; ESPN 1-1; TNT 0-1; NBC 0-2*; NFLN 4-7*^; FOX 1-1^; Amazon 1-1^)

Home: 7-4-0 Away: 0-6-0

*11/16/17 at Pittsburgh was broadcasted on both

NBC and NFLN.

^12/6/18 vs. Jacksonville and 11/12/20 vs. Indianapolis were broadcasted on NFLN, FOX

and Amazon.

FRIDAY FOOTBALL

Total: 0-1-0 (NFLN 0-1) Home: 0-1-0

Away: 0-0-0

SATURDAY FOOTBALL

Total: 2-2-0 (ABC 1-0, ESPN 0-2, FOX/NFLN

1-0) Home: 1-2-0 Away 1-0-0

OVERTIME

Total: 21-22-0 Home: 13-11-0 Away 8-11-0

SEASON OPENERS

Total: 31-30-0 Home: 15-13-0 Away: 16-17-0

LONDON GAMES SERIES

Total: 0-1-0 Home: 0-0-0 Away: 0-1-0

DOMES

Total: 142-142-2

Astrodome (Houston): 113-103-2 AT&T Stadium (Dallas): 2-0-0 Edward Jones Dome (St. Louis): 0-1-0

Ford Field (Detroit): 2-0-0 Georgia Dome (Atlanta): 2-1-0 Kingdome (Seattle): 1-6-0

Lucas Oil Stadium (closed) (Indianapolis): 2-9-0 Mercedes-Benz Stadium (closed) (Atlanta): 1-0

Metrodome (Minneapolis): 1-6-0 NRG Stadium (closed) (Houston): 7-6-0 RCA Dome (Indianapolis): 4-7-0 Silverdome (Detroit): 2-1-0 Superdome (New Orleans): 6-2-0 U.S. Bank Stadium (Minnesota): 1-0

PRIMETIME RESULTS

FRANCHISE RECORD IN PRIMETIME GAMES

Day	Overall	Pct.	Home	Road	
Monday Night	25-18	.581	15-9	10-9	
Tuesday Night	1-0	1.000	1-0	0-0	
Thursday Night	7-10	.412	7-4	0-6	
Friday Night	0-1	.000	0-1	0-0	
Saturday Night	1-2	.333	0-2	1-0	
Sunday Night	12-11	.522	8-5	4-6	
Totals	46-42	523	31-21	15-21	

PRIMETIME GAMES BY DATE

PRIMETIME GAMES BY DATE							
Year	Date	Opponent	Score	W/L			
1970	Mon., Dec. 7	CLEVELAND (ABC)	10-21	L			
1972	Mon., Oct. 9	OAKLAND (ABC)	0-34	L			
1975	Mon., Nov. 24	PITTSBURGH (ABC)	9-32	L			
1976	Mon., Nov. 1	at Baltimore (ABC)	14-38	L			
1978	Mon., Oct. 23	at Pittsburgh (ABC)	24-17	W			
1978	Mon., Nov. 20	MIAMI (ABC)	35-30	W			
1979	Mon., Nov. 5	at Miami (ABC)	9-6	W			
1979	Mon., Dec. 10	PITTSBURGH (ABC)	20-17	W			
1980	Mon., Sept. 15	at Cleveland (ABC)	16-7	W			
1980	Mon., Nov. 10	NEW ENGLAND (ABC)	38-34	W			
1980	Thur., Dec. 4	PITTSBURGH (ABC)	6-0	W			
1981	Mon., Oct. 26	at Pittsburgh (ABC)	13-26	L			
1981	Thur., Dec. 3	CLEVELAND (ABC)	17-13	W			
1982	Mon., Dec. 13	DALLAS (ABC)	7-37	L			
1988	Sun., Oct. 30	WASHINGTON (ESPN)	41-17	W			
1988	Mon., Nov. 7	CLEVELAND (ABC)	24-17	W			
1988	Sun., Dec. 4	PITTSBURGH (ESPN)	34-37	L			
1989	Mon., Nov. 13	CINCINNATI (ABC)	26-24	W			
1989	Sat., Dec. 23	CLEVELAND (ESPN)	20-24	L			
1990	Sun., Sept. 16	at Pittsburgh (TNT)	9-20	L			
1990	Mon., Nov. 26	BUFFALO (ABC)	27-24	W			
1990	Sun., Dec. 30	PITTSBURGH (ESPN)	34-14	W			
1991	Sun., Sept. 8	at Cincinnati (TNT)	30-7	W			
1991	Mon., Sept. 16	KANSAS CITY (ABC)	17-7	W			
1991	Sun., Nov. 17	CLEVELAND (ESPN)	28-24	W			
1991	Mon., Dec. 2	PHILADELPHIA (ABC)	6-13	L			
1992	Mon., Dec. 7	CHICAGO (ABC)	24-7	W			
1992	Sun., Dec. 13	GREEN BAY (ESPN)	14-16	L			
1992	Sun., Dec. 27	BUFFALO (ESPN)	27-3	W			
1993	Sun., Sept. 5	at New Orleans (TNT)	21-33	L			
1993	Mon., Oct. 11	at Buffalo (ABC)	7-35	L			
1993	Sun., Nov. 28	PITTSBURGH (ESPN)	23-3	W			
1994	Sun., Jan. 2	N.Y. JETS (ESPN)	24-0	W			
1994	Mon., Oct. 3	at Pittsburgh (ABC)	14-30	L			
1994	Thurs., Oct. 13	CLEVELAND (TNT)	8-11	L			
1994	Mon., Oct. 24	at Philadelphia (ABC)	6-21	L			
1994	Mon., Nov. 21	N.Y. GIANTS (ABC)	10-13	L			
1995	Sun., Nov. 19	at Kansas City (ESPN)	13-20	L			
1996	Sun., Oct. 6	at Cincinnati (TNT)	30-27	W*			
1997	Thurs., Dec. 4	at Cincinnati (ESPN)	14-41	L			
1998	Sun., Nov. 8	at Tampa Bay (ESPN)	31-22	W			
1999	Sun., Nov. 7	at Miami (ESPN)	0-17	L			
1999	Thurs., Dec. 9	OAKLAND (ESPN)	21-14	W			
2000	Sun., Sept. 3	at Buffalo (ESPN)	13-16	L			
2000	Mon., Oct. 16	JACKSONVILLE (ABC)	27-13	W			
2000	Mon., Oct. 30	at Washington (ABC)	27-21	W			
2000	Mon, Dec. 25	DALLAS (ABC)	31-0	W			
2001	Sun, Sept. 9	MIAMI (ESPN)	23-31	L			
2001	Mon., Oct. 29	at Pittsburgh (ABC)	7-34	L			
2001	Mon., Nov. 12	BALTIMORE (ABC)	10-16	L			
2001	Sat., Dec. 22	at Oakland (ABC)	13-10	W			
2002	Mon., Dec. 16	NEW ENGLAND (ABC)	24-7	W			
2003	Sun., Sept. 7	OAKLAND (ESPN)	25-20	W			
2003	Mon., Dec. 1	at New York Jets (ABC)	17-24	L			
2004	Mon., Oct. 11	at Green Bay (ABC)	48-27	W			
2004	Mon., Dec. 13	KANSAS CITY (ABC)	38-49	L			
2004	Sat., Dec. 25	DENVER (ESPN)	16-37	L			
2007	Mon., Sept. 24	at New Orleans (ESPN)	31-14	W			
2007	Mon., Nov. 19	at Denver (ESPN)	20-34	L			
2007	Sun., Dec. 30	at Indianapolis (NBC)	16-10	W			
2008	Mon., Oct. 27	INDIANAPOLIS (ESPN)	31-21	W			
2009	Thurs., Sept. 10	at Pittsburgh (NBC)	10-13	L*			
2009	Sun., Oct. 11	INDIANAPOLIS (NBC)	9-31	L			

2009	Mon., Nov. 23	at Houston (ESPN)	20-17	W
2009	Fri., Dec. 25	SAN DIEGO (NFLN)	17-42	L
2010	Mon., Oct. 18	at Jacksonville (ESPN)	30-3	W
2010	Thurs., Dec. 9	INDIANAPOLIS (NFLN)	28-30	L
2012	Thurs., Oct. 11	PITTSBURGH (NFLN)	26-23	W
2012	Mon., Dec. 17	N.Y. JETS (ESPN)	14-10	W
2013	Thurs., Nov. 14	INDIANAPOLIS (NFLN)	27-30	L
2014	Mon., Nov. 17	PITTSBURGH (ESPN)	24-27	L
2014	Thurs., Dec. 18	at Jacksonville (NFLN)	13-21	L
2015	Thurs., Nov. 19	at Jacksonville (NFLN)	13-19	L
2016	Thurs., Oct. 27	JACKSONVILLE (NFLN)	36-22	W
2017	Mon., Oct. 16	INDIANAPOLIS (ESPN)	36-22	W
2017	Thurs., Nov. 16	at Pittsburgh (NBC/NFLN)	17-40	L
2018	Mon., Nov. 5	at Dallas (ESPN)	28-14	W
2018	Mon., Nov. 26	at Houston (ESPN)	17-34	L
2018	Thurs., Dec.6	JACKSONVILLE (FOX/NFLN)	30-9	W
2018	Sun., Dec. 30	INDIANAPOLIS (NBC)	17-33	L
2019	Thur., Sept. 19	at Jacksonville (NFLN)	7-20	L
2020	Mon., Sept. 14	at Denver (ESPN)	16-14	W
2020	Tues., Oct. 13	BUFFALO (CBS)	42-16	W
2020	Thurs., Nov. 12	INDIANAPOLIS (FOX/NFLN)	17-34	L
2020	Sun., Dec. 27	at Green Bay (NBC)	14-40	L
2021	Mon., Oct. 18	BUFFALO (ESPN)	34-31	W
2021	Sun., Nov. 7	at L.A. Rams (NBC)	28-16	W
2021	Thu., Dec. 23	SAN FRANCISCO (NFLN)	20-17	W
	_	W DAY OF WEEK		

BY DAY OF WEEK 1-0) BUFFALO (CBS)

42-16

17-42

W

L

Tuesday Night Games (1-0)

Oct. 13

2020

ı				
Thursd	ay Night Games (7-	-10)		
1980	Dec. 4	PITTSBURGH (ABC)	6-0	W
1981	Dec. 3	CLEVELAND (ABC)	17-13	W
1994	Oct. 13	CLEVELAND (TNT)	8-11	L
1997	Dec. 4	at Cincinnati (ESPN)	14-41	L
1999	Dec. 9	OAKLAND (ESPN)	21-14	W
2009	Sept. 10	at Pittsburgh (NBC)	10-13	L
2010	Dec. 9	INDIANAPOLIS (NFLN)	28-30	L
2012	Oct. 11	PITTSBURGH (NFLN)	26-23	W
2013	Nov. 14	INDIANAPOLIS (NFLN)	27-30	L
2014	Dec. 18	at Jacksonville (NFLN)	13-21	L
2015	Nov. 19	at Jacksonville (NFLN)	13-19	L
2016	Oct. 27	JACKSONVILLE (NFLN)	36-22	W
2017	Nov. 16	at Pittsburgh (NBC/NFLN)	17-40	L
2018	Dec. 6	JACKSONVILLE (FOX/NFLN)	30-9	W
2019	Sept. 19	at Jacksonville (NFLN)	7-20	L
2020	Nov. 12	INDIANAPOLIS (FOX/NFLN)	17-34	L
2021	Dec. 23	SAN FRANCISCO (NFLN)	20-17	W
	1980 1981 1994 1997 1999 2009 2010 2012 2013 2014 2015 2016 2017 2018 2019 2020	1980 Dec. 4 1981 Dec. 3 1994 Oct. 13 1997 Dec. 4 1999 Dec. 9 2009 Sept. 10 2010 Dec. 9 2012 Oct. 11 2013 Nov. 14 2014 Dec. 18 2015 Nov. 19 2016 Oct. 27 2017 Nov. 16 2018 Dec. 6 2019 Sept. 19 2020 Nov. 12	1981 Dec. 3 CLEVELAND (ÅBC) 1994 Oct. 13 CLEVELAND (TNT) 1997 Dec. 4 at Cincinnati (ESPN) 1999 Dec. 9 OAKLAND (ESPN) 2009 Sept. 10 at Pittsburgh (NBC) 2010 Dec. 9 INDIANAPOLIS (NFLN) 2012 Oct. 11 PITTSBURGH (NFLN) 2013 Nov. 14 INDIANAPOLIS (NFLN) 2014 Dec. 18 at Jacksonville (NFLN) 2015 Nov. 19 at Jacksonville (NFLN) 2016 Oct. 27 JACKSONVILLE (NFLN) 2017 Nov. 16 at Pittsburgh (NBC/NFLN) 2018 Dec. 6 JACKSONVILLE (FOX/NFLN) 2019 Sept. 19 at Jacksonville (NFLN) 1000 Nov. 12 INDIANAPOLIS (FOX/NFLN)	1980 Dec. 4 PITTSBURGH (ABC) 6-0 1981 Dec. 3 CLEVELAND (ABC) 17-13 1994 Oct. 13 CLEVELAND (TNT) 8-11 1997 Dec. 4 at Cincinnati (ESPN) 14-41 1999 Dec. 9 OAKLAND (ESPN) 21-14 2009 Sept. 10 at Pittsburgh (NBC) 10-13 2010 Dec. 9 INDIANAPOLIS (NFLN) 28-30 2012 Oct. 11 PITTSBURGH (NFLN) 26-23 2013 Nov. 14 INDIANAPOLIS (NFLN) 27-30 2014 Dec. 18 at Jacksonville (NFLN) 13-21 2015 Nov. 19 at Jacksonville (NFLN) 36-22 2017 Nov. 16 at Pittsburgh (NBC/NFLN) 17-40 2018 Dec. 6 JACKSONVILLE (FOX/NFLN) 30-9 2019 Sept. 19 at Jacksonville (NFLN) 7-20 10200 Nov. 12 INDIANAPOLIS (FOX/NFLN) 17-34

Friday Night Games (0-1) 2009 Dec. 25 SAN DIEGO (NFLN)

1	ay Night Games	,	00.04	
1989	Dec. 23	CLEVELAND (ESPN)	20-24	L
2001	Dec. 22	at Oakland (ABC)	13-10	W
2004	Dec. 25	DENVER (ESPN)	16-37	L
Sunday	Night Games (12-11)		

		,		
Sunday	Night Games (12-11)		
1988	Oct. 30	WASHINGTON (ESPN)	41-17	W
1988	Dec. 4	PITTSBURGH (ESPN)	34-37	L
1990	Sept. 16	at Pittsburgh (TNT)	9-20	L
1990	Dec. 30	PITTSBURGH (ESPN)	34-14	W
1991	Sept. 8	at Cincinnati (TNT)	30-7	W
1991	Nov. 17	CLEVELAND (ESPN)	28-24	W
1992	Dec. 13	GREEN BAY (ESPN)	14-16	L
1992	Dec. 27	BUFFALO (ESPN)	27-3	W
1993	Sept. 5	at New Orleans (TNT)	21-33	L
1993	Nov. 28	PITTSBURGH (ESPN)	23-3	W
1994	Jan. 2	N.Y. JETS (ESPN)	24-0	W
1995	Nov. 19	at Kansas City (ESPN)	13-20	L
1996	Oct. 6	at Cincinnati (TNT)	30-27	W
1998	Nov. 8	at Tampa Bay (ESPN)	31-22	W
1999	Nov. 7	at Miami (ESPN)	0-17	L
2000	Sept. 3	at Buffalo (ESPN)	13-16	L
2001	Sept. 9	MIAMI (ESPN)	23-31	L
2003	Sept. 7	OAKLAND (ESPN)	25-20	W

	PRIMETIME RESULTS								
2007	Dec. 30	at Indianapolis (NBC)	16-10	W	2001	Nov. 12	BALTIMORE (ABC)	10-16	L
2007	Oct. 11	INDIANAPOLIS (NBC)	9-31	L VV	2001	Dec. 16	NEW ENGLAND (ABC)	24-7	W
2009	Dec. 30	INDIANAPOLIS (NBC)	17-33	Ĺ	2002	Dec. 1	at New York Jets (ABC)	17-24	L
2020	Dec. 27	at Green Bay (NBC)	14-40	Ĺ	2003	Oct. 11	at Green Bay (ABC)	48-27	w
2021	Nov. 7	at L.A. Rams (NBC)	28-16	W	2004	Dec. 13	KANSAS CITY (ABC)	38-49	Ľ
2021	1101. 1	at Est. Hamb (HBO)	20 10	•••	2007	Sept. 24	at New Orleans (ESPN)	31-14	w
Monday	Night Football (2	5-18)			2007	Nov. 19	at Denver (ESPN)	20-34	Ľ
1970	Dec. 7	CLEVELAND (ABC)	10-21	L	2008	Oct. 27	INDIANAPOLIS (ESPN)	31-21	W
1972	Oct. 9	OAKLAND (ABC)	0-34	L	2009	Nov. 23	at Houston (ESPN)	20-17	W
1975	Nov. 24	PITTSBURĞH (ÁBC)	9-32	L	2010	Oct. 18	at Jacksonville (ESPN)	30-3	W
1976	Nov. 1	at Baltimore (ABC)	14-38	L	2012	Dec. 17	N.Y. JETS (ESPN)	14-10	W
1978	Oct. 23	at Pittsburgh (ABC)	24-17	W	2014	Nov. 17	PITTSBURGH (ESPN)	24-27	L
1978	Nov. 20	MIAMI (ABC)	35-30	W	2017	Oct. 16	INDIANAPOLIS (ESPN)	36-22	W
1979	Nov. 5	at Miami (ABC)	9-6	W	2018	Nov. 5	at Dallas (ESPN)	28-14	W
1979	Dec. 10	PITTSBURGH (ABC)	20-17	W	2018	Nov. 26	at Houston (ESPN)	17-34	L
1980	Sept. 15	at Cleveland (ABC)	16-7	W	2020	Sept. 14	at Denver (ESPN)	16-14	W
1980	Nov. 10	NEW ENGLAND (ABC)	38-34	W	2021	Oct. 18	BUFFALO (ESPN)	34-31	W
1981	Oct. 26	at Pittsburgh (ABC)	13-26	L					
1982	Dec. 13	DALLAS (ABC)	7-37	L	* Overti	me			
1988	Nov. 7	CLEVELAND (ABC)	24-17	W					
1989	Nov. 13	CINCINNATI (ABC)	26-24	W					
1990	Nov. 26	BUFFALO (ABC)	27-24	W					
1991	Sept. 16	KANSAS CITY (ABC)	17-7	W					
1991	Dec. 2	PHILADELPHIA (ABC)	6-13	L					
1992	Dec. 7	CHICAGO (ABC)	24-7	W					
1993	Oct. 11	at Buffalo (ABC)	7-35	L					
1994 1994	Oct. 3 Oct. 24	at Pittsburgh (ABC)	14-30 6-21	L L					
1994	Nov. 21	at Philadelphia (ABC) N.Y. GIANTS (ABC)	10-13	L					
2000	Oct. 16	JACKSONVILLE (ABC)	27-13	W					
2000	Oct. 30	at Washington (ABC)	27-13	W					
2000	Dec. 25	DALLAS (ABC)	31-0	W					
2000	Oct. 29	at Pittsburgh (ABC)	7-34	L					
2001	JJI. 20	at i mobalgii (/ Do)	7 04	_					



The Titans beat the Buffalo Bills on Monday Night Football on Oct. 18, 2021. Derrick Henry rushed for 143 yards and three touchdowns on 20 carries in the primetime victory.

OVERTIME HISTORY

OVERTIME WIN-LOSS TOTALS

Won/Loss Record: 24-25 (14-13 home, 10-12 road) Coin Toss Record: 20-29 (13-15 home, 7-14 road)

Record when winning coin toss: 13-7 Record when losing coin toss: 11-18

From 1960–1969, the Oilers were members of the American Football League, which did not have overtime in regular season games. The National Football League did not institute overtime in regular season games until 1974.

In 2010, overtime rules were amended for the postseason to a modified sudden death format, guaranteeing at least one possession for each club if the receiving team fails to score a touchdown on its first overtime possession. In 2012, the format was adopted for regular season games as well.

OVERTIME CAPSULES

*December 23, 1962 - DALLAS 20, at Houston 17: Texans win the toss but elect to kick. Each team gets three cracks at winning the game in the first overtime before K Tommy Brooker's championship-winning 25-yard field goal at 12:06 of the second OT.

October 30, 1977 - at CINCINNATI 13, Houston 10: Bengals win the toss. QB Ken Anderson's 17-yard completion to WR Billy Brooks is the long play prior to K Chris Bahr's winning 22-yard field goal at 5:51 of OT.

September 23, 1979 - HOUSTON 30, at Cincinnati 27: Oilers win the toss. On opening series, Bengals force Cliff Parsley punt. Cincinnati drives to Oilers' 14-yard line, but K Chris Bahr misses a 32-yard field goal attempt. Houston again has to punt on its ensuing series. The Oiler defense then forces a punt by the Bengals' Pat McInally. Houston takes over on the Cincinnati 42. RB Earl Campbell's I5-yard run is the long play prior to K Toni Fritsch's winning 29-yard field goal at 14:28 of OT.

October 28, 1979 - at HOUSTON 27, N.Y. Jets 24: Oilers win the toss. QB Dan Pastorini's 22-yard completion to FB Rob Carpenter is the long play as Oilers drive 58 yards. K Toni Fritsch kicks the winning 35-yard field goal at 5:10 of OT.

November 23, 1980 - at N.Y. JETS 31, Houston 28: Jets win the toss. A personal foul on Houston's Guido Merkens on the kickoff gives New York possession at the Jets' 40-yard line. QB Richard Todd's 17-yard screen pass to RB Bobby Harper is the long play prior to K Pat Leahy's winning 38-yard field goal at 3:58 of OT.

September 4, 1983 - GREEN BAY 41, at Houston 38: Packers win the toss. RB Eddie Lee Ivery's 12-yard run is the long play as Packers drive 59 yards. K Jan Stenerud kicks the winning 42-yard field goal at 5:55 of OT.

October 23, 1983 - KANSAS CITY 13, at Houston 10: Chiefs win the toss. QB Bill Kenney's 20-yard completion to WR Stephone Paige is the long play as Chiefs drive 60 yards. K Nick Lowery kicks the winning 41-yard field goal at 7:41 of OT.

October 30, 1983 - at CLEVELAND 25, Houston 19: Oilers win the toss. Browns' defense forces a John James punt. Houston defense does the same to Cleveland as Jeff Gossett punts on ensuing series. Oiler QB Gifford Nielsen's pass is intercepted by Cleveland S Mike Whitwell and returned 15 yards to the Houston 20-yard line. On the next play, RB Boyce Green scores a touchdown on a 20-yard run at 6:34 of OT.

December 2, 1984 - at HOUSTON 23, Pittsburgh 20: Oilers win the toss. QB Warren Moon's 19-yard completion to WR Steve Bryant is the long play as Oilers drive 63 yards. K Joe Cooper kicks the winning 30-yard field goal at 5:53 of OT.

September 28, 1986 - PITTSBURGH 22, at Houston 16: Oilers win the toss. Steelers' defense forces a Lee Johnson punt that is returned 41 yards to the Oilers' 15-yard line by Pittsburgh's Rick Woods. Two plays later, RB Walter Abercrombie runs three yards for winning touchdown at 2:35 of OT.

November 30, 1986 - at CLEVELAND I3, Houston 10: Oilers win the toss but elect to kickoff (18-25 MPH winds). Oilers' defense forces a Jeff Gossett punt. QB Oliver Luck, replacing an injured Warren Moon, leads the Oilers to the Cleveland 31-yard line, but then is intercepted by CB Frank Minnifield at the Browns' 21. Again Houston's defense puts the Browns in a punting situation. Once again, Minnifield picks off a Luck pass, returning it to the Oilers' 37. FB Kevin Mack's seven-yard run and QB Bernie Kosar's seven-yard pass to WR Brian Brennan are the long plays prior to K Mark Moseley's winning 29-yard field goal at 14:44 of OT.

**January 3, 1988 - at HOUSTON 23, Seattle 20: Seahawks win the toss. Oilers' defense forces a Ruben Rodriguez punt. QB Warren Moon's 15-yard pass to WR Drew Hill is the long play as the Oilers drive 61 yards. K Tony Zendejas kicks the winning 42-yard field goal at 8:05 of OT.

September 4, 1988 - HOUSTON 17, at Indianapolis 14: Colts win the toss. On the opening series, QB Gary Hogeboom completes a screen pass to RB Eric Dickerson, but Oiler LB John Grimsley forces a fumble which is recovered by LB Robert Lyles on the Colts' 42-yard line. QB Cody Carlson, subbing for injured Warren Moon, completes a 21-yard pass to WR Ernest Givins for the long play prior to K Tony Zendejas' 35-yard field goal at 3:51 of OT.

September 24, 1989 - BUFFALO 47, at Houston 41: Oilers win the toss. Houston takes over on its own 19-yard line and advances to the Buffalo 20 thanks to QB Warren Moon's 32-yard completion to FB Alonzo Highsmith, plus a 17-yard run by Moon and an 11-yarder by Highsmith. K Tony Zendejas attempts a 37-yard field goal, but it is wide left. The Bills assume possession on their own 20 and move 80 yards in seven plays. A 21-yard QB Jim Kelly-to-TE Pete Metzelaars pass precedes the game-winning 28-yard TD catch by WR Andre Reed at 8:42 of OT.

**December 31, 1989 - PITTSBURGH 26, at Houston 23: Steelers win the toss. Oilers' defense forces a Harry Newsome punt as Houston takes over on its own 45-yard line. Oiler RB Lorenzo White fumbles on the first play as CB Rod Woodson recovers for the Steelers on the Houston 46. RB Merril Hoge's 11-yard run helps Pittsburgh advance to the Oiler 33 before Gary Anderson kicks a 50-yard field goal (his 4th of the game) to win the game at 3:26 of OT.

December 2, 1990 - at SEATTLE 13, Houston 10: Seahawks win the toss. Oilers' defense forces a Rick Donnelly punt as Houston takes over on its own 23-yard line. Oiler WR Bernard Ford fumbles on the first play as LB David Wyman recovers for the Seahawks on the Houston 27. Seattle FB John L. Williams rushes twice for a total of three yards before Norm Johnson kicks a 42-yard field goal to win the game at 4:25 of OT.

November 3, 1991 - at WASHINGTON 16, Houston 13: Washington wins the toss. Oilers' defense forces a Kelly Goodburn punt as Houston takes over on its own 31-yard line. Oiler QB Warren Moon is intercepted on the second play by CB Darrell Green with Washington taking over on Houston's 33. RB Earnest Byner carries three times for a total of nine yards before Chip Lohmiller kicks a 41-yard field goal to win the game at 4:01 of OT.

November 10, 1991 - at HOUSTON 26, Dallas 23: Oilers win the toss. Cowboys' defense forces a Greg Montgomery punt as Dallas takes over on its own 24-yard line. The Cowboys move to the Oiler 24-yard line where they have a first down following a Houston holding penalty. Dallas RB Emmitt Smith gains seven yards but fumbles after a hit by LB Lamar Lathon, with Oiler S Bo Orlando recovering at the Houston 15. The Oilers then embark on an 11-play, 80-yard drive in which QB Warren Moon completes all seven of his passes for 70 yards. On second down, K Al Del Greco kicks a 23-yard field goal at 14:31 of OT.

September 20, 1992 - at HOUSTON 23, Kansas City 20: Chiefs win the toss. On the third play of OT, Kansas City WR J.J. Birden fumbles after a hit by Houston CB Cris Dishman with DT Doug Smith recovering the ball at the Chief's 23-yard line. Oiler RB Lorenzo White runs once for two yards before K Al Del Greco boots the game-winning 39-yard field goal at 1:55 of OT.

**January 3, 1993 - at BUFFALO 41, Houston 38: Oilers win the toss. On third-and-three from Houston's 27-yard line, QB Warren Moon is intercepted by Buffalo CB Nate Odomes, who returns the ball to the Oiler 35. On the return, Houston WR Haywood Jeffires is penalized for a face mask infraction, which moves the ball to the Oilers' 20. After a pair of Kenneth Davis runs net six yards, K Steve Christie kicks a 32-yard field goal to win the game at 3:06 of OT.

November 6, 1994 - PITTSBURGH 12, at Houston 9: Steelers win the toss. Both teams exchange five punts before the Oilers gain possession on their 12-yard line with 4:30 left in the extra period. On the first play from scrimmage, RB Gary Brown scoots up the middle for 8 yards before being hit by CB Rod Woodson. He fumbles and the Steelers take over at the Oilers 22-yard line. Two plays later, K Gary Anderson hits from 40 yards out for the winning score at 3:36 of OT.

October 8, 1995 - at MINNESOTA 23, Houston 17: Vikings win the toss. The Vikings move the ball to their 38-yard line but are forced to punt. Minnesota P Mike Saxon then pins the Oilers in at their 8-yard line with a 54-yard boot. On his third carry of overtime, RB Rodney Thomas scampers 27 yards to give the Oilers a first down at their 35. QB Will Furrer, who replaced Chris Chandler after he injured his shoulder while being sacked on the Oilers' last offensive series in the fourth quarter, is intercepted on his second pass attempt by CB Dewayne Washington (25-yard return). RB Robert Smith takes his third consecutive carry of OT 20 yards for the winning score with 7:10 gone in the extra stanza.

October 6, 1996 - HOUSTON 30, at Cincinnati 27: Bengals win the toss. The Bengals go three-and-out and are forced to punt, giving the Oilers the ball inside their own 20-yard line. On second down at the Oilers' 16-yard line, QB Chris Chandler connects with WR Willie Davis on a 37-yard pass to move into Cincinnati territory. Six plays later, K Al Del Greco hits from 49 yards out for the winning score at 4:22 of OT.

August 31, 1997 - at TENNESSEE 24, Oakland 21: Oilers win the toss. Oilers go three-and-out and are forced to punt, giving the Raiders the ball at their own 33-yard

OVERTIME HISTORY

line. The Raiders also go three-and-out and punt the ball to the Oilers. Tennessee takes over the ball at its own 35-yard line. On second-and-eight, QB Steve McNair connects with Frank Wycheck for 21 yards to the Raiders 42-yard line. Again on second down, McNair finds Wycheck, this time for 10 yards to the Raiders 32-yard line. On the next play, McNair scrambles for an 11-yard gain. RB Eddie George gains six yards before Al Del Greco hits the game-winner from 33 yards away with 8:03 left on the clock in overtime. The win is the Oilers first since relocating to Tennessee from Houston

September 7, 1997 - at MIAMI 16, Tennessee 13: Dolphins win the toss. The Oilers kick to Dolphin return man Irving Spikes, who returns the kickoff 48 yards to the Oilers 45-yard line. On second down, Dan Marino hits RB Bernie Parmalee for a 16-yard gain. Again on second down, Marino connects with Fred Barnett for a 9-yard gain. On the play, Oiler DB Tomur Barnes was flagged for an unnecessary roughness penalty which moved the ball to the Oilers 11-yard line. On the next play, Oilndo Mare knocks home a 29-yard field goal with 12:45 remaining in overtime.

September 10, 2000 - at TENNESSEE 17, Kansas City 14: Titans win the toss. The Chiefs kick to Derrick Mason, who returns the kick 28 yards to the Tennessee 29-yard line. A face mask penalty moves the ball to the 34-yard line. On third-and-eight, QB Neil O'Donnell passes to Kevin Dyson for 27 yards. A 26-yard pass to Frank Wycheck on the next play is negated by a holding penalty. Eddie George then rushes 29 yards to the Kansas City 18-yard line. On the next play, Al Del Greco kicks a 36-yard field goal with 12:02 remaining in overtime.

October 14, 2001 - at TENNESSEE 31, Tampa Bay 28: Buccaneers win the toss. Tennessee's defense forces a punt. Tampa Bay kicks to Joe Walker, who returns the kick eight yards to Tampa Bay's 46. Steve McNair passes to Drew Bennett for 14 yards. Eddie George rushes for one yard. McNair pass is incomplete to Kevin Dyson. George rushes up middle for minus one yard. Joe Nedney kicks a 49-yard field goal with 13:08 remaining in overtime.

September 22, 2002 - CLEVELAND 31, at Tennessee 28: Browns win the toss. Joe Nedney kicks ball into end zone for touchback. Jamel White rushes for six yards to Cleveland 26. Tim Couch passes to Jamel White for -1 yard to Cleveland 25. Couch passes for 10 yards to Quincy Morgan to Cleveland 35. White rushes off-tackle for 12 yards to Cleveland 47. Couch passes to Andre Davis for 31 yards to Tennessee 22. White rushes off tackle for five yards, then off left guard for two yards to Tennessee 15. Phil Dawson kicks a 33-yard field goal with 10:51 remaining in overtime.

December 1, 2002 - TENNESSEE 32, at N.Y. Giants 29: Giants win toss. Joe Nedney kicks off to Delvin Joyce, who returns the kickoff 38 yards to the New York 40. Kerry Collins passes to Ron Dixon for 14 yards to Tennessee 46. Tiki Barber rushes around the left side for two yards to Tennessee 44. Collins passes for 12 yards to Tennessee 32, but offensive pass interference is called on Amani Toomer, placing ball at New York 46. Collins passes incomplete to Barber. Collins sacked by Carlos Hall at New York 46. Matt Allen punts 34 yards to Tennessee 20. Steve McNair passes for 12 yards to Drew Bennett to Tennessee 32. McNair passes incomplete to Derrick Mason. McNair passes 23 yards to John Simon to New York 45. McNair passes 12 yards to Mason to New York 33. Robert Holcombe runs off right guard for 14 yards to New York 19. Holcombe rushes off left guard for minus 1 yard. Joe Nedney kicks 38-yard field goal with 10:00 remaining in overtime.

***January 11, 2003 - at TENNESSEE 34, Pittsburgh 31: Titans win the toss. Jeff Reed kicks off to John Simon, who returns kickoff 21 yards to Tennessee 31. Steve McNair passes incomplete to Robert Holcombe. McNair passes for 31 yards to Justin McCareins to Pittsburgh 38. McNair passes for 22 yards to Justin McCareins to Pittsburgh 16. Holcombe rushes up the middle for three yards to Pittsburgh 13. Joe Nedney connects on 31-yard field goal, but Pittsburgh calls timeout just before ball is snapped, so play does not count. Nedney then misses 31-yard field goal wide-right, but Dewayne Washington is flagged for roughing the kicker. Nedney makes good on 26-yard field goal with 12:49 remaining in overtime.

November 14, 2004 - CHICAGO 19, at Tennessee 17: Bears win the toss and control the ball at their own 26-yard line. They advance to the Chicago 48 before punting to the Tennessee 9. Billy Volek, who started at quarterback for an injured Steve McNair (sternum), throws an incomplete pass and then is sacked for a four-yard loss. On third down, Volek is sacked in the end zone by Adewale Ogunleye and fumbles. The ball is recovered in the end zone by Titans right tackle Fred Miller, who is tackled in the end zone for a safety. It is the first overtime game to end in a safety since Nov. 5, 1989, when Minnesota beat the L.A. Rams, 23-21.

December 10, 2006 - TENNESSEE 26, at Houston 20: Titans win the toss. Kris Brown kicks off to Pacman Jones, who returns it 36 yards to Tennessee's 43. Travis Henry rushes for one yard to Tennessee 44. Vince Young passes incomplete to Drew Bennett, but Houston is penalized for defensive holding, giving Titans a first down at the Tennessee 49. Chris Brown rushes up the middle for 16 yards to Houston's 35-yard line. Chris Brown is stopped for no gain, but Tennessee is penalized for offensive holding, moving ball to Houston's 45. Chris Brown rushes for five yards to Houston's 40. Vince Young passes to Ahmard Hall for one yard to Houston's 39. On 3rd-and-14, Vince Young drops back, then scrambles up the middle 39 yards for the game-winning touchdown with 11:24 remaining in overtime.

December 9, 2007 – SAN DIEGO 23, at Tennessee 17: Chargers win the toss. Rob Bironas kicks off into end zone for touchback. Chargers drive to their own 47-yard line. M. Scifres punts 51 yards to Tennessee 2. LenDale White carries for 3 and 5 yards, but an incompletion on third down forces a punt. Craig Hentrich punts 57 yards to San Diego 38. After consecutive Tomlinson carries, Rivers passes for 11 yards to Antonio Gates to Tennessee 31. Tomlinson runs three yards to Tennessee 28. Rivers passes for 12 yards to Vincent Jackson to Tennessee 16. Tomlinson runs for game-winning 16-yard touchdown with 7:35 remaining in overtime.

November 2, 2008 – at TENNESSEE 19, Green Bay 16: Tennessee wins the toss. Mason Crosby kicks off to Chris Carr, who returns the kickoff 23 yards to the Tennessee 22. On third-and-six from the Tennessee 26, Kerry Collins passes to Chris Johnson for 16 yards. Johnson then gains 14 yards on a carry. On third-and-four from the Green Bay 38, LenDale White rushes for seven yards. After consecutive rushes by Johnson of five and three yards to the Green Bay 23, Rob Bironas kicks a game-winning 41-yard field goal on third down.

September 9, 2009 – at PITTSBURGH 13, Tennessee 10: Pittsburgh wins the toss. Rob Bironas kicks off to Stefan Logan, who returns the kick to the 24-yard line. The Steelers pick up first downs on an 11-yard reception by Hines Ward and a two-yard run by Mewelde Moore. On third-and-one at the Tennessee 48-yard line, quarterback Ben Roethlisberger completes an 11-yard pass to Santonio Holmes. From the Tennessee 37, Roethlisberger finds Mike Wallace for a 22-yard reception. Jeff Reed makes a 33-yard field goal to win the game with 10:28 on the clock.

December 20, 2009 – at TENNESSEE 27, Miami 24: Miami wins the toss. After a 23-yard kickoff return by Ted Ginn, quarterback Chad Henne finds fullback Lousaka Polite for a four-yard completion. A pass attempt on second down falls incomplete. On third-and-six from the Miami 27, Henne's pass intended for Davone Bess is intercepted by Titans safety Michael Griffin at the Miami 45. A three-yard return is followed by a 15-yard unnecessary roughness penalty on Miami receiver Greg Camarillo. After three running plays by the Titans netting minus-one yard, Rob Bironas kicks a 46-yard field goal to win the game.

November 21, 2010 – WASHINGTON 19, at Tennessee 16: Tennessee wins the toss. Graham Gano kicks off to Marc Mariani, who returns the ball 30 yards to the 33-yard line. After a 15-yard run by Chris Johnson, Johnson is stopped for no gain, and Rusty Smith throws two incomplete passes. Brett Kern punts to Brandon Banks, who calls for fair catch at the 13-yard line. Donovan McNabb completes a 26-yard pass to Chris Cooley. On second-and-22 from the 27, McNabb is intercepted by Alterraun Verner. However, the pass is ruled incomplete after a replay review, and an unnecessary roughness penalty on Tennessee's Jason Babin is enforced, providing a first down at the 42. A roughing the passer penalty is called on Will Witherspoon. McNabb completes a 10-yard pass to Santana Moss. On second-and-nine from the Tennessee 30, Verner is called for illegal contact. Four plays later, Gano wins the game on a 43-yard field goal with 8:17 remaining in overtime.

September 23, 2012 – at TENNESSEE 44, Detroit 41: Tennessee wins the coin toss in the franchise's first overtime under the modified overtime format. From the 20-yard line, Jake Locker completes a 24-yard pass to tight end Craig Stevens. On third-and-16 from the Tennessee 38-yard line, a defensive holding penalty gives the Titans another first down. Another 24-yard reception by Stevens was reversed upon replay review, but an unnecessary roughness penalty against Detroit on the same play put the ball at Detroit's 29-yard line. After receptions of 13 and seven yards by Damian Williams, Rob Bironas makes a 26-yard field goal. On Detroit's ensuing possession, Shaun Hill completes passes of 17 yards to tight end Brandon Pettigrew and 26 yards to receiver Calvin Johnson. A nine-yard run by Joique Bell resulted in a first down at the Tennessee 16-yard line. But on fourth-and-one from the seven-yard line, Hill was stuffed for a one-yard loss on a quarterback sneak.

October 28, 2012 – INDIANAPOLIS 19, at Tennessee 13: Indianapolis wins the toss. After a touchback on Rob Bironas' kickoff, Colts running back Donald Brown takes a handoff on six consecutive plays (first carry nullified by a Titans penalty), gaining 35 total yards. Andrew Luck then completes a 20-yard pass to wide receiver Reggie Wayne. Finally, on second-and-10 from the Tennessee 16-yard line, Luck completes a short pass to running back Vick Ballard, who dives to the front left pylon for a touchdown. A replay review upholds the ruling on the field.

September 15, 2013 – at HOUSTON 30, Tennessee 24: Houston wins the toss. Keshawn Martin returns Rob Bironas' kickoff to the Houston 22-yardline, followed by an 18-yard completion from Matt Schaub to tight end Garrett Graham. Arian Foster rushes for five yards and 16 yards on consecutive carries, and Ben Tate carries for 13 yards on the following play. Three plays later, Schaub finds rookie receiver DeAndre Hopkins for a 26-yard pass, setting up first-and-goal on the one-yard line. On third down, Schaub and Hopkins connect again, this time for the game-winning, three-yard touchdown pass. A replay review upholds the touchdown call.

December 15, 2013 – ARIZONA 37, at Tennessee 34: After the Titans score 17 points in the final four minutes of regulation to force overtime, they win the coin toss to begin overtime. On the second play from scrimmage in the extra period, Ryan Fitzpatrick completes a 33-yard pass to receiver Nate Washington. However, on the next play,

OVERTIME HISTORY

Fitzpatrick's pass is intercepted by cornerback Antoine Cason at the Arizona 30-yard line. The Cardinals then drive 31 yards, including 22 total rushing yards by Rashard Mendenhall and a nine-yard pass from Carson Palmer to tight end Jim Dray. On third-and-12 from the 33-yard line, Jay Feely makes the game-winning, 41-yard field goal.

November 8, 2015 – TENNESSEE 34, at New Orleans 28: Tennessee wins the coin toss. From the 20-yard line, Marcus Mariota completes a 14-yard pass to Dorial Green-Beckham, which is followed by a 15-yard run by Antonio Andrews. Mariota connects with tight end Craig Stevens for a 24-yard gain, and then, on third-and-two from the 17-yard line, Green-Beckham records a nine-yard catch. On second-and-goal from the five-yard line, Mariota finds tight end Anthony Fasano in the end zone for the franchise's first game-winning touchdown pass in overtime.

October 22, 2017 – TENNESSEE 12, at Cleveland 9: The Browns win the coin toss and Cleveland goes three-and-out on their first possesssion. The Titans take over at their own 36-yard line and pick up a first down before punting. The Tennessee defense forces another three-and-out punctuated by a 12-yard sack of Cody Kessler by Brian Orakpo and Derrick Morgan on third-and-eight. Marcus Mariota connects with Rishard Matthews for an eight-yard gain on third-and-three setting up Ryan Succop's 47-yard game-winning field goal just after the two-minute warning.

September 30, 2018 – at TENNESSEE 26, Philadelphia 23: The Eagles win the coin toss and conducted a nine-play, 56-yard drive that is punctuated by a Jake Elliott 37-yard field goal, giving the visitors a 23-20 lead. The Titans answer with a 16-play, 75-yard march that features three fourth-down conversions. Marcus Mariota finds Taywan Taylor along the sideline for a 19-yard reception on fourth-and-15. Four plays later, Nick Williams draws a pass interference penalty on fourth-and-four. With less than a minute to play in the extra stanza, Mariota connects with Dion Lewis for a 17-yard pass play down to the Philadelphia 15-yard line on fourth-and-two. A Malcolm Jenkins defensive holding call gets the Titans five yards closer. On third-and-10 with 17 seconds on the clock, Mariota finds a leaping Corey Davis in the end zone for the game-winning, 10-yard touchdown strike and a Titans' 26-23 victory.

October 18, 2020 – at TENNESSEE 42, Houston 36: After A.J. Brown hauls in his second touchdown of the day with four seconds remaining in regulation to force overtime, the Titans win the coin toss to begin the extra session. Derrick Henry takes a swing pass from Ryan Tannehill on the second play of overtime and sprints 53 yards down the right sideline to the Houston 27-yard line. On the next snap, backup running back Jeremy McNichols scampers 17 yards up the middle setting up first-and-goal for Tennessee at the Texans' 10-yard line. Three plays later, Henry lines up behind center in the "KingCat" formation and takes the direct snap five yards off left tackle for a touchdown and a Titans' 42-36 victory.

November 22, 2020 – TENNESSEE 30, at Baltimore 24: The Ravens win the coin toss, but the Titans defense forces a three-and-out that includes a Harold Landry III nine-yard sack of Lamar Jackson on second-and-eight. Tennessee takes over at their own 27-yard line following a Sam Koch 46-yard punt. Ryan Tannehill connects with Corey Davis for gains of 14 yards and 11 yards sandwiched around a Derrick Henry four-yard run. Henry rumbles again for four yards before Tannehill finds A.J. Brown for an 11-yard completion with 5:29 remaining in the extra session. Henry seals the victory on the next play by carrying the ball off left tackle and cutting it back for a 29-yard touchdown run, which caps his 133-yard rushing day and gives the Titans a 30-24 road win.

September 19, 2021 – TENNESSEE 33, at Seattle 30: The Titans win the coin toss, but their initial offensive series stalls after gaining a first down. Brett Kern booms a 53-yard punt that is fair caught at the Seahawks' 13-yard line. After two Russell Wilson

incompletions, Ola Adeniyi drops Wilson for a 12-yard sack at the Seattle one-yard line and nearly ends the game with a safety. Chester Rogers returns the ensuing punt nine yards to Seahawks' 39-yard line. Derrick Henry carries the ball four times for 21 yards, setting up Randy Bullock's 36-yard field goal with 4:45 remaining in the extra session.

October 3, 2021 - at N.Y. JETS 27, Tennessee 24: The Jets win the toss. New York converts three third downs, setting up a first-and-goal at the Titans' nine-vard line. After an incompletion on first down, Zach Wilson connects on an eight-yard pass to Tevin Coleman. On third-and-goal from the Titans' one-yard line, Denico Autry chases down Wilson and drops him for a three-yard sack. The Jets settle for a 22-yard Matt Ammendola field goal and a 27-24 lead. The Titans take possession at their own 25-yard line and quickly find themselves in a third-and-21 hole. A 20-yard pass from Ryan Tannehill to Chester Rogers sets up a fourth-and-one that Derrick Henry converts with a 13-yard run. Four plays later, Henry converts a fourth-and-two with a two-yard rumble to the New York 43-yard line. Tannehill then finds Rogers for a 12-yard completion and the Titans take a timeout with 36 seconds remaining in the extra session. An offsides penalty on the Jets is sandwiched between two incompletions setting up a third-andfive from the Jets' 26-yard line. A Titans delay of game penalty makes it third-and-10. Tannehill can't connect with Jeremy McNichols over the middle. The Titans elect to try to tie the contest with a 49-yard field goal with 19 seconds on the clock, but Randy Bullock's attempt sails wide left and the Jets prevail 27-24.

October 31, 2021 – TENNESSEE 34, at Indianapolis 31: The Colts win the coin toss, but their initial offensive series amounts to a three-and-out. The Titans take over at their own 28-yard line after a 38-yard punt. The Tennessee offense quickly goes three-and-out and Brett Kern booms a 49-yard punt that lands out of bounds at the Indianapolis 15-yard line. The Colts register a first down, but on the ensuing first-and-10 Kevin Byard steps in front of a Carson Wentz pass intended for Michael Pittman and returns the interception 14 yards to the Colts' 32-yard line. An illegal block above the waist penalty on first down sets up a first-and-20 for the Titans. Following an incompletion, A.J. Brown hauls in a 13-yard pass from Ryan Tannehill and Derrick Henry rumbles for two yards to the Colts' 27-yard line. Randy Bullock nails the game-winning 44-yard field goal with 4:03 remaining in overtime to give the Titans a sweep of the season series and a commanding lead in the division.

- * AFL Championship Game
- ** Wild Card Playoff Game
- *** AFC Divisional Playoff Game

HOTTEST/COLDEST GAMES

SIX HOTTEST GAMES

DATE	OPPONENT	SCORE	WEATHER
9/11/83	at L.A. Raiders	6-20 (L)	96°, clear
9/9/90	at Atlanta	27-47 (L)	94°, partly cloudy
10/7/62	BUFFALO	17-14 (W)	93°, showers
9/14/65	N.Y. JETS	27-21 (W)	93°, sunny
9/15/19	INDIANAPOLIS	17-19 (L)	93°, sunny
10/6/63	at Kansas City	7-28 (L)	92°, sunny

14 COLDEST GAMES

DATE	OPPONENT	SCORE	WEATHER
12/18/16	at Kansas City	19-17 (W)	1°, clear (-9° wind chill)
*1/10/04	at New England	14-17 (L)	4°, clear (-10° wind chill)
12/11/77	at Cleveland	19-15 (W)	7°, clear (-7° wind chill)
12/17/89	at Cincinnati	7-61 (L)	9°, overcast (0° wind chill)
*1/19/20	at Kansas City	24-35 (L)	17°, sunny (5° wind chill)
12/8/13	at Denver	28-51 (L)	18°, clear (11° wind chill)
12/26/10	at Kansas City	14-34 (L)	19°, cloudy (10° wind chill)
12/17/00	at Cleveland	24-0 (W)	20°, snow (-10° wind chill)
12/14/80	at Green Bay	22-3 (W)	20°, clear (9° wind chill)
*1/6/80	at Pittsburgh	13-27 (L)	22°, part. cloudy (12° wind chill)
12/15/85	at Cleveland	21-28 (L)	22°, overcast (-7° wind chill)
12/18/88	at Cleveland	23-28 (L)	22°, overcast (0° wind chill)
12/16/07	at Kansas City	26-17 (W)	22°, clear (14° wind chill)
12/31/17	vs. Jacksonville	15-10 (W)	23°, clear, (16° wind chill)

^{*} Playoff game

ALL-TIME OFFENSIVE YARDS AND RANKINGS

Year	Total Plays	First Downs	Rush Yards (Rank)	Net Pass Yards (Rank)	Total Yards (Rank)	Total Points
1960	930	262	1,565 (3)	3,371 (1)	4,936 (1)	379
1961	964	293	1,896 (2)	4,392 (1)	6,288 (1)	513
1962	943	266	1,742 (4)	3,229 (2)	4,971 (2)	387
1963	870	254	1,210 (7)	3,222 (1)	4,432 (4)	302
1964	942	284	1,347 (7)	3,527 (2)	4,874 (4)	310
1965	905	227	1,178 (7)	2,813 (2)	3,991 (5)	298
1966	926	246	1,515 (5)	2,897 (4)	4,412 (7)	335
1967	828	207	2,122 (1)	1,381 (9)	3,503 (8)	258
1968	905	240	1,804 (4)	2,548 (4)	4,352 (5)	303
1969	965	256	1,706 (5)	2,825 (2)	4,531 (4)	278
1970	922	232	1,556 (19)	2,506 (7)	4,062 (10)	217
1971	815	201	1,106 (26)	2,409 (6)	3,515 (22)	251
1972	817	183	1,518 (23)	1,673 (23)	3,191 (26)	164
1973	840	193	1,388 (26)	1,919 (16)	3,307 (24)	199
1974	817	200	1,361 (26)	1,977 (20)	3,338 (24)	236
1975	900	234	2,068 (12)	1,869 (23)	3,937 (19)	293
1976	878	199	1,498 (27)	2,072 (15)	3,570 (24)	222
1977	879	228	1,989 (14)	1,875 (17)	3,864 (18)	299
1978	993	276	2,476 (6)	2,338 (18)	4,814 (16)	283
1979	1,034	268	2,571 (4)	2,256 (25)	4,827 (22)	362
1980	1,063	329	2,635 (2)	3,007 (17)	5,642 (4)	295
1981	947	241	1,734 (23)	2,777 (23)	4,511 (27)	281
1982	551	138	799 (26)	1,574 (19)	2,373 (28)	136
1983	1,033	295	1,998 (18)	2,902 (23)	4,900 (24)	288
1984	969	284	1,656 (23)	3,228 (17)	4,884 (23)	240
1985	998	270	1,570 (25)	3,082 (19)	4,652 (24)	284
1986	1,089	299	1,700 (19)	3,449 (13)	5,149 (16)	274
1987	998	294	1,923 (14)	3,300 (7)	5,223 (8)	345
1988	1,010	308	2,249 (4t)	2,956 (22)	5,205 (14)	424
1989	1,028	327	1,928 (12)	3,499 (10)	5,427 (9)	365
1990	1,006	376	1,417 (24)	4,805 (1)	6,222 (1)	405
1991	1,022	353	1,366 (23)	4,621 (1)	5,987 (2)	386
1992	958	339	1,626 (18)	4,029 (1)	5,655 (3)	352
1993	1,066	330	1,792 (12)	3,866 (3)	5,658 (3)	368
1994	1,036	278	1,682 (12)	2,799 (25)	4,481 (26)	226
1995	1,046	295	1,664 (18)	3,241 (19)	4,905 (23)	348
1996	972	287	1,950 (6)	3,098 (21)	5,048 (18)	345
1997	993	288	2,414 (3)	2,505 (29)	4,919 (18)	333
1998	1,016	308	1,970 (9)	3,291 (15)	5,261 (9)	330
1999	1,011	294	1,811 (13)	3,479 (13t)	5,290 (13)	392
2000	1,036	299	2,084 (7)	3,266 (16)	5,350 (14)	346
2001	1,026	288	1,794 (12)	3,558 (8t)	5,352 (8)	336
2002	1,032	312	1,952 (11)	3,320 (20)	5,272 (17)	367
2003	1,013	310	1,623 (26)	3,878 (5)	5,501 (8)	435
2004	1,053	308	1,871 (14)	3,616 (10)	5,487 (11)	344
2005	1,022	279	1,525 (23)	3,597 (9)	5,122 (17)	299
2006	945	261	2,214 (5)	2,596 (30)	4,810 (27)	324
2007	1,037	306	2,109 (5)	2,878 (27)	4,987 (21)	301
2008	973	268	2,199 (7)	2,819 (27)	5,018 (21)	375
2009	990	288	2,592 (2)	3,031 (23)	5,623 (12)	354
2010	907	252	1,727 (17)	3,107 (25)	4,834 (27)	356
2011	984	281	1,438 (31)	3,923 (12)	5,361 (17)	325
2012	957	260	1,687 (21)	3,323 (22)	5,010 (26)	330
2013	1,032	311	1,894 (14)	3,496 (21)	5,390 (22)	362
2014	919	258	1,447 (26)	3,412 (22)	4,859 (29)	254
2015	976	298	1,485 (25)	3,503 (25t)	4,988 (30)	299
2016	1,008	322	2,187 (3)	3,541 (25)	5,728 (11)	381
2017	974	290	1,833 (15)	3,191 (23)	5,024 (23)	334
2018	938	289	2,023 (7)	2,975 (29)	4,998 (25)	310
2019	949	317	2,223 (3)	3,582 (21)	5,805 (12)	402
2020	1,031	381	2,690 (2)	3,653 (23)	6,343 (2t)	491
2021	1,133	362	2,404 (5)	3,418 (24)	5,822 (17)	419

ALL-TIME DEFENSIVE YARDS AND RANKINGS

Year	Total Plays	First Downs	Rush Yards (Rank)	Net Pass Yards (Rank)	Total Yards (Rank)	Total Points
1960	995	282	1,027 (2)	3,874 (8)	4,901 (6)	285
1961	899	235	1,634 (6)	2,391 (2)	4,025 (2)	242
1962	880	217	1,569 (3)	2,561 (2)	4,130 (2)	270
1963	873	256	1,710 (7)	2,606 (3)	4,316 (6)	372
1964	896	267	1,961 (7)	3,280 (6)	5,241 (8)	355
1965	946	271	2,683 (8)	2,470 (2)	5,153 (8)	429
1966	881	244	1,833 (7)	3,162 (8)	4,995 (9)	396
1967	910	233	1,637 (7)	2,418 (3)	4,055 (4)	199
1968	854	198	1,704 (4)	1,671 (1)	3,375 (1)	248
1969	833	183	1,556 (5)	2,217 (2)	3,773 (2)	279
1970	840	227	1,793 (17)	2,605 (24)	4,398 (25)	352
1971	880	237	1,723 (11)	2,072 (10)	3,795 (9)	330
1972	894	263	2,591 (25)	2,143 (11)	4,734 (23)	380
1973	929	274	2,410 (23)	2,237 (20)	4,647 (24)	447
1974	919	268	2,050 (19)	2,375 (20)	4,425 (22)	282
1975	952	264	1,680 (3)	2,457 (17)	4,137 (11)	226
1976	935	226	2,072 (16)	1,915 (8)	3,987 (10)	273
1977 1978	933	247	1,815 (10)	2,142 (20)	3,957 (14)	230
	1,021 1,038	292 304	2,072 (9) 2,225 (17)	2,842 (24) 2,765 (14)	4,914 (17t) 4,990 (13)	298
1979 1980	932	259	• • • • • •			331 251
1981	1,084	325	1,811 (8) 2,411 (24)	2,801 (4) 3,315 (17)	4,612 (5) 5,726 (24)	355
1982	613	187	1,225 (23)	2,213 (25)	3,438 (28)	245
1983	1,031	332	2,787 (28)	2,845 (4)	5,632 (22)	460
1984	1,075	345	2,789 (28)	3,179 (11)	5,968 (27)	437
1985	1,091	356	2,814 (28)	3,341 (18)	6,155 (27)	412
1986	1,054	285	2,035 (20)	2,999 (8)	5,034 (13)	329
1987	976	287	1,848 (17)	3,145 (17)	4,993 (17)	349
1988	985	304	1,592 (4)	3,266 (13)	4,858 (8)	365
1989	940	314	1,669 (9)	3,542 (17)	5,211 (13)	412
1990	890	279	1,575 (8)	3,060 (14)	4,635 (11)	307
1991	984	280	1,540 (6)	3,208 (14)	4,748 (9)	251
1992	907	254	1,634 (9)	2,577 (3)	4,211 (3)	258
1993	1,003	289	1,273 (1)	3,601 (23)	4,874 (14)	238
1994	971	275	2,120 (28)	2,795 (2)	4,915 (9)	352
1995	983	267	1,526 (8)	3,125 (3)	4,651 (5)	324
1996	956	271	1,385 (2)	3,225 (13)	4,610 (6)	319
1997	992	292	1,573 (4)	3,658 (27)	5,231 (22)	310
1998	955	279	1,610 (9t)	3,511 (20)	5,121 (16)	320
1999	994	300	1,550 (10)	3,695 (25)	5,245 (17)	324
2000	908	215	1,390 (3)	2,423 (1)	3,813 (1)	191
2001	996	300	1,431 (5)	4,084 (31)	5,515 (25)	388
2002	974	297	1,424 (2)	3,540 (25)	4,964 (10)	324
2003	926	275	1,295 (1)	3,606 (30)	4,901 (12)	324
2004	977	318	1,917 (18)	3,807 (26)	5,724 (27)	439
2005	960	294	1,894 (22)	3,216 (17)	5,110 (19)	421
2006	1,062	329	2,313 (30)	3,602 (27)	5,915 (32)	400
2007	978	268	1,478 (5)	3,187 (10)	4,665 (5)	297
2008	1,022	276	1,502 (6)	3,196 (9)	4,698 (7)	234
<u>2009</u> 2010	1,038 1,139	323 356	1,711 (10t) 1,851 (20)	4,139 (31) 4,032 (29)	5,850 (28) 5,883 (26)	402 339
2010	1,139	324	2,053 (24)	3,629 (14)	5,682 (T-18)	317
2012	1,086	358	2,035 (24)	3,964 (26)	5,999 (27)	471
2012	1,000	329	1,795 (20)	3,612 (11)	5,407 (14)	381
2013	1,027	357	2,195 (31)	3,773 (15)	5,968 (27)	438
2015	1,003	317	1,797 (18)	3,678 (7)	5,475 (12)	423
2016	1,031	324	1,413 (2)	4,307 (30)	5,720 (20)	378
2017	1,046	323	1,420 (4)	3,828 (25)	5,248 (13)	356
2018	1,001	298	1,863 (18)	3,471 (6)	5,334 (8)	303
2019	1,056	335	1,672 (12)	4,080 (24)	5,752 (21)	331
2020	1,076	391	1,933 (19)	4,439 (29)	6,372 (28)	439
2021	1,039	331	1,438 (2)	4,169 (25)	5,607 (12)	354
			. ,	, ,	, ,	

2021 ATTENDANCE

2021 PRESEASON

Home Chicago Bears 64.079 **Preseason Home Total:** 64,079

Away

131,050
65,324
65,726

2021 REGULAR SEASON

<u>Home</u>	
Arizona Cardinals	67,216
Indianapolis Colts	67,914
Buffalo Bills	69,419
Kansas City Chiefs	69,484
New Orleans Saints	69,414
Houston Texans	67,395
Jacksonville Jaguars	67,808
San Francisco 49ers	69,361
Miami Dolphins	69,091
Regular Season Home Total:	617,102
Regular Season Home Average:	68,567

<u>Away</u>	
@ Seattle Seahawks	68,585
@ N.Y. Jets	70,232
@ Jacksonville Jaguars	58,282
@ Indianapolis Colts	59,175
@ L.A. Rams	71,785
@ New England Patriots	65,878
@ Pittsburgh Steelers	59,521
@ Houston Texans	66,722
Regular Season Away Total:	520,180
Regular Season Away Average:	65,023

2021 POSTSEASON

Home

Cincinnati Bengals 69,242 Postseason Home Total: 69,242 Postseason Home Average: 69,242

Total Attendance (18 games) – 1,206,524 Average – 67,029 **Regular Season Total** (17 games) – 1,137,282 Average – 66,899 Nissan Stadium Game Totals (10 games) - 686,344 . Average - 68,634



ATTENDANCE RECORDS

Total Combined Regular Season

1,137,282 (2021 - 17 games) 1,115,265 (2010 - 16 games) 1,098,921 (2007 - 16 games) 1,097,073 (2006 - 16 games) 1,097,039 (2000 - 16 games) 1,096,866 (2014 - 16 games) 1,092,094 (2018 - 16 games) 1,089,472 (2001 - 16 games) 1,088,061 (2008 - 16 games) 1,087,279 (2003 - 16 games) 1,086,095 (2009 - 16 games) 1,077,697 (2011 - 16 games) 1,070,701 (2012 – 16 games) 1,059,178 (2005 - 16 games) 1,057,807 (2013 – 16 games)

Total Home Regular Season

617,102 (2021 - 9 games) 553,192 (2005 - 8 games) 553,144 (2006-2014, 8 games per season) 551,210 (2004 - 8 games) 550,472 (2003 - 8 games) 550,437 (2002 - 8 games) 550,393 (2001 - 8 games) 547,524 (2000 - 8 games) 528,890 (1999 - 8 games) 525,214 (2017 - 8 games)

Regular Season Home Game

69,484 (vs. Kansas City, 2021) 69,419 (vs. Buffalo, 2021) 69,414 (vs. New Orleans, 2021) 69,363 (vs. New England, 2018)

Away Game

90,616 (at Dallas, 2010) 90,466 (at Dallas, 2018) 88,550 (at Washington, 2006)

Postseason Game

80,023 (at Buffalo, 1989)

Largest Nissan Stadium Attendance

69,484 (vs. Kansas City, 2021)

Largest Vanderbilt Stadium Attendance

41,121 (vs. Minnesota, 1998)

Largest Liberty Bowl Att. (Memphis)

50,677 (vs. Pittsburgh, 1997)

Largest Astrodome Att. (Houston)

64,934 (vs. Pittsburgh, 1992) 64,184 (vs. Kansas City, 1994)**

Largest Rice Stadium Att. (Houston)

52,580 (vs. N.Y. Jets, 1965) 36,375 (vs. Oakland, 1967)

Largest Jeppesen Stadium Att. (Houston)

37,981 (vs. Dallas Texans, 1962)*** 37,854 (vs. San Diego, 1961)

*AFC Wild Card Game **AFC Divisional Playoff ***AFL Championship Game

ALL-TIME REGULAR SEASON ATTENDANCE TOTALS

	YEARLY	TOTALS		l	HOME T	OTALS		l	AWAY T	OTALS	
Year	Attendance	Games	Average	Year	Attendance	Games	Average	Year	Attendance	Games	Average
1960	272,940	14	19,496	1960	140,136	7	20,019	1960	132,804	7	18,972
1961	316,379	14	22,599	1961	195,024	7	27,861	1961	121,355	7	17,336
1962	295,108	14	21,079	1962	200,285	7	28,612	1962	94,823	7	13,546
1963	337,235	14	24,088	1963	163,372	7	23,339	1963	173,863	7	24,838
1964	327,284	14	23,377	1964	141,777	7	20,254	1964	185,507	7	26,501
1965	450,249	14	32,161	1965	240,857	7	34,408	1965	209,392	7	29,913
1966	411,555	14	29,397	1966	177,896	7	25,414	1966	233,659	7	33,380
1967	447,385	14	31,956	1967	185,129	7	26,447	1967	262,256	7	37,465
1968	569,255	14	40,661	1968	283,383	7	40,483	1968	285,872	7	40,839
<u>1969</u>	599,862	14	42,847	<u>1969</u>	309,420	7	44,203	<u>1969</u>	290,442	7	41,492
1970	659,432	14	47,102	1970	294,425	7	42,061	1970	365,007	7	52,144
1971 1972	658,611 684,790	14 14	47,044 48,914	1971 1972	289,954 285,851	7 7	41,422 40,836	1971 1972	368,657	7 7	52,665 56,001
1972	593,244	14	40,914	1972	219,386	7	31,341	1972	398,939 373,858	7	56,991 53,408
1973	614,609	14	43,901	1973	237,403	7	33,915	1973	377,206	7	53,887
1975	718,775	14	51,341	1975	336,458	7	48,065	1975	382,317	7	54,617
1976	713,217	14	50,944	1976	331,895	7	47,414	1976	381,322	7	54,475
1977	721,334	14	51,524	1977	345,820	7	49,403	1977	375,514	7	53,645
1978	872,727	16	54,545	1978	411,652	8	51,457	1978	461,075	8	57,634
1979	855,514	16	53,470	1979	396,580	8	49,573	1979	458,934	8	57,367
1980	898,625	16	56,164	1980	398,699	8	49,837	1980	499,926	8	62,491
1981	845,112	16	52,280	1981	355,259	8	44,407	1981	489,853	8	61,232
1982	402,513	9	44,724	1982	200,340	5	40,068	1982	202,173	4	50,543
1983	707,215	16	44,201	1983	321,440	8	40,180	1983	385,775	8	48,222
1984	707,644	16	44,228	1984	323,533	8	40,442	1984	384,111	8	48,014
1985	734,041	16	45,878	1985	329,445	8	41,181	1985	404,596	8	50,575
1986	693,294	16	43,331	1986	303,786	8	37,973	1986	389,508	8	48,689
1987	685,703	15	45,714	1987	259,875	7	37,125	1987	425,828	8	53,229
1988	845,396	16	52,838	1988	365,981	8	45,748	1988	479,415	8	59,927
1989	889,424	16	55,589	<u>1989</u>	451,027	8	56,378	<u>1989</u>	438,397	8	54,800
1990	917,819	16	57,364	1990	449,275	8	56,159	1990	468,544	8	58,568
1991	921,346	16	57,584	1991	482,726	8	60,341	1991	438,620	8	54,828
1992	965,366	16	60,335	1992	479,428	8	59,928	1992	485,938	8	60,743
1993 1994	944,071 822,738	16 16	59,004 51,421	1993 1994	452,522 353,514	8 8	56,565	1993 1994	491,549	8 8	61,444 58,653
1994	764,253	16	47,766	1994	288,860	8	44,189 36,108	1994	469,224 475,393	8	59,424
1995	604,633	16	37,790	1995	254,600	8	31,825	1995	350,033	8	43,754
1997	683,765	16	42,735	1997	224,757	8	28,095	1997	459,008	8	57,376
1998	791,806	16	49,487	1998	299,555	8	37,444	1998	492,251	8	61,531
1999	1,017,727	16	63,608	1999	528,890	8	66,111	1999	488,837	8	61,105
2000	1,097,039	16	68,565	2000	547,524	8	68,441	2000	549,515	8	68,689
2001	1,089,472	16	68,092	2001	550,393	8	68,799	2001	539,079	8	67,385
2002	1,050,989	16	65,687	2002	550,437	8	68,805	2002	500,552	8	62,569
2003	1,087,279	16	67,955	2003	550,472	8	68,809	2003	536,807	8	67,101
2004	1,051,730	16	65,733	2004	551,210	8	68,901	2004	500,520	8	62,565
2005	1,059,178	16	66,199	2005	553,192	8	69,149	2005	505,986	8	63,248
2006	1,097,073	16	68,567	2006	553,144	8	69,143	2006	543,929	8	67,991
2007	1,098,921	16	68,683	2007	553,144	8	69,143	2007	545,777	8	68,222
2008	1,088,061	16	68,004	2008	553,144	8	69,143	2008	534,917	8	66,865
2009	1,086,095	16	67,881	2009	553,144	8	69,143	2009	532,951	8	66,619
2010	1,115,265	16	69,704	2010	553,144	8	69,143	2010	562,121	8	70,265
2011	1,077,697	16	67,356	2011	553,144	8	69,143	2011	524,553	8	65,569
2012	1,070,701	16	66,919	2012	553,144	8	69,143	2012	517,557	8	64,695
2013 2014	1,057,807 1,096,866	16 16	66,113 68,554	2013 2014	553,144 553,144	8 8	69,143 69,143	2013 2014	504,663 543,722	8 8	63,083 67,965
2014	1,096,666	16	65,335	2014	498,435	8	62,304	2014	546,924	8	68,366
2015	1,016,507	16	63,532	2015	517,273	8	63,532	2015	499,234	8	62,404
2017	1,040,119	16	65,007	2010	525,214	8	65,652	2010	514,905	8	64,363
2018	1,092,094	16	68,256	2018	516,161	8	64,520	2018	575,933	8	71,992
2019	1,047,496	16	65,469	2019	516,074	8	64,509	<u>2019</u>	531,422	8	66,428
2020	135,103	16	8,444	2020	84,527	8	10,566	2020	50,576	8	6,322
2021	1,137,282	17	66,899	2021	617,102	9	68,567	2021	520,180	8	65,023
Totals	49,800,129	949	52,476	Totals	23,966,525	475	50,456	Totals	25,833,604	474	54,501



TENNESSEE TITANS PLAYOFF HISTORY AND RECORDS

FRANCHISE PLAYOFF GAME HISTORY

OF 1 OC 117 :	D 437				DES		ORE
SEASON/DATE	DAY	ROUND	OPPONENT	SITE Coach Law Burnlana	RESULT	TITANS	OPP.
01/01/61	r season, 6- Sunday			Coach Lou Rymkus) Houston (Jeppesen Stadium)	W	24	16
	,	AFL Championship		ead Coaches 5 games Lou Rymkus, 9 g			10
12/24/61	Sunday	AFL Championship		San Diego (Balboa Stadium)	W	10	3
			•	Coach Frank "Pop" Ivy)	••	10	Ü
12/23/62	Sunday	AFL Championship	•	,	L (2 OT)	17	20
	,			ad Coach Wally Lemm)	(- /		
12/31/67	Sunday	AFL Championship		Oakland (Alameda County Coliseum)	L	7	40
1969 (6-6-2 regula	ar season, 4	-2-1 home, 2-4-1 road,	Second Place AFL Eas	t, Head Coach Wally Lemm)			
12/21/69	Sunday	AFL Divisional	at Oakland	Oakland (Alameda County Coliseum)	L	7	56
1978 (10-6 regular	r season, 5-	3 home, 5-3 road, Sec	ond Place AFC Central,	Head Coach O.A. "Bum" Phillips)			
12/24/78	Sunday	Wild Card	at Miami	Miami (Orange Bowl)	W	17	9
12/31/78	Sunday	Divisional	at New England	New England (Schaefer Stadium)	W	31	14
01/07/79	Sunday	Conference	at Pittsburgh	Pittsburgh (Three Rivers Stadium)	L	5	34
				Head Coach O.A. "Bum" Phillips)			
12/23/79	Sunday	Wild Card	DENVER	Houston (Astrodome)	W	13	7
12/29/79	Saturday	Divisional	at San Diego	San Diego (San Diego Stadium)	W	17	14
01/06/80	Sunday	Conference	at Pittsburgh	Pittsburgh (Three Rivers Stadium)	L	13	27
				al, Head Coach O.A. "Bum" Phillips)		_	
12/28/80	Sunday	Wild Card	at Oakland	Oakland (Alameda County Coliseum)	L	7	27
` .	,	,	•	Head Coach Jerry Glanville)	M (OT)	00	00
01/03/88	Sunday	Wild Card	SEATTLE	Houston (Astrodome)	W (OT)	23	20
01/10/88	Sunday	Divisional	at Denver	Denver (Mile High Stadium)	L	10	34
				ntral, Head Coach Jerry Glanville)	14/	0.4	00
12/24/88	Saturday	Wild Card Divisional	at Cleveland	Cleveland (Cleveland Stadium)	W L	24 10	23
01/01/89	Sunday		at Buffalo	Buffalo (Rich Stadium) tral, Head Coach Jerry Glanville)	L	10	17
12/31/89	Sunday	Wild Card	PITTSBURGH	Houston (Astrodome)	L (OT)	23	26
	,			, Head Coach Jack Pardee)	L(O1)	25	20
01/06/91	Sunday	Wild Card	at Cincinnati	Cincinnati (Riverfront Stadium)	L	14	41
	•			ad Coach Jack Pardee)	_	14	41
12/29/91	Sunday	Wild Card	NY JETS	Houston (Astrodome)	W	17	10
01/04/92	Saturday	Divisional	at Denver	Denver (Mile High Stadium)	Ĺ	24	26
	•			Head Coach Jack Pardee)	_		20
01/03/93	Sunday	Wild Card	at Buffalo	Buffalo (Rich Stadium)	L (OT)	38	41
	,			ead Coach Jack Pardee)	_ ()		
01/16/94	Sunday	Divisional	KANSAS CITY	Houston (Astrodome)	L	20	28
1999 (13-3 regular	•	0 home, 5-3 road, Sec		Head Coach Jeff Fisher)			
01/08/00	Saturday	Wild Card	BUFFALO	Tennessee (LP Field)	W	22	16
01/16/00	Sunday	Divisional	at Indianapolis	Indianapolis (RCA Dome)	W	19	16
01/23/00	Sunday	Conference	at Jacksonville	Jacksonville (Alltel Stadium)	W	33	14
01/30/00	Sunday	Super Bowl XXXIV	ST. LOUIS	Atlanta (Georgia Dome)	L	16	23
2000 (13-3 regular	r season, 7-	1 home, 6-2 road, Firs	t Place AFC Central, He	ad Coach Jeff Fisher)			
01/07/01	Sunday	Divisional	BALTIMORE	Tennessee (LP Field)	L	10	24
2002 (11-5 regular	r season, 6-	2 home, 5-3 road, Firs	t Place AFC South, Hea	d Coach Jeff Fisher)			
01/11/03	Saturday	Divisional	PITTSBURGH	Tennessee (LP Field)	W (OT)	34	31
01/19/03	Sunday	Conference	at Oakland	Oakland (Network Associates Coliseum)	L	24	41
2003 (12-4 regular	r season, 7-	1 home, 5-3 road, Sec	ond Place AFC South, I	Head Coach Jeff Fisher)			
01/03/04	Saturday	Wild Card	at Baltimore	Baltimore (M&T Bank Stadium)	W	20	17
01/10/04	Saturday	Divisional	at New England	New England (Gillette Stadium)	L	14	17
				ad Coach Jeff Fisher)			
01/06/08	Sunday	Wild Card	at San Diego	San Diego (Qualcomm Stadium)	L	6	17
			t Place AFC South, Hea				
01/10/09	Saturday	Divisional	BALTIMORE	Tennessee (LP Field)	L	10	13
,			•	ead Coach Mike Mularkey)			
01/06/18	Saturday	Wild Card	at Kansas City	Kansas City (Arrowhead Stadium)	W	22	21
01/13/18	Saturday	Divisional	at New England	New England (Gillette Stadium)	L	14	35
`	•		•	ead Coach Mike Vrabel)	144	20	40
01/04/20	Saturday	Wild Card	at New England	New England (Gillette Stadium)	W	20	13
01/11/20	Saturday	Divisional	at Baltimore	Baltimore (M&T Bank Stadium)	W	28	12
01/19/20	Sunday	Conference	at Kansas City	Kansas City (Arrowhead Stadium)	L	24	35
01/10/21		Wild Card	BALTIMORE	d Coach Mike Vrabel)	L	12	20
	Sunday r season, 7-			Tennessee (Nissan Stadium) d Coach Mike Vrabel)	L	13	20
01/22/22	Saturday	Divisional	CINCINNATI	Tennessee (Nissan Stadium)	L	16	19
- · · · · · · · · · · · · · · · · · · ·					_		. •

All-Time Playoff Record: 17-23 (6-7 home, 11-15 road, 0-1 neutral site)

ALL-TIME PLAYOFF LEADERS

CAREER RUSHING YARDS									
Player	Games	Att	Yds	Avg	TD				
 Eddie George 	9	206	776	3.8	5				
2. Derrick Henry	7	156	732	4.7	4				
Earl Campbell	6	135	420	3.1	4				
Steve McNair	9	54	349	6.5	6				
Lorenzo White	7	76	264	3.5	1				
Allen Pinkett	6	47	219	4.7	1				
Tim Wilson	7	54	174	3.2	0				
8. Alonzo Highsmith	5	26	149	5.7	0				
Mike Rozier	4	48	147	3.1	2				
10. Billy Cannon	3	44	135	3.1	0				
Rob Carpenter	4	39	135	3.5	0				

CAREER RECEPTIONS

Pla	ayer	Games	No	Yds	Avg	TD
1.	Ernest Givins	10	60	774	12.9	8
2.	Haywood Jeffires	8	41	513	12.5	3
3.	Drew Hill	8	38	513	13.5	1
4.	Frank Wycheck	9	37	313	8.5	1
5.	Curtis Duncan	9	34	274	8.1	2
6.	Derrick Mason	9	29	312	10.8	1
7.	Tim Wilson	7	24	202	8.4	1
8.	Eddie George	9	23	149	6.5	0
9.	Mike Barber	7	16	329	20.6	2
	A.J. Brown	5	16	289	18.1	2
10	. Rob Carpenter	4	15	98	6.5	0
	Corey Davis	6	15	166	11.1	3

CAREER PASSING YARDS

Player	Games	Att	Cmp	Pct	Yds	TD	Int	Rate
1. Warren Moon	9	351	230	65.5	2,578	15	12	87.3
2. Steve McNair	9	282	166	58.9	1,591	6	9	68.4
3. Dan Pastorini	5	116	71	61.2	954	4	8	70.1
4. Ryan Tanneh	ill 5	110	69	62.7	754	7	5	85.2
George Bland	a 3	117	57	48.7	722	5	10	47.0
Marcus Mariot	a 5	69	42	60.9	463	4	1	94.1
7. Pete Beathard	1 2	81	33	40.7	351	2	4	41.7
Kerry Collins	1	42	26	61.9	281	0	1	71.6
Ken Stabler	1	26	15	57.7	243	0	2	57.1
10. Cody Carlson	2	33	16	48.5	165	2	1	70.9
11. Vince Young	1	29	16	55.2	138	0	1	53.5
12. Gifford Nielser	ո 4	24	13	54.2	129	1	2	48.8

CAREER SCORING

Player	Games	TD	PAT	FG	Total
1. Al Del Greco	9	0	21	14	63
Ernest Givins	10	8	0	0	48
Steve McNair	9	6	0	0	36
Tony Zendejas	5	0	9	9	36
Toni Fritsch	7	0	11	8	35
Eddie George	5	5	0	0	30
Earl Campbell	4	4	0	0	24
Derrick Henry	7	4	0	0	24
8. Haywood Jeffires	8	3	0	0	18
Corey Davis	6	3	0	0	18
10. George Blanda	3	0	6	3	15
Joe Nedney	2	0	6	3	15

CAREER FIELD GOALS

Player	Games	Made	Att	Pct	Lg
1. Al Del Greco	9	14	22	63.6	53
Tony Zendejas	5	9	14	64.3	49
Toni Fritsch	7	8	10	80.0	35
Rob Bironas	2	3	5	60.0	44
George Blanda	3	3	6	50.0	46
Joe Nedney	2	3	4	75.0	42
7. Gary Anderson	2	2	3	66.7	46
Stephen Gostkows	ski 1	2	2	100.0	45

CAREER PUNTING AVERAGE

Player		ayer	Games	Punt	Yds	Avg	TB	In20	Lg					
	1.	Brett Kern	7	34	1,570	46.2	4	17	63					
	2.	Greg Montgomery	/ 8	27	1,149	42.6	3	4	59					
	3.	Ode Burrell	1	11	455	41.4	-	-	57					
	4.	Craig Hentrich	11	51	2,090	41.0	4	17	66					
	5.	Cliff Parsley	7	40	1,607	40.2	-	-	56					
	6.	Jeff Gossett	2	6	239	39.8	0	1	57					
	7.	Jim Norton	4	18	707	39.3	-	-	53					
	8	Charlie Milstead	1	5	170	34 0	_	_	43					

CAREER KICKOFF RETURN YARDS

Player	Games	No	Yds	Avg	TD
Derrick Mason	9	17	492	28.9	1
Bobby Jancik	2	9	239	26.6	0
Allen Pinkett	8	13	221	17.0	0
John Simon	2	9	201	22.3	0
Justin McCareins	4	8	148	18.5	0
Adoree' Jackson	6	6	126	21.0	0
Johnnie Dirden	2	5	109	21.8	0
Lorenzo White	7	7	108	15.4	0
Robert Woods	3	5	104	20.8	0
10. Ode Burrell	2	4	89	22.3	0
11. Zeke Moore	1	3	87	29.0	0

CAREER INTERCEPTIONS

Player	Games	No	Yds	Avg	TD
Vernon Perry	4	6	75	12.5	1
Gregg Bingham	5	3	38	12.7	0
Bubba McDowell	6	3	90	30.0	1
Mike Reinfeldt	5	3	35	11.7	0
Richard Johnson	4	2	25	12.5	0
Samari Rolle	9	2	17	8.5	0
Greg Stemrick	5	2	0	0.0	0

8. (25 players tied with one interception including **Kevin Byard** and **Amani Hooker**)

CAREER SACKS (SINCE 1970)

Player	No
Elvin Bethea	5.0
Andy Dorris	5.0
3. Harold Landry III	4.5
Jason Fisk	3.5
William Fuller	3.0
Jevon Kearse	3.0
Jeffery Simmons	3.0

CAREER TACKLES (SINCE 1974)

Player		No
1.	Al Smith	55
2.	Keith Bulluck	48
3.	Gregg Bingham	45
4.	Kevin Byard	44
5.	John Grimsley	41

INDIVIDUAL PLAYOFF RECORDS: SERVICE

Most Games, Head Coach

- 11 Jeff Fisher, 1999-08
- 7 O.A. "Bum" Phillips, 1978-80
- 5 Jerry Glanville, 1987-89
- 5 Jack Pardee, 1990-93
- 5 Mike Vrabel, 2018-21

Most Games Won, Head Coach

- 5 Jeff Fisher, 1999-08
- 4 O.A. "Bum" Phillips, 1978-80
- 2 Jerry Glanville, 1987-89

2 Mike Vrabel, 2019

Most Games Lost, Head Coach

- 6 Jeff Fisher, 1999-08
- 4 Jack Pardee, 1990-93
- 3 Jerry Glanville, 1987-89
- 3 O.A. "Bum" Phillips, 1978-80
- 3 Mike Vrabel, 2018-21

INDIVIDUAL PLAYOFF RECORDS: SCORING

POINTS

Most Points, Career

- 63 Al Del Greco, (21 PAT, 14 FG)
- 48 Ernest Givins, (8 TD)
- 36 Steve McNair, (6 TD)
- 35 Toni Fritsch, (11 PAT, 8 FG)
- 33 Tony Zendejas, (9 PAT, 8 FG)

Most Points, Game

- 13 Al Del Greco, @ Indianapolis, 1/16/00
- 12 Mike Barber, @ New England, 12/31/78
- 12 Allen Pinkett, @ Cleveland, 12/24/88
- 12 Ernest Givins, vs. Pittsburgh, 12/31/89
- 12 Ernest Givins, @ Cincinnati, 1/6/91
- 12 Ernest Givins, vs. NY Jets, 12/29/91
- 12 Havwood Jeffires. @ Buffalo. 1/3/93
- 12 Steve McNair, @ Jacksonville, 1/23/00
- 12 Steve McNair, @ Oakland, 1/19/03
- 12 Corey Davis, @ New England 1/13/18

Most Points, Opponent, Game

- 18 Andre Reed, @ Buffalo, 1/3/93
- 16 George Blanda, @ Oakland, 12/31/67
- 14 Gary Anderson, vs. Pittsburgh, 12/31/89
- 13 Evan McPherson, vs. Cincinnati 1/22/22
- 12 James White, @ New England, 1/13/18
- 12 Tyreek Hill, @ Kansas City, 1/19/20

TOTAL TOUCHDOWNS

Most Touchdowns, Career

- 8 Ernest Givins, (8 receiving)
- Steve McNair, (6 rushing)Eddie George, (5 rushing)
- 5 Eddie George, (5 rushing)4 Earl Campbell, (4 rushing)
- 4 **Derrick Henry**, (4 rushing)
- 3 Haywood Jeffires, (3 receiving)
- 3 Corey Davis, (3 receiving)

Most Touchdowns, Game

- Mike Barber, @ New England, 12/31/78
- 2 Allen Pinkett, @ Cleveland, 12/24/88

- 2 Ernest Givins, vs. Pittsburgh, 12/31/89
- 2 Ernest Givins, @ Cincinnati, 1/6/91
- 2 Ernest Givins, vs. NY Jets, 12/29/93
- 2 Haywood Jeffires, @ Buffalo, 1/3/93
- 2 Steve McNair, @ Jacksonville, 1/23/00
- 2 Eddie George, vs. St. Louis, 1/30/00
- 2 Steve McNair, @ Oakland, 1/19/03
- 2 Corey Davis, @ New England, 1/13/18

Most Touchdowns, Opponent, Game

3 Andre Reed, @ Buffalo, 1/3/91

Most Consecutive Games Scoring Touchdown

- 3 Ernest Givins, 1989-91
 - 3 Eddie George, 1999-02
 - 2 7 times, last by A.J. Brown, 2020-21

POINTS AFTER TOUCHDOWN

Most Attempts, Career

- 21 Al Del Greco, 1991-93, 99-00
- 11 Toni Fritsch, 1979-80
- 9 Tony Zendejas, 1987-89
- 9 Greg Joseph, 2019

Most Attempts, Game

- 5 Al Del Greco, @ Buffalo, 1/3/93
- 4 Toni Fritsch, @ New England, 12/31/78
- 4 Al Del Greco, @ Jacksonville, 1/23/00
- 4 Joe Nedney, vs. Pittsburgh, 1/11/03
- 4 Greg Joseph, @ Baltimore 1/11/20

Most Made, Career

- 21 Al Del Greco, 1991-93, 99-00
- 11 Toni Fritsch, 1978-80
- 9 Tony Zendejas, 1987-89
- 9 Greg Joseph, 2019

Most Made, Game

- 5 Al Del Greco, @ Buffalo, 1/3/93
- 4 Al Del Greco, @ Indianapolis,
- 4 Toni Fritsch, @ New England, 12/31/78
- 4 Al Del Greco, @ Jacksonville, 1/23/00
- 4 Joe Nedney, vs. Pittsburgh, 1/11/03
- 4 Greg Joseph, @ Baltimore 1/11/20

Most Made, Opponent, Game

- 8 George Blanda, @ Oakland, 12/21/69
- 5 Jim Breech, @ Cincinnati, 1/6/91
- 5 Steve Christie, @ Buffalo, 1/3/93
 - Sebastian Janikowski, @ Oakland, 1/19/03
- 5 Harrison Butker, @ Kansas City, 1/19/20

Most Made, No Misses, Career

5

- 21 Al Del Greco, 1991-93, 99-00
- 11 Toni Fritsch, 1978-80
- 9 Tony Zendejas, 1987-89
- 9 Greg Joseph, 2019

FIELD GOALS

Most Attempted, Career

- 22 Al Del Greco, 1991-93, 99-00
- 14 Tony Zendejas, 1987-89
- 9 Toni Fritsch, 1978-80

Most Attempted, Game

- 5 Tony Zendejas, vs. Seattle, 1/3/89
- 4 Al Del Greco, @ Indianapolis, 1/16/00
- 4 Al Del Greco, vs. Baltimore, 1/7/01
- 4 Tony Zendejas, vs. Pittsburgh, 12/31/88
- 4 Jeff Reed, vs. Pittsburgh, 1/11/03

Most Attempted, Opponent, Game

- 4 Jeff Wilkins, vs. St. Louis, 1/30/00
- 4 Roy Gerela, @ Pittsburgh, 1/7/79 4 Gary Anderson, vs. Pittsburgh,
 - Gary Anderson, vs. Pittsburgh, 12/31/89
- 4 Evan McPherson, vs. Cincinnati 1/22/22

Most Made, Career

- 14 Al Del Greco. 1991-93. 99-00
- 9 Tony Zendejas, 1987-89
- 7 Toni Fritsch, 1978-80

Most Made, Game

- 4 Al Del Greco, @ Indianapolis,
- 3 Al Del Greco, vs. Buffalo, 1/8/00
- 3 Tony Zendejas, vs Seattle, 1/3/88
- 3 Tony Zendejas, vs Pittsburgh, 12/31/89

Most Made, Opponent, Game

4 Roy Gerela, @ Pittsburgh, 1/7/79

INDIVIDUAL PLAYOFF RECORDS: SCORING

- 4 Evan McPherson, vs. Cincinnati 1/22/22
- 3 Mike Vanderjagt, @ Indianapolis, 1/16/00
- 3 Jeff Wilkins, vs. St. Louis, 1/30/00
- 3 Ben Agajanian, vs. LA Chargers,
- Matt Bahr. @ Cleveland, 12/24/88 3
- 3 Jeff Reed, vs. Pittsburgh, 1/11/03

Most Consecutive Games Made

- Al Del Greco, 1991-93, 99-00
- 6 Toni Fritsch, 1978-80
- Tony Zendejas, 1987-89 5

Longest Field Goal

- Al Del Greco, vs. NY Jets, 12/29/91 53 49 Al Del Greco, @ Indianapolis,
- 1/16/00
- 49 Tony Zendejas, vs. Seattle, 1/3/88
- 49 Tony Zendejas, @ Cleveland, 12/24/88
- 49 Al Del Greco, vs. Kansas City, 1/16/94
- 49 Ryan Succop, @ Kansas City,

Highest Field Goal Percentage (5 attempts)

- Toni Fritsch, 6 games (7-9) 77.8 Tony Zendejas, 5 games (9-14) 64.3
- 63.6 Al Del Greco, 9 games (14-22)

SAFETIES

Most. Career

- Jevon Kearse, 1999
- Ted Washington, 1979

Most, Game

- Jevon Kearse, vs. Buffalo, 1/8/00
- Ted Washington, @ Pittsburgh,

1/7/79

INDIVIDUAL PLAYOFF RECORDS: RUSHING

RUSHING ATTEMPTS

Most Attempts, Career

- Eddie George, 9 games 206 Derrick Henry, 7 games 156 135 Earl Campbell, 8 games Lorenzo White, 7 games 76 Steve McNair, 9 games 54
- Most Attempts, Game
 - 34 Derrick Henry, @ New England,
 - 30 Derrick Henry, @ Baltimore,
 - 1/11/20 29 Eddie George, vs. Buffalo, 1/8/00
 - 28 Eddie George, vs. St. Louis, 1/30/00
 - 27 Earl Campbell, @ New England, 12/31/78
 - Earl Campbell, @ Oakland, 27 12/23/80
 - 27 Eddie George, vs. Baltimore, 1/7/01
 - Eddie George, @ Baltimore, 1/3/04 25
 - Derrick Henry, @ Kansas City, 23 1/6/18

RUSHING YARDS

Most Yards Gained, Career

Eddie George, 9 games 776 732 Derrick Henry, 7 games 420 Earl Campbell, 8 games 349 Steve McNair, 9 games Lorenzo White, 7 games 264 Allen Pinkett, 6 games 219

Most Yards Gained, Game

Derrick Henry, @ Baltimore, 195 1/11/20

- 182 Derrick Henry, @ New England, 1/4/20
- 162 Eddie George, @ Indianapolis, 1/16/00
- 156 Derrick Henry, @ Kansas City, 1/6/18
- 118 Earl Campbell, @ New England, 12/31/78
- 106 Eddie George, vs. Buffalo, 1/8/00

Longest Run From Scrimmage

- Eddie George, @ Indianapolis, 68t 1/16/00
- 66 Derrick Henry, @ Baltimore, 1/11/20
- 51 Steve McNair, @ Jacksonville, 1/23/00
- 45 D'Onta Foreman, vs. Cincinnati,
- Earl Campbell, @ New England, 35 12/31/78
- 35 Derrick Henry, @ Kansas City, 1/6/18

Highest Average Gain, Career (40 carries)

- Steve McNair, 9 games (54-349) 6.46 4.69 Derrick Henry, 7 games (156-732)
- 4.66 Allen Pinkett, 6 games (47-219) Eddie George, 9 games (206-776) 3.77
- 3.47 Lorenzo White, 5 games (76-264)
- 3.11 Earl Campbell, 8 games (135-420)

Highest Average Gain, Game (10 carries)

- Derrick Henry vs. Kansas City, 6.78 1/6/18 (23-156)
- 6.55 Chris Johnson, vs. Baltimore, 1/10/09 (11-72)
- Derrick Henry, @ Baltimore, 6.50 1/11/20 (30-195)

- 6.23 Eddie George, @ Indianapolis, 1/16/00 (26-162)
- 5.35 Derrick Henry, @ New England, 1/4/20 (34-182)
- Earl Campbell, @ New England, 4.37 12/31/78 (27-118)

RUSHING TOUCHDOWNS

Most Touchdowns, Career

- 6 Steve McNair, 9 games
- Eddie George, 9 games 5
- 4 Earl Campbell, 8 games
- 4 Derrick Henry, 7 games
- 2 Mike Rozier, 4 games

Most Touchdowns, Game

- Eddie George, vs. St. Louis, 1/30/00
- 2 Steve McNair, @ Jacksonville, 1/23/00
- 2 Steve McNair, @ Oakland, 1/19/03
- 1 22 times, last by Derrick Henry vs. Cincinnati, 1/22/22

Most Consecutive Games Rushing for TD's

- Eddie George, 1999-02 3
- 2 Chris Brown, 2004
- 2 Steve McNair, 2002
- 2 Earl Campbell, 1978

INDIVIDUAL PLAYOFF RECORDS: PASSING

PASSER RATING

Passer Rating, Career (min. 100 attempts)

87.3 Warren Moon, 9 games
85.2 Ryan Tannehill, 5 games
72.3 Dan Pastorini, 5 games
68.4 Steve McNair, 9 games

PASS ATTEMPTS

Most Passes Attempted, Career

Warren Moon, 9 games
Steve McNair, 9 games
George Blanda, 3 games
Dan Pastorini, 5 games

Most Passes Attempted, Game

Warren Moon, @ Buffalo, 1/3/93Warren Moon, vs. Pittsburgh,

12/31/89

46 George Blanda, vs. Dallas Texans, 12/23/62

46 Pete Beathard, @ Oakland, 12/21/69

46 Steve McNair, vs. Baltimore, 1/7/01

PASS COMPLETIONS

Most Completions, Career

Warren Moon, 9 games
Steve McNair, 9 games
Dan Pastorini, 5 games
Ryan Tannehill, 5 games
George Blanda, 3 games

Most Completions, Game

36 Warren Moon, @ Buffalo, 1/3/93
32 Warren Moon, vs. Kansas City, 1/16/94
29 Warren Moon, vs. Pittsburgh, 12/31/89

COMPLETION PERCENTAGE

Highest Completion Percentage, Career (100 att)

65.5 Warren Moon, 9 games
62.7 Ryan Tannehill, 5 games
61.2 Dan Pastorini, 5 games
58.9 Steve McNair, 9 games

Highest Completion Percentage, Game (10 att)

80.0 Dan Pastorini, @ New England, 12/31/78 (12-15)

75.0 Warren Moon, @ Denver, 1/4/92 (27-36)

74.4 Warren Moon, vs. Kansas City, 1/16/94 (32-43)

PASSING YARDS

Most Yards Gained, Career

2,578 Warren Moon, 9 games
1,591 Steve McNair, 9 games
954 Dan Pastorini, 5 games
754 Ryan Tannehill, 5 games
722 George Blanda, 3 games

Most Yards Gained, Game

371 Warren Moon, @ Buffalo, 1/3/93
338 Steve McNair, vs. Pittsburgh, 1/11/03
325 Warren Moon, @ Denver, 1/4/92
315 Warren Moon, vs. Pittsburgh,

12/31/89

Most Games, 300 or More Yards Passing, Career

4 Warren Moon, 9 games

Most Consec. Games, 300 or More Yards Passing

3 Warren Moon, 1991-93

Longest Pass Completion

88t George Blanda (to Billy Cannon), vs. LA Chargers. 1/1/61

71t Dan Pastorini (to Ken Burrough), @ N.E., 12/31/78

55 Dan Pastorini (to Mike Barber), @ Miami, 12/24/78

49t Steve McNair (to Justin McCareins), @ Balt., 1/3/04

Highest Average Gain, Career (100 attempts)

8.22 Dan Pastorini, 5 games (116-954)
7.31 Warren Moon, 9 games (351-2578)
6.85 **Ryan Tannehill**, 5 games (110-754)
6.17 George Blanda, 3 games (117-722)

Highest Average Gain, Game (20 attempts)

10.55 Dan Pastorini, @ New England, 12/31/78

9.17 **Ryan Tannehill**, vs. Cincinnati, 1/22/22

9.03 Warren Moon, @ Denver, 1/4/92

8.53 Warren Moon, vs. Seattle, 1/3/88

TOUCHDOWN PASSES

Most Touchdown Passes, Career

Warren Moon, 9 gamesRyan Tannehill, 5 games

Steve McNair, 9 gamesGeorge Blanda, 3 games

George Blanda, 3 gameDan Pastorini, 5 games

4 Marcus Mariota, 5 games

Most Touchdown Passes, Game

Warren Moon, @ Buffalo, 1/3/93George Blanda, vs. LA Chargers

3 George Blanda, vs. LA Chargers, 1/1/61

3 Dan Pastorini, @ New England, 12/31/78

3 Warren Moon, @ Denver, 1/4/92

Most Consecutive Games Touchdown Pass

Ryan Tannehill, 2019-21
 Steve McNair, 2002-03
 Warren Moon, 1991-93

3 George Blanda, 1960-62

3 Warren Moon, 1987-88

PASSES HAD INTERCEPTED

Lowest Percentage, Passes Had Intercepted, Career (100 attempts)

3.19 Steve McNair, 9 games (282-9)

3.42 Warren Moon, 9 games (351-12)

4.54 Ryan Tannehill, 5 games (110-5)

6.90 Dan Pastorini, 5 games (116-8)

8.54 George Blanda, 3 games (117-10)

Most Attempts Without Interception, Game

Warren Moon, vs. Pittsburgh, 12/31/89

Marcus Mariota, @ New England, 1/13/18

36 Steve McNair, vs. St. Louis, 1/30/99

36 Steve McNair, @ Oakland, 1/19/0331 Ryan Tannehill, @ Kansas City,

31 Ryan Tannehill, @ Kansas City 1/19/20

29 Dan Pastorini, @ Miami, 12/24/78

Most Passes Had Intercepted, Career

12 Warren Moon, 9 games

George Blanda, 3 gamesSteve McNair, 9 games

9 Steve McNair, 9 games8 Dan Pastorini, 5 games

5 Ryan Tannehill, 5 games

Kyan ranneniii, 5 games

Most Passes Had Intercepted, Game

5 George Blanda, @ San Diego, 12/25/61

5 George Blanda, vs. Dallas Texans, 12/23/62

5 Dan Pastorini, @ Pittsburgh, 1/7/79

INDIVIDUAL PLAYOFF RECORDS: RECEIVING

RECEPTIONS

Most Receptions, Career

Ernest Givins, 1987-93 Haywood Jeffires, 1988-93 41 Drew Hill, 1987-91 38

29 Derrick Mason, 1997-03

Most Receptions, Game

Ernest Givins, vs. Pittsburgh, 11 12/31/89

10 Frank Wycheck, vs. Pittsburgh, 1/11/03

10 Justin Gage, vs. Baltimore, 1/10/09

9 Drew Hill, vs. NY Jets, 12/29/91

9 Ernest Givins, @ Buffalo, 1/3/93

9 Havwood Jeffires. vs. Kansas Citv. 1/16/94

Most Consecutive Games, Pass Receptions

Haywood Jeffires, 1988-93

7 Frank Wycheck, 1999-2002

6 Ernest Givins, 1989-93

Derrick Mason, 1999-2003 6 Derrick Henry, 2017-20

Jonnu Smith, 2017-20

YARDS GAINED

Most Yards Gained, Career

774 Ernest Givins, 8 games

Drew Hill, 7 games 513

513 Haywood Jeffires, 7 games

312 Derrick Mason, 9 games

Most Yards Gained, Game

142 A.J. Brown, vs. Cincinnati, 1/22/22

Ernest Givins, vs. Pittsburgh, 136 12/31/89

135 Justin Gage, vs. Baltimore, 1/10/09

128 Billy Cannon, vs. L.A., 1/1/61

123 Frank Wycheck, vs. Pittsburgh, 1/11/03

117 Ernest Givins. @ Buffalo. 1/3/93

Most Games, 100 or More Receiving Yards, Career

3 **Ernest Givins**

Ken Burrough 1 Mike Barber 1

1 Frank Wycheck 1 A.J. Brown

Most Consecutive Games, 100 or More Receiving Yards

Ernest Givins

Longest Reception

55

88t Billy Cannon, vs. LA Chargers,

1/1/61

71t Ken Burrough, @ Miami, 12/24/78

Mike Barber, @ New England,

12/31/78

Justin McCareins. @ Baltimore. 49t

1/3/04

AVERAGE GAIN

Highest Average Gain, Career (14 receptions)

22.1 Mike Barber, (14-309)

18.4 A.J. Brown, (16-289)

13.5 Drew Hill, (38-513)

12.9 Ernest Givins, (60-774)

Highest Average Gain, Game (5 receptions)

28.4 A.J. Brown, vs. Cincinnati, 1/22/22 (5-142)

186 Drew Hill, @ Denver, 1/10/88 (5-93)

Ernest Givins, @ Denver, 1/4/92 (6-18.5 111)

Ken Burrough, @ Miami, 12/24/78 17.2 (6-103)

14.2 Eric Decker, @ New England, 1/13/18 (6-85)

A.J. Brown, vs. Baltimore, 1/10/21 13.8

TOUCHDOWNS

Most Touchdowns, Career

Ernest Givins, 8 games

3 Haywood Jeffires, 7 games

3 Corey Davis, 6 games

2 Billy Cannon, 2 games

2 Mike Barber, 2 games

2 Curtis Duncan, 5 games

Anthony Firkser, 5 games

2 2

A.J. Brown, 5 games

Most Touchdowns, Game

6 times, last by Corey Davis @ New 2 England, 1/13/18

Most Consecutive Games with Touchdown Reception

Ernest Givins, 1989-91 2

Billy Cannon, 1960-61

2 Curtis Duncan, 1991-92

Haywood Jeffires, 1991-92

2 A.J. Brown, 2021-22

2

INDIVIDUAL PLAYOFF RECORDS: INTERCEPTIONS

INTERCEPTIONS

Most Interceptions, Career

5 Vernon Perry, 4 games

4 Mike Reinfeldt, 7 games

3 Bubba McDowell, 6 games

Samari Rolle, 9 games 2

Most Interceptions, Game

Vernon Perry, @ San Diego, 4* 12/29/79

2 Mike Reinfeldt, @ New England, 12/31/78

2 Bubba McDowell, vs. NY Jets, 12/29/91

INT. RETURN YARDS

Most Yards Gained, Career

90 Bubba McDowell, 6 games

75 Vernon Perry, 4 games

35 Mike Reinfeldt, 7 games

Most Yards Gained, Game

Vernon Perry, @ Pittsburgh, 1/6/80 75t 58t Bubba McDowell, @ Buffalo, 1/3/93

32 Bubba McDowell, vs. NY Jets, 12/29/92

Longest Return

Vernon Perry, @ Pittsburgh, 1/6/80 75t Bubba McDowell, @ Buffalo, 1/3/93 58t

31 Bubba McDowell, vs. NY Jets,

31 Kevin Byard, @ Baltimore, 1/11/20

INTERCEPTIONS FOR TDs

Most Touchdowns, Career

Vernon Perry, 1980 1

1 Bubba McDowell, 1993

Logan Ryan, 2017-19

Most Touchdowns, Game

Vernon Perry, @ Pittsburgh, 1/6/80 Bubba McDowell. @ Buffalo. 1/3/93 1

1 Logan Ryan, @ New England,

1/4/20

* NFL Record

1

INDIVIDUAL PLAYOFF RECORDS: PUNTING

PUNTS

Most Punts. Career

Craig Hentrich, 11 games Brett Kern, 7 games 34 31 Cliff Parsley, 7 games 27 Greg Montgomery, 8 games

Most Punts, Game Jim Norton, @ Oakland, 12/31/67 11 Ode Burrell, @ Oakland, 12/21/69 11

7 Craig Hentrich, vs. Buffalo, 1/8/00

7 Brett Kern, @ New England, 1/13/18

Cliff Parsley, @ New England, 6 12/31/78

6 Cliff Parsley, @ San Diego, 12/29/79

6 Greg Montgomery, @ Cincinnati, 1/6/91

6 Craig Hentrich, @ Baltimore, 1/3/04 Brett Kern, @ New England, 1/4/20

6

Brett Kern, @ Baltimore, 1/11/20 6

PUNTING YARDS

Longest Punt

66 Craig Hentrich, vs. Baltimore, 1/10/09

63 Craig Hentrich, @ Baltimore, 1/3/04

Brett Kern, @ New England, 62 1/13/18

Greg Montgomery, vs. Kansas City, 59 1/6/94

58 Brett Kern, @ New England, 1/4/20

57 Ode Burrell, @ Oakland, 12/21/69

Craig Hentrich, @ Indianapolis, 57 1/16/00

Brett Kern @ Kansas City, 1/6/18 57

Highest Average Yardage, Career (10 punts)

46.2 **Brett Kern** (34-1570)

42.6 Greg Montgomery (27-1149)

42.3 Ode Burrell (11-465)

Highest Average Yardage, Game (5 punts)

52.5 Brett Kern, @ Baltimore, 1/11/20 (6-315)

52.0 Craig Hentrich, @ Indianapolis, 1/16/00, (5-260)

48.6 Greg Montgomery, vs. Kansas City, 1/16/94 (5-243)

45.8 Brett Kern, @ New England, 1/4/20 (6-275)

45.6 Brett Kern, vs. Baltimore, 1/10/21 (5-228)

Brett Kern, @ New England, 45.1 1/13/18 (7-316)

44.7 Craig Hentrich, @ Baltimore, 1/3/04 (6-268)

44.6 Greg Montgomery, @ Buffalo, 1/1/89 (5-223)

INDIVIDUAL PLAYOFF RECORDS: PUNT RETURNS

PUNT RETURNS

Most Punt Returns, Career

Derrick Mason, 9 games 21 Richard Ellender, 3 games 9 5 Kenny Johnson, 2 games

5 Robert Woods, 2 games

Most Punt Returns, Game

Derrick Mason. @ Baltimore, 1/3/04 6

5 Derrick Mason, vs. Buffalo, 1/8/00

5 Richard Ellender, @ Denver, 12/23/79

4 Kenny Johnson, vs. Seattle, 1/3/88

PUNT RETURN YARDS

Most Yards Gained, Career

Derrick Mason, 9 games 173 Richard Ellender, 3 games 75 27 Kenny Johnson, 2 games 27 Bobby Gordon, 1 game

Most Yards Gained, Game

Derrick Mason, @ Baltimore, 1/3/04 70 49 Derrick Mason, @ Indianapolis, 1/16/00

42 Richard Ellender, @ Denver, 12/23/79

27 Bobby Gordon, vs. LA Chargers,

27 Kenny Johnson, vs. Seattle, 1/3/88

Longest Return

Bobby Gordon, vs. LA Chargers, 27 1/1/61

25 Richard Ellender, @ San Diego, 12/29/79

19 Derrick Mason, @ Indianapolis, 1/16/00

Gerald McNeil, @ Cincinnati, 1/6/91 19

Highest Average Gain, Career (5 returns)

Richard Ellender (9-75) 8.3 8.2 Derrick Mason (21-173) 5.4 Kenny Johnson (5-27)

Highest Average Gain, Game (3 returns)

16.3 Derrick Mason, @ Indianapolis, 1/16/00 (3-49)

Derrick Mason, @ Baltimore, 1/3/04 11.7 (6-70)

8.5 Richard Ellender, @ Denver, 12/23/79 (5-42)

Kenny Johnson, vs. Seattle, 1/3/88 6.8 (4-27)

INDIVIDUAL PLAYOFF RECORDS: KICKOFF RETURNS

KICKOFF RETURNS

Most Kickoff Returns, Career

7

Derrick Mason, 7 games 17

13 Allen Pinkett, 8 games

9 Bobby Jancik, 3 games 9 John Simon, 2 games

8 Justin McCareins, 4 games

Lorenzo White, 6 games

Most Kickoff Returns. Game

Derrick Mason, vs. St. Louis, 5 1/30/00

5 Bobby Jancik, vs. Dallas Texans, 12/23/62

5 John Simon, @ Oakland, 1/19/03

4 Adoree' Jackson, @ New England, 1/13/18

KICKOFF RETURN YARDS

Most Yards Gained, Career

Derrick Mason, 7 games 492 239 Bobby Jancik, 2 games 221 Allen Pinkett, 6 games

Most Yards Gained, Game

Derrick Mason, @ Jacksonville, 174 1/23/00

122 Derrick Mason, vs. St. Louis, 1/30/00

INDIVIDUAL PLAYOFF RECORDS: KICKOFF RETURNS

115 John Simon, @ Oakland, 1/19/03 100 Bobby Jancik, @ Oakland, 12/31/67 83 Adoree' Jackson, @ New England, 1/13/18

Longest Return

Derrick Mason, @ Jacksonville, 80t

48 Bobby Jancik, vs. Dallas Texans, 12/23/62

47 Derrick Mason, @ Indianapolis, 1/16/00

Highest Average Gain, Career (5 returns)

Derrick Mason, 7 games 28.9 26.6 Bobby Jancik, 2 games

John Simon, 2 games 22.3

21.0 Adoree' Jackson, 6 games

Robert Woods, 3 games 20.8

Highest Average Gain, Game (3 returns)

Derrick Mason, @ Jacksonville, 1/23/00 (4-174)

31.3 Derrick Mason, vs. Buffalo, 1/8/2000 (3-94)

Zeke Moore @ Oakland 12/31/67 29.0 (3-87)

TEAM PLAYOFF RECORDS: SCORING

TEAM POINTS

Most Points in a Game

@ Buffalo, 1/3/93 (Buffalo 41, Oilers

34 vs. Pittsburgh, 1/11/03 (Titans 34, Steelers 31, OT)

@ Jacksonville, 1/23/00 (Titans 33, 33

31 @ New England, 12/31/78 (Oilers 31, New England 14)

Most Points in a Game, Opponent

@ Oakland, 12/21/69 (Oakland 56, Oilers 7)

@ Buffalo, 1/3/93 (Buffalo 41, Oilers 41 38 OT)

@ Cincinnati, 1/6/91 (Cincinnati 41, 41 Oilers 14)

@ Oakland, 1/19/03 (Raiders 41, 41 Titans 24)

Fewest Points in a Game

@ Pittsburgh, 1/7/79 (Pittsburgh 34,

6 @ San Diego, 1/6/08 (SD 17, Titans

7 3 times, last @ Oakland, 12/28/80 (Oakland 27, Oilers 7)

Fewest Points in a Game, Opponent

@ San Diego, 12/24/61 (Oilers 10, San Diego 3)

vs. Denver, 12/23/79 (Oilers 13, 7 Denver 7)

@ Miami, 12/24/78 (Oilers 17, Miami 9

Most Decisive Win

@ Jacksonville, 1/23/00 (Titans 33, Jacksonville 14)

@ New England, 12/31/78 (Oilers 17 31, N.E. 14)

@ Baltimore, 1/11/20 (Titans 28, 16 Baltimore 12)

@ Miami, 12/24/78 (Oilers 17, Miami 8

8 vs. LA Chargers, 1/1/61 (Oilers 24, LA Chargers 16)

Most Decisive Loss

@ Oakland, 12/21/69 (Oakland 56, 49

33 @ Oakland, 12/31/67 (Oakland 40, Oilers 7)

@ Pittsburgh, 1/7/79 (Pittsburgh 34, 29

21 @ New England, 1/13/18 (Patriots 35, Titans 14)

Most Points in a Game, Both Teams

@ Buffalo, 1/3/93 (Buffalo 41, Oilers 38 OT)

@ Oakland, 1/19/03 (Raiders 41, 65 Titans 24)

vs. Pittsburgh, 1/11/03 (Titans 34, 65 Steelers 31)

63 @ Oakland, 12/21/69 (Oakland 56, Oilers 7)

55 @ Cincinnati, 1/6/91 (Cincinnati 41, Oilers 14)

49 @ New England, 1/13/18 (Patriots 35, Titans 14)

Most Points, Each Half

1st 28, @ Buffalo, 1/3/93 2nd 23, @ Jacksonville, 1/23/00

Most Points, Each Half, Opponent

35, @ Oakland, 12/21/69 1st 2nd 35, @ Buffalo, 1/3/93

Most Points, Each Quarter

14, @ Denver, 1/4/92, vs. Pitts-1st burgh, 1/11/03

2nd 21, @ Buffalo, 1/3/93

21, @ New England, 12/31/78

3rd 16, @ Jacksonville, 1/23/00

4th 14, vs Pittsburgh, 12/31/89

3, vs. Pittsburgh, 1/11/03 OT

Most Points, Each Quarter, Opponent

28 @ Oakland, 12/21/69 1st 21, @ New England, 1/13/18 2nd 3rd 28, @ Buffalo, 1/3/93 4th

21, vs Kansas City, 1/16/94

TEAM TOUCHDOWNS

Most Touchdowns in a Game @ Buffalo, 1/3/93

Most Touchdowns in a Game, Opponent

@ Oakland, 12/21/69

Most Touchdowns in a Game, Both Teams

@ Buffalo, 1/3/93 (Buffalo 5, Oilers

Fewest Touchdowns in a Game, Both Teams

@ San Diego, 12/21/61 (Oilers 1, San Diego 0)

TEAM PLAYOFF RECORDS: FIRST DOWNS

Most First Downs in a Game

vs. Pittsburgh, 1/11/03 29 28 @ Oakland, 1/19/03

27 vs. St. Louis, 1/30/00

27 @ Buffalo, 1/3/93 27 vs. Seattle, 1/3/88

Most First Downs in a Game, Opponent

@ New England, 1/13/18

29 @ Baltimore, 1/11/20

@ Denver, 1/4/92 26

25 @ San Diego, 12/29/79

25 @ Oakland, 1/19/03

@ Cincinnati, 1/6/91 24

Most First Downs in a Game, Both Teams

53 @ Oakland, 1/19/03 (Titans 28, Raiders 25)

50 vs. St. Louis, 1/30/00 (Titans 27, St. Louis 23)

50 vs. Pittsburgh, 1/11/03 (Titans 29, Steelers 21)

49 @ Denver, 1/4/92 (Denver 26, Oilers

@ Buffalo, 1/3/93 (Oilers 27, Buffalo 46 19)

@ New England, 1/13/18 (Patriots 46 35, Titans 14)

Fewest First Downs in a Game

@ Pittsburgh, 1/7/79 10 11 @ Pittsburgh, 1/6/80 11 @ Oakland, 12/31/67 12 vs. Baltimore, 1/10/21

Fewest First Downs in a Game, Opponent

vs. Baltimore, 1/7/01 9 vs. Baltimore, 1/10/09 11 vs. Seattle, 1/3/88 12 @ Oakland, 12/28/80

Fewest First Downs in a Game, Both Teams

@ Oakland, 12/31/67 (Oakland 18, 28 Oilers 10)

28 @ Baltimore, 1/3/04 (Titans 16, Ravens 12)

29 vs. Baltimore, 1/7/01 (Titans 23, Ravens 6)

vs. Buffalo, 1/8/00 (Titans 16, Bills 29 13)

> vs. Baltimore, 1/10/09 (Titans 21, Ravens 9)

30

Most First Downs in a Game, Rushing

@ New England, 1/4/20 13

12 vs. St. Louis, 1/30/00

Most First Downs in a Game, Rushing, Opponent

15 @ Cincinnati, 1/6/91

Most First Downs in a Game, Rushing, Both **Teams**

19 @ Cincinnati, 1/6/91 (Cincinnati 15,

@ New England, 1/4/20 (Tennessee 19 13, New England 6)

@ Baltimore, 1/11/20 (Tennessee 9, 19 Baltimore 10)

Fewest First Downs in a Game, Rushing

@ Oakland, 12/21/69 1 vs. Baltimore, 1/10/21 3 @ New England, 1/13/18

Fewest First Downs in a Game, Rushing, Opponent

@ Baltimore, 1/3/04 1 1 vs. St. Louis, 1/30/00 1 vs. Seattle, 1/3/88

Fewest First Downs in a Game, Rushing, **Both Teams**

6 @ Oakland, 12/21/69 (Oakland 5, Oilers 1)

Most First Downs in a Game, Passing

@ Buffalo, 1/3/93 18 vs. Pittsburgh, 12/31/89 18 18 vs. Seattle, 1/3/88 18 vs. Pittsburgh, 1/11/03

Most First Downs in a Game, Passing, Opponent

20 @ New England, 1/13/18 18 vs. St. Louis, 1/30/00 18 @ Baltimore, 1/11/20 17 @ San Diego, 12/29/79

Most First Downs in a Game, Passing, Both Teams

31 vs. St. Louis, 1/30/00 (St. Louis 18, Titans 13)

31 @ Buffalo, 1/3/93 (Oilers 18, Buffalo 13)

31 @ New England, 1/13/18 (Patriots 20, Titans 11)

Fewest First Downs in a Game, Passing

@ Pittsburgh, 1/7/79

Fewest First Downs in a Game, Passing, Opponent

vs. Baltimore, 1/7/01 5 vs. Dallas Texans, 12/23/62 5 vs. Baltimore, 1/10/09

Fewest First Downs in a Game, Passing, **Both Teams**

vs. Buffalo, 1/8/00 (Buffalo 6, Titans 11

11 @ Oakland, 12/31/67 (Oakland 6, Oilers 5)

Most First Downs in a Game, Penalty

@ Oakland, 1/19/03 7 4 @ San Diego, 12/24/61

Most First Downs in a Game, Penalty, Opponent

5 vs. Pittsburgh, 1/11/03 4 vs. St. Louis, 1/30/00 4 @ Cleveland, 12/24/88 4 vs. Dallas Texans, 12/23/62

Most First Downs in a Game, Penalty, Both **Teams**

10 @ Oakland, 1/19/03 (Titans 7, Raid-

6 vs. St. Louis, 1/30/00 (St. Louis 4, Titans 2)

6 vs. Pittsburgh, 1/11/03 (Steelers 5, Titans 1)

5 @ Buffalo, 1/1/89 (Buffalo 3, Oilers

5 @ San Diego, 12/23/61 (Oilers 4, San Diego 1)

Fewest First Downs in a Game, Penalty, Both **Teams**

vs. Cincinnati, 1/22/22

0 vs. Seattle, 1/3/88 0 @ Baltimore, 1/3/04

0

TEAM PLAYOFF RECORDS: NET YARDS GAINED RUSHING AND PASSING

Most Yards Gained in a Game

437 vs. Seattle. 1/3/88 430 vs. Pittsburgh, 1/11/03 429 @ Buffalo, 1/3/93 422 @ Denver, 1/4/92

Most Yards Gained in a Game, Opponent

530 @ Baltimore, 1/11/20 438 @ New England, 1/13/18 vs. St. Louis, 1/30/00 436 @ Denver, 1/4/92 418 412 @ Oakland, 12/21/69

Most Yards Gained in a Game, Both Teams

840 @ Denver. 1/4/92 830 @ Baltimore, 1/11/20 803 vs. St. Louis, 1/30/00 795 @ Buffalo, 1/3/93

Fewest Yards Gained in a Game

142 @ Pittsburgh, 1/7/79 146 @ Oakland, 12/31/67 197 @ Oakland, 12/21/69

Fewest Yards Gained in a Game, Opponent

vs. Baltimore, 1/7/01 134

209 @ Miami, 12/24/78 211 vs. Baltimore, 1/10/09 216 vs. Denver, 12/23/79

Fewest Yards Gained in a Game, Both Teams

413 vs. Buffalo, 1/8/00 451 vs. Baltimore, 1/7/01 498 vs. Denver. 12/23/79 510 @ Oakland, 12/31/67

TEAM PLAYOFF RECORDS: RUSHING

TEAM RUSHING ATTEMPTS

Most Rushing Attempts in a Game

54 @ New England, 12/31/78 50 vs. Seattle, 1/3/88

45 @ Miami, 12/24/78

Most Rushing Attempts in a Game, Opponent

54 vs. Dallas Texans, 12/23/62

48 @ Oakland, 12/31/67

47 @ Pittsburgh, 1/7/79

Fewest Rushing Attempts in a Game

13 @ Cincinnati. 1/6/91

@ New England, 1/13/18

19 @ Denver, 1/4/92

16

19

@ Oakland, 12/21/69

Fewest Rushing Attempts in a Game, Opponent

11 vs. Seattle, 1/3/88

13 vs. St. Louis. 1/30/00

16 @ Baltimore, 1/3/04

16 @ Kansas City, 1/6/18

17 @ Oakland, 1/19/03

18 vs. Cincinnati, 1/22/22

TEAM RUSHING YARDS

Most Yards Gained in a Game Rushing

217 @ Baltimore, 1/11/20

202 @ Kansas City, 1/6/18

201 @ New England, 1/4/20

197 @ Indianapolis, 1/16/00

178 vs. Seattle, 1/3/88

177 @ Jacksonville, 1/23/00

165 @ Baltimore, 1/3/04

Most Yards Gained in a Game Rushing, Opponent

263 @ Oakland, 12/31/67

vs. Baltimore, 1/10/21vs. Dallas Texans, 12/23/62

187 @ Cincinnati, 1/6/91

Most Yards Gained in a Game Rushing, Both Teams

402 @ Baltimore, 1/11/20 (Titans 217,

Ravens 185)

321 @ Jacksonville, 1/23/00 (Titans 177,

Jaguars 144)

301 @ Oakland, 12/31/67 (Oakland 263,

Oilers 38)

299 @ New England, 1/4/20 (Tennessee

201, New England 98)

297 vs. Dallas Texans, 12/23/62 (Dallas

199, Oilers 98)

Fewest Yards Gained in a Game Rushing

@ Pittsburgh, 1/6/80

28 @ Oakland, 12/21/69

38 @ Oakland, 12/31/67

51 vs. Baltimore, 1/10/21

65

@ New England, 1/13/18

Fewest Yards Gained in a Game Rushing, Opponent

29 vs. St. Louis, 1/30/00

29 vs. Seattle, 1/3/88

49 vs. Baltimore, 1/7/01

50 vs. Baltimore, 1/10/09

54 @ Baltimore, 1/3/04 61 @ Denver 1/10/88

61 @ Denver, 1/10/88 65 vs. Cincinnati, 1/22/22

Fewest Yards Gained in a Game Rushing, Both Teams

110 vs. Kansas City, 1/16/94 (K.C. 71, Oilers 39)

134 @ Denver, 1/10/88 (Oilers 73, Denver 61)

138 @ Oakland, 12/21/69 (Oakland 37, Oilers 19)

Highest Average Gain in a Game

6.5 @ Kansas City, 1/6/18

6.0 @ Indianapolis, 1/16/00

5.9 @ Baltimore, 1/11/20

5.2 @ Cincinnati, 1/6/91

5.2 vs. Cincinnati, 1/22/22

Highest Average Gain in a Game, Opponent

6.7 vs. Baltimore, 1/10/21

6.4 @ Baltimore, 1/11/20

6.3 vs. Jacksonville, 1/23/00

5.9 vs. Pittsburgh, 12/31/89

Lowest Average Gain in a Game

1.1 @ Pittsburgh, 1/6/80

Lowest Average Gain in a Game, Opponent

1.7 vs. Baltimore, 1/10/09

2.1 vs. Baltimore, 1/7/01

2.1 @ Denver, 1/10/88

2.1 @ San Diego, 1/6/08

TEAM PLAYOFF RECORDS: PASSING

TEAM PASSING ATTEMPTS

Most Passes Attempted in a Game

50 @ Buffalo, 1/3/93

47 vs. Baltimore, 1/7/01

46 @ Oakland. 12/21/69

46 vs. Dallas Texans, 12/23/62

Most Passes Attempted in a Game, Opponent

59 @ Baltimore, 1/11/20

53 @ New England, 1/13/18

47 @ San Diego, 12/29/79

45 vs. St. Louis, 1/30/00

43 @ Indianapolis. 1/16/00

Most Passes Attempted in a Game, Both Teams

90 @ New England, 1/13/18 (Patriots

53, Titans 37)

87 vs. Pittsburgh, 1/11/03 (Titans 45,

Steelers 42)

84 @ Buffalo, 1/3/93 (Oilers 50, Buffalo

34)

81 vs. St. Louis, 1/30/00 (St. Louis 45, Titans 36)

81 vs. Kansas City, 1/16/94 (Oilers 43, K.C. 38)

81 vs. Pittsburgh, 12/31/89 (Oilers 48, Pitt 33)

Fewest Passes Attempted in a Game

15 @ Baltimore, 1/11/20

15 @ New England, 12/31/78

16 @ New England, 1/4/2019 @ San Diego, 12/29/79

22 vs. Denver, 12/23/79

23 @ Baltimore, 1/3/04

Fewest Passes Attempted in a Game, Opponent

14 vs. Dallas Texans, 12/23/62

17 vs. Baltimore, 1/7/01

19 @ Pittsburgh, 1/7/79

22 @ Oakland, 12/21/69 22 vs. Baltimore, 1/10/09

Fewest Passes Attempted in a Game, Both Teams

45 @ Pittsburgh, 1/7/79 (Oilers 26, Pittsburgh 19)

- 46 vs. Buffalo, 1/8/00 (Titans 24, Buffalo 22)
- vs. Denver, 12/23/79 (Denver 27, Oilers 22)
- 50 vs. Baltimore, 1/10/21 (Titans 26, Baltimore 24)

TEAM PASS COMPLETIONS

Most Passes Completed in a Game

36 @ Buffalo, 1/3/93

32 vs. Kansas City, 1/16/94

29 vs. Pittsburgh, 12/31/89

Most Passes Completed in a Game, Opponent

35 @ New England, 1/13/18

31 @ Baltimore, 1/11/20 29 @ Oakland, 1/19/03

28 vs. Cincinnati, 1/22/22

25 @ San Diego, 12/29/79 24 vs. St. Louis. 1/30/00

24

vs. St. Louis, 1/30/00 @ Kansas City, 1/6/18

Most Passes Completed in a Game, Both **Teams**

- 57 @ Buffalo, 1/3/93 (Oilers 36, Buffalo 21)
- 57 @ New England, 1/13/18 (Patriots 35, Mariota 22)
- 54 vs. Kansas City, 1/16/94 (Oilers 32, K.C. 22)
- 50 @ Oakland, 1/19/03 (Raiders 29, Titans 21)
- 49 vs. NY Jets, 12/29/91 (Oilers 28, NY Jets 21)

Fewest Passes Completed in a Game

- @ Baltimore, 1/11/20 7 9 @ New England, 1/4/20 10 @ San Diego, 12/29/79 10 vs. Denver, 12/23/79
- 12 2 times, last @ Pittsburgh, 1/7/79

Fewest Passes Completed in a Game, Opponent

- 5 vs. Baltimore, 1/7/01 8
- @ Oakland, 12/28/80
- 9 vs. Dallas Texans, 12/23/62
- 10 vs. Buffalo, 1/8/00
- 10 @ Oakland, 12/31/67

Fewest Passes Completed in a Game, Both **Teams**

- 23 vs. Buffalo, 1/8/00 (Titans 13, Buffalo 10)
- 23 @ Oakland, 12/28/80 (Oilers 15, Oakland 8)
- 23 @ Pittsburgh, 1/7/79 (Oilers 12,
 - Pittsburgh 11)

24 vs. Denver, 12/23/79 (Denver 14, Oilers 10)

Highest Completion Percentage in a Game (20 attempts)

75.0 @ Denver, 1/4/92

Highest Completion Percentage in a Game, Opponent (20 att.)

vs. Cincinnati, 1/22/22 75.7 72.7 @ Kansas City, 1/6/18 70.8 vs. Baltimore, 1/10/21 70.7 @ Oakland, 1/19/03

Lowest Completion Percentage in a Game (20 attempts)

@ Oakland, 12/21/69 39.1

Lowest Completion Percentage in a Game, Opponent (20 att.)

@ Oakland, 12/28/80 34.5

TEAM PASSING YARDS

Most Yards Gained in a Game, Passing

347 @ Buffalo, 1/3/93 338 @ Pittsburgh, 1/11/03 325 vs. Denver, 1/4/92 315 vs. Pittsburgh, 12/31/89

Most Yards Gained in a Game, Passing, Opponent

vs. St. Louis, 1/30/00 407 349 @ San Diego, 12/29/79 345 @ Baltimore, 1/11/20 337 @ New England, 1/13/18 317 vs. Denver, 12/23/79

Fewest Yards Gained in a Game, Passing

vs. Buffalo, 1/8/00 55 70 @ Pittsburgh, 1/7/79 @ New England, 1/4/20 71 83 @ Baltimore, 1/11/20 108 @ Oakland, 12/31/67

Fewest Yards Gained in a Game, Passing, Opponent

38 vs. Dallas Texans, 12/23/62 96 vs. Buffalo, 1/8/00 101 @ Oakland, 12/31/67

Fewest Yards Gained in a Game, Passing, **Both Teams**

vs. Buffalo, 1/8/00 (Buffalo 96, 151 Titans 55)

209 @ Oakland, 12/31/67 (Oilers 108, Oakland 101)

251 vs. Denver, 12/23/79 (Oilers 147,

Denver 104)

TEAM PLAYOFF RECORDS: SACKS

Most Sacks in a Game

- vs. Cincinnati, 1/22/22 9
- vs. Denver, 12/23/79 6
- 6 vs. Dallas Texans, 12/23/62
- 6 @ San Diego, 12/24/61
- 6 vs. Buffalo, 1/8/00
- 5 vs. Baltimore, 1/10/21
- 4 (Three times, last at Baltimore, 1/11/20)

Most Sacks in a Game, Opponent

- 9 vs. Kansas City, 1/16/94
- 8 @ New England, 1/13/18
- 7 @ Oakland, 12/28/80
- @ Oakland, 12/21/69 6

Most Sacks in a Game, Both Teams

- vs. Kansas City, 1/16/94 (Oilers 9, 11 Kansas City 2)
- 10 @ San Diego, 12/24/61 (Oilers 6, San Diego 4)
- 10 vs. Cincinnati, 1/22/22 (Titans 9, Cincinnati 1)
- 7 @ Pittsburgh, 1/7/79 (Oilers 5, Pittsburah 2)
- 6 @ Kansas City, 1/6/18 (Titans 4, Kansas City 2)
- 6 vs. Baltimore, 1/10/21 (Titans 5, Baltimore 1)

Fewest Sacks in a Game, Both Teams

@ Denver, 1/4/92

TEAM PLAYOFF RECORDS: PUNTING

PUNTS

Most Punts in a Game

- @ Oakland, 12/21/69 11 11 @ Oakland, 12/31/67 @ Oakland, 12/28/80
- Most Punts in a Game, Opponent
 - @ Oakland, 12/28/80 vs. Baltimore, 1/10/09 8 8 @ Baltimore, 1/3/04

- 8 vs. Baltimore, 1/7/01
- 8 vs. Buffalo, 1/8/00
- 8 vs. Dallas Texans, 12/23/62
- @ Indianapolis, 1/16/00 7
- 7 vs. Seattle, 1/3/88

Most Punts in a Game, Both Teams

- 18 @ Oakland, 12/28/80 (Oilers 9, Oakland 9)
- 16 @ Oakland, 12/21/69 (Oilers 11, Oakland 5)
- 15 vs. Buffalo, 1/8/00 (Buffalo 8, Titans
- 15 @ Oakland, 12/31/67 (Oilers 11, Oakland 4)
- @ Baltimore, 1/3/04 (Titans 6, Ra-14

TEAM PUNTING AVERAGE

Highest Average Distance in a Game (minimum 4 Punts)

TEAM PLAYOFF RECORDS: PUNTING

53.3 vs. Baltimore, 1/10/09 Highest Average Distance in a Game, Opponent (minimum 4 punts) @ Baltimore, 1/11/20 52.5 52.0 @ Indianapolis, 1/16/00 50.0 @ Kansas City, 1/6/18 @ Baltimore, 1/3/04 45.8 @ New England, 1/4/20 48.8 45.6 vs. Baltimore, 1/10/21 48.6 @ Indianapolis, 1/16/00 @ New England, 1/13/18 46.0 @ New England, 1/4/20 45.1 @ Baltimore, 1/3/04 @ Jacksonville, 1/23/00 44.3 45.3 44.0 @ Oakland, 12/28/80 45.2 vs. Denver, 12/23/79

TEAM PLAYOFF RECORDS: INTERCEPTIONS

Most Interceptions in a Game

@ San Diego, 12/24/61 6 5 @ Pittsburgh, 1/7/79 5 vs. Dallas Texans, 12/23/62

Most Interceptions in a Game, Opponent

- @ San Diego, 12/29/79
- @ San Diego, 12/24/61 4 3 6 times, last vs. Cinncinnati, 1/22/22

Most Interceptions in a Game, Both Teams

- 10 @ San Diego, 12/24/61 (Oilers 6, San Diego 4)
- 7 @ Pittsburgh, 1/7/79 (Oilers 5, Pittsburgh 2)
- 6 2 times, last @ San Diego, 12/29/79 (San Diego 5, Oilers 1)
- @ Baltimore, 1/3/04 (Titans 3, Ra-5 vens 2)

Fewest Interceptions in a Game

Eleven times, last @ New England, 1/13/18

Fewest Interceptions in a Game, Opponents

11 times, last @ Baltimore, 1/11/20

Fewest Interceptions in a Game, Both Teams

- Five times, last @ New England 0 1/13/18
- 1 7 times, last @ Kansas City, 1/6/18

TEAM PLAYOFF RECORDS: FUMBLES

TEAM FUMBLES

Most Fumbles in a Game

- 7 vs. Kansas City, 1/16/94
- 6 @ Pittsburgh, 1/7/79
- 5 Four times, last vs. Baltimore, 1/10/09

Most Fumbles in a Game, Opponent

- @ Pittsburgh, 1/7/79
- @ Jacksonville, 1/23/00 5
- 3 @ Denver. 1/4/92
- 3 @ Oakland, 12/21/69
- 3 @ Oakland, 1/19/03

Most Fumbles in a Game, Both Teams

@ Pittsburgh, 1/7/79 (Oilers 6, Pitts-12 burgh 6)

- 10 @ Jacksonville, 1/23/00 (Titans 5, Jacksonville 5)
- 7 vs. Baltimore, 1/10/09 (Titans 5, Baltimore 2)
- 7 vs. Kansas City, 1/16/94 (Oilers 7, Kansas City 0)
- 7 vs. San Diego, 12/24/61 (Oilers 5, San Diego 2)

TEAM FUMBLES LOST

Most Fumbles Lost in a Game

- 4 @ Pittsburgh, 1/7/79 3
 - @ Jacksonville, 1/23/00
- 2 9 times, last vs. Baltimore, 1/10/09

Most Fumbles Lost in a Game, Opponent

- @ Jacksonville, 1/23/00
- 3 @ Pittsburgh, 1/7/79

- 2 @ Miami, 12/24/78
- 2 vs. San Diego, 12/24/61

Most Fumbles Lost in a Game, Both Teams

- @ Pittsburgh, 1/7/79 (Oilers 4, Pittsburgh 3)
- 7 @ Jacksonville, 1/23/00 (Jacksonville 4, Titans 3)
- 3 6 times, last @ Oakland, 1/19/03

TEAM PLAYOFF RECORDS: PENALTIES

PENALTIES

Most Penalties in a Game

13 @ Denver, 1/4/92 12 vs. Baltimore, 1/10/09

11 @ Cleveland, 12/24/88 @ New England, 1/13/18 10

Most Penalties in a Game, Opponent

14 @ Oakland, 12/28/80

14 @ Oakland, 1/19/03

10 vs. Buffalo, 1/8/00

@ San Diego, 12/24/61 10

Most Penalties in a Game, Both Teams

@ Oakland, 12/28/80 (Oakland 14,

21 @ Oakland, 1/19/03 (Oakland 14, Titans 7)

20 @ Cleveland, 12/24/88 (Oilers 11, Cleveland 9)

20 vs. Baltimore, 1/10/09 (Titans 12, Baltimore 8)

Fewest Penalties in a Game

vs. Cincinnati, 1/22/22 2

2 vs. Baltimore, 1/10/21

2 vs. Buffalo, 1/8/00

2 @ Pittsburgh, 1/6/80

2 vs. Denver, 12/23/79

@ New England, 12/31/78

Fewest Penalties in a Game, Opponent

@ Miami, 12/24/78

@ New England, 1/10/04

3 @ New England, 1/4/20

3 vs. Seattle, 1/3/88 3 vs. LA Chargers, 1/1/61

Fewest Penalties in a Game. Both Teams

@ Miami, 12/24/78 (Oilers 5, Miami

1)

4 times, last vs. Baltimore, 1/10/21 (Titans 2, Baltimore 5)

YARDS PENALIZED

Most Yards Penalized in a Game

118 @ Cleveland, 12/24/88 92 vs. Pittsburgh, 1/11/03

vs. Baltimore, 1/10/09

89 85

@ Denver, 1/4/92

Most Yards Penalized in a Game, Opponent

@ Oakland, 1/19/03 127

106 @ San Diego, 12/24/61

100 @ Jacksonville, 1/23/00

92 @ New England, 12/24/78

Most Yards Penalized in a Game, Both Teams

@ Cleveland, 12/24/88 (Oilers 118, 193 Cleveland 75)

@ Oakland, 1/19/03 (Raiders 127, 187 Titans 60)

174 @ San Diego, 12/24/61 (San Diego 106, Oilers 68)

155 2 times, last @ Denver, 1/4/92 (Oilers 85, Den. 70)

Fewest Yards Penalized in a Game

vs. Baltimore, 1/10/21

@ Pittsburgh, 1/6/80 10

vs. Buffalo, 1/8/00 12

15 vs. Cincinnati, 1/22/22 vs. Denver, 12/23/79 19

Fewest Yards Penalized in a Game, Opponent

5 @ Miami, 12/24/78

@ New England, 1/10/04 14

15 vs. LA Chargers, 1/1/61

20 vs. Seattle, 1/3/88

Fewest Yards Penalized in a Game, Both **Teams**

42 @ Miami, 12/24/78 (Oilers 37, Miami

44 @ Pittsburgh, 1/6/80 (Pittsburgh 34,

Oilers 10)

45 vs. Seattle, 1/3/88 (Oilers 25, Se-

attle 20)

BIG DAYS/PLAYOFFS (300 YDS PASSING, 100 YDS RUSHING, 100 YDS RECEIVING)

PASSING

371	Warren Moon @ Buffalo	Jan. 3, 1993	(36 of 50)
338	Steve McNair vs. Pittsburgh	Jan. 11, 2003	(27 of 44)
325	Warren Moon @ Denver	Jan. 4, 1992	(27 of 36)
315	Warren Moon vs. Pittsburgh	Dec. 31, 1989	(29 of 48)
306	Dan Pastorini @ Miami	Dec. 24, 1978	(20 of 29)
306	Warren Moon vs. Kansas City	Jan. 16, 1994	(32 of 43)
301	George Blanda vs. Los Angeles	Jan. 1, 1961	(16 of 32)

RUSHING

195	Derrick Henry @ Baltimore	Jan. 11, 2020	(30 carries)
182	Derrick Henry @ New England	Jan. 4, 2020	(34 carries)
162	Eddie George @ Indianapolis	Jan. 16, 2000	(26 carries)
156	Derrick Henry @ Kansas City	Jan. 6, 2018	(23 carries)
118	Earl Campbell @ New England	Dec. 31, 1978	(27 carries)
106	Eddie George vs. Buffalo	Jan. 8, 2000	(29 carries)

RECEIVING

4.40	A 1 D 0' ' ''		(F (:)
142	A.J. Brown vs. Cincinnati	Jan. 22, 2022	(5 receptions)
136	Ernest Givins vs. Pittsburgh	Dec. 31, 1989	(11 receptions)
135	Justin Gage vs. Baltimore	Jan. 10, 2009	(10 receptions)
128	Billy Cannon vs. Los Angeles	Jan. 1, 1961	(3 receptions)
123	Frank Wycheck vs. Pittsburgh	Jan. 11, 2003	(10 receptions)
117	Ernest Givins @ Buffalo	Jan. 3, 1993	(9 receptions)
112	Mike Barber @ Miami	Dec. 24, 1978	(4 receptions)
111	Ernest Givins @ Denver	Jan. 4, 1992	(6 receptions)
103	Ken Burrough @ Miami	Dec. 24, 1978	(6 receptions)

CAREER 300-YARD PASSING PLAYOFF GAMES

No.	Player	W-L
4	Warren Moon	0-4
1	George Blanda	1-0
1	Dan Pastorini	1-0
1	Steve McNair	1-0
1	Dan Pastorini	1-0

CAREER 100-YARD RUSHING PLAYOFF GAMES

Player	W-L
Derrick Henry	3-0
Eddie George	2-0
Earl Campbell	1-0
	Derrick Henry Eddie George

CAREER 100-YARD RECEIVING PLAYOFF GAMES

No.	Player	W-L
3	Ernest Givins	0-3
1	Mike Barber	1-0
1	A.J. Brown	0-1
1	Ken Burrough	1-0
1	Billy Cannon	1-0
1	Justin Gage	0-1
1	Frank Wycheck	1-0

PLAYOFF GAME SUMMARIES

AFL CHAMPIONSHIP GAME – 1960 Houston 24, Los Angeles Chargers 16 January 1, 1961 • Jeppesen Stadium

One sensational play by rookie halfback Billy Cannon, the previous season's Heisman Trophy winner, was the difference, as the Houston Oilers defeated the Los Angeles Chargers 24-16 in the first AFL Championship game. The Chargers took the early lead on two field goals by Ben Agajanian, but QB George Blanda brought the Oilers back, throwing a 17-yard touchdown pass to Dave Smith and kicking an 18-yard field goal, which put Houston ahead 10-9 at halftime. The teams exchanged touchdowns in the third quarter, with Blanda throwing a seven-yard scoring pass to Bill Groman and Chargers halfback Paul Lowe pounding over from the 2. Protecting a one-point lead in the fourth quarter and facing a third-and-nine at the Houston 12, Blanda threw a short pass to Cannon, who broke a tackle and outran the Chargers' secondary to complete an 88-yard scoring play. In the final minute of the game, the Chargers drove down the field, reaching the Houston 22. However, the Oilers held on fourth down for the title.

Los Angeles 6 3 7 0 16 **Houston** 0 10 7 7 24

TEAM	SCORING PLAY	QTR-INTO
Chargers	Agajanian 38 yd. field goal	1-10:58
Chargers	Agajanian 22 yd. field goal	1-6:44
Oilers	Smith 17 yd. pass from Blanda (Blanda kick)	2-11:09
Oilers	Blanda 18 yd. field goal	2-5:15
Chargers	Agajanian 27 yd. field goal	2-0:09
Oilers	Groman 7 yd. pass from Blanda (Blanda kick)	3-N/A
Chargers	Lowe 2 yd. run (Agajanian, kick)	3-N/A
Oilers	Cannon 88 yd. pass from Blanda (Blanda kick)	4-N/A

Missed FG: N/A Attendance: 32,183

	Chargers	Oilers
First downs	21	17
Total yards	333	401
Rushing yards	162	100
Passing yards	171	301
Passes-compInt.	41-21-2	32-16-0
Punts-avg.	4-41.0	5-34.0
Punt return yards	2-42	0-0
Kickoff return yards	5-123	5-128
Fumbles-lost	2-0	0-0
Penalties-yards	3-15	4-54

RUSHING									
OILERS	Att	Yds	Lg	TD	CHARGERS	Att	Yds	Lg	TD
Cannon	18	50	NA	0	Lowe	21	165	NA	1
Smith	19	45	NA	0	Kemp	6	19	NA	0
Hall	3	5	NA	0	Ferguson	4	14	NA	0
					Ford	2	5	NA	0
TOTALS	40	100	NA	0	TOTALS	35	162	NA	1

PASSING									
OILERS	Att	Cmp	Yds	TD-I	CHARGERS	Att	Cmp	Yds	TD-I
Blanda	31	16	301	3-0	Kemp	41	21	171	0-2
Cannon	1	0	0	0-0					
TOTALS	32	16	301	3-0	TOTALS	41	21	171	0-2

RECEIVING									
OILERS	Rec	Yds	Lg	TD	CHARGERS	Rec	Yds	Lg	TD
Smith	5	52	NA	1	Norton	6	55	NA	0
Cannon	3	128	NA	1	Lowe	3	35	NA	0
Carson	1	13	NA	0	Womble	6	23	NA	0
Hennigan	4	71	NA	0	Kocourek	3	57	NA	0
Groman	3	37	NA	1	Ferguson	2	29	NA	0
					Flowers	1	6	NA	0
TOTALS	16	301	NA	3	TOTALS	21	171	NA	0

AFL CHAMPIONSHIP GAME – 1961 Houston 10, San Diego Chargers 3 Dec. 24, 1961 • Balboa Stadium

The Houston Oilers defeated the San Diego Chargers 10-3 to win their second consecutive AFL title. In a game marked by turnovers, Houston had seven and San Diego six. The only score of the first half came on a 46-yard field goal by George Blanda, which followed a nine-yard San Diego punt. In the third quarter, the Oilers put together the only sustained drive of the game, moving 80 yards. With a third-and-five at the San Diego 35, Blanda rolled to his right and found Billy Cannon open at the 17. Cannon jumped to make the catch, shrugged off a would-be tackler, and motored into the end zone for a touchdown that put Houston up 10-0. The Chargers scored early in the fourth quarter on a 12-yard field goal by George Blair, but they could not get on the scoreboard again.

San Diego......0 0 0 3 3 **Houston**.....0 3 7 0 10

TEAM	SCORING PLAY	QTR
Oilers	Blanda 46 yd. field goal	2
Oilers	Cannon 35 yd. pass from Blanda (Blanda kick)	3
Chargers	Blair 12 vd. field goal	4

Missed FG: N/A Attendance: 29,556

	Chargers	Oilers
First downs	15	18
Total yards	482	416
Rushing yards	79	96
Passing yards	177	160
Passes-compInt.	31-17-4	41-18-6
Punts-avg.	6-33.3	4-41.5
Punt return yards	1-16	0-0
Kickoff return yards	2-50	0-0
Fumbles-lost	2-2	5-1
Penalties-yards	10-106	5-68
Field goals made-att	1-1	1-1

OILERS	Att	Yas	Lg	ΙD	CHARGERS	Att	Yas	Lg	ID					
Cannon	15	48	22	0	Lincoln	3	7	4	0					
Tolar	16	52	20	0	Lowe	5	30	12	0					
Blanda	2	4	1	0	Roberson	8	37	23	0					
					Kemp	4	5	17	0					
TOTALS	33	96	22	0	TOTALS	20	79	23	0					
PASSING														
OILERS	Att	Cmp	Yds	TD-I	CHARGERS	Att	Cmp	Yds	TD-I					
Blanda	40	18	160	1-5	Kemp	32	17	226	0-4					
Groman	1	0	0	0-1										
TOTALS	41	18	160	1-6	TOTALS	32	17	226	0-4					
				RECE	IVING									
OILERS	Rec	Yds	Lg	TD	CHARGERS	Rec	Yds	Lg	TD					
Cannon	5	53	35	1	Lincoln	1	3	3	0					
Tolar	2	2	8	0	Roberson	1	11	11	0					
Groman	3	32	19	0	Kocourek	7	123	40	0					
Hennigan	5	43	14	0	Norton	3	48	28	0					
Dewveall	2	10	11	0	Flowers	2	17	9	0					
McLeod	1	20	20	0	Scarpitto	1	9	9	0					
					Hayes	1	5	5	0					
TOTALS	18	160	35	1	TOTALS	17	226	40	0					
IOIALS	10	100	33		IOIALS	17	220	40	U					

RUSHING

CHADGEDS

^{*} Some game summaries in this section from Total Football and NFL Record & Fact Book.

PLAYOFF GAME SUMMARIES

AFL CHAMPIONSHIP GAME – 1962 Dallas 20, Houston 17 (2 OT) Dec. 23, 1962 • Jeppesen Stadium

In what was at the time the longest game in the history of professional football, the Dallas Texans dethroned the two-time defending AFL champion Houston Oilers when Tommy Brooker kicked a 25-yard field goal after 2:54 of the sixth quarter, or 17:54 of sudden-death overtime. The Texans led 17-0 after two quarters, but the Oilers, tied it up with 17 second-half points. The overtime started with a potentially damaging gaffe by Dallas captain Abner Haynes, who had already scored twice, but who won the toss and then elected to 'kick to the clock'. What Haynes wanted was the strong wind behind his team, but, by saying kick first, it gave the Oilers the chance to decide which end to take, and they, needless to say, chose to have the wind behind them. As it turned out, it didn't matter. After an interception near the end of the first overtime period, the Texans took over. Two big plays by fullback Jack Spikes put the ball at the Houston 19, and, on fourth-and-nine, Brooker ended the contest.

 Dallas
 ...
 ...
 3
 14
 0
 0
 0
 3
 20

 Houston
 ...
 0
 0
 7
 10
 0
 0
 17

TEAM	SCORING PLAY	QTR-INTO
Dallas	Brooker 16 yd. field goal	1-4:21
Dallas	Haynes 28 yd. pass from Dawson (Brooker kick)	2-14:31
Dallas	Haynes 2 yd. run (Brooker, kick)	2-3:31
Houston	Dewveall 15 yd. pass from Blanda (Blanda kick)	3-11:51
Houston	Blanda 31 yd. field goal	4-11:09
Houston	Tolar 1 yd. run (Blanda kick)	4-5:51
Dallas	Brooker 25 yd. field goal	6-12:05

Attendance: 37,081

	Texans	Oilers
First downs	19	21
Total yards	287	359
Rushing yards	199	98
Passing yards	88	261
Passes-compInt.	14-9-0	46-23-5
Punts-avg.	8-31.2	3-39.3
Punt return yards	1-0	1-0
Kickoff return yards	4-86	5-139
Fumbles-lost	1-1	1-1
Penalties-yards	10-73	5-47
Field goals made-att	2-1	0-0

RUSHING														
OILERS	Att	Yds	Lg	TD	TEXANS	Att	Yds	Lg	TD					
Tolar	17	58	12	1	Spikes	11	77	33	0					
Cannon	11	37	7	0	McClinton	24	70	8	0					
Smith	2	3	4	0	Dawson	5	26	11	0					
					Haynes	14	26	14	0					
TOTALS	30	98	12	1	TOTALS	54	199	33	0					
				PAS	SING									
OILERS	Att	Cmp	Yds	TD-I	TEXANS	Att	Cmp	Yds	TD-I					
Blanda	46	23	261	1-5	Dawson	14	9	88	1-0					
TOTALS	46	23	261	1-5	TOTALS	14	9	88	1-0					
				RECE	IVING									
OILERS	Rec	Yds	Lg	TD	TEXANS	Rec	Yds	Lg	TD					
Hennigan	3	37	19	0	Haynes	3	45	28	1					
Tolar	1	8	8	0	Spikes	2	24	14	0					
McLeod	5	70	21	0	Arbanas	2	21	12	0					
Cannon	6	54	21	0	Bishop	1	0	0	0					
Dewveall	6	95	24	1	McClinton	1	4	4	0					
Jamison	1	9	9	0										
Smith	1	6	6	0										
TOTALS	23	261	24	1	TOTALS	9	88	28	1					

AFL CHAMPIONSHIP GAME – 1967 Oakland 40, Houston 7 Dec. 31, 1967 • Alameda County Coliseum

Big plays before and after halftime broke open a tight game, as the Raiders won their first AFL title with a 40-7 victory against Houston. The Raiders led 10-0 in the final minutes of the half, the big play a 69-yard touchdown run by Hewritt Dixon. The Raiders lined up for a field goal attempt from the Houston 17, but instead quarterback Daryle Lamonica took the snap and threw to a wide open Dave Kocourek for a touchdown with 18 seconds remaining to build the lead to 17-0. The Oilers hoped for a big play to open the second half, and they got it, but it was in favor of the Raiders. Zeke Moore fumbled the kickoff and Oakland recovered deep in Houston territory, leading to Lamonica's one-yard quarterback sneak. In the next two quarters, George Blanda kicked three field goals, to give him 16 points for the day, and Lamonica threw a touchdown pass to Bill Miller.

 Oakland
 ...
 3
 14
 10
 13
 40

 Houston
 ...
 0
 0
 7
 7

TEAM	SCORING PLAY	QTR
Oakland	Blanda 37 yd. field goal	1
Oakland	Dixon 69 yd. run (Blanda kick)	2
Oakland	Kocourek 17 yd. pass from Lamonica (Blanda kick)	2
Oakland	Lamonica 1 yd. run (Blanda kick)	3
Oakland	Blanda 40 yd field goal	3
Oakland	Blanda 42 yd. field goal	4
Houston	Frazier 5 yd. pass from Beathard (Wittenborn kick)	4
Oakland	Blanda 36 yd. field goal	4
Oakland	Miller 12 yd. pass from Lamonica (Blanda kick)	4

Attendance: 53,330

	Raiders	Oilers
First downs	18	11
Total yards	364	146
Rushing yards	263	38
Passing yards	101	108
Passes-compInt.	26-10-0	35-15-1
Punts-avg.	4-44.3	11-38.6
Fumbles-lost	0-0	4-2
Penalties-yards	4-69	7-45

RUSHING														
OILERS	Att	Yds	Lg	TD	RAIDERS	Att	Yds	Lg	TD					
Granger	14	19	NA	0	Dixon	21	144	NA	1					
Campbell	6	15	NA	0	Banaszak	15	116	NA	0					
Blanks	1	6	6	0	Lamonica	5	22	NA	1					
Beathard	1	-2	-2	0	Hagberg	2	-1	NA	0					
TOTALS	22	38	NA	0	TOTALS	43	281	NA	2					
				PAS	SING									
OILERS	Att	Cmp	Yds	TD-I	RAIDERS	Att	Cmp	Yds	TD-I					
Beathard	35	15	142	1-1	Lamonica	24	10	111	2-0					
					Blanda	2	0	0	0-0					
TOTALS	35	15	142	1-1	TOTALS	26	10	111	2-0					
					IVING									
OILERS	Rec	Yds	Lg	TD	RAIDERS	Rec	Yds	Lg	TD					
Frazier	7	81	NA	1	Miller	3	32	NA	1					
Reed	4	60	NA	0	Cannon	2	31	NA	0					
Campbell	2	5	NA	0	Biletnikoff	2	19	NA	0					
Taylor	1	6	NA	0	Kocourek	1	17	17	1					
TOTALS	14	151	NA	1	TOTALS	8	99	17	2					

PLAYOFF GAME SUMMARIES

AFL PLAYOFF GAME – 1969 Oakland 56, Houston 7 Dec. 21, 1969 • Alameda County Coliseum

Oakland scored four touchdowns in 4:22 of the first quarter, as the Raiders jumped to a quick 28-0 lead on the way to a 56-7 victory over the Oilers. The key figure was quarterback Daryle Lamonica, who threw six touchdown passes. On their second possession, the Raiders moved 50 yards in five plays, with Lamonica throwing a 13-yard scoring pass to Fred Biletnikoff. On the first play after the kickoff, George Atkinson intercepted Pete Beathard's pass and returned it 57 yards for a score. The Oilers again lost the ball the first play after the kickoff, as Hoyle Granger fumbled and Carleton Oats recovered at the Houston 24. On first down, Lamonica hit Rod Sherman for a touchdown. Following the next kickoff, Houston again fumbled - this time by Beathard on the fourth play - and Tom Keating recovered. Again it took the Raiders one play to score, Lamonica finding Biletnikoff for the touchdown.

 Oakland
 ...
 ...
 ...
 ...
 ...
 ...
 ...
 ...
 ...
 ...
 ...
 ...
 ...
 ...
 ...
 ...
 ...
 ...
 ...
 ...
 ...
 ...
 ...
 ...
 ...
 ...
 ...
 ...
 ...
 ...
 ...
 ...
 ...
 ...
 ...
 ...
 ...
 ...
 ...
 ...
 ...
 ...
 ...
 ...
 ...
 ...
 ...
 ...
 ...
 ...
 ...
 ...
 ...
 ...
 ...
 ...
 ...
 ...
 ...
 ...
 ...
 ...
 ...
 ...
 ...
 ...
 ...
 ...
 ...
 ...
 ...
 ...
 ...
 ...
 ...
 ...
 ...
 ...
 ...
 ...
 ...
 ...
 ...
 ...
 ...
 ...
 ...
 ...
 ...
 ...
 ...
 ...
 ...
 ...
 ...
 ...

TEAM	SCORING PLAY	QTR-INTO
Raiders	Biletnikoff 13 yd. pass from Lamonica (Blanda kick)	1-6:33
Raiders	Atkinson 57 yd. interception return (Blanda kick)	1-7:26
Raiders	Sherman 24 yd. pass from Lamonica (Blanda kick)	1-8:32
Raiders	Biletnikoff 31yd. pass from Lamonica (Blanda kick)	1-10:55
Raiders	Smith 60 yd. pass from Lamonica (Blanda kick)	2-9:12
Raiders	Sherman 23 yd. pass from Lamonica (Blanda kick)	3-9:49
Raiders	Cannon 3 yd. pass from Lamonica (Blanda kick)	3-14:49
Oilers	Reed 8 yd. pass from Beathard (Gerela kick)	4-6:17
Raiders	Hubbard 4 yd. run (Blanda kick)	4-12:35

Missed FG: None Attendance: 53,539

	Raiders	Oilers
First downs	17	14
Total yards	412	197
Rushing yards	110	28
Passing yards	302	169
Passes-compInt.	22-14-3	46-18-3
Punts-avg.	5-42.0	11-41.4
Punt return yards	3-27	2-4
Kickoff return yards	2-64	7-130
Fumbles-lost	3-1	3-2
Penalties-yards	7-63	3-48

RUSHING													
OILERS	Att	Yds	Lg	TD	RAIDERS	Att	Yds	Lg	TD				
Granger	14	29	9	0	Dixon	13	48	17	0				
Campbell	1	0	0	0	Smith	8	3	3	0				
Levias	1	4	4	0	Hubbard	6	19	5	1				
Beathard	3	-5	3	0	Todd	8	31	30	0				
					Hagberg	2	9	5	0				
TOTALS	19	28	9	0	TOTALS	37	110	30	1				

PASSING													
OILERS	Att	Cmp	Yds	TD-I	RAIDERS	Att	Cmp	Yds	TD-I				
Beathard	46	18	209	1-3	Lamonica	17	13	276	6-1				
					Blanda	5	1	33	0-2				
TOTALS	46	18	209	1-3	TOTALS	22	14	309	6-3				

DACCINIO

RECEIVING										
OILERS	Rec	Yds	Lg	TD	RAIDERS	Rec	Yds	Lg	TD	
Bierne	5	48	12	0	Biletnikoff	3	70	31	2	
Reed	7	81	18	1	Sherman	4	60	24	2	
Granger	3	31	24	0	Smith	4	103	60	1	
Haik	2	42	29	0	Todd	1	40	40	0	
Levias	1	7	7	0	Hubbard	1	33	33	0	
					Cannon	1	3	3	1	
TOTALS	18	209	29	1	TOTALS	14	309	60	6	

AFC WILD CARD GAME – 1978 Houston 17, Miami 9 Dec. 24, 1978 • Orange Bowl

The Oilers, making their first postseason appearance since 1969, advanced to the divisional playoffs on a brilliant passing performance by Dan Pastorini, who completed 20 of 29 passes for 306 yards and one touchdown. The two AFC wild card teams were locked in a 7-7 tie until midway through the fourth quarter. But Pastorini then completed all four of his passes in a 53-yard drive that set up Toni Fritsch's 35-yard field goal for a 10-7 lead with 7:25 left. One play after the ensuing kickoff, Gregg Bingham intercepted a Bob Griese pass and the Oilers drove 50 yards in 10 plays (9 on the ground) for Earl Campbell's clinching touchdown from the one-yard line. Griese completed 11 of 28 passes. Campbell, the NFL's leading rusher during regular season with 1,450 yards, gained 84 yards on 26 carries.

 Miami
 7
 0
 0
 2
 9

 Houston
 7
 0
 0
 10
 17

TEAM	SCORING PLAY	QTR-INTO
Dolphins	Tollman 13 yd. pass from Griese (Yepremian kick)	1-9:58
Oilers	Wilson 13 yd. pass from Pastorini (Fritsch kick)	1-14:57
Oilers	Fritsch 27 yd. field goal	4-5:18
Oilers	Campbell 1 yd. run (Fritsch kick)	4-5:10
Dolphins	Safety	4-14:49

Missed FG: Yepremian missed FG, Bokamper FG blocked

Attendance: 70,036

	Dolphins	Oilers
First downs	14	23
3rd-down conversion-att	5-12-42%	8-16-50%
Total yards	209	455
Rushing yards	91	165
Passing yards	118	290
Passes-compInt.	30-12-3	30-20-0
Punts-avg.	5-48.6	5-44.0
Punt return yards	1-24	3-11
Kickoff return yards	5-109	2-55
Fumbles-lost	2-2	3-1
Penalties-yards	1-5	5-37
Field goals made-att	0-1	1-2
Time of possession	24:17	35:43

RUSHING										
OILERS	Att	Yds	Lg	TD	DOLPHINS	Att	Yds	Lg	TD	
Campbell	26	84	20	1	Williams	13	41	9	0	
Wilson	14	76	21	0	Harris	9	43	9	0	
Coleman	1	2	2	0	Bulaich	2	0	0	0	
Poole	1	12	12	0	Moore	1	7	7	0	
Pastorini	3	-9	-3	0						
TOTALS	45	165	21	1	TOTALS	25	91	9	0	

PASSING									
OILERS	Att	Cmp	Yds	TD-I	DOLPHINS	Att	Cmp	Yds	TD-I
Pastorini	29	20	306	1-0	Griese	28	1	114	1-2
Barber	1	0	0	0-0	Strock	2	1	23	0-1
TOTALS	30	20	306	1-0	TOTALS	30	12	137	1-3

RECEIVING									
OILERS	Rec	Yds	Lg	TD	DOLPHINS	Rec	Yds	Lg	TD
Wilson	5	40	13	1	Harris	4	42	19	0
Caster	1	11	11	0	Williams	1	8	8	0
Barber	4	112	55	0	Tillman	2	24	13	1
Burrough	6	103	53	0	Harris	1	21	21	0
Coleman	1	5	5	0	Bulaich	2	14	9	0
Woods	2	22	16	0	Moore	2	28	23	0
Campbell	1	13	13	0					
TOTALS	20	306	55	1	TOTALS	12	137	23	1

INDIVIDUAL DEFENSE (press box stats)

OILERS – Leading Tackler: Currier 6-2-8, Kiner 5-3-8. Sacks: Washington 1, Bethea 1. Int.: Stemrick 1, Reinfeldt 1, Bingham 1. FR: Washington 1. DOLPHINS – Leading Tackler: Babb 7-4-11, Baumhower 8-3-11. Sacks: Bokamper

2. Int.: None. FR: Rhone 1.

PLAYOFF GAME SUMMARIES

AFC DIVISIONAL PLAYOFF GAME - 1978 Houston 31, New England 14 December 31, 1978 • Schaefer Stadium

Houston captured its second straight postseason road victory and advanced into its first AFC championship game with an impressive win over New England, the AFC East champion. Houston quarterback Dan Pastorini completed 10 of 13 passes for 184 yards and three touchdowns as the Oilers jumped to a 21-0 halftime lead. After a scoreless first period, Pastorini hit wide receiver Ken Burrough on a 71-yard touchdown pass and connected with tight end Mike Barber on 19- and 13-yard touchdown strikes. New England narrowed the gap to 24-14 early in the final quarter on two scoring passes- a 24-yard option toss from running back Andy Johnson to wide receiver Harold Jackson and another 24-yard pass from backup quarterback Tom Owen to tight end Russ Francis. Linebacker Gregg Bingham's 19-yard interception return to New England's 18-yard line with 5:07 remaining stopped the Patriots' rally and set up running back Earl Campbell's two-yard touchdown run three plays later.

New England 0 Ω 21 3 Houston 0

TEAM	SCORING PLAY	QTR-INTO
Oilers	Burrough 71 yd. pass from Pastorini (Fritsch kick)	2-1:35
Oilers	Barber 19 yd. pass from Pastorini (Fritsch kick)	2-8:12
Oilers	Barber 13 yd. pass from Pastorini (Fritsch kick)	2-14:35
Oilers	Fritsch 30 yd. field goal	3-7:56
Patriots	Jackson 24 yd. pass from Johnson (Posey kick)	3-14:43
Patriots	Francis 24 yd. pass from Owen (Posey kick)	4-5:43
Oilers	Campbell 2 yd. run (Fritsch kick)	4-11:19

Missed FG: Posey 43WR Attendance: 60,881

	Patriots	Oilers
First downs	15	21
3rd-down conversion-att	6-13-46%	11-17-65%
Total yards	263	344
Rushing yards	83	174
Passing yards	180	170
Passes-compInt.	35-16-3	15-12-1
Punts-avg.	4-43.3	5-34.8
Punt return yards	3-6	3-6
Kickoff return yards	5-136	3-53
Fumbles-lost	2-0	1-0
Penalties-yards	8-92	2-25
Field goals made-att	0-1	1-1
Time of possession	26:04	33:06

A44 V-I-

RUSH	HING
TD	PA

OILERS	Att	Yas	Lg	טו	PATRIOTS	Att	Yas	Lg	טו
Campbell	27	118	35	1	Cunningham	10	42	8	0
Wilson	14	26	8	0	Grogan	1	16	16	0
Coleman	7	19	12	0	Johnson	6	14	4	0
Duncan	2	7	5	0	Ivory	3	11	6	0
Poole	3	7	4	0					
Nielson	1	-3	-3	0					
TOTALS	54	174	35	1	TOTALS	20	83	16	0

PASSING									
OILERS	Att	Cmp	Yds	TD-I	PATRIOTS	Att	Cmp	Yds	TD-I
Pastorini	15	12	200	3-1	Grogan	12	3	38	0-2
					Owen	22	12	144	1-1
					Johnson	1	1	24	1-0
TOTALS	15	12	200	3-1	TOTALS	35	16	206	2-3

RECEIVING

OILERS	Rec	Yds	Lg	TD	PATRIOTS	Rec	Yds	Lg	TD
Barber	5	83	22	2	Francis	8	101	24	1
Burrough	3	91	71	1	Cunningham	3	28	15	0
Carter	2	12	7	0	Morgan	2	37	19	0
Campbell	1	10	10	0	Johnson	2	16	11	0
Woods	1	4	4	0	Jackson	1	24	24	1
TOTALS	12	200	71	3	TOTALS	16	206	24	2

INDIVIDUAL DEFENSE (press box stats)

OILERS - Leading Tackler: Bingham 6-2-8. Sacks: Brazile 1, Washington 1, Bethea 1, Young 1. Int.: Reinfeldt 2, Bingham 1. FR: Pastorini 1.

PATRIOTS - Leading Tackler: Beaudoin 8-7-15. Sacks: Beaudoin 1.0, Bishop 1.0, Zabel 0.5. Int.: Fox 1. FR: Gray 1, Westbrook 1.

AFC CHAMPIONSHIP GAME - 1978 Pittsburgh 34, Houston 5 January 7, 1979 • Three Rivers Stadium

Playing in their first championship game since 1962, the Oilers were unable to unseat a strong Pittsburgh team, dropping a 34-5 contest at Three Rivers Stadium. The Steelers, striking through cold, steady rain for 31 first half points, won their third AFC championship in five years behind their usual solid defense and spectacular performances by Terry Bradshaw and Lynn Swann. Seventeen of the points, came during a 48-second span in the last minute of the half as Pittsburgh capitalized on two fumbles by Ronnie Coleman and one by Johnnie Dirden. Despite the playing conditions that contributed to a postseason record 12 fumbles, Bradshaw completed 11 of 19 passes for 200 yards and touchdowns to John Stallworth and Swann, who caught four passes for 98 yards. Both touchdown passes and one of Roy Gerela's two field goals made up the 17-point burst between 14:08 and 14:56 of the second quarter after Pittsburgh had built a 14-3 lead on scoring runs by Franco Harris and Rocky Bleier.

Pittsburgh. 14 17 3 Houston 0 3 2

TEAM	SCORING PLAY	QTR-INTO
Steelers	Harris 7 yd. run (Gerela kick)	1-4:58
Steelers	Bleier 17 yd.run (Gerela kick)	1-13:51
Oilers	Fritsch 19 yd. field goal	2-5:21
Steelers	Swan 29 yd. pass from Bradshaw (Gerela kick)	2-14:08
Steelers	Stallworth 17yd. pass from Bradshaw (Gerela kick)	2-14:27
Steelers	Gerela 37 yd. field goal	2-14:56
Steelers	Gerela 22 yd. field goal	3-7:14
Oilers	Washington safety	3-11:10

Missed FG: Gerela 40, 40 Attendance: 49.417

OILERS

Pastorini

TOTALS

	Steelers	Oilers
First downs	21	10
3rd-down conversion-att	1-9-11%	1-11-9%
Total yards	379	142
Rushing yards	179	72
Passing yards	200	70
Passes-compInt.	19-11-2	26-12-5
Punts-avg.	1-53.0	6-39.5
Punt return yards	6-91	0-0
Kickoff return yards	2-36	8-179
Fumbles-lost	6-3	6-4
Penalties-yards	4-32	5-48
Field goals made-att	2-4	1-1
Time of possession	33:10	18:15

12 96 0-5

			RUS	HING
Att	Yds	Lg	TD	STEELERS

Att Yds Lg TD

11 200

11 200 2-2

0 0 0-0

19

0

19

2-2

Campbell	22	62	11	0	Harris	20	51	9	1			
Woods	1	9	9	0	Bleier	10	45	15	1			
Coleman	1	-5	-5	0	Bradshaw	7	29	13	0			
Wilson	2	6	4	0	Delophaine	3	28	23	0			
					Thornton	3	22	14	0			
					Moser	3	7	5	0			
					Kruczek	1	-3	-3	0			
TOTALS	26	72	11	0	TOTALS	47	179	23	2			
PASSING												
OILERS	Att	Cmp	Yds	TD-I	STEELERS	Att	Cmp	Yds	TD-I			

Att Cmp Yds TD-I STEELERS 12 96 0-5 Bradshaw

Kruczek

TOTALS

RECEIVING												
OILERS	Rec	Yds	Lg	TD	STEELERS	Rec	Yds	Lg	TD			
Caster	5	44	21	0	Swann	4	98	34	1			
Wilson	5	33	8	0	Grossman	2	43	29	0			
Coleman	1	15	15	0	Bleier	4	42	16	0			
Campbell	1	4	4	0	Stallworth	1	17	17	1			
TOTALS	12	96	21	0	TOTALS	11	200	34	2			

INDIVIDUAL DEFENSE (press box stats)

OILERS - Leading Tackler: Knoff 9-1-10. Sacks: None. Int.: Knoff 1. FR: Pastorini 1. STEELERS - Leading Tackler: Lambert 15-5-20. Sacks: None. Int.: None. FR: Shell 1, Davis 1, Pinney 1.

PLAYOFF GAME SUMMARIES

AFC WILD CARD PLAYOFF GAME - 1979 Houston 13, Denver 7 December 23, 1979 • Astrodome

The Oilers, playing a postseason game at home for the first time in 17 years, advanced to the divisional playoffs by shutting out the Broncos over the last three quarters of play. Denver marched 80 yards for a touchdown and a 7-3 lead on its first possession, but Earl Campbell's three-yard scoring run gave Houston a 10-7 halftime margin. Campbell and Oilers quarterback Dan Pastorini both missed second half action with groin injuries but Rob Carpenter and second year quarterback Gifford Nielsen played well in relief during their initial NFL playoff competition. Linebacker Gregg Bingham's 15-yard interception return set up Toni Fritsch's second field goal- a 20-yarder with 4:18 remaining to give Houston a 13-7 edge. The Oilers' defense, which recorded six sacks overall, held the Broncos on the final two series with Curley Culp's third-down sack and Vernon Perry's fourth-down pass deflection the key plays.

Denver 7 Houston 3 13

TEAM	SCORING PLAY	QTR-INTO
Oilers	Fritsch 31 yd. field goal	1-4:58
Broncos	Preston 7 yd. pass from Morton (Turner kick)	1-11:33
Oilers	Campbell 3 yd. run (Fritsch kick)	2-14:14
Oilers	Fritsch 20 yd. field goal	4-10:42

Missed FG: Steinfort 50 Attendance: 48.776

	Broncos	Oilers
First downs	17	15
3rd-down conversion-att	4-13-31%	7-17-40%
Total yards	216	282
Rushing yards	112	135
Passing yards	104	147
Passes-compInt.	27-14-1	22-10-2
Punts-avg.	5-45.2	5-43.2
Punt return yards	2-25	5-42
Kickoff return yards	4-83	1-26
Fumbles-lost	1-0	0-0
Penalties-yards	7-70	2-19
Field goals made-att	0-1	2-2
Time of possession	27:38	32:22

RUSHING										
OILERS	Att	Yds	Lg	TD	BRONCOS	Att	Yds	Lg	TD	
Campbell	16	50	9	1	Armstrong	12	51	15	0	
Wilson	8	21	5	0	Preston	9	24	7	0	
Coleman	2	5	4	0	Jensen	4	5	3	0	
Carpenter	16	59	9	0	Canada	4	29	13	0	
					Upchurch	1	3	3	0	
					Morton	2	0	0	0	
TOTALS	42	135	9	1	TOTALS	32	112	15	0	
				PAS	SING					
OILERS	Att	Cmp	Yds	TD-I	BRONCOS	Att	Cmp	Yds	TD-I	
Pastorini	18	8	149	0-1	Morton	27	14	144	1-1	
Nielsen	4	2	9	0-1						
TOTALS	22	10	158	0-2	TOTALS	27	14	144	1-1	
				RECE	IVING					
OILERS	Rec	Yds	Lg	TD	BRONCOS	Rec	Yds	Lg	TD	

RECEIVING												
OILERS	Rec	Yds	Lg	TD	BRONCOS	Rec	Yds	Lg	TD			
Coleman	1	41	41	0	Armstrong	2	22	13	0			
Carpenter	3	26	13	0	Egloff	1	17	17	0			
Barber	1	31	31	0	Preston	4	40	12	1			
Wilson	4	53	20	0	Moses	3	47	25	0			
Campbell	1	7	7	0	Jensen	1	11	11	0			
•					Canada	1	4	4	0			
					Odom	2	3	3	0			
TOTALS	10	158	41	0	TOTALS	14	144	25	0			

INDIVIDUAL DEFENSE (press box stats)

OILERS - Leading Tackler: Bingham 7-3-10. Sacks: Dorris 3, Culp 2, Kennard 1. Int.: Bingham 1. FR: None.

BRONCOS - Leading Tackler: Gradishar 12-1-13. Sacks: Chavous 1. Int.: Thompson 1. FR: None.

AFC DIVISIONAL PLAYOFF GAME - 1979 Houston 17, San Diego 14 December 29, 1979 • San Diego Stadium

The Oilers advanced into their second consecutive AFC Championship Game on the strength of an opportunistic defense and a near-flawless performance by the offensive unit. First-year strong safety Vernon Perry set up 10 of the Oilers' 17 points with a postseason game record of four interceptions in addition to a 57-yard blocked field goal return. Second-year quarterback Gifford Nielsen and third-year running back Rob Carpenter started for regulars Dan Pastorini and Earl Campbell, who were sidelined with groin injuries. The Oilers intercepted AFC passing leader Dan Fouts five times. Nielsen, making his first NFL postseason start, completed a 47-yard scoring pass to Mike Renfro with 12:55 elapsed in the third period to provide the winning margin.

San Diego 7 **Houston** 0 10 7

TEAM	SCORING PLAY	QTR-INTO
Chargers	C. Williams 1 yd. run (Wood kick)	1-10:11
Oilers	Fritsch 26 yd. field goal	2-10:58
Oilers	Clark 1 yd. run (Fritsch kick)	2-14:41
Chargers	Mitchell 8 yd. run (Wood kick)	3-1:52
Oilers	Renfro 47 yd. pass from Nielson (Fritsch kick)	3-12:55

Missed FG: Wood 26 blocked

Attendance: 51,192

	Chargers	Oilers
First downs	25	15
3rd-down conversion-att	7-13-54%	8-16-50%
Total yards	380	259
Rushing yards	19	40
Passing yards	317	111
Passes-compInt.	47-25-5	19-10-1
Punts-avg.	2-32.0	6-40.7
Punt return yards	2-25	1-25
Kickoff return yards	5-88	3-53
Fumbles-lost	0-0	0-0
Penalties-yards	6-30	5-45
Field goals made-att	0-1	1-1
Time of possession	29:54	30:06

				RUS	HING				
OILERS	Att	Yds	Lg	TD	CHARGERS	Att	Yds	Lg	TD
Wilson	11	39	14	0	Mitchell	8	33	8	1
Carpenter	18	67	11	0	Williams	11	30	8	1
Clark	9	30	11	1					
Nielsen	2	12	14	0					
TOTALS	40	148	14	1	TOTALS	19	63	8	2
				PAS	SING				
OILERS	Att	Cmp	Yds	TD-I	CHARGERS	Att	Cmp	Yds	TD-I
Nielsen	19	10	111	1-1	Fouts	47	25	333	0-5
TOTALS	19	10	111	1-1	TOTALS	47	25	333	0-5
				RECE	EIVING				
OILERS	Rec	Yds	Lg	TD	CHARGERS	Rec	Yds	Lg	TD
Barber	1	12	12	0	Mitchell	4	26	9	0
Carpenter	4	23	7	0	McCrary	1	34	34	0
Wilson	3	16	10	0	Jefferson	4	70	21	0
Renfro	1	47	47	1	Williams	4	30	12	0
Coleman	1	13	13	0	Joiner	4	81	30	0
					Floyd	3	51	23	0
					Klein	5	41	16	0
TOTALS	10	111	47	1	TOTALS	25	333	34	0

INDIVIDUAL DEFENSE (press box stats)

OILERS - Leading Tackler: Perry 6-2-8. Sacks: Bethea 1, Dorris 1. Int.: Perry 4, Wilson 1. FR: None.

CHARGERS - Leading Tackler: Johnson 4-6-10, Fuller 8-2-10. Sacks: None. Int.: Williams 1. FR: None.

PLAYOFF GAME SUMMARIES

AFC CHAMPIONSHIP GAME – 1979 Pittsburgh 27, Houston 13 January 6, 1980 • Three Rivers Stadium

The Steelers held the Oilers to only 24 rushing yards but were also aided by a controversial non-touchdown call to come away with a 27-13 win. Houston jumped to a 7-0 lead just 2:30 into the game when Vernon Perry returned an interception 75 yards for a touchdown. Then after both teams exchanged field goals, Terry Bradshaw completed two touchdown passes, a 16-yarder to tight end Billy Cunningham and a 20-yard score to wide receiver John Stallworth. With the Steelers leading 17-10, the controversial play occurred during the last seconds of the third quarter. Quarterback Dan Pastorini threw a pass to Mike Renfro at the back of the end zone, and Renfro appeared to have caught it for a touchdown with both feet in bounds before he fell out of the end zone. However, the officials ruled the pass incomplete. Although the Oilers protested, and replays would later show that it was inconclusive, they had to settle for a 23-yard field goal. The Steelers would then score 10 unanswered points in the fourth quarter to clinch the victory.

 Pittsburgh.
 3
 14
 0
 10
 27

 Houston
 7
 3
 0
 3
 13

TEAM	SCORING PLAY	QTR-INTO
Oilers	Perry 75 yd. interception return (Fritsch kick)	1-2:30
Steelers	Bahr 21 yd. field goal	1-11:05
Oilers	Fritsch 27 yd. field goal	2-0:48
Steelers	Cunningham16 yd. pass from Bradshaw (Bahr kick)	2-5:27
Steelers	Stallworth 20 yd. pass from Bradshaw (Bahr kick)	2-12:26
Oilers	Fritsch 23 yd. field goal	4-0:03
Steelers	Bahr 39 yd. field goal	4-5:10
Steelers	Bleier 4 yd. run (Bahr kick)	4-14:06

Missed FG: Bahr 40WL Attendance: 50.475

	Steelers	Oilers
First downs	22	11
3rd-down conversion-att	13-19-68%	3-11-27%
Total yards	358	227
Rushing yards	161	24
Passing yards	197	203
Passes-compInt.	30-18-1	29-20-1
Punts-avg.	3-51	4-30
Punt return yards	3-8	2-8
Kickoff return yards	4-82	6-64
Fumbles-lost	1-1	4-2
Penalties-yards	5-34	2-10
Field goals made-att	2-3	2-2
Time of possession	32:56	27:04

RUSHING										
OILERS	Att	Yds	Lg	TD	STEELERS	Att	Yds	Lg	TD	
Campbell	17	15	7	0	Harris	21	85	13	0	
Wilson	4	9	3	0	Bleier	13	52	8	1	
Caster	1	0	0	0	Bradshaw	1	25	25	0	
					Thornton	1	-1	-1	0	
TOTALS	22	24	7	0	TOTALS	36	161	25	1	
				PAS	SING					
OILERS	Att	Cmp	Yds	TD-I	STEELERS	Att	Cmp	Yds	TD-I	
Pastorini	28	19	203	0-1	Bradshaw	30	18	219	2-1	
Nielsen	1	1	9	0-0						
TOTALS	29	20	212	0-1	TOTALS	30	18	219	2-1	
				RECE	IVING					
OILERS	Rec	Yds	Lg	TD	STEELERS	Rec	Yds	Lg	TD	
Wilson	7	60	41	0	Stallworth	3	52	20	1	
Coleman	2	46	32	0	Swann	4	64	21	0	
Carpenter	5	23	14	0	Harris	6	50	15	0	
Renfro	3	52	19	0	Bleier		39	20	0	
Campbell	1	11	11	0	Cunningham	2	14	16	1	
Merkens	1	12	12	0						
Barber	1	8	8	0						

INDIVIDUAL DEFENSE (press box stats)

TOTALS

18 219

21

20 212

TOTALS

OILERS – Leading Tackler: Stringer 11-2-13. Sacks: Bethea 1, Stensrud 1, Dorris 1. Int.: Perry 1. FR: Carter 1, Renfro 1.

STEELERS – Leading Tackler: Lambert 7-4-11. Sacks: Greenwood 1. Int.: Woodruff 1. FR: Shell 1, Blount 1.

AFC WILD CARD GAME – 1980 Oakland 27, Houston 7 December 28, 1980 • Alameda County Coliseum

The Raiders advanced to the divisional playoffs by shutting out the Oilers over the final three quarters. Oakland converted Earl Campbell's fumble on the first play of the game into Chris Bahr's 47-yard field goal, but Campbell came back to score on a one-yard plunge to give Houston a 7-3 lead. Jim Plunkett's one-yard touchdown pass to Todd Christensen early in the second quarter put the Raiders ahead to stay 10-7. Plunkett added another touchdown on a 44-yard pass to Arthur Whittington on the first play of the final period. Kenny King's 31-yard run set up Bahr's 37-yard field goal that gave Oakland a 20-7 edge. Lester Hayes added two interceptions to his NFL-leading 13 during the regular season. He picked off Ken Stabler's pass in the end zone to end a Houston scoring threat in the third period. In the fourth quarter Hayes' 20-yard interception return capped the Raiders' scoring.

 Oakland
3
 7
 0
 17
 27

 Houston
7
 0
 0
 0
 7

TEAM	SCORING PLAY	QTR-INTO
Raiders	Bahr 47 yd. field goal	1-1:45
Oilers	Campbell 1 yd. run (Fritsch kick)	1-13:15
Raiders	Christensen 1 yd. pass from Plunkett (Bahr kick)	2-9:25
Raiders	Whittington 44 yd. pass from Plunkett (Bahr kick)	4-0:07
Raiders	Bahr 37 yd. field goal	4-8:35
Raiders	Hayes 20 yd. interception return (Bahr kick)	4-9:31

Missed FG: Fritsch 45 short, 37 blocked

Attendance: N/A

	Raiders	Oilers
First downs	12	18
3rd-down conversion-att	3-15-20%	2-15-13%
Total yards	250	275
Rushing yards	111	97
Passing yards	139	178
Passes-compInt.	23-8-1	21-15-2
Punts-avg.	9-51.1	9-44.0
Punt return yards	6-29	7-84
Kickoff return yards	2-47	6-118
Fumbles-lost	2-0	1-1
Penalties-yards	14-91	8-64
Field goals made-att	2-2	0-2
Time of possession	27:56	32:04

RUSHING									
OILERS	Att	Yds	Lg	TD	RAIDERS	Att	Yds	Lg	TD
Campbell	27	91	14	1	King	13	55	27	0
Carpenter	5	9	4	0	Van Eeghen	14	46	9	0
Wilson	1	-3	-3	0	Whittington	5	11	7	0
					Jensen	2	0	0	0
					Plunkett	1	-1	-1	0
TOTALS	29	97	22	0	TOTALS	35	111	27	0
PASSING									

FASSING									
OILERS	Att	Cmp	Yds	TD-I	RAIDERS	Att	Cmp	Yds	TD-I
Stabler	26	15	243	0-2	Plunkett	23	8	168	2-1
Campbell	1	0	0	0-0					
TOTALS	27	15	243	0-2	TOTALS	23	8	168	2-1
RECEIVING									

KECLIVING									
OILERS	Rec	Yds	Lg	TD	RAIDERS	Rec	Yds	Lg	TD
Barber	4	83	33	0	Whittington	2	64	44	1
Renfro	3	69	39	0	Chester	2	12	10	0
Casper	3	31	12	0	King	1	37	37	0
Carpenter	3	26	14	0	Branch	1	33	33	0
Coleman	1	23	23	0	Van Eeghen	1	21	21	0
B. Johnson	1	11	11	0	Christensen	1	1	1	1
TOTALS	15	243	39	0	TOTALS	8	168	44	2

INDIVIDUAL DEFENSE (press box stats)

OILERS – Leading Tackler: Brazile 9-2-11. Sacks: Bethea 2.0, Bingham 1.0. Int.: Perry 1. FR: None.

RAIDERS – Leading Tackler: Kinlaw 8-2-10. Sacks: Davis 2.0, Hayes 2.0, Browning 1.0, Hendricks 1.0, Jones 1.0. Int.: Hayes 2. FR: McKinney 1, Davis 1.

PLAYOFF GAME SUMMARIES

AFC WILD CARD PLAYOFF GAME – 1987 Houston 23, Seattle 20 (OT) January 3, 1988 • Astrodome

Oilers kicker Tony Zendejas atoned for a fourth-quarter 29-yard field goal miss by converting a 42-yarder 8:05 into overtime to help Houston advance to the divisional playoffs for the first time since 1980. Quarterback Warren Moon completed 21 of 32 passes for 273 yards and one touchdown in his initial NFL playoff game. Drew Hill and Ernest Givins combined for 13 catches for 173 yards, including six for 71 on third downs. Wide receiver Willie Drewrey's first NFL touchdown catch, a 29-yarder, gave the Oilers a 20-13 lead in the third quarter. However, Seattle quarterback Dave Krieg hit wide receiver Steve Largent on a 12-yard scoring pass in the final 1:47 to tie the score and send the game into overtime. Houston held a 47:44 to 20:21 time-of-possession advantage over Seattle and outgained the Seahawks 437 yards to 250.

 Seattle
 ...
 ...
 ...
 ...
 ...
 ...
 ...
 ...
 ...
 ...
 ...
 ...
 ...
 ...
 ...
 ...
 ...
 ...
 ...
 ...
 ...
 ...
 ...
 ...
 ...
 ...
 ...
 ...
 ...
 ...
 ...
 ...
 ...
 ...
 ...
 ...
 ...
 ...
 ...
 ...
 ...
 ...
 ...
 ...
 ...
 ...
 ...
 ...
 ...
 ...
 ...
 ...
 ...
 ...
 ...
 ...
 ...
 ...
 ...
 ...
 ...
 ...
 ...
 ...
 ...
 ...
 ...
 ...
 ...
 ...
 ...
 ...
 ...
 ...
 ...
 ...
 ...
 ...
 ...
 ...
 ...
 ...
 ...
 ...
 ...
 ...
 ...
 ...
 ...
 ...
 ...
 ...
 ...
 ...
 ...
 ...
 ...
 ...
 ...
 ...
 ...
 ...
 ...
 ...
 ...
 <

TEAM	SCORING PLAY	QTR-INTO
Seahawks	Largent 20 yd. pass from Krieg (Johnson kick)	1-3:16
Oilers	Zendejas 47 yd. field goal	1-10:16
Oilers	Rozier 1 yd. run (Zendejas kick)	2-1:43
Oilers	Zendejas 49 yd. field goal	2-8:11
Seahawks	Johnson 33 yd. field goal	2-11:50
Seahawks	Johnson 41 yd. field goal	3-6:37
Oilers	Drewrey 29 yd. pass from Moon (Zendejas kick)	3-12:26
Seahawks	Largent 12 yd. pass from Krieg (Johnson kick)	4-14:34
Oilers	Zendejas 42 yd. field goal	5-8:05

Missed FG: Zendejas 52R, 29L Attendance: 49,622

	Seahawks	Oilers
First downs	11	27
3rd-down conversion-att	2-12-16%	10-18-55%
4th-down conversion-att	1-1-100%	0-0-0%
Total yards	250	437
Rushing yards	29	178
Passing yards	221	259
Passes-compInt.	39-16-0	32-21-1
Punts-avg.	7-44.3	3-35.0
Punt return yards	2-66	4-27
Kickoff return yards	6-132	4-65
Fumbles-lost	1-1	2-1
Penalties-yards	3-20	4-25
Field goals made-att	2-2	3-5
Time of possession	20:21	47:44

RUSHING									
OILERS	Att	Yds	Lg	TD	SEAHAWKS	Att	Yds	Lg	TD
Rozier	21	66	11	1	Williams	7	27	10	0
Highsmith	12	74	16	0	Morris	4	2	4	0
Pinkett	11	29	5	0					
Moon	4	-2	0	0					
Wallace	2	11	9	0					
TOTALS	50	178	16	1	TOTALS	11	29	10	0

PASSING									
OILERS	Att	Cmp	Yds	TD-I	SEAHAWKS	Att	Cmp	Yds	TD-I
Moon	32	21	273	1-1	Krieg	38	16	237	2-0
					Williams	1	0	0	0-0
TOTALS	32	21	273	1-1	TOTALS	39	16	237	2-0

RECEIVING									
OILERS	Rec	Yds	Lg	TD	SEAHAWKS	Rec	Yds	Lg	TD
Rozier	1	7	7	0	Largent	7	132	33	2
Hill	6	84	15	0	Butler	3	73	32	0
Givins	7	89	19	0	Williams	2	5	3	0
Pinkett	1	3	3	0	Skansi	2	13	7	0
Highsmith	2	17	11	0	Morris	1	6	6	0
Drewrey	3	62	29	1	Tice	1	8	8	0
Wallace	1	11	11	0					
TOTALS	21	273	29	1	TOTALS	16	237	33	2

INDIVIDUAL DEFENSE (press box stats)

OILERS – Leading Tackler: Bostic 2-3-5. Sacks: Childress 1.0, Meads 0.5, Lyles 0.5. Int.: Brown 1. FR: Bostic 1, Fuller 1.

SEAHAWKS – Leading Tackler: Bosworth 9-8-17. Sacks: Gaines 1, Bryant 1. Int.: Jenkins 1. FR: Young 1.

AFC DIVISIONAL PLAYOFF GAME – 1987 Denver 34, Houston 10 January 10, 1988 • Mile High Stadium

John Elway passed for two touchdowns and ran for a third as the Broncos defeated the Oilers 34-10 to become the first AFC West team since the San Diego Chargers of 1980 and 1981 to play in consecutive AFC Championship Games. Denver capitalized on two Houston turnovers to take a 14-0 first quarter lead. Safety Steve Wilson recovered Warren Moon's lateral to Mike Rozier at the Oilers' 1-yard line to set up Gene Lang's one-yard run. Karl Mecklenburg's interception on Houston's next possession led to Elway's first touchdown pass, a 27-yarder to Clarence Kay. Kay also caught a one-yarder in the second quarter for the first two-touchdown game of his four-year career. Elway, who completed 14 of 25 passes for 259 yards, scored on a three-yard run with 4:23 remaining to seal the win.

Denver 14	10	3	7	34
Houston 0	3	0	7	10

TEAM	SCORING PLAY	QTR-INTO
Broncos	Lang 1 yd. run (Karlis kick)	1-6:19
Broncos	Kay 27 yd. pass from Elway (Karlis kick)	1-13:34
Broncos	Karlis 43 yd. field goal	2-3:20
Oilers	Zendejas 46 yd. field goal	2-9:03
Broncos	Kay 1 yd. pass from Elway (Karlis kick)	2-13:08
Broncos	Karlis 23 yd. field goal	3-2:29
Oilers	Givins 19 yd. pass from Moon (Zendejas kick)	4-6:38
Broncos	Elway 3 yd. run (Karlis kick)	4-10:33

Missed FG: None Attendance: 75,968

	Broncos	Oilers
First downs	19	20
3rd-down conversion-att	4-9-44%	8-16-50%
4th-down conversion-att	2-4-50%	1-1-100%
Total yards	316	337
Rushing yards	61	73
Passing yards	255	264
Passes-compInt.	25-14-1	43-24-2
Punts-avg.	2-46.0	3-44.7
Punt return yards	2-15	0-0
Kickoff return yards	2-28	3-62
Fumbles-lost	0-0	2-1
Penalties-yards	4-35	10-73
Field goals made-att	2-2	1-1
Time of possession	27:27	32:33

				RUS	HING				
OILERS	Att	Yds	Lg	TD	BRONCOS	Att	Yds	Lg	TD
Rozier	9	25	8	0	Winder	13	46	8	0
Pinkett	6	20	8	0	Sewell	5	9	5	0
Moon	5	15	7	0	Elway	4	8	4	1
Highsmith	5	13	11	0	Bell	2	7	5	0
Givins	1	0	0	0	Kubiak	2	-3	-1	0
					Lang	3	-6	1	1
TOTALS	26	73	11	0	TOTALS	29	61	8	2

TOTALS	26	73	11	0	TOTALS	29	61	8	2
				PAS	SING				
OILERS	Att	Cmp	Yds	TD-I	BRONCOS	Att	Cmp	Yds	TD-I
Moon	43	24	264	1-2	Elway	25	14	259	2-1
TOTALS	43	24	264	1-2	TOTALS	25	14	259	2-1
RECEIVING									
l									
OILERS	Rec	Yds	Lg	TD	BRONCOS	Rec	Yds	Lg	TD
OILERS Hill	Rec 5	Yds 93	Lg 24			Rec 4	Yds 105	Lg 55	TD
				TD	BRONCOS				
Hill	5	93	24	TD 0	BRONCOS Johnson	4	105	55	0
Hill Givins	5 6	93 84	24 19	TD 0 1	BRONCOS Johnson Kay	4 3	105 57	55 29	0 2
Hill Givins Duncan	5 6 4	93 84 32	24 19 13	TD 0 1 0	BRONCOS Johnson Kay Sewell	4 3 3	105 57 41	55 29 25	0 2 0

INDIVIDUAL DEFENSE (press box stats)

Nattiel

TOTALS

0

2

259

55

OILERS – Leading Tackler: Donaldson 7-1-8. Sacks: Martin 1. Int.: Allen 1. FR: None

6 0

24

5 5 0

24 264

BRONCOS – Leading Tackler: Dennison 6-2-8. Sacks: None. Int.: Haynes 1, Mecklenburg 1. FR: Wilson 1.

Rozier

Pinkett

TOTALS

PLAYOFF GAME SUMMARIES

AFC WILD CARD PLAYOFF GAME – 1988 Houston 24, Cleveland 23 December 24, 1988 • Cleveland Stadium

The Oilers advanced to the AFC divisional round of the playoffs for the second straight year with a 24-23 win over the Browns. Allen Pinkett scored two touchdowns within a 15-second span of the second quarter, and Warren Moon rallied Houston with 10 fourth-quarter points for the win. Moon's 14-yard scoring pass to Pinkett seven seconds into the second quarter capped a 17-play, 91-yard drive and gave Houston a 7-3 lead. Nose tackle Richard Byrd recovered Don Strock's fumble on the Browns' next play from scrimmage, and Pinkett scored one play later on a 16-yard run for a 14-9 halftime lead. Mike Pagel replaced the injured Strock and completed a 14-yard touchdown pass to Webster Slaughter late in the third quarter for Cleveland's last lead of the day 16-14. Moon directed a 76-yard drive capped by Lorenzo White's one-yard run as Houston regained the lead 21-16. Richard Johnson's interception on the Browns' next possession led to Tony Zendejas's game-winning 49-yard field goal with 1:54 to play.

 Cleveland
 3
 6
 7
 7
 23

 Houston
 7
 7
 0
 10
 24

TEAM	SCORING PLAY	QTR-INTO
Browns	Bahr 33 yd. field goal	1-5:17
Oilers	Pinkett 14 yd. pass from Moon (Zendejas kick)	2-0:07
Oilers	Pinkett 16 yd. run (Zendejas kick)	2-0:22
Browns	Bahr 26 yd. field goal	2-6:27
Browns	Bahr 28 yd. field goal	2-11:41
Brwns	Slaughter 14 yd. pass from Pagel (Bahr kick)	3-12:24
Oilers	White 1 yd. run (Zendejas kick)	4-2:35
Oilers	Zendejas 49 yd. field goal	4-13:06
Browns	Slaughter 2 yd. pass from Pagel (Bahr kick)	4-14:29

Missed FG: None Attendance: 74,977

	Browns	Oilers
First downs	19	19
3rd-down conversion-att	5-12-41%	8-14-57%
4th-down conversion-att	0-0-0%	0-0-0%
Total yards	260	334
Rushing yards	68	129
Passing yards	192	205
Passes-compInt.	28-19-1	26-16-3
Punts-avg.	3-35.3	3-37.7
Punt return yards	3-27	0-0
Kickoff return yards	3-75	5-72
Fumbles-lost	1-1	2-0
Penalties-yards	9-75	13-118
Field goals made-att	3-3	1-1
Time of possession	26:36	33:24

RUSHING									
OILERS	Att	Yds	Lg	TD	BROWNS	Att	Yds	Lg	TD
Pinkett	14	82	27	1	Mack	12	14	7	0
Highsmith	2	3	3	0	Byner	9	57	16	0
White	12	30	5	1	Strock	1	0	0	0
Moon	6	16	12	0	Pagel	1	-1	-1	0
Givins	1	-2	-2	0	Fonteno	3	-2	5	0
TOTALS	35	129	27	2	TOTALS	26	68	16	0

PASSING									
OILERS	Att	Cmp	Yds	TD-I	BROWNS	Att	Cmp	Yds	TD-I
Moon	26	16	213	1-3	Strock	3	2	13	0-0
					Pagel	25	17	179	2-1
TOTALS	26	16	213	1-3	TOTALS	28	19	192	2-1

				DECE	IVING				
OILERS	Rec	Yds	Lg	TD	BROWNS	Rec	Yds	Lg	TD
Pinkett	2	24	14	1	Mack	1	6	6	0
White	1	1	1	0	Slaughter	5	58	18	2
Hill	5	73	22	0	Byner	3	10	8	0
Highsmith	1	8	8	0	Langhorne	6	57	17	0
Duncan	2	33	18	0	Weathers	2	27	18	0
Jeffires	3	52	35	0	Brennan	2	34	25	0
Givins	1	8	8	0					
Williams	1	14	14	0					
TOTALS	16	213	35	1	TOTALS	19	192	25	2

INDIVIDUAL DEFENSE (press box stats)

OILERS – Leading Tackler: Allen 7-1-8. Sacks: None. Int.: Johnson 1. FR: Byrd 1. **BROWNS** – Leading Tackler: Golic 5-4-9. Sacks: Johnson 1.0. Int.: Wright 2, Harper 1. FR: None.

AFC DIVISIONAL PLAYOFF GAME – 1988 Buffalo 17, Houston 10 January 1, 1989 • Rich Stadium

Buffalo's special teams blocked a punt and a field goal, and the defense registered an interception and a fumble recovery in the fourth quarter, as the Bills advanced to their first-ever AFC Championship Game. Quarterback Jim Kelley completed a teamplayoff record 19 of 33 passes for 244 yards with one interception. Rookie running back Thurman Thomas led all rushers with 75 yards on seven carries, including an 11-yard touchdown run that gave Buffalo a 14-3 lead in the third quarter. Robb Riddick's one-yard scoring run followed a blocked punt by safety Leonard Smith. Safety Mark Kelso intercepted a Warren Moon pass on the Oilers' second play of the fourth quarter. Derrick Burroughs's fumble recovery on Houston's next possession helped Buffalo preserve the win in their first-ever playoff game at Rich Stadium.

Buffalo 0	7	7	3	17
Houston 0	3	0	7	10

TEAM	SCORING PLAY	QTR-INTO
Bills	Riddick 1 yd. run (Norwood kick)	2-4:25
Oilers	Zendejas 35 yd. field goal	2-10:28
Bills	Thomas 11 yd. run (Norwood kick)	3-12:02
Bills	Norwood 27 yd. field goal	4-3:25
Oilers	Rozier 1 yd. run (Zendejas kick)	4-9:48

Missed FG: Zendejas 37 blocked, 31WL, Norwood 50, 36WL

Attendance: 79,532

	Bills	Oilers
First downs	18	20
3rd-down conversion-att	3-14-21%	3-12-25%
4th-down conversion-att	0-2-0%	0-0-0%
Total yards	372	351
Rushing yards	135	125
Passing yards	237	226
Passes-compInt.	33-19-1	33-17-1
Punts-avg.	4-39.3	6-37.2
Punt return yards	4-56	1-6
Kickoff return yards	3-57	4-48
Fumbles-lost	1-0	5-2
Penalties-yards	8-57	8-60
Field goals made-att	1-3	1-3
Time of possession	28:53	31:07

				KUS	HING					
OILERS	Att	Yds	Lg	TD	BILLS	Att	Yds	Lg	TD	
Highsmith	5	57	31	0	Thomas	7	75	40	1	
Rozier	13	44	8	0	Mueller	7	24	14	0	
Moon	5	11	5	0	Kelly	3	18	10	0	
Pinkett	3	13	10	0	Riddick	9	12	5	1	
					Reed	1	-1	-1	0	
					Harmon	1	7	7	0	
					Byrum	1	0	0	0	
TOTALS	26	125	31	1	TOTALS	29	135	40	2	
				PAS	SING					
OILERS	Att	Cmp	Yds	TD-I	BILLS	Att	Cmp	Yds	TD-I	
Moon	33	17	240	0-1	Kelly	33	19	244	0-1	
TOTALS	33	17	240	0-1	TOTALS	33	19	244	0-1	
					IVING					
OILERS	Rec	Yds	Lg	TD	BILLS	Rec	Yds	Lg	TD	
Hill	4	62	21	0	Reed	6	91	53	0	
Highsmith	2	3	7	0	Metzelaars	1	7	7	0	
Jeffires	5	78	27	0	Burkett	3	55	26	0	
Givins	1	23	23	0	Johnson	3	31	18	0	
Duncan	1	9	9	0	Harmon	5	58	17	0	
Pinkett	2	21	15	0	Mueller	1	2	2	0	
Harris	2	44	29	0						
TOTALS	17	240	29	0	TOTALS	19	244	53	0	

RUSHING

INDIVIDUAL DEFENSE (press box stats)

OILERS – Leading Tackler: Brown 8-1-9, Grimsley 9-0-9. Sacks: Childress 1. Int.: Eaton 1. FR: Highsmith 1, Pinkett 1.

BILLS – Leading Tackler: Talley 7-0-7, Still 5-2-7. Sacks: Talley 1, Smith 1. Int.: Kelso 1. FR: Smith 1, Bennett 1.

PLAYOFF GAME SUMMARIES

AFC WILD CARD PLAYOFF GAME – 1989 Pittsburgh 26, Houston 23 (OT) December 31, 1989 • Astrodome

Gary Anderson kicked a 50-yard field goal 3:26 into overtime to cap Pittsburgh's 26-23 comeback win over the Oilers and earn its first playoff victory since 1984. The Steelers, despite being outgained by Houston 380 to 289 total yards, led the game for more than three quarters. Rookie running back Tim Worley converted a fourth-and-one play into a nine-yard touchdown run and Anderson kicked field goals of 25, 30, and 48 yards for a 16-9 fourth-quarter lead. Warren Moon tied the score with an 18-yard touchdown pass to Ernest Givins and gave the Oilers their only lead, 23-16, when he found Givins on a nine-yard scoring pass with six minutes to play. Pittsburgh's Buddy Brister countered with an 82-yard, 11-play drive capped by Merril Hoge's one-yard touchdown plunge with 46 seconds remaining. Anderson's extra point tied the score and sent the game into overtime. Rod Woodson recovered Lorenzo White's fumble on the Oilers' first play in overtime to set up Anderson's decisive field goal.

 Pittsburgh.
 .7
 3
 3
 10
 3
 26

 Houston
 .0
 6
 3
 14
 0
 23

TEAM	SCORING PLAY	QTR-INTO
Steelers	Worley 9 yd. run (Anderson kick)	1-12:07
Oilers	Zendejas 26 yd. field goal	2-5:53
Oilers	Zendejas 35 yd. field goal	2-8:50
Steelers	Anderson 25 yd. field goal	2-13:03
Oilers	Zendejas26 yd. field goal	3-3:30
Steelers	Anderson 30 yd. field goal	3-11:55
Steelers	Anderson 48 yd. field goal	4-0:30
Oilers	Givins 18 yd. pass from Moon (Zendejas kick)	4-5:46
Oilers	Givins 9 yd. pass from Moon (Zendejas kick)	4-8:58
Steelers	Hoge 2 yd. run (Anderson kick)	4-14:14
Steelers	Anderson 50 yd. field goal	5-3:26

Missed FG: Zendejas 55 Short Attendance: 58,306

Steelers Oilers First downs 22 3rd-down conversion-att 3-14-21% 8-18-44% 4th-down conversion-att 1-1-100% 0-0-0% Total yards 289 380 Rushing yards 177 65 Passing yards 112 315 33-15-0 48-29-0 Passes-comp.-Int. Punts-avg. 6-25.3 4-33.0 Punt return yards 2-20 1-0 Kickoff return yards 6-99 2-27 Fumbles-lost 1-1 3-1 Penalties-yards 5-40 8-45 Field goals made-att 4-4 3-4 Time of possession 27:42 35:44

RUSHING											
OILERS	Att	Yds	Lg	TD	STEELERS	Att	Yds	Lg	TD		
Highsmith	2	2	4	0	Hoge	17	100	49	1		
Rozier	5	12	3	0	Worley	11	54	12	1		
White	7	13	5	0	Brister	1	1	1	0		
Pinkett	8	26	6	0	Stone	1	22	22	0		
Moon	3	12	5	0							
TOTALS	25	65	6	0	TOTALS	30	177	49	2		

PASSING										
OILERS	Att	Cmp	Yds	TD-I	STEELERS	Att	Cmp	Yds	TD-I	
Moon	48	29	315	2-0	Brister	33	15	127	0-0	
TOTALS	48	29	315	2-0	TOTALS	33	15	127	0-0	

RECEIVING											
OILERS	Rec	Yds	Lg	TD	STEELERS	Rec	Yds	Lg	TD		
Givins	11	136	30	2	Mularkey	3	40	20	0		
Hill	6	98	32	0	Stock	1	7	7	0		
Rozier	1	5	5	0	Worley	4	23	10	0		
Jeffires	3	16	7	0	Hoge	3	26	17	0		
Pinkett	3	24	12	0	Lipps	3	24	10	0		
Duncan	2	15	9	0	Hill	1	7	7	0		
Highsmith	3	21	11	0							
TOTALS	29	315	32	2	TOTALS	15	127	20	0		

INDIVIDUAL DEFENSE (press box stats)

OILERS – Leading Tackler: Meads 6-4-10. Sacks: Fairs 1.0. Int.: None. FF: Brown 1. FR: McDowell 1, Moon 1, Pinkett 1.

STEELERS – Leading Tackler: Woodson 6-2-8, Lake 4-4-8. Sacks: None. Int.: None. FF: Woodson 1. Stone 1. FR: Woodson 1.

AFC WILD CARD PLAYOFF GAME – 1990 Cincinnati 41, Houston 14 January 6, 1991 • Riverfront Stadium

Boomer Esiason completed two touchdown passes and ran for a third in the Benglas' victory over the Oilers. Cincinnati built a 20-0 halftime lead as Ickey Woods ran one yard for a touchdown. Esiason flipped a two-yard scoring pass to Harold Green, and Jim Breech kicked two field goals (27 and 30 yards) in the first half. Cincinnati increased its lead to 34-0 in the third quarter when Eric Ball ran three yards for a touchdown and Esiason scored on a 10-yard keeper following James Francis's fumble recovery at Houston's 10-yard line. The Oilers scored on two touchdown passes from Cody Carlson to Ernest Givins (16 and 5 yards). Cincinnati held a 39:45 to 20:15 time-of-possession advantage.

 Cincinnati
 10
 10
 14
 7
 41

 Houston
 0
 0
 7
 7
 14

TEAM	SCORING PLAY	QTR-INTO
Bengals	Woods 1 yd. run (Breech kick)	1-6:24
Bengals	Breech 27 yd. field goal	1-13:50
Bengals	Green 2 yd. pass from Esiason (Breech kick)	2-5:42
Bengals	Breech 30 yd. field goal	2-14:17
Bengals	Ball 3 yd. run (Breech kick)	3-3:26
Bengals	Esiason10 yd. run (Breech kick)	3-3:51
Oilers	Givins 16 yd. pass from Carlson (Garcia kick)	3-9:45
Bengals	Kattus 9 yd. pass from Esiason (Breech kick)	4-0:51
Oilers	Givins 5 yd. pass from Carlson (Garcia kick)	4-8:01

Missed FG: None Attendance: 60,012

	Bengals	Oilers
First downs	24	13
3rd-down conversion-att	4-13-30%	2-9-22%
4th-down conversion-att	2-2-100%	0-0-0%
Total yards	349	226
Rushing yards	187	67
Passing yards	162	165
Passes-compInt.	25-15-1	33-16-1
Punts-avg.	3-45.0	6-42.6
Punt return yards	3-42	1-19
Kickoff return yards	3-58	6-114
Fumbles-lost	1-0	2-1
Penalties-yards	4-40	5-33
Field goals made-att	2-2	0-0
Time of possession	39:45	20:15

RUSHING											
OILERS	Att	Yds	Lg	TD	BENGALS	Att	Yds	Lg	TD		
White	4	2	5	0	Woods	6	11	4	1		
Carlson	4	22	12	0	Brooks	6	17	14	0		
Pinkett	5	43	16	0	Esiason	5	57	14	1		
					Ball	7	33	14	1		
					Green	11	55	12	0		
					Jennings	6	16	10	0		
					Wilhelm	3	-2	0	0		
TOTALS	13	67	16	0	TOTALS	44	187	14	3		
	PASSING										

PASSING										
OILERS	Att	Cmp	Yds	TD-I	BENGALS	Att	Cmp	Yds	TD-I	
Carlson	33	16	165	2-1	Esiason	20	14	150	2-0	
					Wilhelm	5	1	12	0-0	
TOTALS	33	16	165	2-1	TOTALS	25	15	162	2-0	

RECEIVING												
OILERS	Rec	Yds	Lg	TD	BENGALS	Rec	Yds	Lg	TD			
White	1	5	5	0	Jennings	2	15	12	0			
Hill	1	5	5	0	Holman	2	51	46	0			
Jeffires	2	33	23	0	Woods	2	13	9	0			
Duncan	1	15	15	0	McGee	2	23	19	0			
Harris	4	37	17	0	Green	2	15	13	1			
Givins	6	60	16	2	Brown	2	14	9	0			
Pinkett	1	10	10	0	Kattus	2	19	10	1			
					Barber	1	12	12	0			
TOTALS	16	165	23	2	TOTALS	12	152	46	2			

INDIVIDUAL DEFENSE (press box stats)

OILERS – Leading Tackler: Kinard 8-4-12. Sacks: None. Int.: None. FF: None. FR:

BENGALS – Leading Tackler: Thomas 6-1-7. Sacks: None. Int.: Fulcher 1. FF: None. FR: Francis 1, Jennings 1.

PLAYOFF GAME SUMMARIES

AFC WILD CARD PLAYOFF GAME - 1991 Houston 17, N.Y. Jets 10 December 29, 1991 • Astrodome

Warren Moon threw a pair of touchdown passes to Ernest Givins and the Oilers' defense stopped the Jets inside Houston's 5-yard line twice in the second half to preserve the victory. The Oilers led 14-10 entering the third quarter, when the Jets took the second-half kickoff and consumed more than eight minutes while driving to the Houston 8-yard line. On third down, Ken O'Brien's pass was intercepted by safety Bubba McDowell at the 2. After Al Del Greco's 53-yard field goal put the Oilers ahead 17-10 early in the fourth quarter, New York drove to the Houston 3. But on third down, Al Smith stopped Brad Baxter for no gain. The Jets had one more chance after recovering Moon's fumble at the Oilers' 26 with 4:59 left in the game, but New York could not convert a first down. For Houston, Moon completed 28 of 40 passes for 271 yards, and Drew Hill had nine catches for 77 yards.

0 0 10 **New York** 0 10 Houston 7 0 3 17

TEAM	SCORING PLAY	QTR-INTO
Oilers	E. Givins 5 yd. pass from Moon (Del Greco kick)	1-9:16
Jets	A. Toon 10 yd. pass from O'Brien (Allegre kick)	2-2:44
Oilers	E. Givins 20 yd. pass from Moon (Del Greco kick)	2-11:04
Jets	Allegre 33 yd. field goal	2-14:56
Oilers	Del Greco 53 yd. field goal	4-1:31

Missed FG: Greco 46WR Attendance: 61.485

	Jets	Oilers
First downs	18	21
3rd-down conversion-att	6-12-50%	8-14-57%
4th-down conversion-att	0-2-0%	0-0-0%
Total yards	285	303
Rushing yards	71	71
Passing yards	214	232
Passes-compInt.	31-21-3	40-28-1
Punts-avg.	2-36	2-44.5
Punt return yards	0-0	0-0
Kickoff return yards	3-54	1-0
Fumbles-lost	0-0	3-1
Penalties-yards	5-45	8-55
Field goals made-att	1-1	1-2
Time of possession	26:20	33:40

RUSHING

OILERS	Att	Yds	Lg	TD	JETS	Att	Yds	Lg	TD
L. White	17	65	12	0	J. Hector	11	43	8	0
W. Moon	3	6	7	0	B. Baxter	5	14	5	0
					K. O'Brien	2	10	8	0
					F. McNeil	5	4	5	0
TOTALS	20	71	12	0	TOTALS	23	71	8	0

				PAS	SING				
OILERS	Att	Cmp	Yds	TD-I	JETS	Att	Cmp	Yds	TD-I
W. Moon	40	28	271	2-1	K. O'Brien	31	21	221	1-3
TOTALS	40	28	271	2-1	TOTALS	31	21	221	1-3

RECEIVING									
OILERS	Rec	Yds	Lg	TD	JETS	Rec	Yds	Lg	TD
E. Givins	6	83	35	2	A. Toon	8	96	22	1
D. Hill	9	77	20	0	R. Moore	4	70	31	0
H. Jeffires	4	49	24	0	F. McNeil	4	23	10	0
L. White	4	31	17	0	M. Boyer	3	20	11	0
C. Duncan	4	24	8	0	T. Mathis	2	12	6	0
L. Harris	1	7	7	0					
TOTALS	28	271	35	2	TOTALS	21	221	31	1

INDIVIDUAL DEFENSE (press box stats)

OILERS - Leading Tackler: Lathon 4-7-11. Sacks: Williams 1. Int.: McDowell 2, Orlando 1. FF: None. FR: Moon 2.

JETS - Leading Tackler: Clifton 5-6-11, Stargell 8-3-11. Sacks: Lewis 2.0, Lageman 1.0, Young 1.0 . Int.: McMillan 1. FF: Young 1, Lageman 1. FR: Stargell 1.

AFC DIVISIONAL PLAYOFF GAME - 1991 Denver 26, Houston 24 January 4, 1992 • Mile High Stadium

David Treadwell's 28-yard field goal with 16 seconds remaining capped a dramatic 87-yard drive in the closing moments to lift the Broncos over the Oilers. Treadwell's winning kick came shortly after John Elway's 44-yard completion to Vance Johnson on fourth-and-10 from the Denver 35-yard line. Earlier on the drive, Elway scrambled seven yards for a first down on fourth-and-6 from the 28. And it was Elway's 22-yard completion to Michael Young that got the Broncos out of a hole at their own 2-yard line. Denver started the winning drive there with no time outs left after Houston's Greg Montgomery dropped his punt out of bounds with 2:07 left in the game. Warren Moon passed for three touchdowns as Houston built first half leads of 14-0 and 21-6. But the Broncos defense stiffened, allowing only a field goal in the second half.

Denver 6 7 3 10 26 Houston 14 7 0 3 24

TEAM	SCORING PLAY	QTR-INTO
Oilers	H. Jeffires 15 yd. pass from Moon (Del Greco kick)	1-1:46
Oilers	D. Hill 9 yd. pass frm Moon (Del Greco kick)	1-9:44
Broncos	V. Johnson 10 yd. pass from Elway (kick no good)	1-13:43
Oilers	C. Duncan 6 yd. pass from Moon (Del Greco kick)	2-4:05
Broncos	G. Lewis 1 yd. run (Treadwell kick)	2-14:21
Broncos	D. Treadwell 49 yd. field goal	3-13:02
Oilers	A. Del Greco 25 yd. field goal	4-1:35
Broncos	G. Lewis 1 yd. run (Treadwell kick)	4-8:07
Broncos	D. Treadwell 28 vd. field goal	4-14:44

Missed FG: Del Greco 33WR Attendance: 75,301

	Broncos	Oilers
First downs	26	23
3rd-down conversion-att	5-11-45%	5-8-63%
4th-down conversion-att	3-3-100%	0-0-0%
Total yards	418	422
Rushing yards	151	97
Passing yards	267	325
Passes-compInt.	34-20-1	36-27-1
Punts-avg.	2-40.5	1-44
Punt return yards	0-0	0-0
Kickoff return yards	4-88	6-82
Fumbles-lost	3-0	0-0
Penalties-yards	6-70	13-85
Field goals made-att	2-2	1-2
Time of possession	29:34	30:26

Att Cmp Yds

RUSHING

Att Cmp Yds TD-I

OILERS	Att	Yds	Lg	TD	BRONCOS	Att	Yds	Lg	TD
L. White	17	79	10	0	G. Green	17	59	14	0
W. Moon	2	18	15	0	J. Elway	6	39	15	0
					R. Rivers	1	3	3	0
					G. Lewis	3	2	1	2
					S. Sewell	4	48	19	0
TOTALS	19	97	15	0	TOTALS	31	151	19	2

PASSING BRONCOS TD-I

OILERS	Rec	Yds	Lg	TD	BRONCOS	Rec	Yds	Lg	TD
				RECE	IVING				
TOTALS	36	27	325	3-1	TOTALS	34	20	267	1-1
					S. Sewell	1	1	10	0-0
VV. IVIOOTI	30	21	323	3-1	J. ⊑iway	33	19	257	1-1

OILERS	Rec	Yds	Lg	TD	BRONCOS	Rec	Yds	Lg	TD
H. Jeffires	7	99	49	1	C. Kay	1	8	8	0
L. White	5	35	10	0	V. Johnson	5	78	44	1
E. Givins	6	111	29	0	D. Russell	1	20	20	0
D. Hill	2	21	12	1	S. Sharpe	3	20	7	0
C. Duncan	6	40	11	1	M. Young	4	85	32	0
T. Jones	1	19	19	0	R. Nattiel	2	27	23	0
					S. Sewell	3	28	16	0
					G. Green	1	1	1	0
TOTALS	27	325	49	3	TOTALS	20	267	44	1

INDIVIDUAL DEFENSE (press box stats)

OILERS - Leading Tackler: A. Smith 6-1-7, L. Lathon 6-1-7. Sacks: None. Int.: R. Johnson 1. FF: B. Orlando 1, A. Smith 1. FR: None.

BRONCOS - Leading Tackler: C. Dimry 9-0-9, M. Brooks 7-2-9. Sacks: None. Int.: S. Atwater 1. FF: None. FR: J. Davidson 1.

OILERS

PLAYOFF GAME SUMMARIES

AFC WILD CARD PLAYOFF GAME – 1992 Buffalo 41, Houston 38 (OT) January 3, 1993 • Rich Stadium

Warren Moon threw for 220 yards and four touchdowns in the first half as Houston jumped out to a 28-3 lead. Early in the third quarter, Oilers defensive back Bubba McDowell intercepted Frank Reich's first pass of the second half and returned it 58 yards for a touchdown as the Oilers took a commanding 32-point lead, 35-3. Then, Buffalo started the comeback, advancing 50 yards to score on Davis' 1-yard touchdown run to cut the deficit to 35-10. After a recovered onside kick by the Bills which led to a touchdown, and a 26-yard touchdown pass to wide receiver Andre Reed, the lead was trimmed to 35-24. On the Oilers' ensuing possession, Bills safety Henry Jones intercepted a pass from Moon which led to another touchdown pass from Reich to Reed. Kicker Al Del Greco attempted a field goal to increase the Oilers' lead, but the snap was fumbled. The Bills then scored on a 17-yard touchdown pass, taking the lead 38-35 with three minutes remaining in the game. A last minute drive ending in a 26-yard field goal from Del Greco would send the game into overtime. Early in overtime, Bills defensive back Nate Odomes intercepted a pass from Moon, setting up Steve Christie's 32-yard game-winning field goal.

TEAM	SCORING PLAY	QTR-LEFT
Oilers	H. Jeffires 3 pass from W. Moon (A. Del Greco kick)	1-5:51
Bills	S. Christie 36 field goal	1-1:24
Oilers	W. Slaughter 7 pass from W. Moon (A. Del Greco kick)	2-8:59
Oilers	C. Duncan 26 pass from W. Moon (A. Del Greco kick)	2-4:09
Oilers	H. Jeffires 27 pass from W. Moon (A. Del Greco kick)	2-0:14
Oilers	B. McDowell 58 INT return (A. Del Greco kick)	3-13:19
Bills	K. Davis 1 run (D. Christie, kick)	3-8:52
Bills	D. Beebe 38 pass from F. Reich (D. Christie kick)	3-7:56
Bills	A. Reed 26 pass from F. Reich (D. Christie kick)	3-4:21
Bills	A. Reed 18 pass from F. Reich (D. Christie kick)	3-2:00
Bills	A. Reed 17 pass from F. Reich (D. Christie kick)	4-3:08
Oilers	A. Del Greco 26 field goal	4-0:12
Bills	D. Christie 32 field goal	5-11:54

Missed FG: None Attendance: 75,141

	Bills	Oilers
First downs	19	27
3rd-down conversion-att	8-15-53%	6-14-43%
4th-down conversion-att	2-3-67%	2-3-67%
Total yards	366	429
Rushing yards	98	82
Passing yards	268	347
Passes-compInt.	34-21-1	50-36-2
Punts-avg.	2-35	2-24.5
Punt return yards	0-0	1-7
Kickoff return yards	5-55	4-27
Fumbles-lost	0-0	2-0
Penalties-yards	4-30	4-30
Field goals made-att	2-2	1-1
Time of possession	25:27	37:39

RUSHING												
OILERS	Att	Yds	Lg	TD	BILLS	Att	Yds	Lg	TD			
W. Moon	2	7	5	0	T. Thomas	11	26	6	0			
L. White	19	75	14	0	K. Davis	13	68	35	1			
Montgomery	1	0	0	0	C. Gardner	1	5	5	0			
					F. Reich	1	-1	-1	0			
TOTALS	22	82	14	0	TOTALS	26	98	35	1			

PASSING												
OILERS	Att	Cmp	Yds	TD-I	BILLS	Att	Cmp	Yds	TD-I			
W. Moon	50	36	371	4-2	F. Reich	34	21	289	4-1			
TOTALS	50	36	371	4-2	TOTALS	34	21	289	4-1			

RECEIVING												
OILERS	Rec	Yds	Lg	TD	BILLS	Rec	Yds	Lg	TD			
C. Duncan	8	57	26	1	P. Metzelaars	3	43	2	0			
W. Slaughter	8	73	18	1	A. Reed	8	136	27	3			
H. Jeffires	8	98	32	2	T. Thomas	2	-3	1	0			
E. Givins	9	117	27	0	D.Beebe	4	64	38	1			
L. Harris	2	15	9	0	J. Lofton	2	24	18	0			
L. White	1	11	11	0	K. Davis	2	25	19	0			
TOTALS	36	371	32	4	TOTALS	21	289	38	4			

INDIVIDUAL DEFENSE (press box stats)

OILERS – Leading Tackler: A. Smith 4-3-7. Sacks: W. Fuller 2.0, S. Jones 1.0. Int.: B. McDowell 1. FF: None. FR: None.

BILLS – Leading Tackler: P. Hansen 10-0-10. Sacks: J. Wright 2.0, P. Hansen 1.0, D. Talley 1.0. Int.: H. Jones 1, N. Odomes 1. FF: D. Talley 1. FR: None.

AFC DIVISIONAL PLAYOFF GAME – 1993 Kansas City 28, Houston 20 January 16, 1994 • Astrodome

Joe Montana threw three second-half touchdown passes, including two just 54 seconds apart in the fourth quarter, to rally the Chiefs past the Oilers. Houston, which entered the game with an 11-game winning streak, jumped out to a 10-0 lead in the opening quarter and still led 13-7 after Al Del Greco's 43-yard field goal with 9:37 remaining in the fourth quarter. But Kansas City marched 71 yards in only 59 seconds, the key play a 38-yard pass interference penalty against Oilers cornerback Cris Dishman, to take the lead for the first time on Montana's 11-yard touchdown pass to J.J. Birden. On the next play from scrimmage, Chiefs linebacker Derrick Thomas sacked Warren Moon, forcing a fumble that defensive tackle Dan Saleaumua recovered at the Oilers' 12-yard line. On third down, Montana's 18-yard touchdown pass to Willie Davis put Kansas City ahead 21-13 with 7:44 left. Houston drove 80 yards to a touchdown to pull within one point with 3:45 to go, but Marcus Allen's 21-yard touchdown run at the 1:55 mark sealed the Oilers' fate.

Kansas City 0 0 7 21 28 **Houston** 10 0 0 10 20

TEAM	SCORING PLAY	QTR-LEFT
Oilers	A. Del Greco 49 field goal	1-11:10
Oilers	C. Brown 2 run (A. Del Greco kick)	1-1:59
Chiefs	K. Cash 7 pass from J. Montana (N. Lowery kick)	3-10:19
Oilers	A. Del Greco 43 field goal	4-9:37
Chiefs	J. Birden 11 pass from J. Montana (N. Lowery kick)	4-8:38
Chiefs	W. Davis 18 pass from J. Montana (N. Lowery kick)	4-7:44
Oilers	E. Givins 7 pass from W. Moon (A. Del Greco kick)	4-3:35
Chiefs	M. Allen 21 run (N. Lowery kick)	4-1:55

Missed FG: None Attendance: 64,011

	Chiefs	Oilers
First downs	18	19
3rd-down conversion-att	6-12-50%	7-15-47%
4th-down conversion-att	0-1-0%	0-1-0%
Total yards	354	277
Rushing yards	71	39
Passing yards	283	238
Passes-compInt.	38-22-2	43-32-1
Punts-avg.	3-45	5-48.6
Punt return yards	4-44	1-12
Kickoff return yards	2-38	3-50
Fumbles-lost	0-0	7-2
Penalties-yards	7-51	3-63
Field goals made-att	0-0	2-2
Time of possession	24:18	35:42

	RUSHING												
OILERS	Att	Yds	Lg	TD	CHIEFS	Att	Yds	Lg	TD				
W. Moon	3	22	17	0	M. Allen	14	74	21	1				
G. Brown	11	17	5	1	D. Krieg	2	-2	-1	0				
					K. Anders	1	0	0	0				
					J. Montana	1	-1	-1	0				
TOTALS	14	39	17	1	TOTALS	18	71	21	1				
	PASSING												

	PASSING												
OILERS	Att	Cmp	Yds	TD-I	CHIEFS	Att	Cmp	Yds	TD-I				
W. Moon	43	32	306	1-1	J. Montana	38	22	299	3-2				
TOTALS	43	32	306	1-1	TOTALS	38	22	299	3-2				
				RECE	IVING								

OILERS	Rec	Yds	Lg	TD	CHIEFS	Rec	Yds	Lg	TD
H. Jeffires	9	88	28	0	J. Birden	6	60	14	1
E. Givins	7	63	15	1	W. Davis	5	96	36	1
G. Wellman	6	80	30	0	K. Cash	4	80	41	1
C. Duncan	6	49	14	0	T. Barnett	2	24	14	0
G. Brown	4	26	12	0	T. McNair	2	9	9	0
					M. Allen	1	12	12	0
					J. Hayes	1	9	9	0
					F. Jones	1	9	9	0
TOTALS	32	306	30	1	TOTALS	22	299	41	3

INDIVIDUAL DEFENSE (press box stats)

OILERS – Leading Tackler: B. Orlando 8-2-10. Sacks: W. Fuller 1.0, L. Lathon 1.0 . Int.: S. Jackson 1, T. Hoage 1. FF: None. FR: None.

CHIEFS – Leading Tackler: A. Lewis 8-0-8, M. Bayless 6-2-8, C. Mincy 6-2-8. Sacks: A. Lewis 2.0, D. Thomas 2.0, B. Thompson 2.0, N. Smith 1.0, J. Phillips 1.0. Int.: C. Mincy 1. FF: None. FR: Saleaumua 1.

PLAYOFF GAME SUMMARIES

AFC WILD CARD PLAYOFF GAME – 1999 Tennessee 22, Buffalo 16 January 8, 2000 • Adelphia Coliseum

One of the most memorable finishes in NFL playoff history gave the Titans the frachise's first playoff win since 1991, a 22-16 stunner over the visiting Buffalo Bills. After Steve Christie kicked a 41-yard field goal to give Buffalo a 16-15 lead with 16 seconds remaining, Kevin Dyson returned a Frank Wycheck lateral on the ensuing kickoff 75 yards for a touchdown with three seconds left in the game. The play, quickly dubbed as the "Music City Miracle," gave Tennessee a 22-16 lead that turned into a victory after Buffalo's last-ditch hopes for a matching return touchdown were thwarted. Eddie George paced Tennessee's offense with a 29-carry, 106-yard performance. The victory, in front of a franchise-record crowd at Adelphia Coliseum, allowed the franchise to advance to the AFC Divisional Playoffs for the first time since 1993. The Titans took a 12-0 lead into intermission, but the Bills stormed back behind two touchdowns from Antowain Smith that gave Buffalo a 13-12 lead with 11:08 remaining. Al Del Greco's 36-yard field goal gave the Titans a 15-13 lead with 1:48 remaining, setting up the game's final dramatic moments.

TEAM	SCORING PLAY	QTR-LEFT
Titans	R. Johnson sacked by J. Kearse for safety	2-11:19
Titans	S. McNair 1 run (A. Del Greco kick)	2-7:55
Titans	A. Del Greco 40 field goal	2-0:00
Bills	A. Smith 4 run (S. Christie kick)	3-12:28
Bills	A. Smith 1 run (Two-pt. attempt failed)	4-11:08
Titans	A. Del Greco 36 field goal	4-1:48
Bills	S. Christie 41 field goal	4-0:16
Titans	K. Dyson 75 kickoff return (A. Del Greco kick)	4-0:03

Missed FG: A. Del Greco 43WL Attendance: 66,782

Attendance: 00,702

	Bills	Titans
First downs	13	16
3rd-down conversion-att	5-13-38%	4-16-25%
4th-down conversion-att	0-0-0%	0-0-0%
Total Yards	219	194
Rushing yards	123	139
Passing yards	96	55
Passes-compInt.	22-10-0	24-13-0
Punts-avg.	8-38.5	7-41
Punt return yards	3-10	6-32
Kickoff return yards	4-73	5-192
Fumbles-lost	2-2	2-1
Penalties-yards	10-59	2-12
Field goals made-att	1-2	2-2
Time of possession	24:54	35:06

RUSHING												
TITANS	Att	Yds	Lg	TD	BILLS	Att	Yds	Lg	TD			
E. George	29	106	9	0	A. Smith	14	79	44	2			
S. McNair	6	19	10	1	J. Linton	5	25	12	0			
R. Thomas	4	14	13	0	T. Thomas	5	10	9	0			
					R. Johnson	3	9	4	0			
TOTALS	39	139	13	1	TOTALS	27	123	44	2			

PASSING												
TITANS	Att	Cmp	Yds	TD-I	BILLS	Att	Cmp	Yds	TD-I			
S. McNair	24	13	76	0-1	R. Johnson	22	10	131	0-0			
TOTALS	24	13	76	0-1	TOTALS	22	10	131	0-0			

				RECE	IVING				
TITANS	Rec	Yds	Lg	TD	BILLS	Rec	Yds	Lg	TD
F. Wycheck	4	29	14	0	P. Price	5	62	15	0
J. Harris	4	20	10	0	E. Moulds	3	62	37	0
E. George	2	4	3	0	S. Gash	1	6	6	0
C. Sanders	1	11	11	0	B. Collins	1	1	1	0
Y. Thigpen	1	8	8	0					
K. Dyson	1	4	4	0					
TOTALS	13	76	14	0	TOTALS	10	131	37	0

INDIVIDUAL DEFENSE (press box stats)

TITANS – Leading Tackler: B. Bishop 6-1-7. Sacks: J. Kearse 2.0, J. Fisk 1.0, S. Rolle 1.0, J. Evans 1.0, K. Holmes 1.0. Int.: None. FF: J. Kearse 1. FR: B. Wortham 1. **BILLS** – Leading Tackler: J. Holecek 10-3-13. Sacks: B. Smith 2.5, P. Hansen 0.5. Int.: A. Winfield 1. FF: K. Schulz 1. FR: P. Hansen 1.

AFC DIVISIONAL PLAYOFF GAME – 1999 Tennessee 19, Indianapolis 16 January 16, 2000 • RCA Dome

Eddie George ran for a franchise playoff-record 162 yards and a touchdown as the Tennessee Titans advanced to their first AFC Championship Game since 1979 with a 19-16 victory over the Indianapolis Colts at the RCA Dome. George's 68-yard touchdown run on the first drive of the third quarter gave the Titans the lead for good, and Tennessee's defense held rookie standout Edgerrin James to only 56 yards rushing on 20 carries. Al Del Greco set franchise post-season records for field goals in a game and a career, kicking two of his four field goals in each half to give him 11 for his career. Indiana native Blaine Bishop led the inspired Tennessee defense with 11 tackles and two passes defensed, and the defensive unit as a whole held Peyton Manning in check, with the second-year signal caller completing only 19 of 43 passes for 227 yards in the loss. The Colts pulled within three points with 1:51 remaining on Manning's 15-yard TD run, but Yancey Thigpen sealed Tennessee's victory by recovering Danny Kight's ensuing onside kick.

 Indianapolis
 3
 6
 0
 7
 16

 Tennessee
 ...
 0
 6
 7
 6
 19

TEAM	SCORING PLAY	QTR-LEFT
Colts	M. Vanderjagt 40 field goal	1-7:13
Titans	A. Del Greco 49 field goal	2-14:56
Colts	M. Vanderjagt 40 field goal	2-5:38
Titans	A. De IGreco 37 field goal	2-3:15
Colts	M.Vanderjagt 34 field goal	2-0:01
Titans	E. George 68 run (A. Del Greco kick)	3-13:19
Titans	A. Del Greco 25 field goal	4-12:57
Titans	A. Del Greco 43 fied goal	4-4:19
Colts	P. Manning 15 run (M. Vanderjagt kick)	4-1:51

Missed FG: None Attendance: 57,097

	Colts	Titans
First downs	19	13
3rd-down conversion-att	5-15-33%	3-14-21%
4th-down conversion-att	0-1-0%	0-0-0%
Total yards	305	309
Rushing yards	78	197
Passing yards	227	112
Passes-compInt.	43-19-0	24-13-0
Punts-avg.	7-48.6	5-52
Punt return yards	2-24	3-49
Kickoff return yards	6-87	2-47
Fumbles-lost	1-0	1-1
Penalties-yards	7-60	9-78
Field goals made-att	3-3	4-4
Time of possession	28:55	31:05

				RUS	HING				
TITANS	Att	Yds	Lg	TD	COLTS	Att	Yds	Lg	TD
E. George	26	162	68	1	E. James	20	56	14	0
S. McNair	7	35	29	0	P. Manning	2	22	15	1
TOTALS	33	197	68	1	TOTALS	22	78	15	1

				PAS	SSING				
TITANS	Att	Cmp	Yds	TD-I	COLTS	Att	Cmp	Yds	TD-I
S. McNai	24	13	112	0-0	P. Manning	43	19	227	0-0
TOTALS	24	13	112	0-0	TOTALS	43	19	227	0-0
				REC	EIVING				
TITANS	Rec	Yds	Lg	TD	COLTS	Rec	Yds	Lg	TD
Y. Thigpe	n 3	19	7	0	M. Harrison	5	65	25	0
F. Wyche	ck 3	16	6	0	J. Pathon	5	44	13	0
E. George	9 3	14	6	0	T. Wilkins	4	55	23	0
C. Sande	rs 2	38	26	0	K. Dilger	2	12	7	0
K. Dyson	2	25	15	0	E.G. Green	1	33	33	0

INDIVIDUAL DEFENSE (press box stats)

0

M. Pollard

F James

TOTALS

10 10

8 8 0

33

19 227

0

0

TITANS – Leading Tackler: B. Bishop 6-1-7. Sacks: None . Int.: None. FF: D. Sidney 1. FR: None.

COLTS- Leading Tackler: M. Barber 9-1-10. Sacks: None. Int.: None. FF: None. FR: M. Thomas 1.

TOTALS

13 112

26

PLAYOFF GAME SUMMARIES

AFC CHAMPIONSHIP GAME – 1999 Tennessee 33, Jacksonville 14 January 23, 2000 • Alltel Stadium

The Titans advanced to the Super Bowl for the first time in franchise history by defeating the Jacksonville Jaguars for the third time in the same season, 33-14, at Alltel Stadium. Steve McNair ran for 91 yards and two second-half touchdowns, combining with Eddie George for 177 yards rushing on the afternoon. The Titans' defense turned in a dominant performance, forcing six Jacksonville turnovers, including two fumbles and two interceptions from Mark Brunell. Jacksonville led 14-7 on a 33-yard TD run by James Stewart. But the Titans then scored 26 unanswered points, including an Al Del Greco 34-yard field goal that cut the Jaguar lead to 14-10 at halftime. McNair scored on a 1-yard run with 9:24 remaining in the third quarter, and after Mark Brunell was dropped for a safety, Derrick Mason ran the ensuing free kick 80 yards for a touchdown. McNair scored his second touchdown of the game with seven minutes remaining, sealing the 33-14 outcome. The win gave the Titans their first AFC Championship since the AFL-NFL merger, and advanced them to Super Bowl XXXIV against St. Louis.

 Jacksonville
 7
 7
 0
 0
 14

 Tennessee
 ...
 7
 3
 16
 7
 33

TEAM	SCORING PLAY	QTR-LEFT
Jaguars	K. Brady 7 pass from M.Brunell(M. Hollis kick)	1-11:20
Titans	Y. Thigpen 9 pass from S. McNair (A. Del Greco kick)	1-5:30
Jaguars	J. Stewart 33 run (M. Hollis kick)	2-4:36
Titans	A. Del Greco 34 field goal	2-0:20
Titans	S. McNair 1 run (A. Del Greco kick)	3-9:24
Titans	M. Brunell sacked by J. Evans & J. Fisk for safety	3-5:13
Titans	D. Mason 80 kickoff return (A. Del Greco kick)	3-4:56
Titans	S. McNair 1 run (A. Del Greco kick)	4-6:59

Missed FG: None Attendance: 75,206

	Jaguars	Titans
First downs	20	17
3rd-down conversion-att	3-10-30%	3-10-30%
4th-down conversion-att	0-2-0%	0-0-0%
Total yards	360	289
Rushing yards	144	177
Passing yards	216	112
Passes-compInt.	38-19-2	23-14-1
Punts-avg.	3-45.3	5-39.8
Punt return yards	3-2	2-14
Kickoff return yards	6-80	4-174
Fumbles-lost	5-4	5-3
Penalties-yards	9-100	5-39
Field goals made-att	0-0	1-1
Time of possession	28:24	31:36

RUSHING									
TITANS	Att	Yds	Lg	TD	JAGUARS	Att	Yds	Lg	TD
S. McNair	9	91	51	2	F. Taylor	19	110	31	0
E. George	25	86	20	0	J. Stewart	3	35	33	1
					M. Brunell	1	-1	-1	0
TOTALS	34	177	51	2	TOTALS	23	144	33	1

				PAS	SING				
TITANS	Att	Cmp	Yds	TD-I	JAGUARS	Att	Cmp	Yds	TD-I
S. McNair	23	14	112	1-1	M. Brunell	38	19	226	1-2
TOTALS	23	14	112	1-1	TOTALS	38	19	226	1-2

				RECE	IVING				
TITANS	Rec	Yds	Lg	TD	JAGUARS	Rec	Yds	Lg	TD
J. Harris	3	33	15	0	K. McCardell	6	67	18	0
E. George	3	19	15	0	J. Smith	5	92	37	0
I. Byrd	2	19	11	0	K. Brady	5	44	17	1
Y. Thigpen	2	16	9	1	F. Taylor	2	16	9	0
F. Wycheck	2	12	8	0	D. Jones	1	7	7	0
K. Dyson	1	12	1	0					
L. Neal	1	1	1	0					
TOTALS	14	112	15	1	TOTALS	19	226	37	1

INDIVIDUAL DEFENSE (press box stats)

TITANS – Leading Tackler: E. Robinson 6-1-7. Sacks: B. Bishop 1.0, K. Holmes 1.0, J. Evans 0.5, J. Fisk 0.5. Int.: M. Robertson 1, D. Mitchell 1. FF: E. Robinson 2, B. Bishop 1, K. Holmes 1. FR: D. Walker 1, J. Kearse 1, J. Fisk 1.

JAGUARS– Leading Tackler: K. Hardy 6-4-10. Sacks: T. Brackens 1.0. Int.: F. Bryant 1. FF: T. Brackens 1, L Marts 1, K. Hardy 1. FR: L. Marts 1, T. Brackens 1.

SUPER BOWL XXXIV – 1999 St. Louis 23, Tennessee 16 January 30, 2000 • Georgia Dome

The Titans' magical season ended at the Georgia Dome, as receiver Kevin Dyson was stopped just short of the goal line on the game's last play by Rams linebacker Mike Jones in a 23-16 St. Louis victory. The play ended an inspired two-minute drive led by Steve McNair, who broke Super Bowl records for rushing yards by a quarterback in both one game and one play for the Titans. The Rams held a 9-0 lead at halftime, extending their lead to 16-0 on a nine yard TD reception by Torry Holt with 7:20 left in the third quarter. The Titans charged back on two touchdown runs by Eddie George, and tied the score at 16 on a 43-yard Al Del Greco field goal with 2:12 remaining. On the first play of the ensuing drive, Isaac Bruce broke free and scored on a 73-yard touchdown pass from Kurt Warner, giving the Rams a seven-point advantage. McNair then led a 12-play, 87-yard drive that culminated in the completion to Dyson. McNair's prolific day included 64 yards rushing. George, meanwhile, rushed for 95 yards to become the Titans' career playoff rushing leader.

TEAM	SCORING PLAY	QTR-LEFT
Rams	J. Wilkins 27 yd. field goal	1-3:00
Rams	J. Wilkins 29 yd. field goal	2-4:16
Rams	J. Wilkins 28 yd. field goal	2-0:15
Rams	T. Holt 9 yd. pass from K. Warner (J. Wilkins kick)	3-7:20
Titans	E. George 1 yd. run (two-pt attempt failed)	3-0:14
Titans	E. George 2 yd. run (A. Del Greco kick)	4-7:21
Titans	Del Greco 43 yd. field goal	4-2:12
Rams	I. Bruce 73 yd. pass from K. Warner(J. Wilkins kick)	4-1:54

Missed FG: J.Wilkins 34WR, A. Del Greco 47WL, 47B

Attendance: 72,625

	Rams	Titans
First downs	23	27
3rd-down conversion-att	5-12-42%	6-13-46%
4th-down conversion-att	0-1-0%	1-1-100%
Total yards	436	367
Rushing yards	29	159
Passing yards	407	208
Passes-compInt.	45-24-0	36-22-0
Punts-avg.	2-38.2	3-43
Punt return yards	2-8	1-1
Kickoff return yards	4-55	5-122
Fumbles-lost	2-0	1-0
Penalties-yards	8-60	7-45
Field goals made-att	3-4	1-3
Time of possession	23:34	36:26

RUSHING											
TITANS	Att	Yds	Lg	TD	RAMS	Att	Yds	Lg	TD		
E. George	28	95	13	2	M. Faulk	10	17	4	0		
S. McNair	8	64	23	0	R. Holcombe	1	11	11	0		
					K. Warner	1	1	1	0		
					M. Horan	1	0	0	0		
TOTALS	36	159	23	2	TOTALS	13	29	11	0		
	PASSING										

PASSING											
TITANS	Att	Cmp	Yds	TD-I	RAMS	Att	Cmp	Yds	TD-I		
S. McNair	36	22	214	0-0	K. Warner	45	24	414	2-0		
TOTALS	36	22	214	0-0	TOTALS	45	24	414	2-0		

RECEIVING											
TITANS	Rec	Yds	Lg	TD	RAMS	Rec	Yds	Lg	TD		
J. Harris	7	64	21	0	T. Holt	7	109	32	1		
F. Wycheck	5	35	13	0	I. Bruce	6	162	73	1		
K. Dyson	4	41	16	0	M. Faulk	5	90	52	0		
E. George	2	35	32	0	A. Hakim	1	17	17	0		
I. Byrd	2	21	21	0	E. Conwell	1	16	16	0		
D. Mason	2	18	9	0	R. Proehl	1	11	11	0		
					R. Williams	1	9	9	0		
					R. Holcombe	1	1	1	0		
					F. Miller	1	-1	-1	0		
TOTALS	22	214	32	0	TOTALS	24	414	73	2		

INDIVIDUAL DEFENSE (press box stats)

TITANS – Leading Tackler: B. Bishop 4-1-5, A. Dorsett 1-4-5. Sacks: J. Fisk 1.0. Int.: None. FF: None. FR: None.

RAMS—Leading Tackler: B. Jenkins 9-3-12. Sacks: K. Carter 1.0. Int.: None. FF: B. Jenkins 1. FR: None.

PLAYOFF GAME SUMMARIES

AFC DIVISIONAL PLAYOFF GAME – 2000 Baltimore 24, Tennessee 10 January 7, 2001 • Adelphia Coliseum

The Baltimore Ravens used big plays on defense and special teams to advance to the AFC Championship Game with a 24-10 victory over the Tennessee Titans at Adelphia Coliseum. Anthony Mitchell returned a blocked AI Del Greco field goal attempt 90 yards for a touchdown to break a 10-10 tie, and NFL Defensive Player of the Year Ray Lewis returned an interception 50 yards for a touchdown to seal Baltimore's win with 6:41 remaining in the fourth quarter. The Titans took control of the game early, as Eddie George capped off an opening drive that spanned 11 plays and 58 yards with a two-yard touchdown run. Regardless of the final score, it was a dominant performance by the Tennessee defense, as they held the Ravens to six first downs, 134 total yards, and only five completions by Baltimore quarterback Trent Dilfer. Offensively, the Titans dominated Baltimore in first downs (23 to 6), rushing yards (126 to 49) and passing yards (191 to 85), but Baltimore's big plays were ultimately too much to overcome. The loss ended the Titans' reign as AFC Champions and their season at 13-4.

TEAM	SCORING PLAY	QTR-LEFT
Titans	E. George 2 run (A. Del Greco kick)	1-7:43
Ravens	Ja. Lewis 1 run (M. Stover kick)	2-9:46
Titans	A. Del Greco 21 field goal	3-8:14
Ravens	M. Stover 38 field goal	3-3:05
Ravens	A. Mitchell 90 field goal return (M. Stover kick)	4-12:12
Ravens	R. Lewis 50 interception return (M. Stover kick)	4-6:41

Missed FG: A. Del Greco 45B, 31LU, 37B

Attendance: 68,527

	Ravens	Titans
First downs	6	23
3rd-down conversion-att	2-11-18%	5-16-31%
4th-down conversion-att	0-0-0%	0-2-0%
Total yards	134	317
Rushing yards	49	126
Passing yards	85	191
Passes-compInt.	17-5-0	47-25-1
Punts-avg.	8-27.6	5-37.8
Punt return yards	1-4	2-5
Kickoff return yards	3-69	4-55
Fumbles-lost	0-0	0-0
Penalties-yards	7-50	6-55
Field goals made-att	1-1	1-4
Time of possession	19:31	40:29

RUSHING												
TITANS	Att	Yds	Lg	TD	RAVENS	Att	Yds	Lg	TD			
E. George	27	91	15	1	Ja. Lewis	17	47	14	1			
S. McNair	5	31	11	0	T. Dilfer	4	1	4	0			
R. Thomas	1	4	4	0	Je. Lewis	1	1	1	0			
					S. Gash	1	0	0	0			
TOTALS	33	126	15	1	TOTALS	23	49	14	1			

PASSING												
TITANS	Att	Cmp	Yds	TD-I	RAVENS	Att	Cmp	Yds	TD-I			
S. McNair	46	24	176	0-1	T. Dilfer	16	5	117	0-0			
N. O'Donnell	1	1	19	0-0	T. Banks	1	0	0	0-0			
TOTALS	47	25	195	0-1	TOTALS	17	5	117	0-0			

RECEIVING											
TITANS	Rec	Yds	Lg	TD	RAVENS	Rec	Yds	Lg	TD		
E. George	8	5	10	0	Q. Ismail	3	53	33	0		
D. Mason	7	88	19	0	S. Sharpe	1	56	56	0		
F. Wycheck	5	31	13	0	B. Stokley	1	8	8	0		
Y. Thigpen	3	25	11	0							
E. Kinney	1	9	9	0							
S. McNair	1	-10	-10	0							
TOTALS	25	195	19	0	TOTALS	5	117	56	0		

INDIVIDUAL DEFENSE (press box stats)

TITANS – Leading Tackler: R. Godfrey 7-2-9. Sacks: R. Godfrey 1.0, J. Fisk 1.0, H. Ford 1.0. Int.: None. FF: None. FR: None.

RAVENS – Leading Tackler: R. Lewis 9-3-12. Sacks: S. Adams 1.0. Int.: R. Lewis 1. FF: None. FR: None.

AFC DIVISIONAL PLAYOFF GAME – 2002 Tennessee 34, Pittsburgh 31 (OT) January 11, 2003 • Adelphia Coliseum

Joe Nedney got a chance for redemption and made a 26-yard field goal 2:15 into overtime that gave the Titans a bruising 34-31 playoff victory over the Pittsburgh Steelers. The kick was the result of a penalty on the previous play by cornerback Dewayne Washington. He drew a 5-yard flag for running into Nedney, giving the kicker another chance after he hooked a 31-yard attempt wide right. Titans quarterback Steve McNair passed for 338 yards and two touchdowns in the game, while tight end Frank Wycheck set a career high with 123 yards on 10 receptions. The Titans scored the game's first 14 points on McNair and Eddie George runs before the Steelers responded with 20 unanswered points. Wycheck and Erron Kinney each caught touchdown passes in the second half. Nedney's game-winner gave the Titans their first victory in four playoff games against Pittsburgh and propelled them into the AFC Championship Game at Oakland.

Pittsburgh0	13	7	11	0	31
Tennessee 14	0	14	3	3	34

TEAM	SCORING PLAY	QTR-LEFT
Titans	S. McNair 8 run (J. Nedney kick)	1-11:01
Titans	E. George 1 run (J. Nedney kick)	1-0:17
Steelers	H. Ward 8 pass from T. Maddox (J. Reed kick)	2-9:29
Steelers	J. Reed 30 field goal	2-6:47
Steelers	J. Reed 39 field goal	2-0:00
Steelers	A. Zereoue 31 run (J. Reed kick)	3-14:37
Titans	F. Wycheck 7 pass from S.McNair (J. Nedney kick)	3-9:37
Titans	E. Kinney 2 pass frpm S. McNair (J. Nedney kick)	3-4:38
Steelers	H. Ward 21 pass from T. Maddox (H. Ward to P. Burress pass)	4-10:09
Steelers	J. Reed 40 yd. field goal	4-8:30
Titans	J. Nedney 42 yd. field goal	4-5:40
Titans	J. Nedney 26 yd. field goal	5-12:45

Missed FG: J. Reed 44WL, J. Nedney 48WR

Attendance: 68,809

	Steelers	Titans
First downs	21	29
3rd-down conversion-att	4-14-29%	12-18-67%
4th-down conversion-att	0-0-0%	1-1-100%
Total yards	324	430
Rushing yards	67	99
Passing yards	257	331
Passes-compInt.	42-21-1	45-27-2
Punts-avg.	6-31.8	4-28.8
Punt return yards	2-14	1-9
Kickoff return yards	6-138	7-116
Fumbles-lost	0-0	2-2
Penalties-yards	6-41	8-92
Field goals made-att	3-4	2-3
Time of possession	24:43	37:32

RUSHING **TITANS STEELERS** E. George 15 33 A. Zereoue 14 49 31 S. McNair 8 29 8 A. Randle El 1 11 11 0 D. Mason 2 20 16 0 J. Bettis 3 6 4 0 R. Holcombe 11 17 H. Ward 11 TOTALS 36 99 16 **TOTALS** 20 67

PASSING											
TITANS	Att	Cmp	Yds	TD-I	STEELERS	Att	Cmp	Yds	TD-I		
S. McNair	44	27	338	2-2	T. Maddox	41	21	266	2-1		
N. O'Donnell	1	0	0	0-0	A. Randle El	1	0	0	0-0		
TOTALS	45	27	338	2-0	TOTALS	42	21	266	2-1		

DECEIVING

RECEIVING										
TITANS	Rec	Yds	Lg	TD	STEELERS	Rec	Yds	Lg	TD	
F. Wycheck	10	123	39	1	H. Ward	7	82	21	2	
D. Bennett	7	85	20	0	A. Randle El	4	53	30	0	
D. Mason	5	47	18	0	T. Mathis	3	40	22	0	
J. McCareins	2	53	31	0	P. Burress	2	62	40	0	
E. Kinney	2	20	18	1	D. Kreider	2	14	8	0	
R. Holcombe	1	10	10	0	A. Zereoue	2	10	6	0	
					C. Ma'afala	1	5	5	0	
TOTALS	27	338	39	2	TOTALS	21	266	40	2	

INDIVIDUAL DEFENSE (press box stats)

TITANS – Leading Tackler: K. Bulluck 5-4-9. Sacks: D. Mitchell 1.0 . Int.: S. Rolle 1. FF: None. FR: None.

STEELERS – Leading Tackler: L. Flowers 9-2-11, L. Foote 7-4-11. Sacks: K. Von Oelhoffen 1.0. Int.: D. Townsend 1, C. Scott 1. FF: C. Hampton 1. FR: L. Flowers 1, A. Smith 1.

PLAYOFF GAME SUMMARIES

AFC CHAMPIONSHIP GAME – 2002 Oakland 41, Tennessee 24 January 19, 2003 • Network Associates Stadium

The Raiders scored 14 unanswered points in the fourth quarter, closing out the Titans 41-24 to advance to Super Bowl XXXVII against Tampa Bay. Steve McNair's second rushing touchdown of the game pulled Tennessee within 27-24 at the end of the third quarter, but Rich Gannon scored on a 2-yard run and Zack Crockett added a 7-yard scoring run, ending a drive that consumed 6:29 on the clock late in the contest. The game's momentum changed before halftime when Oakland turned back-to-back fumbles by Tennessee into 10 points to close out the first half, taking a 24-17 lead at intermission. The Titans had scored 10 unanswered points to take their first lead of the game, 17-14, on McNair's 9-yard rushing touchdown. But a fumble by Robert Holcombe turned into a 1-yard touchdown pass from Gannon to Doug Jolley two plays later. Then John Simon fumbled the ensuing kickoff which Sebastian Janikowski turned into a 43-yard field goal as time expired at intermission.

TEAM	SCORING PLAY	QTR-LEFT
Raiders	J. Porter 3 pass from R. Gannon (S. Janikowski kick)	1-10:59
Titans	D. Bennett 33 pass from S. McNair (J. Nedney kick)	1-5:59
Raiders	C. Garner 12 pass from R. Gannon (S. Janikowski kick)	1-2:47
Titans	J. Nedney 29 field goal	2-12:39
Titans	S. McNair 9 run (J. Nedney kick)	2-2:47
Raiders	S. Jolley 1 pass from R. Gannon (S. Janikowski kick)	2-1:00
Raiders	S. Janikowski 43 field goal	2-0:00
Raiders	S. Janikowski 32 field goal	3-4:29
Titans	S. McNair 13 run (C. Hentrich kick)	3-0:31
Raiders	R. Gannon 2 run (S. Janikowski kick)	4-11:27
Raiders	Z. Crockett 7 run (S. Janikowski kick)	4-3:25

Missed FG: None Attendance: 62,544

	Raiders	Titans
First downs	25	28
3rd-down conversion-att	4-9-44%	6-12-50%
4th-down conversion-att	0-0-0%	0-2-0%
Total yards	375	312
Rushing yards	89	138
Passing yards	286	174
Passes-compInt.	41-29-0	36-21-0
Punts-avg.	3-40	3-32.0
Punt return yards	0-0	1-11
Kickoff return yards	5-143	7-131
Fumbles-lost	3-1	2-2
Penalties-yards	14-127	7-60
Field goals made-att	2-2	1-1
Time of possession	26:25	33:35

RUSHING										
TITANS	Att	Yds	Lg	TD	RAIDERS	Att	Yds	Lg	TD	
E. George	15	67	17	0	R. Gannon	8	41	14	1	
S. McNair	5	53	16	2	C. Garner	7	36	18	0	
R. Holcombe	9	24	7	0	Z. Crockett	1	7	7	1	
C. Hentrich	1	-6	-6	0	T. Wheatley	1	5	5	0	
TOTALS	30	138	17	2	TOTALS	17	89	18	2	

PASSING										
TITANS	Att	Cmp	Yds	TD-I	RAIDERS	Att	Cmp	Yds	TD-I	
S. McNair	36	21	194	1-0	R. Gannon	41	29	286	3-0	
TOTALS	36	21	194	1-0	TOTALS	41	29	286	3-0	

				RECE	IVING				
TITANS	Rec	Yds	Lg	TD	RAIDERS	Rec	Yds	Lg	TD
D. Mason	5	41	14	0	T. Brown	9	73	14	0
R. Holcombe	5	25	9	0	C. Garner	7	55	17	1
F. Wycheck	4	41	18	0	J. Rice	5	79	29	0
D. Bennett	3	58	33	1	J. Porter	4	52	31	1
E. Kinney	2	15	14	0	D. Jolley	3	13	7	1
E. George	1	9	9	0	J. Ritchie	1	14	14	0
E. Berlin	1	5	5	0					
TOTALS	21	194	33	1	TOTALS	29	286	31	3

INDIVIDUAL DEFENSE (press box stats)

TITANS – Leading Tackler: D. Mitchell 7-1-8. Sacks: None. Int.: None. FF: T. Williams 1, K. Carter 1. FR: S. Rolle 1.

RAIDERS – Leading Tackler: E. Barton 7-1-8, C. Woodson 5-3-8. Sacks: N. Harris 1, J. Parrella 1. Int.: None. FF: E. Barton 1. FR: A. Dorsett 1.

AFC WILD CARD PLAYOFF GAME – 2003 Tennessee 20, Baltimore 17 January 3, 2004 – M&T Bank Stadium

NFL career scoring leader Gary Anderson kicked a 46-yard field goal with 29 seconds left after a courageous effort by a limping Steve McNair, giving the Titans a 20-17 victory in the first-round AFC Wild Card playoff game. McNair, named the league's co-MVP just 24 hours before kickoff, engineered an eight-play, 35-yard drive to set up the winning kick, and Eddie George finished with 88 yards on 25 carries, despite playing with a dislocated shoulder in the second half. In the process, Tennessee snapped a five-game losing streak against the Ravens. The Titans held 2003 NFL rushing champion Jamal Lewis to a season-low 35 yards. The Titans got the better of Ravens line-backer Ray Lewis, the AP NFL Defensive Player of the Year. George ran repeatedly at him all game, dispelling any myth that Lewis owned the 1-on-1 battle. The Titans took a 14-10 lead in the third quarter when McNair threw a 49-yard touchdown pass to Justin McCareins. Tennessee took a 7-0 lead in the first quarter on Chris Brown's first career touchdown from six yards out. The Titans held Lewis to 12 yards rushing on seven carries in the first half and outgained Baltimore 108-15 in the first quarter.

Tennessee	. 7	0	7	6	20
Baltimore	. 7	3	0	7	17

TEAM	SCORING PLAY	QTR-LEFT
Titans	C. Brown 6 run (G. Anderson kick)	1-8:54
Ravens	W. Demps 56 interception return (M. Stover kick)	1-6:12
Ravens	M. Stover 43 field goal	2-1:55
Titans	J. McCareins 49 pass from S. McNair (G. Anderson kick)	3-7:59
Titans	G. Anderson 45 field goal	4-9:13
Ravens	T. Heap 35 pass from A. Wright (M. Stover kick)	4-4:30
Titans	G. Anderson 46 field goal	4-0:29

Missed FG: None Attendance: 69,452

	Ravens	Titans
First downs	12	16
3rd-down conversion-att	3-12-25%	6-15-40%
4th-down conversion-att	0-0-0%	0-0-0%
Total yards	255	324
Rushing yards	54	165
Passing yards	201	159
Passes-compInt.	37-20-2	23-14-3
Punts-avg.	8-48,8	6-44.7
Punt return yards	2-2	6-70
Kickoff return yards	4-79	4-61
Fumbles-lost	1-0	0-0
Penalties-yards	8-70	6-55
Field goals made-att	1-1	2-2
Time of possession	24:52	35:08

				RUS	HING				
TITANS	Att	Yds	Lg	TD	RAVENS	Att	Yds	Lg	TD
E. George	25	88	13	0	J. Lewis	14	35	8	0
C. Brown	11	61	16	1	A. Wright	2	19	11	0
S. McNair	4	16	9	0					
TOTALS	40	165	16	1	TOTALS	16	54	11	0
l				DAG	SING				

					0				
TITANS	Att	Cmp	Yds	TD-I	RAVENS	Att	Cmp	Yds	TD-I
S. McNair	23	14	159	1-3	A. Wright	37	20	214	1-2
TOTALS	23	12	159	1-3	TOTALS	37	20	214	1-2
				DECE	IIVING				

RECEIVING										
TITANS	Rec	Yds	Lg	TD	RAVENS	Rec	Yds	Lg	TD	
D. Mason	3	28	12	0	T. Taylor	7	82	30	0	
J. McCareins	2	62	49	1	T. Heap	6	80	35	1	
F. Wycheck	2	17	14	0	C. Taylor	2	19	16	0	
E. Kinney	2	12	6	0	T. Jones	2	16	9	0	
E. George	2	9	6	0	J. Lewis	2	4	6	0	
D. Bennett	1	17	17	0	M. Robinson	1	13	13	0	
T. Calico	1	12	12	0						
C. Brown	1	2	2	0						
TOTALS	14	159	49	1	TOTALS	20	214	35	1	

INDIVIDUAL DEFENSE (press box stats)

TITANS – Leading Tackler: K. Bulluck 8-0-8. Sacks: A. Haynesworth 1.0, K. Carter 1. Int.: S. Rolle 1, A. Dyson 1. FF: None. FR: None.

RAVENS – Leading Tackler: R. Lewis 11-6-17. Sacks: None. Int.: W. Demps 1, C. McAlister 1, E. Reed 1. FF: None. FR: None.

PLAYOFF GAME SUMMARIES

AFC DIVISIONAL PLAYOFF GAME – 2003 New England 17, Tennessee 14 January 10, 2004 – Gillette Stadium

NFL co-MVP Steve McNair almost single-handedly took Tennessee downfield in the final minutes. But the man playing with a cracked bone spur in his left ankle saw his final pass fall in and out of the hands of Drew Bennett with 1:45 remaining in a 17-14 playoff loss to the eventual Super Bowl champion New England Patriots. The Titans (13-5) were trying to return to the AFC Championship for the third time in five seasons, and McNair nearly got them there. He tied the game with an 11-yard touchdown pass to Derrick Mason in the third quarter on a drive in which he was a perfect five of five for 59 yards. But the Titans came up just short on the final drive that included a pair of controversial calls against Tennessee. The game-time temperature at kickoff was four degrees with a wind-chill of minus 10. Winds were blowing at 10 mph. It marked the coldest game in both Patriots and Titans history. Rookie running back Chris Brown scored his second career touchdown – and second of the post-season – when he crossed the end zone from five yards out to tie the game at 7 in the first quarter.

Tennessee 7 0 7 0 14 **New England** 7 7 0 3 17

TEAM	SCORING PLAY	QTR-LEFT
Patriots	B. Johnson 41pass from T. Brady (A. Vinatieri kick)	1-10:59
Titans	C. Brown 5 run (G. Anderson kick)	1-7:31
Patriots	A. Smith 1 run (A. Vinatieri kick)	2-13:46
Titans	D. Mason 11 pass from S. McNair (G. Anderson kick)	3-4:14
Patriots	A. Vinatieri 46 yd. field goal	4-4:06

Missed FG: G. Anderson 31B, A. Vinatieri 44WL

Attendance: 68,436

	Patriots	Titans
First downs	18	16
3rd-down conversion-att	7-16-44%	7-13-54%
4th-down conversion-att	2-3-67%	0-1-0%
Total yards	297	284
Rushing yards	96	84
Passing yards	201	200
Passes-compInt.	41-21-0	26-18-1
Punts-avg.	4-27.0	4-34.0
Punt return yards	1-9	0-0
Kickoff return yards	3-48	4-92
Fumbles-lost	1-1	0-0
Penalties-yards	2-14	9-55
Field goals made-att	1-2	0-1
Time of possession	28:02	31:58

RUSHING									
TITANS	Att	Yds	Lg	TD	PATRIOTS	Att	Yds	Lg	TD
E. George	16	48	9	0	A. Smith	16	69	17	1
C. Brown	7	35	13	1	K. Faulk	5	22	8	0
S. McNair	2	11	12	0	T. Brady	5	5	5	0
F. Wycheck	1	-10	-10	0	L. Centers	1	0	0	0
TOTALS	26	84	13	1	TOTALS	27	96	17	1

				PAS	SING				
TITANS	Att	Cmp	Yds	TD-I	PATRIOTS	Att	Cmp	Yds	TD-I
S. McNair	26	18	210	1-1	T. Brady	41	21	201	1-0
TOTALS	26	18	210	1-1	TOTALS	41	21	201	1-0

RECEIVING									
TITANS	Rec	Yds	Lg	TD	PATRIOTS	Rec	Yds	Lg	TD
D. Mason	7	90	28	1	D. Givens	4	26	8	0
D. Bennett	3	48	24	0	C. Fauria	3	42	19	0
J. McCareins	2	21	11	0	K. Faulk	3	31	19	0
F. Wycheck	2	9	6	0	D. Branch	3	10	6	0
E. George	2	7	4	0	B. Johnson	2	55	41	1
T. Calico	1	30	30	0	T. Brown	2	11	7	0
E. Kinney	1	5	5	0	D. Ward	1	22	22	0
					L. Centers	1	4	4	0
					A. Smith	1	1	1	0
					D. Graham	1	-1	-1	0
TOTALS	18	210	30	1	TOTALS	21	201	41	1

INDIVIDUAL DEFENSE (press box stats)

TITANS – Leading Tackler: P. Sirmon 9-3-12. Sacks: None. Int.: None. FF: K. Carter 1. FR: C. Hall 1.

PATRIOTS – Leading Tackler: T. Bruschi 5-4-9. Sacks: W. McGinest 2.0, M. Vrabel 1.0. Int.: R. Harrison 1. FF: None. FR: None.

AFC WILD CARD – 2007 Chargers 17, Titans 6 January 6, 2008 – Qualcomm Stadium

A pair of Rob Bironas field goals and a defense that held San Diego to 94 first-half yards enabled the Titans to take a 6-0 halftime lead in their first playoff game in four years. But San Diego scored 17 unanswered points in the second half, exploding for 256 yards, in a 17-6 victory at Qualcomm Stadium. Running back LaDainian Tomlinson was held to 42 yards, but got to celebrate the first playoff victory in three tries in his brilliant career. The Titans bottled up Tomlinson, the two-time NFL rushing champion, and dared quarterback Philip Rivers to beat them. The second-year starter did just that, throwing a 25-yard touchdown pass to Vincent Jackson late in the third quarter that gave San Diego its first lead at 10-6. Tomlinson finally found the end zone midway through the fourth quarter on a fourth-down leap over the pile from inside the 1-yard line that survived a video replay. Tennessee's defense dominated in the first half, holding San Diego to just 10 total yards and without a first down in the first quarter.

TEAM	SCORING PLAY	QTR-LEFT
Titans	R. Bironas 30 field goal	1- 9:37
Titans	R. Bironas 44 field goal	2- 0:00
Chargers	N. Kaeding 20 field goal	3- 9:41
Chargers	V. Jackson 25 pass from P. Rivers (N. Kaeding kick)	3- 2:35
Chargers	L. Tomlinson 1 run (N. Kaeding kick)	4- 8:45

Missed FG: Kaeding, SD (45WR); Bironas, Tenn. (38WL)

Attendance: 65,640

	Titans	Chargers
First downs	15	17
3rd-down conversion-att	9-16-56%	8-15-53%
4th-down conversion-att	0-0-0%	1-1-100%
Total yards	248	350
Rushing yards	119	68
Passing yards	129	282
Passes-compInt.	29-16-1	30-19-1
Sacked-yards	3-9	1-10
Punts-avg.	5-39.6	4-40.8
Punt return yards	2-15	2-12
Kickoff return yards	4-71	2-40
Fumbles-lost	1-1	1-0
Penalties-yards	6-38	5-53
Field goals made-att	2-3	1-2
Time of possession	27:41	32:19

				RUS	HING				
TITANS	Att	Yds	Lg	TD	CHARGERS	Att	Yds	Lg	TD
L. White	19	69	13	0	L. Tomlinson	21	42	12	1
A. Hall	3	14	11	0	M. Turner	9	28	11	0
C. Brown	4	13	5	0	P. Rivers	2	-2	-1	0
V. Young	2	12	9	0					
C. Davis	1	11	11	0					
C. Henry	1	0	0	0					
TOTALS	30	119	13	0	TOTALS	32	68	12	1

				PAS	SING				
TITANS	Att	Cmp	Yds	TD-I	CHARGERS	Att	Cmp	Yds	TD-I
V. Young	29	16	138	0-1	P. Rivers	30	19	292	1-1
TOTALS	29	16	138	0-1	TOTALS	30	19	292	1-1
				RECE	IVING				
TITANS	Rec	Yds	Lg	TD	CHARGERS	Rec	Yds	Lg	TD
B. Troupe	3	44	26	0	C. Chambers	6	121	39	0
E. Moulds	3	18	10	0	V. Jackson	5	114	34	1
B. Hartsock	3	16	6	0	L. Tomlinson	3	19	9	0
B. Ealy	2	17	9	0	B. Manumaleuna	2	18	9	0
C. Davis	2	11	7	0	A. Gates	2	15	16	0

E. Moulas	3	18	10	U	v. Jackson	5	114	34	- 1
B. Hartsock	3	16	6	0	L. Tomlinson	3	19	9	0
B. Ealy	2	17	9	0	B. Manumaleuna	2	18	9	0
C. Davis	2	11	7	0	A. Gates	2	15	16	0
J. Gage	1	19	19	0	C. Davis	1	5	5	0
A. Hall	1	16	16	0					
L. White	1	-3	-3	0					
TOTALS	16	138	26	0	TOTALS	19	292	39	1

INDIVIDUAL DEFENSE

(Opponents - press box stats; Titans - coaching stats)

TITANS – Leading Tackler: K. Bulluck 10-8-2. Sacks: C. Finnegan 1-10. Int.: C. Finnegan 1. FF: C. Finnegan 1. FR: None.

CHARGERS – Leading Tackler: S. Phillips 10-9-1. Sacks: S. Merriman 1-4, J. Cesaire 1-3, L. Castillo 1-2. Int.: D. Florence 1. FF: S. Merriman 1. FR: S. Phillips 1.

PLAYOFF GAME SUMMARIES

AFC DIVISIONAL GAME - 2008 Titans 10, Ravens 13 Saturday, Jan. 10, 2009 • LP Field

Matt Stover connected on a 43-yard field goal with under a minute to play that proved to the difference as the Ravens defeated the Titans 13-10 in a Divisional Round playoff game at LP Field. Despite being outgained 391-211 in totals yards and gaining nine first downs to Tennessee's 21, Baltimore forced three turnovers, all as the Titans were driving inside the Ravens' 30-yard line. Receiver Justin Gage caught a career-high 10 balls for 135 yards, second in his career only to his 147-yard effort in Jacksonville earlier in the season. The Titans were held without a sack for the first time since Week 8. It marked only the third time all season that the Titans did not force a turnover. Defensively, Tennessee held a Baltimore rushing attack averaging four yards-per-carry to 50 yards on 30 carries. Chris Johnson rushed for 72 yards in the first quarter before leaving the game with an injured ankle.

 Baltimore
 7
 0
 0
 6
 13

 Tennessee
 7
 0
 0
 3
 10

TEAM	SCORING PLAY	QTR-LEFT
Titans	C. Johnson 8 run (R. Bironas kick)	1- 4:38
Ravens	D. Mason 48 pass from J. Flacco (M. Stover kick)	1- 1:20
Ravens	M. Stover 21 field goal	4-14:10
Titans	R. Bironas 27 field goal	4- 4:23
Ravens	M. Stover 43 field goal	4- 0:53

Missed FG: R. Bironas, Tenn. (51WL)

Attendance: 69,143

	Ravens	Titans
First downs	9	21
3rd-down conversion-att	3-13-23%	4-14-29%
4th-down conversion-att	0-0-0%	0-2-0%
Total yards	211	391
Rushing yards	50	116
Passing yards	161	275
Passes-compInt.	22-11-0	42-26-1
Sacked-yards	0-0	1-6
Punts-avg.	8-42.8	4-53.3
Punt return yards	1-29	3-8
Kickoff return yards	1-15	4-104
Fumbles-lost	0-0	5-2
Penalties-yards	8-40	12-89
Field goals made-att	2-2	1-2
Time of possession	25:53	34:07

RUSHING									
RAVENS	Att	Yds	Lg	TD	TITANS	Att	Yds	Lg	TD
W. McGahee	12	32	11	0	C. Johnson	11	72	32	1
L. McClain	12	12	8	0	L. White	15	45	12	0
J. Flacco	5	5	3	0	K. Collins	1	0	0	0
L. Neal	1	1	1	0	Q. Ganther	1	-1	-1	0
TOTALS	30	50	11	0	TOTALS	28	116	32	1

PASSING									
RAVENS	Att	Cmp	Yd	TD-I	TITANS	Att	Cmp	Yd	TD-I
J. Flacco	22	11	161	1-0	K. Collins	42	26	281	0-1
TOTALS	22	11	161	1-0	TOTALS	42	26	281	0-1

RECEIVING									
RAVENS	Rec	Yds	Lg	TD	TITANS	Rec	Yds	Lg	TD
D. Mason	5	78	48	1	J. Gage	10	135	24	0
M. Clayton	2	45	37	0	L. White	4	35	19	0
T. Heap	1	23	23	0	B. Scaife	4	23	14	0
L. Neal	1	7	7	0	J. McCareins	2	24	17	0
D. Wilcox	1	4	4	0	B. Jones	2	16	11	0
W. McGahee	1	4	4	0	 A. Crumpler 	2	9	7	0
					C. Johnson	1	28	28	0
					A. Hall	1	11	11	0
TOTALS	11	161	48	1	TOTALS	26	281	28	0

INDIVIDUAL DEFENSE

(Titans - Coaching Stats; Opponents - Press Box Stats)

TITANS – Leading Tacklers: Bulluck 8-5-3. Sacks: None. Int.: None. FF: None. FR: None.

RAVENS – Leading Tacklers: R. Lewis 11-8-3, B. Scott 11-9-2. Sacks: T. Suggs 1. Int.: S. Rolle 1. FF: Johnson 1, Leonhard 1, Lewis 1. FR: Leonhard 1, Washington 1.

PLAYOFF GAME SUMMARIES



Wild Card Round: Titans 22, Chiefs 21 Saturday, Jan. 6, 2018 • 3:35 p.m. CT • Arrowhead Stadium



GAME RECAP

In Week 1 of the 2017 playoffs, the Titans traveled to Kansas City to face the Chiefs on Wild Card weekend. Tennessee scored 19 unanswered points in the second half and did not allow the Chiefs to score in the third or fourth quarter, as the Titans won by a score of 22-21 and advanced to the Divisional Round.

Both the Chiefs and Titans punted on their opening possessions. On Kansas City's second possession, Chiefs QB Alex Smith drove his offense down the field with help by a 45-yard reception from Chiefs WR Tyreek Hill and a 27-yard reception from Chiefs TE Travis Kelce. On second-and-one from the Tennessee one-yard line, Chiefs RB Kareem Hunt ran up the middle for a one-yard touchdown and a 7-0 Chiefs lead. On the following Kansas City possession, the Chiefs doubled their lead as Smith hit Kelce for a 13-yard touchdown to put Kansas City up, 14-0.

With the Titans offense driving in the second quarter, QB Marcus Mariota had the ball on the Kansas City 21-yard line. On second-and-10, he threw an interception to Chiefs CB Marcus Peters who returned the pick for 28 yards. However, the Tennessee defense came up big as Kansas City couldn't capitalize and was forced to punt. As the Titans regained possession, Mariota connected with TE Delanie Walker for a 22-yard reception and WR Corey Davis for an 11-yard catch. The Titans entered field goal range and got on the board with a 49-yard kick, 14-3 Chiefs. Kansas City took the field and strung together a 79-yard scoring drive that culminated in a 14-yard touchdown pass from Smith to Chiefs WR Demarcus Robinson with three seconds left to play in the second quarter. Kansas City took a 21-3 lead into halftime.

On the Titans' first drive of the second half, Mariota led the offense into the red zone after he rushed for two first downs and RB **Derrick Henry** contributed both a 29-yard receiving and 12-yard rushing first down. On third-and-six from the Kansas City six-yard line, Mariota's pass was deflected by Chiefs CB **Darrelle Revis**, but it bounced back into Mariota's hands and he ran it in for a touchdown. Mariota became the first quarterback to catch a touchdown pass in a playoff game since the 1970 AFC-NFC merger, and he also became the first quarterback in league history to complete a touchdown pass to himself in the playoffs. Tennessee narrowed the Chiefs lead, 21-10.

The Titans had the ball at the Kansas City 35-yard line to start the fourth quarter, and on the second play Henry ran up the middle for a 35-yard touchdown. Tennessee attempted a two-point conversion but failed as they edged closer, 21-16 Kansas City. After forcing the Chiefs to punt, Tennessee regained possession and tacked on another score as Mariota hit WR Eric Decker for a 22-yard touchdown. The two-point conversion failed as Tennessee took the lead, 22-21.

Kansas City couldn't string together a comeback as the Titans came back from the second-largest deficit by a road team in NFL playoff history to win their first postseason contest in 14 years.

SCORING						
	1	2	3	4	Final	
Tennessee	0	3	7	12	22	
Kansas City	14	7	0	0	21	

TEAM	SCORING PLAY	TIME	
Chiefs	K.Hunt 1 yd. run (H.Butker kick)	1-7:37	
Chiefs	T.Kelce 13 yd. pass from A.Smith (H.Butker kick)	1-2:15	
Titans	R.Succop 49 yd. Field Goal	2-1:55	
Chiefs	D.Robinson 14 yd. pass from A.Smith (H.Butker kick)	2-0:03	
Titans	M.Mariota 6 yd. pass from M.Mariota (R.Succop kick)	3-6:31	
Titans	D.Henry 35 yd. run (pass failed)	4-14:08	
Titans	E.Decker 22 yd. pass from M.Mariota (pass failed)	4-6:06	
IIIaiis	L.Decker 22 yd. pass from W.Mariota (pass failed)	4-0.00	

Missed FGs: H. Butker 48LU Attendance: 73,319 Time of Game: 3:14

Weather: 33° F, wind SE 10 mph **Referee:** Jeff Triplette



TEAM STATISTICS

	Titans	Chiefs
TOTAL FIRST DOWNS	23	19
THIRD DOWN EFFICIENCY	8-13-62%	4-11-36%
FOURTH DOWN EFFICIENCY	0-0-0%	0-1-0%
TOTAL NET YARDS	397	325
Plays - Avg.	64-6.2	53-6.1
NET YARDS RUSHING	202	69
Rushes - Avg.	31-6.5	16-4.3
NET YARDS PASSING	195	256
Sacks - Yards Lost	2-10	4-8
PASS ATT-COMP-INT	31-19-1	33-24-0
PUNTS - Avg.	3-43.7	5-50.0
PUNT RETURNS - Yards	3-18	2-8
KICKOFF RETURNS - Yards	3-55	4-83
INTERCEPTIONS - Yards	0-0	1-28
PENALTIES Number and Yards	8-50	8-68
FUMBLES - Lost	2-1	0-0
TOUCHDOWNS	3	3
FIELD GOALS Made-Attempts	1-1	0-1
RED ZONE EFFICIENCY	1-2-50%	3-3-100%
GOAL TO GO EFFICIENCY	1-1-100%	1-1-100%
SAFETIES	0	0
GIVEAWAYS	2	0
TAKEAWAYS	0	2
TIME OF POSSESSION	32:28	27:32

TITANS STARTERS CHIEFS STARTERS										
OFFENS	E	DEFE	NSE		OFFENSE			DEFENSE		
WR 18	R.Matthews	DE	94	A.Johnson	WR	10	T.Hill	LDE	95	C.Jones
TE 82	D.Walker	DT	99	J.Casey	LT	72	E.Fisher	NT	96	B.Logan
LT 77	T.Lewan	OLB	91	D.Morgan	LG	70	B.Witzmann	RDE	97	A.Bailey
LG 67	Q.Spain	ILB	59	W.Woodyard	С	73	Z.Fulton	LOLB	50	J.Houston
C 60	B.Jones	ILB	54	A.Williamson	RG	76	L.Duvernay-Tardi	fLILB	56	D.Johnson
RG 64	J.Kline	OLB	98	B.Orakpo	RT	71	M.Schwartz	RILB	59	R.Ragland
RT 78	J.Conklin	CB	25	A.Jackson	TE	87	T.Kelce	ROLE	51	F.Zombo
TE 81	J.Smith	SS	37	J.Cyprien	WR	14	D.Robinson	LCB	22	M.Peters
WR 84	C.Davis	FS	31	K.Byard	WR	12	A.Wilson	RCB	20	S.Nelson
QB 8	M.Mariota	CB	26	L.Ryan	QB	11	A.Smith	S	38	R.Parker
RB 22	D.Henry	СВ	33	T.Smith	RB	27	K.Hunt	S	49	D.Sorensen

TITANS INDIVIDUAL STATISTICS

Rushing		Att		/ds	Avg		Lg	TD
D.Henry		23		156	6.8		35	1
M.Mariota		8		46	5.8		17	0
Total		31	1	202	6.5		35	1
Passing	Att	Cm	р	Yds	TD	Lg	IN	Rt
M. Mariota	31	1	9	205	2	29	1	88.88
Total	31	1	9	205	2	29	1	88.8
Receiving		No	١	/ds	Avg		Lg	TD
D.Walker		6		74	12.3		22	0
C.Davis		4		35	8.8		13	0
D.Henry		2		35	17.5		29	0
E.Decker		2		21	10.5		22	1
J.Smith		2		15	7.5		10	0
R.Matthews		1		15	15.0		15	0
M.Mariota		1		6	6.0		6	1
T.Taylor		1		4	4.0		4	0
Total		19		205	10.8		29	2
Interceptions		No	١	/ds	Avg		Lg	TD
Total		0		0	-		-	0

Leading Tacklers (Coaching Totals)

J. Casey 8-4-4; W. Woodyard 8-4-4; D. Morgan 7-5-2

Sacks: B. Orakpo 1.5; D. Morgan 1; S. Williams 1; W. Woodyard 0.5 **FF:** None **FR:** None

CHIEFS INDIVIDUAL STATISTICS

Rushing		Att	Yds	Avg		Lg	TD
K.Hunt		11	42	3.8		16	1
T.Hill		1	14	14.0		14	0
A.Smith		4	13	3.3		11	0
Total		16	69	4.3		16	1
Passing	Att	Cmp	Yds	TD	Lg	IN	Rt
A. Smith	33	24	264	2	45	01	16.2
Total	33	24	264	2	45	01	16.2
Receiving		No	Yds	Avg		Lg	TD
T.Hill		7	87	12.4		45	0
T.Kelce		4	66	16.5		27	1
D.Robinson		4	57	14.3		15	1
K.Hunt		3	5	1.7		7	0
A.Wilson		2	26	13.0		18	0
D.Harris		2	22	11.0		13	0
C.West		2	1	0.5		3	0
Total		24	264	11.0		45	2
Interceptions		No	Yds	Avg		Lg	TD
M. Peters		1	28	28.0		28	0
Total		1	28	28.0		28	0
			-			-	-

Leading Tacklers (Press Box Totals)

R. Ragland 9-5-4; D. Johnson 8-6-2; F. Zombo 7-3-4 $\,$

Sacks: J. Houston 1; D. Johnson 1 FF: K. Pierre-Louis 1 FR: None

PLAYOFF GAME SUMMARIES



Divisional Round: Titans 14, Patriots 35 Saturday, Jan. 13, 2018 • 8:15 p.m. ET • Gillette Stadium



GAME RECAP

In the AFC Divisional Playoff round of the 2017 season, the Titans traveled to New England to face the Patriots and were eliminated from postseason contention with a 35-14 loss

The Titans defense forced New England to punt on both of the Patriots' first quarter possessions. On Tennessee's second possession of the game, the Titans drove efficiently down the field and constructed a 95-yard scoring drive. QB Marcus Mariota scrambled for two first downs, and connected with both TE Delanie Walker for a 36-yard pass and WR Rishard Matthews for an eight-yard third-down conversion pass. The drive resulted in Mariota hitting WR Corey Davis for a 15-yard touchdown as the Titans took an early 7-0 Titans lead.

In the second quarter, New England responded with three consecutive touchdown drives. Patriots RB **James White** scored on back-to-back possessions, first on a five-yard touchdown pass from Patriots QB **Tom Brady**, and on the ensuing drive, White rushed into the endzone for a six-yard touchdown. The Patriots got ahead, 14-7. On New England's third possession of the second quarter, Brady led the Patriots on a 91-yard scoring drive that resulted in a four-yard touchdown pass to Patriots WR **Chris Hogan**. New England took a 21-7 lead heading into halftime.

In the third quarter, Patriots RB **Brandon Bolden** rushed in a two-yard touchdown as New England increased its lead, 28-7.

On the Patriots opening drive of the fourth quarter, Brady engineered a 90-yard drive that resulted in a four-yard touchdown pass to Patriots TE **Rob Gronkowski**. New England widened its lead, 35-7. Later in the fourth quarter, Tennessee put up its second score on a 16-play drive. Mariota connected with WR **Eric Decker** for two first downs and Matthews for one first down, before linking with Davis again for an 11-yard touchdown pass. The Titans doubled their points with Davis' second score of the game, 35-14 New England.

The Titans ultimately couldn't construct a comeback and were knocked out of postseason contention with a final score of 35-14.

SCORING					
	1	2	3	4	Final
Tennessee	7	0	0	7	14
New England	0	21	7	7	35

TEAM	SCORING PLAY	TIME
Titans	C.Davis 15 yd. pass from M.Mariota (R.Succop kick)	1-1:14
Patriots	J.White 5 yd. pass from T.Brady (S.Gostkowski kick)	2-13:18
Patriots	J.White 6 yd. run (S.Gostkowski kick)	2-9:20
Patriots	C.Hogan 4 yd. pass from T.Brady (S.Gostkowski kick)	2-1:52
Patriots	B.Bolden 2 yd. run (S.Gostkowski kick)	3-4:02
Patriots	R.Gronkowski 4 yd. pass from T.Brady (S.Gostkowski kick)	4-10:22
Titans	C.Davis 11 yd. pass from M.Mariota (R.Succop kick)	4-1:55

Missed FGs: S. Gostkowski 53WL

Attendance: 65,878 Time of Game: 3:25

Weather: 24° F, wind NW 12 mph

Referee: Ronald Torbert



TEAM STATISTICS

	Titans	Patriots
TOTAL FIRST DOWNS	15	31
THIRD DOWN EFFICIENCY	5-15-33%	11-17-65%
FOURTH DOWN EFFICIENCY	2-3-67%	0-0-0%
TOTAL NET YARDS	267	438
Plays - Avg.	61-4.4	80-5.5
NET YARDS RUSHING	65	101
Rushes - Avg.	16-4.1	27-3.7
NET YARDS PASSING	202	337
Sacks - Yards Lost	8-52	0-0
PASS ATT-COMP-INT	37-22-0	53-35-0
PUNTS - Avg.	7-45.1	4-42.3
PUNT RETURNS - Yards	1-0	3-27
KICKOFF RETURNS - Yards	4-83	1-27
INTERCEPTIONS - Yards	0-0	0-0
PENALTIES Number and Yards	10-62	4-37
FUMBLES - Lost	0-0	0-0
TOUCHDOWNS	2	5
FIELD GOALS Made-Attempts	0-0	0-1
RED ZONE EFFICIENCY	2-2-100%	5-5-100%
GOAL TO GO EFFICIENCY	0-0-0%	5-5-100%
SAFETIES	0	0
GIVEAWAYS	0	0
TAKEAWAYS	0	0
TIME OF POSSESSION	27:04	32:56

TITA	<u>FANS STARTERS</u> PATRIOTS STARTERS										
OFF	ENS	E	DEFE	NSE		OFFENSE			DEFENSE		
WR	18	R.Matthews	DT	96	S.Williams	WR	14	B.Cooks	LE	55	E.Lee
TE	82	D.Walker	DT	99	J.Casey	LT	77	N.Solder	DT	93	L.Guy
LT	77	T.Lewan	OLB	91	D.Morgan	LG	62	J.Thuney	DT	90	M.Brown
LG	67	Q.Spain	ILB	59	W.Woodyard	С	60	D.Andrews	RE	98	T.Flowers
С	60	B.Jones	ILB	54	A.Williamson	RG	69	S.Mason	LB	53	K.Van Noy
RG	64	J.Kline	OLB	98	B.Orakpo	RT	68	L.Waddle	LB	52	E.Roberts
RT	78	J.Conklin	CB	25	A.Jackson	TE	87	R.Gronkowsk	iRCB	24	S.Gilmore
WR	84	C.Davis	SS	33	T.Smith	WR	15	C.Hogan	LCB	21	M.Butler
WR	87	E.Decker	CB	26	L.Ryan	QB	12	T.Brady	DB	25	E.Rowe
QB	8	M.Mariota	FS	31	K.Byard	RB	33	D.Lewis	S	32	D.McCourty
RB	22	D.Henry	S	37	J.Cyprien	WR	80	D.Amendola	S	23	P.Chuna

RB 22 D.He	nry		3 3	7 J.	Cyp	rien			
TITANS	INE	DIVID	UAL S	TATIS	TIC	S			
Rushing		Att	Yds	Avg		Lg	TD		
M.Mariota		4	37	9.3		11	0		
D.Henry		12	28	2.3		4	0		
Total		16	65	4.1		11	Õ		
							-		
Passing	Att	Cmp	Yds	TD	Lg	IN	Rt		
M. Mariota	37	22	254	2	36	0	98.3		
Total	37	22	254	2	36	0	98.3		
Receiving		No	Yds	Avg		Lg	TD		
E.Decker		6	85	14.2		22	0		
C.Davis		5	63	12.6		17	2		
D.Walker		3	49	16.3		36	0		
R.Matthews		3	27	9.0		12	0		
D.Henry		3	21	7.0		14	0		
T.Taylor		1	5	5.0		5	0		
J.Smith		1	4	4.0		4	0		
Total		22	254	11.5		36	2		
Interceptions		No	Yds	Avg		Lg	TD		
Total		0	0	-		-	0		
Leading Tackle	Leading Tacklers (Coaching Totals)								
L. Ryan 11-9-2;						v 6-5	5-1		

Sacks: None FF: None FR: None

PATRIOTS INDIVIDUAL STATISTICS

Rushing	Att	Yds	Avg	Lg	TD
D.Lewis	15	62	4.1	10	0
B.Bolden	4	27	6.8	20	1
J.White	4	11	2.8	6	1
T.Brady	1	2	2.0	2	0
B.Hoyer	3	-1	-0.3	0	0
Total	27	101	3.7	20	2
D	A 44 O		TD 1		D 4

Passing	Att	Cmp	Yds	TD	Lg	IN	Rt
T. Brady	53	35	337	3	31	01	02.5
Total	53	35	337	3	31	01	02.5

No	Yds	Avg	Lg	TD
11	112	10.2	25	0
9	79	8.8	31	0
6	81	13.5	27	1
4	29	7.3	14	1
3	32	10.7	13	0
1	4	4.0	4	1
1	0	0.0	0	0
35	337	9.6	31	3
	11 9 6 4 3 1	11 112 9 79 6 81 4 29 3 32 1 4 1 0	11 112 10.2 9 79 8.8 6 81 13.5 4 29 7.3 3 32 10.7 1 4 4.0 1 0 0.0	11 112 10.2 25 9 79 8.8 31 6 81 13.5 27 4 29 7.3 14 3 32 10.7 13 1 4 4.0 4 1 0 0.0 0

Interceptions No Yds Avg Lg TD
Total 0 0 - - 0

Leading Tacklers (Press Box Totals)

E. Rowe 5-4-1; M. Flowers 4-4-0; M. Butler 4-4-0

Sacks: G. Grissom 2; D. Wise 2; A. Butler 1; R. Jean Francois 1; M. Flowers 1; T. Flowers 1 FF: None FR: None

PLAYOFF GAME SUMMARIES



Wild Card Round: Titans 20, Patriots 13 Saturday, Jan. 4, 2020 • 8:25 p.m. ET • Gillette Stadium



GAME RECAP

During the 2019 playoffs on Wild Card Weekend, the Titans traveled to New England and defeated the defending Super Bowl champion Patriots by a score of 20-13. RB Derrick Henry set the franchise's single-game postseason record with 182 rushing yards and one touchdown on 34 carries, while the defense shut out the Patriots in the second half.

New England got on the board on their opening possession as Patriots QB Tom Brady led his team on an eight-play, 57-yard scoring drive that included a 21-yard pass to Patriots TE Ben Watson and a 29-yard catch by Patriots RB James White. The drive culminated in a 36-yard field goal and an early 3-0 lead. The Titans responded on their own opening possession with a scoring drive to take the lead. QB Ryan Tannehill engineered a 12-play, 75-yard drive that featured a combined 49 rushing yards by Henry before Tannehill connected with TE Anthony Firkser for a 12-yard touchdown and a 7-3 lead.

On the ensuing New England possession, the Patriots came back with a 10-play scoring drive. Patriots RB Sony Michel contributed a 25-yard rush and White added a 14-yard gain to help move the chains, before Patriots WR Julian Edelman collected a five-yard touchdown on a jet sweep. New England went ahead, 10-7.

Later in the second quarter with New England in the red zone, the Titans defense orchestrated an impressive goal line stop to force the Patriots to settle for a field goal. On New England's first down at the Tennessee one-yard line, Michel was stopped for a loss of one by LB Rashaan Evans. Next, Patriots RB Rex Burkhead was halted after a gain of one on second down, and on third down, Michel was pushed back for a loss of two yards again by Evans. New England was forced to kick a 21-yard field goal to extend the lead, 13-7. On the following Tennessee possession, the Titans retook the lead on a seven-play scoring drive. Henry accounted for all 75 yards on the drive that culminated in Henry's one-yard rushing score and a 14-13 Titans lead heading into halftime.

In the fourth quarter, with the Titans still leading by one point, New England took possession of the ball at their own one-yard line. With 15 seconds remaining, Brady dropped back to pass but the ball was intercepted by CB Logan Ryan and returned for a nine-yard touchdown to seal a Titans victory. Tennessee advanced to the divisional round with a 20-13 win at New

SCORING					
	1	2	3	4	Final
Tennessee	7	7	0	6	20
New England	3	10	0	0	13

TEAM	SCORING PLAY	TIME
Patriots	N.Folk 36 yd. Field Goal	1-12:37
Titans	A.Firkser 12 yd. pass from R.Tannehill (G.Joseph kick)	1-5:39
Patriots	J.Edelman 5 yd. run (N.Folk kick)	2-14:57
Patriots	N.Folk 21 yd. Field Goal	2-2:16
Titans	D.Henry 1 yd. run (G.Joseph kick)	2-0:35
Titans	L.Ryan 9 yd. interception return (run failed)	4-0:09
1		

DATRICTS STARTERS

Missed FGs: None Attendance: 65,878 Time of Game: 2:57

Weather: Foggy, 44° F, wind N 4 mph

Referee: John Hussey



TEAM STATISTICS

	Titans	Patriots
TOTAL FIRST DOWNS	19	18
THIRD DOWN EFFICIENCY	6-12-50%	5-13-38%
FOURTH DOWN EFFICIENCY	0-0-0%	0-1-0%
TOTAL NET YARDS	272	307
Plays - Avg.	57-4.8	59-5.2
NET YARDS RUSHING	201	98
Rushes - Avg.	40-5.0	22-4.5
NET YARDS PASSING	71	209
Sacks - Yards Lost	1-5	0-0
PASS ATT-COMP-INT	16-9-1	37-20-1
PUNTS - Avg.	6-45.8	5-46.0
Net Punting Average	42.0	38.0
PUNT RETURNS - Yards	0-0	1-23
KICKOFF RETURNS - Yards	2-40	1-10
INTERCEPTIONS - Yards	1-9	1-0
PENALTIES Number and Yards	5-25	3-28
FUMBLES - Lost	2-0	2-1
TOUCHDOWNS	3	1
EXTRA POINTS Made-Attempts	2-3	1-1
RED ZONE EFFICIENCY	2-2-100%	1-3-33%
GOAL TO GO EFFICIENCY	1-1-100%	1-2-50%
SAFETIES	0	0
GIVEAWAYS	1	2
TAKEAWAYS	2	1
TIME OF POSSESSION	31:09	28:51

IIIANS STARTERS				PAI	PAIRIUIS SIARIERS						
OFFENS	SE	DEFE	INSE		OFF	ENS	E	DEFE	NSE		
WR 84	C.Davis	CB	35	T.Brock	WR	13	P.Dorsett II	DT	93	L.Guy	
TE 81	J.Smith	NT	90	D.Jones	LT	76	I.Wynn	DT	71	D.Shelton	
LT 77	T.Lewan	DT	99	J.Casey	LG	62	J.Thuney	RE	55	J.Simon	
LG 76	R.Saffold	OLB	44	K.Correa	С	75	T.Karras	DL	91	D.Wise Jr.	
C 60	B.Jones	ILB	54	R.Evans	RG	69	S.Mason	LB	54	D.Hightower	
RG 64	N.Davis	ILB	55	J.Brown	RT	61	M.Cannon	LB	53	K.Van Noy	
RT 78	J.Conklin	OLB	58	H.Landry	WR	14	M.Sanu Sr.	LB	52	E.Roberts	
WR 11	A.Brown	CB	26	L.Ryan	WR	11	J.Edelman	RCB	24	S.Gilmore	
FB 41	K.Blasingam	eSS	24	K.Vaccaro	QB	12	T.Brady	LCB	27	J.Jackson	
QB 17	R.Tannehill	FS	31	K.Byard	RB	28	J.White	S	23	P.Chung	
RB 22	D.Henry	CB	25	A.Jackson	WR	15	N.Harry	S	32	D.McCourty	
	OFFENS WR 84 TE 81 LT 77 LG 76 C 60 RG 64 RT 78 WR 11 FB 41 QB 17	OFFENSE WR 84 C.Davis TE 81 J.Smith LT 77 T.Lewan LG 76 R.Saffold C 60 B.Jones RG 64 N.Davis RT 78 J.Conklin WR 11 A.Brown FB 41 K.Blasingam	OFFENSE DEFE WR 84 C.Davis CB TE 81 J.Smith NT LT 77 T.Lewan DT LG 76 R.Saffold OLB C 60 B.Jones ILB RG 64 N.Davis ILB RT 78 J.Conklin OLB WR 11 A.Brown CB FB 41 K.Blasingame SS QB 17 R.Tannehill FS	OFFENSE DEFENSE WR 84 C.Davis CB 35 TE 81 J.Smith NT 90 LT 77 T.Lewan DT 99 LG 76 R.Saffold OLB 44 C 60 B.Jones ILB 54 RG 64 N.Davis ILB 55 RT 78 J.Conklin OLB 58 WR 11 A.Brown CB 26 FB 41 K.Blasingame SS 24 QB 17 R.Tannehill FS 31	OFFENSE DEFENSE WR 84 C.Davis CB 35 T.Brock TE 81 J.Smith NT 90 D.Jones LT 77 T.Lewan DT 99 J.Casey LG 76 R.Saffold OLB 44 K.Correa C 60 B.Jones ILB 54 R.Evans RG 64 N.Davis ILB 55 J.Brown RT 78 J.Conklin OLB 58 H.Landry WR 11 A.Brown CB 26 L.Ryan FB 41 K.Blasingame SS 24 K.Vaccaro QB 17 R.Tannehill FS 31 K.Byard	OFFENSE DEFENSE OFFENSE WR 84 C.Davis CB 35 T.Brock WR TE 81 J.Smith NT 90 D.Jones LT LT 77 T.Lewan DT 99 J.Casey LG LG 76 R.Saffold OLB 44 K.Correa C C 60 B.Jones ILB 54 R.Evans RG RG 64 N.Davis ILB 55 J.Brown RT RT 78 J.Conklin OLB 58 H.Landry WR WR 11 A.Brown CB 26 L.Ryan WR FB 41 K.Blasingame SS 24 K.Vaccaro QB QB 17 R.Tannehill FS 31 K.Byard RB	OFFENSE DEFENSE OFFENSE WR 84 C.Davis CB 35 T.Brock WR 13 TE 81 J.Smith NT 90 D.Jones LT 76 LT 77 T.Lewan DT 99 J.Casey LG 62 LG 76 R.Saffold OLB 44 K.Correa C 75 C 60 B.Jones ILB 54 R.Evans RG 61 RT 78 J.Conklin OLB 58 H.Landry WR 14 WR 11 A.Brown CB 26 L.Ryan WR 11 FB 41 K.Blasingame SS 24 K.Vaccaro QB 12 QB 17 R.Tannehill FS 31 K.Byard RB 28	OFFENSE OFFENSE WR 84 C.Davis CB 35 T.Brock WR 13 P.Dorsett II TE 81 J.Smith NT 90 D.Jones LT 76 I.Wynn LT 77 T.Lewan DT 99 J.Casey LG 62 J.Thuney LG 76 R.Saffold OLB 44 K.Correa C 75 T.Karras C 60 B.Jones ILB 54 R.Evans RG 69 S.Mason RG 64 N.Davis ILB 55 J.Brown RT 61 M.Cannon RT 78 J.Conklin OLB 58 H.Landry WR 14 M.Sanu Sr. WR 11 A.Brown CB 26 L.Ryan WR 11 J.Edelman FB 41 K.Blasingame SS 24 K.Vaccaro QB 12 T.Brady QB 17 R.Tannehill FS 31 K.Byard RB 28	OFFENSE DEFENSE OFFENSE DEFE WR 84 C.Davis CB 35 T.Brock WR 13 P.Dorsett II DT TE 81 J.Smith NT 90 D.Jones LT 76 I.Wynn DT LT 77 T.Lewan DT 99 J.Casey LG 62 J.Thuney RE LG 76 R.Saffold OLB 44 K.Correa C 75 T.Karras DL C 60 B.Jones ILB 54 R.Evans RG 69 S.Mason LB RG 64 N.Davis ILB 55 J.Brown RT 61 M.Cannon LB RT 78 J.Conklin OLB 58 H.Landry WR 14 M.Sanu Sr. LB WR 11 A.Brown CB 26 L.Ryan WR 11 J.Edelman RCB FB 41 K.Blasingame SS 24 K.Vaccaro QB 12 T.Brady LCB QB 17 R.Tannehill FS 31 K.Byard RB 28 J.White S	OFFENSE DEFENSE OFFENSE DEFENSE WR 84 C.Davis CB 35 T.Brock WR 13 P.Dorsett II DT 93 TE 81 J.Smith NT 90 D.Jones LT 76 I.Wynn DT 71 LT 77 T.Lewan DT 99 J.Casey LG 62 J.Thuney RE 55 LG 76 R.Saffold OLB 44 K.Correa C 75 T.Karras DL 91 C 60 B.Jones ILB 54 R.Evans RG 69 S.Mason LB 54 RG 64 N.Davis ILB 55 J.Brown RT 61 M.Cannon LB 53 RT 78 J.Conklin OLB 58 H.Landry WR 14 M.Sanu Sr. LB 52 WR 11 A.Brown CB 26 L.Ryan WR 11 J.Edelman RCB 24 FB 41 K.Blasingame SS 24 K.Vaccaro QB 12 T.Brady LCB 27 QB 17 R.Tannehill FS 31 K.Byard RB 28 J.White S 23	

RB 22 D.He	nry			.byaru .Jacksoi	n				
TITANS	INDIVI	DUAL S	TATIS	TICS					
Rushing	Att	Yds	Avg	Lg	TD				
D.Henry	34	182	5.4	29	1				
R.Tannehill	4	11	2.8	5	0				
D.Lewis	2	8	4.0	6	0				
Total	40	201	5.0	29	1				
Passing	Att Cn	np Yds	TD	Lg IN	Rt				
R.Tannehill	15	8 72	1	22 1	61.0				
M.Mariota	1	1 4	0	4 0	83.3				
Total	16	9 76	1	22 1	63.5				
Receiving	No	Yds	Avg	Lq	TD				
A.Firkser	2	23	11.5	12	1				
M.Pruitt	2	4	2.0	4	0				
D.Henry	1	22	22.0	22	0				
J.Smith	1	9	9.0	9	0				
D.Lewis	1	8	8.0	8	0				
T.Sharpe	1	6	6.0	6	0				
A.Brown	1	4	4.0	4	0				
Total	9	76	8.4	22	1				
Interceptions	No	Yds	Avg	Lg	TD				
L. Ryan	1	9	9.0	9	1				
Total	1	9	9.0	9	1				
	Leading Tacklers (Coaching Totals) R. Evans 12-8-4; L. Ryan 8-4-4; K. Vaccaro 7-3-4								

Sacks: None FF: None FR: None

TITANG STADTEDS

PATRIOTS INDIVIDUAL STATISTICS										
Rushing		Att	Yds	Avg		Lg	TD			
S.Michel		14	61	4.4		25	0			
J.White		1	14	14.0		14	0			
J.Edelman		2	12	6.0		7	1			
N.Harry		1	7	7.0		7	0			
R.Burkhead		3	4	1.3		4	0			
E.Roberts		1	0	0.0		0	0			
Total		22	98	4.5		25	1			
Passing	Att	Cmp	Yds	TD	Lg	IN	Rt			
T.Brady	37	20	209	0	29	1	59.4			
Total	37	20	209	0	29	1	59.4			

Receiving	No	Yds	Avg	Lg	TD
J.White	5	62	12.4	29	0
B.Watson	3	38	12.7	21	0
R.Burkhead	3	32	10.7	12	0
J.Edelman	3	30	10.0	20	0
N.Harry	2	21	10.5	14	0
S.Michel	2	9	4.5	7	0
M.Sanu Sr.	1	11	11.0	11	0
P.Dorsett II	1	6	6.0	6	0
Total	20	209	10.5	29	0

Interceptions	No	Yds	Avg	Lg	TD
D. Harmon	1	0	0.0	0	0
Total	1	0	0.0	0	0

Leading Tacklers (Press Box Totals)

D. Hightower 9-8-1; D. Shelton 7-5-2.

Sacks: K. Van Noy 1 FF: K. Van Noy 1 FR: None

PLAYOFF GAME SUMMARIES



Divisional Round: Titans 28, Ravens 12 Saturday, Jan. 11, 2020 • 8:15 p.m. ET • M&T Bank Stadium



CAME DECAD

In the Divisional Round of the 2019 playoffs, the Titans traveled to Baltimore to face the top-seeded Ravens and won by a score of 28-12. The Titans' 217 rushing yards set a new franchise postseason mark, and the Tennessee defense notched four fourth-down stops and three takeaways.

Tennessee got on the board in the first quarter and never surrendered the lead. On the Ravens' opening possession, Baltimore posted its first turnover of the day as Ravens QB Lamar Jackson threw an interception to S Kevin Byard who returned the ball 31 yards. The Titans took over at the Baltimore 35-yard line. The offense capitalized with an eight-play scoring drive that was capped by a 12-yard touchdown pass from QB Ryan Tannehill to TE Jonnu Smith, and a 7-0 lead.

On the following possession, the Titans defense halted Jackson for no gain on fourth-andone at Baltimore's 45-yard line. Tennessee's offense took the field, and Tannehill quickly tossed a 45-yard touchdown to WR **Kalif Raymond**. Tennessee took a 14-0 lead on an eight-second scoring drive.

In the second quarter, Baltimore got on the board as the Ravens added a pair of field goals. Ravens K **Justin Tucker** converted 49 and 22-yard attempts to make it a 14-6 game heading into halftime

Baltimore opened the second half with possession of the ball. Facing a fourth-and-one in the red zone, Jackson was again stopped for no gain as the Titans defense stood their ground. Tennessee gained possession of the ball and put together an 81-yard scoring drive with help from a 66-yard rush by RB **Derrick Henry**. At the Baltimore three-yard line, Henry took a direct snap and threw a jump pass-style three-yard touchdown to WR **Corey Davis** for a 21-6 lead. On the first play of the following Ravens possession, Jackson was strip sacked by DT **Jurrell Casey** and the ball was recovered by DL **Jeffery Simmons** at the Baltimore 20-yard line. Henry accounted for 10 yards on the ground, and WR **A.J. Brown** caught a nine-yard pass, before Tannehill scrambled into the end zone on a one-yard touchdown rush. Tennessee increased the lead, 28-6.

In the fourth quarter, Baltimore tacked on a touchdown with a 10-play, 88-yard scoring drive. Jackson contributed a 27-yard rush to move the chains before connecting with Ravens

TE **Hayden Hurst** for a 15-yard touchdown. Baltimore's two-point conversion attempt failed, keeping the score at 28-12. The Titans preserved the lead and earned their first AFC Championship appearance since the 2002 playoffs.

SCORING						
	1	2	3	4	Final	
Tennessee	7	7	14	0	28	
Raltimoro	Λ.	6	0	6	12	

TEAM	SCORING PLAY	TIME
Titans	J.Smith 12 yd. pass from R.Tannehill (G.Joseph kick)	1-3:36
Titans	K.Raymond 45 yd. pass from R.Tannehill (G.Joseph kick	2-14:45
Ravens	J.Tucker 49 yd. Field Goal	2-5:52
Ravens	J.Tucker 22 yd. Field Goal	2-0:00
Titans	C.Davis 3 yd. pass from D.Henry (G.Joseph kick)	3-6:54
Titans	R.Tannehill 1 yd. run (G.Joseph kick)	3-4:16
Ravens	H.Hurst 15 yd. pass from L.Jackson (pass failed)	4-11:04

Missed FGs: None Attendance: 71,254 Time of Game: 3:13

Weather: Cloudy, 69° F, wind S 12 mph

Referee: Bill Vinovich



TEAM STATISTICS

	Titans	Ravens
TOTAL FIRST DOWNS	15	29
THIRD DOWN EFFICIENCY	7-13-54%	11-18-61%
FOURTH DOWN EFFICIENCY	0-0-0%	0-4-0%
TOTAL NET YARDS	300	530
Plays - Avg.	53-5.7	92-5.8
NET YARDS RUSHING	217	185
Rushes - Avg.	37-5.9	29-6.4
NET YARDS PASSING	83	345
Sacks - Yards Lost	1-8	4-20
PASS ATT-COMP-INT	15-8-0	59-31-2
PUNTS - Avg.	6-52.5	1-44.0
Net Punting Average	39.2	44.0
PUNT RETURNS - Yards	0-0	0-0
KICKOFF RETURNS - Yards	2-27	3-71
INTERCEPTIONS - Yards	2-34	0-0
PENALTIES Number and Yards	5-20	7-56
FUMBLES - Lost	0-0	1-1
TOUCHDOWNS	4	1
EXTRA POINTS Made-Attempts	4-4	0-1
RED ZONE EFFICIENCY	3-3-100%	1-4-25%
GOAL TO GO EFFICIENCY	3-3-100%	0-1-0%
SAFETIES	0	0
GIVEAWAYS	0	3
TAKEAWAYS	3	0
TIME OF POSSESSION	27:54	32:06

TITANS STARTERS			RAVEN	SSTARTERS			
OFFENSE	DEFEN	SE	OFFENS	SE	DEFE	NSE	.
WR 84 C.Davis	NT 9	0 D.Jones	WR 15	M.Brown	DT	98	B.Williams
TE 81 J.Smith	DT 9	9 J.Casey	WR 83	W.Snead IV	NT	97	M.Pierce
LT 77 T.Lewan	OLB 4	4 K.Correa	LT 79	R.Stanley	DE	93	C.Wormley
LG 76 R.Saffold	ILB 5	4 R.Evans	LG 77	B.Bozeman	RUSI	1 45	J.Ferguson
C 60 B.Jones	ILB 5	1 D.Long	OC 65	P.Mekari	WLB	58	L.Fort
RG 64 N.Davis	OLB 5	8 H.Landry	RG 73	M.Yanda	SAM	99	M.Judon
RT 78 J.Conklin	CB 2	6 L.Ryan	RT 78	O.Brown Jr.	LCB	44	M.Humphrey
TE 85 M.Pruitt	CB 3	5 T.Brock	TE 81	H.Hurst	RCB	24	M.Peters
WR 11 A.Brown	SS 2	4 K.Vaccaro	TE 86	N.Boyle	DB	36	C.Clark
QB 17 R.Tannehill	FS 3	1 K.Byard	QB 8	L.Jackson	SS	29	E.Thomas III
RB 22 D.Henry	CB 2	25 A.Jackson	RB 21	M.Ingram II	FS	39	B.Carr

TITANS INDIVIDUAL STATISTICS

Duching

Rusning		Att		ras	Avg		Lg	טו
D.Henry		30		195	6.5		66	0
R.Tannehill		6		13	2.2		9	1
A.Brown		1		9	9.0		9	0
Total		37		217	5.9		66	1
Passing	Att	Cm	р	Yds	TD	Lg	IN	Rt
R.Tannehill	14		7	88	2	45	01	09.5
D.Henry	1		1	3	1	3	01	18.8
Total	15		8	91	3	45	01	11.4
Receiving		No	,	Yds	Avg		Lg	TD
J.Smith		2		12	6.0		12	1
D.Henry		2		7	3.5		8	0
K.Raymond		1		45	45.0		45	1
M.Pruitt		1		15	15.0		15	0
A.Brown		1		9	9.0		9	0
C.Davis		1		3	3.0		3	1
Total		8		91	11.4		45	3
Interceptions		No	,	Yds	Avg		Lg	TD
K.Byard		1		31	31.0		31	0
K.Vaccaro		1		3	3.0		3	0
Total		2		34	17.0		31	0

Leading Tacklers (Coaching Totals)

L. Ryan 13-11-2; K. Byard 11-8-3; R. Evans 9-8-1

Sacks: J. Casey 2; K. Correa 1; H. Landry 1 FF: J. Casey 1 FR: J. Simmons 1

RAVENS INDIVIDUAL STATISTICS

Rushing	Att	Yds	Avg	Lg	TD
L.Jackson	20	143	7.2	30	0
M.Ingram II	6	22	3.7	7	0
G.Edwards	3	20	6.7	19	0
Total	29	185	6.4	30	0
Passing	Att Cmp	Yds	TD	Lg IN	Rt

Passing	Att	Cmp	Yds	TD	Lg	IN	Rt
L.Jackson	59	31	365	1	38	2	63.2
Total	59	31	365	1	38	2	63.2

Receiving	NO	ras	Avg	Lg	טו
M.Brown	7	126	18.0	38	0
W.Snead IV	6	56	9.3	26	0
H.Hurst	4	53	13.3	18	1
M.Andrews	4	39	9.8	16	0
J.Hill	4	26	6.5	14	0
M.Boykin	3	26	8.7	13	0
S.Roberts	2	30	15.0	26	0
M.Ingram II	1	9	9.0	9	0
Total	31	365	11.8	38	1

None

Leading Tacklers (Press Box Totals)

E. Thomas III 7-6-1; B. Williams 6-6-0; P. Onwuasor 5-4-1

Interceptions No Yds Avg Lg TD

Sacks: E. Thomas III 1 FF: None FR: None

PLAYOFF GAME SUMMARIES



AFC Championship: Titans 24, Chiefs 35 Sunday, Jan. 19, 2020 • 2:05 p.m. CT • Arrowhead Stadium



GAME RECAP

The Titans traveled to Kansas City to face the Chiefs for the AFC Championship Game and lost by a score of 35-24.

In the first quarter, Tennessee put together consecutive scoring drives to take a 10-0 lead. First, QB Ryan Tannehill led the offense on an eight-play, 58-yard possession with WR A.J. Brown contributing a 37-yard catch. K Greg Joseph converted a 30-yard field goal attempt as Tennessee went up, 3-0. After forcing Kansas City to punt on the Chiefs' opening possession, Tennessee added another 58-yard scoring drive with help from a 22-yard reception from TE Jonnu Smith. At the Kansas City four-yard line, RB Derrick Henry took the direct snap and ran into the end zone for a four-yard score and a 10-0 Titans lead.

Kansas City got on the board in the first quarter. Chiefs QB **Patrick Mahomes** led his team on a 10-play, 74-yard scoring drive that culminated in an eight-yard touchdown pass to Chiefs WR **Tyreek Hill** as Kansas City cut the lead, 10-7. On the following possession, the Titans put together a scoring drive that consumed more than nine minutes, the longest scoring drive for the club since the 2000 postseason. WRs **Corey Davis, Adam Humphries** and Brown all contributed first down catches, and Henry accounted for 37 yards on the ground, before Tannehill tossed a one-yard touchdown to extra tackle **Dennis Kelly**. The Titans extended the lead, 17-7.

The Chiefs added two touchdowns in the second quarter to take the lead. First, Mahomes connected with Hill for a 20-yard score to make it 17-14. Then, Mahomes scrambled into the end zone on a 27-yard run down the left sideline as Kansas City took a 21-17 lead into the half.

In the fourth quarter, Kansas City added a pair of touchdowns on back-to-back possessions. Chiefs RB **Damien Williams** capped a 13-play scoring drive with a four-yard touchdown run to put Kansas City ahead, 28-17. Next, Mahomes constructed an eight-play scoring drive that culminated in a 60-yard touchdown pass to Chiefs WR **Sammy Watkins**. Kansas City extended the lead, 35-17.

On the following Tennessee possession, the Titans put together an 80-play scoring drive including a fourth-down fake punt that saw P **Brett Kern** toss a 28-yard pass to DB **Amani Hooker**. Davis contributed a 22-yard reception, as Tannehill then connected with TE **Anthony Firkser** for a 22-yard touchdown. Tennessee cut the lead to 35-24, but ultimately could not mount a comeback and fell to the Chiefs.

SCORING						
	1	2	3	4	Final	
Tennessee	10	7	0	7	24	
Kansas City	7	14	0	14	35	

ILAM	SCORING PLAY	IIME
Titans	G.Joseph 30 yd. Field Goal	1-11:29
Titans	D.Henry 4 yd. run (G.Joseph kick)	1-5:52
Chiefs	T.Hill 8 yd. pass from P.Mahomes (H.Butker kick)	1-0:46
Titans	D.Kelly 1 yd. pass from R.Tannehill (G.Joseph kick)	2-6:39
Chiefs	T.Hill 20 yd. pass from P.Mahomes (H.Butker kick)	2-4:03
Chiefs	P.Mahomes 27 yd. run (H.Butker kick)	2-0:11
Chiefs	Dam.Williams 3 yd. run (H.Butker kick)	4-14:50
Chiefs	S.Watkins 60 yd. pass from P.Mahomes (H.Butker kick)	4-7:33
Titans	A.Firkser 22 yd. pass from R.Tannehill (G.Joseph kick)	4-4:18

Missed FGs: None Attendance: 73,656 Time of Game: 3:04

Weather: Sunny, 17° F, wind NW 10 mph

Referee: Tony Corrente



TEAM STATISTICS

	Titans	Chiefs
TOTAL FIRST DOWNS	20	27
THIRD DOWN EFFICIENCY	3-10-30%	6-10-60%
FOURTH DOWN EFFICIENCY	2-3-67%	1-1-100%
TOTAL NET YARDS	295	404
Plays - Avg.	58-5.1	64-6.3
NET YARDS RUSHING	85	112
Rushes - Avg.	23-3.7	27-4.1
NET YARDS PASSING	210	292
Sacks - Yards Lost	3-27	2-2
PASS ATT-COMP-INT	32-22-0	35-23-0
PUNTS - Avg.	3-46.3	3-40.7
Net Punting Average	44.0	31.0
PUNT RETURNS - Yards	1-9	2-7
KICKOFF RETURNS - Yards	4-61	5-105
INTERCEPTIONS - Yards	0-0	0-0
PENALTIES Number and Yards	8-85	9-61
FUMBLES - Lost	0-0	1-0
TOUCHDOWNS	3	5
EXTRA POINTS Made-Attempts	3-3	5-5
RED ZONE EFFICIENCY	2-3-67%	2-3-67%
GOAL TO GO EFFICIENCY	2-2-100%	2-2-100%
SAFETIES	0	0
GIVEAWAYS	0	0
TAKEAWAYS	0	0
TIME OF POSSESSION	30:10	29:50

TITANS	STARTERS				<u>C</u>	HIE	EFS:	STARTERS			
OFFENS	SE .	DEFE	NSE		C)FF	ENS	E	DEFE	NSE	
WR 84	C.Davis	NT	90	D.Jones	V	۷R	10	T.Hill	LDE	55	F.Clark
TE 81	J.Smith	DT	99	J.Casey	Ľ	Τ	72	E.Fisher	LDT	64	M.Pennel
LT 77	T.Lewan	OLB	44	K.Correa	L	G	61	S.Wisniewski	RDT	91	D.Nnadi
LG 76	R.Saffold	ILB	54	R.Evans	C	;	62	A.Reiter	RDE	92	T.Kpassagnon
C 60	B.Jones	ILB	55	J.Brown	R	lG	76	L.Duvernay-Tardi	fLB	53	A.Hitchens
RG 64	N.Davis	OLB	58	H.Landry	R	T	71	M.Schwartz	LB	54	D.Wilson
RT 78	J.Conklin	CB	26	L.Ryan	Т	Ε	87	T.Kelce	RCB	35	C.Ward
WR 11	A.Brown	SS	24	K.Vaccaro	V	۷R	14	S.Watkins	LCB	21	B.Breeland
WR 19	T.Sharpe	FS	31	K.Byard	C	lΒ	15	P.Mahomes	CB	29	K.Fuller
QB 17	R.Tannehill	CB	25	A.Jackson	R	B	26	Dam.Williams	FS	49	D.Sorensen
RB 22	D.Henry	CB	35	T.Brock	V	۷R	11	D.Robinson	SS	32	T.Mathieu

TITANS INDIVIDUAL STATISTICS

TITANIO OTA DTEDO

Rushing		Att	Yds	Avg		Lg	TD
D.Henry		19	69	3.6		13	1
R.Tannehill		3	11	3.7		6	0
M.Mariota		1	5	5.0		5	0
Total		23	85	3.7		13	1
Passing	Att	Cmp	Yds	TD	Lg	IN	Rt
R.Tannehill	31	21	209	2	37	01	08.1
B.Kern	1	1	28	0	28	01	118.8
Total	32	22	237	2	37	01	11.1
Receiving		No	Yds	Avg		Lg	TD
C.Davis		5	65	13.0		22	0
A.Humphries		4	25	6.3		9	0
A.Brown		3	51	17.0		37	0
J.Smith		3	38	12.7		22	0
D.Henry		2	-8	-4.0		-2	0
A.Hooker		1	28	28.0		28	0
A.Firkser		1	22	22.0		22	1
M.Pruitt		1	9	9.0		9	0
D.Lewis		1	6	6.0		6	0
D.Kelly		1	1	1.0		1	1
Total		22	237	10.8		37	2
Interceptions		No	Yds	Avg		Lg	TD

Leading Tacklers (Coaching Totals)

None

K. Correa 10-6-4; L. Ryan 6-6-0; J. Brown 5-5-0

Sacks: K. Correa 1; D. Jones 0.5; J. Casey 0.5 FF: None FR: None

CHIEFS INDIVIDUAL STATISTICS

P.IVIanomes		8	53	6.6		27	1
Dam.Williams		17	45	2.6		8	1
T.Hill		1	7	7.0		7	0
D.Thompson		1	7	7.0		7	0
Total		27	112	4.1		27	2
Passing	Att	Cmp	Yds	TD	Lg	IN	Rt
P.Mahomes	35	23	294	3	60	01	20.4
Total	35	23	294	3	60	01	20.4
Receiving		No	Yds	Avg		Lg	TD
Receiving S.Watkins		No 7	Yds 114	Avg 16.3		Lg	TD
S.Watkins		7	114	16.3		60	1
S.Watkins T.Hill		7 5	114 67	16.3 13.4		60 26	1 2
S.Watkins T.Hill Dam.Williams		7 5 5	114 67 44	16.3 13.4 8.8		60 26 17	1 2 0
S.Watkins T.Hill Dam.Williams T.Kelce		7 5 5 3	114 67 44 30	16.3 13.4 8.8 10.0		60 26 17 18	1 2 0 0
S.Watkins T.Hill Dam.Williams T.Kelce D.Robinson		7 5 5 3 2	114 67 44 30 31	16.3 13.4 8.8 10.0 15.5		60 26 17 18 24	1 2 0 0

Leading Tacklers (Press Box Totals)

T. Mathieu 9-6-3; D. Sorensen 8-6-2; D. Wilson 7-6-1

Interceptions No Yds Avg Lg TD

Sacks: T. Kpassagnon 2; F. Clark 1

FF: None FR: None

None

PLAYOFF GAME SUMMARIES



Wild Card Round: Titans 13, Ravens 20 Sunday, Jan. 10, 2021 • 12:00 p.m. CT • Nissan Stadium



In the AFC Wild Card Round, the Titans hosted the Baltimore Ravens and fell by a score of 20-13

Tennessee got on the board first and built a 10-0 lead in the opening quarter. The Titans first touchdown came on a 10-play scoring drive that saw WR A.J. Brown contribute three receptions for 52 yards, including a 10-yard touchdown pass from QB Ryan Tannehill, to put Tennessee ahead 7-0. On the ensuing Baltimore possession, Ravens QB Lamar Jackson threw an interception to CB Malcolm Butler. The Titans took possession at their own 28-yard line and capitalized on the turnover as K Stephen Gostkowski converted a 45-yard field goal to make it a 10-0 game.

In the second quarter, Baltimore got into the red zone, but Jackson was sacked on third down by OLB Brooks Reed. The Ravens were forced to settle for a 33-yard field goal to make it a 10-3 contest. Later in the second quarter, facing a third-and-nine at the Tennessee 48-yard line, Jackson broke free for a 48-yard rushing touchdown to even the score 10-10.

Baltimore began the second half with possession of the ball and tacked on a touchdown on a 77-yard scoring drive. Jackson accounted for 34 yards on four carries to move the chains before Ravens RB J.K. Dobbins scored on a four-yard rush. Baltimore pulled ahead, 17-10.

In the fourth quarter, Tennessee inched within four points with a 25-yard field goal that made it 17-13, Baltimore. However, the Ravens added a field goal in the fourth quarter as well as Ravens K Justin Tucker converted a 51-yard attempt to make it 20-13. As Tennessee took possession down by seven with just over four minutes remaining, the Titans began driving. Tannehill was intercepted by Ravens CB Marcus Peters. The Titans ran out of time to mount a comeback and fell to the Ravens at home.

SCORING						
	1	2	3	4	Final	
Baltimore	0	10	7	3	20	
Tennessee	10	0	0	3	13	

TEAM	SCORING PLAY	TIME
Titans	A.Brown 10 yd. pass from R.Tannehill (S.Gostko	owski kick)1-5:39
Titans	S.Gostkowski 45 yd. Field Goal	1-1:38
Ravens	J.Tucker 33 yd. Field Goal	2-9:59
Ravens	L.Jackson 48 yd. run (J.Tucker kick)	2-2:32
Ravens	J.Dobbins 4 yd. run (J.Tucker kick)	3-9:01
Titans	S.Gostkowski 25 yd. Field Goal	4-14:56
Ravens	J.Tucker 51 yd. Field Goal	4-4:19

Missed FGs: J. Tucker 52WR

Attendance: 14,029 Time of Game: 2:45

Weather: 33°, Cloudy, wind NE 1 mph

Referee: Jerome Boger



TEAM STATISTICS

	Ravens	Titans
TOTAL FIRST DOWNS	22	12
THIRD DOWN EFFICIENCY	7-13-54%	4-12-33%
FOURTH DOWN EFFICIENCY	0-0-0%	1-1-100%
TOTAL NET YARDS	401	209
Plays - Avg.	64-6.3	49-4.3
NET YARDS RUSHING	236	51
Rushes - Avg.	35-6.7	22-2.3
NET YARDS PASSING	165	158
Sacks - Yards Lost	5-14	1-7
PASS ATT-COMP-INT	24-17-1	26-18-1
PUNTS - Avg.	2-50.5	5-45.6
Net Punting Average	46.5	45.6
PUNT RETURNS - Yards	0-0	2-8
KICKOFF RETURNS - Yards	1-20	2-46
INTERCEPTIONS - Yards	1-13	1-0
PENALTIES Number and Yards	5-60	2-10
FUMBLES - Lost	0-0	0-0
TOUCHDOWNS	2	1
EXTRA POINTS Made-Attempts	2-2	1-1
FIELD GOALS Made-Attempts	2-3	2-2
RED ZONE EFFICIENCY	1-3-33%	1-2-50%
GOAL TO GO EFFICIENCY	1-1-100%	1-2-50%
SAFETIES	0	0
GIVEAWAYS	1	1
TAKEAWAYS	1	1
TIME OF POSSESSION	33:38	26:22

RAV	'ENS	STARTERS		TITANS STARTERS							
OFFENSE		Ε	DEFENSE		OFF	OFFENSE			DEFENSE		
WR	80	M.Boykin	DT	93	C.Campbell	TE	87	G.Swaim	NT	92	M.Dickerson
LT	78	O.Brown	NT	98	B.Williams	TE	81	J.Smith	DT	90	D.Jones
LG	77	B.Bozeman	DE	95	D.Wolfe	LT	72	D.Quessenberr	yDT	98	J.Simmons
С	65	P.Mekari	OLB	90	P.McPhee	LG	76	R.Saffold III	OLB	49	N.Dzubnar
RG	72	B.Powers	ILB	40	M.Harrison	С	60	B.Jones	ILB	54	R.Evans
RT	74	T.Phillips	WLB	58	L.Fort	RG	64	N.Davis	ILB	51	D.Long Jr.
TE	89	M.Andrews	SAM	99	M.Judon	RT	71	D.Kelly	OLB	58	H.Landry III
TE	85	E.Tomlinson	LCB	24	M.Peters	WR	11	A.Brown	CB	25	A.Jackson
QB	8	L.Jackson	FS	32	D.Elliott	QB	17	R.Tannehill	SS	24	K.Vaccaro
FB	42	P.Ricard	SS	36	C.Clark	FB	41	K.Blasingame	eFS	31	K.Byard
RB	27	J.Dobbins	RCB	44	M.Humphrey	RB	22	D.Henry	СВ	21	M.Butler

RAVENS INDIVIDUAL STATISTICS									
D		A 44	V-I-				TD		
Rushing		Att	Yds	Avg		Lg	<u>TD</u>		
L.Jackson		16	136	8.5		48	1		
J.Dobbins		9	43	4.8		12	1		
G.Edwards		8	38	4.8		8	0		
M.Brown		2	19	9.5		15	0		
Total		35	236	6.7		48	2		
Passing	Att	Cmp	Yds	TD	Lg	IN	Rt		
L.Jackson	24	17	179	0	28	1	74.8		
Total	24	17	179	0	28	1	74.8		
Dessiring		No	Yds	A		۱	TD		
Receiving M Brown		7	109	Avg 15.6		Lg 28			
							0		
M.Andrews		4	41	10.3		17	0		
P.Ricard		3	26	8.7		11	0		
W.Snead		2	9	4.5		5	0		
J.Dobbins		1	-6	-6.0		-6	0		
Total		17	179	10.5		28	0		
Interceptions		No	Yds	Avg		Lg	TD		
M.Peters		1	13	13.0		13	0		
Total		1	13	13.0		13	0		
Leading Tacklers (Press Box Totals) P. McPhee 6-5-1; D. Wolfe 6-4-2; M. Humphrey 5-4-1									

Sacks: D.Wolfe 1 FF: None FR: None

Rushing		Att	Yds	Avg		Lg	TD
D.Henry		18	40	2.2		8	0
R.Tannehill		2	6	3.0		4	0
J.McNichols		1	4	4.0		4	0
D.Evans		1	1	1.0		1	0
Total		22	51	2.3		8	0
Passing	Att	Cmp	Yds	TD	Lg	IN	Rt
R.Tannehill	26	18	165	1	35	1	83.0
Total	26	18	165	1	35	1	83.0
Receiving		No	Yds	Avg		Lg	TD
A.Brown		6	83	13.8		28	1

Receiving	INO	i us	Avy	Ly	יוו
A.Brown	6	83	13.8	28	1
D.Henry	3	11	3.7	7	0
A.Firkser	2	44	22.0	35	0
N.Westbrook-Ikhi	ne 2	17	8.5	12	0
J.Smith	2	9	4.5	5	0
C.Batson	1	6	6.0	6	0
G.Swaim	1	5	5.0	5	0
R.Tannehill	1	-10	-10.0	-10	0
Total	18	165	9.2	35	1
Interceptions	No	Yds	Avg	Lg	TD

Interceptions	No	Yds	Avg	Lg	TD
M.Butler	1	0	0.0	0	0
Total	1	0	0.0	0	0

Leading Tacklers (Press Box Totals) H. Landry III 10-8-2; K. Vaccaro 9-6-3; R. Evans

Sacks: H. Landry III 2; D. Jones 1; B. Reed 1; M. Dickerson 1 FF: None FR: None

PLAYOFF GAME SUMMARIES



Divisional Round: Titans 16, Bengals 19 Saturday, Jan. 22, 2022 • 3:30 p.m. CT • Nissan Stadium

SCORING



In the Divisional Round of the 2021 playoffs, the Titans hosted the Cincinnati Bengals and lost by a score of 19-16. Despite the Titans defense tallying a NFL postseason record nine sacks, and limiting the Bengals offense to 64 rushing yards on 18 attempts, Cincinnati's game-winning field goal as time expired proved to be the difference as Tennessee was handed a home playoff loss.

On the first play of the contest, QB Ryan Tannehill's pass was intercepted by Bengals S Jessie Bates III to give Cincinnati possession at the Tennessee 42-yard line. Tennessee's defense was able to hold the Bengals to a field goal, as a 38-yard kick gave Cincinnati an early 3-0 lead. Later in the first quarter, the Bengals doubled their lead with a six play, 61-yard scoring drive that featured a 57-yard pass from Bengals QB Joe Burrow to Bengals WR Ja'Marr Chase. Cincinnati was again forced to settle for a field goal as Bengals K Evan McPherson tacked on a 45-yarder, 6-0.

Tennessee tied the score in the second quarter with a nine play, 84-yard scoring possession. Tannehill connected with WR A.J. Brown for a 41-yard bomb on the first play of the drive, and WR Julio Jones contributed a 13-yard catch to give the Titans a first down in the red zone. Then, while in the Wildcat formation, RB Derrick Henry took the direct snap and ran in a three-yard touchdown. However, Cincinnati was penalized for having 12 men on the field for the extra point, and the Titans elected to enforce the opportunity to go for a two-point conversion. Henry's carry was short of the goal line, 6-6.

On the ensuing Bengals possession, facing a third-and-14 at the Tennessee 24-yard line, Burrow was sacked by DT Jeffery Simmons for a loss of 12. Cincinnati was forced to kick a 54-yard field goal to make it 9-6 heading into halftime.

Cincinnati pulled ahead in the third quarter on the Bengals' lone touchdown score of the day. Burrow connected with Bengals WR Tee Higgins for a 12-yard pass, and Bengals RB Joe Mixon accounted for 41 total yards, including a 16-yard rushing touchdown that made it 16-6. Cincinnati.

Later in the third quarter, Tennessee constructed two scoring drives on consecutive possessions to tie the score. First, with help from a 40-yard pass from Tannehill to Brown, K Randy Bullock was able to convert a 34-yard field goal to make it 16-9,

Bengals. Next, as Cincinnati took the field, S Amani Hooker intercepted Burrow on the first play of the drive to give Tennessee possession at the Bengals 27-yard line. Tannehill connected with Brown for a 33-yard touchdown, as the Titans tied the score

With under a minute remaining in regulation, as the Titans were driving, Tannehill's pass was intercepted by Bengals LB Logan Wilson at the Cincinnati 47-yard line. Burrow quickly moved the ball with a 19-yard pass to Chase. With four seconds remaining, McPherson successfully kicked a 52-yard field goal to seal a victory by a final score of 19-16.

Final

Cincinnat	i 6	3	7	3	19	
Tennesse	e 0	6	10	0	16	
TEAM	SCORING P	LAY				TIME
Bengals	E.McPhersor	1 38 yd. F	ield Goal			1-12:03
Bengals	E.McPhersor	1 45 yd. F	ield Goal			1-2:11
Titans	D.Henry 3 yd	l. run (run	failed)			2-6:07
Bengals	E.McPhersor	n 54 yd. F	ield Goal			2-1:35
Bengals	J.Mixon 16 y	d. run (E.I	McPhersor	n kick)		3-9:34
Titans	R.Bullock 34	yd. Field	Goal	,		3-1:36
Titans	A.Brown 33 y	/d. pass fr	rom R.Tan	nehill (R.	Bullock kick)	3-0:15
Bengals	E.McPhersor	n 52 yd. F	ield Goal	•	•	4-0:00
-		-				

Missed FGs: None Attendance: 69 242 Time of Game: 2:59

Weather: 34°, Sunny, Wind 0 mph

Referee: Clete Blakeman



TEAM STATISTICS

	Bengals	Titans
TOTAL FIRST DOWNS	17	16
THIRD DOWN EFFICIENCY	7-15-46.7%	1-8-12.5%
FOURTH DOWN EFFICIENCY	0-0-0.0%	0-1-0.0%
TOTAL NET YARDS	345	353
Plays - Avg.	64-5.4	52-6.8
NET YARDS RUSHING	65	140
Rushes - Avg.	18-3.6	27-5.2
NET YARDS PASSING	280	213
Sacks - Yards Lost	9-68	1-7
PASS ATT-COMP-INT	37-28-1	24-15-3
PUNTS - Avg.	5-40.6	4-41.5
Net Punting Average	39.6	41.5
PUNT RETURNS - Yards	0-0	3-5
KICKOFF RETURNS - Yards	3-82	1-26
INTERCEPTIONS - Yards	3-19	1-15
PENALTIES Number and Yards	6-46	2-15
FUMBLES Number and Lost	0-0	0-0
TOUCHDOWNS	1	2
EXTRA POINTS Made-Attempts	1-1	1-2
RED ZONE EFFICIENCY	1-2-50%	1-3-33%
GOAL TO GO EFFICIENCY	0-0-0%	1-2-50%
SAFETIES	0	0
GIVEAWAYS	1	3
TAKEAWAYS	3	1
TIME OF POSSESSION	33:25	26:35

BENGALS STARTERS				TITANS STARTERS						
OFFENSE		DEFE	NSE		OFFENSE		E	DEFE	NSE	
WR 85 1	Γ.Higgins	LDE	94	S.Hubbard	TE	83	R.Izzo	DT	98	J.Simmons
TE 87 (C.Uzomah	DT	68	J.Tupou	TE	87	G.Swaim	DT	90	N.Jones
LT 73 J	J.Williams	NT	98	D.Reader	LT	77	T.Lewan	DL	96	D.Autry
LG 67 (Q.Spain	DT	92	B.Hill	LG	76	R.Saffold	OLB	58	H.Landry
C 66 7	Γ.Hopkins	RDE	91	T.Hendrickson	С	60	B.Jones	LB	51	D.Long
RG 77 F	H.Adeniji	LB	55	L.Wilson	RG	64	N.Davis	LB	41	Z.Cunningham
RT 75 I	.Prince	LB	57	G.Pratt	RT	72	D.Quessenberry	CB	26	K.Fulton
WR 83 1	Γ.Boyd	CB	20	E.Apple	WR	11	A.Brown	CB	24	E.Molden
WR 1	J.Chase	CB	22	C.Awuzie	WR	2	J.Jones	CB	20	J.Jenkins
QB 9 J	J.Burrow	S	24	V.Bell	QB	17	R.Tannehill	S	31	K.Byard
HB 28 J	J.Mixon	S	30	J.Bates III	RB	22	D.Henry	S	37	A.Hooker

0

0

BENGALS INDIVIDUAL STATISTICS								
Rushing	Att	Yds	Avg	Lg	TD			
J.Mixon	14	54	3.9	16	1			
J.Burrow	2	5	2.5	7	0			
C.Evans	1	4	4.0	4	0			

2.0

Passing	Att	Cmp	Yds	TD	Lg	IN	Rt
J.Burrow	37	28	348	0	57	1	93.1
Total	37	28	3/18	0	57	1	03 1

Receiving	No	Yds	Avg	Lg	TD
T.Higgins	7	96	13.7	22	0
C.Uzomah	7	71	10.1	32	0
J.Mixon	6	51	8.5	21	0
J.Chase	5	109	21.8	57	0
T.Boyd	2	17	8.5	10	0
S.Perine	1	4	4.0	4	0
Total	28	348	12.4	57	0
Interceptions	No	Yds	Avg	Lg	<u>TD</u>
M.Hilton	1	19	19.0	19	0

Interceptions	No	Yds	Avg	Lg	Т
M.Hilton	1	19	19.0	19	
J.Bates III	1	0	0.0	0	
L.Wilson	1	0	0.0	0	
Total	3	19	6.3	19	

Leading Tacklers (Press Box Totals)

L. Wilson 8-6-2; V. Bell 6-5-1; D. Reader 6-5-1

Sacks: V. Bell 1 FF: None FR: None

J.Chase

Total

TITANS INDIVIDUAL STATISTICS

Rushing	Att	Yds	Avg	Lg	TD
D.Foreman	4	66	16.5	45	0
D.Henry	20	62	3.1	9	1
R.Tannehill	3	12	4.0	8	0
Total	27	140	5.2	45	1

Passing Att Cmp Yds TD Lg IN R.Tannehill 15 220 41 3 66.7 15 220 1 41 3 66.7

Receiving	INO	rus	Avg	Lg	טו
J.Jones	6	62	10.3	16	0
A.Brown	5	142	28.4	41	1
D.Hilliard	3	13	4.3	5	0
C.Rogers	1	3	3.0	3	0
Total	15	220	14.7	41	1

Interceptions	No	Yds	Avg	Lg	TD
A.Hooker	1	15	15.0	15	0
Total	1	15	15.0	15	0

Leading Tacklers (Press Box Totals)

Z. Cunningham 10-8-2; J. Simmons 8-7-1; D. Long

Sacks: J. Simmons 3; D. Autry 1.5; H. Landry 1.5; B. Dupree 1; D. Long 1; N. Jones 0.5; K. Peko 0.5 FF: None FR: None



2022 SEASON SCHEDULE

AUG. 11 PS 1-AT

6:30 PM

AUG. 20 PS 2-VS

6 PM AUG. 27 PS 3-VS

6 PM

SEPT. 11 WEEK 1-VS

3:25 PM

SEPT. 19 WEEK 2-AT

> 6:15 PM MNF

SEPT. 25 WEEK 3-VS

12 PM

OCT. 2 WEEK 4-AT

12 PM

OCT. 9 WEEK 5-AT

12 PM

WEEK 6 D

OCT. 23 WEEK 7-VS

OCT. 30 WEEK 8-AT 3:05 PM

NOV. 6 WEEK 9-AT

> 7:20 PM SNF

NOV. 13 WEEK 10-VS

12 PM

NOV. 17 WEEK 11-AT

12 PM

7:15 PM TNF

NOV. 27 WEEK 12-VS

12 PM

DEC. 4 WEEK 13-AT

12 PM

DEC. 11 WEEK 14-VS

12 PM

DEC. 18 WEEK 15-AT

3:25 PM

DEC. 24 WEEK 16-VS

12 PM

DEC. 29 WEEK 17-VS

> 7:15 PM TNF

JAN. 7/8 WEEK 18-AT

HOME | AWAY ALL TIMES LISTED ARE **CENTRAL TIME ZONE (CT)**