ASCENSION SAINT THOMAS SPORTS PARK | 460 Great Circle Road | Nashville, TN 37228 | 615-565-4100 | TennesseeTitans.com | @Titans

ROBBIE BOHREN Vice President of Football Communications | DWIGHT SPRADLIN Director of Football Communications | JARED PUFFER Associate Director of Football Communications | KAYLEE CONNORS Coordinator of Football Communications

FOR IMMEDIATE RELEASE NOVEMBER 6, 2023



TITANS TRAVEL TO TAMPA BAY TO FACE BUCCANEERS



Tennessee Titans (3-5) at Tampa Bay Buccaneers (3-5)

Sunday, Nov. 12, 2023 • Noon CST/1 p.m. EST • Raymond James Stadium • Tampa, Fla. • TV: CBS

NASHVILLE — The Tennessee Titans (3-5) play their second of three consecutive road games this week, traveling to Tampa Bay to face the Buccaneers (3-5). Kickoff at Raymond James Stadium (capacity 65,844) is scheduled for noon CST/1 p.m. EST on Sunday, Nov. 12.

The Titans and Buccaneers have met on only 12 prior occasions, and 10 of those were won by the Titans, including the past three encounters. Sunday will mark only the fourth game between the clubs at Raymond James Stadium, which opened in 1998. The Titans are 2-1 at the Buccaneers' current home.

THE BROADCAST

The contest will be regionally televised on CBS, including Nashville affiliate WTVF NewsChannel 5, as well as on Paramount+ in the Nashville market. The broadcast team includes play-by-play announcer **Andrew Catalon**, analysts **Tiki Barber** and **Matt Ryan**, and reporter **AJ Ross**.

Fans in Nashville can stream live Titans games on mobile devices with NFL+, which offers access to local games and all primetime games on phones and tablets. Out of market, fans can watch every Sunday afternoon game with Sunday Ticket. More information on ways to watch NFL games Can be found here.

The Titans Radio Network and Nashville flagship 104.5 The Zone carry all Titans games across the Mid-South with the "Voice of the Titans" **Mike Keith**, analyst **Dave McGinnis**, sideline reporter **Ramon Foster** and gameday host **Rhett Bryan**. Streaming is available at the <u>Titans Mobile App</u> for listeners in the Nashville market and available everywhere for desktop users.

TITANS FACE ANOTHER ROAD TEST

The Titans were on the road at Pittsburgh last week to face the Steelers on Thursday Night Football. With quarterback **Ryan Tannehill** out for a second consecutive game due to an ankle injury, rookie quarterback **Will Levis** recorded his second NFL start. Levis and the Titans took a three-point lead into the fourth quarter, but the Steelers scored the go-ahead touchdown with less than five minutes remaining in regulation and fended off a last-minute drive by the Titans to win 20-16.

Levis, the 33rd overall selection in the 2023 NFL Draft, completed 22 of 39 passes for 262 yards with one interception. He had seven completions of 20-plus yards, the most for the Titans in a game since Tannehill had seven in the 2022 season opener against the New York Giants. Through two NFL games, Levis is 41-of-68 passing for 500 yards with four touchdowns, one interception and a 96.4 passer rating.

The Titans will have extra time following the Thursday night game to rest and prepare for the Buccaneers. Since **Mike Vrabel** became the head coach of the Titans in 2018, the Titans are 10-1 with nine or more rest days between games. The record includes a 4-1 mark on Sundays following a Thursday game the previous week.

Following their Tampa trip, the Titans will travel back to the Sunshine State to play the division-rival Jaguars on Nov. 19. That will conclude a seven-week stretch in which they play a total of one game at Nissan Stadium. Other than the home game—a win against Atlanta on Oct. 29—the stretch includes four road contests, one game in London and a bye. Five of their final seven games will be at home, starting with a post-Thanksgiving clash with the Carolina Panthers on Nov. 26.

THE BUCCANEERS

The Buccaneers won three of their first four games of 2023 before dropping their last four contests. Last week they were at Houston, where the teams combined for 31 points in the fourth quarter alone. After the Buccaneers took a late lead, the Texans responded with a touchdown with six seconds on the clock to win by a final score of 39-37.

Todd Bowles is in his second campaign as Tampa Bay's head coach following three seasons as the team's defensive coordinator. He led the Buccaneers to an NFC South title in 2022. Through eight games in 2023, the 3-5 Buccaneers are in third place in the division behind the 5-4 New Orleans Saints and the 4-5 Atlanta Falcons.

Following the offseason retirement of quarterback **Tom Brady**, the Buccaneers signed veteran signal caller **Baker Mayfield** as an unrestricted free agent. The former No. 1 overall draft choice with the Cleveland Browns has started every game this season, passing for 1,865 yards and 12 touchdowns with four interceptions.

2023 TITANS SCHEDULE

REGULAR SEASON

			Result/	
Day	Date	Opponent	Kickoff	Score/TV
Sun	9/10	at New Orleans	L	15-16
Sun	9/17	L.A. CHARGERS	W (OT)	27-24
Sun	9/24	at Cleveland	L	3-27
Sun	10/1	CINCINNATI	W	27-3
Sun	10/8	at Indianapolis	L	16-23
Sun	10/15	BALTIMORE (London)	L	16-24
Sun	10/22	BYE		
Sun	10/29	ATLANTA	W	28-23
Thu	11/2	at Pittsburgh	L	16-20
Sun	11/12	at Tampa Bay	Noon	CBS
Sun	11/19	at Jacksonville	Noon*	CBS
Sun	11/26	CAROLINA	Noon*	FOX
Sun	12/3	INDIANAPOLIS	Noon*	CBS
Mon	12/11	at Miami	7:15 p.m.*	ESPN
Sun	12/17	HOUSTON	Noon*	CBS
Sun	12/24	SEATTLE	Noon*	CBS
Sun	12/31	at Houston	Noon*	FOX
Sat/Sun	1/6-7	JACKSONVILLE	TBD	TBD

All kickoff times Central

AFC SOUTH STANDINGS

TEAM	W	L	T	PCT	CONF	DIV	
Jacksonville Jaguars	6	2	0	.750	4-2-0	2-1-0	
Houston Texans	4	4	0	.500	2-2-0	1-1-0	
Indianapolis Colts	4	5	0	.444	3-3-0	2-2-0	
Tennessee Titans	3	5	0	.375	2-4-0	0-1-0	

<u>LAST WEEK:</u> TEN 16 at PIT 20, TB 37 at HOU 39, IND 27 at CAR 13, JAX (bye)

THIS WEEK (CT): IND vs. NE (Sun 8:30, Frankfurt), HOU at CIN (Sun 12:00), SF at JAX (Sun 12:00), TEN at TB (Sun 12:00) NEXT WEEK (CT): ARI at HOU (Sun 12:00), TEN at JAX (Sun 12:00), IND (bye)

^{*} Time, TV subject to change

 Date of Game
 Sunday, Nov. 12, 2023

 Kickoff Time
 Noon CST/1 p.m. EST

 Venue
 Raymond James Stadium

Surface Natural grass Capacity 65,844

Visiting Team.....Tennessee Titans (3-5)

GAME INFORMATION

Tennessee Oilers)

Ownership Amy Adams Strunk (Controlling Owner/

Co-Chairman, Board of Directors); Kenneth S. Adams, IV (Board of Directors Co-Chair); Barclay Adams;

Susan Lewis

President/CEO Burke Nihill

Head CoachMike Vrabel (since 2018)General ManagerRan Carthon (since 2023)

Asst. HC/Special Teams Coord... Craig Aukerman

Defensive Coordinator Shane Bowen

Offensive Coordinator Tim Kelly

2023 NFL Offensive Rank 23 (Total), 12 (Rush), 26 (Pass) **2023 NFL Defensive Rank** 20 (Total), 19 (Rush), 16 (Pass)

Home TeamTampa Bay Buccaneers (3-5)

Website..... www.buccaneers.com

Franchise since 1976

Ownership Bryan Glazer, Joel Glazer, Edward

Glazer, Darcie Glazer Kassewitz, Avram

Glazer, Kevin Glazer

General Manager Jason Licht

Head Coach Todd Bowles (since 2022)

Special Teams Coordinator . . . Keith Armstrong **Offensive Coordinator** Dave Canales

2023 NFL Offensive Rank 21 (Total), 30 (Rush), 15 (Pass) **2023 NFL Defensive Rank** 29 (Total), 8 (Rush), 31 (Pass)

Referee.....Alan Eck

Television.....CBS

In Nashville WTVF NewsChannel 5, Paramount+

* Live local and primetime games only. Subscription required.

Play-by-PlayAndrew CatalonAnalystTiki BarberAnalystMatt RyanReporterAJ Ross

Radio Titans Radio Network

Flagship WGFX 104.5 FM-The Zone

only), <u>TennesseeTitans.com</u> (desktop)

Satellite Radio Sirius 121, XM 386, SXM 386,

siriusxm.us/TitansSXM, Internet 830

Play-by-PlayMike KeithAnalystDave McGinnisGameday HostRhett BryanReporterRamon Foster



Page 2

SERIES AT A GLANCE

- Overall series (regular & postseason): Titans lead 10-2
- Regular season series: Titans lead 10-2
- Postseason series: None
- Total points: Titans 300, Buccaneers 201
- Current streak: Three wins by Titans
- > Titans at home vs. Buccaneers: 8-0
- Titans on road vs. Buccaneers: 2-2
- Longest winning streak by Titans: 5 (1989–2003)
- Longest losing streak by Titans: 1 (1983, 2007)
- > Titans vs. Buccaneers at Nissan Stadium: 4-0
- Last time at Nissan Stadium: Buccaneers 23 at TITANS 27 (10-27-19)
- Titans vs. Buccaneers at Raymond James Stadium: 2-1
- Last time at Raymond James Stadium: TITANS 42 at Bucs 14 (9-13-15)
- First time: Buccaneers 0 at OILERS 20 (9-12-76)
- Mike Vrabel's record vs. Buccaneers: 1-0
- Todd Bowles' record vs. Titans: 1-1 (1-1 with New York Jets)
- Mike Vrabel's record vs. Todd Bowles: 1-0 (1-0 vs. New York Jets)

A TITANS VICTORY WOULD ...

- Improve the Titans' all-time record against the Buccaneers to 11-2
- Give the Titans four consecutive wins over the Buccaneers.
- Improve Mike Vrabel's career record to 54-43 as a head coach, including regular season and playoffs.
- Improve QB Ryan Tannehill's starting record in the regular season and playoffs to 83-72, including a 41-26 record with the Titans, or improve QB Will Levis' starting record to 2-1.

QUICK CLICKS

From Last Week's Game

Game Center

Gamebook (PDF)

Watch Highlights

Postgame Press Conference Video: Mike Vrabel

Jim Wyatt: Six Things That Stood Out

Game Photos

Titans Information

New Stadium Information

Titans 2023 Media Guide

Titans Tickets

Titans in the Community

Nissan Stadium Information

Titans Podcasts

SERIES HISTORY

In 12 all-time meetings between the Titans and Buccaneers, the Titans have won 10 of the games in the series, which dates back to Tampa Bay's expansion season of 1976. The Titans took five consecutive meetings from 1989 through 2003, and they have won the last three times they have played.

The Titans have hosted eight of the 12 meetings in the series. They have traveled to Tampa Bay for a regular season game on four occasions and only three times in Raymond James Stadium, which opened in 1998.

Most recently, the Titans hosted the Buccaneers in Week 8 of the 2019 campaign (Oct. 27) and fought for a 27-23 win. Quarterback **Ryan Tannehill**, who was making his second start in a Titans uniform, completed an eight-yard touchdown pass to rookie wide receiver **A.J. Brown** with less than seven minutes remaining in the fourth quarter for the game-winning score, and the Titans defense produced two takeaways and a turnover on downs to end the three subsequent Buccaneers possessions.

The last time the Titans visited Tampa Bay was the 2015 season opener (Sept. 13). The matchup featured the top two picks in the 2015 NFL Draft and the two most recent Heisman Trophy winners at the time, Buccaneers quarterback **Jameis Winston** (first overall) and the Titans' **Marcus Mariota**. Mariota passed for four touchdowns and a 158.3 passer rating, helping the Titans prevail 42-14.

The first game between the two franchises was a historic occasion. On Sept. 12, 1976, the Buccaneers, led by head coach **John McKay** and quarterback **Steve Spurrier**, played the inaugural game in team history against the Oilers at the Astrodome. The Oilers, coached by **Bum Phillips** and quarterbacked by **Dan Pastorini**, won the game by a final score of 20-0.

MOST RECENT MATCHUPS

2007 Week 6 • Oct. 14, 2007 • Titans 10 at BUCCANEERS 13

Kerry Collins passes for 125 yards after filling in for an injured Vince Young (quadriceps) in the third quarter, but the Buccaneers use a 43-yard, last-second field goal by Matt Bryant to win 13-10 ... LenDale White's two-yard touchdown run ties the game at 10-10 before Jeff Garcia's game-winning, 55-yard drive ... Earlier in the second half, Garcia connects with Joey Galloway for a 69-yard touchdown pass.

2011 Week 12 • Nov. 27, 2011 • Buccaneers 17 at TITANS 23

In rainy conditions, Matt Hasselbeck completes the go-ahead touchdown pass to Damian Williams on fourth-and-goal from the two-yard line with three minutes remaining ... Chris Johnson rushes for 190 yards on 23 carries ... Tommie Campbell scores the Titans' first touchdown on a reverse on a kickoff return ... The teams combine for nine turnovers—five by the Buccaneers and four by the Titans.





2015 Week 1 • Sept. 13, 2015 • TITANS 42 at Buccaneers 14

In his first NFL game, Marcus Mariota passes for four touchdowns and a 158.3 passer rating, outdueling Tampa Bay's Jameis Winston ... Coty Sensabaugh returns an interception 26 yards for a touchdown on Winston's first pass ... The Titans total four sacks and two interceptions ... Kendall Wright catches four passes for 101 yards, including a 52-yard touchdown ... Bishop Sankey scores a rushing and receiving touchdown.


2019 Week 8 • Oct. 27, 2019 • Buccaneers 23 at TITANS 27

The Titans defense totals three sacks and four takeaways ... Ryan Tannehill's third touchdown pass is a go-ahead eight-yard touchdown strike to rookie A.J. Brown in the fourth quarter, capping a 90-yard drive ... Mike Evans (11 receptions, two touchdowns) records 198 of Jameis Winston's 301 passing yards for the Buccaneers ... Winston is intercepted by cornerbacks Malcolm Butler and Logan Ryan, the latter of which seals the outcome in the final 30 seconds.

ALL-TIME SERIES RESULTS

TITANS vs. BUCCANEERS Titans lead 10-2

Date	Site	W/L	Score	
9-12-76	Hou	W	20-0	
10-19-80	Hou	W	20-14	
11-27-83	TB	L	24-33	
12-10-89	Hou	W	20-17	
10-29-95	Hou	W	19-7	
11-8-98	TB	W	31-22	
10-14-01	Tenn	W	31-28	(OT)
12-28-03	Tenn	W	33-13	
10-14-07	TB	L	10-13	
11-27-11	Tenn	W	23-17	
9-13-15	TB	W	42-14	
10-27-19	Tenn	W	27-23	



Click to access the 2023 Titans Media Guide

WHAT TO LOOK FOR THIS WEEK

LB AZEEZ AL-SHAAIR

Can lead the team in total tackles for the fifth consecutive game.

K NICK FOLK

- Enters the game with a streak of 27 consecutive field goals made.
- ➢ He has made 19 consecutive field goals as a member of the Titans, which is tied for the fifth-longest streak in franchise history. He needs two more field goals without a miss to break the franchise record of 20, first established by Al Del Greco (1998-99) and later matched three times by Rob Bironas (2007-08, 2010, 2011-12).
- Enters the game with a streak of 72 consecutive field goals made on attempts from less than 40 yards. Last week he broke Justin Tucker's NFL record of 70 consecutive field goals from less than 40 yards.
- With 372 career field goals (20th all-time), he needs one field goal to tie and two field goals to surpass Jan Stenerud (373) for 19th place in NFL history in career field goals.

RB DERRICK HENRY

- Can record his 40th total 100-yard rushing game, including regular season (37) and playoffs (three). He would tie Earl Campbell (40) for the most such games in franchise history. His 37th such regular-season game would surpass Eddie George (36) for the second-most in franchise history, behind only Campbell (39).
- With six career 200-yard rushing games, he needs one more to surpass Adrian Peterson (six) and O.J. Simpson (six) for the most such games all-time.
- Henry (82 career rushing touchdowns) needs one more rushing touchdown to surpass Corey Dillon (82) and place him in a tie with Jim Taylor (83) for the 17th highest total in NFL history. Two rushing touchdowns would give him sole possession of 17th place, and three rushing touchdowns would put him in a tie for 16th place with Marshawn Lynch.

- Can register his fourth consecutive game with 100 or more scrimmage yards and his 48th career game (regular season) with 100-plus scrimmage yards. In franchise history, only **Eddie George** (54) has more.
- > Needs 64 rushing yards to become the 38th player in NFL history with 9,000 career rushing yards (currently 8,936).

WR Deandre Hopkins

- Can extend his active streak to 154 consecutive games with a reception every game he has played since he entered the NFL. It is the longest active streak in the NFL. Hopkins' streak is the fourth-longest in NFL history to begin a career behind only Marvin Harrison (190 consecutive games), Keyshawn Johnson (167) and Marshall Faulk (158).
- Can register his 42nd career 100-yard receiving game and his third 100-yard game as a member of the Titans.
- Needs one touchdown reception (currently 74 in his career) to join 39 other players in NFL history to reach 75 career touchdown catches.
- Needs 138 receiving yards (currently 11,862) to become the 29th player in NFL history to reach 12,000 receiving yards.

QB WILL LEVIS

Can become the eighth rookie quarterback in franchise history to start at least three games. Among the same group, he can become the third player to win two of his first three starts, joining Jacky Lee (1960) and Brent Pease (1987 replacement games).

QB RYAN TANNEHILL

- Can record his 26th career 300-yard passing game.
- ➤ Needs a passer rating of at least 100.0 (minimum 20 attempts) to register his 27th such performance as a member of the Titans. That would place him in a tie with Steve McNair (27) for the second-highest total in franchise history behind only Warren Moon (29).

NOTABLE PERFORMANCES VS. THE BUCCANEERS

RB DERRICK HENRY

On 10/27/19 against Tampa Bay, Henry led the team with 75 rushing yards on 16 attempts.

WR Deandre Hopkins

On 9/27/15 against Tampa Bay, Hopkins had eight receptions for 101 yards and a touchdown in a win for the Houston Texans. It was his fifth career 100yard receiving game and his 11th career touchdown.

S TERRELL EDMUNDS

- On 9/24/18 at Tampa Bay, Edmunds recorded his first career interception when he picked off QB Ryan Fitzpatrick in the victory for the Pittsburgh Steelers.
- On 10/16/22 against Tampa Bay, Edmunds had a team-leading 10 tackles as a member of the Pittsburgh Steelers.

K NICK FOLK

On 9/8/13 against Tampa Bay, Folk went a perfect three-of-three on field goal attempts and one-for-one on extra point attempts. Hit the game-winning 48yard field goal as time expired in the 18-17 win for the New York Jets.

OLB HAROLD LANDRY III

On 10/27/19 against Tampa Bay, Landry recorded a sack, a forced fumble and a fumble recovery on the same play in the fourth quarter. It marked the first time in his career he notched a strip-sack and fumble recovery on the same play.

QB RYAN TANNEHILL

On 10/27/19 against Tampa Bay, Tannehill went 21 of 33 for 193 yards and three touchdowns for a 109.8 passer rating in his second start for the Titans. Led a game-winning drive marching the team down the field 90 yards that culminated with his game-winning eight-yard touchdown pass to A.J. Brown in the fourth quarter.

TITANS-BUCCANEERS: THE LAST MEETING

2019 Week 8: Titans 27, Buccaneers 23 Sunday, Oct. 27, 2019 • 12:00 p.m. CT • Nissan Stadium



GAME RECAP

In Week 8 of the 2019 season, the Titans hosted the Buccaneers and won by a score of 27-23. Tennessee recovered two fumbles, and recorded two interceptions to finish the contest plus-three in turnover margin.

Tampa Bay got on the board first on the team's opening drive. Buccaneers QB Jameis Winston led his team on an eight-play, 71-yard scoring drive that culminated in a 22-yard field goal and a 3-0 lead. On the next Tampa Bay possession, Winston fumbled the ball and it was recovered by DT Isaiah Mack to give Tennessee possession at the Tampa Bay 10-yard line. The Titans capitalized on the turnover, as QB Ryan Tannehill quickly connected with TE Jonnu Smith for a five-yard score and a 7-3 Tennessee lead.

Later in the first quarter, Tennessee forced another turnover and capitalized on the play. CB **Malcolm Butler** picked off Winston and returned the ball 23 yards to the Tampa Bay six-yard line. Tannehill hit WR **Tajaé Sharpe** in the end zone for a six-yard score and a 14-3 Titans lead. The Buccaneers responded on the ensuing drive, as the Titans defense forced Tampa Bay to settle for a field goal after DT **Jurrell Casey** sacked Winston on third down. Buccaneers K **Matt Gay** converted a 48-yard attempt, 14-6 Tennessee.

In the second quarter, both Tampa Bay and Tennessee added a field goal each, as the score changed to 17-9. Later in the second stanza, Winston and Buccaneers WR **Mike Evans** combined on one drive for four catches for 82 yards with one touchdown, as Winston connected with Evans for a nine-yard score. Tampa Bay opted to attempt a two-point conversion and was unsuccessful, as they inched closer to the Titans, 17-15.

On the Titans opening drive of the second half, RB **Derrick Henry** fumbled the ball and it was recovered by Buccaneers CB **Vernon Hargreaves III**. Tampa Bay capitalized on the turnover, as Winston hit Evans for a two-yard touchdown. The Buccaneers again attempted a two-point conversion, and were this time successful as Winston threw a two-yard pass to Buccaneers WR **Chris Godwin**. Tampa Bay took the lead, 23-17. Later in the third quarter, Tennessee tacked on a 42-yard field goal to make it a 23-20 game.

In the fourth quarter, Tannehill led the offense on a 12-play, 90-yard scoring drive. J. Smith accounted for three catches for 41 yards, WR **Adam Humphries** had a 13-yard first down reception, and Henry added a 15-yard first down rush to help move the offense along. Ultimately, WR **A.J. Brown** caught an eight-yard touchdown for a 27-23 lead early in the quarter. Finally, with 26 seconds remaining in regulation and the Titans looking to preserve the score, CB **Logan Ryan** intercepted Winston. The fourth turnover of the day helped seal the Titans victory.

SCORING

	1	2	3	4	Final	
Tampa Bay	3	12	8	0	23	
Tennessee	14	3	3	7	27	


TEAM	SCORING PLAY	TIME
Buccaneers	M.Gay 22 yd. Field Goal	1-11:28
Titans	J.Smith 5 yd. pass from R.Tannehill (C.Parkey kick)	1-8:55
Titans	T.Sharpe 6 yd. pass from R.Tannehill (C.Parkey kick)	1-0:24
Buccaneers	M.Gay 48 yd. Field Goal	2-7:51
Buccaneers	M.Gay 24 yd. Field Goal	2-3:47
Titans	C.Parkey 51 yd. Field Goal	2-1:09
Buccaneers	M.Evans 9 yd. pass from J.Winston (pass failed)	2-0:15
Buccaneers	M.Evans 2 yd. pass from J.Winston (J.Winston-C.Godwin pass)	3-11:11
Titans	C.Parkey 42 yd. Field Goal	3-0:37
Titans	A.Brown 8 yd. pass from R.Tannehill (C.Parkey kick)	4-6:55

Missed FGs: None Attendance: 62,073 Time of Game: 3:22

Weather: Cloudy, 59° F, wind NE 3 mph

Referee: Adrian Hill

CLICK TO WATCH HIGHLIGHTS



TEAM STATISTICS

	Buccaneers	Titans
TOTAL FIRST DOWNS	23	16
THIRD DOWN EFFICIENCY	7-15-47%	5-13-38%
FOURTH DOWN EFFICIENCY	1-2-50%	0-1-0%
TOTAL NET YARDS	389	246
Plays - Avg.	76-5.1	57-4.3
NET YARDS RUSHING	106	72
Rushes - Avg.	30-3.5	21-3.4
NET YARDS PASSING	283	174
Sacks - Yards Lost	3-18	3-19
PASS ATT-COMP-INT	43-21-2	33-21-0
PUNTS - Avg.	3-43.0	5-49.6
Net Punting Average	43.0	40.6
PUNT RETURNS - Yards	3-45	0-0
KICKOFF RETURNS - Yards	2-47	1-45
INTERCEPTIONS - Yards	0-0	2-23
PENALTIES Number and Yards	9-87	6-77
FUMBLES - Lost	3-2	2-1
TOUCHDOWNS	2	3
FIELD GOALS Made-Attempts	3-3	2-2
RED ZONE EFFICIENCY	2-4-50%	3-3-100%
GOAL TO GO EFFICIENCY	2-4-50%	3-3-100%
SAFETIES	0	0
GIVEAWAYS	4	1
TAKEAWAYS	1	4
TIME OF POSSESSION	31:33	28:27

BUCCANEERS STARTERS							NS:	STARTERS			
OFF	ENS	E	DEFE	NSE		OFFENSE			DEFENSE		
WR	13	M.Evans	DL	93	N.Suh	WR	84	C.Davis	DE	98	J.Simmons
TE	84	C.Brate	NT	50	V.Vea	TE	81	J.Smith	NT	90	D.Jones
LT	76	D.Smith	DL	92	W.Gholston	LT	77	T.Lewan	DT	99	J.Casey
LG	74	A.Marpet	OLB	94	C.Nassib	LG	76	R.Saffold	OLB	93	R.Gilbert
С	66	R.Jensen	ILB	45	D.White	С	60	B.Jones	ILB	54	R.Evans
RG	71	E.Watford	ILB	54	L.David	RG	64	N.Davis	ILB	55	J.Brown
RT	69	D.Dotson	OLB	58	S.Barrett	RT	78	J.Conklin	OLB	58	H.Landry
TE	82	A.Auclair	CB	33	C.Davis	TE	85	M.Pruitt	CB	26	L.Ryan
WR	12	C.Godwin	CB	28	V.Hargreaves	WR	19	T.Sharpe	SS	24	K.Vaccaro
QB	3	J.Winston	S	39	A.Adams	QB	17	R.Tannehill	FS	31	K.Byard
RB	25	P.Barber	S	31	J.Whitehead	RB	22	D.Henry	СВ	21	M.Butler

BUCCANEERS INDIVIDUAL STATISTICS

Rushing	Att	Yds	Avg	Lg	TD
J.Winston	8	53	6.6	20	0
R.Jones	11	35	3.2	7	0
P.Barber	10	20	2.0	5	0
D.Ogunbowale	1	-2	-2.0	-2	0
Total	30	106	3.5	20	0

Passing	Att	Cmp	Yds	TD	Lg	IN	Rt
J.Winston	43	21	301	2	46	2	68.1
Total	43	21	301	2	46	2	68.1
Total	-10		٠٠.	_		_	-

Receiving	NO	Yas	Avg	Lg	IL
M.Evans	11	198	18.0	46	2
C.Godwin	4	43	10.8	12	(
C.Brate	3	32	10.7	12	(
R.Jones	1	17	17.0	17	(
P.Barber	1	8	8.0	8	(
D.Ogunbowale	1	3	3.0	3	(
Total	21	301	14.3	46	2
		V.L.			

Interceptions No Yds Avg Lg
None

L. David 12-6-6; D. White 6-4-2; A. Adams 5-4-1; V. Hargreaves 5-4-1

Sacks: S. Barrett 1; C. Nassib 1; J. Pierre-Paul 1 FF: A. Adams 1; S. Barrett 1 FR: V. Hargreaves 1

TITANS INDIVIDUAL STATISTICS

0
0
0
0

Passing	Att	Cmp	Yds	TD	Lg	IN	Rt
R.Tannehill	33	21	193	3	26	01	09.8
Total	33	21	193	3	26	01	09.8

Receiving	No	Yds	Avg	Lg	TD
J.Smith	6	78	13.0	26	1
A.Firkser	3	43	14.3	23	0
A.Humphries	3	24	8.0	13	0
T.Sharpe	3	18	6.0	7	1
A.Brown	2	11	5.5	8	1
C.Davis	2	9	4.5	8	0
D.Henry	1	8	8.0	8	0
D.Lewis	1	2	2.0	2	0
Total	21	193	9.2	26	3

Interceptions	No	Yds	Avg	Lg	TD
M. Butler	1	23	23.0	23	0
L. Ryan	1	0	0.0	0	0
Total	2	23	11.5	23	0

Leading Tacklers (Coaching Totals)

R. Evans 14-6-8; J. Brown 7-7-0; L. Ryan 7-6-1; J. Casey 7-5-2; K. Vaccaro 7-4-3

Sacks: L. Ryan 1; J. Casey 1; H. Landry 1 FF: H. Landry 1; L. Ryan 1 FR: H. Landry 1; I. Mack 1

2023 TALE OF THE TAPE

2023 TAL	=(0) =		APE
OFFENSE	Tenn.	T.B.	NFL/Avg
GAMES (Won-Lost)	3-5	3-5	
FIRST DOWNS	143	140	164.4
Rushing	47	33	52.9
Passing	70	87	95.3
Penalty YDS GAINED (tot)	26 2416	20 2420	16.3 2791.3
Avg per Game	302.0	302.5	330.8
RUSHING (net)	916	626	930.0
Avg per Game	114.5	78.3	110.2
Rushes	206	201	225.5
Yards per Rush PASSING (net)	4.4 1500	3.1 1794	4.1 1861.3
Avg per Game	187.5	224.3	220.6
Passes Att.	233	277	287.2
Completed	144	179	187.3
Pct Completed	61.8	64.6 1865	65.2
Yards Gained Sacked	1704 29	1805	2009.6 22.1
Yards Lost	204	71	148.2
Had intercepted	7	4	6.7
Yards Opp Ret	39	4	87.1
Opp TDs on Int PUNTS	0 34	0 37	0.7 34.3
Avg Yards	52.3	52.3	47.4
PUNT RETURNS	21	12	15.0
Avg Return	7.6	5.7	9.4
Returned for TD	0	0	0.1
Avg Return	6 18.0	11 20.5	8.4 22.6
Returned for TD	0	0	0.1
PENALTIES	49	59	52.3
Yards Penalized	404	447	431.3
FUMBLES BY	6	10	10.1
Fumbles Lost Opp Fumbles	2 9	3 12	5.0 10.1
Opp Fum Lost	4	8	5.0
POSS. TIME (avg)	29:55	28:58	30:00
TOUCHDOWNS	13	16	19.8
Rushing	6	3	7.0
Passing Returns	7 0	12 1	11.5 1.3
EXTRA-PT KICKS	13/13	13/13	98%
2-PT CONVERSIONS	0/0	2/3	56%
FIELD GOALS/FGA	19/19	15/17	15/17
POINTS SCORED	148	158	183.1
DEFENSE	Tenn.	TB.	NFL/Avg
POINTS ALLOWED	160	167	183.1
OPP FIRST DOWNS	151	165	164.4
Rushing	48	45	52.9
Passing Penalty	88 15	109 11	95.3 16.3
OPP YARDS GAINED	2702	2978	2791.3
Avg per Game	337.8	372.3	330.8
OPP RUSHING(net)	918	743	930.0
Avg per Game	114.8	92.9	110.2
Rushes Yards per Rush	226 4.1	195 3.8	225.5 4.1
OPP PASSING(net)	1784	2235	1861.3
Avg per Game	223.0	279.4	220.6
Passes Att.	257	300	287.2
Completed	177	206	187.3
Pct Completed Sacked	68.9 21	68.7 21	65.2 22.1
Yards Lost	162	134	148.2
INTERCEPTED BY	2	7	6.7
Yards Returned	20	52	87.1
Returned for TD OPP PUNT RETURNS	0 3 16	1 18	0.7 15.0
Avg return	12.3	13.4	15.0 9.4
OPP KICKOFF RET	15	12	8.4
Avg return	21.7	18.8	22.6
OPP TOUCHDOWNS	13	17	19.8
Rushing Passing	5 8	4 13	7.0 11.5
Returns	0	0	1.3

2023 SCHEDULE & RESULTS

Date	Opponent	W/L	Score
09/10	at New Orleans	L	15-16
09/17	L.A. Chargers	W (OT)	27-24
09/24	at Cleveland	L	3-27
10/01	Cincinnati	W	27-3
10/08	at Indianapolis	L	16-23
10/15	Baltimore (London)	L	16-24
10/29	Atlanta	W	28-23
11/02	at Pittsburgh	L	16-20
11/12	at Tampa Bay		
11/19	at Jacksonville		
11/26	Carolina		
12/03	Indianapolis		
12/11	at Miami		
12/17	Houston		
12/24	Seattle		
12/31	at Houston		
TBD	Jacksonville		

Page 6

REGULAR SEASON

Date	Opponent	W/L	Score
09/10	at Minnesota	W	20-17
09/17	Chicago	W	27-17
09/25	Philadelphia	L	11-25
10/01	at New Orleans	W	26-9
10/15	Detroit	L	6-20
10/22	Atlanta	L	13-16
10/26	at Buffalo	L	18-24
11/05	at Houston	L	37-39
11/12	Tennessee		
11/19	at San Francisco		
11/26	at Indianapolis		
12/03	Carolina		
12/10	at Atlanta		
12/17	at Green Bay		
12/24	Jacksonville		
12/31	New Orleans		
01/07	at Carolina		

2	2023 REGULAR SEASON INDIVIDUAL LEADERS										
Passing		Att	Cmp	Yds	Pct	Y/Att	TD	Int	Lg	Sack/Lost	Rtg
Titans	R. Tannehill	158	98	1,128	62.0	7.1	2	6	70	19/135	71.9
	W. Levis	68	41	500	60.3	7.4	4	1	61t	6/39	96.4
Buccaneer	s B. Mayfield	276	179	1,865	64.9	6.8	12	4	70	13/71	92.7
Rushing		No.	Yds	Avg	Long	TD					
Titans	D. Henry	137	601	4.4	63	4					
	T. Spears	39	216	5.5	23	1					
Buccaneer	s R. White	112	378	3.4	16	3					
	B. Mayfield	35	122	3.5	31	0					
Receiving		No.	Yds	Avg	Long	TD					
Titans	D. Hopkins	35	564	16.1	61t	3					
	C. Okonkwo	24	173	7.2	20	0					
	T. Spears	22	124	5.6	48	0					

HILAHS	D. ПОРКIПS	33	304	10.1	OIL	J
	C. Okonkwo	24	173	7.2	20	0
	T. Spears	22	124	5.6	48	0
	N. Westbrook-Ikhine	18	224	12.4	33t	3
Buccaneers	C. Godwin	40	468	11.7	42	1
	M. Evans	37	594	16.1	70	5
	R. White	33	279	8.5	33	0
	C. Otton	28	244	8.7	24	3

Interceptio	ns	No.	Yds	Avg	Long	TD
Titans	A. Hooker	1	10	10.0	10	0
	S. Murphy-Bu	nting 1	10	10.0	10	0
Buccaneers	C. Izien	2	18	9.0	14	0
	D. Delaney	2	4	2.0	4	0

Punting		No.	Yds	Avg	Net	TB	In	Lg	В	
Titans	R. Stonehouse	34	1,777	52.3	43.5	5	18	74	0	
Buccaneers	J. Camarda	37	1,934	52.3	43.6	4	17	74	0	

Punt Retur	No.	FC	Yds	Avg	Lg	TD	
Titans	E. Garror	7	2	39	5.6	15	0
Buccaneers	D. Thompkins	12	7	68	5.7	16	0

Kickoff R	No.	Yds	Avg	Lg	TD	
Titans	T. Spears	5	95	19.0	29	0
Buccanee	rs D. Thompkins	11	226	20.5	32	0

Scoring/Kid	ckers	PAI	FG	<u>Pts</u>
Titans	N. Folk	13/13	19/19	70
Buccaneers	C. McLaugh	lin 13/13	15/17	58

Sacks		Tot
Titans	D. Autry	5.0
Buccaneers	V. Vea	3.5

Tackles		Tot	Solo	Asst
Titans	A. Al-Shaair	83	40	43
Buccaneers	L. David	78	48	30

2023 INDIVIDUAL NFL RANKINGS

(qualifiers only, where applicable)

Category	Team	Player	Stat	NFL Rank
Passer Rating	Titans	Ryan Tannehill	71.9	31
	Buccaneers	Baker Mayfield	92.7	14
Passing Yards	Titans	Ryan Tannehill	1,128	30
	Buccaneers	Baker Mayfield	1,865	16
Passing TDs	Titans	Will Levis	4	31
	Buccaneers	Baker Mayfield	12	11t
Rushing Yards	Titans	Derrick Henry	601	5
	Buccaneers	Rachaad White	378	27
Rushing Average	Titans	Derrick Henry	4.39	14
	Buccaneers	Rachaad White	3.38	37
Rushing TDs	Titans	Derrick Henry	4	16t
	Buccaneers	Rachaad White	3	19t
Receptions	Titans	DeAndre Hopkins	35	43t
	Buccaneers	Chris Godwin	40	28t
Receiving Yards	Titans	DeAndre Hopkins	564	20
	Buccaneers	Mike Evans	594	15
Receiving TDs	Titans	D. Hopkins, N. Westbrook-lkh	ine 3	27t
	Buccaneers	Mike Evans	5	7t
Sacks	Titans	Denico Autry	5.0	24t
	Buccaneers	Vita Vea	3.5	57t
Interceptions	Titans	A. Hooker, S. Murphy-Bunting 1 47		
	Buccaneers	C. Izien, D. Delaney	2	13t

2023 SITUATIONAL RECORDS

TENNES	SEE TITANS	TAMPA BAY BUCCANEERS					
Total	3 - 5	Total	3 - 5				
Home	3 - 1	Home	1 - 3				
Away	0 - 4	Away	2 - 2				
Grass	0 - 2	Grass	1 - 3				
Turf	3 - 3	Turf	2 - 2				
AFC	2 - 4	AFC	0 - 2				
NFC	1 - 1	NFC	3 - 3				
In Division	0 - 1	In Division	1 - 1				
Out Division	3 - 4	Out Division	2 - 4				
Indoor	0 - 1	Indoor	2 - 1				
Outdoor	3 - 4	Outdoor	1 - 4				
September	1 - 2	September	2 - 1				
October	2 - 2	October	1 - 3				
November	0 - 1	November	0 - 1				
Sunday	3 - 4	Sunday	3 - 3				
Thursday	0 - 1	Monday	0 - 1				
		Thursday	0 - 1				

UNDER MIKE VRABEL (2018-PRESENT), **THE TITANS ARE 4-1 IN SUNDAY GAMES FOLLOWING A THURSDAY NIGHT** CONTEST

THIS WEEK'S NFL SCHEDULE

All Times Central

Thursday, Nov. 9	9							
Carolina	at Chicago	7:15 Pri	me Video					
Sunday, Nov. 12								
Indianapolis	vs. New England (Frank	kfurt) 8:30a	NFLN					
Cleveland	at Baltimore	12:00	FOX					
Houston	at Cincinnati	12:00	CBS					
San Francisco	at Jacksonville	12:00	FOX					
New Orleans	at Minnesota	12:00	FOX					
Green Bay	at Pittsburgh	12:00	CBS					
Tennessee	at Tampa Bay	12:00	CBS					
Atlanta	at Arizona	3:05	CBS					
Detroit	at Los Angeles Char	rgers 3:05	CBS					
New York Giants	at Dallas	3:25	FOX					
Washington	at Seattle	3:25	FOX					
New York Jets	at Las Vegas	7:20	NBC					
Monday, Nov. 13								
Denver	at Buffalo	7:15	ESPN					
Open Date: Kansas City, Los Angeles Rams, Miami, Philadelphia								

LAST WEEK'S STARTERS

	Titans vs. Steelers Buccaneers vs. Texans												
	TI	TANS OFFENSE	В	UCC	ANEERS DEFENSE								
TE	88	Trevon Wesco	DE	94	Calijah Kancey								
LT	71	Andre Dillard	NT	50	Vita Vea								
LG	77	Peter Skoronski	DL	92	William Gholston								
С	55	Aaron Brewer	OLB	9	Joe Tryon								
RG	60	Daniel Brunskill	ILB	45	Devin White								
RT	78	Nicholas Petit-Frere	ILB	54	Lavonte David								
TE	85	Chig Okonkwo	OLB	7	Shaquil Barrett								
WR	10	DeAndre Hopkins	CB	35	Jamel Dean								
WR	16	Treylon Burks	CB	24	Carlton Davis								
QB	8	Will Levis	S	31	Antoine Winfield								
RB	22	Derrick Henry	S	23	Ryan Neal								
	TI	TANS DEFENSE	B	UCC	ANEERS OFFENSE								
DE	96	Denico Autry	WR	10	Trey Palmer								
DT	98	Jeffery Simmons	WR	13	Mike Evans								
DT	95	Kyle Peko	LT	78	Tristan Wirfs								

	TIT	TANS DEFENSE	Е	BUCC	ANEERS OFFEN
DE	96	Denico Autry	WR	10	Trey Palmer
DT	98	Jeffery Simmons	WR	13	Mike Evans
DT	95	Kyle Peko	LT	78	Tristan Wirfs
OLB	49	Arden Key	LG	64	Aaron Stinnie
LB	2	Azeez Al-Shaair	С	70	Robert Hainsey
LB	50	Jack Gibbens	RG	69	Cody Mauch
DB	24	Elijah Molden	RT	67	Luke Goedeke
СВ	0	Sean Murphy-Bunting	TE	88	Cade Otton
СВ	26	Kristian Fulton	WR	14	Chris Godwin
S	38	Terrell Edmunds	QB	6	Baker Mayfield
S	37	Amani Hooker	RB	1	Rachaad White
			•		

WHERE THE TEAMS RANK IN 2023

2022 OFFENSIV	E STATISTICS AND N	IFL RANKING	2022 <u>DEFENSIVE</u> STATISTICS AND NFL RANKING					
	TITANS	BUCCANEERS		TITANS	BUCCANEERS			
OFFENSIVE CATEGORY	STAT (RANK)	STAT (RANK)	DEFENSIVE CATEGORY	STAT (RANK)	STAT (RANK)			
Yards / Game	302.0 (23)	302.5 (21)	Yards / Game	337.8 (20)	372.3 (29)			
Yards / Play	5.16 (18)	4.93 (23)	Yards / Play	5.36 (21)	5.77 (29)			
Rushing Yards / Game	114.5 (12)	78.3 (30)	Rushing Yards / Game	114.8 (19)	92.9 (8)			
Rushing Yards / Play	4.45 (7)	3.11 (32)	Rushing Yards / Play	4.06 (17)	3.81 (10)			
Passing Yards / Game	187.5 (26)	224.3 (15)	Passing Yards / Game	223.0 (16)	279.4 (31)			
Passing Yards / Play	6.44 (17)	6.48 (16)	Passing Yards / Play	6.94 (25)	7.45 (30)			
Interception Rate	3.00% (28)	1.44% (5)	Interception Rate	0.78% (32)	2.33% (15)			
Sacks / Pass Attempt	12.45% (30)	4.69% (3)	Sacks / Pass Attempt	8.17% (14)	7.00% (22)			
First Downs / Game	17.9 (25t)	17.5 (28)	First Downs / Game	18.9 (10)	20.6 (24)			
Punt Return Avg	7.6 (23)	5.7 (30)	Punt Return Avg	12.3 (27)	13.4 (30)			
Kickoff Return Avg	18.0 (29)	20.5 (22)	Kickoff Return Avg	21.7 (18)	18.8 (5)			
Field Goals Made	100.00% (1t)	88.24% (13)	3rd Down Pct	39.81% (18)	48.18% (31)			
3rd Down Pct	32.32% (29)	38.53% (19)	4th Down Pct	62.50% (29)	57.14% (23t)			
4th Down Pct	62.50% (5)	75.00% (2t)	Red Zone Pct	36.67% (4)	34.62% (2)			
Red Zone Pct	34.62% (31)	50.00% (19t)	Goal to Go%	45.45% (3)	42.86% (2)			
Goal to Go%	66.67% (18t)	76.92% (12)	Points / Game	20.0 (11)	20.9 (16)			
Avg Time of Possession	29:55 (17)	28:58 (21)	Point Differential / Game	-1.5 (21)	-1.1 (20)			
Points / Game	18.5 (24)	19.8 (21t)	Yard Differential / Game	-35.8 (21)	-69.8 (29)			
Turnover Ratio	-3 (22)	+8 (2)						

BUCCANEERS HEAD COACH TODD BOWLES

TODD BOWLES AT A GLANCE

- Regular season record: 37-55
- Postseason record: 0-1
- Overall record: 37-56
- vs. Titans: 1-1
- on the road vs. Titans: 0-1
- at home vs. Titans: 1-0
- vs. Mike Vrabel: 0-1
- Year as Buccaneers head coach: 2
- Year as NFL head coach: 7



Todd Bowles' Assistant Coaching Staff:

Special Teams Coordinator Keith Armstrong Tim Atkins **Assistant Secondary** Corey Bichey Assistant Strength & Conditioning **Dave Canales** Offensive Coordinator Mike Chiurco **Defensive Assistant** George Edwards Outside Linebackers Sarah Evans Senior Manager of Coaching Operations Joey Fitzgerald **Defensive Quality Control** Larry Foote Pass Game Coordinator/Inside Linebackers Joe Gilbert Offensive Line Harold Goodwin Assistant Head Coach/Run Game Coordinator Brad Idzik Wide Receivers Maral Javadifar Director of Rehabilitation/Performance Coach

Rashad Johnson **Defensive Assistant** Jeff Kastl Offensive Quality Control Thaddeus Lewis Quarterbacks

Tom Moore Senior Offensive Assistant

Skip Peete Running Backs

Anthony Piroli Head Strength and Conditioning David Raih Senior Offensive Analyst

Nick Rapone Safeties

Kacy Rodgers Run Game Coordinator/Defensive Line'

Kevin Ross Cornerbacks

Jordan Somerville Assistant Quarterbacks Keith Tandy Special teams Assistant' John Van Dam **Tight Ends**

Chad Wade Assistant Strength and Conditioning DeAndre Ward Assistant Strength and Conditioning

Todd Bowles is in his second season as the head coach of the Tampa Bay Buccaneers after three seasons as the team's defensive coordinator from 2019-21. He was named head coach on March 30, 2022.

Page 8

In Bowles' first season at the helm in Tampa Bay, the Buccaneers earned their second straight NFC South division title before falling to the Cowboys in the Wild Card round of the NFC Playoffs. He was the play caller for a defense that finished top 10 in several categories, including total yards allowed per game (324.3), passing yards allowed per game (203.5) and sacks (45).

In three seasons as defensive coordinator from 2019-21, Bowles transformed a unit to one of the most productive and opportunistic defenses in the league. In 2019, he turned Tampa Bay's 24th-ranked unit against the run into the league's best (73.8 yards per game). In 2020, the Buccaneers defense led the league in takeaways (34) en route to a Super Bowl LV victory. That year's unit included Pro Bowl and AP second-team All-Pro outside linebacker Shaquil Barrett and AP All-Rookie Team members defensive back Sean Murphy-Bunting and linebacker Devin White.

Bowles first head coaching job came with the Jets from 2015-18. Defense was also Bowles' calling card in New York, with the Jets defense holding teams to just four yards per carry and 44 rushing touchdowns during his time as head coach, ranking sixth and eighth in the NFL, respectively.

Prior to New York, Bowles served as defensive coordinator with the Cardinals from 2013-14, winning Assistant Coach of the Year honors from the Pro Football Writers of America and Associated Press in 2014.

Bowles spent one year with the Eagles as the team's secondary coach in 2012. He was named interim defensive coordinator for Philadelphia for the final 10 games of that season. Before joining the Eagles, he worked as the assistant head coach/secondary coach for the Dolphins from 2008-11 and was named interim head coach for the final three games of 2011. He also coached the defensive backs for the Cowboys from 2005-07.

Bowles' NFL coaching career started in 2000 serving as defensive backs coach for the Jets before spending four years with the Browns as the defensive nickel package coach from 2001-03 and secondary coach in 2004. He also spent two seasons with the Packers personnel department from 1995-96. Prior to the NFL, Bowles spent two seasons as the defensive coordinator at Grambling State in 1998-99 and one season in the same role at Morehouse College in 1997.

The Elizabeth, N.J., native played collegiately at Temple before playing eight NFL seasons with Washington (1986-90, 92-93) and San Francisco (1991). He was a starter on Washington's Super Bowl XXII (1987) team.

TODD BOWLES' COACHING BACKGROUND

2022-present: Tampa Bay Buccaneers - Head Coach 2019-21: Tampa Bay Buccaneers - Defensive Coordinator

2015-18 New York Jets - Head Coach

2013-14: Arizona Cardinals - Defensive Coordinator

2012: Philadelphia Eagles - Secondary/Interim Defensive Coordinator

2011: Miami Dolphins - Interim Head Coach

2008-11: Miami Dolphins - Assistant Head Coach/Secondary

2005-07: Dallas Cowboys - Defensive Backs 2004: Cleveland Browns - Secondary

2001-03: Cleveland Browns - Defensive Nickel Package 2000: New York Jets - Defensive Backs

1998-99: Grambling State - Defensive Coordinator 1997: Morehouse College - Defensive Coordinator

(2017-20)

(2017-20)

(2014-17)

TennesseeTitans.com/Media

TITANS-BUCCANEERS CONNECTIONS

FORMER TITANS

- Buccaneers defensive assistant Rashad Johnson played defensive back for eight years in the NFL, playing for the Titans in his final season (2016).
- ➤ Buccaneers senior offensive assistant **Tom Moore** spent one season with the Titans as an offensive consultant in 2012.
- Buccaneers guard Aaron Stinnie entered the NFL in 2018 as an undrafted free agent with the Titans. He played four total games for the team from 218 to 2019.

FORMER BUCCANEERS

- ➤ Titans defensive back **Sean Murphy-Bunting** played for Tampa Bay from 2019-22. Murphy-Bunting was drafted by the Bucs with in the second round (39th overall) of the 2019 NFL Draft. He was selected to that years PFWA All-Rookie team after tying for the lead among all rookies with three interceptions and started all four postseason games in 2020, en route to a Super Bowl LV victory for Tampa Bay.
- Titans defensive quality control coach Lori Locust served as assistant defensive line coach for the Bucs from 2019-22. She also was a part of a defensive staff that helped win Super Bowl LV.
- ➤ Titans assistant offensive line coach **Mike Sullivan** played for the Buccaneers from 1992-95, appearing in 48 total games as an offensive lineman. His pro career was preceded by his time at the University of Miami (Fla.) from 1986-90.
- ➤ Titans quarterbacks coach Pat O'Hara was 10th-round pick by the Buccaneers in 1991 and played for the team during his rookie season. In addition to his time with the Buccaneers, O'Hara spent time in the Arena Football League as a player and coach with the Tampa Bay Storm and Orlando Predators.
- ➤ Titans director of sports medicine **Todd Toriscelli** spent 17 seasons with the Buccaneers. During his last four seasons there he held the title of director of sports medicine and performance after 13 years as the head athletic trainer for the Buccaneers.

TITANS WITH TAMPA AREA CONNECTIONS

- ➤ Titans linebacker Azeez Al-Shaair is a native of Tampa. He attended Hillsborough (Tampa) High School and played collegiately at Florida Atlantic University, where he appeared in 43 games with 42 starts and registered 397 tackles, 32.5 tackles for loss, eight passes defensed, 7.5 sacks, two forced fumbles and an interception returned for a touchdown.
- ➤ Titans wide receiver **Chris Moore** was born in Tampa and attended Thomas Jefferson (Tampa, Fla.) High School, where he tallied 49 receptions for 1,500 yards and 21 touchdowns as a senior and lead the team to an undefeated season and a Class 3A State Championship.
- Titans offensive lineman Nicholas Petit-Frere is a native of Tampa and attended Berkeley Prep (Tampa), where he was a five-star recruit and the consensus top-ranked offensive tackle prospect in the nation.
- Titans defensive line assistant Clinton McMillan spent one season as a senior defensive analyst at Florida State in 2020. The Haines City, Fla., native played on the defensive line at the University of Florida.
- Titans outside linebackers coach Ryan Crow spent part of 2011 as a strength intern at the University of Florida.
- Titans general manager Ran Carthon, who attended high school in Key West, Fla., played running back at the University of Florida, where he tallied 1,353 career rushing yards over four seasons and was part of the 2000 SEC Championship team.
- Titans cornerback Anthony Kendall is a native of Port Richey, Fla. He attended Aclote High School before transferring to River Ridge High School for his senior season.
- Wide receiver Nick Westbrook-Ikhine is a native of Lake Mary, Fla.

BUCCANEERS WITH TENNESSEE CONNECTIONS

- Buccaneers senior offensive assistant David Raih spent one season at Vanderbilt as offensive coordinator in 2021.
- Buccaneers safeties coach Nick Rapone coached defensive backs at East Tennessee State from 1981-82.
- ➢ Buccaneers run game coordinator and defensive line coach Kacy Rodgers is a native of Humboldt, Tenn., and played collegiately at the University of Tennessee from 1989-91. He then coached defensive line at the University of Tennessee-Martin from 1994-97 and at Middle Tennessee State from 1999-2001.
- Buccaneers running back Ke'Shawn Vaughn is a native of Nashville and attended Pearl-Cohn (Nashville) High School where he was named 2014 Tennessee Gatorade Player of the Year. Vaughn played at Vanderbilt University from 2017-19.

- Buccaneers offensive lineman Justin Skule attended Vanderbilt University from 2015-18, starting 40 out of 45 games and making 40 consecutive starts.
- Vaughn and Skule played on the same Commodore offense at Vanderbilt. Skule helped Vaughn become the school's sixth 1,000 yard rusher in 2018.

FORMER COLLEGE TEAMMATES



DB Elijah Molden

DL Vita Vea

OLB Joe Tryon-Shoyinka

TITANS-BUCCANEERS CONNECTIONS

FORMER NFL TEAMMATES



WR DeAndre Hopkins (2020-22)



RB Chase Edmunds (2018-21) TE David Wells (2013-17)





OL Chris Hubbard (2018-22)

QB Baker Mayfield (2018-21)





OL Chris Hubbard

(2013-17)

OL Matt Feiler (2017-20)

CAREER GAME-BY-GAME STATS VS. THE BUCCANEERS: TITANS OFFENSE

Ryan Tannehill (Passing)																
Date	Орр	W-L	G/S	Att	Cmp	Pct	Yds	Yd/A	TD	TD%	Int	Int%	Lg	Sk	Lst	Rate
11/11/13	@TB	L	QB	42	27	64.3	229	5.45	2	4.8	1	2.4	19	2	18	84.3
10/27/19	TB	W	QB	33	21	63.6	193	5.85	3	9.1	0	0.0	26	3	19	109.8
Totals		1-1	2/2	75	48	64.0	422	5.63	5	6.7	1	1.3	26	5	37	95.5

Ryan Tannehill (Rushing) W-L G/S TD Date Opp Att Yds Avg 11/11/13 @TB QB 2 2.0 0 10/27/19 W QB 4 -3 -0.8 0 TB

-0.2 **Totals** 1-1 2/2 5 -1 2 0 Malik Willis (Passing) TD Opp W-L G/S Att Cmp Yds Yd/A TD% Int Rate None **Totals** 0-0 0/0 0 0 0.0 0 0 0 0 0 0.0 0 0 0 0 Will Levis (Passing) G/S TD TD% Int% Sk Opp W-L Att Cmp Pct Yds Yd/A Int Lst Rate None Totals 0/0 0 0 0.0 0 0 0 0 0 0 0 0-0 0.0

RUNNING BACKS

Derrick He	nry			Rushing Receiving									
Date	Opp	W-L	G/S	Att	Yds	Avg	Lg	TD	Rec	Yds	Avg	Lg	TD
10/27/19	TB	W	RB	16	75	4.7	34	0	1	8	8.0	8	0
Totals		1-0	1/1	16	75	4.7	34	0	1	8	8.0	8	0
Tyjae Spea	ars			R	ushing				Receiving				
Date	Opp	W-L	G/S	Att	Yds	Avg	Lg	TD	Rec	Yds	Avg	Lg	TD
None													
Totals		0-0	0/0	0	0	-	-	0	0	0	-	-	0



CAREER GAME-BY-GAME STATS VS. THE BUCCANEERS: TITANS OFFENSE

TIGHT ENDS

Chig Okonkwo										
Date	Орр	W-L	G/S	Rec	Yds	Avg	Lg	TD		
None										
Totals		0-0	0/0	0	0	-	-	0		
Kevin Rad	ler									
Date	Орр	W-L	G/S	Rec	Yds	Avg	Lg	TD		
None										
Totals		0-0	0/0	0	0	-	-	0		
		0-0	0/0	0	0	-	-	0		

Trevon Wesco											
Date	Орр	W-L	G/S	Rec	Yds	Avg	Lg	TD			
None											
Totals		0-0	0/0	0	0	-	-	0			
Josh Why	le										
Date	Орр	W-L	G/S	Rec	Yds	Avg	Lg	TD			
None											
Totals		0-0	0/0	0	0	-	-	0			

WIDE RECEIVERS

Treylon Bu	rks							
Date	Орр	W-L	G/S	Rec	Yds	Avg	Lg	TD
None								
Totals		0-0	0/0	0	0	-	-	0
Colton Dov	vell							
Date	Орр	W-L	G/S	Rec	Yds	Avg	Lg	TD
None								
Totals		0-0	0/0	0	0	-	-	0
DeAndre H	opkins							
Date	Орр	W-L	G/S	Rec	Yds	Avg	Lg	TD
9/27/15	TB	W	WR	8	101	12.6	29	1
12/21/19	@TB	W	WR	5	23	4.6	7	0
12/25/22	TB	L	WR	1	4	4.0	4	0
Totals		2-1	3/3	14	128	9.1	29	1

Chris Moore	Э							
Date	Opp	W-L	G/S	Rec	Yds	Avg	Lg	TD
12/16/18	TB	W		1	5	5.0	5	1
Totals		1-0	1/0	1	5	5.0	5	1
Kyle Philips	3							
Date	Opp	W-L	G/S	Rec	Yds	Avg	Lg	TD
None								
Totals		0-0	0/0	0	0	-	-	0
Nick Westb	rook-lkhii	ne						
Date	Opp	W-L	G/S	Rec	Yds	Avg	Lg	TD
None								
Totals		0-0	0/0	0	0	-	-	0

CAREER GAME-BY-GAME STATS VS. THE BUCCANEERS: TITANS SPECIALISTS

RETURNERS

Eric Garro	r												
Date	Орр	W-L	PR	FC	Yds	Avg	Lg	TD	KR	Yds	Avg	Lg	TD
None													
Totals		0-0	0	0	0	-	-	0	0	0	-	-	0
Kyle Philip	s												
Date	Орр	W-L	PR	FC	Yds	Avg	Lg	TD	KR	Yds	Avg	Lg	TD
None													
Totals		0-0	0	0	0	-	-	0	0	0	-	-	0
Tyjae Spea	irs												
Date	Орр	W-L	PR	FC	Yds	Avg	Lg	TD	KR	Yds	Avg	Lg	TD
None													
Totals		0-0	0	0	0	-	-	0	0	0	-	-	0

KICKERS

Nick Folk															
Date	Орр	W-L	FGM	FGA	Pct	XPM	XPA	1-19	20-29	30-39	40-49	50+	Lg	KO	TB
10/26/2008	TB	W	2	2	100.0	1	1	0-0	0-0	1-1	1-1	0-0	45	2	0
9/13/2009	@TB	W	2	2	100.0	4	4	0-0	1-1	0-0	0-0	1-1	51	0	0
9/8/2013	TB	W	3	3	100.0	1	1	0-0	0-0	1-1	2-2	0-0	48	5	2
10/3/2021	TB	L	1	2	50.0	2	2	0-0	1-1	0-0	0-0	0-1	27	0	0
Totals		3-1	8	9	88.9	8	8	0-0	2-2	3-3	3-3	1-2	51	7	2

PUNTERS

Ryan	Stonehouse
------	------------

Date	Орр	W-L I	Num	Blk	Yds	Avg	Lg	TB	In20 No	etAvg
None										
Totals		0-0	0	0	0	-	-	0	0	0

	CAF	REER	GAI	ME-B	-GA	ME S	TAT	s vs
Azeez Al-S	haair (LB)							
Date	Opp	W-L	G/S	Tackle	Sack	Int	FF	FR
9/8/19	@TB	W		0	0.0	0	0	0
12/11/22	TB	W	LB	1	0.0	0	0	0
Totals		2-0	2/1	1	0.0	0	0	0
Denico Aut	ry (DL)							
Date	Орр	W-L	G/S	Tackle	Sack	Int	FF	FR
10/30/16	@TB	W	DE	2	0.0	0	0	0
12/8/19	@TB	L	UT	4	0.0	0	0	0
Totals	O	1-1	2/2	6	0.0	0	0	0
Tre Avery (CB)							
Date	Орр	W-L	G/S	Tackle	Sack	Int	FF	FR
None								
Totals		0-0	0/0	0	0.0	0	0	0
Terrell Edm	nunds (S)							
Date	Орр	W-L	G/S	Tackle	Sack	Int	FF	FR
9/24/18	@TB	W	SS	1	0.0	1	0	0
10/16/22	TB	W	SS	10	0.0	0	0	0
9/25/23	@TB	W		2	0.0	0	0	0
Totals	٠.5	3-0	3/2	13	0.0	1	0	0
		3-0	3/2	13	0.0		Ū	Ū
Kristian Fu					_			
Date	Орр	W-L	G/S	Tackle	Sack	Int	FF	FR
None			0/0	•				
Totals		0-0	0/0	0	0.0	0	0	0
Eric Garror	. ,		0.10	-				
Date	Орр	W-L	G/S	Tackle	Sack	Int	FF	FR
None			- 1-	_		_	_	_
Totals		0-0	0/0	0	0.0	0	0	0
Jack Gibbe	ens (LB)							
Date	Орр	W-L	G/S	Tackle	Sack	Int	FF	FR
None								
Totals		0-0	0/0	0	0.0	0	0	0
Luke Giffor	rd (LB)							
Date	Орр	W-L	G/S	Tackle	Sack	Int	FF	FR
9/11/22	TB	L		0	0.0	0	0	0
Totals		0-1	1/0	0	0.0	0	0	0
Playoffs								
1/16/23	@TB	W		0	0.0	0	0	0
Playoff Total	_	1-0	1/0	0	0.0	0	0	0
Travia Cina	(OLD)							
Trevis Gips		W-L	G/S	Tackle	Sack	Int	FF	FR
Date 10/24/21	Opp					Int		
	@TB	L	LB	1	0.0	0	0	0
Totals		0-1	1/0	1	0.0	0	0	0
Amani Hoo	ker (S)							
Date	Орр	W-L	G/S	Tackle	Sack	Int	FF	FR
10/27/19	TB	W		2	0.0	0	0	0
Totals		1-0	1/0	2	0.0	0	0	0
Matthew Ja	ackson (S)							
Date	Орр	W-L	G/S	Tackle	Sack	Int	FF	FR
None								
Totals		0-0	0/0	0	0.0	0	0	0
Jaleel Johr	nson (DT)							
Date	Орр	W-L	G/S	Tackle	Sack	Int	FF	FR
12/13/20	@TB	L	DT	1	0.0	0	0	0
1/8/23	TB	W		5	0.0	0	0	0
Totals	_	1-1	2/1	6	0.0	0	0	0
Norman I	noo (DT)							
Naquan Jo		\A/ I	CIC	Tookia	Saak	ln4	CF	ED
Date None	Орр	W-L	G/S	Tackle	Sack	Int	FF	FR
Totals		0-0	0/0	0	0.0	0	0	0

	CCANE	ERS	: 111	ANS L	JEFEN	12E	
Anthony K	endall (CB)						
	Opp		G/S	Tackle	Sack	Int	FF
None							_
Totals		0-0	0/0	0	0.0	0	0
Arden Key	(OLB)						
Date		W-L	G/S	Tackle	Sack	Int	FF
10/25/20	TB	L		0	0.0	0	0
Totals		0-1	1/0	0	0.0	0	0
Harold Lan	dry III (OLE						
Date	Орр	W-L	G/S			Int	FF
10/27/19	TB	W	LB	4	1.0	0	1
Totals		1-0	1/1	4	1.0	0	1
	reary (CB)						
Date	Орр	W-L	G/S	Tackle	Sack	Int	FF
None							
Totals		0-0	0/0	0	0.0	0	0
Elijah Molo							
	Орр	W-L	G/S	Tackle	Sack	Int	FF
None Totals		0.0	0/0	0	0.0	•	^
าบเสเร		0-0	0/0	U	0.0	0	0
Caleb Muri	phy (OLB) Opp	W_I	G/S	Tackle	Sack	Int	FF
None	Opp	44-L	3/3	IdUKIE	Jack	mt	
Totals		0-0	0/0	0	0.0	0	0
Soan Mus-	hy-Duntin-	(CB)					
-	hy-Bunting Opp		G/S	Tackle	Sack	Int	FF
None	-						
Totals .		0-0	0/0	0	0.0	0	0
Kyle Peko	(DT)						
Date	Орр	W-L	G/S	Tackle	Sack	Int	FF
None			0.10	_	• •	_	_
Totals		0-0	0/0	0	0.0	0	0
Monty Rice	` ,		~ ·-			_	
	Орр	W-L	G/S	Tackle	Sack	Int	FF
None Fotals		0-0	0/0	0	0.0	0	0
	nmons (DT)					
•	Opp	W-L	G/S	Tackle	Sack	Int	FF
Date	Opp TB	W-L W	G/S DT	Tackle 3	Sack 0.0	Int 0	FF 0
Date 10/27/19							
Date 10/27/19 Totals	TB	W	DT	3	0.0	0	0
Date 10/27/19 Totals Teair Tart	TB	W	DT	3 3	0.0 0.0	0 0	0 0
Date 10/27/19 Totals Teair Tart Date None	TB	W 1-0 W-L	DT 1/1 G/S	3 3 Tackle	0.0 0.0 Sack	0 0 Int	0 0 FF
Date 10/27/19 Totals Teair Tart Date None	TB	W 1-0	DT 1/1	3 3	0.0 0.0	0 0	0 0
Date 10/27/19 Totals Teair Tart Date None Totals K'Von Wall	TB (DT) Opp	W-L 0-0	DT 1/1 G/S	3 3 Tackle	0.0 0.0 Sack 0.0	0 0 Int	0 0 FF 0
Date 10/27/19 Fotals Feair Tart Date None Fotals K'Von Wall	ТВ (DT) О рр	W 1-0 W-L	DT 1/1 G/S	3 3 Tackle	0.0 0.0 Sack 0.0	0 0 Int	0 0 FF
Date 10/27/19 Totals Teair Tart Date None Totals K'Von Wall Date None	TB (DT) Opp	W-L 0-0	DT 1/1 G/S 0/0	3 3 Tackle 0 Tackle	0.0 0.0 Sack 0.0	0 0 Int	0 0 FF 0
Date 10/27/19 Totals Teair Tart Date None Totals K'Von Wall Date None Totals	TB (DT) Opp	W-L 0-0	DT 1/1 G/S	3 3 Tackle	0.0 0.0 Sack 0.0	0 0 Int	0 0 FF 0
Date 10/27/19 Totals Teair Tart Date None Totals K'Von Wall Date None Totals Playoffs	TB (DT) Opp	W-L 0-0	DT 1/1 G/S 0/0	3 3 Tackle 0 Tackle	0.0 0.0 Sack 0.0	0 0 Int	0 0 FF 0
Date 10/27/19 Totals Teair Tart Date None Totals K'Von Wall Date None Totals Playoffs 1/16/22 Playoff Tot	TB (DT) Opp acce (S) Opp	W-L 0-0 W-L 0-0	DT 1/1 G/S 0/0	3 3 Tackle 0 Tackle	0.0 0.0 Sack 0.0 Sack	0 0 Int 0	0 0 FF 0 FF
Date 10/27/19 Totals Teair Tart Date None Totals K'Von Wall Date None Totals Playoffs 1/16/22 Playoff Tot	TB (DT) Opp acce (S) Opp @TB als	W-L 0-0 W-L 0-1	DT 1/1 G/S 0/0 G/S 0/0	3 3 Tackle 0 Tackle 0	0.0 0.0 Sack 0.0 Sack 0.0	0	0 0 FF 0 FF
Date 10/27/19 Totals Teair Tart Date None Totals K'Von Wall Date None Totals Playoffs 1/16/22 Playoff Tot Rashad We	TB (DT) Opp acce (S) Opp	W-L 0-0 W-L 0-1	DT 1/1 G/S 0/0 G/S 0/0	Tackle 0 Tackle 0 0 0 0 0	0.0 0.0 Sack 0.0 Sack 0.0	0 0 Int 0 Int	0 0 FF 0 FF
Date 10/27/19 Totals Teair Tart Date None Totals K'Von Wall Date None Totals Playoffs 1/16/22 Playoff Tot	TB (DT) Opp acce (S) Opp @TB als	W-L 0-0 W-L 0-1	DT 1/1 G/S 0/0 G/S 0/0 1/0	Tackle 0 Tackle 0 0 0 0 0	0.0 0.0 Sack 0.0 Sack 0.0 0.0	0 0 Int 0 Int	0 0 FF 0 FF

REGULAR TITANS LINEUP

OFFENSIVE STARTERS

WR 16-Treylon Burks (6-2, 225, 2nd Year/2nd with Titans, Arkansas) - The 18th overall pick in 2022 tied for third on the team in receiving yards (444) and tied for third in receptions (33) as a rookie. In three years at Arkansas (2019-21), he became the sixth all-time leading receiver in school history (146 receptions for 2,399 yards) and tied for the fifth-most touchdown catches in school annals (18).

	G	GS	Rec	Yds	Avg	Lg	TD
2023	5	5	8	122	15.3	70	0
Career	16	11	41	566	13.8	70	1

TE 88-<u>Trevon Wesco</u> (6-3, 267, 5th year/1st with Titans, West Virginia) - A fourth-round pick in 2019, Wesco began his career with three years at the New York Jets (2019-21) and one season with the Bears (2022) before joining the Titans as an unrestricted free agent in 2023.

	G	GS	Rec	Yds	Avg	Lg	TD
2023	8	6	1	21	21.0	21	0
Career	62	19	9	134	14.9	32	0

T8-Nicholas Petit-Frere (6-5, 316, 2nd Year/2nd with Titans, Ohio State)
- The third-round draft pick started 16 games at right tackle as a rookie. He entered the NFL after 35 games and 20 starts at Ohio State, including 12 starts at left tackle as a junior in 2021.

2023 G/GS: 3/2, Career G/GS: 19/18

- LG 77-Peter Skoronski (6-4, 313, Rookie, Northwestern) The 11th overall pick did not miss a game or a start in his three seasons at Northwestern, appearing in 33 contests at left tackle. In his third year, he became the first unanimous first-team All-American in Northwestern history.
 2023 & Career G/GS: 5/5
- C 55-Aaron Brewer (6-1, 295, 4th Year/4th with Titans, Texas State) The former undrafted free agent emerged as a full-time starter in 2022 at left guard before shifting to center for 2023. He started 23 games from 2020-22. 2023 G/GS: 8/8, Career G/GS: 49/31
- RG 60-Daniel Brunskill (6-5, 300, 5th Year/1st with Titans, San Diego St.) After entering the NFL as a rookie free agent in 2017, he spent two years with Atlanta before joining the 49ers in 2019. He started 42 total games at four different positions before arriving in Tennessee. 2023 G/GS: 8/8. Career G/GS: 69/50
- RT 66-Chris Hubbard (6-4, 295, 10th Year/1st with Titans, Alabama-Birmingham) Before signing with the Titans at the start of training camp in 2023, he was with the Steelers from 2013-17 and with the Browns from 2018-22. He appeared in 85 career games with 49 starts in that time period. 2023: 7/7, Career G/GS: 92/56
- TE 85-Chig Okonkwo (6-3, 238, 2nd Year/2nd with Titans, Maryland) The 2022 fourth-rounder set the franchise rookie tight end record with 450 receiving yards and tied for the third-best reception total (32) among Titans/Oilers rookie tight ends. At Maryland (2018-21), he had 77 catches for 717 yards and eight touchdowns.

	G	GS	Rec	Yds	Avg	Lg	TD
2023	8	6	24	173	7.2	20	0
Career	25	14	56	623	11.1	48	3

WR 10-DeAndre Hopkins (6-1, 212, 11th Year/1st with Titans, Clemson) - A first-round pick in 2013, the five-time Pro Bowler played in Houston from 2013-19 and in Arizona from 2020-22. During his first 10 seasons, he led the NFL in receptions (853) and was second in receiving yards (11,298).

	G	GS	Rec	Yds	Avg	Lg	TD
2023	8	8	35	564	16.1	61t	3
Career	153	153	888 1	11.862	13.4	76t	74

QB 17-Ryan Tannehill (6-4, 217, 12th Year/5th with Titans, Texas A&M) -Acquired via trade from Miami in 2019, he led the Titans to three consecutive playoff appearances and two division titles in his first three seasons. From the time he took over as the Titans' starter in 2019 through 2022, his 100.7 passer rating ranked fourth in the NFL.

	G	GS	Att	Cmp	Pct	Yds	TD	Int	Lg	Sk	Rate
2023	6	6	158	98	62.0	1,128	2	6	70	19	71.9
Career	151	149	4,692	3,012	64.2	34,393	214	114	91t	402	91.2

RB 22-<u>Derrick Henry</u> (6-3, 247, 8th Year/8th with Titans, Alabama) - The former Heisman winner, 2016 second-round pick and two-time NFL rushing champion (2019-20) finished second in the NFL in rushing in 2022 (1,538 yards). No NFL player had more rushing yards (8,335) or rushing touchdowns (78) from 2016 to 2022.

	G	GS	Att	Yds	Avg	Lg	TD	Rec	Yds	Avg	Lg	TD
2023	8	8	137	601	4.4	63	4	18	165	9.2	46	0
Career	110	79	1,887	8,936	4.7	99t	82	145	1,409	9.7	75t	3

OFFENSIVE RESERVES

71-Andre Dillard (6-5, 315, 5th Year/1st with Titans, Washington State) -The 22nd overall pick in 2019 spent four years in Philadelphia before signing with the Titans in 2023. He appeared in 43 games with nine starts for the Eagles.

2023 G/GS: 8/7, Career G/GS: 51/16

WR 14-Colton Dowell (6-3, 312, Rookie, Tennessee-Martin) - The seventh-round pick and native of Lebanon, Tenn., appeared in 47 collegiate games and totaled 177 receptions for 2,796 yards and 19 touchdowns.

 G
 GS
 Rec
 Yds
 Avg
 Lg
 TD

 2023/Career
 3
 0
 0
 0
 0

- C/G 62-Corey Levin (6-4, 307, 5th Year/5th with Titans, Chattanooga) A sixth-round pick in 2017, Levin re-joined the Titans in 2021 after being claimed off waivers from the N.Y. Jets. He also spent time with the Broncos, Bears and Patriots. His 17 games played and three starts in 2022 were career highs. 2023 G/GS: 7/0, Career G/GS: 52/4
- QB 8-Will Levis (6-4, 229, Rookie, Kentucky) The second-round pick (33rd overall) spent two years at Kentucky after beginning his collegiate career at Penn State. He was 17-7 as a starter at Kentucky, passing for 5,233 yards and 43 touchdowns with 11 additional rushing touchdowns.

 G
 GS
 Att
 Cmp
 Pct
 Yds
 TD
 Int
 Lg
 Sk
 Rate

 '23/Career
 2
 2
 68
 41
 60.3
 500
 4
 1
 61
 6
 96.4

WR 11-Chris Moore (6-1, 200, 8th Year/1st with Titans, Cincinnati) - A fourth-round pick in 2016, Moore spent five seasons with the Ravens before playing with the Texans from 2021-22. He had a career-best 48 receptions and 548 yards in 2022.

	G	GS	Rec	Yds	Avg	Lg	טו
2023	8	2	6	169	28.2	49	0
Career	97	15	122	1,455	11.9	67t	8

WR 18-Kyle Philips (5-11, 189, 2nd Year/2nd with Titans, UCLA) - The fifth-round receiver was limited to four games as a rookie due to injuries. At UCLA, he totaled 163 receptions for 1,821 yards and 17 touchdowns, and he added 25 punt returns for 496 yards (19.8 avg.) and two scores.

	G	GS	Rec	Yds	Avg	Lg	TD
2023	4	0	8	98	12.3	24	0
Career	8	0	16	176	11.0	24	0

- OL 75-<u>Dillon Radunz</u> (6-6, 301, 3rd Year/3rd with Titans, North Dakota State) The 2021 second-round draft pick appeared in 23 games with five starts in his first two seasons, including four starts in 2022. He started 32 career games at left tackle in college.
 2023 G/GS: 7/2, Career G/GS: 30/7
- RB 32-Tyjae Spears (5-11, 195, Rookie, Tulane) The third-round pick appeared in 33 games with 20 starts at Tulane, totaling 2,910 yards and 31 touchdowns on 427 carries and adding 48 receptions for 564 yards and three scores. He ended his career as the school's all-time leader in yards per carry (6.8).

 G
 GS
 Att
 Yds
 Avg
 Lg
 TD
 Rec
 Yds
 Avg
 Lg
 TD

 '23/Career
 8
 0
 39
 216
 5.5
 23
 1
 22
 124
 5.6
 48
 0

WR 15-Nick Westbrook-Ikhine (6-2, 211, 4th Year/4th with Titans, Indiana) - The former undrafted free agent emerged as a regular on offense in 2021, and in 2022, he set a career high in games (17) and starts (13).

	G	GS	Rec	Yds	Avg	Lg	טו
2023	8	4	18	224	12.4	33t	3
Career	55	25	84	1,130	13.5	63t	10

TE 81-Josh Whyle (6-7, 248, Rookie, Cincinnati) - The fifth-round pick appeared in 52 games with 20 starts over five seasons at Cincinnati, catching 88 passes for 1,062 yards. His 15 career touchdown grabs set the Bearcats' school record for a tight end.

 G
 GS
 Rec
 Yds
 Avg
 Lg
 TD

 2023/Career
 7
 1
 4
 44
 11.0
 24
 1

QB 7-Malik Willis (6-1, 219, 2nd Year/2nd with Titans, Liberty) - The 2022 third-rounder appeared in eight games with three starts as a rookie. In college, he spent three years at Liberty after transferring from Auburn, and during two seasons as Liberty's starter (2020-21), he led the FBS with 74 total passing (47) and rushing (27) touchdowns.

	G	GS	Att	Cmp	PCt	Yds	טו	Int	Lg	Sk Rate
2023	3	0	5	4	80.0	74	0	0	48	4 118.8
Career	11	3	66	35	53.0	350	0	3	48	14 49.4

SPECIALISTS

LS 46-Morgan Cox (6-4, 233, 14th Year/3rd with Titans, Tennessee) - Cox earned his fifth Pro Bowl berth in 2022. He was signed as an unrestricted free agent in 2021 after playing his first 11 seasons in Baltimore, where he was selected to four Pro Bowls.

2023 G/GS: 8/0, Career G/GS: 207/0

REGULAR TITANS LINEUP

6-Nick Folk (6-1, 225, 16th Year/1st with Titans, Arizona) - Folk spent 15 previous seasons with Dallas (2007-09), New York Jets (2010-2016), Tampa Bay (2017) and New England (2019-22) before a 2023 trade sent him from the Patriots to the Titans. He holds the NFL record for consecutive field goals made (64) under 50 yards.

	G	FGM	FGA	Pct	Lg	XPM	XPA	Pts Pts
2023	8	19	19	100.0	53	13	13	70
Career	219	372	445	83.6	56	471	486	1,587

P 4-Ryan Stonehouse (5-10, 193, 2nd Year/2nd with Titans, Colorado State) - The undrafted rookie was named second-team All-Pro in 2022 after setting the NFL record for gross punting average (53.1) as well as the record for rookie net punting average (44.0).

	G	Punt	Yds	Avg	TB	In20	Lg	Blk	NetAvg
2023	8	34	1,777	52.3	5	18	74	0	43.5
Career	25	124	6,556	52.9	14	48	74	0	43.9

DEFENSIVE STARTERS

DE 96-Denico Autry (6-5, 285, 10th Year/3rd with Titans, Mississippi State) - Originally a rookie free agent with the Raiders in 2014, he played for the Raiders (2014-17) and Colts (2018-20) before joining the Titans in 2021. His 17 sacks from 2021-22 led the Titans, as did his eight sacks in 2022.

	GP	GS	Tackle	Sack	QBP	TFL	Int	PD	FF	FR
2023	8	7	27	5.0	22	5	0	3	1	0
Career	133	82	302	52.5	164	73	0	32	6	3

NT 93-Teair Tart (6-2, 304, 4th Year/4th with Titans, Florida International) -Originally an undrafted free agent in 2020, his production increased in each of his first three seasons, including career highs with 16 starts, 34 tackles and 1.5 sacks in 2022.

	GP	GS	Tackle	Sack	QBP	TFL	Int	PD	FF	FR
2023	6	4	12	0.0	9	3	0	0	0	0
Career	40	31	67	1.5	36	11	1	7	Ω	1

OT 98-<u>Jeffery Simmons</u> (6-4, 305, 5th Year/5th with Titans, Mississippi State) - The 19th overall draft pick in 2019 appeared in 56 games with 54 starts in his first four seasons. From 2020-22, he led the team with 19 sacks, including 7.5 sacks in 2022. He earned Pro Bowl berths in 2021 and 2022.

	GP	GS	Tackle	Sack	QBP	TFL	Int	PD	FF	FR
2023	8	8	32	4.5	28	7	0	0	1	0
Career	64	62	228	25.5	163	33	0	19	3	3

OLB 49-Arden Key (6-5, 240, 6th Year/1st with Titans, Louisiana State) - The former third-round pick signed in Tennessee in 2023 following stops in Oakland/Las Vegas (2018-20), San Francisco (2021) and Jacksonville (2022). He totaled 14 sacks in 71 career games before arriving in Tennessee.

	GP	GS	Tackle	Sack	QBP	TFL	Int	PD	FF	FR
2023	8	3	14	2.5	31	2	0	1	0	0
Career	79	16	112	16.5	149	20	Ω	6	Ω	1

LB 2-Azeez Al-Shaair (6-2, 228, 5th Year/1st with Titans, Florida Atlantic) The former undrafted free agent signed with the Titans in 2023 after appearing in 56 games with 31 starts in four seasons with the 49ers (2019-22).

	GP	GS	Tackle	Sack	QBP	TFL	Int	PD	FF	FR
2023	8	8	83	1.0	6	4	0	3	0	1
Career	64	39	274	3.0	15	15	2	10	2	4

LB 50-Jack Gibbens (6-3, 242, 2nd Year/2nd with Titans, Minnesota) - The 2022 undrafted rookie appeared in four games with one start in 2022. In college, he posted 92 tackles in one season at Minnesota (2021) after playing four seasons at Abilene Christian (2017-20).

	GP	GS	Tackle	Sack	QBP	IFL	Int	עץ	FF	FR
2023	8	8	58	1.0	4	2	0	1	0	0
Career	13	10	85	1.0	4	2	1	2	0	0

OLB 58-<u>Harold Landry III</u> (6-2, 252, 6th Year/6th with Titans, Boston College)

- The 41st overall draft pick in 2018 totaled a team-high 31 sacks from 201821. He started every game for the third consecutive season in 2021 and led the defense with a career-high 12 sacks, earning his first Pro Bowl berth. He missed the entire 2022 campaign while on injured reserve.

	GP	GS	Tackle	Sack	QBP	TFL	Int	PD	FF	FR
2023	8	5	23	4.0	16	5	0	0	0	0
Career	72	57	294	35.0	143	35	2	8	3	2

O-Sean Murphy-Bunting (6-0, 195, 5th Year/1st with Titans, Central Michigan) - The 2019 second-rounder spent his first four seasons in Tampa Bay before signing with the Titans in 2023. In 53 career games with the Bucs, he notched 36 starts and six interceptions.

	GP	GS	Tackle	Sack	QBP	TFL	Int	PD	FF	FR
2023	8	8	32	0.0	1	0	1	4	2	1
Career	61	44	210	1.0	8	6	7	25	6	2

21-Roger McCreary (5-11, 190, 2nd Year/2nd with Titans, Auburn) - The 2022 second-rounder started all 17 games as a rookie and ranked third on the team with 85 tackles. He was a two-year starter at Auburn, where he compiled six interceptions and 35 passes defensed in 42 games (23 starts).

	GP	GS	Tackle	Sack	QBP	TFL	Int	PD	FF	FR
2023	6	3	31	2.0	4	3	0	0	1	0
Career	23	20	115	2.0	5	5	1	8	1	0

37-<u>Amani Hooker</u> (5-11, 210, 5th Year/5th with Titans, Iowa) - The 2019 fourth-round pick played in 53 games with 24 starts in his first four seasons. His six total interceptions from 2020-22 ranked second on the team. Injuries limited him to nine games in 2022.

	GP	GS	Tackle	Sack	QBP	TFL	Int	PD	FF	FR
2023	7	7	45	0.0	1	3	1	4	0	0
Career	60	31	210	0.0	5	6	7	19	2	1

CB 26-Kristian Fulton (5-11, 197, 4th Year/4th with Titans, Louisiana State)
- The 2020 second-rounder appeared in 30 games with 26 starts over his first three seasons, totaling four interceptions and 20 passes defensed. He produced 48 tackles and one interception in 2022.

	GP	GS	Tackle	Sack	QBP	TFL	Int	PD	FF	FR
2023	7	7	37	0.0	0	2	0	5	0	0
Career	37	33	141	1.0	1	6	4	25	1	1

DEFENSIVE RESERVES

CB 23-<u>Tre Avery</u> (5-11, 181, 2nd Year/2nd with Titans, Rutgers) - The undrafted rookie appeared in 14 games with three starts in 2022 and led the team with nine passes defensed. At Rutgers, he played 35 games with 22 starts and totaled four career interceptions.

	GP	GS	Tackle	Sack	QBP	IFL	Int	עץ	<u> </u>	<u>FR</u>
2023	7	0	14	0.0	0	1	0	1	0	0
Career	21	3	37	0.0	0	2	0	10	0	0

S 38-<u>Terrell Edmunds</u> (6-1, 217, 6th Year/1st with Titans, Virginia Tech) -The 28th overall draft pick in 2018 spent five seasons with the Steelers before signing with the Eagles in 2023. He was acquired by the Titans in a trade on Oct. 23, 2023.

	GP	GS	Tackle	Sack	QBP	TFL	Int	PD	FF	FR
2023	9	4	31	0	0	0	0	0	1	0
Career	88	79	436	5.0	19	15	5	26	1	1

OLB 51-<u>Trevis Gipson</u> (6-4, 263, 4th Year/1st with Titans, Tulsa) - Gipson was signed as a free agent prior to the 2023 season after spending the first three seasons of his career in Chicago, where he totaled 10 sacks in 40 games.

	GP	GS	Tackle	Sack	QBP	TFL	Int	PD	FF	FR
2023	6	0	6	1.0	6	0	0	0	1	0
Carpor	46	10	78	11 0	50	11	Λ	5	6	1

DL 90-Naquan Jones (6-3, 313, 3rd Year/3rd with Titans, Michigan State) -As an undrafted rookie in 2021, he recorded five starts and 2.5 sacks in 13 games. He followed that with one sack in 11 games (one start) in 2022.

	GP	GS	Tackle	Sack	QBP	TFL	Int	PD	FF	FR
2023	8	1	8	0.0	4	0	0	0	0	0
Career	32	7	53	3.5	11	6	0	2	0	0

DB 24-<u>Elijah Molden</u> (5-10, 192, 3rd Year/3rd with Titans, Washington) - The third-round draft pick (100th overall) appeared in 16 games as a rookie in 2021, including seven starts in sub-packages. He was limited to two games and one start in 2022 due to two separate stints on injured reserve.

	GP	GS	Tackle	Sack	QBP	TFL	Int	PD	FF	FR
2023	6	3	31	0.0	1	1	0	1	0	0
Career	24	11	96	0.0	8	5	1	5	1	1

DT 95-Kyle Peko (6-1, 305, 5th Year/2nd with Titans, Oregon State) - Peko rejoined the Titans during the 2023 preseason. He previously spent 2021 in Tennessee in addition to stints with the Broncos (2016-17, 2019), Bills (2018-19), Colts (2019) and Raiders (2022).

	GP	GS	Tackle	Sack	QBP	TFL	Int	PD	FF	FR
2023	8	7	11	0.0	0	2	0	0	0	0
Career	37	10	45	2.0	5	4	0	1	1	0

LB 56-Monty Rice (6-0, 233, 3rd Year/3rd with Titans, Georgia) - The Huntsville, Ala., native was selected in the third round of the 2021 NFL Draft after four seasons at Georgia (2017-20). In 2022, he appeared in 13 games with six starts, and his 63 tackles ranked fourth on the team.

	GP	GS	Tackle	Sack	QBP	TFL	Int	PD	FF	FR
2023	8	0	0	0.0	0	0	0	0	0	0
Career	31	10	93	0.0	3	4	Ο	2	0	0

OLB 99-Rashad Weaver (6-4, 259, 3rd Year/3rd with Titans, Pittsburgh) - The fourth-round pick recovered from a season-ending injury in 2021 to appear in 16 games in 2022, when his 5.5 sacks ranked fourth on the team.

	GP	GS	Tackle	Sack	QBP	TFL	Int	PD	FF	<u>FR</u>
2023	7	0	5	0.0	1	1	0	0	0	0
Career	25	4	34	5.5	40	8	0	6	2	1

LAST WEEK VS. THE STEELERS



Week 9: Titans 16, Steelers 20 Thursday, Nov. 3, 2023 • 8:15 p.m. EDT • Acrisure Stadium



In Week 9 of the 2023 season, the Titans traveled to Pittsburgh to take on the Steelers on Thursday Night Football and fell by a score of 20-16.

The Steelers scored a touchdown on the opening drive of the game. Pittsburgh drove down the field with a 10-play, 78-yard drive ending in a 10-yard touchdown run by RB Najee Harris to give the Steelers the early 7-0 lead.

The Titans answered with a 36-yard field goal by K Nick Folk after a 14-play, 72yard drive that included four penalties by the Pittsburgh defense and a fourth-and-one conversion by RB Derrick Henry.

Later in the second quarter, Tennessee took the lead as Henry scored on a twoyard touchdown run to make it 10-7. The third-down run capped an 11-play, 73-yard drive highlighted by passes of 17 yards and 23 yards by QB Will Levis.

The Steelers immediately answered with a 29-yard field goal by K Chris Boswell to tie the game at 10-10 with 1:16 remaining in the half.

Levis then guided the offense back into field goal territory with four completions for 56 yards including a pair of completions to WR Kyle Philips for 45 yards. Folk made the 36-yard attempt as time expired to go into halftime with a 13-10 lead.

Pittsburgh tied the game with 5:41 left in the third quarter on a 30-yard Boswell field goal that capped a 15-play, 75-yard drive.

The Titans then reclaimed the lead on a 48-yard field goal by Folk to make it 16-13 with 19 seconds left in the third quarter. The nine-play, 45-yard drive was highlighted by a 23-yard connection between Levis and Henry.

The Steelers then mounted a comeback stringing together a 11-play, 92-yard touchdown drive with 4:02 left in the game to take the 20-16 lead. QB Kenny Pickett found WR Diontae Johnson for a 32-yard gain to put the Steelers at the Tennessee 23-yard line. RB Jaylen Warren then ran 22 yards to the one-yard line. Pickett found Johnson for the score.

Tennessee was unable to answer as a fourth down pass to WR Treylon Burks on the next possession fell incomplete

The Titans defense came up with a three-and-out to give the offense a chance with 1:44 left in the game. Levis drove the team down to the Pittsburgh 19-yard line on five completions for 69 yards including a 29-yard pass to WR Chris Moore and two completions for 23 yards to TE Chig Okonkwo. But in the final seconds Levis was intercepted by LB Kwon Alexander to end the game.

SCORING						
	1	2	3	4	Final	
Tennessee	3	10	3	0	16	
Pittsburgh	7	3	3	7	20	

IEAW	SCORING PLAT	I IIVI 🗀	
Steelers	N.Harris 10 yd. run (C.Boswell kick)	1-10:11	
Titans	N.Folk 36 yd. Field Goal	1-2:48	
Titans	D.Henry 2 yd. run (N.Folk kick)	2-6:35	
Steelers	C.Boswell 29 yd. Field Goal	2-1:16	
Titans	N.Folk 36 yd. Field Goal	2-0:00	
Steelers	C.Boswell 30 yd. Field Goal	3-5:41	
Titans	N.Folk 48 yd. Field Goal	3-0:19	
Steelers	D.Johnson 3 yd. pass from K.Pickett (C.Boswell kick)	4-4:02	

Missed FGs: None Attendance: 65,969 Time of Game: 3:12

Weather: 40°, Mostly Clear, Wind S 5 mph

SCODING DLAV

Referee: John Hussey

CLICK TO WATCH HIGHLIGHTS

TIME



TEAM STATISTICS

	Titans	Steelers
TOTAL FIRST DOWNS	23	22
THIRD DOWN EFFICIENCY	3-13-23.1% 6	-12-50.0%
FOURTH DOWN EFFICIENCY	1-2-50.0%	0-0-0.0%
TOTAL NET YARDS	340	326
Plays - Avg.	68-5.0	60-5.4
NET YARDS RUSHING	105	166
Rushes - Avg.	25-4.2	30-5.5
NET YARDS PASSING	235	160
Sacks - Yards Lost	4-27	0-0
PASS ATT-COMP-INT	39-22-1	30-19-0
PUNTS - Avg.	3-57.0	4-50.0
Net Punting Average	52.7	48.3
PUNT RETURNS - Yards	2-7	2-13
KICKOFF RETURNS - Yards	2-46	2-42
INTERCEPTIONS - Yards	0-0	1-0
PENALTIES Number and Yards	7-51	10-80
FUMBLES Number and Lost	0-0	0-0
TOUCHDOWNS	1	2
EXTRA POINTS Made-Attempts	1-1	2-2
RED ZONE EFFICIENCY	1-4-25%	2-4-50%
GOAL TO GO EFFICIENCY	1-1-100%	2-3-67%
SAFETIES	0	0
GIVEAWAYS	1	0
TAKEAWAYS	0	1
TIME OF POSSESSION	31:09	28:51

TITANS STARTERS			STEELERS STARTERS						
OFFENSE	DEFENS	SE	OFFEN	SE	DEFEN	NSE			
WR 16 T.Burks	DE 96	6 D.Autry	WR 18	D.Johnson	DT 9	97 C.Heyward			
TE 88 T.Wesco	DT 98	3 J.Simmons	LT 65	D.Moore	DT 5	57 M.Adams			
TE 85 C.Okonkwo	DE 9	5 K.Peko	LG 73	I.Seumalo	DE 9	99 L.Ogunjobi			
LT 71 A.Dillard	OLB 49	9 A.Key	C 61	M.Cole	LOLB 9	90 T.Watt			
LG 77 P.Skoronski	ILB 2	A.Al-Shaair	RG 78	J.Daniels	LILB 5	55 C.Holcomb			
C 55 A.Brewer	ILB 50	J.Gibbens	RT 77	B.Jones	RILB 5	50 E.Roberts			
RG 60 D.Brunskill	DB 24	4 E.Molden	WR 11	A.Robinson	ROLB 5	56 A.Highsmith			
RT 78 N.Petit-Frere	CB 0	S.Murphy-Bunting	WR 14	G.Pickens	LCB 2	20 P.Peterson			
WR 10 D.Hopkins	CB 26	6 K.Fulton	QB 8	K.Pickett	RCB 2	24 J.Porter			
QB 8 W.Levis	S 38	3 T.Edmunds	FB 83	Co.Heyward	SS 3	31 K.Neal			
RB 22 D.Henry	S 3	7 A.Hooker	RB 22	N.Harris	S 2	23 D.Kazee			

TITANS INDIVIDUAL STATISTICS

Rushing	Att	Yds	Avg	Lg	TD
D.Henry	17	75	4.4	15	1
T.Spears	5	18	3.6	8	0
D.Hopkins	1	5	5.0	5	0
T.Burks	1	5	5 0	5	0
W.Levis	1	2	2.0	2	0
Total	25	105	4.2	15	1

Passing	Att	Cmp	Yds	TD	Lg	IN	Rt
W.Levis	39	22	262	0	29	1	66.4
Total	39	22	262	0	29	1	66.4

Receiving	No	Yds	Avg	Lg	TD
K.Philips	4	68	17.0	24	C
D.Hopkins	4	60	15.0	29	C
T.Spears	4	4	1.0	8	C
C.Okonkwo	3	28	9.3	12	(
D.Henry	3	27	9.0	23	(
T.Burks	2	23	11.5	21	(
C.Moore	1	29	29.0	29	(
N.Westbrook-Ikhi	ne 1	23	23.0	23	(
Total	22	262	11.9	29	(
Interceptions	No	Yds	Avg	Lg	TD

Leading Tacklers (Press Box Totals)

A.Al-Shaair 10-2-8; A.Hooker 7-6-1; J.Simmons 7-4-3

Sacks: None FF: None FR: None

STEELERS INDIVIDUAL STATISTICS

Rushing	Att	Yds	Avg	Lg	TD
J.Warren	11	88	8.0	22	0
N.Harris	16	69	4.3	25	1
C.Austin	2	10	5.0	8	0
K.Pickett	1	-1	-1.0	-1	0
Total	30	166	5.5	25	1

Passing	Att	Cmp	Yds	TD	Lg	IN	Rt
K.Pickett	30	19	160	1	32	0	88.2
Total	30	19	160	1	32	0	88.2

Receiving	No	Yds	Avg	Lg	TD
D.Johnson	7	90	12.9	32	1
J.Warren	3	25	8.3	9	0
Co.Heyward	2	16	8.0	11	0
N.Harris	2	7	3.5	4	0
G.Pickens	2	-1	-0.5	2	0
A.Robinson	1	10	10.0	10	0
D.Washington	1	7	7.0	7	0
M.Boykin	1	6	6.0	6	0
Total	19	160	8.4	32	1

Interceptions	No	Yds	Avg	Lg	TD
K.Alexander	1	0	0.0	Ō	0

Leading Tacklers (Press Box Totals)

E.Roberts 9-4-5: K.Neal 7-3-4

Sacks: A.Highsmith 2; M.Golden 1; T.Watt 1

FF: None FR: None

NOTES FROM LAST WEEK'S GAME

TEAM NOTES

- The Titans played their first of three consecutive road contests. In Week 10, they will travel to face the Tampa Bay Buccaneers (Nov. 12), followed by a trip to Jacksonville to meet the division-rival Jaguars (Nov. 19)
- ➤ The Titans defense allowed the Steelers to accumulate only 160 net passing yards. That was the fewest by a Titans opponent since the defense allowed only 152 net passing yards at Houston on Oct. 30, 2022
- The defense allowed 326 total yards by the Steelers, which was the second-lowest total by a Titans opponent through eight games in 2023 (211 by Cincinnati on Oct. 1).
- For the fifth time in 2023, the Titans scored on their opening possession. All five drives have resulted in field goals. At Pittsburgh, they moved the ball 72 yards on 14 plays, and **Nick Folk** made a 36-yard field goal to cap the series.
- The Titans won the time-of-possession battle for the fifth time in 2023, holding the ball for 31 minutes and 9 seconds against the Steelers.
- The 10 penalties by the Steelers were the most by a Titans opponent since the Eagles committed 12 penalties on Dec. 4, 2022.

ILB AZEEZ AL-SHAAIR

Led the team in tackles for the fourth consecutive week. He totaled 10 tackles and added a pass defensed.

WR TREYLON BURKS

Posted two receptions for 23 yards.

🕡 TennesseeTitans.com/Media

Caught a 21-yard pass from Will Levis from the Titans' eight-yard line in the fourth quarter.

K NICK FOLK

- Made all three field goal attempts and his only extra point attempt. He made a 36-yard field goal in the first quarter, another 36-yard field goal as time expired in the second quarter, and a 48-yarder in the third quarter.
- Registered his 51st career game with three or more field goals.
- Improved his streak to 27 consecutive field goals made, which is the second-longest streak of his 16-year career (36 from 2020-21).
- With his 36-yard field goal in the first quarter, he set a new NFL record for the most consecutive field goals made under 40 yards. It was his 71st such field goal without a miss, breaking the mark established by Justin Tucker from 2016 to 2020. His second field goal of the evening increased the streak to 72. Folk's most recent miss from under 40 yards was a 31-yarder against New England on Oct. 5, 2017, when he played for the Tampa Bay Buccaneers.
- He has made 19 consecutive field goals as a member of the Titans, which is tied for the fifth-longest such streak in franchise history. The team record is 20 consecutive field goals, first established by Al Del Greco (1998-99) and later matched three times by Rob Bironas (2007-08, 2010, 2011-12). Bironas also had a streak of 19 straight field goals in 2007, as did Ryan Succop from 2016 to 2017.
- His 19 consecutive field goals are the most in franchise history to start a season.

CB KRISTIAN FULTON

- Totaled five tackles, one tackle for loss and one pass defensed.
- Registered his second career game with at least five tackles, one tackle for loss and one pass defensed (Sept. 25, 2022 vs. Las Vegas).

RB DERRICK HENRY

- Led the team with 75 rushing yards and one touchdown on 17 carries. He added three receptions for 27 yards to give him 102 total scrimmage yards.
- Scored on a two-yard run in the second quarter to give him a franchise-best 82 career rushing touchdowns, including four touchdowns in 2023. He tied Corey Dillon (82) for the 18th highest total in NFL history. His 85 total career NFL touchdowns (three receiving) are also a franchise record.
- Tallied his third consecutive game with 100 or more scrimmage yards and his 47th career game (regular season) with 100-plus scrimmage yards. In doing so, he surpassed Chris Johnson (46) for the second-

- most 100-yard scrimmage games in franchise history behind only **Eddie George** (54).
- Caught a screen pass for a 23-yard gain in the third quarter.

S AMANI HOOKER

Tied for second on the team with seven tackles.

WR Deandre Hopkins

- Tied for the team lead with four receptions for 60 yards. He added a five-yard rushing attempt.
- Converted a first-and-23 with a 29-yard reception in the first quarter.
- Extended his streak to 153 consecutive games with a reception—every game he has played since he entered the NFL. It is the longest active streak in the NFL. Hopkins' streak is the fourth-longest in NFL history to begin a career behind only Marvin Harrison (190 consecutive games), Keyshawn Johnson (167) and Marshall Faulk (158).
- Increased his season totals to 35 receptions for 564 yards, each of which lead the team through eight games. In the franchise's "Titans era," which began in 1999, his 564 receiving yards rank third through the team's first eight games of a season, trailing only **Derrick Mason's** 599 yards in 2004 and Mason's 592 yards in 2003.

QB WILL LEVIS

- Registered his second career start, becoming the 11th rookie in franchise history with two starts at quarterback. Within the franchise's "Titans era" (1999–present), he joined Vince Young (2006), Zach Mettenberger (2014), Marcus Mariota (2015) and Malik Willis (2022) as the only two-game rookie starters at quarterback.
- Completed 22 of 39 passes for 262 yards with one interception.
- Had seven completions of 20-plus yards.
- Delivered a 23-yard pass to Nick Westbrook-Ikhine during a touchdown drive in the second quarter.
- In the final minute of the first half, recorded completions of 24 and 21 yards to **Kyle Philips** on consecutive plays to help set up a field goal.
- Completed a 21-yard pass to Treylon Burks from the team's own eight-yard line in the fourth quarter.
- Tossed a 29-yard pass to **Chris Moore** in the fourth quarter.
- Led at least one scoring drive in each of his first seven quarters after entering the starting lineup on Oct. 29 against Atlanta. The streak ended in the fourth quarter at Pittsburgh.

WR CHRIS MOORE

Caught a 29-yard pass from **Will Levis** in the fourth quarter.

TE CHIG OKONKWO

> Totaled 28 yards on three receptions.

WR KYLE PHILIPS

- > Tied for the team lead with four receptions and led the team with 68 receiving yards. His yardage total established a new career high.
- In the final minute of the first half, recorded catches of 24 and 21 yards on consecutive plays to help set up a field goal.

LB MONTY RICE

Led the team and established a career high with three special teams tackles.

DT JEFFERY SIMMONS

- Posted seven tackles, including a tackle for loss.
- Entered the game on offense and served as a blocker on **Derrick Henry's** two-yard touchdown run in the second quarter.

RB TYJAE SPEARS

- Totaled 18 yards on five rushing attempts, four receptions for four yards, and two kickoff returns for 46 yards.
- Recorded a 29-yard kickoff return in the fourth quarter.

PRYAN STONEHOUSE

Averaged 57.0 gross yards and 52.7 net yards on three punts. He

NOTES FROM LAST WEEK'S GAME

placed all three punts inside the 20.

His first attempt was a 59-yarder in the second quarter, followed a 61-yarder in the third quarter and 51-yarder in the fourth quarter to pin the Steelers at their own eight-yard line.

WR NICK WESTBROOK-IKHINE

Hauled in a 23-yard pass from **Will Levis** in the second quarter during a touchdown drive.

SELECT TITANS POSTGAME QUOTES

THURSDAY NOV. 2, 2023

HEAD COACH MIKE VRABEL

How tough is it to lose again, and do you feel like Will Levis did a good job getting in a position to win late?

Yeah, you don't lose it late. There are always other things that go into it, opportunities missed or their ability to make a play when they needed to. Was good to see us continue to fight and get a stop, have an opportunity, get the ball down there. Just trying to get it in the end zone which is what we had to do. They made the play.

On the play calling on the drive to end the half

Yeah, just felt like we needed to score points right there. Been through this before in other opportunities of third and ten down there where there is not a whole lot of space. Again, yeah, whether we should have -- I just felt like getting the points right there was critical, and if we bust a run and they're back, great, we break one. Just didn't figure that was good for us.

Having failed that in Cleveland have a bearing on your not doing it tonight?

I think you always try to learn from every experience, and felt like the way that it was going, that those points were going to be critical. Didn't want to put anybody in a situation, especially the quarterback in his second start on the road in this environment. You know, again, if it was third and five and we felt like a little bit favorable down and distance, so, that's the decision that we made.

On how the offense executed in the loud environment

Fairly well. You know, again, no delay of games. And again, there were some things that we'll have to be better as far as just directionally, but I think that -- we lost so not going to sit there and glorify that and his performance. There were some good throws, some good protections. Close on a couple runs. Third down was certainly a large factor in this game.

On not being able to win on the road

Just troubling to lose, you know what I mean? Whether you're on the road or at home or in London, you lose, you put a lot into it, you play hard. I don't think we played well enough in really any phase to take control of the game when we had an opportunity. Felt like we had some momentum and couldn't capitalize on it.

How much of a challenge it was shuffling guys in and out on the offensive line?

It's an opportunity for another guy. Give Dillon (Raduz) credit for popping in there and give Corey (Levin) credit for popping in there, and Daniel Brunskill playing through and battling and competing. You know, that's how it goes.

Not having a lot of room in the red zone, was it a matter of what they were doing defensively or just lack of execution on your part, your offense?

Yeah, we'll take a look at the film. When I say a lot of room, I meant like third and ten is a tougher place to try to convert down there when there is not a whole lot of space and the safeties aren't as deep. You look at maybe two minute and we're able to throw one of those in-cuts in there that we did twice tonight, those wouldn't be there. So the reason is that you got to be better getting so that you avoid third and 10s, that you have some better drive starters down there.

What's kind of been the issue with the run defense?

Not sure. We played good run defense around here for a long time. We need to start playing better, putting our hands in people's chests. Wasn't about the offense. Like we need to -- we got to play better run defense. So again, we didn't affect the quarterback very well. We got to tackle better. Got too many loose plays, big runs. Yeah, I agree. Throw somebody around, shed a block, make a tackle.

How was Will Levis' second start?

Same way it looked for everybody. Not good enough. Same way it looked for every single person that was with the Titans tonight. That's how it goes.

On having zero sacks

You've got to win. You got to line up and win and execute. There is no secret formula. I mean, we can blitz all day. That brings challenges, we can mix pressure. But you got to lineup and you got to beat somebody, and that's what defensive football comes down to.

On if guys aren't winning their match-ups up front

Any time we can win, any time that we can have our players go and make plays, whether that's Harold (Landry III), whether that's Jeff(ery Simmons), whether that's Will (Levis), whether that's Derrick (Henry), whether that's Tyjae (Speasrs), Nick Westbrook(-Ikhine). This is what pro football is. It's about the players knowing what to do, going out there and executing and making plays. And if they don't make one, that they stay in it and they come back and they make one later to help their team win. And they don't do dumb (crap) to hurt the team. They know what to do, and they go out dumb they perform. There's nothing else to pro football. Maybe a few situations here and there, but there's nothing else. Just look around the league, fellas. Make sure they know what to do, and make sure that they're playing with effort, and they go out and you got to make plays. When they make plays, we win and that's what happened.

Do you trust you can build off of this?

No, I mean, if they were we would hit the quarterback and we would make sacks. I mean, if they were consistently doing that, then that's -- they know that. Like so we have to, you know, keep working and keep forcing them into longer yardage situations. And then, if ultimately make a decision, if you can't send four then you send five, and you're running out of guys. You can send six and that's blitz zero.

QUARTERBACK WILL LEVIS

I mean, losing sucks, especially at this level. So hard to win games, and when you got an opportunity like that to win at the end and doesn't happen, makes you feel a whole lot worse. Credit to them they made the plays when they needed to, and we didn't. Just got to get back to work.

Will, saw you sitting there with your eyes closed. What was going through your mind?

Just trying to replay in my mind a little bit of some of the things that happened. Obviously, the knee-jerk reactions are obviously a little different. Once you go back and watch the tape things are usually not as bad as they seem, or if they're really good they're not as good as they seem. Just trying to replay in the heat of the moment how I felt in that moment and what I could have done. Just needed to take a couple breaths.

What were the particular moments that came to mind?

End of the half and end of game situations specifically. Just the end of the game. Couple throws I missed here and there. That last one, just trying to make a play and how it could have turned out differently. Maybe take a shot somewhere else. But need to give him the ball. Wanted Josh [Whyle] to climb the ladder for me, and need to give him one to jump up and go play. Didn't make the play; going to do my best to make it next time.

You mentioned the end of the half on the third and ten. I guess most quarterbacks would like a chance to throw it in the end zone there because incompletion gets you the field goal and maybe there is a touchdown to be had there. Is that something you think about?

Not really. I was pumped to be able to go down and get points in that 1:16 I think it was to get down there, and just get anything I think was a win for us. Obviously want to get the touchdown but want to be smart, and I trust the coaches with their play calls and we're going to go out there and execute whatever that is.

Were you happy with how you moved the ball?

Got to finish drives. Yards don't mean anything if you don't finish those drives for sure. We're not going to force anything. We're just going to do our jobs and play the field position battle if we need to. Obviously, you want to score points, and couldn't get it done as much as we needed to tonight.

TITANS ROSTER BREAKDOWN

🗑 TennesseeTitans.com/Media

The following is a breakdown of the 53-man roster as of Nov. 5, 2023:

Years in NFL (including	g 2023):	
16th	1	First-Round Draft Picks:
14th	1	OL Peter Skoronski (2023)
12th	1	WR Treylon Burks (2022)
11th	1	CB Caleb Farley (2021) **
10th	2	T Andre Dillard (2019)
8th	2	DT Jeffery Simmons (2019)
7th	1	S Terrell Edmunds (2018)
6th	3	WR DeAndre Hopkins (2013)
5th	10	QB Ryan Tannehill (2012)
4th	6	
3rd	6	Pro Bowl Seasons:
2nd	8	LS Morgan Cox (2015-16,
1st	1	2019-20, 2022)
Rookie	10	K Nick Folk (2007)
		RB Derrick Henry (2019-20,
By Age:		2022)
20-24	20	DeAndre Hopkins (2015, 2017-
25-28	21	20)
29-32	8	DT Jeffery Simmons (2021-22)
33+	4	QB Ryan Tannehill (2019)
001	7	QD Ttyan Tanneniii (2010)
By Position:		Drafted by the Titans: 21
By Position: OL	9	Drafted by the Titans: 21
	9	_
OL		Drafted by the Titans: 21 New players in 2023: 25
OL WR	6	_
OL WR DL	6 6	New players in 2023: 25 Oldest player:
OL WR DL CB	6 6 6	New players in 2023: 25
OL WR DL CB S	6 6 6 5	New players in 2023: 25 Oldest player: K Nick Folk (11/5/84)
OL WR DL CB S ILB	6 6 6 5 4	New players in 2023: 25 Oldest player: K Nick Folk (11/5/84) Youngest player:
OL WR DL CB S ILB OLB	6 6 5 4 5 4	New players in 2023: 25 Oldest player: K Nick Folk (11/5/84)
OL WR DL CB S ILB OLB	6 6 5 4 5 4 3	New players in 2023: 25 Oldest player: K Nick Folk (11/5/84) Youngest player: OL Peter Skoronski (7/31/01)
OL WR DL CB S ILB OLB TE Specialists	6 6 5 4 5 4	New players in 2023: 25 Oldest player: K Nick Folk (11/5/84) Youngest player: OL Peter Skoronski (7/31/01) Tallest player:
OL WR DL CB S ILB OLB TE Specialists QB	6 6 5 4 5 4 3 3	New players in 2023: 25 Oldest player: K Nick Folk (11/5/84) Youngest player: OL Peter Skoronski (7/31/01)
OL WR DL CB S ILB OLB TE Specialists QB	6 6 5 4 5 4 3 3	New players in 2023: 25 Oldest player: K Nick Folk (11/5/84) Youngest player: OL Peter Skoronski (7/31/01) Tallest player:
OL WR DL CB S ILB OLB TE Specialists QB RB	6 6 5 4 5 4 3 3	New players in 2023: 25 Oldest player: K Nick Folk (11/5/84) Youngest player: OL Peter Skoronski (7/31/01) Tallest player: TE Josh Whyle (6-7) Shortest player:
OL WR DL CB S ILB OLB TE Specialists QB RB	6 6 5 4 5 4 3 3 2	New players in 2023: 25 Oldest player: K Nick Folk (11/5/84) Youngest player: OL Peter Skoronski (7/31/01) Tallest player: TE Josh Whyle (6-7)
OL WR DL CB S ILB OLB TE Specialists QB RB By Draft Round: First Round	6 6 5 4 5 4 3 3 2	New players in 2023: 25 Oldest player: K Nick Folk (11/5/84) Youngest player: OL Peter Skoronski (7/31/01) Tallest player: TE Josh Whyle (6-7) Shortest player: DB Eric Garror (5-8)
OL WR DL CB S ILB OLB TE Specialists QB RB By Draft Round: First Round Second Round	6 6 5 4 5 4 3 3 2	New players in 2023: 25 Oldest player: K Nick Folk (11/5/84) Youngest player: OL Peter Skoronski (7/31/01) Tallest player: TE Josh Whyle (6-7) Shortest player:
OL WR DL CB S ILB OLB TE Specialists QB RB By Draft Round: First Round Second Round Third Round	6 6 5 4 5 4 3 3 2	New players in 2023: 25 Oldest player: K Nick Folk (11/5/84) Youngest player: OL Peter Skoronski (7/31/01) Tallest player: TE Josh Whyle (6-7) Shortest player: DB Eric Garror (5-8) * Injured Reserve
OL WR DL CB S ILB OLB TE Specialists QB RB By Draft Round: First Round Second Round Third Round Fourth Round	6 6 5 4 5 4 3 3 2	New players in 2023: 25 Oldest player: K Nick Folk (11/5/84) Youngest player: OL Peter Skoronski (7/31/01) Tallest player: TE Josh Whyle (6-7) Shortest player: DB Eric Garror (5-8) * Injured Reserve
OL WR DL CB S ILB OLB TE Specialists QB RB By Draft Round: First Round Second Round Third Round Fourth Round Fifth Round	6 6 5 4 5 4 3 3 2 7 7 6 7 3	New players in 2023: 25 Oldest player: K Nick Folk (11/5/84) Youngest player: OL Peter Skoronski (7/31/01) Tallest player: TE Josh Whyle (6-7) Shortest player: DB Eric Garror (5-8) * Injured Reserve
OL WR DL CB S ILB OLB TE Specialists QB RB By Draft Round: First Round Second Round Third Round Fourth Round Fifth Round Sixth Round	6 6 5 4 5 4 3 3 2 7 7 6 7 3 3 3	New players in 2023: 25 Oldest player: K Nick Folk (11/5/84) Youngest player: OL Peter Skoronski (7/31/01) Tallest player: TE Josh Whyle (6-7) Shortest player: DB Eric Garror (5-8) * Injured Reserve

States that produced the most current Titans (high school location):

Florida - 7 (Azeez Al-Shaair, Derrick Henry, Anthony Kendall, Chris Moore, Nicholas Petit-Frere, Rashad Weaver, Nick Westbrook-Ikhine)

Georgia - 5 (Chris Hubbard, Arden Key, Corey Levin, Chig Okonkwo, Malik Willis)

California - 5 (Daniel Brunskill, Nick Folk, Kyle Peko, Kyle Philips, Ryan Stonehouse)

Texas - 4 (Aaron Brewer, Jack Gibbens, Trevis Gipson, Ryan Tannehill)

Universities that produced the most current Titans:

Cincinnati - 2 (Chris Moore, Josh Whyle)

Clemson - 2 (DeAndre Hopkins, K'Von Wallace)

lowa - 2 (Amani Hooker, Jaleel Johnson)

Louisiana State - 2 (Kristian Fulton, Arden Key)

Maryland - 2 (Jaelyn Duncan, Chig Okonkwo)

Mississippi State - 2 (Denico Autry, Jeffery Simmons)

NEW FACES IN 2023

The following lists include executives, coaches and players who joined the Titans after the 2022 season ended. Players listed include only players on the 53-man roster.

General Manager and Assistant General Managers

Ran Carthon General Manager

Chad Brinker Assistant General Manager, Strategy
Anthony Robinson Assistant General Manager, Personnel

Coaching Staff

Justin Hamilton
Chris Harris
Defensive Quality Control Assistant Coach
Defensive Passing Game Coordinator
Matt Jones
Anthony Levine
Lo Locust
Offensive Line Assistant Coach
Special Teams Assistant Coach
Defensive Quality Control Assistant Coach

Charles London

Justin Outten

Defensive Quality Control Assistant Coach
Offensive Passing Game Coordinator
Run Game Coordinator

Tom Quinn Special Teams Assistant Coach Haley Roberts Sports Performance Assistant

Luke Stocker Offensive Assistant

Veteran Players with Two or More Years of Experience

OL T
•
_
S
K
LB
OLB
WR
OL
DT
OLB
WR
CB
DT
S
TE

Draft Picks (Round)

Peter Skoronski (1)	OL
Will Levis (2)	QB
Tyjae Spears (3)	RB
Josh Whyle (5)	TE
Jaelyn Duncan (6)	OL
Colton Dowell (7)	WR

Undrafted Rookies (R) and First-Year Free Agents (1)

As of Nov. 5, 2023



The 2023 Titans draft class: (top row, left to right) OL Peter Skoronski, TE Josh Whyle, OL Jaelyn Duncan, (bottom row, left to right) WR Colton Dowell, QB Will Levis, RB Tyjae Spears

2023 SCHEDULE NOTES

SEASON NOTES

- PLAYOFF OPPONENTS: The Titans have eight total games against seven playoff teams from last season. They play three division champions from 2022, including home games against Cincinnati (Oct. 1) and Jacksonville (Jan. 6 or 7) and visits to Tampa Bay (Nov. 12) and Jacksonville (Nov. 19). The four contests against 2022 wild card qualifiers include home dates with the Los Angeles Chargers (Sept. 17) and Seattle Seahawks (Dec. 24), a road game against Miami (Dec. 11), and a game in London against Baltimore (Oct. 15). The eight games against reigning playoff clubs are one more than the number the Titans had in 2022.
- NATIONAL TV APPEARANCES: The Titans are currently scheduled for three nationally-televised games. Their game in London against Baltimore (Oct. 15) will air on NFL Network. In primetime, they play at Pittsburgh on Thursday Night Football (Nov. 2 on Prime Video) and at Miami on Monday Night Football (Dec. 11 on ESPN).
- ➤ TV BREAKDOWN: Excluding their Week 18 matchup with the Jaguars, which has not yet been assigned a television broadcasting network, the Titans are currently scheduled for 10 contests on CBS, three games on FOX, and one game each on NFL Network, ESPN and Prime Video. Due to the NFL's flex scheduling, some contests could be moved to a different network from the one appearing on the initial schedule.
- TIME (ZONE) TRAVEL: Outside of their trip to London, the Titans stay in either the central time zone (13 games) or eastern time zone (six) for the duration of 2023, including the preseason. The farthest west they travel is Houston.
- HIGH NOON: During the regular season, 13 of the Titans' games are currently scheduled for Sundays at noon CT, with 11 total contests subject to flex scheduling.
- THREE GAMES BASED UPON 2022 FINISH: Every NFL team has two intraconference games and one interconference matchup based on the previous year's standings. As a result of the Titans' second-place finish in 2022, they host the AFC West's second-place Chargers (Sept. 17) and the NFC West's second-place Seattle Seahawks (Dec. 24). They visit the AFC East's runner-up Dolphins (Dec. 11). Overall, the Titans' strength of schedule is .448 (127-157-4) based upon their opponents' combined 2022 record, which is the 28th most difficult in the NFL.
- FACING TOP OFFENSES AND DEFENSES: The Titans face four of the NFL's top 10 offenses from last season: Cincinnati (Oct. 1, eighth-overall offense), Jacksonville (Nov. 19 and Jan. 6-7, 10th), the Los Angeles Chargers (Sept. 17, ninth) and Miami (Dec. 11, sixth). They also contend with three of the top 10 defenses from 2022: Baltimore (Oct. 15, tied-ninth overall defense), New Orleans (Sept. 10, fifth) and Tampa Bay (Nov. 12, tied-ninth).
- VRABEL LOOKS FOR FIFTH WINNING SEASON: With a winning record in 2023, Mike Vrabel would join Bum Phillips and Jeff Fisher as the only head coaches in franchise history with at least five winning campaigns. Under Vrabel, the Titans finished with winning records each season from 2018 to 2021. Fisher holds the franchise record for head coaches with six winning seasons (1999-00, 2002-03, 2007-08), which broke the previous record of five seasons, established by Phillips (1975, 1977-80)
- VRABEL COULD PASS PHILLIPS: Entering 2023 with a record of 50-37 as head coach, including playoffs, Mike Vrabel needs 10 wins to pass Bum Phillips (59-38) for second place on the franchise's all-time wins list among head coaches. Jeff Fisher (147-126) holds the franchise record for wins.
- HEAD COACHING EXPERIENCE: The Titans will face three of the five NFL head coaches who were hired by their respective clubs in 2023: Indianapolis' Shane Steichen (Oct. 8 and Dec. 3), Carolina's Frank Reich (Nov. 26) and Houston's DeMeco Ryans (Dec. 17 and 31). Titans head coach Mike Vrabel, who joined the Titans in 2018, has the ninthlongest tenure among current head coaches.

WEEK-BY-WEEK NOTES

- WEEKS 5 & 13 vs. INDIANAPOLIS: The Titans enter 2023 with a five-game winning streak over the Colts, who are led by first-year head coach Shane Steichen. Steichen served as the offensive coordinator of the Philadelphia Eagles the last two seasons, and in 2022 he helped the team reach Super Bowl LVII. First-year Titans general manager Ran Carthon spent the majority of his three NFL seasons as a player (2004-06) with the Colts.
- ➤ WEEK 10 at TAMPA BAY: The Titans carry a three-game winning streak over the Buccaneers into the meeting. With Todd Bowles in his second season as Tampa Bay's head coach, the team moves forward at quarterback in 2023 with veterans Baker Mayfield and Kyle Trask following the offseason retirement of Tom Brady.
- ▶ WEEKS 11 & 18 vs. JACKSONVILLE: The Titans look to regain the momentum in the series after they were swept by the Jaguars in 2022 for the first time since 2005. That ended the Titans' five-game winning streak in the rivalry. In Week 18 of last season, the Jaguars defeated the Titans in Jacksonville in a matchup that decided the AFC South champion. The Jaguars are in their second campaign with Doug Pederson as head coach and their third season since selecting quarterback Trevor Lawrence with the first pick in the 2021 NFL Draft.
- ➤ WEEK 12 vs. CAROLINA: The Titans will host the Panthers at Nissan Stadium for only the third time in the regular season (2007 and 2015). The Panthers are launching a new era in 2023 with head coach Frank Reich, who previously served as the head coach at the Indianapolis Colts from 2018 to 2022. Former Alabama quarterback and Heisman Trophy winner Bryce Young was selected by the Panthers with the first pick in the 2023 NFL Draft.
- WEEK 14 at MIAMI (MONDAY NIGHT): Titans quarterback Ryan Tannehill is scheduled to make his first appearance at Hard Rock Stadium since being traded from the Dolphins to the Titans in 2019. Over his seven seasons in Miami (2012-18), he started 88 games and threw for 20,434 yards and 123 touchdowns. The Titans defense faces a Dolphins offense directed by second-year head coach Mike McDaniel that ranked sixth overall and fourth in passing in 2022. The last time the Titans traveled to Miami was the 2018 season opener, Mike Vrabel's first game as a head coach. With a duration of 7 hours and 8 minutes due to two separate weather interruptions, the 27-20 Dolphins win became the longest game in NFL history. The Titans franchise is 25-19 all-time on Monday Night Football, including a 2-0 mark against the Dolphins. In 1978, the Oilers and the Dolphins were featured in a memorable Monday night clash, a 35-30 Oilers win that included 199 yards and four rushing touchdowns by Earl Campbell.
- WEEKS 15 & 17 vs. HOUSTON: The Titans and Texans play twice in a three-week span. They have split the season series in six of the last seven years. This year the Titans face new Texans head coach DeMeco Ryans, who was hired in 2023 after serving two seasons as defensive coordinator for the San Francisco 49ers. Titans running back Derrick Henry enters the season with five consecutive games against the Texans with at least 126 rushing yards and one touchdown. The Texans drafted former Ohio State quarterback C.J. Stroud with the second overall pick in the 2023 NFL Draft. Prior to training camp, the Titans added veteran wide receiver DeAndre Hopkins, a first-round pick in 2013 who spent his first seven NFL seasons with the Texans.
- ➤ WEEK 16 vs. SEATTLE: The Titans have won two consecutive games against the Seahawks and three of the last four meetings. Most recently, Derrick Henry rushed for 182 yards and three touchdowns in a 33-30 overtime victory at Seattle on Sept. 19, 2021. Pete Carroll's 14 seasons as head coach with the Seahawks gives him the fourth-longest tenure in the NFL behind only New England's Bill Belichick, Pittsburgh's Mike Tomlin and Baltimore's John Harbaugh.

WHAT TO LOOK FOR IN 2023

WHAT TO LOOK FOR - TEAM

TennesseeTitans.com/Media

- > The franchise is in its 25th season since becoming the Titans in 1999.
- The Titans can earn their fifth playoff berth in a seven-year span.
- The Titans can earn their third division title in a four-year span. The only other stretch in franchise annals with three division titles in a four-year span was when the Oilers won the AFL East in 1960, 1961 and 1962.
- After entering 2023 with a record of 110-83 in regular season games at Nissan Stadium, the Titans need four wins at home in 2023 to exceed the 113 wins the franchise had in regular season contests at the Astrodome (113-103-2). With a record of 112-87 in the regular season and postseason combined at Nissan Stadium, the Titans began 2023 five total wins from exceeding the 116 total wins the Oilers had at the Astrodome (116-105-2). That would give the franchise more victories at Nissan Stadium than any other single venue.
- The Titans played their 200th combined regular season and postseason game at Nissan Stadium when they faced the L.A. Chargers there on Sept. 17. Their 200th regular season game at Nissan Stadium is slated for Dec. 24 against the Seattle Seahawks.

HEAD COACH MIKE VRABEL

- Mike Vrabel entered 2023 with a record of 50-37 as head coach of the Titans, including the regular season and playoffs. With 10 wins in 2023, he will pass Bum Phillips (59) for second place on the franchise's all-time list for wins by a head coach. He would trail only Jeff Fisher (147).
- Can join Jeff Fisher (six) and Jack Pardee (four) as the only head coaches to lead the franchise to at least four playoff appearances.

RB DERRICK HENRY

- After entering 2023 with 8,335 career rushing yards, he eclipsed Earl Campbell (8,574) in Week 4 for second place on the franchise's all-time career rushing list.
- Needs 1,675 rushing yards in 2023 to surpass Eddie George (10,009) as the franchise's all-time rushing leader.
- Needs 1,665 rushing yards in 2023 to reach 10,000 for his career. Thirty-one previous NFL players have reached the plateau.
- Needs 2,000 rushing yards to become the first player in NFL history to reach the mark in two different seasons.
- Needs 10 rushing touchdowns in 2023 to become the third player in NFL history to reach the mark in six consecutive seasons, joining LaDainian Tomlinson (nine) and Adrian Peterson (seven).
- With six career 200-yard rushing games, he needs one more to surpass Adrian Peterson (six) and O.J. Simpson (six) for the most such games all-time.
- Needs 1,500 rushing yards to become the fifth player in NFL history to reach the mark in four career seasons, joining Barry Sanders (five), Eric Dickerson (four), Edgerrin James (four) and Walter Payton (four).
- Needs 1,500 rushing yards and 15 rushing touchdowns to become the first player in NFL history to reach both marks in three different seasons.

WR Deandre Hopkins

- Entered 2023 with 853 career receptions for 11,298 yards. He needs 47 receptions in 2023 to reach 900 for his career (853 entering 2023). He would join 24 previous NFL players to accomplish the feat.
- With 47 catches and 702 receiving yards in 2023, he can become the seventh player to reach 900 receptions and 12,000 receiving yards within his first 11 NFL seasons, joining Marvin Harrison, Jerry Rice, Brandon Marshall, Andre Johnson, Torry Holt and Larry Fitzgerald.
- Entered the 2023 season with a streak of 145 consecutive games with a reception—every game since he has played since he entered the NFL. It is the longest active streak in the NFL. With at least one catch in his first 14 appearances of 2023, he will surpass Marshall Faulk (158) to own the third-longest such streak to begin a career in the Super Bowl era (1966–present). He would trail only Marvin Harrison (190) and Keyshawn Johnson (167).



OLB HAROLD LANDRY III

Needs eight sacks (31.0 career sacks entering 2023) to surpass Kyle Vanden Bosch (38.5) for 11th place on the franchise's all-time career sack list. He also needs nine sacks to become the franchise's 11th player to reach 40 career sacks.

DT JEFFERY SIMMONS

Can become the team's only player since 2000 to record at least three sacks and five passes defensed in four consecutive seasons.

DT JEFFERY SIMMONS & DL DENICO AUTRY

Can join Jevon Kearse (1999-01) and Brian Orakpo (2015-17) as the franchise's only players since 1999 to produce three consecutive seasons with at least seven sacks.

PRYAN STONEHOUSE

Can become the first player in history to lead the NFL in punting average in each of his first two NFL seasons.

QB RYAN TANNEHILL

- > Can produce his seventh career season with at least 3,000 passing yards and his third career season with at least 4,000 passing yards.
- Can join Warren Moon (six) and Steve McNair (four) as the only starting quarterbacks in franchise history to lead the club to the playoffs at least four times.
- Needs 3,500 passing yards to tie Warren Moon (1989–1991) for the most seasons in franchise history with at least 3,500 passing yards. Tannehill reached the mark in 2020 and 2021.
- ➤ Entered 2023 with 33,265 NFL passing yards and 212 touchdown passes. With 2,735 passing yards and 18 touchdown passes, he will join 27 previous players to reach 36,000 passing yards and 230 touchdown passes in an NFL career.
- ➢ He eclipsed Marcus Mariota (13,207) for fifth place on the franchise's all-time passing yards list. He needs 4,016 yards in 2023 to surpass Dan Pastorini (16,846) for fourth place.
- With 89 touchdown passes with the Titans entering the season, he needs eight touchdown passes in 2023 to surpass Dan Pastorini's total (96) for fourth place all-time for the franchise. With 11 touchdown passes, he will become the fourth passer in team annals to reach 100 with the team, joining Warren Moon (196), George Blanda (165) and Steve McNair (156).

GENERAL MANAGER RAN CARTHON

Ran Carthon, Assistant GMs Brinker and Robinson open 2023 Training Camp

The OTP: Exlusive Interview with Ran Carthon

Video: Ran Carthon 1-on-1 with Mike Keith

Video: Ran Carthon Introduced as Titans GM



Ran Carthon was named the 14th general manager in franchise history on Jan. 18, 2023. He joined the Titans after spending six seasons with the San Francisco 49ers, including the last two as the team's director of player personnel.

"We are excited to add Ran to our organization as our new general manager," Titans controlling owner **Amy Adams Strunk** said upon announcing the hire. "He brings a variety of valuable experiences to our team – as a former player and a successful personnel executive for multiple teams. I was impressed with his natural leadership qualities and his ability to connect with people. With talent evaluation being critical to this role, the roster they have built in San Francisco stands out. He played an important role there constructing one of our league's best teams."

Carthon arrived bringing a range of experience from multiple teams to Tennessee. While in San Francisco, he was the 49ers director of pro personnel for four seasons (2017-20) and then promoted to director of player personnel in 2021, serving in that capacity until joining the Titans. In his role as director of player personnel, Carthon was responsible for evaluating the top college prospects and assisting in the construction of the pro free agent board and evaluations. He joined the 49ers when head coach **Kyle Shanahan** and general manager **John Lynch** took over in 2017 and played a part in the team's three playoff appearances, two division titles and an NFC championship in 2019. Additionally, the 49ers had nine players account for 13 total Pro Bowl selections from 2021 (seven selections) to 2022 (six selections)—evidence of the talented roster the personnel staff amassed.

In his first offseason with the Titans, Carthon re-worked the roster adding wide receiver **DeAndre Hopkins**, tackle **Andre Dillard**, outside linebacker **Arden Key**, linebacker **Azeez Al-Shaair**, cornerback **Sean Murphy-Bunting**, tight end **Trevon Wesco** and linebacker **Luke Gifford** in free agency. In his first draft, offensive lineman **Peter Skoronski** and quarterback **Will Levis** were selected in the first two rounds.

Before joining San Francisco, Carthon spent five seasons (2012-16) with the St. Louis/Los Angeles Rams as their director of pro personnel. He entered the NFL scouting world as a pro scout with the Atlanta Falcons for four years (2008-11).

As a player, Carthon spent three seasons in the NFL (2004-06) primarily with the Indianapolis Colts, after entering the league as an undrafted college free agent. At the University of Florida, he tallied 1,353 career rushing yards over four seasons and was part of the Gators 2000 SEC Championship team.

Carthon was raised in an NFL family with his dad, Maurice, having a distinguished playing and coaching career. His father played for the New York Giants and Indianapolis Colts, and he coached for New England, New York Jets, Detroit, Dallas, Cleveland, Arizona and Kansas City.

Following his playing career, Carthon received his bachelor's degree in sociology from the University of Florida in 2008. As a member of the Rams (2013) and 49ers (2018) he was selected to participate in the NFL Career Development Symposium at the Wharton School of Business. And in 2022, he took part in the inaugural NFL coach and front office accelerator program.

Born Arandic Kornell Carthon in February of 1981, in Osceola, Ark., he attended Key West High School in Key West, Florida.

RAN CARTHON'S BACKGROUND:

2023: Tennessee Titans - General Manager

2021-22: San Francisco 49ers - Director of Player Personnel
2017-20: San Francisco 49ers - Director of Pro Personnel
2012-16: St. Louis/Los Angeles Rams - Director of Pro Personnel

2008-11: Atlanta Falcons - Pro Scout 2004-06: Indianapolis Colts* - Running Back 1999-03: University of Florida - Running Back

TITANS PLAYER PERSONNEL STAFF

Ran Carthon General Manager

Chad Brinker Assistant General Manager, Football

Strategy

Anthony Robinson.. Assistant General Manager, Personnel

Vin Marino Vice President, Football Administration

Sarah Bailey..... Director, Football Research &

Development

Brian Gardner Director, Pro Scouting

Jon Salge Director, College Scouting

Kevin Turks Assistant Director, Pro Scouting

Bryce Wasserman . Manager, Football Strategy

Mike Boni National Scout

Dale Thompson.... National Scout

Brandon Taylor . . . Pro Scout

Casey Callahan . . . Area Scout

Patrick Callaway .. Area Scout

TJ Earley..... Area Scout

Matt Miller College Scout

Tom Roth..... Area Scout

Wes Slay Area Scout

Max Curtis Coordinator, Player Personnel

Rob Riederer Coordinator, Pro Scouting

Patrick Woo Coordinator, College Scouting

Corey Cooper..... Assistant, Scouting

Mical Johnson Assistant, Scouting

Aaron Sanders.... Assistant, Scouting

Adam Bondi Lead Developer, Football Technology
Matt Iammarino . . . Assistant Developer, Analytical Football

Research

FRANCHISE GENERAL MANAGER HISTORY

Ran Carthon became the 14th general manager in franchise history when he was hired in 2023. In the "Titans era," which began in 1999, he is the team's fifth general manager.

Franchise general managers (records include postseason):

General Manager	Seasons	W	L	Т	Pct	
Ran Carthon	2023	3	5	0	.375	
Jon Robinson	2016-2022	69	47	0	.595	
Ruston Webster	2012-2015	18	46	0	.281	
Mike Reinfeldt	2007-2011	46	36	0	.561	
Floyd Reese	1994-2006	111	106	0	.512	
Mike Holovak	1989-1993	52	34	0	.605	
Ladd Herzeg	1981-1988	44	80	0	.355	
O.A. "Bum" Phillips	1975-1980	59	38	0	.608	
Sid Gillman	1973-1974	8	20	0	.286	
John Breen	1971-1972	5	22	1	.196	
Don Klosterman	1966-1969	25	30	3	.457	
Carroll Martin	1964-1965	8	20	0	.286	
Pop Ivy	1963	6	8	0	.429	
Don Suman	1961–1962	22	7	1	.750	

Note: No general manager title was held in 1960 or 1970.

^{*} Also spent time with the Green Bay Packers, Seattle Seahawks and Detroit Lions

RECENT TITANS FREE AGENCY

	2023
Free Agents Signed	Former Team
LB Azeez Al-Shaair	San Francisco
OL Daniel Brunskill	San Francisco
OL Andre Dillard	Philadelphia
LB Luke Gifford	Dallas
WR DeAndre Hopkins	Arizona
DT Jaleel Johnson	Atlanta
OLB Arden Key	Jacksonville
WR Chris Moore	Houston
CB Sean Murphy-Bunting	Tampa Bay
LB Ben Niemann	Arizona
TE Trevon Wesco	Chicago

🗑 TennesseeTitans.com/Media

Free Agents Lost **New Team OLB Tarell Basham** Cincinnati T Le'Raven Clark Pittsburgh LB Dylan Cole Chicago WR Chris Conley San Francisco T Dennis Daley Arizona G Nate Davis Chicago QB Joshua Dobbs Cleveland DE Mario Edwards Jr. Seattle TE Austin Hooper Las Vegas New Orleans DB Lonnie Johnson Jr. LB David Long Jr. Miami DT Kevin Strong Arizona DE DeMarcus Walker Chicago

2022 Free Agents Signed **Former Team** RB Trenton Cannon San Francisco TE Austin Hooper Cleveland OL Jamarco Jones Seattle LB Justin Lawler L.A. Rams

WR Josh Malone Green Bay DB A.J. Moore Houston **DL DeMarcus Walker** Houston

Free Agents Lost **New Team** WR Cameron Batson Atlanta FB Khari Blasingame Chicago LB Jayon Brown Las Vegas S Dane Cruikshank Chicago LB Rashaan Evans Atlanta TE Anthony Firkser Atlanta RB D'Onta Foreman Carolina WR Marcus Johnson San Francisco **RB Jeremy McNichols** Atlanta DT Kyle Peko Las Vegas

2021

Buffalo

OL David Quessenberry

Former Team
Pittsburgh
Indianapolis
L.A. Chargers
Denver
N.Y. Jets
Baltimore
Pittsburgh
Pittsburgh
N.Y. Jets
Carolina
Carolina
Atlanta
New Orleans
Cleveland
Jacksonville
Minnesota
Cleveland
Green Bay
Jacksonville

LB Justin March-Lillard	Dallas
CB Kevin Peterson	Arizona
WR Josh Reynolds	L.A. Rams

Free Agents Lost	New Team
OLB Jadeveon Clowney	Cleveland
WR Corey Davis	N.Y. Jets
DE Matt Dickerson	Las Vegas
G/C Jamil Douglas	Buffalo
DT DaQuan Jones	Carolina
DB Joshua Kalu	N.Y. Giants
CB Desmond King	Houston
CB Chris Milton	N.Y. Giants
TE MyCole Pruitt	San Francisco
WR Kalif Raymond	Detroit
TE Jonnu Smith	New England
CB Tye Smith	Minnesota

2020

Free Agents Signed	Former Team
OLB Vic Beasley Jr.	Atlanta
DB Ibraheim Campbell	Green Bay
DL Jack Crawford	Atlanta
LB Nick Dzubnar	L.A. Chargers
CB Johnathan Joseph	Houston
RB Senorise Perry	Buffalo
T Ty Sambrailo	Atlanta

Free Agents Lost	New Team
T Jack Conklin	Cleveland
WR Darius Jennings	L.A. Chargers
DL Austin Johnson	N.Y. Giants
QB Marcus Mariota	Las Vegas
CB Logan Ryan	New York Giants
WR Tajaé Sharpe	Minnesota
CB LeShaun Sims	Cincinnati

2019

New England

Free Agents Signed	Former Team
DL Frank Herron	New England
TE Ryan Hewitt	Indianapolis
WR Cody Hollister	New England
WR Adam Humphries	Tampa Bay
G Rodger Saffold	L.A. Rams
DL Brent Urban	Baltimore
OLB Cameron Wake	Miami

Free Agents Lost	New Team
TE Luke Stocker	Atlanta
G Quinton Spain	Buffalo

Free Agents Signed	2018 Former Team
CB Malcolm Butler	New England
WR Michael Campanaro	Baltimore
LB Will Compton	Washington
QB Blaine Gabbert	Arizona
RB Dion Lewis	New England
S Kendrick Lewis	Baltimore
DL Bennie Logan	Kansas City
G Kevin Pamphile	Tampa Bay
OL Xavier Su'a-Filo	Houston
S Kenny Vaccaro	New Orleans
WR Nick Williams	Atlanta
Free Agents Lost	New Team
DB Curtis Riley	N.Y. Giants
QB Brandon Weeden	Houston
LB Avery Williamson	N.Y. Jets
G/C Brian Schwenke	New England

WR Eric Decker

TITANS DRAFTS SINCE 2018

		2023		
Rd.	Pick	Player	Pos.	College
1	11	Peter Skoronski	OL	Northwestern
2a	33	Will Levis	QB	Kentucky
2b	41	(Traded to Arizona)		
3a	72	(Traded to Arizona)		
3b	81	Tyjae Spears	RB	Tulane
4	110	(Traded to Atlanta)		
5	147	Josh Whyle	TE	Cincinnati
6a	186	Jaelyn Duncan	OL	Maryland
6b	189	(Traded to L.A. Rams)		
7	228	Colton Dowell	WR	Tennessee-Martin

Draft Notes

General Manager: Ran Carthon

TennesseeTitans.com/Media

- 2a, 3b Picks acquired from Arizona for 2b, 3a and a third-round pick in 2024
- 4 Pick traded to Atlanta in 2021 (see 2022, 2b)
- 6a Pick acquired from Atlanta in 2021 (see 2022, 2b)
- 6b Pick traded to L.A. Rams in 2022 for WR Robert Woods

2022

		2022		
Rd.	Pick	Player	Pos.	College
1a	18	Treylon Burks	WR	Arkansas
1b	26	(Traded to N.Y. Jets)		
2a	35	Roger McCreary	CB	Auburn
2b	58	(Traded to Atlanta)		
3a	69	Nicholas Petit-Frere	OL	Ohio State
3b	86	Malik Willis	QB	Liberty
3c	90	(Traded to Las Vegas)		
3d	101	(Traded to N.Y. Jets)		
4a	131	Hassan Haskins	RB	Michigan
4b	143	Chig Okonkwo	TE	Maryland
5a	163	Kyle Philips	WR	UCLA
5b	169	(Traded to Las Vegas)		
6a	204	Theo Jackson	S	Tennessee
6b	219	Chance Campbell	LB	Mississippi
7	247	(Traded to Miami)		

Draft Notes

General Manager: Jon Robinson

- 4b, 6b Awarded as a compensatory selections
- 1a, 3d Picks acquired from Philadelphia for WR A.J. Brown
- 2b Pick traded with a fourth-round pick in 2023 to Atlanta for WR Julio Jones and a sixth-round pick in 2023
- 2a, 3a, 5a Picks acquired from N.Y. Jets for 1b, 3d
- 3b Pick acquired from Las Vegas for 3c and 5b
- 7 Pick traded with T Isaiah Wilson to Miami in 2021 (see 2021 7a)

2021

Rd.	Pick	Player	Pos.	College
1	22	Caleb Farley	СВ	Virginia Tech
2	53	Dillon Radunz	OL	North Dakota State
3a	85	(Traded to Green Bay)		
3b	92	Monty Rice	LB	Georgia
3с	100	Elijah Molden	CB	Washington
4a	109	Dez Fitzpatrick	WR	Louisville
4b	126	(Traded to Carolina)		
4c	135	Rashad Weaver	OLB	Pittsburgh
5	166	(Traded to Carolina)		
6a	185	(Traded to L.A. Chargers)		
6b	205	Racey McMath	WR	Louisiana State
6c	215	Brady Breeze	S	Oregon
7a	232	(Traded to Carolina)		
7b	249	(Traded to L.A. Rams)		

Draft Notes

General Manager: Jon Robinson

- 3b, 4c Picks acquired from Green Bay for 3a
- 3c Awarded as a compensatory selection
- 4a Pick acquired from Carolina for 4b, 5 and 7a
- 6a Pick acquired from Jacksonville in 2020 for OLB Kamalei Correa and 7b; traded to L.A. Chargers in 2020 for CB Desmond King II

- 6c Pick acquired from Kansas City in 2020 (see 2020, 7b)
- 7a Pick originally from Atlanta acquired from Miami for T Isaiah Wilson and a seventh-round choice in 2022; traded to Carolina with 4b and 5 for 4a
- 7b Pick and OLB Kamalei Correa traded to Jacksonville in 2020 for 6a

2020

Rd.	Pick	Player	Pos.	College
1	29	Isaiah Wilson	Т	Georgia
2	61	Kristian Fulton	CB	Louisiana State
3	93	Darrynton Evans	RB	Appalachian State
4	135	(Traded to Miami)		
5	174	Larrell Murchison	DL	North Carolina State
6	208	(Traded to Green Bay)		
7a	224	Cole McDonald	QB	Hawaii
7b	237	(Traded to Kansas City)		
7c	243	Chris Jackson	DB	Marshall

Draft Notes

General Manager: Jon Robinson

- 4 Pick traded to Miami in 2019 (see 2019, 6a)
- 6 Pick traded to Green Bay in 2019 for OLB Reggie Gilbert
- 7a Pick acquired in a 2019 trade with Cleveland for WR Taywan Taylor
- 7b Pick acquired in a trade with Denver for DT Jurrell Casey and then traded to Kansas City for a sixth-round choice in 2021

2019

Rd.	Pick	Player	Pos.	College	
1	19	Jeffery Simmons	DT	Mississippi State	
2	51	A.J. Brown	WR	Mississippi	
3	82	Nate Davis	OL	Charlotte	
4a	116	Amani Hooker	DB	lowa	
4b	121	(Traded to N.Y. Jets)			
5a	157	(Traded to N.Y. Jets)			
5b	168	D'Andre Walker	OLB	Georgia	
6a	188	David Long	LB	West Virginia	
6b	191	(Traded to Baltimore)			
7	233	(Traded to Miami)			
D	Al-4				

Draft Notes

General Manager: Jon Robinson

- 4a, 5b Picks acquired in a trade with N.Y. Jets for 4b and 5a
- 6a Pick and QB Ryan Tannehill acquired in a trade with Miami for a seventh-round pick (233 overall) and a fourth-round pick in 2020
- 6b Pick acquired in a trade with Baltimore for LB Kamalei Correa

2018

Rd.	Pick	Player	Pos.	College
1a	22	Rashaan Evans	LB	Alabama
1b	25	(traded to Baltimore)		
2a	41	Harold Landry III	OLB	Boston College
2b	57	(traded to Oakland)		
3	89	(traded to Oakland)		
4	125	(traded to Baltimore)		
5a	152	Dane Cruikshank	DB	Arizona
5b	162	(traded to Baltimore)		
6a	199	Luke Falk	QB	Washington State
6b	215	(acquired from Baltimore	and trac	ded back to Baltimore)
7	243	(traded to Kansas City)		

Draft Notes

General Manager: Jon Robinson

- 1a, 6b Picks acquired in a trade with Baltimore for 1b and 4 (6b later traded back to Baltimore)
- 2a Pick acquired in a trade with Oakland for 2b and 3
- 5a Pick acquired in a trade with Baltimore for 5b and 6b (6b originally traded from Baltimore to Tennessee before being traded back to Baltimore)
- 7 Pick traded to Kansas City in 2017 for defensive lineman David King

RECENT TITANS TRADE HISTORY

2023 TRADES

2022 TRADES

#189

Overall Player Selected

OLB Ochaun Mathis

#33

#81

#41

#72

Overall Player Selected

QB Will Levis

RB Tyjae Spears

OLB B.J. Ojulari

DB Garrett Williams

Note

Note

Pick originally from Houston

Pick originally from Detroit

🗑 TennesseeTitans.com/Media

1. April 28, 2023 (Draft Day Trade)

Compensation

Round 2, 2023

Round 3, 2023

Round 2, 2023

Round 3, 2023

Round 3, 2024

Round 7, 2025

Round 5, 2024

Round 6, 2024

S Kevin Byard

S Terrell Edmunds

WR Robert Woods Round 6, 2023

K Nick Folk

Draft Choice:

Compensation

Draft Choice:

Player:

Player:

Player:

Player:

Trade Date/Teams

Tennessee Receives:

Arizona Receives:

2. Aug. 29, 2023

3. Oct. 23, 2023 Tennessee Receives:

Tennessee Receives:

New England Receives:

Philadelphia Receives:

Trade Date/Teams

1. March 23, 2022 Tennessee Receives:

L.A. Rams Receive:

2. April 28, 2022 (Draft Day Trade)

Draft Choice: #18 WR Treylon Burks Pick originally from New Orleans Tennessee Receives: Round 1, 2022 Draft Choice: Round 3, 2022 #101 (TE Jeremy Ruckert) Pick originally a New Orleans compensatory selection; traded to NY Jets Philadelphia Receives: WR A.J. Brown Player: 3. April 28, 2022 (Draft Day Trade) Tennessee Receives: Draft Choice: Round 2, 2022 #35 **CB Roger McCreary** Draft Choice: Round 3, 2022 #69 OL Nicholas Petit-Frere Draft Choice: Round 5, 2022 #163 WR Kyle Philips Pick originally from Pittsburgh N.Y. Jets Receive: Draft Choice: Round 1, 2022 #26 OLB Jermaine Johnson Draft Choice: Round 3, 2022 TE Jeremy Ruckert Pick originally a New Orleans compensatory #101 selection 4. April 29, 2022 (Draft Day Trade) #86 QB Malik Willis Tennessee Receives: Draft Choice: Round 3, 2022 Las Vegas Receives: Draft Choice: Round 3, 2022 #90 G Dylan Parham Draft Choice: Round 5, 2022 #169 (RB Ty Chandler) Pick traded to Minnesota 5. Aug. 17, 2022 S Tyree Gillespie Tennessee Receives: Player: Las Vegas Receives: Draft Choice: Round 7, 2024 Conditional draft choice 6. Aug. 24, 2022 Tennessee Receives: DB Ugo Amadi Plaver: Draft Choice: Round 7, 2024 Philadelphia Receives: Draft Choice: Round 6, 2024 7. Aug. 29, 2022 Tennessee Receives: Plaver: OL Dennis Daley Draft Choice: Round 7, 2024 Carolina Receives: Draft Choice: Round 5, 2024 **2021 TRADES** Trade Date/Teams Compensation Overall Player Selected Note 1. March 17, 2021 Tennessee Receives: Draft Choice: Round 7, 2021 #232 (DT Phil Hoskins) Pick originally from Atlanta; traded to Carolina Miami Receives: T Isaiah Wilson Player: Draft Choice: Round 7, 2022 #247 QB Skylar Thompson 2. April 30, 2021 (Draft Day Trade) Round 3, 2021 #92 Tennessee Receives: Draft Choice: **ILB Monty Rice** Draft Choice: Round 4, 2021 #135 **OLB Rashad Weaver** Green Bay Receives: Draft Choice: Round 3, 2021 #85 WR Amari Rodgers

Draft Choice:

Player:

Tennessee Receives: Cleveland Receives:

Round 7, 2020

WR Taywan Taylor

#224

QB Cole McDonald

HEAD COACH MIKE VRABEL

Click For Complete Online Bio

TennesseeTitans.com/Media

The OTP: Exclusive Interview with Mike Vrabel

Video: Watch "The Mike Vrabel Show"

Video: Watch Mike Vrabel's latest press conference

Video: Introducing Mike Vrabel's Second and Seven Foundation

Mike Vrabel Named AP 2021 NFL Coach of the Year

Video: Igniting the Fire - Who is Mike Vrabel?

Mike Vrabel was named head coach of the Titans on Jan. 20, 2018, becoming the 19th head coach in franchise history.

Vrabel, who enters 2023 as the NFL's ninth-longest tenured head coach with his current team, is the organization's fourth head coach to serve for at least five complete seasons, joining Wally Lemm (1966–1970), Bum Phillips (1975-1980) and Jeff Fisher (1994-2010). Measured against each member of the group in years one through five of their respective terms, Vrabel's 50 wins from 2018 to 2022 set a new benchmark, and his .575 winning percentage (50-37) ranked second behind only Phillips, who was 48-32 (.600) in his initial five years with the Oilers.

Vrabel finished the 2022 campaign ranked third in Titans/Oilers history in total career wins among head coaches. His 50 wins trailed only franchise Ring of Honor members Fisher (147) and Phillips (59).

With three playoff appearances in his first five years (2019, 2020 and 2021), Vrabel is the sixth head coach in Oilers/Titans history to coach at least three playoff teams. The others are Fisher (six), Jack Pardee (four), Phillips (three), Jerry Glanville (three) and Lemm (three). The Titans won back-to-back AFC South titles in 2020 and 2021, marking the first time the organization accomplished the feat since the Oilers won the first three AFL Eastern division titles from 1960 to 1962.

In each of Vrabel's first five seasons, the Titans had a minimum of a win-and-in scenario to reach the postseason entering the final week of the regular season. The two non-playoff seasons under his leadership came down to such circumstances in 2018 and 2022.

Situationally, Vrabel's teams have fared among the NFL leaders in several categories. From 2018 to 2022, the Titans had a .640 winning percentage in three-point games (16-9), which ranked second in the league

MIKE VRABEL AT A GLANCE

- · Year as Titans head coach: 6
- Year as NFL head coach: 6
- Regular season record: 51-39
- Postseason record: 2-3
- Overall record: 53-42
- Regular season home record: 28-17
- Regular season road record: 23-22
- vs. Buccaneers: 1-0
- At home vs. Buccaneers: 1-0
- On the road vs. Buccaneers: 0-0
- vs. Todd Bowles: 1-0 (1-0 vs. New York Jets)

Mike Vrabel's Career Coaching Ledger:

Years	Team	Position
2018-23	Tennessee Titans	Head Coach
2017	Houston Texans	Defensive Coordinator
2014-16	Houston Texans	Linebackers Coach
2012-13	Ohio State University	Defensive Line Coach
2011	Ohio State University	Linebackers Coach

Mike Vrabel's Career Playing Ledger:

Years	Team	Position
2009-10	Kansas City Chiefs	Linebacker
2001-08	New England Patriots	Linebacker
1997-00	Pittsburgh Steelers	Linebacker

behind only the Green Bay Packers (.658). In the same period, their .855 winning percentage (47-8) in regular season games in which they had a fourth-quarter lead tied for sixth in the NFL. Vrabel's team was 5-2 in overtime games from 2018 through 2022, tying the Kansas City Chiefs (5-0) for the second-most overtime wins behind the Las Vegas Raiders (7-3). On the road, the Titans were 28-18 (.561), tying for the league's sixth-best road record.

From 2018 to 2022, the Titans had the NFL's second-best rushing offense, averaging 139.9 yards per game on the ground. Only the Baltimore Ravens were better (170.8). The offense ranked first in the NFL in the red zone, scoring touchdowns on 66.8 percent of drives inside the opponent's 20-yard line (173 of 259), and the Titans also had the NFL's ninth-best team passer rating at 95.8.

On the other side of the ball, the Titans ranked fourth in rushing defense from 2018 to 2022, allowing 100.2 rushing yards per contest. Also Also in that five-year stretch, the Titans were seventh in scoring defense (21.8 opponent points per game).

During the 2022 season, the Titans led the NFL in total number players used for the second consecutive season. A total of 86 players took the field for at least one game, partly as a result of 31 players being placed on injured reserve from the time the roster was cut to 53 players through the end of the campaign. The Titans relied heavily upon their youth, as rookies combined for 145 games played (tied for third in the NFL) and 56 starts (sixth).

The 2022 Titans led the NFL in rushing defense for the first time as a team since 2003. They allowed only 1,307 total rushing yards for a leaguebest average of 76.9 yards per contest—the second-best finish in franchise history (73.4 in 1960). The Titans also ranked third in third-down defense in 2022, allowing a conversion rate of 34.2 percent (77 of 225).

Vrabel Honored as NFL's Top Coach in 2021

Vrabel was named the Associated Press NFL Coach of the Year in 2021 after directing the Titans to a 12-5 record during the regular season. The Titans won the AFC South, and they claimed the top seed in the AFC playoff field for the first time since 2008. They did so despite needing to use 91 total players during the season—the most in NFL history in a non-strike year. After the final preseason roster cuts through the end of the season, the team placed 26 different players on injured reserve and 21 different players on the reserve/COVID-19 list, plus additional practice squad players that received those designations.

The 2021 Titans ranked second in rushing defense (84.6 yards allowed per game), 12th in total defense (329.8), sixth on third down (36.7 percent), sixth in scoring defense (20.8 points per game) and ninth in sacks (43). Offensively, the Titans finished fifth in rushing (141.4 yards per game) despite missing Derrick Henry for nine games due to injury. The offense also ranked eighth on third down (43.6 percent), fifth in the red zone (63.9 percent) and first in goal-to-go efficiency (87.5 percent).

In 2021, Vrabel joined Pardee and Glanville as the only head coaches in team annals to preside over at least three playoff squads in their initial four seasons as head coach, and he tied Pardee (43-26) for the most total wins by a head coach in his first four seasons with the organization.

Titans Take the AFC South in Year 3 Under Vrabel

The Titans won the 2020 AFC South title with an 11-5 record in the regular season, claiming their best record and first division title since going 13-3 in 2008. They finished with a 5-1 record within the division and a 6-2 mark in road games, all while navigating the challenges of the COVID-19 pandemic.

The Titans led the NFL in 2020 with a plus-11 turnover differential. Their 23 takeaways ranked seventh in the NFL, while their 12 turnovers were the second-fewest in the league in 2020 and tied for the ninth-lowest number since the NFL went to a 16-game schedule in 1978.

In 2020, the Titans tied for second place in total offense (396.4 yards per game) and ranked fourth in scoring offense (30.7 points per game). They became the first team in NFL history to generate at least 2,500 rushing yards (2,690) and 3,500 net passing yards (3,653) while surrendering 25 or fewer sacks (25). Their 6,343 total yards and 381 first downs established franchise records, while their 491 points amounted to the organization's second-best total.

The 2020 Titans joined the 1997 Detroit Lions as the only teams in NFL history to feature a 2,000-yard rusher, a 3,000-yard passer and a 1,000-yard receiver. Henry led the NFL in rushing for the second consecutive season, and his 2,027 rushing yards gave him the fifth-best total in league history. Meanwhile, Ryan Tannehill passed for 3,819 yards, and his 106.5 passer rating was the fifth-best number in the NFL. A.J. Brown was named to the

TITANS 2023 COACHING STAFF

Mike Vrabel Head Coach
Craig Aukerman Assistant Head Coach/Special Teams Coordinator
Brian Bell Assistant Director of Sports Performance
Scott Booker Safeties
Shane Bowen Defensive Coordinator
Kylan Butler Offensive Assistant
Ryan Crow Outside Linebackers
Tony Dews Tight Ends
Justin Hamilton Defensive Quality Control
Chris Harris Defensive Pass Game Coordinator/
Cornerbacks
Jason Houghtaling Offensive Line
Matt Jones Offensive Line Assistant
Tim Kelly Offensive Coordinator
Bobby King Inside Linebackers
Zak Kuhr Inside Linebackers Assistant
Anthony Levine Special Teams Assistant
Lori Locust Defensive Quality Control
Charles London Pass Game Coordinator/Quarterbacks
Clinton McMillan Defensive Line Assistant
Rob Moore Wide Receivers
Pat O'Hara Passing Game Analyst
Justin Outten Run Game Coordinator/Running Backs
Frank Piraino Director of Sports Performance
Tom Quinn Special Teams Assistant
Haley Roberts Sports Performance Assistant
Tyler Rouse Sports Performance Assistant
Luke Stocker Offensive Assistant
John Streicher Director of Football Administration
Mike Sullivan Assistant Offensive Line
Terrell Williams Assistant Head Coach-Defense/
Defensive Line

Pro Bowl after recording his second consecutive 1,000-yard season (1,075) and tying for fifth place in the NFL with 11 touchdown catches.

Titans to AFC Championship Game in Vrabel's Second Season

In 2019, Vrabel became the first head coach in the organization's history to win multiple playoff games within his first two seasons. The Titans won a pair of road games—at New England in the wild card round and at Baltimore in the divisional round—to advance to the 2019 AFC championship game, falling at Kansas City to the eventual Super Bowl champion Chiefs.

The Titans began the 2019 campaign with two wins in their first six games but rallied to win seven of their final 10 games in the regular season. From the time the NFL went to its current playoff format in 1990 through 2019, 345 teams went 2-4 or worse in their first six games of a season. From that group, the Titans became only the third team to advance to a conference championship game, joining the 2002 Titans (2-4) and the 1996 Jacksonville Jaguars (2-4).

The 2019 Titans ranked in the NFL's top 10 in scoring margin (eighth, +71), turnover margin (sixth, +6), offensive yards per play (fourth, 6.12), rushing offense (third, 138.9 yards per game), red zone efficiency (first, 75.6 percent), total touchdowns (tied for third, 54) and third-down defense (eighth, 36.3 percent).

In his first season as head coach, Vrabel directed the Titans to a 9-7 record. His nine wins tied for the fourth-highest total in franchise history by a first-year head coach.

With only 82 penalties enforced against the Titans in 2018, Vrabel's team led the NFL and set a franchise record (16-game season) for fewest penalties in a season. The 2018 Titans also placed third in points allowed (18.9 per game), eighth in total defense (333.4 yards per game), sixth in passing defense (216.9), second in red zone defense (44.7 percent touchdown rate) and seventh in rushing offense (126.4) in the league rankings.

Background as a Player and Coach

Vrabel arrived in Tennessee with 18 years of NFL experience, including four seasons as a coach and 14 seasons as a player. His distinguished playing career included three Super Bowl wins (2001, 2003 and 2004), one Pro Bowl selection (2007) and an All-Pro honor (2007). Vrabel played in 206 NFL games and totaled 57 sacks, 496 tackles, 11 interceptions, 20 forced fumbles, nine fumble recoveries and 10 touchdown receptions. Additionally, his teams advanced to the playoffs eight times (20 postseason games), with Vrabel recording eight postseason sacks and two postseason touchdown receptions.

Vrabel joined the Titans after four seasons with the Houston Texans, spending the first three seasons (2014-16) coaching linebackers and one year (2017) as the team's defensive coordinator. During his time in Houston, the Texans built one of the best defenses in the NFL and experienced tremendous success as a team – earning two division titles (2015, 2016).

Between 2014-16, the Texans defense ranked third in the NFL in yards allowed per game (319.9) and net passing yards (218.4). Houston also ranked first in third-down defense (33.6), fourth in opponent completion percentage (59.5) and sixth in points allowed per game (19.8). The 2016 defense ranked number one in the NFL, for the first time in franchise history, in yards allowed (301.3).

In 2017, his first year as a defensive coordinator, the Texans finished the campaign with 19 players on injured reserve. Despite the injuries, Vrabel led the defense to the fifth-best third-down percentage in the NFL and a franchise-record 3.97 yards per carry by opponents. Houston also had 18 different players record at least half a sack and 26 players tally at least one tackle for loss.

Vrabel spent his career playing and coaching with accomplished leaders, including Bill Belichick, Bill Cowher, Romeo Crennel, Urban Meyer, Bill O'Brien and Todd Haley.

As the Texans linebackers coach from 2014-16, Vrabel developed several players into top-notch performers, including **Jadeveon Clowney** (Pro Bowl, 2016), **Whitney Mercilus**, **Benardrick McKinney** (second-team All-Pro, 2016) and **Brian Cushing**. The 2015 Texans defense had the top third-down defense in the NFL (28.5 percent), which was the lowest percentage in franchise history and the lowest by any NFL team since the 2003 Titans (27.7 percent). The 2015 defense also set a franchise mark for sacks in a season with 45 - 22.5 coming from Vrabel's linebacking corps.

Prior to joining the NFL coaching ranks, Vrabel transitioned immediately from an NFL player to college coach. He started as the linebacker coach at Ohio State in 2011 and coached the defensive line from 2012–2013. The 2012 Buckeyes finished the season undefeated at 12-0. He also was named Big Ten Recruiter of the Year by ESPN.com in 2012.

Vrabel was selected by the Pittsburgh Steelers in the third round (91st overall) of the 1997 NFL Draft, after his playing career at Ohio State, where he earned All-America honors and Big Ten Conference Defensive Lineman of the Year in both 1995 and 1996.

A native of Akron, Ohio, Vrabel attended Walsh Jesuit High School. He and his wife, Jennifer, have two sons: Tyler and Carter.

MOST WINS IN FRANCHISE HISTORY

In 2022, **Mike Vrabel** passed **Jack Pardee** for the third-highest win total in franchise history among head coaches. He trails only **Jeff Fisher** (147) and **Bum Phillips** (59).

Vrabel is also the sixth head coach in Oilers/Titans history to coach at least three playoff teams. The others are Fisher (six), Pardee (four), Phillips (three), **Jerry Glanville** (three) and **Wally Lemm** (three).

Franchise leaders in career wins among head coaches (including playoffs):

							Playoff
Hea	d Coach	Years	Won	Lost	Tied	Pct.	Seasons
1.	Jeff Fisher	1994-2010	147	126	0	.538	6
2.	O.A. "Bum" Phillips	1975-80	59	38	0	.608	3
3.	Mike Vrabel	2018-23	53	42	0	.558	3
4.	Jack Pardee	1990-94	44	35	0	.556	4
5.	Wally Lemm	1961, 1966-70	38	40	4	.487	3
6.	Jerry Glanville	1985-89	35	35	0	.500	3
7.	Mike Munchak	2011-13	22	26	0	.458	0
8.	Mike Mularkey	2015-17	21	22	0	.488	1
9.	Frank "Pop" Ivy	1962-63	17	12	0	.586	1
10.	Lou Rymkus	1960-61	12	7	1	.625	1

Records include postseason



HEAD COACH CLASS OF 2018

When **Mike Vrabel** was hired in 2018, he joined six other head coaches who joined (or rejoined) their respective clubs in the same offseason: **Jon Gruden** (Oakland/Las Vegas Raiders), **Matt Nagy** (Chicago Bears), **Matt Patricia** (Detroit Lions), **Frank Reich** (Indianapolis Colts), **Pat Shurmur** (New York Giants) and **Steve Wilks** (Arizona Cardinals). Of those seven coaches, Vrabel was the only one still with his team at the conclusion of 2022 and had the most wins of the group. Vrabel's three playoff appearances also was the highest number among the coaches.

Most total wins from 2018 to 2022 by head coaches hired during the 2018 offseason (through 2022):

							Playoπ
Coa	ıch	Team	Wins	Losses	Ties	Pct.	<u>Appearances</u>
1.	Mike Vrabel	Tennessee	50	37	0	.575	3
2.	Frank Reich	Indianapolis	38	30	0	.559	2
3.	Matt Nagy	Chicago	34	33	0	.507	2
4.	Jon Gruden	Las Vegas	22	31	0	.415	0
5.	Matt Patricia	Detroit	13	29	1	.314	0
6.	Pat Shurmur	N.Y. Giants	9	23	0	.281	0
7.	Steve Wilks	Arizona	3	13	0	.188	0

MOST WINS IN FIRST FIVE SEASONS

Mike Vrabel won 50 games in his first five seasons after joining the Titans as head coach in 2018. In doing so, he surpassed **Bum Phillips** for the most total wins by a head coach in his first five seasons with the organization. In Phillips' first five seasons as head coach from 1975 through 1979, the Oilers were 48-32, including playoffs.

Most total wins in Titans/Oilers history in a head coach's <u>first five seasons</u>, including playoffs*:

		F	Playoff Berths				
Coa	ch	Seasons	Season 1-5	W	L	T	Pct
1.	Mike Vrabel	2018-2022	3	50	37	0	.575
2.	O.A. "Bum" Phillips	1975-1979	2	48	32	0	.600
3.	Jeff Fisher	1995-1999*	1	47	37	0	.560
4.	Jack Pardee	1990-1994*	4	44	35	0	.557
5.	Jerry Glanville	1986-1989*	3	35	33	0	.515
6.	Wally Lemm	1966-1970*	2	28	40	4	.417
7.	Mike Munchak	2011-2013	0	22	26	0	.458
8.	Mike Mularkey	2016-2017*	1	19	15	0	.559
9.	Frank "Pop" Ivy	1962-1963	1	17	12	0	.586
10.	Lou Rymkus	1960-1961	1	12	7	1	.625

^{*} Does not include interim seasons

Note: Glanville, Munchak, Mularkey, Ivy and Rymkus coached fewer than five seasons

TITANS/	All EDG I	N C H H H	CTODV

THE STATE OF A STATE O							
Head Coach	Years	Won	Lost	Tied	Pct.		
Mike Vrabel	2018-23	53	42	0	.558		
Mike Mularkey	2015-17	21	22	0	.488		
Ken Whisenhunt	2014-15	3	20	0	.130		
Mike Munchak	2011-13	22	26	0	.458		
Jeff Fisher	1994-2010	147	126	0	.538		
Jack Pardee	1990-94	44	35	0	.556		
Jerry Glanville	1985-89	35	35	0	.500		
Hugh Campbell	1984-85	8	22	0	.266		
Chuck Studley	1983	2	8	0	.200		
Ed Biles	1981-83	8	23	0	.258		
O.A. "Bum" Phillips	1975-80	59	38	0	.608		
Sid Gillman	1973-74	8	15	0	.347		
Bill Peterson	1972-73	1	18	0	.052		
Ed Hughes	1971	4	9	1	.321		
Wally Lemm	1961, 1966-70	38	40	4	.487		
Hugh "Bones" Taylor	1965	4	10	0	.285		
Sammy Baugh	1964	4	10	0	.285		
Frank "Pop" Ivy	1962-63	17	12	0	.586		
Lou Rymkus	1960-61	12	7	1	.625		

Records include postseason

VRABEL'S RECORD VS. THE NFL

Mike Vrabel's record by opponent since becoming Titans head coach in 2018:

	Regu	lar Sea	ason	Play	offs	
Opponent	W	L	Т	W	L	
Arizona	0	1	0			
Atlanta	2	0	0			
Baltimore	1	2	0	1	1	
Buffalo	2	3	0			
Carolina	0	1	0			
Chicago	1	0	0			
Cincinnati	1	2	0	0	1	
Cleveland	1	2	0			
Dallas	1	1	0			
Denver	2	1	0			
Detroit	1	0	0			
Green Bay	1	1	0			
Houston	6	4	0			
Indianapolis	6	5	0			
Jacksonville	7	3	0			
Kansas City	2	1	0	0	1	
L.A. Chargers	2	2	0			
L.A. Rams	1	0	0			
Las Vegas	2	0	0			
Miami	1	1	0			
Minnesota	1	0	0			
N.Y. Giants	1	1	0			
N.Y. Jets	1	1	0			
New England	1	1	0	1	0	
New Orleans	1	2	0			
Philadelphia	1	1	0			
Pittsburgh	0	3	0			
San Francisco	1	0	0			
Seattle	1	0	0			
Tampa Bay	1	0	0			
Washington	2	0	0			



GAME PREVIEW

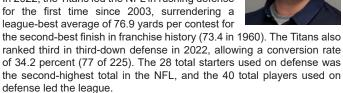
TITANS 2023 ASSISTANT COACHES

SHANE BOWEN DEFENSIVE COORDINATOR

TennesseeTitans.com/Media

Click For Complete Online Bio

- Bowen was promoted to defensive coordinator in 2021 after spending his first three seasons with the Titans as outside linebackers coach.
- In 2022, the Titans led the NFL in rushing defense for the first time since 2003, surrendering a league-best average of 76.9 yards per contest for



- In 2021, the Titans ranked second in rushing defense (84.6), 12th in total defense (329.8 per game), sixth on third down (36.7 percent) and sixth in scoring defense (20.8 points per game). They tied for ninth in sacks (43), while outside linebacker Harold Landry III (12 sacks) and defensive linemen Denico Autry (nine sacks) and Jeffery Simmons (8.5) made the Titans the only NFL team in 2021 to have three players with at least eight sacks. Landry, Simmons and safety Kevin Byard were all named to the Pro Bowl, with Byard adding first-team All-Pro honors.
- ➤ In 2020, he added defensive play-caller to his responsibilities as outside linebackers coach. The Titans defense ranked seventh in the NFL with 23 takeaways, which tied for the most by a Titans defense since 2013 (25). The Titans also tallied 15 interceptions, which ranked seventh in the NFL and the most by the Titans since 2012 (19).
- ➤ Bowen joined the Titans in 2018 after spending two seasons (2016-17) as a defensive assistant for the Houston Texans. He arrived with nine years of coaching experience.
- In 2016, Bowen was part of a Texans staff that produced the NFL's number one defense (yards allowed) for the first time in franchise history. In 2017, the defense ranked fifth in third-down defense and set a franchise record for yards per carry by opponents (3.97).
- ➤ He also served at Kennesaw State as linebackers coach (2013-15). at Ohio State as a defensive graduate assistant (2012). He began his coaching career as an assistant at Georgia Tech (2009-11).
- A native of Pickerington, Ohio, Bowen was a three-year letter winner at Georgia Tech as an outside linebacker.

TIM KELLY OFFENSIVE COORDINATOR

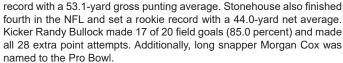
Click For Complete Online Bio

- > Kelly was promoted to offensive coordinator in 2023 after initially joining the Titans in 2022 as passing game coordinator. Prior to joining the Titans, he spent three seasons as the offensive coordinator for the Houston Texans.
- > Kelly arrived in Tennessee with eight years of NFL experience, all with the Texans. He initially joined the Texans as an offensive quality control coach in 2014 and then was named offensive quality control/assistant offensive line coach in 2016. He was promoted to tight ends coach in 2017 and then elevated to offensive coordinator in 2019.
- In 2021, he guided quarterback Davis Mills to the second-best passer rating (88.8) among all rookie quarterbacks.
- ➤ In 2020, he directed an offense that ranked fourth in passing yards and 13th overall. Quarterback Deshaun Watson led the NFL with a careerbest 4,823 passing yards, while also setting career marks in passing touchdowns (33), passer rating (112.7) and lowest interception total
- In 2019, his first season as offensive coordinator, Kelly's offense featured a 3,500-yard passer (Watson), a 1,000-yard receiver (DeAndre Hopkins) and a 1,000-yard rusher (Carlos Hyde).
- ➤ Kelly also has six years of college coaching experience with stops at Penn State (2012-13), Ball State (2011), Minnesota State-Moorhead (2010) and Illinois Wesleyan (2008-09).
- > As a college player, Kelly played 48 games at defensive tackle and served as a team captain for Eastern Illinois.

CRAIG AUKERMAN ASSISTANT HEAD COACH/SPECIAL TEAMS COORDINATOR

Click For Complete Online Bio

- Aukerman was promoted to special teams coach in 2018. He joined the Titans in January 2017 as the assistant special teams coach.
- In 2022, Aukerman helped rookie punter Ryan Stonehouse lead the league and set a new NFL



- In 2021, kicker Bullock finished ninth in franchise history with 120 points in a single season, while Brett Kern had the league's third-best ratio of punts inside the 20 to touchbacks (18:1). Chester Rogers ranked fifth in the NFL with a 9.8-yard punt return average, the best by a Titans player since 2012 (13.2 by Darius Reynaud). The kickoff coverage unit ranked eighth in the league (20.3-yard average).
- In 2020, Kern's 59.5 percent (22 of 37) of punts placed inside the 20 was the best of any player with at least 30 punts in a season since 1991.
- In 2019, the Titans finished fourth in the NFL in net punting and tied for the NFL lead with four total blocked kicks. Kern was named to his third consecutive Pro Bowl.
- > The 2018 Titans set the NFL kickoff return average record (32.0).
- > Prior to his arrival in Tennessee, he gained 17 years of coaching experience, including 10 seasons on the college level and seven years in the NFL.
- > He spent four seasons (2013-16) with the San Diego Chargers working with their special teams, first as an assistant special teams coach (2013-15) and then as the special teams coordinator (2016).
- > He also spent time in the NFL on the coaching staffs with the Jacksonville Jaguars (2011-12) and Denver Broncos (2010).
- In the college ranks, he coached at Findlay (2000), Miami (Ohio) (2001-02, 2005-08), Western Kentucky (2003-04), and Kent State (2009).
- > Aukerman was a two-time NAIA All-American at the University of Findlay (Ohio), where he played defensive back and wide receiver from 1995-98.

BRIAN BELL ASSISTANT DIRECTOR OF SPORTS PERFORMANCE

Click For Complete Online Bio

- > Bell joined the Titans in 2018 after spending three seasons with the Houston Texans as assistant strength and conditioning coach. He was a member of back-to-back AFC South Division Championships in his first two campaigns in
- > Bell was an assistant strength and conditioning coach at Penn State from 2012-13 and the head football strength and conditioning coach at his high school alma mater, DeMatha Catholic, in Hyattsville, Md., from
- ▶ Bell was a tight end and fullback at Kent State from 2002-06. In 2007, Bell signed with the Washington Commanders as an undrafted free agent and served on the team's practice squad.

SCOTT BOOKER **SAFETIES**

Click For Complete Online Bio

- Booker joined the Titans in 2018 after spending 15 seasons in the college coaching ranks. After two seasons as a defensive assistant, he was promoted to safeties coach in 2020.
- In 2022, Booker helped Kevin Byard lead the Titans with four interceptions and 106 tackles. It

was Byard's second consecutive season in which he led the squad in interceptions, and it was his third straight campaign (2020-22) leading the defense in tackles—all under Booker's tutelage. Safety Andrew Adams, who did not join the team until Week 3, recorded 11 starts, registered a career-high 60 tackles, and added an interception for a touchdown.







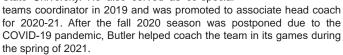
TITANS 2023 ASSISTANT COACHES

- ➢ In 2021, Booker helped Byard earn first-team All-Pro and Pro Bowl honors. Byard became the franchise's first player to lead the team in tackles (88) and interceptions (five) in the same season since the team began tracking individual tackle statistics in 1974. Byard's 13 passes defensed led all NFL safeties. Meanwhile, Amani Hooker was a full-time starter for the first time in his career and totaled a career-best 62 tackles.
- ➢ In 2020, the Titans defense ranked seventh in the NFL with 15 interceptions, which was most by the Titans since 2012. Byard led the defense and set a career high with 111 tackles.
- > He spent the 2017 season as the safeties coach/special teams coordinator at Nebraska.
- Previously, Booker spent seven years (2010-16) at Notre Dame, as a tight ends/special teams coordinator (2012-16) and offensive intern (2010-11). He coached the secondary at Western Kentucky for one season (2009).
- ➤ Booker began his coaching career at his alma mater Kent State as a graduate assistant (2003-04) and secondary coach (2005-08).
- ➤ The Pittsburgh, Pa., native played collegiately at Kent State.

KYLAN BUTLER OFFENSIVE ASSISTANT

Click For Complete Online Bio

- Butler joined the Titans for 2021 as part of the The NFL Bill Walsh Diversity Coaching Fellowship after seven years coaching at the collegiate level.
- Before arriving in Tennessee, he spent two seasons coaching wide receivers at Morehead State University. He also served as co-special



- ➢ He spent two years at Glenville (W.Va.) State College, first as running backs coach in 2017 and then as offensive coordinator/wide receivers coach in 2018.
- Butler began his coaching career in 2014 at his alma mater, the University of Arizona, and spent three total seasons as an offensive graduate assistant.
- A native of Antioch, Calif., he appeared in 35 career games as a running back and on special teams for the Arizona Wildcats.

RYAN CROW OUTSIDE LINEBACKERS

Click For Complete Online Bio

- Crow was promoted to outside linebackers coach in 2021 after initially joining the Titans in 2018. He arrived with seven previous seasons of coaching experience in the college ranks.
- In 2022, Crow worked with versatile defender Denico Autry, who led the defense with eight sacks
- and a career-high 45 quarterback pressures despite being limited to 12 games. Autry, Rashad Weaver (5.5) and Bud Dupree (four) combined for 17.5 of the defense's 39 sacks.
- In 2021, Titans outside linebackers accounted for 19 total sacks, including 12 sacks by Harold Landry III, who led the team, set a career high and ranked 10th in the NFL. Landry was named to his first career Pro Bowl.
- After serving as a defensive assistant for his first two seasons with the Titans, his title was changed to assistant special teams coach in 2020.
- Crow served as a graduate assistant at Ohio State (2017) and worked primarily with linebackers.
- ➤ Crow spent three seasons at Baldwin Wallace University as offensive coordinator/offensive line coach (2015-16) and offensive line coach (2014). He also spent three seasons at Purdue as a graduate assistant working with the offensive line (2012-13) and one season as assistant strength coach (2011).
- A native of Findlay, Ohio, Crow played linebacker at Bowling Green and earned a scholarship after initially walking on.

TONY DEWS TIGHT ENDS

Click For Complete Online Bio

- Dews joined the Titans in 2018 with 20 previous years of coaching in the college ranks. He spent his first five years with the club as running backs coach before moving to tight ends coach in 2023.
- With Dews as his position coach from 2018 to 2022, Derrick Henry led the NFL with 7,101 rushing yards and 55 rushing touchdowns. During that time, Henry led the NFL in rushing two times (2019 and 2020) and was selected to three
- ➢ In 2022, Henry was named to the Pro Bowl after finishing the season with 1,538 yards and 13 touchdowns. He finished second in the NFL in rushing yards behind Las Vegas Raiders tailback Josh Jacobs (1,653). With a career-high 398 receiving yards, Henry's 1,936 scrimmage yards ranked fifth in franchise history and was the second-best number of his career (2,141 in 2020).
- In 2021, the Titans were fifth in rushing offense, averaging 141.4 rushing yards per game. Henry ranked ninth in the NFL with 937 rushing yards despite missing nine games. With Henry out, D'Onta Foreman (566 rushing yards) and Dontrell Hilliard (350) each set career highs in rushing yards.
- In 2020, the Titans had the NFL's second-ranked rushing offense (168.1 yards per game). Henry led the NFL in rushing for the second consecutive season and produced the eighth 2,000-yard rushing season in league history. Henry's 2,027 rushing yards ranked fifth in NFL history.
- > In 2019, the Titans finished third in the NFL in rushing offense with Henry leading the league with 1,540 rushing yards.
- ➤ In 2018, the Titans finished with the NFL's seventh-ranked rushing offense, as Henry ranked second in the AFC with 1,059 rushing yards.
- Prior to his arrival in Tennessee, Dews coached running backs at West Virginia in 2017.
- ➤ Dews had stints coaching wide receivers at Arizona (2012-16), tight ends at Pittsburgh (2011), wide receivers at Michigan (2008-10), wide receivers at West Virginia (2007), linebackers at UNLV (2006), special teams (2005) and tackles/tight ends (2004) at Central Michigan, defensive line at Holy Cross (2002), offensive line at California (Pa.) and defensive line at Millersville (1998). He was a graduate assistant at West Virginia from 1999-2001.
- ➤ A native of Clifton, Va., Dews played tight end at Liberty University, where he was the team's leading receiver in both of his final two seasons.

JUSTIN HAMILTON DEFENSIVE QUALITY CONTROL

Click For Complete Online Bio

- > Hamilton joined the Titans in 2023 after 11 seasons coaching in the college ranks.
- He was the defensive coordinator at Virginia Tech from 2020 to 2021. He initially joined the Hokies in 2018 as director of player development-defense and was then promoted to safeties coach in 2019.
- Prior to his time in Blacksburg, he coached four seasons at VMI, first as outside linebackers/co-special teams coach (2014-16) and one season (2017) as inside linebackers/co-special teams coach. He started his coaching career at Virginia-Wise for three seasons (2011-13).
- Hamilton played 12 games in the NFL with Cleveland (10 games in 2006) and Washington (two games in 2008), after being a seventh-round selection by the Browns in the 2006 NFL Draft.
- ➤ As a college player at Virginia Tech (2002-05), Hamilton played in 52 career games as a defensive back, running back and wide receiver.

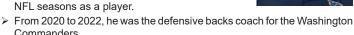


CHRIS HARRIS DEFENSIVE PASS GAME COORDINATOR/ CORNERBACKS

Click For Complete Online Bio

TennesseeTitans.com/Media

- > Harris was hired in 2023 as defensive pass game coordinator/cornerbacks coach.
- ➤ He arrived in Tennessee with nine previous seasons in the NFL as a coach in addition to eight NFL seasons as a player.



- Commanders.
- From 2020-22, the Commanders defense ranked eighth in the NFL in passing yards allowed (213.1 yards per game) and fourth in total yards allowed (323.4 yards per game).
- > The Commanders ended the 2022 season in the top 10 in a number of categories, including total defense (third), passing yards allowed (fourth), points allowed (seventh), third-down defense (first) and redzone defense (eighth).
- > Prior to his time in Washington, Harris spent four seasons (2016-19) with the Los Angeles Chargers as assistant defensive backs coach.
- > He began his coaching career as a defensive quality control coach for the Chicago Bears from 2013 to 2014.
- ➤ Harris played eight seasons at safety with Chicago (2005-06, 2010-11), Carolina (2007-08), Detroit (2011) and Jacksonville (2012). He earned Associated Press second-team All-Pro honors in 2010 with the Bears. His career totals included 16 interceptions in 101 games (88 starts).
- > Harris was selected by the Bears in the sixth round of the 2005 NFL Draft following his collegiate playing career at Louisiana-Monroe.

JASON HOUGHTALING OFFENSIVE LINE

Click For Complete Online Bio

- > Houghtaling (pronounced "HO-tail-ing") was promoted to offensive line coach in 2023. He initially joined the Titans in 2021 as offensive line assistant.
- In 2022, the Titans used six different starting offensive line combinations. Three members of
 - the line recorded career highs in starts: Aaron Brewer (17), Dennis Daley (15) and rookie Nicholas Petit-Frere (16). Petit-Frere became the fourth offensive lineman in the franchise's "Titans era" (1999-present) to start at least 16 games as a rookie, and center Ben Jones was named to his first Pro Bowl. The line helped Derrick Henry finish second in the NFL with 1,538 rushing yards.
- ➤ In 2021, injuries forced the Titans to use seven different starting offensive line combinations, including five different starters at left tackle. However, the offense managed to finish fifth in rushing, averaging 141.4 rushing yards per game. Left guard Rodger Saffold III was named to his first career Pro Bowl.
- ➤ Prior to arriving in Tennessee, he spent 2020 as the offensive line coach at Colgate.
- ➤ Houghtaling spent 12 total seasons over three stints at Wagner College (2006-09, 2011-12, 2014-19), including serving as head coach for the Seahawks from 2015 to 2019.
- > He also served as head coach at Hudson Valley Community College in 2010 and as the offensive coordinator at Cornell in 2013.
- A native of Windsor, N.Y., he attended Lafayette College and played defensive line before injuries ended his career. He graduated from the University of Binghamton.



MATT JONES OFFENSIVE LINE ASSISTANT

Click For Complete Online Bio

- > Jones joined the Titans in 2023 after spending four seasons (2019-22) at the University of Tennessee-Martin, as the team's run game coordinator and tight end/offensive tackle coach.
- > He helped the UT-Martin Skyhawks to back-toback Ohio Valley Conference titles in 2021 and 2022.
- > Prior to joining UT-Martin, Jones had stops as an offensive line coach at Texas Southern (2017-18), Jackson State (2016), Tulane (2014-15), Villanova (tight ends, 2013), Avila University (2011-12) and the University of Saint Francis (Illinois) (2009-10).
- A native of Chicago, III., Jones attended Eastern Illinois University.

BOBBY KING INSIDE LINEBACKERS

Click For Complete Online Bio

- > King joined the Titans in 2022 after spending the previous five seasons with the Houston Texans.
- In 2022, five different players started multiple games at inside linebacker: Zach Cunningham, David Long Jr., Dylan Cole, Monty Rice and Jack Gibbens. Long set career highs with 12 starts
 - and 86 tackles, while Cole established career bests with eight starts and 51 tackles. The unit helped the Titans finish first in the NFL in rushing defense (76.9 opponent rushing yards per game).
- > King arrived in Tennessee with 12 years of NFL coaching experience, including eight total seasons with the Houston Texans (2017-21, 2011-13). He coached the defensive line in 2021 after leading the inside linebackers from 2017 to 2020.
- In 2020, linebacker Zach Cunningham led the NFL with a career-high 163 tackles on the season.
- In 2018, linebacker Benardrick McKinney earned Pro Bowl honors after posting 105 stops, seven passes defensed, five tackles for loss, 1.5 sacks, a forced fumble and an interception. The Texans 2018 defense led the league in opponent average rushing yards per carry (3.44) and ranked third in rushing yards allowed (1,323).
- Before returning to the Texans in 2017, King spent three seasons (2014-16) with the San Diego Chargers as assistant linebackers coach. His first stint in Houston was as assistant linebackers coach (2012-13) and defensive assistant (2011). He entered the NFL as defensive quality control/assistant linebackers coach for Dallas in 2010.
- > King spent seven seasons in the college game with stops at West Texas A&M (2008-09, 2005), Baylor (2006-07) and his alma mater, Texas-El Paso (2002-03), where he previously was a two-year starter on the defensive line.

ZAK KUHR INSIDE LINEBACKERS ASSISTANT

Click For Complete Online Bio

- > Kuhr joined the Titans in 2020 after a season as offensive analyst at the University of Texas in 2019.
- > In 2022, five different players started multiple games at inside linebacker. Zach Cunningham, David Long Jr., Dylan Cole, Monty Rice and Jack
- Gibbens. Long set career highs with 12 starts and 86 tackles, while Cole established career bests with eight starts and 51 tackles. The unit helped the Titans finish first in the NFL in rushing defense (76.9 opponent rushing yards per game).
- ➤ In 2021, the rotation at inside linebacker included Rashaan Evans, Jayon Brown, David Long Jr. and Zach Cunningham. The quartet accounted for 212 total tackles and five interceptions, including Long's career highs of 75 tackles and two interceptions.
- > He spent two seasons at Texas State. In addition to coaching running backs for the Bobcats from 2017-18, he was the co-offensive coordinator in 2017 and the offensive coordinator/assistant head coach in 2018.
- > He coached running backs at Rutgers in 2016.



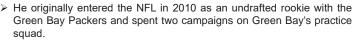
- > Following the 2013 season as a graduate assistant at Old Dominion, he spent two years at James Madison, where he coached running backs in 2014 and added co-offensive coordinator to his title in 2015.
- ➤ He interned under Urban Meyer at Ohio State from 2011 to 2012 after a two-year stint as a special teams coordinator at Edward Waters College.
- A native of Jacksonville, Fla., he attended the University of Florida.

ANTHONY LEVINE **SPECIAL TEAMS ASSISTANT**

🗑 TennesseeTitans.com/Media

Click For Complete Online Bio

- > Levine joined the Titans in 2023 after spending the 2022 campaign working in coaching and scouting for the Baltimore Ravens.
- He spent 10 years playing for the Ravens (2012-21), gaining notoriety as one of the league's top performers on special teams.



- ➤ During his playing career, he appeared in 146 games and recorded 62 special teams stops, one forced fumble and one fumble recovery. As a defensive back/linebacker, he additionally tallied five starts, 149 tackles and two interceptions.
- ➤ In Baltimore, he earned the nickname "Co-Cap" for his status as special teams captain.
- A native of Abbeville, La., Levine was a defensive back for four seasons at Tennessee State University (2006-09).

LORI LOCUST DEFENSIVE QUALITY CONTROL

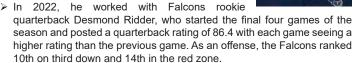
Click For Complete Online Bio

- Locust joined the Titans in 2023 after four seasons (2019-22) as the assistant defensive line coach for the Tampa Bay Buccaneers.
- During her four-year tenure in Tampa Bay, the Buccaneers led the NFL in rushing defense, allowing only 92.3 yards per game. Additionally,
 - the team ranked fifth in sacks (187), third in tackles for loss (348), first in quarterback hits (452) and fifth in takeaways (102). Nose tackle Vita Vea earned his first Pro Bowl selection (2021), while totaling 15 sacks between 2019 and 2022, a total that led all nose tackles. Locust joined fellow Buccaneers assistant Maral Javadifar in becoming the first women on an NFL coaching staff to win a Super Bowl (LV).
- Prior to joining Tampa Bay, Locust served as the assistant defensive line coach for the Birmingham Iron of the Alliance of American Football and served as a coaching intern with the Baltimore Ravens during their 2018 training camp.
- Locust also spent time coaching with the Lehigh Valley Steelhawks (National Arena League), Central Penn Capitals (NAL), the York Capitals (American Indoor Football), the Central Penn Piranha (semiprofessional) and her high school alma mater, Susquehanna Township (Harrisburg, Pa.) High School.
- ➤ She attended Temple University and also played football (2004-08) for the Central Penn Vipers in the Independent Women's Football League.

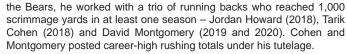
CHARLES LONDON PASS GAME COORDINATOR/ **QUARTERBACKS**

Click For Complete Online Bio

London re-joined the Titans in 2023 after spending the 2021 and 2022 seasons with the Atlanta Falcons as quarterbacks coach. He previously served on the Titans staff in 2011.



➤ Prior to joining the Falcons. London spent three seasons (2018-20) with the Chicago Bears as running backs coach. During his time with

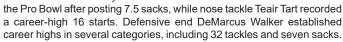


- ▶ London spent four seasons with the Houston Texans (2014-17) as running backs coach after two seasons at Penn State (2012-13) as running backs coach/recruiting coordinator.
- ➤ He entered the coaching profession as a graduate assistant (2004-05) and then running backs coach (2006) at his alma mater, Duke, followed by a stint as offensive quality control coach in Chicago (2007-09), a season as a pro scout in Philadelphia (2010) and one season with the Titans as offensive assistant/quality control coach (2011).

CLINTON McMILLAN DEFENSIVE LINE ASSISTANT

Click For Complete Online Bio

- McMillan initially joined the Titans in 2021 as part of the NFL's Bill Walsh Coaching Fellowship.
- > Working with the defensive line in 2022, he helped the Titans finish first in the NFL in rushing defense (76.9 opponent rushing yards per game). Defensive tackle Jeffery Simmons was named to



- In 2021, McMillan primarily worked with the Titans outside linebackers. The group accounted for 19 total sacks, including 12 sacks by Harold Landry III, who led the team, set a career high and ranked 10th in the NFL. Landry was named to his first career Pro Bowl.
- McMillan was a senior analyst at Florida State from 2020 until joining the Titans in 2021.
- McMillan was defensive line coach at the University of Tennessee at Martin from 2017-19 and also held the titles of defensive run game coordinator and co-special teams coordinator in his time with the Skyhawks. He coached four all-conference performers during his tenure and in 2019 helped UTM lead the conference with 25 sacks.
- > He began his coaching career at Sanford Seminole High School and Winter Park High School before stints at Weber State (2012-14), Marshall (2014-16) and Ohio Dominican (2017).
- > McMillan played four years at defensive tackle for the University of Florida, appearing in 48 games and helping the Gators win the 2006 national championship.

ROB MOORE

- Moore joined the Titans in 2018 with 16 years of NFL experience as a player and coach.
- > In 2022, rookie wide receiver Trevlon Burks ranked ninth among NFL rookies with 444 receiving yards on 33 catches. Nick Westbrook-Ikhine recorded a career-high 13 starts, while
 - Robert Woods came back from a knee injury to lead the team with 53 catches and 527 yards in his first season in Tennessee.
- In 2021, A.J. Brown posted a team-best 63 receptions, 869 receiving yards and five touchdown catches, becoming the first player in franchise annals to begin his career with at least 50 receptions and five touchdown receptions in three consecutive seasons. Nick Westbrook-Ikhine set career highs with 38 receptions, 476 receiving yards and four touchdown catches, helping to make up for significant time lost in 2021 by the receiving corps due to injuries. Brown, Julio Jones, Marcus Johnson, Cameron Batson and Racey McMath all had at least one stint on injured
- In 2020, Brown was selected to the Pro Bowl in his second year after posting 70 receptions for 1,075 yards and 11 touchdowns. Corey Davis set career highs with 984 receiving yards and five touchdowns and tied his career high with 65 catches.
- In 2019, Brown led the 2019 NFL rookie class in receiving yards (1,051), tied for the rookie lead in touchdown receptions (eight), ranked fifth among rookies in receptions (52) and ranked second among all NFL players in receiving average (20.2).







- In 2018, Davis, led the offense in his second season with 65 receptions, 891 receiving yards and four touchdowns, seeing dramatic increases from his rookie campaign.
- Moore spent three seasons (2015-17) as the wide receivers coach for the Oakland Raiders and one year (2014) with the Buffalo Bills.
- During his three years in Oakland, he worked with Amari Cooper and Michael Crabtree, who totaled 435 receptions, 5,556 receiving yards and 43 touchdowns in that time.
- During his one year in Buffalo, he worked with Sammy Watkins, who set franchise records for a rookie with 65 receptions for 982 yards.
- ➤ Moore also spent time coaching at Syracuse (2010-13), Phoenix (Ariz.) Junior College (2009) and Montclair (N.J.) High School (2002-03).
- A native of Hempstead, N.Y., Moore had a 12-year NFL career playing for the New York Jets (1990-94) and Arizona Cardinals (1995-2001).

PAT O'HARA **PASSING GAME ANALYST**

TennesseeTitans.com/Media

Click For Complete Online Bio

coaching experience.

- O'Hara became the passing game analyst in 2023 after serving as quarterbacks coach from 2018 through 2022.
- ➤ He arrived in Tennessee in 2018 after spending three seasons (2015-17) with the Houston Texans as an offensive assistant who helped coach quarterbacks. He arrived in Tennessee with 19 previous seasons of



- > During his time as Titans quarterbacks coach, O'Hara helped Ryan Tannehill become the franchise career leader in passer rating (100.5 through 2022) and completion percentage (66.9) and rank sixth in passing yards (12,831) and fifth in passing touchdowns (89). From the time of Tannehill's first start in a Titans uniform (Oct. 20, 2019) through the conclusion of 2022, Tannehill's 100.7 passer rating ranked fourth in the NFL behind only Aaron Rodgers (106.0), Patrick Mahomes (103.3) and Jimmy Garoppolo (100.8).
- In 2021, Tannehill placed third on the franchise's single-season passing charts in attempts (531), completions (357) and completion percentage (67.2), and he ranked fourth with 3,734 passing yards.
- In 2020, Tannehill ranked fifth in the NFL with a 106.5 passer rating, which was second in franchise history behind Tannehill's own 2019 record of 117.5. Tannehill produced top-five numbers on several other franchise single-season lists in 2020, including 40 total touchdowns (first), 3,819 passing yards (third), 33 touchdown passes (tied for second), 65.5 completion percentage (fourth) and 7.9 yards per attempt (tied for fifth).
- ▶ In 2019, Tannehill led the NFL in passer rating (117.5—fourth in NFL history) and passing average (9.6). Tannehill set franchise records in both categories in addition to the team's completion percentage benchmark (70.3).
- In 2018, guarterback Marcus Mariota set a then-franchise record with a 68.9 completion percentage. He also finished with a career-best average of 7.64 yards per attempt and a career-low eight interceptions.
- O'Hara spent 10 years coaching in the Arena Football League, including stints as a head coach for the Los Angeles Avengers (2009), Tri-Cities Fever (AF2, 2009), Orlando Predators (2010-11) and New Orleans Voo-Doo (2012-14).
- He was an offensive coordinator for the AFL's Tampa Bay Storm for three seasons (2005, 2007-08).
- A native of Santa Monica, Calif., O'Hara was a 10th round selection for the Tampa Bay Buccaneers in the 1991 NFL Draft.

JUSTIN OUTTEN RUN GAME COORDINATOR/ RUNNING BACKS

Click For Complete Online Bio

- > Outten (pronounced "OW-ten") joined the Titans coaching staff in 2023 after one season as the offensive coordinator for the Denver Broncos.
- > Outten arrived in Tennessee with 17 years of coaching experience, including seven seasons in
- In 2022, the Broncos tied for fifth place in the NFL in completions of 25plus yards, trailing only Kansas City (49), Philadelphia (38), Miami (37)

- and New England (36). Outten, who called plays for the Broncos in the last two games of the season, helped the offense post 471 total yards of offense in Week 18, which was the most by the team in a single game since Jan. 3, 2016.
- Outten coached tight ends with the Green Bay Packers from 2019 through 2021, during which time the unit collectively tallied 60-plus catches and 700-plus receiving yards in each of his three seasons. During his tenure in Green Bay, six different tight ends registered at least one touchdown reception, which tied for the second-most in the NFL during that span.
- In 2020, Outten coached tight end Robert Tonyan, who recorded 52 receptions for 586 yards (11.3 avg.). Tonyan totaled 11 touchdown receptions to set the single-season franchise mark for the position and tie All-Pro Travis Kelce for the league lead among tight ends.
- > Outten joined the Atlanta Falcons in 2016 as an offensive intern and then as an offensive assistant in 2017 and 2018, helping to coach the offensive line
- In addition to his time in the NFL, Outten spent eight seasons (2008-15) coaching at Westfield High School in Houston after beginning his coaching career at his alma mater, Syracuse University (2007).
- > The Doylestown, Pa., native was a three-year letterwinner at Syracuse, and over his final two seasons as a player (2005-06), he appeared in all 23 games (22 starts) at center and was named team captain as a senior.

FRANK PIRAINO DIRECTOR OF SPORTS PERFORMANCE

Click For Complete Online Bio

- > Piraino joined the Titans in 2019 after serving as head strength and conditioning coach for football at Boston College, where he spent six total seasons (2013-18).
- > Piraino joined head coach Steve Addazio at Boston College after spending two seasons (2011-12) as his head strength and conditioning coach at Temple and one year as the head strength and conditioning coach for football at Marshall (2010).
- > He served on the strength and conditioning staff at the University of Florida for five years (2005-09), during a stretch when Florida won a pair of national championships (2006 and 2008) under head coach Urban Mever.
- > He also spent time at Notre Dame (2004), Michigan State (2003-04) and Walsh Jesuit (Cuyahoga Falls, Ohio) High School (2000-03), as well as an internship with the Cleveland Indians (2000-01).
- Piraino graduated from the University of Akron and later earned a master's degree from Michigan State.

TOM QUINN SPECIAL TEAMS ASSISTANT

Click For Complete Online Bio

- Quinn joined the Titans in 2023 after one season on the staff at Army.
- He totaled 16 seasons (2006-21) on the staff at the New York Giants working with special teams. He first arrived in New York in 2006 as assistant special teams coach, and the following year he
- was elevated to special teams coordinator, a position he held for 11 years (2007-17) before spending his final four seasons with the Giants (2018-21) as assistant special teams coach.
- > During his Giants tenure, he worked under four different head coaches, starting with Tom Coughlin and ending with Joe Judge, and he helped the team capture two Super Bowl titles.
- > Before joining the NFL coaching ranks, he served 15 seasons in college coaching, including four seasons (2002-05) at Stanford coaching special teams. He also had stints at Davidson, James Madison, Boston University, Holy Cross and San Jose State.
- A native of Pasadena, Calif., he played linebacker at Arizona from 1986 to 1990.



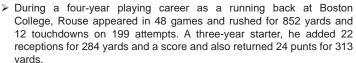


TYLER ROUSE SPORTS PERFORMANCE ASSISTANT

Click For Complete Online Bio

🕡 TennesseeTitans.com/Media

- Rouse joined the Titans in 2022 as sports performance assistant after five seasons coaching in the collegiate ranks.
- In 2021, Rouse was on the staff at Colorado State University as assistant strength and conditioning coach. He spent the previous four seasons (2017-20) with the same title at his alma mater, Boston College.

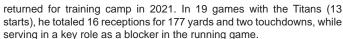


The Baldwinsville, N.Y., native received his bachelor's degree from Boston College in 2017 and added a master's in sport administration in 2019.

LUKE STOCKER OFFENSIVE ASSISTANT

Click For Complete Online Bio

- Stocker joined the coaching staff in 2023 following 11 years in the NFL as a player.
- As a player, Stocker was signed by the Titans as a free agent during the 2017 campaign and stayed with the club through 2018, head coach Mike Vrabel's first season in Tennessee. He also



- A fourth-round pick by the Tampa Bay Buccaneers in the 2011 NFL Draft, Stocker spent six-plus seasons with the Buccaneers until joining the Titans. He later appeared in games for the Atlanta Falcons (2019-20) and Minnesota Vikings (2021). In 142 career games, he registered 91 starts and 85 receptions for 705 yards and five touchdowns. He also participated in two playoff games with the Titans in 2017.
- ➤ The Berea, Ky., native attended the University of Tennessee (2007-10), where he tied a then-school record with 52 career games played, totaling 85 receptions for 956 yards and eight touchdowns.

JOHN STREICHER DIRECTOR OF FOOTBALL ADMINISTRATION

Click For Complete Online Bio

➤ Streicher was promoted to director of football administration in 2023. He served as the coordinator of football development from 2020 to 2022 after beginning his tenure with the team as assistant to head coach Mike Vrabel from 2018 to 2019.



- Working closely with Vrabel, Streicher helped the Titans finish with four winning records and three postseason appearances in his first five seasons with the organization (2018-22). Vrabel finished the 2022 campaign ranked third in Titans/Oilers history among head coaches with 50 career wins, including postseason.
- Streicher joined the Titans in 2018 following two years (2016-17) as Texas State's director of football operations. There he managed the dayto-day operations of the program and oversaw recruiting under Bobcats head coach Everett Withers.
- From 2014-15, Streicher served on James Madison's football staff. He was promoted to the director of football operations and player personnel in 2015 after originally joining JMU as special assistant to the head coach.
- ➤ A native of Cincinnati, Ohio, Streicher went to James Madison after spending six seasons on the football staff at Ohio State.

MIKE SULLIVAN ASSISTANT OFFENSIVE LINE

Click For Complete Online Bio

- > Sullivan joined the Titans in 2014 and has worked with the offensive line since that time.
- In 2022, Sullivan completed his ninth season with the team. The Titans used six starting offensive line combinations, while three members of the line recorded career highs in starts: Aaron



Brewer (17), Dennis Daley (15) and Nicholas Petit-Frere (16). Petit-Frere became the fourth offensive lineman in the franchise's "Titans era" (1999–present) to start at least 16 games as a rookie, and center Ben Jones was named to his first Pro Bowl.

- In 2021, injuries forced the team to use seven starting offensive line combinations, including five different starters at left tackle. The offense still managed to finish fifth in rushing (141.4 rushing yards per game). Left guard Rodger Saffold III was named to his first career Pro Bowl.
- In 2020, the Titans ranked second in rushing (168.1 yards per game) and sixth in sacks allowed (25). Henry recorded the fifth-highest single-season rushing total in NFL history with an NFL-high 2,027 rushing yards.
- In 2019, the Titans finished third in the NFL in rushing offense with Henry leading the league in rushing yards (1,540). Rookie Nate Davis started 15 consecutive games (including playoffs) at right guard.
- ➢ He joined the Titans in 2014 after one season as offensive line coach for the Cleveland Browns (2013). He had two other stints with the Browns (2001-04 and 2007-08) and also spent four seasons (2009-12) as offensive line coach for the San Diego Chargers.
- ➤ He has three seasons of college experience, as offensive line coach for Western Michigan (2005-06) and as a graduate assistant for his alma mater, the University of Miami (Fla.) (2000). He began his coaching career in 1997, spending five seasons coaching in Europe.
- ➤ A native of Chicago, III., Sullivan played in 48 games for the Tampa Bay Buccaneers from 1992-95.

TERRELL WILLIAMS ASSISTANT HEAD COACH-DEFENSE/ DEFENSIVE LINE

Click For Complete Online Bio

- Williams was promoted to assistant head coachdefense/defensive line in 2023 after spending five seasons as defensive line coach.
- He initially joined the Titans in 2018 with 20 previous years of coaching experience, including six seasons in the NFL.



- ➤ In 2022, he helped the Titans lead the NFL in rushing defense, as the unit allowed only 76.9 opponent rushing yards per game—the second-lowest number in franchise history. Defensive tackle Jeffery Simmons was named to his second Pro Bowl after posting 7.5 sacks, while nose tackle Teair Tart recorded a career-high 16 starts. Defensive end DeMarcus Walker established career highs in several categories, including 32 tackles and seven sacks.
- In 2021, the Titans defensive line accounted for 22 total sacks, including nine sacks by Denico Autry, who tied his career high. Simmons was named to his first career Pro Bowl after setting career highs in several categories, including sacks (8.5).
- In 2020, Simmons became the first player in the franchise's "Titans era" (since 1999) to post at least three fumble recoveries, three sacks and five passes defensed in the same season.
- In 2018 and 2019, Williams helped Jurrell Casey earn his fourth and fifth Pro Bowl berths.
- Williams spent three seasons coaching the defensive line with the Miami Dolphins (2015-17). During that time, Cameron Wake tallied 29 sacks, the eighth-highest total by a player, and Ndamukong Suh posted 15.5 sacks, the eighth-highest number of sacks among defensive tackles.
- Williams also spent three seasons coaching the defensive line with the Oakland Raiders (2012-14).
- Williams also spent time at Texas A&M (2010-11), Purdue (2006-09), Akron (2004-05), Youngstown State (2002-03), North Carolina A&T (1999-2001) and Fort Scott Community College (1998).
- > A native of Los Angeles, Calif., Williams played collegiately at East Carolina as a nose tackle.



NISSAN STADIUM

In 2015, the Titans and Nissan North America announced the formation of a 20-year, exclusive namingrights partnership that

VISSAN STADIUM

rebranded Nashville's downtown stadium as Nissan Stadium.

Nissan Stadium hosts all Titans home football games, Tennessee State University football games, the Music City Bowl, the CMA Music Festival, major concerts and numerous other events.

The procurement of naming rights to Nissan Stadium fit the automotive company's 'Fewer, Bigger, Better' marketing strategy, which has included ongoing sponsorships of NBC's 'The Voice,' the Heisman House college football program and a major advertising presence in this year's Super Bowl. Nissan is also now the official automotive partner of the Tennessee Titans.

Nissan's ever-growing footprint in Tennessee includes vehicle and powertrain manufacturing facilities in Smyrna and Decherd respectively, along with its North American headquarters in Franklin.

The Nissan Smyrna Plant began operations in 1983 and employs more than 8,400 people. In 2014, the Smyrna plant assembled more than 648,000 vehicles, making it the highest volume automotive assembly plant in North America. Nissan also has a major manufacturing presence in Canton, Miss., along with research and development groups in California, Arizona and Michigan. In total, the company employs more than 22,000 employees in the U.S.

One component of the Titans-Nissan partnership is assisting charitable organizations throughout Middle Tennessee in an array of community outreach programs. A centerpiece of this is the annual "Taste of Titans" charitable event, for which Nissan serves as presenting sponsor. During the course of a 20-year relationship, a total of more than \$1 million resulting from these annual events is anticipated to be distributed to local non-profit organizations.

Nissan Stadium is a city-owned venue that has housed the Titans since 1999. The naming rights agreement includes the opportunity for Nissan branding on the exterior of the stadium, as well as stadium signage and other unique displays inside the stadium. LP Building Products held the naming rights to the stadium from 2006 until the Nissan partnership was established in 2015.

Titans/Oilers all-time regular-season record by home venue:

Stadium	Seasons	W-L-T	Pct.
Jeppesen Stadium	1960-1964	25-11-0	.694
Rice Stadium	1965-1967	11-10-0	.524
Astrodome	1968-1996	113-103-2	.523
Liberty Bowl	1997	6-2-0	.750
Dudley Field (Vanderbilt Stadium)	1998	3-5-0	.375
Nissan Stadium	1999-2023	113-83-0	.577



TICKET INFORMATION

Tickets for the 2023 season at Nissan Stadium are now on sale. To find out about ticket options, fans can visit TennesseeTitans.com/tickets, email ticketsales@titans.nfl.com or call (615) 565-4200. Information on season ticket memberships, single-game tickets, flex plans, group tickets, suite sales and "Fireball Fast Passes" is available.

Titans season ticket members receive the best seat locations at the best price, flexible interest-free payment plans and playoff ticket priority. Additional benefits include access to exclusive VIP events year-round, special discounts on concession items, pre-sales to Nissan Stadium events and concerts, and a unique season ticket member gift each season.

NISSAN STADIUM RECORD WHEN...

The Titans at Nissan Stadium (1999-present):

	Games	Record	Pct.	
Regular Season	196	113-83	.577	
Postseason	6	2-4	.333	
Combined	202	115-87	.569	

Record When	Reg. Season	Playoffs	
September	23-17	-	
October	28-21		
November	25-19		
December	34-25		
January	3-1	2-4	
Thursday	5-4		
Friday	0-1		
Saturday	2-2	2-2	
Sunday	98-73	0-2	
Monday	7-3		
Tuesday	1-0		
Against own division	44-34	0-1	
Against AFC	82-64	2-4	
Against NFC	31-19		
Overtime games	8-6	1-0	
In primetime	14-12		
Temperature 80+	8-6		
Temperature <40	10-11	1-2	
Titans score 20 points	94-34	2-0	
Titans score 30 points	39-6	1-0	
Titans allow <20 points	72-14	1-2	
Titans allow <10 points	17-0		
Titans net 300 yards	84-50	1-3	
Opponents net <300 yard	ds 53-12	1-2	
Titans commit 0 turnover	s 38-12		
Titans force 2 turnovers	71-25		

WINNING AT HOME

Since the 2016 season, the Titans have been one of the NFL's most successful teams at home. From 2016 through 2023, their 39-22 record at home is tied for the league's 11th-best mark.

Highest winning percentage in home games (regular season) since 2016:

Tea	m	Wins	Losses	Ties	Win Pct
1.	Kansas City Chiefs	48	14	0	.774
2.	Green Bay Packers	44	16	1	.730
3.	Dallas Cowboys	42	18	0	.700
4.	Baltimore Ravens	42	19	0	.689
5.	Pittsburgh Steelers	42	19	1	.685
6.	Buffalo Bills	42	20	0	.677
7.	Philadelphia Eagles	40	20	1	.664
8.	Minnesota Vikings	40	21	0	.656
	Miami Dolphins	40	21	0	.656
10.	New England Patriots	40	22	0	.645
11.	Tennessee Titans	39	22	0	.639
	Seattle Seahawks	39	22	0	.639

TITANS/OILERS ALL-TIME RECORD

TennesseeTitans.com/Media

	W	L	Т
Regular Season:	473	495	6
Home	271	214	2
Road	202	281	4
As Titans (1999-present)	206	188	0
As Oilers (1960-1998)	267	307	6
Postseason:	17	23	0
Home	6	7	0
Road	11	15	0
Super Bowl (XXXIV)	0	1	0
As Titans (1999-present)	8	10	0
As Oilers (1960-1998)	9	13	0

All-time playoff appearances by the Oilers/Titans: 1960, 1961, 1962, 1967, 1969, 1978, 1979, 1980, 1987, 1988, 1989, 1990, 1991, 1992, 1993, 1999, 2000, 2002, 2003, 2007, 2008, 2017, 2019, 2020, 2021

All-time division titles by the Oilers/Titans: 1960, 1961, 1962, 1967, 1991, 1993, 2000, 2002, 2008, 2020, 2021

WINNING IN THE AFC SOUTH

Since **Mike Vrabel** arrived as head coach in 2018, the Titans have built the best division record in the AFC South.

Best division winning percentage in the AFC South, 2018-2023:

Tea	ım	Wins	Losses	Ties	Win %
1.	Tennessee Titans	19	12	0	.613
2.	Houston Texans	17	14	1	.547
3.	Indianapolis Colts	17	16	1	.515
4.	Jacksonville Jaguars	11	22	0	.333

SEVEN-POINT COMEBACKS UNDER VRABEL

Mike Vrabel's Titans have won seven times after trailing by at least seven points in the fourth quarter, most recently accomplishing the feat twice in 2021. Since Vrabel's tenure began in 2018, only the Green Bay Packers and Pittsburgh Steelers have had more fourth-quarter comebacks of seven or more points than the Titans.

Most victories since 2018 after trailing by seven or more points in the fourth quarter:

Team		Wins	
1.	Green Bay Packers	9	
2.	Pittsburgh Steelers	8	
3.	Tennessee Titans	7	
	Minnesota Vikings	7	
5.	Kansas City Chiefs	6	
	Tampa Bay Buccaneers	6	
	New York Jets	6	
8.	New Orleans Saints	5	
	Washington Commanders	5	
	Las Vegas Raiders	5	
	New York Giants	5	
	Los Angeles Chargers	5	

Titans wins from 2018 to 2023 after trailing by seven or more points in the fourth quarter:

	Largest 4th		
Date	Opponent	Quarter Deficit	Final Score
Sept. 30, 2018	Philadelphia	10-17	26-23 (OT)
Dec. 2, 2018	N.Y. Jets	13-22	26-22
Nov. 10, 2019	Kansas City	20-29	35-32
Oct. 18, 2020	Houston	29-36	42-36 (OT)
Nov. 22, 2020	at Baltimore	13-21	30-24 (OT)
Sept. 19, 2021	at Seattle	16-30	33-30 (OT)
Oct. 18, 2021	Buffalo	24-31	34-31



WINNING CLOSE GAMES

Since the beginning of the 2018 season, when **Mike Vrabel** began his tenure as Titans head coach, no NFL team has more wins than the Titans in games decided by three points or less. They won 16 games by three points or less from 2018 to 2022 and had a .640 winning percentage in such contests (16-9).

Most wins in games decided by three points or less, 2018-2023:

Team		W	L	Т	Win%	
1.	Tennessee Titans	17	10	0	.630	
2.	New Orleans Saints	15	10	0	.600	
	Los Angeles Chargers	15	17	0	.469	
4.	Kansas City Chiefs	14	9	0	.609	
	Baltimore Ravens	14	12	0	.538	
6.	Green Bay Packers	13	8	1	.614	
	Cleveland Browns	13	10	1	.563	
	Pittsburgh Steelers	13	8	2	.609	
	Seattle Seahawks	13	9	0	.591	
	Las Vegas Raiders	13	11	0	.542	

TITANS ON LONG REST

Since **Mike Vrabel** became the head coach of the Titans in 2018, the Titans are 6-0 following their bye. That includes a Week 8 win over the Atlanta Falcons following the Titans' bye in 2023.

Additionally, the Titans are 4-1 since 2018 on Sundays following a Thursday game the previous week.

Best winning percentage from 2018 to 2023 with nine or more rest days between games (regular season):

Team		Games	Wins	Losses	Ties	Win Pct
1.	Tennessee Titans	11	10	1	0	.909
	Pittsburgh Steelers	11	10	1	0	.909
3.	New Orleans Saints	10	8	2	0	.800
	Baltimore Ravens	10	8	2	0	.800
5.	Kansas City Chiefs	12	9	3	0	.750
6.	Buffalo Bills	11	8	3	0	.727
	Atlanta Falcons	11	8	3	0	.727
8.	Indianapolis Colts	10	7	3	0	.700
	New England Patriots	10	7	3	0	.700
10.	Dallas Cowboys	13	9	4	0	.692

Note: Does not include season openers; nine-day rest period does not include game days

LEAST PENALIZED TEAMS FROM 2018-2023

Under head coach **Mike Vrabel**, who was named to his current post in 2018. the Titans have been one of the NFL's least penalized teams.

In 2018, the Titans were called for only 82 penalties, leading the NFL and setting a team record for the lowest number in a 16-game season (since 1978, excluding strike-shortened 1982 and 1987 seasons). They received no more than four penalties in nine of their 16 games. The previous franchise record for fewest penalties in a 16-game season was 84 by the 1983 Oilers.

Fewest total penalties from 2018-2023:

Tear	m	Penalties
1.	Cincinnati Bengals	480
2.	Los Angeles Rams	487
3.	New England Patriots	506
4.	Green Bay Packers	510
5.	Minnesota Vikings	512
6.	Atlanta Falcons	513
7.	Indianapolis Colts	517
8.	Tennessee Titans	530
9.	Chicago Bears	534
	New York Giants	534

TOP RUSHING OFFENSES SINCE 2018

Since **Mike Vrabel** was hired as head coach in 2018, the Titans have had one of the NFL's most productive rushing offenses. From 2018 through 2022, their 139.9 rushing yards per game ranked second in the NFL behind only the Baltimore Ravens (170.8).

NFL's top-ranked <u>rushing offenses</u> from 2018 to 2023 (yards per game):

Tea	m	Rush Yards Per Game
1.	Baltimore Ravens	169.8
2.	Tennessee Titans	137.6
3.	Cleveland Browns	136.5
4.	Philadelphia Eagles	131.1
5.	San Francisco 49ers	129.9
6.	Seattle Seahawks	129.2
7.	Indianapolis Colts	124.8
8.	Dallas Cowboys	124.6
9.	Buffalo Bills	124.2
10.	Chicago Bears	124.1

RED ZONE SUCCESS SINCE 2019

During the last five seasons, the Titans have fielded one of the NFL's most efficient offenses in the red zone. From 2019 to 2022, they had 148 touchdowns in 212 possessions inside their opponent's 20-yard line (69.8 percent).

During the 2019 campaign alone, they scored touchdowns on 75.6 percent (34 of 45) of their drives inside the opponent's 20-yard line to lead the league. That was the third-best figure in the NFL since 1991 and the highest since the 2013 Denver Broncos (76.1 percent).

In 2022, the Titans ranked sixth in the NFL with a red-zone efficiency of 64.3 percent. They scored 27 touchdowns on 42 drives inside the 20.

Top red zone offenses (touchdown percentage) from 2019-2023:

Tear	n	RZ Drives	Touchdowns	TD Pct.	
1.	Tennessee Titans	238	157	66.0%	
2.	Philadelphia Eagles	256	162	63.3%	
3.	Green Bay Packers	261	163	62.5%	
	Minnesota Vikings	261	163	62.5%	
5.	Tampa Bay Buccanee	rs 255	159	62.4%	
6.	Cleveland Browns	231	143	61.9%	
7.	Buffalo Bills	282	174	61.7%	
8.	Miami Dolphins	239	146	61.1%	
9.	Kansas City Chiefs	282	172	61.0%	
10.	San Francisco 49ers	266	161	60.5%	

GOAL-TO-GO SINCE 2019

From 2019 through 2022, the Titans were the most efficient NFL team in scoring in goal-to-go situations. Over that time period, they reached the end zone 97 times in 107 total goal-to-go possessions (90.7 percent).

In 2022, they led the NFL in the category for the fourth consecutive season, crossing the goal line 15 times in 16 opportunities for a rate of 93.8 percent.

Since 2000, the Titans own the best two single-season goal-to-go percentages in the NFL. The 2020 squad established the best mark in that period with a 94.1 percentage (32 of 34), followed by their 2022 effort.

Best goal-to-go touchdown efficiency from 2019-2023:

Tea	m	Poss	TD	Pct	
1.	Tennessee Titans	113	101	89.4%	
2.	Seattle Seahawks	116	90	77.6%	
3.	Tampa Bay Buccaneers	163	125	76.7%	
4.	Kansas City Chiefs	167	128	76.6%	
	Cleveland Browns	124	95	76.6%	
	Los Angeles Rams	141	108	76.6%	
7.	Philadelphia Eagles	157	120	76.4%	
	Green Bay Packers	140	107	76.4%	
9.	Buffalo Bills	147	111	75.5%	
10.	New York Giants	96	72	75.0%	

RUSHING DEFENSE SINCE 2021

Since the beginning of the 2021 season, the Titans have had one of the NFL's stingiest defenses against the run.

In 2022, the Titans led the NFL in rushing defense for the first time since 2003. They allowed only 1,307 total rushing yards in 17 games for a league-best average of 76.9 yards per contest.

In 2021, the Titans placed second in the NFL in rushing defense. Their opponents rushed for an average of 84.6 yards per contest. Only the Baltimore Ravens (84.5) defense allowed fewer yards on the ground.

From 2021 through 2022, the Titans allowed a total of two individual 100-yard rushers—one each season. In 2021, they did not allow a 100-yard individual rushing performance after Jacksonville's **James Robinson** had 149 rushing yards in Week 5 (Oct. 10). In 2022, the New York Giants' **Saquon Barkley** opened the campaign with 164 rushing yards against the Titans, marking the first and only 100-yard game of the season by a Titans opponent.

Top rushing defenses from 2021 to 2023 (yards per game):

n	Opp Rush Yards	Per Game
Tennessee Titans	3,663	87.2
Baltimore Ravens	3,829	89.0
San Francisco 49ers	3,770	89.8
Tampa Bay Buccaneers	4,368	104.0
Philadelphia Eagles	4,499	104.6
Miami Dolphins	4,574	106.4
Buffalo Bills	4,569	108.8
Cincinnati Bengals	4,486	109.4
Washington Commanders	s 4,747	110.4
New England Patriots	4,803	111.7
	Tennessee Titans Baltimore Ravens San Francisco 49ers Tampa Bay Buccaneers Philadelphia Eagles Miami Dolphins Buffalo Bills Cincinnati Bengals Washington Commander	Tennessee Titans 3,663 Baltimore Ravens 3,829 San Francisco 49ers 3,770 Tampa Bay Buccaneers 4,368 Philadelphia Eagles 4,499 Miami Dolphins 4,574 Buffalo Bills 4,569 Cincinnati Bengals 4,486 Washington Commanders 4,747



THIRD-DOWN DEFENSE SINCE 2021

TennesseeTitans.com/Media

The Titans have fielded one of the NFL's best third-down defenses since the start of the 2021 season.

The Titans placed third in third-down defense in 2022. Opponents converted 77 of 225 attempts for a rate of 34.2 percent. Only the Washington Commanders (31.9) and Denver Broncos (34.1) were better.

They concluded 2021 ranked sixth on third down, allowing opponents to convert on 77 of their 210 chances for a rate of 36.7 percent. Over the final month of the 2021 campaign (Weeks 15-18), the Titans ranked third in the NFL by allowing opponents to convert only 28.6 percent on third down (12 of 42).

Top third-down defenses from 2021 to 2023:

		Oppor	nents Third-	Down
Tea	m	Att	Conv	Pct
1.	Baltimore Ravens	545	190	34.9%
2.	Buffalo Bills	537	192	35.8%
3.	Dallas Cowboys	555	200	36.0%
4.	Tennessee Titans	543	197	36.3%
5.	Cleveland Browns	538	198	36.8%
	New York Giants	546	201	36.8%
7.	New Orleans Saints	596	228	38.3%
8.	Pittsburgh Steelers	558	215	38.5%
9.	Kansas City Chiefs	536	207	38.6%
10.	Carolina Panthers	543	210	38.7%

RED-ZONE DEFENSE IN 2023

With opposing offenses in the red zone, the Titans defense has been among the NFL's stinglest units during the 2023 season.

Since the beginning of the season, the Titans defense is allowing opponents to score touchdowns on 36.7 percent of drives inside the 20. Only three other teams have fared better.

Top red-zone defenses (touchdown percentage) in 2023:

Tea	m	Opp. RZ Drives	Opp. Touchdowns	Opp. TD Pct.
1.	Baltimore Ravens	21	7	33.3%
2.	Tampa Bay Buccaneers	26	9	34.6%
3.	New York Jets	22	8	36.4%
4.	Tennessee Titans	30	11	36.7%
5.	New England Patriots	32	14	43.8%
6.	Atlanta Falcons	25	11	44.0%
7.	Buffalo Bills	29	13	44.8%
8.	Pittsburgh Steelers	22	10	45.5%
9.	Green Bay Packers	26	12	46.2%
10.	Jacksonville Jaguars	27	13	48.1%



KEY NUMBERS

1

Titans games at Nissan Stadium during a seven-week period that began in Week 5 at Indianapolis. Outside of hosting the Falcons on Oct. 29, their schedule includes four road games, one game in London and a bye week before facing the Panthers at Nissan Stadium on Nov. 26.

4

Touchdown passes by Titans rookie **Will Levis** in Week 8 against Atlanta. He became the third quarterback in NFL history with four touchdown passes in his NFL debut, joining **Fran Tarkenton** and **Marcus Mariota**.

10

Wins by the Titans in 11 total games with nine or more rest days between games since **Mike Vrabel** became head coach in 2018. That includes a 6-0 record after the team's bye and a 4-1 mark on Sundays following a Thursday game the previous week.

25

Seasons the franchise has played as the Tennessee Titans, including 2023, since changing the team name and opening Nissan Stadium in 1999.

25.5

Career sacks by defensive tackle **Jeffery Simmons**, including 7.5 sacks in 2022 and 4.5 sacks in 2023.

27

Consecutive field goals made by **Nick Folk**, including all 19 field goals he has attempted with the Titans in 2023.

52.9

Gross punting average by **Ryan Stonehouse** since the beginning of his 2022 rookie campaign. He leads the NFL in gross punting average during that time.

53

Total wins, including playoffs, by Titans head coach **Mike Vrabel**, who is in his sixth season with the franchise. He passed **Jack Pardee** (44-35) for the third-highest win total in franchise history.

72

Consecutive field goals made by **Nick Folk** on attempts from less than 40 yards. In Week 9, he broke **Justin Tucker's** mark for the NFL's all-time longest such streak (70).

96.4

Passer rating by Will Levis two games into his NFL career.

98.2

Passer rating by **Ryan Tannehill** since he stepped into the Titans' starting lineup in Week 7 of the 2019 season. Among active quarterbacks, he owns the eighth-best passer rating in the NFL in that time period (minimum 1,000 attempts).

153

Consecutive games to begin his career with at least one reception by **DeAndre Hopkins**.

500

Total passing yards by Will Levis two games into his NFL career.

8,936

Career rushing yards by **Derrick Henry**, who in Week 4 moved past **Earl Campbell** (8,574) and into second place on the franchise's all-time rushing list behind only **Eddie George** (10,009).



TITANS QUARTERBACKS


No.	Name	Ht	Wt	Exp	College
8	Levis, Will	6-4	229	R	Kentucky
17	Tannehill, Ryan	6-4	217	12	Texas A&M
7	Willis, Malik	6-1	219	2	Liberty

#17 • QB RYAN TANNEHILL

6-4, 207, 12th Year (5th with Titans), Texas A&M Click for complete bio

Quarterback **Ryan Tannehill** is in his 12th NFL season and his fifth campaign with the Titans in 2023.

During his first four seasons in Tennessee, Tannehill built a 36-19 record as a starting quarterback and led the team to the postseason three times (2019 to 2021), becoming the franchise's



first starting quarterback since **Warren Moon** (1987 to 1993) to direct his team to the playoffs in at least three consecutive seasons. After appearing in the AFC championship game as a wild card team in 2019, the Titans won consecutive division titles in 2020 and 2021, a first for the franchise since the Oilers took the first three AFL Eastern Division titles from 1960 to 1962.

Tannehill's 36 wins as a starting quarterback at the end of the 2022 season ranked fifth in franchise history and were more than any other player in team annals in his first four years with the club. His win total trailed only that of **Steve McNair** (76), Moon (70), **Dan Pastorini** (53) and **George Blanda** (44).

At the conclusion of 2022, Tannehill ranked among the franchise career leaders in several categories: first in passer rating (100.5), first in completion percentage (66.9), sixth in passing yards (12,831), fifth in passing touchdowns (89), sixth in passing attempts (1,623) and sixth in completions (1,085).

Since the week of Tannehill's first start in a Titans uniform (Oct. 20, 2019) through the conclusion of 2022, Tannehill's 100.7 passer rating ranked fourth in the NFL behind only **Aaron Rodgers** (106.0), **Patrick Mahomes** (103.3) and **Jimmy Garoppolo** (100.8).

Tannehill started every game from Week 7 of the 2019 campaign through the sixth game of 2022. His 49 consecutive starts in the regular season broke McNair's record (2001-03) for the most in franchise history by a starting quarterback.

In 2021, he placed third on the franchise's single-season passing charts in attempts (531), completions (357) and completion percentage (67.2), and he ranked fourth with 3,734 passing yards. He became the only quarterback other than Moon (1989–1991) to record multiple seasons with at least 3,500 passing yards with the franchise. Additionally, he rushed for 270 yards, and his seven rushing touchdowns ranked second among NFL signal callers behind **Jalen Hurts'** 10. Tannehill was the first quarterback in franchise annals with at least seven rushing touchdowns in back-to-back seasons.

After receiving a multi-year contract extension during the 2020 offseason, Tannehill responded with 16 starts for the first time since 2015 and produced one of the best seasons of any quarterback in franchise history. A Titans team captain for the first time, his statistics finished in the top five of several of the organization's single-season record lists, including 40 total touchdowns (first), a 106.5 passer rating (second), 3,819 passing yards (third), 33 touchdown passes (tied for second), 65.5 completion percentage (fourth) and 7.9 yards per attempt (tied for fifth). Tannehill became the fourth player in NFL history with a passer rating of at least 106.0 in consecutive seasons, joining **Drew Brees** (2018-20), **Russell Wilson** (2018-19) and Rodgers (2011-12).

Also in 2020, Tannehill and Buffalo's **Josh Allen** became the fourth and fifth quarterbacks in NFL history with at least 3,800 passing yards, 33 passing touchdowns and seven rushing touchdowns in the same season. Only **Cam Newton** (2015), **Daunte Culpepper** (2000) and **Steve Young** (1994) had done so previously.

In 2019, Tannehill set single-season franchise records and led the NFL with a 117.5 passer rating and a passing average of 9.6 yards per

attempt. His passer rating was the fourth-highest figure in NFL history among qualifiers. Additionally, he set a club record and placed third in the NFL with a 70.3 completion percentage.

Tannehill was named AFC Offensive Player of the Month for December 2019 and was named to his first career Pro Bowl. He also won the Associated Press Comeback Player of the Year Award.

Originally a first-round selection (eighth overall) by the Miami Dolphins in the 2012 NFL Draft, Tannehill was acquired by the Titans in a trade with the Dolphins on March 15, 2019. The Titans sent a 2019 seventh-round pick and a 2020 fourth-round selection to Miami in exchange for Tannehill and a 2019 sixth-rounder.

Over his seven seasons in Miami, he started 88 games, threw for 20,434 yards and 123 touchdowns, and rushed for 1,210 yards and six scores. When he left Miami, he ranked second in franchise history behind **Chad Pennington** in both career completion percentage (62.8) and career passer rating (87.0). He authored 13 game-winning drives for the Dolphins.

From 2012 through 2015, Tannehill's passing yardage total—15,460 yards—was the third highest mark in NFL history for a player's first four seasons, behind only **Peyton Manning** and **Dan Marino**. Tannehill's two 4,000-yard passing seasons (2015 and 2014) were the only ones recorded by a Dolphins quarterback other than Marino (six times). The Dolphins reached the playoffs in 2016, breaking an eight-year postseason drought.

A native of Big Spring, Texas, Tannehill attended Texas A&M, where he earned honorable mention All-America honors as a senior. He played both quarterback and wide receiver, passing for 5,450 yards and 42 touchdowns and adding 112 receptions for 1,596 yards and 10 scores.

2023 Game Notes:

- ➤ At New Orleans (9/10), completed 16 of 34 passes for 198 yards with three interceptions and added three rushing attempts for five yards. In the second quarter, he completed a screen pass to Derrick Henry for a 46-yard gain.
- > Against the Los Angeles Chargers (9/17), completed 20 of 24 passes for 246 yards and one touchdown. He set a new career high and ranked fourth in franchise history in single-game completion percentage (minimum 20 attempts) with a rate of 83.3 percent. In leading an overtime win, he was credited with his 27th career game-winning drive (14th with the Titans), including the regular season and postseason. His 123.3 passer rating against the Chargers gave him 23 career games with a passer rating of 120.0 or better (minimum 20 attempts). He registered the 16th game of his career in which he completed at least one touchdown pass and rushed for at least one touchdown. In the second quarter, he completed a 70yard pass to Treylon Burks for the ninth-longest pass of his career and the team's longest completion since Tannehill and Corey Davis connected for a 75-yard touchdown against Detroit on Dec. 20, 2020. In the third quarter, he rushed for a 12-yard touchdown, his first of the season and the 27th rushing touchdown of his career. He completed a 49-yard pass to Chris Moore in the fourth quarter to help set up his four-yard touchdown pass to Nick Westbrook-Ikhine. During the contest, he surpassed Marcus Mariota (1,110 completions) for fourth place on the franchise's all-time completions list and also eclipsed Mariota (13,207 passing yards) for fifth place on the franchise's all-time passing yards list.





Tannehill's	ehill's Career <u>Regular Season</u> Statistics (2012-18 with Miami):								ami):											
					F	Passing											R	ushing		
Year	G	S	Att	Cmp	Pct	Yds	Yd/Att	TD	TD%	Int	Int%	Lg	Sack	Lost	Rate	Att	Yds	Avg	Lg	<u>TD</u>
2012	16	16	484	282	58.3	3,294	6.8	12	2.5	13	2.7	80	35	234	76.1	49	211	4.3	31	2
2013	16	16	588	355	60.4	3,913	6.7	24	4.1	17	2.9	67	58	399	81.7	40	238	6.0	48	1
2014	16	16	590	392	66.4	4,045	6.9	27	4.6	12	2.0	50	46	337	92.8	56	311	5.6	40	1
2015	16	16	586	363	61.9	4,208	7.2	24	4.1	12	2.0	54	45	420	88.7	32	141	4.4	28	1
2016	13	13	389	261	67.1	2,995	7.7	19	4.9	12	3.1	74	29	216	93.5	39	164	4.2	18	1
2017	0	0						lı	njured F	Reserv	/e									
2018	11	11	274	176	64.2	1,979	7.2	17	6.2	9	3.3	75	35	279	92.7	32	145	4.5	20	0
2019	12	10	286	201	70.3	2,742	9.6	22	7.7	6	2.1	91	31	212	117.5	43	185	4.3	25	4
2020	16	16	481	315	65.5	3,819	7.9	33	6.9	7	1.5	75	24	173	106.5	43	266	6.2	45	7
2021	17	17	531	357	67.2	3,734	7.0	21	4.0	14	2.6	57t	47	327	89.6	55	270	4.9	28	7
2022	12	12	325	212	65.2	2,536	7.8	13	4.0	6	1.8	69	33	238	94.6	34	98	2.9	17	2
2023	6	6	158	98	62.0	1,128	7.1	2	1.3	6	3.8	70	19	135	71.9	12	40	3.3	13	1
Totals	151	149	4,692	3,012	64.2	34,393	7.3	214	4.6	114	2.4	91t	402	2,970	91.2	435	2,069	4.8	48	27

Tannehill's Career Postseason Statistics:

					P	assing											R	ushing		
Year	G	S	Att	Cmp	Pct	Yds	Yd/Att	TD	TD%	Int	Int%	Lg	Sack	Lost	Rate	Att	Yds	Avg	Lg	TD
2016	0	0	0	0	-	0	-	0	-	0	-	-	0	0	-	0	0	-	-	0
2019	3	3	60	36	60.0	369	6.2	5	8.3	1	1.7	45	5	40	98.5	13	35	2.7	9	1
2020	1	1	26	18	69.2	165	6.3	1	3.8	1	3.8	35	1	7	83.0	2	6	3.0	4	0
2021	1	1	24	15	62.5	220	9.2	1	4.2	3	12.5	41	1	7	66.7	3	12	4.0	8	0
Totals	5	5	110	69	62.7	754	6.9	7	6.4	5	4.5	45t	7	54	85.2	18	53	2.9	9	1

Tannehill's Regular Season Single-Game Highs:

Attempts - 58 at N.Y. Jets (11/29/15)

Completions - 35 (Twice, last vs. Houston, 11/21/21)

Passing Yards - 431 at Arizona (9/30/12)

Touchdown Passes - 4 (Five times, last at Houston, 1/9/22)

Long Completion - 91t at Oakland (12/8/19)

Completion Percentage - 83.3 vs. L.A. Chargers (9/17/23)

Passer Rating - 155.3 vs. Oakland (9/23/18)

Rushing Attempts - 8 (Twice, last at N.Y. Jets, 9/16/18) Rushing Yards - 56 (Twice, last vs. Indianapolis, 9/26/21)

Long Rush - 48 at Pittsburgh (12/8/13)

Rushing Touchdowns - 2 (Three times, last at Houston, 1/3/21)

Tannehill's Playoff Single-Game Highs:

Attempts - 31 at Kansas City (1/19/20)

Completions - 21 at Kansas City (1/19/20)

Passing Yards - 220 vs. Cincinnati (1/22/22)

Touchdown Passes - 2 (Twice, last at Kansas City, 1/19/20)

Long Completion - 45t at Baltimore (1/11/20)

Completion Percentage - 69.2 vs. Baltimore (1/10/21)

Passer Rating - 108.1 at Kansas City (1/19/20)

Rushing Attempts - 6 at Baltimore (1/11/20)

Rushing Yards - 13 at Baltimore (1/11/20)

Long Rush - 9 at Baltimore (1/11/20) Rushing Touchdowns - 1 at Baltimore (1/11/20)

➤ At Cleveland (9/24), completed 13 of 25 passes for 104 yards. During a two-minute drive near the end of the first half, he completed a 26-yard pass to DeAndre Hopkins to convert a third down and a 33-yard pass to Chris Moore to convert a fourth down.

- ➤ Against Cincinnati (10/1), completed 18 of 25 passes for 240 yards with one touchdown and one interception for a 98.8 passer rating. He also rushed for 11 yards on six attempts. On three consecutive plays in the second quarter, he completed a 38-yard pass to DeAndre Hopkins to convert a third down, a 24-yard pass to Josh Whyle and a 13-yard touchdown pass to Nick Westbrook-Ikhine. He added a 44-yard pass to Chris Moore in the second quarter. It was the 51st game of his career with a passer rating of at least 98.0 (minimum 20 attempts).
- > At Indianapolis (10/8), appeared in his 150th career game (regular season) and completed 23 of 34 passes for 264 yards. He helped convert a third-and-one with a 21-yard pass to Trevon Wesco in the first quarter. In the third quarter, he completed consecutive passes to DeAndre Hopkins of 16 yards and 36 yards, leading to a Titans touchdown on the next play. He became the seventh active NFL quarterback to reach 3,000 career completions, joining Aaron Rodgers, Matthew Stafford, Russell Wilson, Andy Dalton, Kirk Cousins and Derek Carr.
- > Against Baltimore (10/15), completed eight of 16 passes for 76 yards before exiting in the fourth quarter with an injury. He surpassed Marcus Mariota (1,765) for fifth place on the franchise's all-time passing attempts list, trailing only Warren Moon (4,546), Steve McNair (3,871), George Blanda (2,784) and Dan Pastorini (2,768).
- > Against Atlanta (10/29) and at Pittsburgh (11/2), he was inactive with an ankle injury.

ALL-TIME FRANCHISE PASSING LEADERS

Ryan Tannehill now ranks among the Titans/Oilers career passing leaders in several categories. He owns the franchise's top passer rating and top completion percentage among all qualifiers (minimum 1,500 attempts).

Franchise career passer rating leaders (min. 1,500 attempts):

Play	/er	Years	Passer Rating				
1.	Ryan Tannehill	2019-2023	98.0				
2.	Marcus Mariota	2015-2019	89.6				
3.	Steve McNair	1995-2005	83.3				
4.	Warren Moon	1984–1993	80.4				
5.	George Blanda	1960-1966	62.5				
6.	Dan Pastorini	1971–1979	61.0				

Franchise career completion percentage leaders (min. 1,500 attempts):

Pla	yer	Years	Completion %	
1.	Ryan Tannehill	2019-2023	66.4	
2.	Marcus Mariota	2015-2019	62.9	
3.	Steve McNair	1995-2005	59.5	
4.	Warren Moon	1984-1993	57.9	
5.	Dan Pastorini	1971-1979	51.5	
6.	George Blanda	1960–1966	48.4	



Franchise career passing yardage leaders:

Play	ver er	Years	Passing Yards
1.	Warren Moon	1984-1993	33,685
2.	Steve McNair	1995-2005	27,141
3.	George Blanda	1960-1966	19,149
4.	Dan Pastorini	1971–1979	16,846
5.	Ryan Tannehill	2019-2023	13,959
6.	Marcus Mariota	2015-2019	13,207

Franchise career passing touchdown leaders:

Pla	yer	Years	Passing TDs
1.	Warren Moon	1984-1993	196
2.	George Blanda	1960-1966	165
3.	Steve McNair	1995-2005	156
4.	Dan Pastorini	1971–1979	96
5.	Ryan Tannehill	2019-2023	91
6.	Marcus Mariota	2015–2019	76

Franchise career completion leaders:

Pla	yer	Years	Completions	
1.	Warren Moon	1984-1993	2,632	
2.	Steve McNair	1995-2005	2,305	
3.	Dan Pastorini	1971-1979	1,426	
4.	Ryan Tannehill	2019-2023	1,183	
5.	Marcus Mariota	2015-2019	1,110	
6.	Vince Young	2006-2010	689	

A NEW START

Since Ryan Tannehill's first start with the Titans, which took place Oct. 20, 2019 against the Los Angeles Chargers, he has been one of the NFL's passing leaders in several categories. From that week through the 2022 season, his 100.7 passer rating ranked fourth in the NFL behind only Aaron Rodgers (106.0), Patrick Mahomes (103.3) and Jimmy Garoppolo (100.8).

Highest passer rating among active players since Ryan Tannehill became the Titans starter in Week 7 of 2019 (minimum 1,000 attempts):

Play	/er	Att	Cmp	Pct	Yds	TD	Int	Rating
1.	Aaron Rodgers	1,950	1,304	66.9%	14,521	129	23	106.0
2.	Patrick Mahomes	2,482	1,662	67.0%	19,198	145	43	102.4
3.	Kirk Cousins	2,320	1,560	67.2%	17,593	132	42	101.1
4.	Dak Prescott	1,862	1,249	67.1%	14,194	101	39	99.1
5.	Deshaun Watson	1,145	759	66.3%	9,035	60	24	98.9
6.	Joe Burrow	1,838	1,250	68.0%	13,635	94	35	98.8
7.	Lamar Jackson	1,543	1,010	65.5%	11,455	93	33	98.7
8.	Ryan Tannehill	1,765	1,170	66.3%	13,815	91	38	98.2
9.	Jimmy Garoppolo	1,387	939	67.7%	11,363	70	38	98.0
10.	Russell Wilson	2,001	1,293	64.6%	14,868	114	39	97.8

RYAN TANNEHILL'S STARTING RECORD WHEN ...

	Re	Playoff		
Record When Tannehill	2023	2019-23	Career	Career
Starts at quarterback	2-4	38-23	80-69	2-3
Starts vs. division opponents	0-1	15-5	28-24	0-0
Passes for 300 or more yards	0-0	6-3	12-13	0-0
Completes 1 or more TD passes	2-0	33-15	70-46	2-3
Completes 2 or more TD passes	0-0	22-7	49-19	1-1
Completes 3 or more TD passes	0-0	9-2	20-5	0-0
Starts and passes for no INTs		25-8	50-23	1-1
Completes 70.0% of his passes	2-0	21-1	40-6	0-0
Has a passer rating of 80.0+	2-0	35-12	72-32	1-1
Has a passer rating of 90.0+	2-0	33-9	65-17	1-1
Has a passer rating of 100.0+	1-0	25-4	43-8	1-1
Sacked 0 times	0-0	4-0	7-3	0-0
Rushes for 1 or more TDs		12-6	14-10	1-0
Rushes for 2 or more TDs	0-0	3-0	3-0	0-0
Rushes and Passes for 1 TD	1-0	10-4	11-5	1-0

QB WINNING PERCENTAGE SINCE 2019

Since the time he took over as the starting quarterback for the Titans in Week 7 of the 2019 season, Ryan Tannehill built one of the NFL's best records. From 2019 through 2022, his .655 winning percentage ranked eighth in the NFL among all signal callers with at least 25 starts during that

Highest winning percentage by starting quarterbacks from 2019 to 2023 (minimum 35 starts):

Qua	arterback	Starts	W	L	Т	Win Pct.
1.	Patrick Mahomes	72	58	14	0	.806
2.	Lamar Jackson	63	46	17	0	.730
3.	Aaron Rodgers	66	48	18	0	.727
4.	Jalen Hurts	43	31	12	0	.721
5.	Josh Allen	74	52	22	0	.703
6.	Tom Brady	66	44	22	0	.667
7.	Jimmy Garoppolo	53	35	18	0	.660
8.	Tua Tagovailoa	43	27	16	0	.628
9.	Ryan Tannehill	61	38	23	0	.623
10.	Dak Prescott	57	34	23	0	.596

QB WINS, FIRST FOUR SEASONS

In 2022, Titans quarterback Ryan Tannehill improved to 36-19 as a starter since he was traded from the Dolphins to the Titans in 2019.

Tannehill is off to arguably the best beginning to any quarterback's tenure in franchise history. He has more regular season wins-36-than any other starting signal caller in franchise history over the player's first four years with the club, surpassing George Blanda, who won 34 regular season starts for the Oilers from 1960 to 1963.

Tannehill moved past Vince Young (30 wins) for fifth place on the team's all-time wins list for starting quarterbacks. He trails only Steve McNair (76), Warren Moon (70), Dan Pastorini (53) and Blanda (44).

Most wins by a starting quarterback in his first four regular seasons with the Titans/Oilers franchise:

		Wins in					
Quarterback		Years 1-4	Year 1	Year 2	Year 3	Year 4	Total
1.	Ryan Tannehill	2019-2022	7	11	12	6	36
2.	George Blanda	1960-1963	8	9	11	6	34
3.	Marcus Mariota	2015-2018	3	8	9	7	27
4.	Vince Young	2006-2009	8	9	1	8	26
5.	Steve McNair	1995-1998	2	2	8	8	20
	Warren Moon	1984-1987	3	4	5	7	19

Page 42



RUSHING EFFICIENCY AMONG QBs

Titans quarterback **Ryan Tannehill's** ability to rush efficiently has reaped benefits since he arrived in Tennessee. From 2019 through 2022, he had 81 first downs on 128 total non-kneel-down rushing attempts, and in that time period, his 63.3 percent conversion rate was the best in the league among signal callers with 50 such attempts.

Tannehill also ranked fourth among NFL quarterbacks from 2019 through 2022 with 20 rushing touchdowns. Only **Josh Allen** (30), **Jalen Hurts** (26) and **Kyler Murray** (23) had more.

Highest percentage of rushing attempts for first downs by quarterbacks from 2019 to 2023 (kneel-downs excluded; minimum 50 non-kneel-down attempts):

		Rush			First	First Down
Qua	ırterback	Att	Yards	TD	Down	Pct.
1.	Tom Brady	54	166	9	33	61.1%
2.	Ryan Tannehill	138	907	21	83	60.1%
3.	Jacoby Brissett	120	578	10	66	55.0%
4.	Mac Jones	85	357	1	43	50.6%
5.	Jimmy Garoppolo	95	254	6	48	50.5%
6.	Kirk Cousins	99	511	5	49	49.5%
7.	Patrick Mahomes	211	1,591	10	103	48.8%
8.	Josh Allen	434	2,761	36	211	48.6%
9.	Justin Herbert	155	816	11	74	47.7%
10.	Joe Burrow	133	621	10	63	47.4%

Most rushing touchdowns by quarterbacks from 2019 to 2023:

Qua	ırterback	Rush TD	
1.	Josh Allen	36	
2.	Jalen Hurts	33	
3.	Taysom Hill	24	
	Lamar Jackson	24	
5.	Kyler Murray	23	
6.	Ryan Tannehill	21	
7.	Cam Newton	17	
8.	Daniel Jones	13	
9.	Deshaun Watson	12	
10.	Sam Darnold	11	
	Justin Herbert	11	
	Justin Fields	11	



2020 NFL PASSING LEADERS

Ryan Tannehill finished among the 2020 NFL passing leaders in several categories.

Highest passer rating in 2020 (qualifiers only):

Play	yer	Team	Passer Rating
1.	Aaron Rodgers	Green Bay Packers	121.5
2.	Deshaun Watson	Houston Texans	112.4
3.	Patrick Mahomes	Kansas City Chiefs	108.2
4.	Josh Allen	Buffalo Bills	107.2
5.	Ryan Tannehill	Tennessee Titans	106.5
6.	Drew Brees	New Orleans Saints	106.4
7.	Russell Wilson	Seattle Seahawks	105.1
8.	Kirk Cousins	Minnesota Vikings	105.0
9.	Tom Brady	Tampa Bay Buccanee	ers 102.2
10.	Derek Carr	Las Vegas Raiders	101.4

Most touchdown passes in 2020:

Play	/er	Team	TD Passes
1.	Aaron Rodgers	Green Bay Packers	48
2.	Russell Wilson	Seattle Seahawks	40
	Tom Brady	Tampa Bay Buccaneer	s 40
4.	Patrick Mahomes	Kansas City Chiefs	38
5.	Josh Allen	Buffalo Bills	37
6.	Kirk Cousins	Minnesota Vikings	35
7.	Ryan Tannehill	Tennessee Titans	33
	Deshaun Watson	Houston Texans	33
	Ben Roethlisberger	Pittsburgh Steelers	33
10.	Justin Herbert	Los Angeles Chargers	31

Highest passing average in 2020 (yards per attempt):

Pla	yer	Team	Yards/Att	
1.	Deshaun Watson	Houston Texans	8.9	
2.	Kirk Cousins	Minnesota Vikings	8.3	
3.	Aaron Rodgers	Green Bay Packers	8.2	
4.	Patrick Mahomes	Kansas City Chiefs	8.1	
5.	Josh Allen	Buffalo Bills	7.9	
	Ryan Tannehill	Tennessee Titans	7.9	
	Derek Carr	Las Vegas Raiders	7.9	
8.	Ryan Fitzpatrick	Miami Dolphins	7.8	
9.	Matthew Stafford	Detroit Lions	7.7	
	Philip Rivers	Indianapolis Colts	7.7	

Highest touchdown-to-interception ratio in 2020:

Play	/er	Team	TDs per INT	
1.	Aaron Rodgers	Green Bay Packers	9.60	
2.	Patrick Mahomes	Kansas City Chiefs	6.33	
3.	Ryan Tannehill	Tennessee Titans	4.71	
	Deshaun Watson	Houston Texans	4.71	
5.	Drew Brees	New Orleans Saints	4.00	
6.	Josh Allen	Buffalo Bills	3.70	
7.	Tom Brady	Tampa Bay Buccaneer	s 3.33	
8.	Ben Roethlisberger	Pittsburgh Steelers	3.30	
9.	Baker Mayfield	Cleveland Browns	3.25	
10.	Gardner Minshew	Jacksonville Jaguars	3.20	



SINGLE-SEASON FRANCHISE RECORDS

Ryan Tannehill has enjoyed one of the finest three-year statistical runs of any quarterback in Titans/Oilers franchise history. His performances have ranked among the franchise greats in several passing categories, including his 3,734 passing yards in 2021 (fourth in franchise history) and 67.2 completion percentage (third).

In 2019, Tannehill's passer rating of 117.5 ranked first in the NFL and was one of three major single-season passing records he set for the franchise. He also established new benchmarks for completion percentage (70.3) and passing average (9.6).

Single-season passing yardage leaders, franchise history:

Player		Season	Pass Yards	
1.	Warren Moon	1991	4,690	
2.	Warren Moon	1990	4,689	
3.	Ryan Tannehill	2020	3,819	
4.	Ryan Tannehill	2021	3,734	
5.	Warren Moon	1989	3,631	

Single-season touchdown pass leaders, franchise history:

/er	Season	TD Passes	
George Blanda	1961	36	
Ryan Tannehill	2020	33	
Warren Moon	1990	33	
George Blanda	1962	27	
Marcus Mariota	2016	26	
	George Blanda Ryan Tannehill Warren Moon George Blanda	George Blanda 1961 Ryan Tannehill 2020 Warren Moon 1990 George Blanda 1962	George Blanda 1961 36 Ryan Tannehill 2020 33 Warren Moon 1990 33 George Blanda 1962 27

Single-season passer rating leaders, franchise history:

Player		Season	Rating	
1.	Ryan Tannehill	2019	117.5	
2.	Ryan Tannehill	2020	106.5	
3.	Steve McNair	2003	100.4	
4.	Warren Moon	1990	96.8	
5.	Marcus Mariota	2016	95.6	

Single-season completion percentage leaders, franchise history:

Player		Season	Comp Pct	
1.	Ryan Tannehill	2019	70.3	
2.	Marcus Mariota	2018	68.9	
3.	Ryan Tannehill	2021	67.2	
4.	Cody Carlson	1992	65.6	
5.	Ryan Tannehill	2020	65.5	

Single-season <u>passing average</u> leaders (yards per attempt), franchise history:

Player		Season	Yards/Att	
1.	Ryan Tannehill	2019	9.6	
2.	George Blanda	1961	9.2	
3.	Steve McNair	2003	8.0	
	Warren Moon	1990	8.0	
5.	Ryan Tannehill	2020	7.9	
	Warren Moon	1988	7.9	

Single-season $\underline{\text{combined passing and rushing touchdown}}$ leaders, franchise history:

Player		Season	Pass + Rush TD	
1.	Ryan Tannehill	2020	40	
2.	George Blanda	1961	36	
3.	Warren Moon	1990	35	
4.	Ryan Tannehill	2021	28	
	Steve McNair	2003	28	
	Marcus Mariota	2016	28	
	George Blanda	1960	28	

TANNEHILL'S CAREER 300-YARD PASSING GAMES

Date	Орр	W/L	Att	Cmp	Pct	Yds	TD	Int	Rtg
9/30/12	at Arizona	L	41	26	63.4	431	1	2	86.5
12/21/14	Minnesota	W	47	35	74.5	396	4	1	118.7
12/8/19	at Oakland	W	27	21	77.8	391	3	1	140.4
12/6/20	Cleveland	L	45	29	64.4	389	3		104.8
9/18/16	at New England	L	45	32	71.1	387	2	2	93.5
10/18/20	Houston	W	41	30	73.2	366	4	1	122.6
9/20/15	at Jacksonville	L	44	30	68.2	359	2	0	108.0
11/29/15	at N.Y. Jets	L	58	33	56.9	351	3		84.8
1/3/16	New England	W	38	25	65.8	350	2	0	112.8
9/19/21	at Seattle	W	40	27	67.5	347	0	0	94.5
12/14/14	at New England	L	47	29	61.7	346	1	2	73.5
11/17/22	at Green Bay	W	27	22	81.5	333	2	1	127.3
11/3/19	at Carolina	L	39	27	69.2	331	1	2	82.3
12/1/13	at N.Y. Jets	W	43	28	65.1	331	2	1	94.2
12/27/15	Indianapolis	L	38	26	68.4	329	0	1	84.2
11/21/21	Houston	L	52	35	67.3	323		4	58.4
9/27/20	at Minnesota	W	37	23	62.2	321	0		78.8
9/25/16	Cleveland	W	39	25	64.1	319	3	2	93.9
9/15/13	at Indianapolis	W	34	23	67.6	319		0	107.4
10/20/19	L.A. Chargers	W	29	23	79.3	312	2		120.1
12/15/13	New England	W	37	25	67.6	312	3	0	120.6
11/24/13	Carolina	L	42	28	66.7	310	1	1	86.4
11/8/15	at Buffalo	L	35	26	74.3	307	0	0	100.5
10/6/13	Baltimore	L	40	21	52.5	307	1	0	86.1
10/29/15	at New England	L	44	28	63.6	300	0	2	64.6

TEAM SINGLE-GAME PASSER RATING

On Dec. 20, 2020, **Ryan Tannehill** recorded a 145.8 passer rating against the Detroit Lions. It qualified as the seventh best single-game passer rating in franchise history (minimum 20 attempts) and was Tannehill's second-highest passer rating in a qualifying game (155.3 vs. Oakland on Sept. 23, 2018).

On Sept. 20, 2020, Tannehill posted a 145.7 passer rating against the Jacksonville Jaguars that at the time ranked seventh in team history.

Highest single-game passer ratings in franchise history (min. 20 attempts):

Play	/er	Орр	Date	Att	Cmp	Yds	TD	Int	Rtg
1.	Chris Chandler	at Cin	9/24/95	26	23	352	4	0	158.3
2.	Marcus Mariota	GB	11/13/16	26	19	295	4	0	149.8
3.	Marcus Mariota	Jax	10/27/16	22	18	270	2	0	148.1
4.	Marcus Mariota	at Hou	11/26/18	23	22	303	2	0	147.7
5.	Steve McNair	Hou	10/12/03	27	18	421	3	0	146.8
6.	Warren Moon	at Cle	11/18/90	32	24	322	5	0	146.1
7.	Ryan Tannehill	Det	12/20/20	27	21	273	3	0	145.8
8.	Ryan Tannehill	Jax	9/20/20	24	18	239	4	0	145.7
9.	Warren Moon	Buf	11/26/90	22	16	300	2	0	145.1
10.	Chris Chandler	Den	11/26/95	26	18	280	3	0	143.1





LEADING VETERAN QBS ON NEW TEAMS

In 2019, **Ryan Tannehill** set a new standard for veteran quarterbacks in their first year with a new team. Tannehill, who was acquired in a trade after seven years with the Miami Dolphins, had a passer rating of 117.5. No quarterback has ever finished with a passer rating that high in his first season with a new team after playing at least one year with another team.

Brett Favre held the distinction until 2019. In 2009, Favre's 107.2 passer rating with the Minnesota Vikings became the best figure in league annals by a veteran in his first campaign with a new club.

Highest passer rating in a veteran's first season with a new team (through 2019):

Player		Season	New Team	Former Team	Rating
1.	Ryan Tannehill	2019	Tennessee	Miami	117.5
2.	Brett Favre	2009	Minnesota	N.Y. Jets	107.2
3.	Peyton Manning	2012	Denver	Indianapolis	105.8
4.	Vinny Testaverde	1998	N.Y. Jets	Baltimore	101.6
5.	Kirk Cousins	2018	Minnesota	Washington	99.7
6.	Tyrod Taylor	2015	Buffalo	Baltimore	99.4
7.	Sam Bradford	2016	Minnesota	Philadelphia	99.3
8.	Len Dawson	1962	Dallas Texans	Cleveland	98.3
	Case Keenum	2017	Minnesota	L.A. Rams	98.3
10.	Brian Griese	2004	Tampa Bay	Miami	97.5

SINGLE-SEASON NFL LEADERS

Ryan Tannehill established the fourth-highest single-season passer rating in NFL history in 2019. His 117.5 passer rating is surpassed in league annals by only **Aaron Rodgers'** 122.5 passer rating in 2011, **Peyton Manning's** 121.1 in 2004 and **Nick Foles'** 119.2 in 2013.

Meanwhile, his 9.6-yard passing average tied for eighth in NFL annals.

NFL all-time single-season passer rating leaders (through 2019):

Player		Team	Season	Rating
1.	Aaron Rodgers	Green Bay Packers	2011	122.5
2.	Peyton Manning	Indianapolis Colts	2004	121.1
3.	Nick Foles	Philadelphia Eagles	2013	119.2
4.	Ryan Tannehill	Tennessee Titans	2019	117.5
5.	Tom Brady	New England Patriots	2007	117.2
6.	Matt Ryan	Atlanta Falcons	2016	117.1
7.	Drew Brees	New Orleans Saints	2019	116.3
8.	Drew Brees	New Orleans Saints	2018	115.7
9.	Peyton Manning	Denver Broncos	2013	115.1
10.	Patrick Mahomes	Kansas City Chiefs	2018	113.8

NFL all-time single-season passing average leaders (through 2019):

Player		Team	Season	Yds/Att
1.	Sid Luckman	Chicago Bears	1943	10.9
2.	Otto Graham	Cleveland Browns	1953	10.6
3.	Otto Graham	Cleveland Browns	1947	10.2
4.	Norm Van Brocklin	Los Angeles Rams	1954	10.1
5.	Ed Brown	Chicago Bears	1956	9.9
	Kurt Warner	St. Louis Rams	2000	9.9
7.	Otto Graham	Cleveland Browns	1949	9.8
8.	Chris Chandler	Atlanta Falcons	1998	9.6
	Ryan Fitzpatrick	Tampa Bay Buccaneers	2018	9.6
	Ryan Tannehill	Tennessee Titans	2019	9.6

2019 NFL PASSING LEADERS

Ryan Tannehill led the NFL in 2019 with a 117.5 passer rating and a 9.6-yard passing average. He also placed third in completion percentage (70.3) and second in touchdown percentage (7.7).

Tannehill became the organization's only quarterback other than **Steve McNair** in 2003 to lead the NFL in passer rating. New Orleans' **Drew Brees** finished in second place behind Tannehill with a 116.3 passer rating.

Highest passer rating in 2019 (qualifiers only):

Player		Team	Passer Rating	
1.	Ryan Tannehill	Tennessee Titans	117.5	
2.	Drew Brees	New Orleans Saints	116.3	
3.	Lamar Jackson	Baltimore Ravens	113.3	
4.	Kirk Cousins	Minnesota Vikings	107.4	
5.	Russell Wilson	Seattle Seahawks	106.3	
6.	Matthew Stafford	Detroit Lions	106.0	
7.	Patrick Mahomes	Kansas City Chiefs	105.3	
8.	Jimmy Garoppolo	San Francisco 49ers	102.0	
9.	Derek Carr	Oakland Raiders	100.8	
10.	Dak Prescott	Dallas Cowboys	99.7	

Highest completion percentage in 2019 (qualifiers only):

Player		Team	Comp. Pct.
1.	Drew Brees	New Orleans Saints	74.3
2.	Derek Carr	Oakland Raiders	70.4
3.	Ryan Tannehill	Tennessee Titans	70.3
4.	Kirk Cousins	Minnesota Vikings	69.1
	Jimmy Garoppolo	San Francisco 49ers	69.1
6.	Deshaun Watson	Houston Texans	67.3
7.	Matt Ryan	Atlanta Falcons	66.2
8.	Russell Wilson	Seattle Seahawks	66.1
	Lamar Jackson	Baltimore Ravens	66.1
10.	Philip Rivers	Los Angeles Chargers	66.0

Highest passing average in 2019 (yards per attempt; qualifiers only):

Pla	yer	Team	Yards/Att.	
1.	Ryan Tannehill	Tennessee Titans	9.6	
2.	Matthew Stafford	Detroit Lions	8.6	
3.	Jimmy Garoppolo	San Francisco 49ers	8.4	
4.	Patrick Mahomes	Kansas City Chiefs	8.3	
5.	Dak Prescott	Dallas Cowboys	8.2	
	Jameis Winston	Tampa Bay Buccaneers	8.2	
7.	Kirk Cousins	Minnesota Vikings	8.1	
8.	Russell Wilson	Seattle Seahawks	8.0	
9.	Derek Carr	Oakland Raiders	7.9	
	Drew Brees	New Orleans Saints	7.9	

Highest touchdown percentage in 2019 (qualifiers only):

Pla	vor	Team	TD Pct.	
FIA				
1.	Lamar Jackson	Baltimore Ravens	9.0	
2.	Ryan Tannehill	Tennessee Titans	7.7	
3.	Drew Brees	New Orleans Saints	7.1	
4.	Matthew Stafford	Detroit Lions	6.5	
5.	Russell Wilson	Seattle Seahawks	6.0	
6.	Kirk Cousins	Minnesota Vikings	5.9	
7.	Jimmy Garoppolo	San Francisco 49ers	5.7	
8.	Patrick Mahomes	Kansas City Chiefs	5.4	
9.	Jameis Winston	Tampa Bay Buccaneers	5.3	
	Deshaun Watson	Houston Texans	5.3	



RYAN TANNEHILL'S GAME-WINNING DRIVES

In his NFL career, quarterback **Ryan Tannehill** has led 27 game-winning drives in the fourth quarter or overtime, including the regular season and postseason. That includes 14 total games with the Titans from 2019 to 2023.

Per the Elias Sports Bureau, a game-winning drive is defined as when a quarterback's team scores on an offensive possession to put the team ahead (whether tied or from behind) for good in the fourth quarter or overtime.

Ryan Tannehill's game-winning drives:

	argest 4th Deficit/Tie	Score, Sta	rt Drive Start	Tannehill's Drive Stats (Att-Cmp-Yds, TD, Rushing)	Drive Totals	Drive End	Game-Winning Scoring Play	Final Score
Dolphins Career	:							
11/25/12 at Sea	14-21	21-21	1:32	4-3-51, 0 TD, 1 rush for 15 yds	7-65-1:32	0:00	D. Carpenter 43-yard FG	24-21
9/22/13 vs. Atl	20-23	20-23	4:46	12-9-69, 1 TD, 0 rushes	13-75-4:08	0:38	Tannehill 1-yard pass to D. Sims	27-23
12/8/13 at Pit	24-28	24-28	4:31	3-3-25, 1 TD, 0 rushes	4-80-1:38	2:53	Tannehill 12-yard pass to C. Clay	34-28
12/15/13 vs. NE	17-20	17-20	4:07	8-6-66, 1 TD, 0 rushes	9-60-2:52	1:15	Tannehill 14-yard pass to M. Thigpen	24-20
12/1/14 at NYJ	6-13	13-13	5:42	5-4-43, 0 TD, 0 rushes	9-57-3:45	1:57	C. Sturgis 26-yard FG	16-13
11/15/15 at Phi	13-16	13-16	3:09 (3rd Q)	3-3-62, 1 TD, 0 rushes	7-87-3:14	14:55	Tannehill 4-yard pass to J. Landry	20-19
1/3/16 vs. NE	10-10	10-10	9:50	4-4-77, 1 TD, 0 rushes	6-82-2:52	6:58	Tannehill 2-yard pass to J. Cameron	20-10
9/25/16 vs. Cle	24-24	24-24	9:39 (OT)	1-1-32, 0 TD, 0 rushes	3-44-1:13	8:26	J. Ajayi 11-yard run	30-24
10/23/16 vs. Buf	14-17	14-17	7:45	1-1-18, 0 TD, 0 rushes	6-64-3:49	3:56	D. Williams 12-yard run	28-25
11/20/16 at LAR	0-10	7-10	2:11	5-5-53, 1 TD, 0 rushes	7-75-1:35	0:36	Tannehill 9-yard pass to D. Parker	14-10
9/23/18 vs. Oak	14-17	14-17	8:06	0-0-0, 0 TD, 1 rush for 18 yds	2-70-0:48	7:18	A. Wilson end around 52-yard pass to J. Grant	28-20
12/2/18 vs. Buf	14-17	14-17	12:00	3-3-25, 1 TD, 0 rushes	6-75-3:18	8:42	Tannehill 13-yard pass to K. Stllls	21-17
12/9/18 vs. NE	28-33	28-33	0:07	1-1-69, 1 TD, 0 rushes	1-69-0:07	0:00	K. Drake 69-yard pass play by R. Tannehill	34-33
Titans Career:								
10/20/19 vs. LAC	10-10	10-10	5:20 (3rd Q)	8-6-76, 1 TD, 1 rush for 2 yds	14-85-7:09	13:11	Tannehill 5-yard pass to T. Sharpe	23-20
10/27/19 vs. TB	20-23	20-23	13:49	11-9-85, 1 TD, 0 rushes	12-90-6:54	6:55	Tannehill 8-yard pass to A. Brown	27-23
11/10/19 vs. KC	20-29	27-32	1:21	3-2-43, 1 TD, 1 rush for 18 yds	4-61-0:58	14:37	Tannehill 23-yard pass to A. Humphries	35-32
9/14/20 at Den	13-14	13-14	3:05	7-5-40, 0 TD, 0 rushes	12-83-2:48	0:17	Gostkowski 25-yard FG	16-14
9/20/20 vs. Jax	30-30	30-30	3:29	4-2-10, 0 TD, 0 rushes	8-29-1:53	1:36	Gostkowski 49-yard FG	33-30
9/27/20 at Min	25-30	28-30	3:42	5-4-34, 0 TD, 0 rushes	9-44-1:58	1:44	Gostkowski 55-yard FG	31-30
10/18/20 vs. Hou	29-36	36-36	10:00 (OT)	2-2-55, 0 TD, 0 rushes	6-82-3:30	6:30	Henry 5-yard run	42-36
11/22/20 at Bal	13-21	24-24	7:58 (OT)	3-3-36, 0 TD, 0 rushes	6-73-2:37	5:21	Henry 29-yard run	30-24
1/3/21 at Hou	31-35	38-38	0:18	1-1-52, 0 TD, 0 rushes	3-56-0:18	0:00	Sloman 37-yard FG	41-38
9/19/21 at Sea	16-30	30-30	7:19 (OT)	0-0-0, 0 TD, 0 rushes	5-21-2:34	4:45	Bullock 36-yard FG	33-30
10/18/21 vs. Buf	24-31	27-31	8:01	5-5-58, 0 TD, 0 rushes	8-70-4:56	3:05	Henry 13-yard run	34-31
10/31/21 at Ind	21-24	31-31	5:48 (OT)	1-2-13, 0 TD, 0 rushes	4-5-1:45	4:03	Bullock 44-yard FG	34-31
12/23/21 vs. SF	17-17	17-17	2:16	2-2-10, 0 TD, 2 rushes for 22 yds	8-49-2:16	0:04	Bullock 44-yard FG	20-17
9/17/23 vs. LAC	27-24	24-24	9:32 (OT)	2-2-20, 0 TD, 0 rushes	8-38-4:30	5:02	Folk 41-yard FG	27-24

GAME-WINNING DRIVES FROM 2019-2023

Since the time **Ryan Tannehill** joined the Titans in 2019, he has directed 14 total game-winning drives. Only Raiders quarterback **Derek Carr** (14) and Vikings quarterback **Kirk Cousins** have more in that time period.

In 2023, Tannehill has been credited with one game-winning drive: against the Los Angeles Chargers (Sept. 17).

Per the Elias Sports Bureau, a game-winning drive is defined as when a quarterback's team scores on an offensive possession to put the team ahead (whether tied or from behind) for good in the fourth quarter or overtime

Quarterbacks with the most game-winning drives from 2019 to 2023 (regular season):

Pla	yer	GW Drives	
1.	Derek Carr	17	
2.	Kirk Cousins	16	
3.	Ryan Tannehill	14	
	Tom Brady	14	
	Justin Herbert	14	
	Russell Wilson	14	
7.	Josh Allen	13	
8.	Patrick Mahomes	12	
9.	Aaron Rodgers	11	
	Ben Roethlisberger	11	

BAUGH, MONTANA & TANNEHILL

During the 2019 season, Titans quarterback **Ryan Tannehill** accomplished a statistical feat only reached previously by a pair of Pro Football Hall of Fame quarterbacks.

Tannehill's season statistics included a 70.3 completion percentage and an average of 9.6 yards per passing attempt.


In the history of the NFL, only two previous qualifying passers have enjoyed a season in which they completed at least 70.0 percent of their passes and averaged at least 9.0 yards per attempt: **Sammy Baugh** and **Joe Montana**.

Montana led the San Francisco 49ers to a Super Bowl XXIV title and won the NFL MVP award following a 1989 season in which he completed 70.2 percent of his passes (271 of 386) and averaged 9.1 yards per attempt (3,521 yards).

Baugh directed the Washington Redskins to the NFL Championship game in 1945, while completing 70.3 percent of his passes (128 of 182) and averaging 9.2 yards per attempt (1,669 yards).

Players in NFL history (through 2019) with a completion rate of at least 70.0 percent and a passing average of at least 9.0 yards per attempt (qualifiers only):

Player	Team	Year	Comp %	Yards/Att	
Ryan Tannehill	Tennessee	2019	70.3	9.6	
Joe Montana	San Francisco	1989	70.2	9.1	
Sammy Baugh	Washington	1945	70.3	9.2	



GAMES WITH A 130 PASSER RATING

During the 2019 campaign, **Ryan Tannehill** produced a streak of four consecutive games with a passer rating greater than 130. The run included a 133.9 passer rating against the Kansas City Chiefs (Nov. 10), a 155.8 against the Jacksonville Jaguars (Nov. 24), a 131.2 at the Indianapolis Colts (Dec. 1) and a 140.4 at the Oakland Raiders (Dec. 8).

In franchise history, no quarterback prior to Tannehill had ever produced four consecutive starts with a passer rating of 130 or better (minimum 10 attempts per game). **Marcus Mariota** (2016) was the most recent of six Titans/Oilers signal callers to do so for three games before Tannehill.

Most consecutive games in a single season with a 130 passer rating, franchise history (minimum 10 attempts each game):

Pla	yer	Dates	Games	
1.	Ryan Tannehill	Nov. 10-Dec. 8, 2019	4	
2.	Marcus Mariota	Nov. 13-Nov. 27, 2016	3	
	Ryan Fitzpatrick	Nov. 10-Nov. 24, 2013	3	
	Steve McNair	Dec. 2-Dec. 16, 2001	3	
	Warren Moon	Oct. 22-Nov. 5, 1989	3	
	Dan Pastorini	Nov. 11-Nov. 22, 1979	3	
	George Blanda	Dec. 3-Dec. 17, 1961	3	

Tannehill joined **Russell Wilson** (2015) and **John Hadl** (1973) as the only players in NFL history to register four consecutive games with a minimum of 10 pass attempts and a passer rating of at least 130.

Most consecutive games in a single season with a 130 passer rating, NFL history (through 2019; minimum 10 attempts each game):

Pla	yer	Team	Dates	Games
1.	Ryan Tannehill	Tennessee	Nov. 10-Dec. 8, 2019	4
	Russell Wilson	Seattle	Nov. 22-Dec. 13, 2015	4
	John Hadl	L.A. Rams	Sept. 16-Oct. 7, 1973	4
4.	(several tied)		·	3

Tannehill registered a total of six single-game passer ratings of 130 or greater in only 10 starts during the 2019 regular season. He tied Wilson with the most such performances in 2019 and also tied for the most by any NFL starting quarterback in any season since 1960. Green Bay's Aaron Rodgers (2011) and Dallas' Tony Romo (2014) are the only other quarterbacks to accomplish the feat.

In franchise history, former Oilers quarterback **Chris Chandler** previously had the most season games with a 130-plus passer rating, with four in 1995.

Most starts in a season by a quarterback with a passer rating of 130.0 or greater, 1960–2019:

Player		Season	Team	Games
1.	Ryan Tannehill	2019	Tennessee Titans	6
	Russell Wilson	2019	Seattle Seahawks	6
	Tony Romo	2014	Dallas Cowboys	6
	Aaron Rodgers	2011	Green Bay Packers	6
5.	(seven tied)			5

MOST TD PASSES IN A POSTSEASON

During the 2019 playoffs, **Ryan Tannehill** completed at least one touchdown pass in all three of the team's games and totaled five touchdown passes. Tannehill tied **Warren Moon's** 1991 franchise record for the most touchdown passes in a single postseason.

Most touchdown passes in a single postseason, franchise history:

Pla	yer	Season TD Passes		
1.	Ryan Tannehill	2019	5	
	Warren Moon	1991	5	
3.	Marcus Mariota	2017	4	
	Warren Moon	1992	4	
	Dan Pastorini	1978	4	
6.	Steve McNair	2002	3	
	George Blanda	1960	3	

MORE TITANS QUARTERBACKS

8 - QB WILL LEVIS 6-4, 229, Rookie, Kentucky

➤ Will Levis was selected by the Titans in the second round (33rd overall) of the 2023 NFL Draft. He was the fourth quarterback chosen in the draft after the Titans traded up in the second round to select him.

➤ He spent two seasons at the University of Kentucky after transferring from Penn State. In four combined college seasons, he appeared in 39




games with 26 starts. He completed 479 of his 738 passes (64.9 percent) for 5,876 yards with 46 touchdowns and 25 interceptions. He also rushed for 742 yards and 17 touchdowns.

- ➤ At Kentucky, Levis went 17-7 as a starter, tying Terry Wilson for the second-most quarterback wins since 1993. The two-time team captain completed 418 of 636 passes for 5,233 yards with 43 passing touchdowns and 11 rushing scores for the Wildcats. His six 300-yard passing games were the fourth-most in school history.
- ➤ As a senior in 2022, he started 11 games at quarterback and connected on 185 of 283 passes for 2,406 yards with 19 passing scores, while ranking fourth in the SEC in pass efficiency (151.9). He finished fifth in the SEC with 19 passing scores.
- ➤ As a junior in 2021, he transferred from Penn State to Kentucky and started in all 13 games, helping to lead UK to 10 wins for the fourth time in school history. He totaled 3,203 yards total offense, becoming the seventh player in school history to reach 3,000 yards of total offense in a season. He was 233-of-353 passing for 2,826 yards and 24 touchdowns, and he also registered 107 rushes for 376 yards and a team-high tying nine rushing touchdowns.
- > He is a native of Madison, Conn.

2023 Game Notes:

> Against Atlanta (10/29), recorded a start in the first game of his NFL career, becoming the 12th rookie starting quarterback in franchise history and the first since Malik Willis at Houston on Oct. 30, 2022. He completed 19 of 29 passes for 238 yards and four touchdowns without throwing an interception. His passer rating of 130.5 was the best in franchise history among qualifying players (minimum 20 attempts) in the first start of a rookie season. He became the fifth player in NFL history with a minimum 20 attempts and a passer rating of 130.0 or better in his first NFL game, joining San Francisco's Nick Mullens (151.9 vs. Oakland on Nov. 1, 2018), Minnesota's Fran Tarkenton (148.6 vs. Chicago on Sept. 17, 1961), Washington's Robert Griffin III (139.9 at New Orleans on Sept. 9, 2012) and St. Louis' Marc Bulger (134.1 vs. Oakland on Oct. 13, 2002). Levis also became the third player to record four touchdown passes in his NFL debut, joining Tarkenton and the Titans' Marcus Mariota. He registered his first NFL touchdown pass in the first quarter on a 47-yard bomb to DeAndre Hopkins. He added touchdown passes to Hopkins of 16 yards in the second quarter and 61 yards in the third quarter. He also tossed



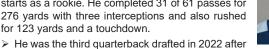
a 33-yard touchdown pass to Nick Westbrook-Ikhine in the fourth quarter

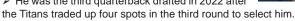
TennesseeTitans.com/Media

- to join San Francisco's Brock Purdy (Oct. 8 vs. Dallas) and Miami's Tua Tagovailoa (Sept. 24 vs. Denver) as the NFL's only quarterbacks to date in 2023 to complete a touchdown pass in all four quarters of a game. Levis became the first Titans quarterback to accomplish the feat since at least the beginning of the 2000 season. Levis was the first Titans guarterback with four touchdown passes in a game since Ryan Tannehill at Houston on Jan. 9, 2022. He also rushed for 11 yards on seven attempts, including quarterback sneaks for first downs on each of his first two career rushing attempts. He was named the NFL Rookie of the Week for Week 8.
- > At Pittsburgh (11/2), registered his second career start, becoming the 11th rookie in franchise history with two starts at quarterback. Within the franchise's "Titans era" (1999-present), he joined Vince Young (2006), Zach Mettenberger (2014), Marcus Mariota (2015) and Malik Willis (2022) as the only two-game rookie starters at quarterback. On Thursday Night Football, he completed 22 of 39 passes for 262 yards with one interception and had seven completions of 20-plus yards. During a touchdown drive in the second quarter, he delivered a 23-yard pass to Nick Westbrook-Ikhine. In the final minute of the first half, he recorded completions of 24 and 21 yards to Kyle Philips on consecutive plays to help set up a field goal. In the fourth quarter, he completed a 21-yard pass to Treylon Burks from the team's own eight-yard line and added a 29-yard pass to Chris Moore. Levis directed at least one scoring drive in each of his first seven quarters after entering the starting lineup on Oct. 29 against Atlanta. The streak ended in the fourth quarter at Pittsburgh.

7 - QB MALIK WILLIS 6-1, 219, 2nd Year, Liberty

- > Malik Willis was selected by the Titans in the third round (86th overall) of the 2022 NFL Draft.
- > In 2022, he appeared in eight games with three starts as a rookie. He completed 31 of 61 passes for 276 yards with three interceptions and also rushed for 123 yards and a touchdown.





- > Willis spent three total years at Liberty, including a 2019 redshirt campaign, after transferring from Auburn. In four total seasons, he registered 38 games played with 23 starts, completing 388 of 618 passes for 5,186 yards and 48 touchdowns with 18 interceptions. He also rushed for 2,131 yards and 29 touchdowns on 366 career rushing attempts.
- > During his two seasons as Liberty's starting signal caller, he directed the Flames to a 17-6 record in 23 starts, including two bowl victories. During those two seasons he led the FBS with 74 total passing (47) and rushing
- In his final season at Liberty in 2021, Willis led the Flames to an 8-5 record and a bowl win. He completed 207 of 339 passes for 2,857 yards and 27 touchdowns to go along with 197 rushing attempts for 878 yards and 13 touchdowns.
- ➤ Willis was named the 2021 Bobby Bowden Trophy winner. The award is presented annually to "a college football player who epitomizes a student-athlete of faith and conducts himself as an exemplary model in the classroom, on the field, on the campus and in the community."
- As a junior in 2020, he started all 10 games in which he played in his first season as Liberty's quarterback after sitting out 2019 due to transfer rules. He won each of his first seven career starts and completed 170 of 265 passes for 2,260 yards, 20 touchdowns and six interceptions during the season. He added 141 rushing attempts for 944 yards and 14 touchdowns, leading all FBS quarterbacks in rushing yards and touchdowns.
- He is a native of Atlanta, Ga.

2023 Game Notes:

- > Against Baltimore (10/15), entered the game with 12:49 on the clock in the fourth quarter and completed four of his five passes for 74 yards, including a 48-yard completion to Tyjae Spears. He added 17 rushing yards on three attempts.
- Against Atlanta (10/29), rushed for four yards on two attempts.



TITANS RUNNING BACKS

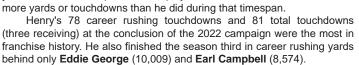
No.	Name	Ht	Wt	Exp	College
36	Chestnut, Julius (IR)	5-11	228	2	Sacred Heart
25	Haskins, Hassan (IR)	6-2	228	2	Michigan
22	Henry, Derrick	6-3	247	8	Alabama
32	Spears, Tyjae	5-11	195	R	Tulane

#22 • RB DERRICK HENRY

6-3, 247, 8th Year, Alabama Click for complete bio

Running back Derrick Henry is in his eighth NFL season in 2023. He was selected by the Titans with the 45th overall pick in the second round of the 2016 NFL Draft.

From the time he entered the NFL in 2016 through 2022, Henry rushed for 8,335 yards and 78 yards on 1,750 attempts. No NFL player rushed for



Henry tallied 34 100-yard rushing games from 2016 to 2022 (regular season), which ranks fourth in team annals behind Campbell (39), George (36) and Chris Johnson (35). Additionally, Henry has authored three career postseason performances with 100-plus rushing yards. Henry's six career 200-yard rushing games are tied with O.J. Simpson and Adrian Peterson for the most in NFL history, and his six career games with at least 200 rushing yards and at least two rushing touchdowns are the most.

Henry was named to his third Pro Bowl in 2022 after finishing the season with 1,538 yards and 13 touchdowns on 349 rushing attempts (4.4 avg.). He finished second in the NFL in rushing yards behind Las Vegas Raiders tailback Josh Jacobs (1,653). His yardage total was the third-best of his career and ranked sixth in franchise history. With a career-high 398 receiving yards, his 1,936 scrimmage yards ranked fifth in franchise history and was the second-best number of his career (2,141 in 2020). His nine 100-yard rushing games ranked fifth in franchise history.





In 2021, Henry's season was affected by a foot injury that caused him to be placed on injured reserve for the final nine games of the regular season. Prior to the injury, he was leading the NFL with 937 rushing yards and 10 rushing touchdowns, numbers that still ranked ninth and tied for sixth, respectively, at the conclusion of the regular season. He returned to start in the team's divisional playoff contest and rushed for 62 yards and one score.

Henry was honored in 2021 with his first career nomination for the NFL's Walter Payton Man of the Year Award.

In 2020, Henry was named the Associated Press NFL Offensive Player of the Year after an historic campaign in which he totaled 378 rushing attempts for 2,027 yards and 17 touchdowns. His rushing yardage total established a new franchise record and led the NFL. As the eighth player in NFL annals to hit the 2,000-yard mark, his 2,027 yards finished fifth on the all-time single-season rushing charts. He was recognized with his second consecutive Pro Bowl, named first-team Associated Press All-Pro, and won the FedEx Ground Player of the Year Award for the second consecutive year.

Henry was a first-time team captain in 2020. He started all 16 regular season games for the first time and became the first player since Tomlinson (2006-07) to lead the NFL in rushing yards in consecutive years. He was the first player in more than 50 years to lead the league in rushing yards, attempts and rushing touchdowns in consecutive seasons and the fifth player ever to do so. The most recent prior to him was Cleveland's **Leroy Kelly** from 1967 to 1968.

Henry's 17 rushing touchdowns in 2020 set a career high and finished as the second-best total in franchise history behind Campbell's 19 rushing touchdowns in 1979.

In 2019, Henry was named to his first Pro Bowl and added second-team Associated Press All-Pro honors after leading the NFL in rushing. In 15 games, he totaled 1,540 yards on 303 carries (5.1 avg.), joining **Billy Cannon** (AFL, 1961), Campbell (1978-80) and Johnson (2009) as the only running backs in franchise history to lead their respective leagues in rushing. At the time, Henry's single-season total ranked fourth in franchise annals behind Johnson's 2009 total (2,006) and Campbell's 1979 (1,697) and 1980 (1,934) performances.

With 16 rushing touchdowns in 2019, Henry tied for the NFL lead (**Aaron Jones**). Adding his two receiving touchdowns, his 18 total touchdowns were third in the NFL and tied for second in franchise annals (19 by Campbell in 1979; 18 by **Bill Groman** in 1961).

Henry's performance late in the 2019 season was instrumental in the team's run to the AFC championship game. Over the final six games of the regular season plus three playoff appearances, Henry registered seven 100-yard games. During a three-game stretch (Dec. 29 at Houston, Jan. 4 at New England and Jan. 11 at Baltimore), he became the first player in NFL history to rush for at least 180 yards in three consecutive regular season and/or postseason games.

Henry authored his first career 1,000-yard season in 2018 and the 28th 1,000-yard rushing season in franchise history, totaling 1,059 yards and 12 touchdowns on 215 carries—all then-career highs.

His 2018 rushing yardage ranked second in the AFC to **Joe Mixon's** 1,168 yards, and he finished seventh in the NFL. Henry's 12 rushing touchdowns tied **James Connor** for third place in the NFL behind **Todd Gurley** (17) and **Alvin Kamara** (14).

Henry was named AFC Offensive Player of the Month for December 2018. His 625 rushing yards in the month were the most by any NFL player in any month during the season.

Against the Jacksonville Jaguars on Dec. 6, 2018, Henry recorded one of the greatest single games in franchise history in front of a national primetime television audience. He broke Johnson's single-game franchise record (228) with 238 rushing yards, including a 99-yard touchdown run—one of his four touchdowns in the contest. He joined **Tony Dorsett** as the only two players in NFL history to rush for a 99-yard score.

In 2017, Henry shared time in the Titans backfield with **DeMarco Murray**. Henry led the team with 744 rushing yards on 176 carries, and he added 11 receptions for 136 yards and a touchdown. His five rushing touchdowns tied for second on the club.

As a rookie in 2016, Henry played in 15 games with one start, splitting reps in the backfield with Murray. He carried the ball 110 times for 490 yards and five touchdowns and added 137 yards on 13 receptions. Henry became the third rookie for the franchise in the "Titans era" to score at least five touchdowns in a season, joining **Vince Young** (seven rushing touchdowns in 2006) and Johnson (nine rushing and one receiving in 2008).

The Heisman Trophy winner played three seasons (2013–2015) at the University of Alabama, where he set numerous school and SEC records while helping his team win a National Championship in 2015. He played in 39



games and totaled 602 carries for 3,591 yards and 42 rushing touchdowns and added 285 yards on 17 career receptions with three receiving scores. During Alabama's victory over Clemson in the 2016 College Football Playoff National Championship, he broke **Shaun Alexander's** record for most career rushing yards in Alabama history.

In his final collegiate season, Henry rushed for an Alabama and Southeastern Conference record 2,219 yards, which led the nation and ranked fifth in FBS history. He recorded 100-yard rushing games 10 times and had four 200-yard games during the season. His 28 rushing touchdowns were a national best and an SEC record, snapping **Tim Tebow** and **Tre Mason's** old mark of 23. In addition to the Heisman, he also won the Doak Walker Award, Walter Camp Award and Maxwell Award, among a multitude of other honors.

Henry is a native of Yulee, Fla.

2023 Game Notes:

- > At New Orleans (9/10), led the team with 119 scrimmage yards, including 63 rushing yards on 15 carries and 56 receiving yards on a pair of catches. He registered his 43rd career game with at least 100 scrimmage yards. His 18-yard run in the first quarter helped set up a Titans field goal. In the second quarter, he took a screen pass 46 yards to record the fifthlongest reception of his career.
- ➤ Against the Los Angeles Chargers (9/17), led the team with 95 scrimmage yards, including a team-high 80 rushing yards on 25 attempts and three receptions for 15 yards. It was the 36th regular-season game of his career with a minimum of 80 rushing yards and a rushing touchdown. He scored his first touchdown of the season and the 79th rushing touchdown of his career on a one-yard plunge in the second quarter.
- > At Cleveland (9/24), rushed for 20 yards on 11 attempts.
- > Against Cincinnati (10/1), totaled 122 rushing yards and one touchdown on 22 carries (5.5 avg.) and added one reception for 11 yards. He also completed a two-yard touchdown pass. Early in the third quarter, he moved past Earl Campbell (8,574 rushing yards with the franchise) for second place on the franchise's all-time rushing list behind only Eddie George (10,009). In the second quarter, he rushed for a 29-yard touchdown to give him a franchise-best 80 career rushing touchdowns. He became the seventh NFL player in the Super Bowl era (1966-present) to reach 8,000 rushing yards and 80 rushing touchdowns within his first eight seasons, joining Eric Dickerson, Barry Sanders, Emmitt Smith, Shaun Alexander, LaDainian Tomlinson and Adrian Peterson. Henry took a shotgun snap and completed a two-yard touchdown pass to tight end Josh Whyle with 10 seconds remaining in the first half. It was Henry's third career touchdown pass in the regular season in addition to one in the postseason. He became the sixth running back in NFL history to rush for at least one touchdown and pass for at least one touchdown in multiple games during his career (at Green Bay on Nov. 17, 2022), joining Tomlinson (five games), Chuck Muncie (three), Walter Payton (three), Jerome Bettis (two) and Clinton Portis (two). His 38th career 100-yard rushing game, including regular season (35) and playoffs (three), tied Eddie George (38 total) for the second-most such games in franchise history, trailing only Earl Campbell (40). His 35th 100-yard rushing performance in the regular season tied Chris Johnson's mark for the third-

GAME PREVIEW

6,116

TennesseeTitans.com/Media

most in franchise history, behind only Campbell (39) and George (36).

- ➤ At Indianapolis (10/8), led the offense with 43 rushing yards on 13 carries and added three receptions for 19 yards. In the first half, he moved into second place in franchise history in career scrimmage yards, surpassing Chris Johnson's career total (9,968). Henry finished the game with 10,008 career scrimmage yards, second only to Eddie George (12,153) in franchise annals.
- ➤ Against Baltimore (10/15), led the team with 97 yards on 12 rushing attempts, including a touchdown. He added 16 yards on a pair of receptions to account for 113 scrimmage yards. In the third quarter, he took a shotgun snap and raced 64 yards to set up a field goal. It was his ninth career rushing attempt of 60-plus yards, the highest total in the NFL since 2016. He also scored on a 15-yard run in the third quarter. His 81st career rushing touchdown matched Ottis Anderson and Frank Gore for the 19th-highest total in NFL history.
- > Against Atlanta (10/29), led the team with 101 rushing yards on 22 carries (4.6 avg.) and added four receptions for 21 yards. He registered his 39th total 100-yard rushing game, including regular season (36) and playoffs (three). He surpassed Eddie George (38 total) for the second-most such games in franchise history, trailing only Earl Campbell (40). His 36th such regular-season game eclipsed Chris Johnson's mark (35) and tied George (36) for the second-most in franchise history, behind only Campbell (39). He logged his fourth game of 2023 (46th career game) with at least 100 scrimmage yards.
- ➤ At Pittsburgh (11/2), led the team with 75 rushing yards and one touchdown on 17 carries. He added three receptions for 27 yards to give him 102 total scrimmage yards. In the second quarter, he scored on a two-yard run for his 82nd career rushing touchdown, tying Corey Dillon for the 18th highest total in NFL history. He tallied his third consecutive game with 100 or more scrimmage yards and his 47th career game (regular season) with 100-plus scrimmage yards. In doing so, he surpassed Chris Johnson (46) for the second-most 100-yard scrimmage games in franchise history behind only Eddie George (54). He caught a screen pass for a 23-yard gain in the third quarter.

Henry's Career Regular Season Statistics:

Year	GP	GS	Att	Yds	Avg	Lg	TD	Rec	Yds	Avg	Lg	TD
2016	15	2	110	490	4.5	22	5	13	137	10.5	29	0
2017	16	2	176	744	4.2	75t	5	11	136	12.4	66t	1
2018	16	12	215	1,059	4.9	99t	12	15	99	6.6	21	0
2019	15	15	303	1,540	5.1	74t	16	18	206	11.4	75t	2
2020	16	16	378	2,027	5.4	94t	17	19	114	6.0	53	0
2021	8	8	219	937	4.3	76t	10	18	154	8.6	16	0
2022	16	16	349	1,538	4.4	56	13	33	398	12.1	69	0
2023	8	8	137	601	4.4	63	4	18	165	9.2	46	0
Totals	110	79	1.887	8.936	4.7	99t	82	145	1.409	9.7	75t	3

Henry's Career Postseason Statistics:

Year	GP	GS	Att	Yds	Avg	Lg	TD	Rec	Yds	Avg	Lg	TD
2017	2	2	35	184	5.3	35t	1	5	56	11.2	29	0
2019	3	3	83	446	5.4	66	2	5	21	4.2	22	0
2020	1	1	18	40	2.2	8	0	3	11	3.7	7	0
2021	1	1	20	62	3.1	9	1	0	0	-	-	0
Totals	7	7	156	732	4.7	66	4	13	88	6.8	29	0

Henry's Regular Season Single-Game Highs:

Rushing Attempts - 35 at Seattle (9/19/21)

Rushing Yards - 250 at Houston (1/3/21)

Long Rush - 99t vs. Jacksonville (12/6/18)

Rushing Touchdowns - 4 vs. Jacksonville (12/6/18)

Receptions - 6 at Seattle (9/19/21)

Receiving Yards - 79 vs. Cincinnati (11/27/22)

Long Reception - 75t at Cleveland (9/8/19)

Receiving Touchdowns - 1 (Three times, last at Carolina, 11/3/19)

Henry's Playoff Single-Game Highs:

Rushing Attempts - 34 at New England (1/4/20)

Rushing Yards - 195 at Baltimore (1/11/20)

Long Rush - 66 at Baltimore (1/11/20)

Rushing Touchdowns - 1 (Four times, last vs. Cincinnati, 1/22/22)

Receptions - 3 (Twice, last vs. Baltimore, 1/10/21)

Receiving Yards - 35 at Kansas City (1/6/18)

Long Reception - 29 at Kansas City (1/6/18)

Receiving Touchdowns - (none)

FRANCHISE ALL-TIME LEADERS

On Oct. 1, 2023, Titans running back **Derrick Henry** passed **Earl Campbell** (8,574) for second place on the franchise's all-time rushing list. He trails only **Eddie George** (10,009) in franchise annals. On Dec. 11, 2022, Henry passed **Chris Johnson** (7,965 career rushing yards) for third place on the list.

Franchise all-time rushing leaders:

Play	/er	Seasons	Rushing Yards
1.	Eddie George	1996-2003	10,009
2.	Derrick Henry	2016-2023	8,936
3.	Earl Campbell	1978-1984	8,574
4.	Chris Johnson	2008-2013	7,965
5.	Lorenzo White	1988-1994	4,079
6.	Hoyle Granger	1966-1970,1972	3,514
7.	Steve McNair (QB)	1995-2005	3,439
8.	Mike Rozier	1985-1990	3,426
9.	Charles Tolar	1960-1966	3,277
10.	Ronnie Coleman	1974–1981	2,769

On Nov. 6, 2022, Henry moved into first place in franchise history for career rushing touchdowns. With his 74th rushing touchdown, he passed Campbell (73 career rushing touchdowns) for the franchise lead.

Most career rushing touchdowns in franchise history:

Play	yer	Seasons	Rushing TDs
1.	Derrick Henry	2016-2023	82
2.	Earl Campbell	1978-1984	73
3.	Eddie George	1996-2003	64
4.	Chris Johnson	2008-2013	50
5.	Steve McNair	1995-2005	36
6.	Lorenzo White	1988-1994	29
7.	Mike Rozier	1985-1990	27
8.	LenDale White	2006-2009	24
9.	(three tied)		21

On Oct. 30, 2022, Henry scored two touchdowns at Houston to establish the franchise's all-time career touchdown record. His 75th career touchdown broke George's mark of 74 (64 rushing, 10 receiving), followed Campbell (73 rushing) with 73.

Most total touchdowns in franchise history:

Plav	vor	Seasons	Rush TDs	Rec TDs	Ret TDs	Total TDs
1.	Derrick Henry	2016–2023	82	3	0	85
2.	Eddie George	1996-2003	64	10	0	74
3.	Earl Campbell	1978-1984	73	0	0	73
4.	Chris Johnson	2008-2013	50	8	0	58
5.	Charlie Hennigan	1960-1966	0	51	0	51
6.	Ken Burrough	1971-1981	1	47	0	48
	Ernest Givins	1986-1994	1	46	1	48
8.	Drew Hill	1985-1991	0	47	0	47
	Haywood Jeffires	1987-1995	0	47	0	47
10.	Derrick Mason	1997–2004	0	37	3	40

On Oct. 8, 2023, Henry surpassed Johnson (9,968 scrimmage yards) for second place on the franchise's all-time scrimmage yards list. Only George (12,153) has more than Henry.

Most career scrimmage yards in franchise history:

1997-2004

10. Derrick Mason

Pla	yer	Seasons	Rushing Yards	Receiving Yards	Scrimmage Yards
1.	Eddie George	1996-2003	10,009	2,144	12,153
2.	Derrick Henry	2016-2023	8,936	1,409	10,345
3.	Chris Johnson	2008-2013	7,965	2,003	9,968
4.	Earl Campbell	1978-1984	8,574	718	9,292
5.	Ernest Givins	1986-1994	345	7,935	8,280
6.	Drew Hill	1985-1991	1	7,477	7,478
7.	Ken Burrough	1971-1981	59	6,906	6,965
8.	Charlie Hennigan	1960-1966	0	6,823	6,823
9.	Haywood Jeffires	1987-1995	0	6,119	6,119

NFL LEADERS SINCE HENRY'S ROOKIE YEAR

Since he entered the NFL as a second-round draft pick in 2016, **Derrick Henry** leads the NFL in rushing yards. Henry has accomplished the feat despite not being the Titans' regular starter until 2018.

NFL rushing yards leaders since 2016:

TennesseeTitans.com/Media

Play	yer	Rushing Yards	
1.	Derrick Henry	8,936	
2.	Ezekiel Elliott	8,539	
3.	Nick Chubb	6,511	
4.	Dalvin Cook	6,107	
5.	Melvin Gordon	5,874	
6.	Joe Mixon	5,868	
7.	Alvin Kamara	5,481	
8.	Aaron Jones	5,480	
9.	Christian McCaffrey	5,378	
10.	Josh Jacobs	5,246	

Henry leads the NFL in rushing touchdowns since entering the league. From 2016 to 2022, his 78 rushing touchdowns were 10 more than the next-closest rusher on the list, **Ezekiel Elliott** (68).

NFL rushing touchdown leaders since 2016:

Play	/er	Rushing TDs	
1.	Derrick Henry	82	
2.	Ezekiel Elliott	70	
3.	Todd Gurley	57	
4.	Melvin Gordon	55	
5.	Alvin Kamara	51	
6.	Latavius Murray	49	
7.	Nick Chubb	48	
8.	Dalvin Cook	47	
	Christian McCaffrey	47	
10.	James Conner	46	

2022 RUSHING LEADERS

Titans running back **Derrick Henry** ranked second in the NFL in rushing in 2022 with 1,538 yards. He trailed only Raiders running back **Josh Jacobs** (1,653).

NFL rushing yardage leaders in 2022:

Play	yer	Team	Rushing Yards
1.	Josh Jacobs	Las Vegas Raiders	1,653
2.	Derrick Henry	Tennessee Titans	1,538
3.	Nick Chubb	Cleveland Browns	1,525
4.	Saquon Barkley	New York Giants	1,312
5.	Miles Sanders	Philadelphia Eagles	1,269
6.	Dalvin Cook	Minnesota Vikings	1,173
7.	Justin Fields	Chicago Bears	1,143
8.	Christian McCaffrey	San Francisco 49ers	1,139
9.	Travis Etienne	Jacksonville Jaguars	1,125
10.	Aaron Jones	Green Bay Packers	1,121



1,000 SCRIMMAGE YARDS/10 RUSHING TDs

In 2022, Titans running back **Derrick Henry** became the organization's third player to reach the 1,000-yard scrimmage mark in five consecutive seasons, joining **Eddie George** (eight consecutive seasons) and **Chris Johnson** (six). Henry's 2022 statistics included 1,538 rushing yards and 398 receiving yards for a total of 1,936 scrimmage yards.

With 13 rushing touchdowns in 2022, Henry recorded his fifth consecutive campaign with at least 10 rushing touchdowns. In NFL history, only Henry, LaDainian Tomlinson (nine consecutive seasons), Adrian Peterson (seven), Shaun Alexander (five) and Michael Turner (five) have done so

Furthermore, Henry joined Tomlinson (eight), Peterson (seven) and Alexander (five) as the NFL's only players to reach both the 1,000-yard scrimmage mark and 10 rushing touchdowns in five consecutive seasons.

Players who have accumulated at least 1,000 scrimmage yards and 10 rushing touchdowns for five consecutive seasons:

Pla	yer	Team	Seasons	Total
1.	LaDainian Tomlinson	San Diego Chargers	2001-2008	8
2.	Adrian Peterson	Minnesota Vikings	2007-2013	7
3.	Derrick Henry	Tennessee Titans	2018-2022	5
	Shaun Alexander	Seattle Seahawks	2001-2005	5

1,000 RUSH YARDS/12 TOUCHDOWNS

From 2018 to 2022, **Derrick Henry** reached the 1,000-yard and 12-touchdown rushing marks in four out of five seasons, including rushing for 1,538 yards and 13 scores in 2022. He became the eighth player in NFL history to tally four or more seasons in which he rushed for at least 1,000 rushing yards and 12 touchdowns. He joined **Emmitt Smith** (six), **LaDainian Tomlinson** (six), **Shaun Alexander** (five), **Adrian Peterson** (four), **Eric Dickerson** (four), **Earl Campbell** (four) and **Jim Brown** (four).

Most seasons in NFL history with 1,000 rushing yards and 12 rushing touchdowns:

Play	yer	Seasons	
1.	LaDainian Tomlinson	6	
	Emmitt Smith	6	
3.	Shaun Alexander	5	
4.	Derrick Henry	4	
	Adrian Peterson	4	
	Eric Dickerson	4	
	Earl Campbell	4	
	Jim Brown	4	

From 2018 to 2020, Henry accomplished the feat in three consecutive seasons. He became the first NFL player since Tomlinson (2002-07) and the ninth player in NFL history to record at least three consecutive seasons in which he rushed for at least 1,000 yards and 12 touchdowns. His streak was broken in 2021 with 937 yards and 10 rushing touchdowns when he was placed on injured reserve after eight games.

Players in NFL history with 1,000 rushing yards and 12 rushing touchdowns in three consecutive seasons:

Player	Team	Seasons	Total	
Derrick Henry	Tennessee	2018-2020	3	
LaDainian Tomlinson	San Diego	2002-2007	6	
Rudi Johnson	Cincinnati	2004-2006	3	
Shaun Alexander	Seattle	2001-2005	5	
Terrell Davis	Denver	1996-1998	3	
Emmitt Smith	Dallas	1994-1996	3	
Barry Sanders	Detroit	1989-1991	3	
Eric Dickerson	L.A. Rams	1983-1985	3	
Earl Campbell	Houston	1978-1980	3	

HENRY'S CAREER 100-YARD RUSHING GAMES

TennesseeTitans.com/Media

	W/L	No.	Yds.	Avg.	Lg	<u>TD</u>
ouston	W	34	250	7.4	52t	2
ksonville	W	17	238	14.0	99t	4
ouston	W	32	219	6.8	41	2
acksonville	W	26	215	8.3	47	2
ston	W	22	212	9.6	94t	2
ouston	W	32	211	6.6	53t	3
altimore*	W	30	195	6.5	66	0
sas City	w	23	188	8.2	68t	2
eattle	W	35	182	5.2	60t	3
ew England	* W	34	182	5.4	29	1
dianapolis	w	27	178	6.6	31	3
Y. Giants	W	33	170	5.2	22	2
csonville	W	19	159	8.4	74t	2
.Y. Jets	L	33	157	4.8	22	1
ansas City*	W	23	156	6.8	35t	1
dianapolis	W	26	149	5.7	34	
oit	W	24	147	6.1	33	
alo	W	20	143	7.2	76t	3
altimore	W	28	133	4.8	29t	1
anapolis	W	19	131	6.9	72t	1
acksonville	W	29	130	4.5	15	3
anapolis	W	30	128	4.3	23	0
ston	L	23	126	5.5	48t	1
cinnati	W	22	122	5.5	29t	1
ksonville	L	17	121	7.1	50	1
innesota	W	26	119	4.6	16	2
enver	W	31	116	3.7	13	0
ansas City	L	17	115	6.8	56	2
dianapolis	W	22	114	5.2	19t	1
anapolis	W	28	113	4.0	19	0
incinnati	L	18	112	6.2	21	1
acksonville	L	30	109	3.6	14	0
ston	W	11	109	9.9	75t	1
A. Chargers	L	21	104	5.0	13	1
anapolis	L	19	103	5.4	20	0
akland	W	18	103	5.7	24	2
ashington	W	28	102	3.6	15	2
inta	W	22	101	4.6	14	0
tlanta	W	27	100	3.7	16	0
ast int	nington a	nington W a W	nington W 28 a W 22	nington W 28 102 a W 22 101	nington W 28 102 3.6 a W 22 101 4.6	nington W 28 102 3.6 15 a W 22 101 4.6 14

RUSHING TDs IN FIRST 7 SEASONS

Derrick Henry's 13 rushing touchdowns in 2022 gave him 78 total rushing touchdowns in the first seven seasons of his career. In NFL history, only six players reached the end zone more times in their first seven seasons than Henry: **LaDainian Tomlinson** (115), **Emmitt Smith** (108), **Shaun Alexander** (96), **Adrian Peterson** (86), **Jim Brown** (82) and **Eric Dickerson** (82).

Most rushing touchdowns in a player's first seven NFL seasons:

			Rushing
Pla	yer	Team(s)	ouchdowns
1.	LaDainian Tomlinson	San Diego Chargers	115
2.	Emmitt Smith	Dallas Cowboys	108
3.	Shaun Alexander	Seattle Seahawks	96
4.	Adrian Peterson	Minnesota Vikings	86
5.	Jim Brown	Cleveland Browns	82
	Eric Dickerson	Indianapolis Colts/L.A. Rams	82
7.	Derrick Henry	Tennessee Titans	78
8.	Earl Campbell	Houston Oilers/New Orleans Sair	nts 73
	Barry Sanders	Detroit Lions	73
	Jim Taylor	Green Bay Packers	73



65+ YARD SCRIMMAGE TOUCHDOWNS

Since the beginning of the 2017 campaign, **Derrick Henry** has scored nine total touchdowns—seven rushing and two receiving—that went for 65 yards or more.

Most scrimmage touchdowns of 65-plus yards, 2017-23:

65+ Yard Scrimmage				
Pla	yer To	ouchdowns		
1.	Tyreek Hill	10		
2.	Derrick Henry	9		
3.	Robbie Chosen	6		
4.	A.J. Brown	5		
	JuJu Smith-Schuster	5		
6.	Jamal Agnew	4		
	Jakeem Grant	4		
	Jonathan Taylor	4		
	Marquez Valdes-Scantling	4		
	Kenyan Drake	4		
	Saquon Barkley	4		
	Cooper Kupp	4		
	Ja'Marr Chase	4		

Derrick Henry's career scrimmage touchdowns of 65-plus yards:

Date	Opponent	Rush/Rec	Yards	
Dec. 6, 2018	Jacksonville	Rushing	99	
Oct. 18, 2020	Houston	Rushing	94	
Oct. 18, 2021	Buffalo	Rushing	76	
Sept. 9, 2019	at Cleveland	Receiving	75	
Dec. 3, 2017	Houston	Rushing	75	
Nov. 24, 2019	Jacksonville	Rushing	74	
Oct. 16, 2017	Indianapolis	Rushing	72	
Nov. 10, 2019	Kansas City	Rushing	68	
Dec. 31, 2017	Jacksonville	Receiving	66	

RUSHING TDS OF 50+ YARDS

Since he entered the NFL as a second-round draft pick in 2016, **Derrick Henry** has had a league-high 11 touchdown runs of at least 50 yards.

Chris Johnson (11) and **DeMarco Murray** (two) are the only other Tennessee players in the "Titans era" (1999–present) with more than one total rushing touchdown of at least 50 yards.

Most rushing touchdowns of 50 yards or more from 2016–2023:

Play	yer	Rushing TDs	
1.	Derrick Henry	11	
2.	Saquon Barkley	6	
3.	Nick Chubb	5	
4.	Kenyan Drake	4	
	Christian McCaffrey	4	
	Jonathan Taylor	4	
	Dalvin Cook	4	
8.	Isaiah Crowell	3	
	Justin Fields	3	
	Aaron Jones	3	
	Tony Pollard	3	
	Miles Sanders	3	

RUSHING YARDS SINCE WEEK 14 OF 2018

Since Dec. 6, 2018, when **Derrick Henry** set a then-franchise record with 238 rushing yards in a game against Jacksonville, he has been the NFL's rushing leader. He is more than 1,000 yards ahead of any other player since that time.

NFL rushing yards leaders since Week 14 of 2018:

TennesseeTitans.com/Media

Play	yer	Rushing Yards	
1.	Derrick Henry	7,228	
2.	Nick Chubb	5,817	
3.	Dalvin Cook	5,441	
4.	Josh Jacobs	5,246	
5.	Ezekiel Elliott	4,776	
6.	Joe Mixon	4,487	
7.	Lamar Jackson	4,473	
8.	Aaron Jones	4,390	
9.	Jonathan Taylor	4,095	
10.	Christian McCaffrey	4,080	

RUSHING IN THE FOURTH QUARTER

Since 2017, running back **Derrick Henry** has accumulated more rushing yards in the fourth quarter than any other NFL running back, including a league-high 523 fourth-quarter rushing yards in 2020.

Most fourth-quarter rushing yards from 2017–2023:

Play	yer	Att	Yards	Avg	TD	
1.	Derrick Henry	455	2,216	4.9	16	
2.	Nick Chubb	303	1,847	6.1	17	
3.	Ezekiel Elliott	352	1,465	4.2	14	
4.	Kareem Hunt	318	1,403	4.4	15	
5.	Joe Mixon	336	1,266	3.8	13	
6.	Alvin Kamara	313	1,244	4.0	12	
7.	Dalvin Cook	282	1,235	4.4	11	
8.	Melvin Gordon	266	1,192	4.5	9	
9.	Kenyan Drake	243	1,159	4.8	11	
10.	Aaron Jones	223	1,111	5.0	7	

ACTIVE RUSHING AVERAGE LEADERS BY RBs

Among active NFL running backs, **Derrick Henry** ranks among the career leaders in rushing average (min. 750 career rushing attempts).

Best career rushing average among all active NFL running backs (minimum 750 career attempts):

Pla	yer	Rushing Average	
1.	Nick Chubb	5.3	
2.	Aaron Jones	5.1	
3.	Jonathan Taylor	5.0	
4.	Miles Sanders	4.9	
5.	Derrick Henry	4.7	
6.	Christian McCaffrey	4.6	
	Dalvin Cook	4.6	
8.	Austin Ekeler	4.5	
	Alvin Kamara	4.5	
	Kenyan Drake	4.5	
	-		

FRANCHISE SINGLE-SEASON RUSHING

Derrick Henry recorded the top rushing season in franchise history with 2,027 rushing yards in 2020. He now owns three of the top six rushing seasons in franchise annals.

In 2019, Henry led the NFL with 1,540 yards, which is the fifth-best total for a single Titans/Oilers season. His 2022 total of 1,538 yards ranks sixth.

Most rushing yards in a season, franchise history:

Play	yer	Season	Att	Yds	Avg	Long	TD
1.	Derrick Henry	2020	378	2,027	5.4	94t	17
2.	Chris Johnson	2009	358	2,006	5.6	91	14
3.	Earl Campbell	1980	373	1,934	5.2	55	13
4.	Earl Campbell	1979	368	1,697	4.6	61	19
5.	Derrick Henry	2019	303	1,540	5.1	74	16
6.	Derrick Henry	2022	349	1,538	4.4	56	13
7.	Eddie George	2000	403	1,509	3.7	35	14
8.	Earl Campbell	1978	302	1,450	4.8	81	13
9.	Eddie George	1997	357	1,399	3.9	30	6
10.	Earl Campbell	1981	361	1,376	3.8	43	10

FRANCHISE SINGLE-SEASON RUSHING TDs

Derrick Henry's 17 rushing touchdowns in 2020 gave him the second-highest single-season total in team history. Only **Earl Campbell**—with 19 rushing touchdowns in 1979—had more.

Most rushing touchdowns in a season, franchise history:

ver .	Season	Rushing TDs
Earl Campbell	1979	19
Derrick Henry	2020	17
Derrick Henry	2019	16
LenDale White	2008	15
Eddie George	2000	14
Chris Johnson	2009	14
Derrick Henry	2022	13
Earl Campbell	1978	13
Earl Campbell	1980	13
Derrick Henry	2018	12
Earl Campbell	1983	12
Eddie George	2002	12
	Earl Campbell Derrick Henry Derrick Henry LenDale White Eddie George Chris Johnson Derrick Henry Earl Campbell Earl Campbell Derrick Henry Earl Campbell	Earl Campbell 1979 Derrick Henry 2020 Derrick Henry 2019 LenDale White 2008 Eddie George 2000 Chris Johnson 2009 Derrick Henry 2022 Earl Campbell 1978 Earl Campbell 1980 Derrick Henry 2018 Earl Campbell 1983

SINGLE-SEASON SCRIMMAGE YARDS

Derrick Henry owns three of the top 10 seasons in franchise history in scrimmage yards production. His 2020 campaign in which he totaled 2,141 scrimmage yards ranks second for the franchise behind only **Chris Johnson's** NFL record-setting 2,509 yards in 2009. Henry's 1,936 scrimmage yards in 2022, including 1,538 rushing and 398 receiving yards, ranks fifth for the organization.

Most scrimmage yards in a season, franchise history:

			Rushing	Receiving	Scrimmage
Pla	yer	Season	Yards	Yards	Yards
1.	Chris Johnson	2009	2,006	503	2,509
2.	Derrick Henry	2020	2,027	114	2,141
3.	Earl Campbell	1980	1,934	47	1,981
4.	Eddie George	2000	1,509	453	1,962
5.	Derrick Henry	2022	1,538	398	1,936
6.	Lorenzo White	1992	1,226	641	1,867
7.	Earl Campbell	1979	1,697	94	1,791
8.	Eddie George	1999	1,304	458	1,762
9.	Derrick Henry	2019	1,540	206	1,746
	Charley Hennigan	1961	0	1,746	1,746



SINGLE-GAME FRANCHISE RUSHING

On Jan. 3, 2021, **Derrick Henry** rushed for 250 yards to break his own franchise single-game record. He now owns six of the top nine single-game rushing totals in team annals.

Most rushing yards in a game, franchise history:

				Rushing	
Play	/er	Date	Opponent	Yards	
1.	Derrick Henry	1/3/21	at Houston	250	
2.	Derrick Henry	12/6/18	Jacksonville	238	
3.	Chris Johnson	11/1/09	Jacksonville	228	
4.	Derrick Henry	10/30/22	at Houston	219	
5.	Eddie George	8/31/97	Oakland	216	
	Billy Cannon	12/10/61	at New York	216	
7.	Derrick Henry	12/13/20	at Jacksonville	215	
8.	Derrick Henry	10/18/20	Houston	212	
9.	Derrick Henry	12/29/19	at Houston	211	
10.	Earl Campbell	11/16/80	at Chicago	203	
	Earl Campbell	10/19/80	Tampa Bay	203	

2021 NFL RUSHING LEADERS

Despite having not played from Week 9 to Week 18 due to injury, Titans running back **Derrick Henry** ranked ninth in the NFL in rushing in 2021 after taking the league's rushing crown for the 2019 and 2020 seasons.

Henry also tied for sixth place in the NFL in 2021 with 10 rushing touchdowns.

NFL rushing leaders in 2021:

	3			
Play	/er	Team	Games	Rushing Yards
1.	Jonathan Taylor	Indianapolis Colts	17	1,811
2.	Nick Chubb	Cleveland Browns	14	1,259
3.	Joe Mixon	Cincinnati Bengals	16	1,205
4.	Najee Harris	Pittsburgh Steelers	17	1,200
5.	Dalvin Cook	Minnesota Vikings	13	1,159
6.	Antonio Gibson	Washington Football Team	16	1,037
7.	Ezekiel Elliott	Dallas Cowboys	17	1,002
8.	Elijah Mitchell	San Francisco 49ers	11	963
9.	Derrick Henry	Tennessee Titans	8	937
10.	Damien Harris	New England Patriots	15	929

2020 NFL RUSHING LEADERS

Titans running back **Derrick Henry** won the NFL's 2020 rushing title with 2,027 yards in 2020, outdistancing the next-closest competitor by 470 yards (1,557 by **Dalvin Cook**).

Henry became the first player to lead the NFL in rushing in consecutive seasons since LaDainian Tomlinson in 2006 and 2007. Since the 1970 AFL-NFL merger, Henry is the eighth different player to lead the league in rushing in back-to-back seasons. The list includes Tomlinson, O.J. Simpson (1972-73, 1975-76), Earl Campbell (1978-80), Eric Dickerson (1983-84), Emmitt Smith (1991-93), Barry Sanders (1996-97) and Edgerrin James (1999–2000).

NFL rushing <u>yardage</u> leaders in 2020:

Player		Team	Rushing Yards
1.	Derrick Henry	Tennessee Titans	2,027
2.	Dalvin Cook	Minnesota Vikings	1,557
3.	Jonathan Taylor	Indianapolis Colts	1,169
4.	Aaron Jones	Green Bay Packers	1,104
5.	James Robinson	Jacksonville Jaguars	1,070
	David Montgomery	Chicago Bears	1,070
7.	Nick Chubb	Cleveland Browns	1,067
8.	Josh Jacobs	Las Vegas Raiders	1,065
9.	Lamar Jackson	Baltimore Ravens	1,005
10.	Melvin Gordon	Denver Broncos	986

Henry also led the NFL with 17 rushing touchdowns in 2020. The total was tied for the second most in the NFL in a 10-year span (2011-20). In that time, only **LeGarrette Blount** (18 in 2016) had more than Henry, **Todd Gurley** (17 in 2018) and **LeSean McCoy** (17 in 2011).

NFL rushing touchdown leaders in 2020:

Play	/er	Team F	Rushing TDs
1.	Derrick Henry	Tennessee Titans	17
2.	Alvin Kamara	New Orleans Saints	16
	Dalvin Cook	Minnesota Vikings	16
4.	Josh Jacobs	Las Vegas Raiders	12
	Cam Newton	New England Patriots	12
	Nick Chubb	Cleveland Browns	12
7.	Jonathan Taylor	Indianapolis Colts	11
	Antonio Gibson	Washington Football Te	eam 11
	Kyler Murray	Arizona Cardinals	11
10.	Kenyan Drake	Arizona Cardinals	10

THE 2,000-YARD CLUB

Derrick Henry was the eighth player in NFL history to reach the 2,000-yard rushing mark in a season. His 2,027 yards rank fifth all-time.

All-time NFL single-season rushing leaders:

			Rushing
/er	Team	Season	Yards
Eric Dickerson	Los Angeles Rams	1984	2,105
Adrian Peterson	Minnesota Vikings	2012	2,097
Jamal Lewis	Baltimore Ravens	2003	2,066
Barry Sanders	Detroit Lions	1997	2,053
Derrick Henry	Tennessee Titans	2020	2,027
Terrell Davis	Denver Broncos	1998	2,008
Chris Johnson	Tennessee Titans	2009	2,006
O.J. Simpson	Buffalo Bills	1973	2,003
	Eric Dickerson Adrian Peterson Jamal Lewis Barry Sanders Derrick Henry Terrell Davis Chris Johnson	Eric Dickerson Adrian Peterson Jamal Lewis Barry Sanders Derrick Henry Terrell Davis Chris Johnson Los Angeles Rams Minnesota Vikings Baltimore Ravens Detroit Lions Tennessee Titans Denver Broncos Tennessee Titans	Eric DickersonLos Angeles Rams1984Adrian PetersonMinnesota Vikings2012Jamal LewisBaltimore Ravens2003Barry SandersDetroit Lions1997Derrick HenryTennessee Titans2020Terrell DavisDenver Broncos1998Chris JohnsonTennessee Titans2009



STATISTICS

DERRICK HENRY IN 2020

TennesseeTitans.com/Media

- Led the NFL and set a franchise record with 2,027 rushing yards in 2020, becoming the eighth player in league annals to rush for at least 2,000 yards in a season. His 2,027 rushing yards gave him the fifth-highest total in NFL history behind Eric Dickerson's 2,105 (1984), Adrian Peterson's 2,097 (2012), Jamal Lewis' 2,066 (2003) and Barry Sanders' 2,053 (1997). Henry broke Chris Johnson's franchise mark of 2,006 rushing yards in 2009.
- Named the Associated Press NFL Offensive Player of the Year and was named to his second consecutive Pro Bowl. He won his second consecutive FedEx Ground Player of the Year Award and added firstteam AP All-Pro honors. Additionally, he earned first-team All-Pro honors from Pro Football Focus, Pro Football Writers of America and Sporting News and was the 101 Awards AFC Offensive Player of the
- Became the first player since LaDainian Tomlinson (2006-07) to lead the NFL in rushing yards in consecutive seasons. Henry previously led the league in 2019 with 1,540 rushing yards.
- Became the fifth all-time NFL player to lead the NFL in rushing yards, attempts and rushing touchdowns in consecutive seasons. It is a feat that had not been attained since Cleveland's Leroy Kelly did it from 1967 to 1968. The only other players to achieve it are Jim Brown (1958-59), Steve Van Buren (1947-49) and Bill Paschal (1943-44).
- Established a single-game franchise record with 250 rushing yards on Jan. 3 at Houston. He broke his own club record of 238 rushing yards, established against the Jacksonville Jaguars on Dec. 6, 2018. Henry's 250 rushing yards tied for the 13th-best single-game total in the NFL
- Became the first player in NFL history with five career games with at least 200 rushing yards and two rushing touchdowns.
- Became the fourth player in NFL history with at least five career 200yard rushing games, joining O.J. Simpson (six), Adrian Peterson (six) and Tiki Barber (five).
- Set a career high with 17 rushing touchdowns in 2020, finishing with the second-best total in franchise history behind Earl Campbell's 19 rushing touchdowns in 1979.
- Finished the 2020 season with 1,221 rushing yards in road games, the most by any NFL running back since 1948. The previous high was held by Eric Dickerson, who had 1,087 rushing yards in road games for the Los Angeles Rams in 1984.
- Dating back to 2019, he had a streak of nine consecutive road games with at least 100 rushing yards, passing Chris Johnson (eight games from 2009-10) for the second-longest such streak in NFL history behind only Barry Sanders' 10-game road streak from 1996-97).
- Became the fifth player in NFL history with three 200-yard rushing games in a season, joining Earl Campbell (four in 1980), O.J. Simpson (1973), Tiki Barber (2005) and Jay Ajayi (2016).
- Became the first NFL player since LaDainian Tomlinson (2002-07) and the ninth player in NFL history to record at least three consecutive seasons in which he rushed for at least 1,000 yards and 12 touchdowns.
- Finished the season with 2,141 scrimmage yards (2,027 rushing and 114 receiving), which ranks second in franchise history behind Chris Johnson's 2,509 scrimmage yards in 2009.
- Registered 10 games in 2020 with at least 100 rushing yards to tie **Earl Campbell** (1980) for the third-most in franchise history. Only Campbell in 1979 (11) and Chris Johnson in 2009 (12) had more 100-yard rushing games in a Titans/Oilers season than Henry. Henry's 10 100-yard games in 2020 were the most in the NFL since Dallas running back **DeMarco Murray** had 12 in 2014.
- Became the NFL's first player to rush for at least 175 and two touchdowns four times in a season.
- Joined Terrell Davis (1997-98), Shaun Alexander (2004-05) and Larry Johnson (2005-06) as the only players in NFL history to rush for 1,500 yards and 15 touchdowns in two consecutive seasons.
- Established a streak of 20 consecutive games in the regular season and playoffs with at least 18 rushing attempts, the second-longest streak of its kind in the NFL since 1948. The only player with more consecutive 18-carry games in the regular season and postseason



- was Emmitt Smith, whose streak was 23 games with the Dallas Cowboys from 1995 to 1996.
- Became the first player in NFL history to produce more than one overtime touchdown run in a season. He joined LaDainian Tomlinson as the NFL's only players with multiple career touchdown runs in overtime. Tomlinson had three during his career.
- Joined Bo Jackson, Ahman Green, Chris Johnson and Lamar Miller as the only NFL players to record two career rushing touchdowns of at least 90 yards. Henry joined Miller (two 97-yard touchdown runs) as the only players to ever record multiple touchdown runs of at least 94 yards.

300 CARRIES/15 TOUCHDOWNS/5.0 AVG

Derrick Henry won the NFL's rushing title with 303 carries for 1,540 yards and 16 touchdowns in 2019. He followed in 2020 with 378 carries for 2,027 yards and 17 touchdowns.

He became the first player in NFL history to produce multiple seasons with a minimum of 300 rushing attempts, a rushing average of at least 5.0 yards per carry and a minimum of 15 rushing touchdowns

The only other players to do so once in their careers are **O.J. Simpson** (1975), Terrell Davis (1998), Priest Holmes (2002), Ahman Green (2003), Larry Johnson (2005), Shaun Alexander (2005), LaDainian Tomlinson (2016), Ezekiel Elliott (2016) and Dalvin Cook (2020).

Individual seasons in NFL history with a minimum of 300 rushing attempts, 15 rushing touchdowns and a 5.0 rushing average in a single season:

Player	Team	Season	Att	Yards	Avg	TD
Derrick Henry	Tennessee	2020	378	2,027	5.4	17
Dalvin Cook	Minnesota	2020	312	1,557	5.0	16
Derrick Henry	Tennessee	2019	303	1,540	5.1	16
Ezekiel Elliott	Dallas	2016	322	1,631	5.1	15
LaDainian Tomlinson	San Diego	2006	348	1,815	5.2	28
Shaun Alexander	Seattle	2005	370	1,880	5.1	27
Larry Johnson	Kansas City	2005	336	1,750	5.2	20
Ahman Green	Green Bay	2003	355	1,883	5.3	15
Priest Holmes	Kansas City	2002	313	1,615	5.2	21
Terrell Davis	Denver	1998	392	2,008	5.1	21
O.J. Simpson	Buffalo	1975	329	1,817	5.5	16

CONSECUTIVE 100-YARD ROAD GAMES

Titans running back **Derrick Henry** recorded 149 rushing yards at Indianapolis on Dec. 1, 2019. Over the course of the next year, he registered at least 100 rushing yards in eight more consecutive regular season road games, increasing his streak to nine games before it ended with a 98-yard effort at Green Bay on Dec. 27, 2020.

In NFL history, Henry's streak is the second-longest continuous stretch of its kind. Detroit's **Barry Sanders** had 10 road games in a row with 100-plus yards from 1996 to 1997.

Most consecutive road games with at least 100 rushing yards in NFL history:

/er	Team	Dates	Games
Barry Sanders	Detroit	11/24/1996-12/14/1997	10
Derrick Henry	Tennessee	12/1/2019-12/13/2020	9
Chris Johnson	Tennessee	10/18/2009-10/18/2010	8
Marcus Allen	L.A. Raiders	11/3/1985–9/14/1986	7
Arian Foster	Houston	12/22/2011-11/22/2012	6
Gerald Riggs	Atlanta	10/13/1985-12/22/1985	6
DeMarco Murray	Dallas	9/14/2014-12/4/2014	6
	Barry Sanders Derrick Henry Chris Johnson Marcus Allen Arian Foster Gerald Riggs	Barry Sanders Derrick Henry Chris Johnson Marcus Allen Arian Foster Gerald Riggs Detroit Tennessee L.A. Raiders Houston Atlanta	Barry Sanders Detroit 11/24/1996–12/14/1997 Derrick Henry Tennessee 12/1/2019–12/13/2020 Chris Johnson Tennessee 10/18/2009–10/18/2010 Marcus Allen L.A. Raiders 11/3/1985–9/14/1986 Arian Foster Houston 12/22/2011–11/22/2012 Gerald Riggs Atlanta 10/13/1985–12/22/1985

FIVE CONSEC. TEAM GAMES WITH RUSHING TD

Derrick Henry recorded a streak in 2020 of at least one rushing touchdown in five consecutive team games. It was his second such streak in as many seasons and tied for the longest such streak in franchise history. **DeMarco Murray** (2016) and **Earl Campbell** (twice—1979 and 1983) are the only other franchise players with five consecutive team games with a rushing touchdown.

Most consecutive team games with a rushing touchdown, franchise history:

Consec. Team Games

Player		Season	with a Rushing TD
1.	Derrick Henry	2020	5
	Derrick Henry	2019	5
	DeMarco Murray	2016	5
	Earl Campbell	1983	5
	Earl Campbell	1979	5
6.	(eight tied)		4

2019 NFL RUSHING LEADERS

Titans running back **Derrick Henry** claimed the NFL's 2019 rushing title with 1,540 yards on 303 carries (5.1 avg.). The next-closest finisher was Cleveland's **Nick Chubb**, who had 1,494 rushing yards.

Henry joined **Billy Cannon** (AFL, 1961), **Earl Campbell** (1978-80) and **Chris Johnson** (2009) as the only running backs in franchise history to lead their respective leagues in rushing.

NFL rushing leaders in 2019:

Player		Team	Rushing Yards
1.	Derrick Henry	Tennessee Titans	1,540
2.	Nick Chubb	Cleveland Browns	1,494
3.	Christian McCaffrey	Carolina Panthers	1,387
4.	Ezekiel Elliott	Dallas Cowboys	1,357
5.	Chris Carson	Seattle Seahawks	1,230
6.	Lamar Jackson	Baltimore Ravens	1,206
7.	Leonard Fournette	Jacksonville Jaguars	1,152
8.	Josh Jacobs	Oakland Raiders	1,150
9.	Joe Mixon	Cincinnati Bengals	1,137
10.	Dalvin Cook	Minnesota Vikings	1,135

2019 TOUCHDOWN LEADERS

Titans running back **Derrick Henry** tied Green Bay's **Aaron Jones** for the NFL lead with 16 rushing touchdowns in 2019.

Additionally, Henry ranked third in the NFL with 18 total touchdowns behind Carolina's **Christian McCaffrey** and Jones, who each scored 19 total touchdowns.

NFL leaders in <u>rushing</u> touchdowns in 2019:

Player		Team	Rushing TDs	
1.	Derrick Henry	Tennessee Titans	16	
	Aaron Jones	Green Bay Packers	16	
3.	Christian McCaffrey	Carolina Panthers	15	
4.	Dalvin Cook	Minnesota Vikings	13	
5.	Todd Gurley	Los Angeles Rams	12	
	Ezekiel Elliott	Dallas Cowboys	12	

NFL leaders in total touchdowns in 2019:

Player		Team	Total TDs	
1.	Christian McCaffrey	Carolina Panthers	19	
	Aaron Jones	Green Bay Packers	19	
3.	Derrick Henry	Tennessee Titans	18	
4.	Mark Ingram	Baltimore Ravens	15	
5.	Ezekiel Elliott	Dallas Cowboys	14	
	Todd Gurley	Los Angeles Rams	14	

3 CONSEC. GAMES W/ 200 SCRIMMAGE YDS

From the final week of the 2019 regular season (Dec. 29 at Houston) through the Titans' first two playoff games (Jan. 4 at New England and Jan. 11 at Baltimore), **Derrick Henry** became the **first player in NFL history** to rush for at least 180 yards in three consecutive regular season or postseason games.

He also became only the third player since the 1970 NFL-AFL merger to have 200 scrimmage yards in three consecutive games. The other two players to accomplish the feat were Chicago Bears running back **Walter Payton** (1977) and Pittsburgh Steelers running back **Le'Veon Bell** (2014).

During the 2019 regular season and playoffs, Henry and Carolina Panthers running back **Christian McCaffrey** (two) were the only two players with multiple 200-yard scrimmage games. Together they accounted for five of the 14 such individual performances.

Most consecutive games with at least 200 scrimmage yards in the regular season and/or postseason, 1970–2022:

Play	/er	Team	Dates	Games
1.	Derrick Henry	Tennessee	Dec. 29, 2019-Jan. 11, 2020	3
	Le'Veon Bell	Pittsburgh	Nov. 17-Dec. 7, 2014	3
	Walter Payton	Chicago	Nov. 13-Nov. 24, 1977	3
4.	(several tied)			2

2018 NFL RUSHING LEADERS

Derrick Henry recorded 215 carries in 2018 for 1,059 yards. He ranked second in the AFC in rushing yardage behind Cincinnati's **Joe Mixon** (1,168) and ranked seventh overall in the NFL.

NFL rushing leaders in 2018 (rushing yards):

Play	/er	Team	Rushing Yards
1.	Ezekiel Elliott	Dallas Cowboys	1,434
2.	Saquon Barkley	New York Giants	1,307
3.	Todd Gurley	Los Angeles Rams	1,251
4.	Joe Mixon	Cincinnati Bengals	1,168
5.	Chris Carson	Seattle Seahawks	1,151
6.	Christian McCaffrey	Carolina Panthers	1,098
7.	Derrick Henry	Tennessee Titans	1,059
8.	Adrian Peterson	Washington Redskins	1,042
9.	Phillip Lindsay	Denver Broncos	1,037
10.	Nick Chubb	Cleveland Browns	996



2018 RUSHING TOUCHDOWN LEADERS

Derrick Henry's scored a career-high 12 rushing touchdowns in 2018. He tied for the third-highest rushing touchdown total in the NFL.

Henry became the first Titans player with 12 rushing touchdowns in a season since **Chris Johnson** had 14 rushing touchdowns in 2009.

Most rushing touchdowns in 2018:

Player		Team	Rushing TDs
1.	Todd Gurley	Los Angeles Rams	17
2.	Alvin Kamara	New Orleans Saints	14
3.	Derrick Henry	Tennessee Titans	12
	James Conner	Pittsburgh Steelers	12
5.	Saquon Barkley	New York Giants	11
6.	Melvin Gordon	Los Angeles Chargers	10
7.	Phillip Lindsay	Denver Broncos	9
	Chris Carson	Seattle Seahawks	9
	Marlon Mack	Indianapolis Colts	9
	Jordan Howard	Chicago Bears	9

DECEMBER TO REMEMBER

In five games in the month of December 2018, **Derrick Henry's** rushing totals included 97 carries for 625 yards and eight touchdowns. His 625 yards were the most by any NFL player in any calendar month in 2018.

Additionally, Henry authored one of only four calendar months for the franchise since 1970 in which a player rushed for at least 600 yards. **Chris Johnson** (800 rushing yards in November 2009) and **Earl Campbell** (633 in October 1980; 662 in November 1980) were the organization's only other players to accomplish the feat in that timespan.

Henry's December rushing totals included 40 yards against the New York Jets (Dec. 2), a franchise-record 238 yards against the Jacksonville Jaguars (Dec. 6), 170 yards at the New York Giants (Dec. 16), 84 yards against the Washington Redskins (Dec. 22) and 93 yards against the Indianapolis Colts (Dec. 30).

For his efforts, Henry was named AFC Offensive Player of the Month.

Titans/Oilers with 500 rushing yards in any calendar month from 1970-2021 (includes playoffs):

Play	/er	Season	Month	Rushing Yards
1.	Chris Johnson	2009	November	800
2.	Earl Campbell	1980	November	662
3.	Earl Campbell	1980	October	633
4.	Derrick Henry	2018	December	625
5.	Derrick Henry	2020	November	594
6.	Derrick Henry	2021	October	584
7.	Earl Campbell	1979	September	569
8.	Derrick Henry	2019	December	549
9.	Eddie George	2000	October	548
10.	Earl Campbell	1979	November	534
11.	Derrick Henry	2020	December	520
12.	DeMarco Murray	2016	October	511
13.	Earl Campbell	1981	October	510

RUSHING YARDS IN A TWO-GAME SPAN

Following a franchise-record 238 rushing yards against the Jackson-ville Jaguars on Dec. 6, 2018, **Derrick Henry** then totaled 170 rushing yards at the New York Giants on Dec. 16 to give him a franchise record of 408 rushing yards in a two-game span.

The previous record of 405 rushing yards in two games was set by **Earl Campbell** in 1980, when Campbell posted 203 yards against Tampa Bay (Oct. 19) and 202 yards against Cincinnati (Oct. 26).

Most total rushing yards in two consecutive games, franchise history:

Player	Game 1	Yds	Game 2	Yds	Total
Derrick Henry	12/6/18 vs. Jax	238	12/16/18 at NYG	170	408
Earl Campbell	10/19/80 vs. TB	203	10/26/80 vs. Cin	202	405

RECORD-SETTING NIGHT

On Dec. 6, 2018, **Derrick Henry** had one of the most memorable rushing performances in NFL history on Thursday Night Football. He rushed for a then-team-record 238 yards and four touchdowns (tied franchise record), including a 99-yard touchdown run.

WATCH: Highlights from Derrick Henry's performance on 12/6/18

Henry's 238 rushing yards set a new franchise record, breaking **Chris Johnson's** mark of 228 yards against the Jaguars on Nov. 1, 2009. It was the highest single-game rushing total in the NFL in 2018 and the league's highest total since **Doug Martin's** 251 rushing yards for the Tampa Bay Buccaneers against the Oakland Raiders on Nov. 4, 2012.

Henry later broke his own record with 250 rushing yard at Houston on Jan. 3, 2021 to take possession of five of the top eight single-game rushing totals in team annals.

Most rushing yards in a game, franchise history:

			R	ushing
Play	yer	Date	Opponent	Yards
1.	Derrick Henry	1/3/21	at Houston	250
2.	Derrick Henry	12/6/18	Jacksonville	238
3.	Chris Johnson	11/1/09	Jacksonville	228
4.	Eddie George	8/31/97	Oakland	216
	Billy Cannon	12/10/61	at New York	216
6.	Derrick Henry	12/13/20	at Jacksonville	215
7.	Derrick Henry	10/18/20	Houston	212
8.	Derrick Henry	12/29/19	at Houston	211
9.	Earl Campbell	11/16/80	at Chicago	203
	Earl Campbell	10/19/80	Tampa Bay	203

In the second quarter, Henry took a handoff from **Marcus Mariota** inside his own one-yard line and raced 99 yards for a touchdown. It was the second 99-yard run in NFL history, tying **Tony Dorsett's** record-setting touchdown run for the Dallas Cowboys against the Minnesota Vikings on Jan. 3, 1983. It was also the team record, topping Johnson's 94-yard touchdown run against the New York Jets on Dec. 17, 2012. The only other runs in franchise history of at least 90 yards were Johnson's 91-yard rush against the Houston Texans on Sept. 20, 2009 and a 91-yarder by Sid Blanks against the Jets on Dec. 13, 1964.

Henry's 99-yard touchdown run tied for the longest scrimmage play in NFL history. It was the 15th such play, including his and Dorsett's runs and 13 passing plays. The last 99-yard scrimmage play before Henry's was New York Giants wide receiver **Victor Cruz's** 99-yard reception from **Eli Manning** against the New York Jets on Dec. 24, 2011.

Longest runs from scrimmage in NFL history:

					Rushing
Pla	yer	Team	Date	Opponent	Yards
1.	Derrick Henry	Tennessee	12/6/18	Jacksonville	99t
	Tony Dorsett	Dallas	1/3/83	Minnesota	99t
3.	Ronald Jones	Tampa Bay	11/15/20	Carolina	98t
	Ahman Green	Green Bay	12/28/03	Denver	98t
5.	Lamar Miller	Houston	11/26/18	Tennessee	97t
	Lamar Miller	Miami	12/28/14	N.Y. Jets	97t
	Andy Uram	Green Bay	10/8/39	Chi. Cardinals	97t
	Bob Gage	Pittsburgh	12/4/49	Chi. Bears	97t

Henry scored on a three-yard run in the first quarter, a 99-yard run in the second quarter, a 16-yard run in the third quarter, and finally a 54-yard run in the third quarter. He tied the franchise record and became the third player in franchise history to rush for four touchdowns in a game, joining Earl Campbell (against Miami on Nov. 20, 1978) and Lorenzo White (against Cleveland on Dec. 9, 1990).

The only franchise player with more overall touchdowns in a game than Henry was Oilers running back **Billy Cannon**, who had five total touchdowns (three rushing, two receiving) at the New York Titans on Dec. 10, 1961. Henry became the first NFL player with four rushing touchdowns in a game since New England Patriots running back **Jonas Gray** at Indianapolis on Nov. 16, 2014.

Most rushing touchdowns in a game, franchise history:

				ixusiiiig	
Play	yer	Date	Opponent	Touchdowns	
1.	Derrick Henry	12/6/18	Jacksonville	4	
	Lorenzo White	12/9/90	Cleveland	4	
	Earl Campbell	11/20/78	Miami	4	
4.	(several tied)			3	

Additionally, Henry's rushing performance against the Jaguars accomplished the following:

- > He became the ninth NFL player since 1975 with at least one 90-yard run and at least one 60-yard reception in his career. The others were Tony Dorsett, Garrison Hearst, Tiki Barber, Chris Johnson, Jamaal Charles, Herschel Walker, Warrick Dunn and Adrian Peterson.
- ➤ Henry became the seventh NFL player since the 1970 AFL-NFL merger with at least four rushing touchdowns and at least 200 rushing yards in a game, joining Clinton Portis, Barry Sanders, Doug Martin, Jonas Gray, Mike Anderson and Corey Dillon. Henry became the first to accomplish the feat in fewer than 20 carries (17).
- > He matched former Titans running back Chris Johnson as the only players in NFL history with a rushing touchdown of at least 90 yards and a rushing touchdown of at least 50 yards in the same game. Johnson accomplished the feat against the Houston Texans on Sept. 20, 2009.
- His 24 points tied for the fourth-highest single-game total in franchise history, trailing only Billy Cannon (30 on Dec. 10, 1961), Rob Bironas (26 on Oct. 21, 2007) and George Blanda (26 on Sept. 18, 1960). Earl Campbell (Nov. 20, 1978) and Lorenzo White (Dec. 9, 1990) also had 24 points on four touchdowns in a single game.
- ➤ His 238 rushing yards and four rushing touchdowns were each the most in any Thursday Night Football game in history.

RUSHING YARDS IN A SINGLE POSTSEASON

Derrick Henry accumulated 446 rushing yards during the 2019 playoffs. He had 182 yards on 34 carries in the wild card round at New England, followed by 195 yards on 30 attempts in the divisional round at Baltimore. In the AFC championship game, he had 69 yards on 19 rushing attempts.

Henry's average of 148.7 rushing yards per game ranked fourth in NFL history for players with at least two games played. Only a trio of Pro Football Hall of Fame members-Denver Broncos running back Terrell Davis (156.0 in 1998), Los Angeles Raiders running back Marcus Allen (155.3 in 1983) and Washington Redskins running back John Riggins (152.5 in 1982) have averaged more rushing yards in a single postseason

In Titans/Oilers history, Eddie George established the previous record for average rushing yards in a single postseason during the 1999 playoffs. In four games, George carried the ball 108 times for 449 yards, or an average of 112.3 yards per contest.

Most rushing yards per game in a single NFL postseason (minimum two games):

					Rush	Per
Play	ver er	Team	Season	Games	Yards	Game
1.	Terrell Davis	Denver	1998	3	468	156.0
2.	Marcus Allen	L.A. Raiders	1983	3	466	155.3
3.	John Riggins	Washington	1982	4	610	152.5
4.	Derrick Henry	Tennessee	2019	3	446	148.7
5.	Eric Dickerson	L.A. Rams	1985	2	294	147.0
6.	Terrell Davis	Denver	1997	4	581	145.3
7.	Arian Foster	Houston	2011	2	285	142.5
8.	Thurman Thomas	Buffalo	1990	3	390	130.0
9.	Brian Westbrook	Philadelphia	2006	2	257	128.5
10.	Fred Taylor	Jacksonville	1998	2	248	124.0

George's 449 yards during the team's run to Super Bowl XXXIV also established the franchise benchmark for most total rushing yards in a single postseason. Henry came within three yards of the mark in one fewer game.

Most rushing yards in a single postseason, franchise history:

Player		Season	Games	Rush Yards	
1.	Eddie George	1999	4	449	
2.	Derrick Henry	2019	3	446	
3.	Earl Campbell	1978	3	264	
4.	Steve McNair	1999	4	209	
5.	Derrick Henry	2017	2	184	

Henry's 2019 playoff rushing yardage total ranked sixth in NFL history. It was the most by any NFL player since George's 1999 postseason.

Most total rushing yards in a single NFL postseason:

					Rush
Play	yer	Team	Season	Games	Yards
1.	John Riggins	Washington	1982	4	610
2.	Terrell Davis	Denver	1997	4	581
3.	Terrell Davis	Denver	1998	3	468
4.	Marcus Allen	L.A. Raiders	1983	3	466
5.	Eddie George	Tennessee	1999	4	449
6.	Derrick Henry	Tennessee	2019	3	446
7.	Thurman Thomas	Buffalo	1990	3	390
8.	Natrone Means	Jacksonville	1996	3	358
9.	Le'Veon Bell	Pittsburgh	2016	3	357
10.	Freeman McNeil	N.Y. Jets	1982	3	349

FRANCHISE PLAYOFF RUSHING LEADERS

In the 2021 postseason, Derrick Henry increased his career playoff totals to 732 rushing yards on 156 attempts. He is second on the franchise's all-time postseason rushing list behind only **Eddie George** (776).

Henry is tied with Earl Campbell for third place on the franchise's alltime postseason leaderboard with four rushing touchdowns, trailing Steve McNair (six) and George (five).

Franchise career postseason rushing leaders:

Player		Games	Att	Yards	Avg	TD	
1.	Eddie George	9	206	776	3.8	5	
2.	Derrick Henry	7	156	732	4.7	4	
3.	Earl Campbell	6	135	420	3.1	4	
4.	Steve McNair	9	54	349	6.5	6	
5.	Lorenzo White	7	76	264	3.5	1	

RUSHING YARDS IN A TITANS PLAYOFF GAME

On Jan. 4, 2020, Derrick Henry rushed for 182 yards and one touchdown on 34 attempts in a wild card playoff victory at New England. In doing so, he set a new franchise single-game postseason record for rushing yards in a game, surpassing Eddie George's 162 yards at Indianapolis on Jan. 16, 2000.

One week later, on Jan. 11, 2020, Henry broke his own record, going for 195 rushing yards on 30 carries at Baltimore.

Henry now owns two of the top three rushing games in franchise postseason history.

Most single-game rushing yards in franchise postseason history:

Play	/er	Date	Орр	Att	Yds	Avg	TD
1.	Derrick Henry	1/11/20	at Bal	30	195	6.5	0
2.	Derrick Henry	1/4/20	at NE	34	182	5.4	1
3.	Eddie George	1/16/00	at Ind	26	162	6.2	1
4.	Derrick Henry	1/6/18	at KC	23	156	6.8	1
5.	Earl Campbell	12/31/78	at NE	27	118	4.4	1
6.	Eddie George	1/8/00	Buf	29	106	3.7	0
7.	Eddie George	1/30/00	StL (SB)	28	95	3.4	2

SCRIMMAGE YARDS IN A TITANS PLAYOFF GAME

TennesseeTitans.com/Media

Derrick Henry's 182 rushing yards and 22 receiving yards in the team's wild card playoff victory at New England on Jan. 4, 2020 gave him a franchise-record 204 scrimmage yards.

Henry broke his own record of 191 scrimmage yards in a wild card playoff contest at Kansas City on Jan. 6, 2018 (156 rushing, 35 receiving).

On Jan. 11, 2020, one week after establishing the current record, Henry had 202 scrimmage yards (195 rushing, seven receiving) at Baltimore, giving him the three biggest scrimmage yards totals in franchise postseason history.

Prior to Henry, the organization record stood for 57 years. It was set on Jan. 1, 1961, when **Billy Cannon** had 178 scrimmage yards against the Los Angeles Chargers.

Most single-game scrimmage yards in franchise postseason history:

				Rush	Rec	Scrim
Play	/er	Date	Орр	Yards	Yards	Yards
1.	Derrick Henry	1/4/20	at NE	182	22	204
2.	Derrick Henry	1/11/20	at Bal	195	7	202
3.	Derrick Henry	1/6/18	at KC	156	35	191
4.	Billy Cannon	1/1/61	LAC	50	128	178
5.	Eddie George	1/16/00	at Ind	162	14	176
6.	Eddie George	1/7/01	Bal	91	52	143
7.	Ernest Givins	12/31/89	at Pit	0	136	136

#32 • RB TYJAE SPEARS

5-11, 195, Rookie, Tulane Click for complete bio

Running back **Tyjae Spears** was selected by the Titans in the third round (81st overall) of the 2023 NFL Draft.

Spears spent four years at Tulane (2019-22) prior to entering the NFL. He appeared in 33 games with 20 starts at running back for the Green Wave, totaling 2,910 yards and 31 touchdowns



on 427 carries with an additional 48 receptions for 564 yards and three scores. He ended his career as the school's all-time leader in yards per carry (6.8), tied for second in 100-yard rushing games (15), tied for third in rushing touchdowns (31), fourth in rushing yards per game (85.6) and sixth in rushing yards (2,910) and total touchdowns (34). His 6.8 yards per carry from 2019 to 2022 ranked second in the FBS behind only Alabama-Birmingham running back **DeWayne McBride's** 7.3-yard average (minimum 400 attempts).

As a junior in 2022, he started all 14 games for the Green Wave, totaling 1,581 yards and 19 touchdowns on 229 rushing attempts and adding 22 receptions for 256 yards and two touchdowns. He tied for the national lead with 21 total touchdowns and tied for third in the country with 19 rushing touchdowns, a total that ranked second in Tulane single-season history. His 1,581 rushing yards led the conference and made up the Green Wave's all-time second-highest single-season total. His nine 100-yard rushing games included eight consecutive such efforts to finish the season. He was named the American Athletic Conference Offensive Player of the Year and also earned first-team All-AAC honors. His efforts helped Tulane earn a 12-2 record and win an American Athletic Conference title.

He is a native of Ponchatoula, La.

2023 Game Notes:

- > At New Orleans (9/10), rushed for 27 yards on three carries and added a one-vard reception in his NFL debut.
- > Against the Los Angeles Chargers (9/17), totaled 49 rushing yards on eight attempts and added six yards on a pair of receptions. His 14-yard run in overtime helped lead to the game-winning field goal.
- > At Cleveland (9/24), recorded a team-high four receptions for three yards and added four rushing attempts for six yards. He also registered his first career kickoff return for 21 yards.
- > Against Cincinnati (10/1), rushed for 40 yards on five attempts (8.0 avg.) and added 18 yards on three receptions. He also had a 16-yard kickoff return. In the second quarter, he rushed for a 22-yard gain, which led to a Titans touchdown two plays later.
- > At Indianapolis (10/8), totaled 34 yards and a touchdown on seven rushing attempts and added four receptions for 35 yards to give him

- a total of 69 scrimmage yards. In the third quarter, he scored his first NFL touchdown, rushing for a 19-yard score. In the second quarter, he converted a third-and-eight with a 14-yard reception. He added a 12-yard kickoff return.
- > Against Baltimore (10/15), took a short pass from Malik Willis in the fourth quarter and raced 48 yards to help set up a field goal. He added four rushing attempts for 15 yards.
- ➤ Against Atlanta (10/29), rushed for 27 yards on three carries and added three receptions for nine yards. He rushed for a 23-yard gain on an attempt in the fourth quarter. It was his longest rushing attempt through seven career games.
- > At Pittsburgh (11/2), totaled 18 yards on five rushing attempts, four receptions for four yards, and two kickoff returns for 46 yards. In the fourth quarter, he recorded a 29-yard kickoff return.

Spears' 2023/Career Regular Season Statistics:

Year	GP	GS	Att	Yds	Avg	Lg	TD	Rec	Yds	Avg	Lg	TD
2023												

Spears' Regular Season Single-Game Highs:

Rushing Attempts - 8 vs. L.A. Chargers (9/17/23)

Rushing Yards - 49 vs. L.A. Chargers (9/17/23)

Long Rush - 23 vs. Atlanta (10/29/23)

Rushing Touchdowns - 1 at Indianapolis (10/8/23)

Receptions - 4 (Three times, last at Pittsburgh, 11/2/23)

Receiving Yards - 48 vs. Baltimore (10/15/23)

Long Reception - 48 vs. Baltimore (10/15/23)

Receiving Touchdowns - (none)

Spears' College Statistics (Tulane):

Year	GP	GS	Att	Yds	Avg	Lg	TD	Rec	Yds	Avg	Lg	TD
2019	4	0	32	192	6.0	52t	1	5	133	26.6	88t	1
2020	3	3	37	274	7.4	42	2	2	30	15.0	16	0
2021	12	3	129	863	6.7	69t	9	19	145	7.6	44	0
2022	14	14	229	1,581	6.9	75t	19	22	256	11.6	30	2
Totals	33	20	427	2.910	6.8	75t	31	48	564	11.8	88t	3

MORE TITANS RUNNING BACKS

36 - RB JULIUS CHESTNUT

5-11, 228, 2nd Year, Sacred Heart

➤ Julius Chestnut was signed by the Titans as an undrafted free agent on May 13, 2022. He spent the first three games of his rookie season on the 53-man roster before being added to the practice squad on Oct. 4, 2022.



➤ In 2022, he appeared in six games as a rookie. He rushed for 12 yards on nine attempts and added

41 yards on three catches. He also ranked second on the team with 10 kickoff returns for 215 yards (21.5 avg.).

- ➤ In four seasons at Sacred Heart (2018-21), he saw action in 32 games and logged 593 carries for 3,467 yards (5.8 avg.) and 29 touchdowns. He added 28 receptions for 412 yards (14.7 avg.) and five scores, plus 10 kickoff returns for 108 yards and two punt returns for 10 yards.
- > As a senior in 2021, played in five games and posted 91 rushes for 542 yards (6.0 avg.) and three touchdowns.
- As a junior in 2020, appeared in four games and rushed 93 times for 717 yards (7.7 avg.) and eight scores.
- > He is a native of Bowie, Md.

2023 Game Notes:

- > Against the Los Angeles Chargers (9/17), led the team with two special teams tackles.
- At Cleveland (9/24), left the game with an injury during the first quarter.
- > Placed on injured reserve on Sept. 26, 2023.



TITANS TIGHT ENDS

Name	Ht	Wt	Exp	College
Okonkwo, Chig	6-3	238	2	Maryland
Rader, Kevin	6-4	250	3	Youngstown State
Wesco, Trevon	6-3	267	5	West Virginia
Whyle, Josh	6-7	248	R	Cincinnati
	Okonkwo, Chig Rader, Kevin Wesco, Trevon	Okonkwo, Chig 6-3 Rader, Kevin 6-4 Wesco, Trevon 6-3	Okonkwo, Chig 6-3 238 Rader, Kevin 6-4 250 Wesco, Trevon 6-3 267	Okonkwo, Chig 6-3 238 2 Rader, Kevin 6-4 250 3 Wesco, Trevon 6-3 267 5

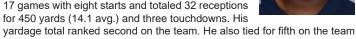
#85 • TE CHIG OKONKWO

6-3, 238, 2nd Year, Maryland Click for complete bio

Tight end **Chig Okonkwo** (pronounced "CHIGG oh-KAHN-kwoh") is in his second NFL season in 2023. He was selected by the Titans in the fourth round (143rd overall) of the 2022 NFL Draft.

round (143rd overall) of the 2022 NFL Draft.

During his rookie season, he appeared in all 17 games with eight starts and totaled 32 receptions



with seven special teams tackles. He was named to the Pro Football Writers of America All-Rookie team.

Okonkwo's 450 receiving yards in 2022 established a new record for franchise rookie tight ends, surpassing **Ben Troupe's** 329 yards in 2004. Okonkwo tied **Chris Dressel** (32 receptions in 1983) for the third-best reception total among all Titans/Oilers rookie tight ends, trailing only **Bo Scaife** (37 in 2005) and Troupe (33 in 2004), and he became the second rookie tight end in franchise history with at least three touchdown catches, joining Dressel (four in 1983).

The Powder Springs, Ga., native appeared in 37 games with 20 starts over four seasons (2018-21) at Maryland and caught 77 passes for 717 yards and eight touchdowns. He added three carries for 72 yards and three touchdowns, including a career-long rush of 54 yards.

As a senior in 2021, he started all 13 games and posted career-high marks with 52 catches for 447 yards and a team-leading five touchdowns. His 52 receptions ranked second in Terrapins history for a single season by a tight end, behind only former Titans tight end **Frank Wycheck** (58 in 1990). Okonkwo's 447 receiving yards were the most by a Terps tight end in a season since **Vernon Davis** (871 in 2005).

He sat out the 2020 season with myocarditis due to COVID-19. Prior to then, he saw action in 12 games (four starts) as a freshman and 12 games (three starts) as a sophomore.

2023 Game Notes:

> Against the Los Angeles Chargers (9/17), tied for the team lead with four receptions for a total of 35 yards. He gained 20 yards on a reception during a third-quarter touchdown drive.



- > At Cleveland (9/24), totaled seven yards on three receptions.
- > Against Cincinnati (10/1), caught three passes for 29 yards.
- ➤ At Indianapolis (10/8), caught five passes for 33 yards. His five receptions gave him the second-highest total of his career.
- > Against Baltimore (10/15), totaled 18 yards on a pair of receptions.
- > Against Atlanta (10/29), tied for the team lead with four receptions and totaled 23 receiving yards. He took a handoff and rushed for four yards and a first down on third-and-one in the second quarter.
- > At Pittsburgh (11/2), totaled 28 yards on three receptions.

Okonkwo's Career Regular Season Statistics:

Year	Team	GP	GS	Rec	Yds	Avg	Lg	TD
2022	Ten	17	8	32	450	14.1	48	3
2023	Ten	8	6	24	173	7.2	20	0
Totals		25	14	56	623	11.1	48	3

Okonkwo's Regular Season Single-Game Highs:

Receptions - 6 vs. Jacksonville (12/11/22)

Receiving Yards - 68 at Philadelphia (12/4/22)

Long Reception - 48 at Kansas City (11/6/22)

Receiving Touchdowns - 1 (Three times, last at Jacksonville, 1/7/23)

NFL TIGHT ENDS IN 2022, WEEK 9-18

In 2022, Titans rookie **Chig Okonkwo** was one of the NFL's most productive tight ends during the second half of his rookie season. From Week 9 through the end of the season, his 398 receiving yards ranked fifth in the NFL behind only four veterans: **Travis Kelce** (785), **T.J. Hockenson** (519), **George Kittle** (446) and **Evan Engram** (436).

Most receiving yards among NFL tight ends in 2022 from Week 9 to Week 18:

Play	/er	Team	Rec	Yards	Avg	Lg	TD
1.	Travis Kelce	Kansas City Chiefs	63	785	12.5	52	5
2.	T.J. Hockenson	Minnesota Vikings	60	519	8.7	21	3
3.	George Kittle	San Francisco 49ers	32	446	13.9	54t	9
4.	Evan Engram	Jacksonville Jaguars	41	436	10.6	36	3
5.	Chig Okonkwo	Tennessee Titans	27	398	14.7	48	2
6.	Cole Kmet	Chicago Bears	36	385	10.7	50t	6
7.	Dalton Schultz	Dallas Cowboys	37	374	10.1	22	5
8.	Pat Freiermuth	Pittsburgh Steelers	31	365	11.8	57	1
9.	Dawson Knox	Buffalo Bills	31	359	11.6	45	4
10.	Mark Andrews	Baltimore Ravens	31	359	11.6	36	0

ROOKIE TIGHT ENDS IN 2022

Chig Okonkwo was selected by the Titans in the fourth round of the 2022 NFL Draft. He was the 143rd overall pick and the 10th tight end selected in the draft. Nevertheless, he led all tight ends in his rookie class with 450 receiving yards. His 32 receptions ranked fourth within the group, while his three touchdown catches tied for the lead (Isaiah Likely and Jelani Woods).

Among rookies at all positions, Okonkwo's 450 receiving yards ranked eighth.

Most receiving yards by rookie tight ends in 2022:

	Draft Round							
Play	er	Team	(Overall)	Rec	Yards	Avg	TD	
1.	Chig Okonkwo	Ten	4 (143)	32	450	14.1	3	
2.	Greg Dulcich	Den	3 (80)	33	411	12.5	2	
3.	Cade Otton	TB	4 (106)	42	391	9.3	2	
4.	Isaiah Likely	Bal	4 (139)	36	373	10.4	3	
5.	Jelani Woods	Ind	3 (73)	25	312	12.5	3	
6.	Daniel Bellinger	NYG	4 (112)	30	268	8.9	2	
7.	Trey McBride	Ari	2 (55)	29	265	9.1	1	
8.	Jake Ferguson	Dal	4 (129)	19	174	9.2	2	
9.	Connor Heyward	Pit	6 (208)	12	151	12.6	1	
10.	Teagan Quitoriano	Hou	5 (170)	7	113	16.1	2	
	James Mitchell	Det	5 (177)	11	113	10.3	1	

TennesseeTitans.com/Media

FRANCHISE ROOKIE TIGHT ENDS

In 2022, **Chig Okonkwo** had one of the most productive seasons in franchise history by a rookie tight end. His 450 receiving yards established a new record for Titans/Oilers rookies at his position, while his 32 receptions tied for the third-best total among the organization's rookies at his position. The fourth-round pick from the University of Maryland also became the second Titans/Oilers rookie tight end with three or more touchdown receptions, joining **Chris Dressel**, who had four touchdown catches after entering the NFL in 1983.

Most receiving yards by a rookie tight end in franchise history:

	Rookie Year	Receiving Yards	
ig Okonkwo	2022	450	
Troupe	2004	329	
is Dressel	1983	316	
Scaife	2005	273	
lie Frazier	1964	227	
	ig Okonkwo n Troupe ris Dressel Scaife lie Frazier	ig Okonkwo 2022 n Troupe 2004 ris Dressel 1983 Scaife 2005	ig Okonkwo 2022 450 n Troupe 2004 329 ris Dressel 1983 316 Scaife 2005 273

Most <u>receptions</u> by a rookie tight end in franchise history:

Player		Rookie Year	Receptions	
1.	Bo Scaife	2005	37	
2.	Ben Troupe	2004	33	
3.	Chig Okonkwo	2022	32	
	Chris Dressel	1983	32	
5.	Erron Kinney	2000	19	

Most touchdown receptions by a rookie tight end in franchise history:

Play	yer	Rookie Year	TD Receptions	
1.	Chris Dressel	1983	4	
2.	Chig Okonkwo	2022	3	
3.	Jonnu Smith	2017	2	
	Bo Scaife	2005	2	
	Willie Frazier	1964	2	

MORE TITANS TIGHT ENDS

86 - TE KEVIN RADER

6-4, 250, 2nd Year, Youngstown State

- > Kevin Rader was signed from the practice squad to the 53-man roster on Oct. 4, 2022.
- ➤ Rader initially joined the Titans in 2022, signing to the practice squad on Sept. 1 and then to the 53-man roster on Sept. 22. During the 2022 season, he appeared in 14 games with two starts and ranked fourth on the team with nine special teams tackles.
- fourth on the team with nine special teams tackles.

 Prior to joining the Titans, Rader appeared
- in seven career NFL games, all with the Pittsburgh Steelers. His totals included two receptions for eight yards and three special teams tackles.
- > In 2021, Rader registered six games played, one start and two receptions for eight yards with the Steelers.
- > After originally entering the NFL as an undrafted free agent with the Green Bay Packers in 2018, Rader spent the majority of 2019 and 2020 on the Steelers practice squad.
- > A native of Pittsburgh, Pa., Rader played 42 games for Youngstown State University, totaling 44 receptions for 601 yards and four touchdowns during his college career.

88 - TE TREVON WESCO

6-3, 267, 5th Year/1st with Titans, West Virginia

- > Trevon Wesco (name pronounced "tray-VON WESK-oh") was signed by the Titans as an unrestricted free agent on March 31, 2023.
- > Joined the Titans after one season with the Chicago Bears.
- > After he was selected by the New York Jets in the fourth round (121st overall) of the 2019 NFL Draft, he spent three seasons with the Jets before moving
- on to the Bears. In 54 total games (13 starts) with the Jets and Bears, he accumulated 113 yards on eight receptions and added six special teams tackles.
- ➤ Prior to the 2022 season, Wesco was acquired by the Bears off waivers from the Jets. He saw action in 14 games with one start for Chicago, catching two passes for 26 yards and adding a special teams stop. He also caught a pass for a two-point conversion.
- ➤ Wesco played three seasons at West Virginia University (2016-18) after transferring from Lackawanna College (2014-15). At West Virginia, he appeared in 35 games, totaling 28 receptions for 373 yards and two touchdowns. He was a first-team All-Big 12 selection as a senior after registering 26 catches for 366 yards and a score.
- He is a native of Martinsburg, W.Va.

2023 Game Notes:

- > At New Orleans (9/10), started in his Titans debut.
- ➤ At Indianapolis (10/8), kept a drive alive with a 21-yard reception to convert a third-and-one during the team's opening possession, leading to a field goal. The catch, which was his first of the season, was his longest reception since a 23-yarder as a member of the Chicago Bears at the New York Giants on Oct. 2, 2022.

81 - TE JOSH WHYLE

6-7, 248, Rookie, Cincinnati

- ➤ Josh Whyle (last name pronounced "WHY-lee") was selected by the Titans in the fifth round (147th overall) of the 2023 NFL Draft.
- ➤ In five seasons at Cincinnati (2018-22), Whyle appeared in 52 games with 20 starts and tallied 88 receptions for 1,062 yards with 15 touchdowns with all but two catches coming in his final three seasons. He set the Cincinnati school record for career



- touchdown receptions by a tight end (15), breaking Brent Celek's mark.
- ➤ As a senior in 2022, he appeared in 12 games with 10 starts and collected All-AAC first-team honors. As a team captain, he hauled in 32 passes for 326 yards with three touchdowns.
- ➤ As a junior in 2021, he played in 14 games with eight starts and earned All-AAC honorable mention accolades. He finished second on the squad with six touchdowns to go along with his 332 receiving yards on 26 catches. He scored five touchdowns in four weeks from Oct. 23 to Nov. 12.
- > He is a native of Cincinnati, Ohio.

2023 Game Notes:

- > At New Orleans (9/10), made his NFL debut.
- > Against Cincinnati (10/1), totaled two receptions for 26 yards and a touchdown. In the second quarter, he gained 24 yards on his first career reception on a pass from Ryan Tannehill to set up a Titans touchdown on the ensuing snap. With 10 seconds remaining in the first half, he scored his first career touchdown on a two-yard toss from running back Derrick Henry.
- > At Indianapolis (10/8), logged his first career start and caught one pass for seven yards. He added a special teams tackle.
- > Against Atlanta (10/29), he was inactive with a concussion.



TITANS WIDE RECEIVERS

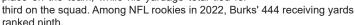
No.	Name	Ht	Wt	Exp	College
16	Burks, Treylon	6-2	225	2	Arkansas
14	Dowell, Colton	6-3	212	R	Tennessee-Martin
10	Hopkins, DeAndre	6-1	212	11	Clemson
5	Jackson, Kearis (IR)	5-11	196	R	Georgia
11	Moore, Chris	6-1	200	8	Cincinnati
18	Philips, Kyle	5-11	189	2	UCLA
15	Westbrook-Ikhine, Nick	6-2	211	4	Indiana

#16 • WR TREYLON BURKS

6-2, 225, 2nd Year, Arkansas *Click for complete bio*

Wide receiver **Treylon Burks** is in his second NFL season in 2023. He was selected by the Titans in the first round (18th overall) of the 2022 NFL Draft.

As a rookie, Burks appeared in 11 games with six starts, totaling 33 receptions for 444 yards and one touchdown. His reception total tied for third place on the team, while his yardage total tied for



In three seasons (2019-21) at the University of Arkansas, Burks appeared in 32 career games with 30 starts. He totaled 146 receptions for 2,399 yards and 18 touchdowns to go along with 32 rushing attempts for 222 yards and one score. He returned 13 punts for 134 yards (10.3-yard average) and returned 11 kickoff returns for 226 yards (20.5 avg.).

At the conclusion of his collegiate career, he ranked sixth in Razorbacks history in career receptions and receiving yards, and his touchdown reception total tied for fifth all-time. He set an Arkansas record with 10 career 100-yard receiving games, including a school-record six 100-yard receiving performances in his final year.

Burks earned All-SEC honors in each of his three seasons: in 2019, second-team All-SEC as a returner and All-Freshman as a receiver; second-team All-SEC in 2020; and first-team All-SEC in 2021.

The Warren, Ark., native was drafted with the highest pick of any Arkansas player since **Darren McFadden** was taken fourth overall in 2008, and Burks was the first Arkansas wide receiver to be selected in the first round since **Matt Jones** was taken 21st overall by Jacksonville in 2006.

As a junior in 2021, Burks was named first-team All-SEC after totaling 66 receptions (seventh in the SEC) for 1,104 yards (fourth) and



11 touchdowns (fourth). His 92.0 receiving yards per game ranked third in the SEC behind only **Jameson Williams** (104.8) and **Wan'Dale Robinson** (102.6).

As a sophomore in 2020, he was named second-team All-SEC after contributing 51 receptions for 820 yards and seven touchdowns. His 91.1 receiving yards per game ranked third in the SEC behind only **Elijah Moore** (149.1) and **DeVonta Smith** (142.8).

2023 Game Notes:

- > At New Orleans (9/10), caught two passes for 18 yards and rushed once for nine yards.
- > Against the Los Angeles Chargers (9/17), led the offense with 76 receiving yards on three catches. He registered a career-long 70-yard catch in the second quarter, leading to a touchdown two plays later. It was the team's longest reception since a 75-yard touchdown catch by Corey Davis against Detroit on Dec. 20. 2020.
- > At Cleveland (9/24), caught one pass for five yards and forced a 26-yard pass interference penalty in the second quarter.
- > Against Cincinnati (10/1), at Indianapolis (10/8) and against Baltimore (10/15), he was inactive with a knee injury.
- > Against Atlanta (10/29), returned to the lineup but did not record a catch.
- ➤ At Pittsburgh (11/2), posted two receptions for 23 yards before leaving the game late in the fourth quarter with an injury. In the fourth quarter, he caught a 21-yard pass from Will Levis from the Titans' eight-yard line.

Burks' Career Regular Season Statistics:

Year	Team	GP	GS	Rec	Yds	Avg	Lg	TD
2022	Ten	11	6	33	444	13.5	51	1
2023	Ten	5	5	8	122	15.3	70	0
Totals		16	11	41	566	13.8	70	1

Burks' Regular Season Single-Game Highs:

Receptions - 7 at Green Bay (11/17/22)

Receiving Yards - 111 at Green Bay (11/17/22)

Long Reception - 70 vs. Los Angeles Chargers (9/17/23)

Receiving Touchdowns - 1 at Philadelphia (12/4/22)

#10 • WR DeANDRE HOPKINS

6-1, 212, 11th Year/1st with Titans, Clemson Click for complete bio

Wide receiver **DeAndre Hopkins** is in his 11th NFL season and his first campaign with the Titans in 2023. He was signed by the team prior to training camp.

Hopkins entered the league as the 27th overall pick in the 2013 NFL Draft out of Clemson and spent his first seven seasons with the Houston Texans before being traded to the Arizona Cardinals in 2020.

his first seven seasons with the Houston Texans before being traded to the Arizona Cardinals in 2020.

In his first 10 seasons, Hopkins established himself as one of the premier receivers in NFL history. During that 10-year period, he ranked first in receptions (853), first in first-down receptions (594), second in receiving yards (11,298), fourth in receiving touchdowns (71), and first in receptions

of 25-plus yards (102).

From 2013 through 2022, Hopkins surpassed 100 receptions four times, had six seasons reaching 1,000 receiving yards, recorded three seasons with at least 10 touchdowns, and posted 100 or more receiving yards in a game 40 times.

He has been named to five Pro Bowls (2015, 2017-20) and received AP All-Pro honors four times—first-team All-Pro from 2017 to 2019 and second-team All-Pro in 2020.

Through 2022, he had at least one reception in all 145 career games he played during the regular season. That represents the longest active streak in the NFL at the conclusion of 2022 and the fourth-longest streak in the Super Bowl era to begin a career. Hopkins was the only NFL player to have 100-plus receptions every season between 2018-20.

During the 2022 campaign with the Cardinals, Hopkins finished with a team-high 64 receptions for 717 yards (second on the team) and three touchdowns despite being limited to nine contests. His average of 7.1 receptions per game ranked fourth in the NFL among all players. His three games with 10-plus receptions matched the second most in franchise annals behind **Larry Fitzgerald's** four such performances in 2017.

At the conclusion of his tenure with the Texans (2013-19), Hopkins owned several franchise records, including franchise marks for career



TennesseeTitans.com/Media

receiving average (13.6), receptions in a season (115 in 2018; tied Andre Johnson, 2008), receiving touchdowns in a season (13 in 2017) and receiving first downs in a season (83 in 2015). When he left Houston, he ranked second on the franchise's all-time career charts in receptions (632), receiving yards (8,602) and touchdown catches (54), trailing only **Andre Johnson** in each category.

The Central, S.C., native appeared in 39 games with 32 starts over three seasons (2010-12) at Clemson and totaled 206 receptions for 3,020 yards and 27 touchdowns. He left Clemson ranked first in school history in receiving yards, first in receiving touchdowns, first in 100-yard receiving games (12) and second in receptions. As a junior (2012), he led the team with 82 receptions for 1,405 yards and 18 touchdowns.

2023 Game Notes:

- > At New Orleans (9/10), made his Titans debut and led the team with seven receptions for 65 yards, including a 16-yard catch to convert a third-and-10 in the fourth quarter. He was the first Titans player with seven receptions in a contest since Treylon Burks (seven) at Green Bay on Nov. 17, 2022.
- ➤ Against the Los Angeles Chargers (9/17), tied for the team lead with four receptions and ranked third on the squad with 40 receiving yards. In the fourth quarter, he helped set up a go-ahead touchdown with a 14-yard catch to convert a third down. In overtime, he helped set up the game-winning field goal with another 14-yard grab.
- > At Cleveland (9/24), totaled a team-best 48 receiving yards on three receptions. All three of his receptions resulted in first downs, including a 26-yarder in the second guarter.
- > Against Cincinnati (10/1), registered a team-high 63 receiving yards on four receptions. In the second quarter, he caught a 38-yard pass from Ryan Tannehill to convert a third down, leading to a Titans touchdown two plays later.
- At Indianapolis (10/8), appeared in his 150th career game (regular season) and led the Titans with eight receptions and 140 receiving yards, averaging 17.5 yards per catch. In the third quarter, he recorded catches of 16 yards and 36 yards on consecutive plays, leading to a Titans touchdown on the following play. He hauled in a 20-yard pass later in the third quarter during a drive that ended in a field goal, and he caught a 25-yard pass in the fourth quarter. He registered his 40th career 100-yard receiving game, his first as a member of the Titans, and his first since Oct. 30, 2022 at Minnesota as a member of the Arizona Cardinals. It was the Titans' first individual 100yard receiving effort since Treylon Burks had 111 yards at Green Bay on Nov. 17, 2022, and Hopkins' 140 yards were the most by any Titans player in a game since A.J. Brown's 145 yards against the San Francisco 49ers on Dec. 23, 2021. Hopkins' eight receptions were his most in a game since a nine-catch effort against the San Francisco 49ers on Nov. 21, 2022 as a member of the Arizona Cardinals. It was the Titans' highest single-game total since A.J. Brown's 11 receptions against the 49ers on Dec. 23, 2021. Concluding the game with career totals of 879 receptions for 11,654 yards and 71 touchdowns, Hopkins recorded the fifth-highest total of receptions in a player's first 150 career games in NFL history. The only players to catch more passes in their first 150 games were Antonio Brown (928 receptions in 146 games), Marvin Harrison (907), Andre Johnson (900) and Julio Jones (890). He became the fourth player in NFL history with at least one catch in each of his first 150 games, joining Marvin Harrison (190 consecutive games), Keyshawn Johnson (167) and Marshall Faulk (158).
- > Against Baltimore (10/15), caught one pass for 20 yards.
- ➤ Against Atlanta (10/29), led the team with 128 receiving yards and three touchdowns on four catches (32.0 avg.). It was his first career game with at least 100 receiving yards and three touchdown receptions. He logged his 13th career game with at least two touchdown receptions and his second



career game with three touchdown receptions (Oct. 8, 2017 vs. Kansas City). It was his 41st career 100-yard receiving game and his second as a member of the Titans. In the first quarter, he caught his first touchdown as a member of the Titans on a 47-yard pass from Will Levis. It was Levis' first career touchdown pass, and Hopkins became the third player in NFL history to catch the first career touchdown pass of four different players, joining Marvin Harrison and Joey Galloway. He added a 16-yard touchdown reception in the second quarter and a 61-yard touchdown catch in the third quarter. The latter tied for the fourth-longest reception of his career.

At Pittsburgh (11/2), tied for the team lead with four receptions for 60 yards. He added a five-yard rushing attempt. In the first quarter, he converted a first-and-23 with a 29-yard reception. He extended his streak to 153 consecutive games with a reception—every game he has played since he entered the NFL. It is the longest active streak in the NFL. Hopkins' streak is the fourth-longest in NFL history to begin a career behind only Marvin Harrison (190 consecutive games), Keyshawn Johnson (167) and Marshall Faulk (158). His 546 receiving yards ranked third for the franchise in its "Titans era" (1999 to present) for a player in the team's first eight games of a season, trailing only Derrick Mason's 599 yards in 2004 and Mason's 592 yards in 2003.

Hopkins' Career Regular Season Statistics:

Year	Team	GP	GS	Rec	Yds	Avg	Lg	TD
2013	Hou	16	16	52	802	15.4	66	2
2014	Hou	16	16	76	1,210	15.9	76t	6
2015	Hou	16	16	111	1,521	13.7	61t	11
2016	Hou	16	16	78	954	12.2	51	4
2017	Hou	15	15	96	1,378	14.4	72t	13
2018	Hou	16	16	115	1,572	13.7	49t	11
2019	Hou	15	15	104	1,165	11.2	43t	7
2020	Ari	16	16	115	1,407	12.2	60	6
2021	Ari	10	10	42	572	13.6	55	8
2022	Ari	9	9	64	717	11.2	33t	3
2023	Ten	8	8	35	564	16.1	61t	3
Totals		153	153	888	11,862	13.4	76t	74

Hopkins' Career Postseason Statistics:

Year	Team	GP	GS	Rec	Yds	Avg	Lg	TD
2015	Hou	1	1	6	69	11.5	17	0
2016	Hou	2	2	11	132	12.0	38	1
2018	Hou	1	1	5	37	7.4	13	0
2019	Hou	2	2	15	208	13.9	41	0
Plavof	f Totals	6	6	37	446	12.1	41	1

Hopkins' Regular Season Single-Game Highs:

Receptions - 14 at San Francisco (9/13/20)
Receiving Yards - 238 vs. Tennessee (11/30/14)
Long Reception - 76t vs. Washington (9/7/14)
Touchdowns - 3 (Twice, last vs. Atlanta, 10/29/23)

Hopkins' Playoff Single-Game Highs:

Receptions - 9 at Kansas City (1/12/20) Receiving Yards - 118 at Kansas City (1/12/20) Long Reception - 41 vs. Buffalo (1/4/20)

Touchdowns - 1 vs. Oakland (1/7/17)

NFL LEADERS SINCE 2013

Since entering the NFL as a first-round pick in 2013, Titans wide receiver **DeAndre Hopkins** ranks among the league leaders in several receiving categories.

Most receptions since 2013:

Player		Current/Last Team	Receptions
1.	DeAndre Hopkins	Tennessee Titans	888
2.	Travis Kelce	Kansas City Chiefs	871
3.	Keenan Allen	Los Angeles Chargers	850
4.	Davante Adams	Las Vegas Raiders	820
5.	Antonio Brown	Tampa Bay Buccaneers	777
6.	Stefon Diggs	Buffalo Bills	773
7.	Julio Jones	Philadelphia Eagles	772
8.	Mike Evans	Tampa Bay Buccaneers	720
9.	Jarvis Landry	New Orleans Saints	713
10.	Zach Ertz	Arizona Cardinals	709



Most receiving yards since 2013:

Play	/er	Current/Last Team	Receiving Yards
1.	DeAndre Hopkins	Tennessee Titans	11,862
2.	Julio Jones	Philadelphia Eagles	11,483
3.	Mike Evans	Tampa Bay Buccaneers	11,019
4.	Travis Kelce	Kansas City Chiefs	10,941
5.	Antonio Brown	Tampa Bay Buccaneers	10,229
6.	Davante Adams	Las Vegas Raiders	10,210
7.	Keenan Allen	Los Angeles Chargers	9,930
8.	Stefon Diggs	Buffalo Bills	9,646
9.	Tyreek Hill	Miami Dolphins	9,416
10.	T.Y. Hilton	Dallas Cowboys	8,951

Most receiving touchdowns since 2013:

Play	/er	Current/Last Team	Receiving TDs
1.	Davante Adams	Las Vegas Raiders	90
2.	Mike Evans	Tampa Bay Buccaneers	86
3.	Antonio Brown	Tampa Bay Buccaneers	76
4.	DeAndre Hopkins	Tennessee Titans	74
5.	Travis Kelce	Kansas City Chiefs	73
6.	Tyreek Hill	Miami Dolphins	71
7.	Stefon Diggs	Buffalo Bills	66
8.	Jimmy Graham	New Orleans Saints	61
9.	Adam Thielen	Carolina Panthers	59
10.	(four tied)		57

Most 100-yard receiving games since 2013:

			100-Yard	
Play	/er	Current/Last Team	Rec Games	
1.	Julio Jones	Philadelphia Eagles	50	
2.	Antonio Brown	Tampa Bay Buccaneers	43	
3.	DeAndre Hopkins	Tennessee Titans	41	
4.	Davante Adams	Las Vegas Raiders	40	
5.	Travis Kelce	Kansas City Chiefs	37	
6.	Stefon Diggs	Buffalo Bills	36	
7.	Keenan Allen	Los Angeles Chargers	35	
8.	Mike Evans	Tampa Bay Buccaneers	34	
9.	Amari Cooper	Cleveland Browns	33	
10.	Tyreek Hill	Miami Dolphins	30	

CONSECUTIVE GAMES WITH RECEPTION

DeAndre Hopkins has at least one reception in every game he has played during his career. He owns the longest active streak in the NFL and the fourth-longest streak to begin a career in the Super Bowl era (since 1966).

Most consecutive games with at least one reception, active streak:

Play	/er	Current Team	Games	
1.	DeAndre Hopkins	Tennessee Titans	153	
2.	Travis Kelce	Kansas City Chiefs	151	
3.	Stefon Diggs	Buffalo Bills	128	
4.	Zach Ertz	Arizona Cardinals	123	
	Davante Adams	Las Vegas Raiders	123	
6.	George Kittle	San Francisco 49ers	90	
7.	Evan Engram	Jacksonville Jaguars	85	
8.	Keenan Allen	Los Angeles Chargers	65	
	Chris Godwin	Tampa Bay Buccaneers	65	
10.	Mike Evans	Tampa Bay Buccaneers	63	
	Tyreek Hill	Miami Dolphins	63	

Consecutive games with a reception to begin a career, Super Bowl era (1966–present):

Play	/er	Position	Games	
1.	Marvin Harrison	WR	190	
2.	Keyshawn Johnson	WR	167	
3.	Marshall Faulk	RB	158	
4.	DeAndre Hopkins	WR	153 (active)	
5.	Jeremy Shockey	TE	136	
6.	Calvin Johnson	WR	135	
7.	Stefon Diggs	WR	128 (active)	
8.	Michael Crabtree	WR	120	
9.	Allen Robinson	WR	116	
10.	Randy Moss	WR	101	

PLAYERS WITH 800/11,000/70

Wide receiver **DeAndre Hopkins** is one of 23 players in NFL history to reach 800 receptions, 11,000 receiving yards and 70 touchdown catches during a career.

Players in NFL history with 800 receptions, 11,000 receiving yards and 70 touchdown catches:

Player	Receptions	Yards	Rec TDs	
Jerry Rice HOF	1,549	22,895	197	
Larry Fitzgerald	1,432	17,492	121	
Tony Gonzalez HOF	1,325	15,127	111	
Jason Witten	1,228	13,046	74	
Marvin Harrison HOF	1,102	14,580	128	
Cris Carter HOF	1,101	13,899	130	
Tim Brown HOF	1,094	14,934	100	
Terrell Owens HOF	1,078	15,934	153	
Anquan Boldin	1,076	13,779	82	
Reggie Wayne	1,070	14,345	82	
Andre Johnson	1,062	14,185	70	
Steve Smith	1,031	14,731	81	
Isaac Bruce HOF	1,024	15,208	91	
Hines Ward	1,000	12,083	85	
Randy Moss HOF	982	15,292	156	
Brandon Marshall	970	12,351	83	
Antonio Gates	955	11,841	116	
Andre Reed HOF	951	13,198	87	
Antonio Brown	928	12,291	83	
Torry Holt	920	13,382	74	
DeAndre Hopkins	888	11,862	74	
Irving Fryar	851	12,785	84	
Steve Largent HOF	819	13,089	100	

HOF - Member of the Pro Football Hall of Fame

* Playoffs



RECEPTIONS PER GAME IN 2022

DeAndre Hopkins totaled 64 receptions for 717 yards and three touchdowns in 2022 despite being limited to nine games. His average of 7.1 receptions per game ranked fourth in the NFL among all players.

Most receptions per game in 2022:

	3				Receptions
Play	/er	Team	Games	Receptions	Per Game
1.	Cooper Kupp	LA Rams	9	75	8.3
2.	Justin Jefferson	Minnesota	17	128	7.5
3.	Ja'Marr Chase	Cincinnati	12	87	7.3
4.	DeAndre Hopkins	Arizona	9	64	7.1
5.	Tyreek Hill	Miami	17	119	7.0
6.	Chris Godwin	Tampa Bay	15	104	6.9
7.	Stefon Diggs	Buffalo	16	108	6.8
8.	Amon-Ra St. Brown	Detroit	16	106	6.6
	Keenan Allen	LA Chargers	s 10	66	6.6
10.	Travis Kelce (TE)	Kansas City	17	110	6.5

YOUNGEST TO 800 AND 11,000

As a member of the Arizona Cardinals on Oct. 30, 2022, Hopkins' first catch of the game at Minnesota was the 800th reception of his career. Only two players in NFL history reached 800 receptions at a younger age than Hopkins (30 years, 146 days)—Larry Fitzgerald and Antonio Brown.

Youngest players in NFL history to reach 800 career receptions:

Pla	yer	Age Reaching 800 Receptions
1.	Larry Fitzgerald	30 years, 57 days
2.	Antonio Brown	30 years, 138 days
3.	DeAndre Hopkins	30 years, 146 days
4.	Jason Witten (TE)	30 years, 238 days
5.	Andre Johnson	31 years, 165 days

On Nov. 21, 2022, DeAndre Hopkins had 91 yards against the 49ers to surpass 11,000 receiving yards for his career. At 30 years, 168 days old, he became the fourth-youngest player in NFL history to reach the milestone.

Youngest players in NFL history to reach 11,000 career receiving yards:

Pla	yer	Age Reaching 11,000 Yards
1.	Calvin Johnson	30 years, 33 days
2.	Larry Fitzgerald	30 years, 85 days
3.	Antonio Brown	30 years, 159 days
4.	DeAndre Hopkins	30 years, 168 days
5.	Randy Moss	30 years, 222 days



HOPKINS' CAREER 100-YARD RECEIVING GAMES

Page 64

Date	Орр	W/L	Rec.	Yds.	Avg.	Lg	<u>TD</u>
11/30/14	Tennessee	W	9	238	26.4	58t	2
10/29/17	at Seattle	L	8	224	28.0	72t	1
12/15/18	at NY Jets	W	10	170	17.0	45t	2
10/8/15	Indianapolis	L	11	169	15.4	34	0
9/30/18	at Indianapolis	W	10	169	16.9	30	1
12/20/20	Philadelphia	W	9	169	18.8	45	1
10/30/22	at Minnesota	L	12	159	13.3	33	1
10/4/15	at Atlanta	L	9	157	17.4	28	0
10/7/18	Dallas	W	9	151	16.8	49	0
9/13/20	at San Francisco	o W	14	151	10.8	33	0
12/10/17	San Francisco	L	11	149	13.5	29t	2
10/18/15	at Jacksonville	W	10	148	14.8	29	2
12/30/18	Jacksonville	W	12	147	12.3	43	0
10/8/23	at Indianapoli	s L	8	140	17.5	36	0
9/27/20	Detroit	L	10	137	13.7	30	0
12/13/20	at NY Giants	W	9	136	15.1	41	0
10/11/20	at NY Jets	W	6	131	21.8	45	1
10/29/23	Atlanta	W	4	128	32.0	61t	3
11/15/20	Buffalo	w	7	127	18.1	43t	1
11/27/17	at Baltimore	L	7	125	17.9	39	0
1/1/17	at Tennessee	L	7	123	17.6	51	0
12/8/19	Denver	L	7	120	17.1	43t	
12/15/19	at Tennessee	W	6	119	19.8	35	0
11/22/15	NY Jets	W	5	118	23.6	61t	2
1/12/20 *	at Kansas City	L	9	118	13.1	38	0
9/15/13	Tennessee	w	7	117	16.7	28	1
12/27/15	at Tennessee	W	7	117	16.7	44	1
9/21/14	at NY Giants	L	6	116	19.3	49	0
11/2/14	Philadelphia	L	6	115	19.2	45	1
9/18/16	Kansas City	w	7	113	16.1	35	1
11/12/17	at LA Rams	L	7	111	15.9	36	0
9/9/19	at New Orleans	L	8	111	13.9	38	2
9/16/18	at Tennessee	L	6	110	18.3	31	1
10/27/19	Oakland	w	11	109	9.9	21	0
10/20/14	at Pittsburgh	L	6	108	18.0	32	0
10/1/17	Tennessee	w	10	107	10.7	21	1
10/20/19	at Indianapolis	L	9	106	11.8	21	1
11/4/18	at Denver	w	10	105	10.5	16t	1
12/23/18	at Philadelphia	L	9	104	11.6	18	0
10/25/20	Seattle	w	10	103	10.3	35t	1
10/20/22	New Orleans	w	10	103	10.3	18	0
9/27/15	Tampa Bay	w	8	101	12.6	29	1


#15 • WR NICK WESTBROOK-IKHINE

6-2, 211, 4th Year, Indiana Click for complete bio

TennesseeTitans.com/Media

Wide receiver **Nick Westbrook-Ikhine** is in his fourth NFL season in 2023. He was originally signed by the Titans as a rookie free agent on May 7, 2020.

From the beginning of 2021, his second year in the NFL, through his third year, Westbrook-Ikhine led the Titans in receiving yards (873) and touchdown catches (seven), and his 63 receptions in that time tied for first place.



In 2022, Westbrook-Ikhine appeared in all 17 games with a careerhigh 13 starts. He posted 25 catches for 397 yards and three touchdowns.

In 2021, he played in 16 games with seven starts. He ranked second on the team and set career highs with 38 receptions, 476 receiving yards and four touchdown catches, and he added three tackles on special teams. Westbrook-Ikhine was named the team's 2021 recipient of the Ed Block Courage Award.

As a rookie in 2020, he appeared in 14 games with one start and totaled three receptions for 33 yards, two special teams tackles and one reception for a two-point conversion. In one playoff game, he registered two catches for 17 yards and a special teams tackle.

A native of Lake Mary, Fla., he appeared in 52 games with 36 starts at Indiana University, where he totaled 144 receptions for 2,226 yards with 16 touchdowns over four seasons. He ranked sixth in school history in catches, seventh in yardage and touchdowns, and tied for seventh in 100-yard receiving games (six). He became the seventh Hoosier to reach 125 receptions and 2,000 yards. As a senior in 2019, he caught 42 passes for 572 yards and five touchdowns.

2023 Game Notes:

- ➤ At New Orleans (9/10), ranked second on the team with four receptions and 58 receiving yards. He recorded catches of 21 and 24 yards in a span of three plays in the fourth quarter to help set up a field goal.
- > Against the Los Angeles Chargers (9/17), caught three passes for 25 yards, including a four-yard touchdown with 2 minutes and 22 seconds remaining in the fourth quarter. It was his first touchdown reception of the season and his eighth career touchdown reception.
- ➤ Against Cincinnati (10/1), led the team with five receptions and finished second on the squad with 51 receiving yards. In the second quarter, he caught a 13-yard touchdown pass from Ryan Tannehill for his ninth career touchdown catch. Later in the second quarter, he added a 22-yard reception that preceded a Titans touchdown on the following play. During the contest he reached the 1,000-yard career receiving plateau.
- > At Indianapolis (10/8), caught one pass for nine yards.
- > Against Baltimore (10/15), led the offense with three receptions for 25 yards.
- Against Atlanta (10/29), hauled in a 33-yard touchdown pass from Will Levis in the fourth quarter. The play ultimately provided the winning margin in the 28-23 victory. It was his third touchdown reception of 2023 and his 10th career touchdown catch.
- > At Pittsburgh (11/2), hauled in a 23-yard pass from Will Levis in the second quarter during a touchdown drive.

Westbrook-Ikhine's Career Regular Season Statistics:

Year	Team	GP	GS	Rec	Yds	Avg	Lg	TD
2020	Ten	14	1	3	33	11.0	19	0
2021	Ten	16	7	38	476	12.5	46	4
2022	Ten	17	13	25	397	15.9	63t	3
2023	Ten	8	4	18	224	12.4	33t	3
Totals		55	25	84	1,130	13.5	63t	10

Westbrook-Ikhine's Career Postseason Statistics:

Year	Team	GP	GS	Rec	Yds	Avg	Lg	TD
2020	Ten	1	0	2	17	8.5	12	0
2021	Ten	1	0	0	0	-	0	0
Totals		2	0	2	17	8.5	12	0

Westbrook-Ikhine's Regular Season Single-Game Highs:

Receptions - 7 vs. Houston (11/21/21) Receiving Yards - 119 vs. Denver (11/13/22) Long Reception - 63t vs. Denver (11/13/22)

Receiving Touchdowns - 2 vs. Denver (11/13/22)

Westbrook-Ikhine's Playoff Single-Game Highs:

Receptions - 2 vs. Baltimore (1/10/21)

Receiving Yards - 17 vs. Baltimore (1/10/21)

Long Reception - 12 vs. Baltimore (1/10/21)

MORE TITANS WIDE RECEIVERS

14 - WR COLTON DOWELL 6-3, 312, Rookie, Tennessee-Martin

- > The Titans selected Colton Dowell with the 228th overall pick in the seventh round of the 2023 NFL Draft.
- ➤ During six seasons at Tennessee-Martin, Dowell appeared in 47 games with 34 starts and recorded 177 receptions for 2,796 yards and 19 touchdowns. He established a new UT-Martin record for career receiving yardage and also registered 11 career 100-yard receiving performances.



- ➤ He earned first-team All-OVC honors in 2020 and 2022 and second-team All-OVC honors in 2019 and 2021.
- As a graduate in 2022, he started all 11 games for the Skyhawks at wide receiver and tallied 67 receptions for 1,036 yards and six touchdowns to lead the team to an OVC Championship. He became the fourth player in program history to eclipse 1,000 receiving yards in a season, averaging 15.5 yards per reception and 94.7 all-purpose yards per game. Within the conference, he finished in the top five in receptions (second), receiving yards (second), receiving yards per game (second) and touchdowns (fourth). Among all FCS players, he ranked ninth in receiving yards per game, 13th in receiving yards and 19th in receptions per game.
- ➤ As a senior in 2021, he started six games for the Skyhawks before suffering a season-ending injury. His totals included 22 receptions for 398 yards and two touchdowns.
- > He is a native of Lebanon, Tenn.

2023 Game Notes:

Against Cincinnati (10/1), made his NFL debut.

<u>5 - WR KEARIS JACKSON</u> 5-11, 196, Rookie, Georgia

- ➤ Kearis Jackson (first name pronounced "key-AIR-iss") was signed by the Titans as a rookie free agent following the 2023 NFL Draft.
- ➤ Jackson appeared in 55 games with 14 starts over five seasons at Georgia (2018-22). His career totals included 78 receptions for 1,107 yards and four touchdowns, and he also returned 35 kickoffs for 805 yards and 42 punts for 338 yards.



- ➤ As a graduate in 2022, he played in all 15 games with three starts and finished with 21 receptions for 320 yards. He also returned 18 kickoffs for 391 yards. His efforts helped the Bulldogs to a perfect 15-0 record, an SEC championship and a second consecutive national championship.
- As a senior in 2021, he played in 15 games with two starts, totaling 16 receptions for 194 yards and one touchdown to go along with 22 punt returns for 189 yards (8.6-yard average) and six kickoff returns for 116 yards. He helped the Bulldogs to an FBS championship.
- He is a native of Fort Valley, Ga.

2023 Game Notes:

- > At New Orleans (9/10), returned four punts for 37 yards (9.3 avg.), including a 14-yard return, in his NFL debut.
- Placed on injured reserve on Sept. 22, 2023.

11 - WR CHRIS MOORE 6-1, 200, 4th Year/1st with Titans, Cincinnati

- ➤ Chris Moore was signed by the Titans as an unrestricted free agent on April 19, 2023 after spending five seasons with the Baltimore Ravens (2016-20) and two seasons with the Houston Texans (2021-22).
- > In 2022, he appeared in 16 games with seven starts for the Texans and tallied career highs in receptions (48) and receiving yards (548) to go along with two receiving scores.
- After being selected by the Ravens in the fourth round (107th overall)



of the 2016 NFL Draft, Moore recorded 47 receptions for 511 yards with four touchdowns in five seasons with the team. He also excelled on special teams with the Ravens in returning kicks, as well as in punt coverage where he scored two touchdowns, one on a block return in 2016 and one recovering a loose ball in 2017.

- Moore played four seasons at the University of Cincinnati (2012-15). where he amassed 119 receptions for 2,301 yards and 26 touchdowns in 50 games played (34 starts). He left the school as the Bearcats' all-time leader in touchdown receptions and ranked sixth in receiving yards in program
- > He is a native of Tampa, Fla.

TennesseeTitans.com/Media

2023 Game Notes:

- > At New Orleans (9/10), made his Titans debut.
- > Against the Los Angeles Chargers (9/17), caught a 49-yard pass from Ryan Tannehill in the fourth quarter to help set up a touchdown six plays later. It was the third-longest reception of his career.
- > At Cleveland (9/24), totaled 41 yards on a pair of receptions, including a 33-yard catch on a pass from Ryan Tannehill late in the second quarter to convert a fourth down.
- Against Cincinnati (10/1), caught a 44-yard pass from Ryan Tannehill in the second quarter. It was his third consecutive games with a reception of at least 33 yards.
- > At Pittsburgh (11/2), caught a 29-yard pass from Will Levis in the fourth guarter

18 - WR KYLE PHILIPS 5-11, 189, 2nd Year, UCLA

- > The Titans selected Kyle Philips with the 163rd overall pick in the fifth round of the 2022 NFL Draft. > As a rookie in 2022, Philips appeared in four games before ending the campaign on injured reserve. He totaled eight receptions for 78 yards and
- five punt returns for 62 yards (12.4 avg.). Started 23 of his 34 games during a four-year
- career at UCLA, where he totaled 163 receptions for
- 1,821 yards and 17 touchdowns. He added 25 punt returns for 496 yards (19.8 avg.) with two touchdowns.
- ➤ He registered at least one reception in 32 of his 34 college games, including a streak of 29 straight games to end his career.
- At the end of his UCLA career, he ranked fourth on the school's all-time career receptions list. He was the first Bruin to lead the team in receptions in three straight seasons since Craig Bragg from 2001 to 2004.
- As a junior in 2021, he led the Bruins in receptions (59), receiving yards (739) and receiving touchdowns (10). He also led the team in punt returns (nine) and punt return average (22.6).
- As a redshirt freshman in 2019, he posted a career-high 60 receptions for 681 yards and five touchdowns.
- > He is a native of San Marcos, Calif.

2023 Game Notes:

- Placed on injured reserve on Aug. 31, 2023.
- Activated from injured reserve on Oct. 7, 2023.
- > At Indianapolis (10/8), saw his first action of the season after spending the first four games on injured reserve. He gained 12 yards in the first quarter on his only punt return.
- Against Atlanta (10/29), caught three passes for 24 yards.
- > At Pittsburgh (11/2), tied for the team lead with four receptions and led the team with 68 receiving yards. His yardage total established a new career high. In the final minute of the first half, he recorded catches of 24 and 21 yards on consecutive plays to help set up a field goal.



TITANS OFFENSIVE **LINEMEN**

No.	Name	Ht	Wt	Exp	College
55	Brewer, Aaron	6-1	295	4	Texas State
62	Levin, Corey	6-4	307	5	Chattanooga

GUARDS

No.	Name	Ht	Wt	Exp	College
60	Brunskill, Daniel	6-5	300	5	San Diego State
75	Radunz, Dillon	6-6	301	3	North Dakota State
77	Skoronski Peter	6-4	313	R	Northwestern

TAC	TACKLES									
No.	Name	Ht	Wt	Exp	College					
71	Dillard, Andre	6-5	315	5	Washington State					
79	Duncan, Jaelyn	6-6	306	R	Maryland					
66	Hubbard, Chris	6-4	295	10	Alabama-Birmingham					
78	Petit-Frere, Nicholas	6-5	316	2	Ohio State					

#55 • OL AARON BREWER

6-1, 295, 4th Year, Texas State Click for complete bio

Aaron Brewer is in his fourth NFL season in 2023. He was signed by the Titans as an undrafted free agent on May 7, 2020.

In 2022, Brewer played in every game and started every game for the first time in his career. He started 15 contests at left guard and two games at center, and he helped running back Derrick Henry finish second in the NFL with 1,538 rushing yards.



In 2021, he appeared in 12 games with a career-high five starts, including three starts at right guard and two starts at left guard.

As a rookie in 2020, he appeared in 12 games with one start at left guard (Nov. 22 at Baltimore) before landing on reserve/COVID-19 for the postseason.

The Dallas, Texas, native appeared in 48 games with 47 consecutive starts in four seasons at Texas State. During his college career, he started at least five games at every position on the offensive line. He totaled eight starts at left tackle, seven starts at left guard, 15 starts at center, five starts at right guard and 12 starts at right tackle.

As a senior, he started all 12 contests at right tackle and earned All-Sun Belt second-team recognition. He was the highest-graded offensive lineman in the Sun Belt Conference (82.8) by Pro Football Focus, surrendering just three combined sacks and hits in 496 snaps in pass protection.

Brewer's Career Regular Season Games Played/Games Started:

Year	Team	GP	GS	Starts by Position
2020	Ten	12	1	LG-1
2021	Ten	12	5	LG-2, RG-3
2022	Ten	17	17	LG-15, C-2
2023	Ten	8	8	C-8
NFL To	tals	49	31	LG-18, RG-3, C-10

Brewer's Career Postseason Games Played/Games Started:

Year	Team	GP	GS	Starts by Position
2020	Ten	0	0	-
2021	Ten	1	0	
Playof	f Totals	1	0	



#60 • OL DANIEL BRUNSKILL

6-5, 300, 5th Year/1st with Titans, San Diego State Click for complete bio

Daniel Brunskill is in his fifth NFL season and his first campaign with the Titans in 2023. He was signed as an unrestricted free agent on March 20, 2023.

Brunskill joined the Titans after spending four seasons (2019-22) with the San Francisco 49ers. In San Francisco, he appeared in 61 games and

totaled 42 starts, including starts at every offensive line position: one at left tackle, one at left guard, eight at center, 28 at right guard and four at right tackle. During his four years with San Francisco, the 49ers ranked fifth in the NFL in rushing yards (8,7720) and third in rushing touchdowns (84).

Brunskill also arrived in Tennessee with nine games of postseason experience, including a Super Bowl appearance during the 2019 season.

In 2022, Brunskill played in 14 contests with one start at left guard and one start at right guard. He contributed to an offense that ranked fifth in the league in total yards and sixth in scoring.

In 2021, he recorded a career-high 17 starts, all at right guard.

In 2017, Brunskill entered the NFL as an undrafted college free agent with the Atlanta Falcons. He spent two years on Atlanta's practice squad before signing with San Francisco in 2019.

The Valley Center, Calif., native played four seasons at San Diego State University (2013-16), where he appeared in 54 games with 32 starts. He switched from tight end to offensive line prior to his senior season and finished his college career with 15 receptions for 143 yards and three touchdowns.

Brunskill's Career Regular Season Games Played/Games Started:

Year	Team	GP	GS	Starts by Position
2019	SF	14	7	RT-4, RG-2, LT-1
2020	SF	16	16	RG-8, C-8
2021	SF	17	17	RG-17
2022	SF	14	2	RG-1, LG-1
2023	Ten	8	8	RG-8
NFL To	tals	69	50	RG-36, C-8, RT-4, LG-1, LT-1

Brunskill's Career <u>Postseason</u> Games Played/Games Started:

Year	Team	GP	GS	Starts by Position	
2019	SF	3	0	-	
2021	SF	3	3	RG-3	
2022	SF	3	0		
Playof	Totals	9	3	RG-3	

#71 • OL ANDRE DILLARD

6-5, 315, 5th Year/1st with Titans, Washington State Click for complete bio

Andre Dillard is in his fifth NFL season and his first campaign with the Titans in 2023. He was signed as an unrestricted free agent on March 20, 2023.

Dillard joined the Titans after spending four seasons (2019-22) with the Philadelphia Eagles. In Philadelphia, he played in 43 games with nine starts,

including eight starts at left tackle and one start at right tackle.

In 2022, he appeared in 12 games and added three games played during the postseason. He was part of a team that won the NFC and advanced to Super Bowl LVII.

In 2021, the Eagles led the NFL in rushing offense (159.7 yards/game). Dillard recorded 15 games played and five starts.

As a rookie in 2019, Dillard played in every game and notched four starts—three at left tackle and one at right tackle.

The Eagles selected Dillard in the first round (22nd overall) of the 2019 NFL Draft following his career at Washington State, where he earned All-America honors as a senior after allowing one sack in 722 pass-blocking snaps. He played 42 games during his college career, including 39 starts at left tackle to end his college career for the Cougars.

He is a native of Woodinville, Wash.



Dillara	s Career	<u> Regu</u>	<u>ıar Seas</u>	on Games Played/Games S	tartea
Year	Team	GP	GS	Starts by Position	
2019	Phi	16	4	LT-3, RT-1	
2020	Phi	0	0		
2021	Phi	15	5	LT-5	
2022	Phi	12	0		
2023	Ten	8	7	LT-7	
NEL To	tale	51	16	I T_15 DT_1	

Dillard's (Career Pos	<u>itseason</u> G	iames Play	yed/Games	Started:
-------------	------------	-------------------	------------	-----------	----------

Year	Ieam	GP	GS	Starts by Position
2019	Phi	1	0	
2021	Phi	1	0	
2022	Phi	3	0	
Playoff	Totals	5	0	

#78 • OL NICHOLAS PETIT-FRERE

6-5, 316, 2nd Year, Ohio State Click for complete bio

Nicholas Petit-Frere (pronounced "puh-TEET FRAIR") is in his second NFL season in 2023. He was selected by the Titans with the 69th overall pick in the third round of the 2022 NFL Draft.

As a rookie, Petit-Frere started 16 games at right tackle. He joined **Michael Roos** (2005), **Chance Warmack** (2013) and **Jack Conklin** (2016)

as the only offensive linemen in the franchise's "Titans era" (1999–present) to start at least 16 games as a rookie. Petit-Frere helped running back **Derrick Henry** rush for 1,538 yards, which ranked second in the NFL.

In four seasons at Ohio State, Petit-Frere saw action in 35 career games with 20 starts. He was a member of three consecutive Big Ten Conference championship teams (2018-20) and was a part of two Ohio State teams that qualified for the College Football Playoffs (2019-2020).

As a junior in 2021, he was named first team All-Big Ten by both the coaches and media after starting all 12 games at left tackle, helping Ohio State lead the nation in total offense and scoring offense. He added first-team All-American honors by the Football Writers Association of America and CBS Sports.

As a sophomore in 2020, he received second-team All-Big Ten honors after starting seven games at right tackle for the eighth-ranked rushing attack in the country. He was an Academic All-Big Ten selection.

Petit-Frere is a native of Tampa, Fla.

Petit-Frere's Career Regular Season Games Played/Games Started:

Year	Team	GP	GS	Starts by Position	
2022	Ten	16	16	RT-16	
2023	Ten	3	2	RT-1, LT-1	
NFL To	otals	19	18	RT-17. LT-1	

#77 • OL PETER SKORONSKI

6-4, 313, Rookie, Northwestern Click for complete bio

Peter Skoronski was selected by the Titans with the 11th overall pick in the first round of the 2023 NFL Draft.

During a three-year career at Northwestern University, Skoronski started all 33 games at left tackle without missing a game. He earned second-team All-Big Ten honors as a freshman and first-team

recognition in each of the next two seasons. He became the first offensive lineman in program history to earn two All-Big Ten first-team awards.

While he was a three-year starter at left tackle, he possesses the versatility to move inside to guard.

As a junior in 2022, he was named the Rimington-Pace Big Ten Offensive Lineman of the Year—the first ever by a Northwestern lineman—after starting all 12 games at left tackle. He was the first player in school history to become a unanimous first-team All-American and was named first-team All-Big Ten by coaches and media. He finished as a finalist for the 2022 Outland Trophy, recognizing nation's best college interior lineman on both offense and defense.





TennesseeTitans.com/Media

When the Titans drafted Skoronski, he became Northwestern's highest draft selection since guard Chris Hinton went to Denver with the fourth pick in 1983, and he was the 11th player in program history to be picked in the

His grandfather, Bob Skoronski Sr., was a left tackle for the Green Bay Packers, playing nine total seasons with the franchise. He was a permanent offensive captain for the Packers under Vince Lombardi and played on five NFL championship teams. In 1976, he was inducted into the Packers Hall of Fame. Bob Skoronski Jr., Peter's father, was an All-Ivy League football player at Yale.

Peter Skoronski attended Maine South High School in Park Ridge, III.

Skoronski's 2023/Career Regular Season Games Played/Games Started:

Year	Team	GP	GS	Starts by Position
2023	Ten	5	5	LG-5

Skoronski's College Games Played/Games Started:

Year	Team	GP	ĠS	Starts by Position
2020	Northwestern	9	9	LT-9
2021	Northwestern	12	12	LT-12
2022	Northwestern	12	12	LT-12
Playoff	Totals	33	33	LT-33

MORE TITANS OFFENSIVE LINEMEN

79 - OL JAELYN DUNCAN 6-6, 306, Rookie, Maryland

- > Jaelyn Duncan was selected by the Tennessee Titans in the sixth round (186th overall) of the 2023 NFL Draft.
- In five seasons at Maryland (2018-22), Duncan appeared in 42 games with 39 starts. A four-year starter on the offensive line, he won the starting left tackle position one game into his redshirt freshman campaign and went on to earn All-Big Ten honorable mention three times during his career (2020-22).

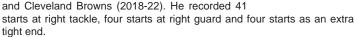


- ➤ As a senior in 2022, he played and started in 12 games at left tackle. He blocked for a Maryland passing offense that ranked third in the Big Ten in 2022 by averaging 259.8 yards per game through the air. Following the season, he was named honorable mention All-Big Ten and selected to participate in the Reese's Senior Bowl.
- As a junior in 2021, Duncan appeared in all 13 games with 11 starts at left tackle. He was part of an offense that set a program record for most passing yards in a season with 3,960, protecting quarterback Taulia Tagovailoa, who broke program records in passing yards (3,860), passing touchdowns (26), completions (328), completion percentage (69.2%) and 300-yard passing games (seven). Duncan was named honorable mention All-Big Ten.
- Duncan is a native of New Carrollton, Md.

66 - OL CHRIS HUBBARD

6-4, 295, 10th Year/1st with Titans, Alabama-Birmingham

- Chris Hubbard was signed by the Titans as a free agent on July 28, 2023.
- > Hubbard entered the NFL as an undrafted rookie free agent with the Steelers in 2013. Over the next nine seasons, he played in 85 total games with 49 starts during his time with the Steelers (2013-17)



- In 2022, he played in four games with one start for the Browns.
- In 2019, Hubbard started 13 games at right tackle with the Browns.
- ▶ In 2018, he started a career-high 16 games in his first year in Cleveland.
- > During his college career at Alabama-Birmingham, he appeared in 40 games and notched 29 starts.
- > A native of Columbus, Ga., Hubbard's uncle is former NFL player Brentson Buckner, currently the defensive line coach for the Jacksonville
- > He is a native of Columbus, Ga.

62 - C/G COREY LEVIN

6-4, 307, 5th year, Chattanooga

- Corey Levin was claimed by the Titans off waivers from the New York Jets on Sept. 1, 2021, rejoining the team that selected him in the sixth round (217th overall) of the 2017 NFL Draft. After spending the first four games of 2021 on the practice squad, he was signed to the 53-man roster on Oct. 8.
- In 2022, he appeared in all 17 games, including starts at center in the final three games of the season.
- ➤ In 2021, he appeared in 12 games as a reserve.
- ➤ He played in 16 games during his previous stint with the Titans (2017-18) before spending time with Denver and Chicago in 2019 and New England in 2020. He signed with the Jets during the 2021 offseason and was there through the 2021 preseason.
- ➤ In 2018, he appeared in all 16 games for the Titans with one start (Oct. 21 vs. the Chargers in London).
- As a rookie in 2017, Levin spent the entire season on the 53-man roster but did not see game action. He was inactive 14 times and did not play in two other contests.
- A native of Dacula, Ga., he appeared in 52 career games with 51 starts at Chattanooga, 45 of which were consecutive. He developed versatility over his four-year collegiate career, making starts at left guard, and both tackle spots.

75 - OL DILLON RADUNZ 6-6, 301, 3rd Year, North Dakota State

- > The Titans selected Dillon Radunz with the 53rd overall pick in the second round of the 2021 NFL Draft.
- ➤ In 2022, he appeared in 11 games, including four starts. He started two games at left guard and two games at right guard. His season came to an end on Dec. 21 when he was placed on injured reserve.
- > As a rookie in 2021, he appeared in 12 games with one start at left tackle.
- A native of Becker, Minn., Radunz declared for the NFL Draft after North Dakota State's lone fall game his senior season, choosing to forego the Bisons' spring football schedule.
- > He started 32 collegiate games at NDSU and was a member of four Missouri Valley Football Conference championship teams and three NCAA Division I football national championships.
- In 2020, he made his 32nd consecutive and final start at left tackle for the Bison in the Oct. 3 season opener against Central Arkansas and helped the Bison rush for 276 yards in the 39-28 victory.
- > As a junior in 2019, he started all 16 games at left tackle. In 12 regular season games, he played 682 snaps with 63 knockdowns and zero sacks allowed. NDSU rushed for a school-record 4,601 yards.
- He is a native of Becker, Minn.





TITANS DEFENSIVE LINEMEN

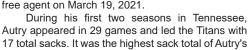
No.	Name	Ht	Wt	Exp	College
96	Autry, Denico	6-5	285	10	Mississippi State
91	Brown, Shakel (IR)	6-3	295	R	Troy
94	Johnson, Jaleel	6-3	316	7	lowa
90	Jones, Naquan	6-3	313	3	Michigan State
95	Peko, Kyle	6-1	305	5	Oregon State
98	Simmons, Jeffery	6-4	305	5	Mississippi State
97	Stallworth, Taylor (IR)	6-2	305	5	South Carolina
93	Tart, Teair	6-2	304	4	Florida International

#96 • DL DENICO AUTRY

6-5, 285, 10th Year, Mississippi State Click for complete bio

TennesseeTitans.com/Media

Defensive lineman **Denico Autry** is in his 10th NFL season and his third season with the Titans in 2023. He was signed by the Titans as an unrestricted free agent on March 19, 2021.



career in any two-year period.

Although injuries limited him to 12 games in 2022 (eight starts), he led the defense with eight sacks and a career-high 45 quarterback pressures. He also tallied 27 tackles, eight tackles for loss, four passes defensed, two forced fumbles and a blocked extra point.

Autry has been one of the NFL's best in blocking opponent kicks and punts. From 2014 to 2022, he recorded a league-high total of 10 blocks, including three field goals, six extra points and one punt. He blocked an extra point in 2022.

In 2021, Autry appeared in all 17 games with 11 starts and finished second on the team with nine sacks. His sack total tied his career high, matching the nine sacks he had in 2018 as a member of the Indianapolis Colts. He added 32 tackles, 44 quarterback pressures, 10 tackles for loss and six passes defensed.

After entering the NFL as a rookie free agent with the Oakland Raiders in 2014, Autry played four seasons with the Raiders (2014-17) and then three seasons with the Indianapolis Colts (2018-20). During that time he appeared in 96 games with 56 starts and amassed 200 tackles, 30.5 sacks, 53 quarterback hits, 17 passes defensed, three forced fumbles and three fumble recoveries.

In 2020, Autry collected 33 tackles, 7.5 sacks, 10 quarterback pressures and nine tackles for loss in 14 games with the Colts. His 13 starts were the second-highest total of his career (14 in 2019).

In 2018, Autry led the Colts with a career-best nine sacks in his first season in Indianapolis. He also posted career highs with 13 tackles for loss and two forced fumbles.

The Albemarle, N.C., native played in 26 games (23 starts) in two seasons at Mississippi State University, totaling 73 tackles, 16 tackles for loss, six sacks and three forced fumbles. He spent his first two collegiate seasons at East Mississippi Community College where he was an NJCAA All-American and national champion.

2023 Game Notes:

- > At New Orleans (9/10), totaled 1.5 sacks, five total tackles and six quarterback pressures. He registered his 14th career game with at least 1.5 sacks and his third career game with at least 1.5 sacks and five tackles. He split a seven-yard sack of Derek Carr with Arden Key in the second quarter and added a seven-yard solo sack later in the second quarter.
- ➤ Against the Los Angeles Chargers (9/17), notched five tackles, including a sack, and added two quarterback pressures. He ended the Chargers' first drive with a sack on third down, dropping Justin Herbert for a seven-yard loss. It was the 50th sack of Autry's 10-year NFL career, and it gave him 2.5 sacks in 2023. He became the 33rd NFL player to reach 50 sacks since he entered the NFL in 2014 and the 25th active player to do so. ➤ At Cleveland (9/24), totaled two tackles, one sack, three quarterback

- pressures and a forced fumble. In the second quarter, he was credited with a forced fumble and a 16-yard sack of Deshaun Watson. He notched his sixth career forced fumble (second in 2023). It was his third consecutive game with at least one sack, which tied for the second-longest such streak of his career.
- ➤ Against Cincinnati (10/1), contributed four tackles, a half sack and two quarterback pressures.
- > At Indianapolis (10/8), tied for the team lead with three quarterback pressures and added two tackles.
- ➤ Against Baltimore (10/15), blocked an extra point attempt by Justin Tucker in the second quarter to notch his NFL-leading 11th total blocked kick since entering the NFL in 2014, including seven blocks on extra points, three on field goals and one on a punt. His blocked extra point was the team's first blocked kick since Autry blocked an extra point attempt at Green Bay on Nov. 17, 2022. He added four tackles, including a tackle for loss, and two quarterback pressures.
- > Against Atlanta (10/29), totaled four tackles, one sack, three quarterback pressures and a team-high two passes defensed. In the second quarter, he sacked Desmond Ridder for a 10-yard loss to secure his sixth career season and his fourth consecutive season with at least five sacks.
- ➤ At Pittsburgh (11/2), tallied three tackles, one quarterback pressure and one pass defensed.

Autry's Career Regular Season Statistics:

Year	Team	GP	GS	Tackle	Sack	QBP	TFL	Int	PD	FF	FR
2014	Oak	10	0	13	0.0	1	3	0	0	0	0
2015	Oak	14	8	29	3.0	7	6	0	4	0	0
2017	Oak	16	3	35	5.0	9	9	0	7	0	0
2018	Ind	12	11	37	9.0	11	13	0	1	2	1
2019	Ind	14	14	32	3.5	11	4	0	4	1	0
2020	Ind	14	13	33	7.5	10	9	0	0	0	0
2021	Ten	17	11	32	9.0	44	10	0	6	0	0
2022	Ten	12	8	27	8.0	45	8	0	4	2	0
2023	Ten	8	7	27	5.0	22	5	0	3	1	0
Totals		133	82	302	52.5	164	73	0	32	6	3

Autry's Career Postseason Statistics:

Year	Team	GP	GS	Tackle	Sack	QBP	TFL	Int	PD	FF	FR
2016	Oak	1	0	3	0.0	0	2	0	1	0	0
2018	Ind	2	2	4	1.0	3	2	0	0	0	0
2020	Ind	1	1	4	1.5	2	1	0	0	1	0
2021	Ten	1	1	3	1.5	2	0	0	1	0	0
Totals		1	1	3	1.5	2	0	0	1	0	0

Autry's Regular Season Single-Game Highs:

Tackles - 9 vs. Houston (9/30/18)

Sacks - 3 at Jacksonville (12/2/18)

Forced Fumbles - 2 at Jacksonville (12/2/18)

Fumble Recovery - 1 (Three times, last vs. Miami, 11/25/18)

Pass Defensed - 2 (Four times, last vs. Atlanta, 10/29/23)

Tackles for Loss - 4 vs. Houston (9/30/18)

Autry's Playoff Single-Game Highs:

Tackles - 4 (Three times, last at Buffalo, 1/9/21)

Sacks - 1.5 (Twice, last vs. Cincinnati, 1/22/22)

Forced Fumbles - 1 at Buffalo (1/9/21)

Passes Defensed - 1 (Twice, last vs. Cincinnati, 1/22/22)

Tackles for Loss - 2 (Twice, last at Kansas City, 1/12/19)





MOST TOTAL BLOCKS FROM 2014-2023

Since entering the NFL in 2014, **Denico Autry** has recorded a total of 11 blocks, getting a hand on seven extra point attempts, three field goals and one punt. Autry leads the NFL in total blocks during that time.

Autry has blocked a kick in each of his first three seasons in Tennessee: a blocked field goal against Miami on Jan. 2, 2022; a blocked extra point at Green Bay on Nov. 17, 2022; and a blocked extra point against Baltimore on Oct. 15, 2023.

Most total blocked field goals, extra points and punts, 2014 to 2023: Blocked ...

Play	ver	FG	PAT	Punt	Total	
1.	Denico Autry	3	7	1	11	
2.	Rasheem Green	3	2	0	5	
	Henry Anderson	3	1	1	5	
	Margus Hunt	2	3	0	5	
	Ra'Shede Hageman	1	4	0	5	
6.	William Gholston	2	2	0	4	
	Vincent Taylor	3	1	0	4	
	Shelby Harris	4	0	0	4	
	Cory Littleton	0	0	4	4	
	Derek Barnett	2	2	0	4	
	Miles Killebrew	0	0	4	4	

#98 • DT JEFFERY SIMMONS

6-4, 305, 5th Year, Mississippi State Click for complete bio

Defensive lineman **Jeffery Simmons** is in his fifth NFL season in 2023. He was selected by the Titans in the first round (19th overall) of the 2019 NFL Draft.

During his first four seasons, Simmons appeared in 56 games with 54 starts and earned two Pro Bowl berths. The two-time team captain (2021-

22) accumulated 196 tackles, 21 sacks, 19 passes defensed, two forced fumbles and three fumble recoveries. He was second on the defense in sacks during that span behind only **Harold Landry III** (26.5).

In 2022, Simmons appeared in 15 games and anchored a unit that ranked first in the NFL in rushing defense (76.9 opponent rushing yards per game). En route to his second consecutive Pro Bowl appearance, he totaled 53 tackles, 7.5 sacks, 43 quarterback pressures, nine tackles for loss, one forced fumble and a career-high seven passes defensed, which tied for the fourth-best mark among all NFL defensive linemen. Simmons and Arizona's **J.J. Watt** were the NFL's only players in 2022 with at least seven sacks and seven passes defensed.

Before the start of the 2021 season, Simmons was named a team captain for the first time in his career, and he went on to become one of six players on the roster to start all 17 games. He was named to his first career Pro Bowl and added Associated Press second-team All-Pro honors after setting career highs in several categories, including sacks (8.5), tackles (54), quarterback pressures (58), tackles for loss (12) and passes defensed (six). He led the squad in pressures and placed third in sacks. Among all defensive tackles in the NFL, his 8.5 sacks ranked sixth. In the divisional playoffs, he set a franchise postseason record with three sacks.

In 2020, Simmons appeared and started in 15 games. With three defensive fumble recoveries, he tied **Chase Young** for the most in the NFL in 2020 and was the first Titans defender with three fumble recoveries in a season since 2005, when linebacker **Brad Kassell** accomplished the feat. Simmons ranked second on the team with 19 quarterback pressures and added 49 tackles, three sacks, three tackles for loss, five passes defensed and one forced fumble. In the franchise's "Titans era" (since 1999), he became the first player to post at least three fumble recoveries, three sacks and five passes defensed in the same season. He also had three tackles and a tackle for loss in one playoff contest.

Simmons began his rookie season on the non-football injury list due to a knee injury he suffered during training in February 2019. He missed the first six games of the season before joining the 53-man roster in Week 7.

His rookie totals included 40 tackles, two sacks, two tackles for loss, 14 quarterback pressures and one pass defensed in nine games (seven starts). He added four tackles, three quarterback pressures and a fumble recovery in three playoff contests.



During a three-year career as a defensive tackle at Mississippi State, Simmons appeared in 38 contests with 28 starts. He finished his career ranked sixth in school history with 32.5 tackles for loss. He also tied for sixth in MSU annals with five forced fumbles and tied for fourth with three blocked kicks. His totals also included 163 tackles, seven sacks, seven passes defensed and two defensive touchdowns.

He was a first-team All-SEC selection as a sophomore and junior and was one of two players in the nation to be named a Bednarik Award Semifinalist in both 2017 and 2018.

As a junior in 2018, Simmons was named second-team All-American after totaling 63 tackles, 17 tackles for loss and two sacks. His 17 tackles for loss led the team, ranked fourth in the SEC and were the third-most in single-season school history.

During his sophomore season (2017), he set a career high with five sacks and added 12 tackles for loss. With three total blocked kicks and punts, he became the first SEC player since 2004 to lead the nation in the category.

Simmons is a native of Macon, Miss.

2023 Game Notes:

- > At New Orleans (9/10), totaled five tackles, one sack, two tackles for loss and three quarterback pressures. He recorded his first sack of the season in the second quarter, dropping Derek Carr for a three-yard loss. It was his third consecutive Week 1 game with at least one sack.
- ➤ Against the Los Angeles Chargers (9/17), credited with five tackles, including a sack, and also tied for the team lead with four quarterback pressures. In the third quarter, he ended a Chargers drive with a nine-yard sack on third down. It marked the first time in his career he posted at least one sack in Week 1 and Week 2.
- > At Cleveland (9/24), led the team with four quarterback pressures and added a pair of tackles.
- > Against Cincinnati (10/1), totaled two tackles, including a half sack, and led the team with five quarterback pressures. In the second quarter, he helped end a Bengals drive by combining with Denico Autry for an eightyard sack of Joe Burrow. He recorded at least a half sack in three of the team's first four games of the season.
- > At Indianapolis (10/8), tied for the team lead with three quarterback pressures and added three tackles.
- > Against Baltimore (10/15), tallied two tackles and two quarterback pressures.
- Against Atlanta (10/29), tied for the team high with two sacks, led the team with six quarterback pressures, and added six total tackles and one forced fumble. In the first quarter, he dropped Desmond Ridder for a 10-yard sack. In the second quarter, he forced a turnover on his second career strip-sack. He stripped the ball from Ridder, and Azeez Al-Shaair recovered for the Titans, leading to a Titans touchdown on the ensuing drive. Simmons became the 11th Titans/Oilers player to reach 25 career sacks since individual sacks became an official NFL statistic in 1982.
- > At Pittsburgh (11/2), posted seven tackles, one quarterback pressure and one tackle for loss. He also entered the game on offense and served as a blocker on Derrick Henry's two-yard touchdown run in the second quarter.

TennesseeTitans.com/Media

Simmons' Career Regular Season Statistics:											
Year	GP	GS	Tackle	Sack	QBP	TFL	Int	PD	FF	FR	
2019	9	7	40	2.0	14	2	0	1	0	0	
2020	15	15	49	3.0	20	3	0	5	1	3	
2021	17	17	54	8.5	58	12	0	6	0	0	
2022	15	15	53	7.5	43	9	0	7	1	0	
2023	8	8	32	4.5	28	7	0	0	1	0	
Totals	64	62	228	25.5	163	33	0	19	3	3	

Simmons' Career Postseason Statistics:

Year	GP	GS	Tackle	Sack	QBP	TFL	Int	PD	FF	FR
2019	3	0	4	0.0	3	0	0	0	0	1
2020	1	1	3	0.0	0	1	0	0	0	0
2021	1	1	8	3.0	3	3	0	0	0	0
Totals	5	2	15	3.0	6	4	0	0	0	1

Simmons' Regular Season Single-Game Highs:

Tackles - 7 vs. Cleveland (12/6/20)

Sacks - 3 at Los Angeles Rams (11/7/21)

Forced Fumbles - 1 (Twice, last vs. N.Y. Giants, 9/11/22)

Fumble Recoveries - 1 (Three times, last vs. Detroit, 12/20/20)

Simmons' Playoff Single-Game Highs:

Tackles - 8 vs. Cincinnati (1/22/22)

Sacks - 3 vs. Cincinnati (1/22/22)

Forced Fumbles - 1 (Twice, last vs. N.Y. Giants, 9/11/22)

Fumble Recoveries - 1 at Baltimore (1/11/20)

2021-22 TACKLES, SACKS & PASSES DEFENSED

Jeffery Simmons earned his first two Pro Bowl berths in 2021 and 2022. Over those two seasons, he was one of only four NFL players with at least 100 total tackles, 15 sacks and 10 passes defensed. The rest of the group included Maxx Crosby, Cameron Heyward and T.J. Watt. Simmons and Heyward were the only interior defensive linemen in the league to accomplish the feat.

NFL players with a minimum of 100 tackles, 15 sacks and 10 passes defensed from 2021 to 2022:

	iotai		Passes	
Team	Tackles	Sacks	Defensed	
Tennessee	107	16.0	13	
Las Vegas	144	20.5	11	
Pittsburgh	163	20.5	13	
Pittsburgh	103	28.0	12	
	Tennessee Las Vegas Pittsburgh	TeamTacklesTennessee107Las Vegas144Pittsburgh163	Team Tackles Sacks Tennessee 107 16.0 Las Vegas 144 20.5 Pittsburgh 163 20.5	Team Tackles Sacks Defensed Tennessee 107 16.0 13 Las Vegas 144 20.5 11 Pittsburgh 163 20.5 13

#93 • NT TEAIR TART

6-2, 304, 4th Year, Florida International Click for complete bio

Nose tackle Teair Tart (first name pronounced "tee-AIR") is in his fourth NFL season in 2023. He joined the Titans as a rookie free agent following the 2020 NFL Draft.

Tart ascended in his first three seasons from an undrafted rookie with one start in 2020 to 16 starts in 2022. His statistics during his first three campaigns

included 55 tackles, 1.5 sacks, one interception and six passes defensed. In 2022, Tart's 16 starts at nose tackle established a career high. He also established career-best totals with 34 tackles, 1.5 sacks, 22 quarterback pressures, five tackles for loss, one interception, six passes defensed and one fumble recovery. He helped the Titans finish with the

NFL's top rushing defense (76.9 opponent rushing yards per game). In 2021, he appeared in 11 games with 10 starts. His totals included 16 tackles, three quarterback pressures and two tackles for loss, giving him career highs in each category.

In 2020, he appeared in seven games as a rookie and totaled five tackles, two quarterback pressures, one tackle for loss, one pass defensed.

The Philadelphia, Pa., native appeared in 23 games with 10 starts over two seasons at Florida International, totaling 51 tackles, 19.0 tackles for loss, six sacks, one pass defensed, five quarterback pressures and two forced fumbles.

Tart also played at Ellsworth (Iowa) Community College in 2017 and ASA (N.Y.) College in 2016.

2023 Game Notes:

- > At New Orleans (9/10), totaled five tackles, including a tackle for loss.
- > Against the Los Angeles Chargers (9/17), tallied two tackles, one tackle for loss and one quarterback pressure.
- > At Cleveland (9/24), tallied three tackles, two quarterback pressures and one tackle for loss.
- > Against Cincinnati (10/1), finished second on the team and tied a career high with four quarterback pressures.
- > At Indianapolis (10/8) and against Baltimore (10/15), he was inactive due to a toe injury.
- > Against Atlanta (10/29), returned to the lineup and posted one tackle and one quarterback pressure.
- > At Pittsburgh (11/2), posted one tackle for loss and one quarterback pressure.

Tart's Career Regular Season Statistics:

Year	GP	GS	Tackle	Sack	QBP	TFL	Int	PD	FF	FR
2020	7	1	5	0.0	2	1	0	1	0	0
2021	11	10	16	0.0	3	2	0	0	0	0
2022	16	16	34	1.5	22	5	1	6	0	1
2023	6	4	12	0.0	9	3	0	0	0	0
Totals	40	31	67	1.5	36	11	1	7	0	1

Tart's Career Postseason Statistics:

Year	GP	GS	Tackle	Sack	QBP	TFL	Int	PD	FF	FR
2020	0	0	0	0.0	0	0	0	0	0	0
2021	0	0	0	0.0	0	0	0	0	0	0
Totals	0	0	0	0.0	0	0	0	0	0	0

Tart's Regular Season Single-Game Highs:

Tackles - 6 vs. Dallas (12/29/22)

Sacks - 1 at Jacksonville (1/7/23)

Interceptions - 1 at Indianapolis (10/2/22)

Fumble Recoveries - 1 vs. Dallas (12/29/22)

MORE TITANS DEFENSIVE LINEMEN

94 - DT JALEEL JOHNSON 6-3, 316, 7th Year, lowa

> Jaleel Johnson was re-signed to the practice squad on Sept. 20, 2023 after initially spending time with the Titans during the 2023 offseason and training camp. He was promoted to the 53-man roster on Oct. 28, 2023.

Prior to 2023, he spent a total of six NFL seasons with the Minnesota Vikings (2017-20), Houston Texans (2021-22) and Atlanta Falcons (2022). In 74

career games during that time, he logged 21 starts, 125 tackles, 6.5 sacks,

- 11 tackles for loss, one forced fumble and two fumble recoveries. In 2022, he split the season between Atlanta (six games) and Houston (three games, one start). He totaled 15 tackles, one sack and one fumble recovery.
- In 2020, Johnson started all 16 games for the Vikings and totaled 44 tackles, 1.5 sacks and three tackles for loss.
- The Brooklyn, N.Y., native entered the NFL as a fourth-round selection by the Vikings in the 2017 NFL Draft from the University of Iowa, where he earned first-team All-Big 10 honors as a senior. During his Hawkeye career, he tallied 112 tackles and 13 sacks in 47 games.

90 - DL NAQUAN JONES

6-3, 313, 3rd Year, Michigan State

- > Naguan Jones was signed by the Titans as an undrafted free agent on May 14, 2021.
- ➤ In 2022, he appeared in 11 games with one start and totaled 16 tackles, a sack, three quarterback pressures and two stops for loss.
- In 2021, he appeared in 13 games as a rookie and registered five starts. He totaled 29 tackles, 2.5 sacks, four quarterback pressures, four tackles for

loss and two passes defensed. He also started the team's divisional playoff contest and totaled two tackles and a half sack.

> A native of Evanston, III., he appeared in 46 games with five starts on the defensive line over four seasons at Michigan State (2017-20) and totaled





78 tackles, 12.5 tackles for loss, three sacks, three passes defensed, one forced fumble and one fumble recovery over his career

> As a senior (2020), Jones saw action in all seven games and made four starts. He recorded 24 tackles, a career-high five stops for loss, one pass defensed and one fumble recovery.

95 - DT KYLE PEKO

6-1, 305, 5th Year, Oregon State

🗑 TennesseeTitans.com/Media

- Kyle Peko (last name pronounced "PECK-oh") rejoined the Titans as a free agent on August 14, 2023.
- ➤ Prior to rejoining the Titans in 2023, Peko appeared in 29 career NFL games with three starts, totaling two sacks, 34 tackles and one forced fumble. ➤ Most recently, he played in eight games for the

Raiders in 2022 after spending time with the Denver Broncos (2016-18, 2019-20), Buffalo Bills (2018-19), Indianapolis Colts (2019) and Titans (2021).



- ➤ In 2021, Peko appeared in eight games for the Titans, making three starts. He finished the year with 10 tackles and two sacks. He also recorded a half sack in the Titans' postseason game.
- ➤ He initially signed with Denver as an undrafted free agent in 2016.
- > In one season at Oregon State, Peko started 12 games and was named Pac-12 All-Conference Honorable Mention. In that season, he was the top tackler among defensive lineman (45), recorded 4.5 tackles for loss, and blocked two kicks.
- ➤ A native of La Habra, Calif., he is the cousin of NFL players Domata Peko (Bengals, 2006-20) and Siitupe Peko (Colts, 2001-06).

97 - DT TAYLOR STALLWORTH 6-2, 305, 5th Year, South Carolina

- > Signed to the practice squad on Oct. 9, 2023 and promoted to the 53-man roster on Oct. 14, 2023.
- > Stallworth originally entered the NFL as an undrafted free agent with the Saints in 2018.
- > In 57 career games and two starts prior to joining the Titans, Stallworth totaled 52 tackles, 4.5 sacks, seven tackles for loss and two fumble recoveries.
- In 2022, Stallworth played in six games for the

Chiefs and in one game with the Texans, totaling four tackles with each team. He spent the prior two seasons with the Colts, appearing in 16 games each year and recording three sacks in 2021.

- > He appeared in 43 games at South Carolina and started 31 games for the Gamecocks. He totaled 87 total tackles, six tackles for loss and one sack along with six passes defensed.
- > He is a native of Mobile, Ala.

2023 Game Notes:

Placed on injured reserve on Oct. 25, 2023.





No.	Name	Ht	Wt	Exp	College
2	Al-Shaair, Azeez	6-2	228	5	Florida Atlantic
50	Gibbens, Jack	6-3	242	1	Minnesota
57	Gifford, Luke	6-3	243	5	Nebraska
56	Rice, Monty	6-0	233	3	Georgia

#2 • LB AZEEZ AL-SHAAIR

6-2, 228, 5th Year/1st with Titans, Florida Atlantic Click for complete bio

Linebacker **Azeez Al-Shaair** (name pronounced "uh-ZEEZ al-SHY-er") is in his fifth NFL season and his first campaign with the Titans in 2023. He was signed as an unrestricted free agent on March 20, 2023.

Prior to joining the Titans, Al-Shaair played 56 games with 31 starts in four seasons (2019-22) with

the San Francisco 49ers. He totaled 199 tackles, two sacks, 11 tackles for loss, two interceptions, seven passes defensed, two forced fumbles and three fumble recoveries.

In 2022, he appeared in 12 games with nine starts. San Francisco boasted the league's top-ranked defense, allowing only 300.6 yards and 16.2 points per game, both of which led the NFL.

In 2021, he set career marks with 13 starts, 103 tackles, two fumble recoveries and two sacks. He matched career highs with one interception and one forced fumble.

The Tampa, Fla., native entered the NFL in 2019 as undrafted college free agent from Florida Atlantic. During college, he was a four-year starter and recorded 397 tackles, 32.5 tackles for loss, 7.5 sacks, two forced fumbles and one interception. He earned all-conference honors following his junior season.

2023 Game Notes:

- > At New Orleans (9/10), started and was credited with six tackles in his Titans debut.
- > Against the Los Angeles Chargers (9/17), tied for second place on the defense with eight tackles.
- > At Cleveland (9/24), tied for third on the defense with nine total tackles, including a sack and two tackles for loss. In the first quarter, he recorded his first sack of the season, dropping Deshaun Watson for a two-yard loss. It was his third career sack.





- > Against Cincinnati (10/1), finished second on the defense with nine tackles, including a tackle for loss. He added a team-high two passes defensed and two quarterback pressures.
- > At Indianapolis (10/8), led the defense and tied his career high with 15 tackles. The only previous time he reached the 15-tackle mark was as a member of the San Francisco 49ers at Seattle on Dec. 5, 2021. He became the first Titans defender to record 15 tackles in a game (press box tally) since Jayon Brown registered 15 total stops against the Jacksonville Jaguars on Nov. 24, 2019.
- > Against Baltimore (10/15), led the defense and tied his career high with 15 tackles for the second consecutive week. He became the first Titans defender to record 15 tackles in back-to-back games (press box tackle statistics) since at least the beginning of the 2000 season, and he became the NFL's first player in 2023 to accomplish the feat. He added a quarterback pressure against the Ravens.
- > Against Atlanta (10/29), led the defense with 11 tackles and added a fumble recovery and a quarterback pressure. He recorded a takeaway in the second quarter, pouncing on the ball after a Desmond Ridder fumble. It was his first fumble recovery of 2023 and his fourth career fumble recovery. The turnover led to a Titans touchdown on the ensuing drive.
- ➤ At Pittsburgh (11/2), led the team in tackles for the fourth consecutive week. He totaled 10 tackles and added a pass defensed.

Al-Shaair's Career Regular Season Statistics:

Year	Team	GP	GS	Tackle	Sack	QBP	TFL	Int	PD	FF	FR
2019	SF	15	4	11	0.0	0	0	0	0	0	0
2020	SF	16	5	34	0.0	1	1	1	2	1	0
2021	SF	13	13	102	2.0	5	9	1	5	1	2
2022	SF	12	9	44	0.0	3	1	0	0	0	1
2023	Ten	8	8	83	1.0	6	4	0	3	0	1
Totals		64	39	274	3.0	15	15	2	10	2	4

Al-Shaair's Career Postseason Statistics:

Year	Team	GP	GS	Tackle	Sack	QBP	TFL	Int	PD	FF	FR
2021	SF	3	1	13	0.0	2	0	0	0	0	0
2022	SF	3	3	12	0.0	0	0	0	0	0	0
Totals		6	4	25	0.0	2	0	0	0	0	0

Al-Shaair's Regular Season Single-Game Highs:

Tackles - 15 (Three times, last vs. Baltimore, 10/15/23)

Sacks - 1 (Three times, last at Cleveland, 9/24/23)

Tackle For Loss - 3 at Cincinnati (12/12/21)

Interceptions - 1 (Twice, last vs. Minnesota, 11/28/21)

Passes Defensed - 2 (Twice, last vs. Cincinnati, 10/1/23)

Forced Fumbles - 1 (Twice, last at Seattle, 12/5/21)

Fumble Recoveries - 1 (Four times, last vs. Atlanta, 10/29/23)

Al-Shaair's Playoff Single-Game Highs:

Tackles - 7 vs. Dallas (1/22/23)

MORE TITANS INSIDE LINEBACKERS

50 - LB JACK GIBBENS

6-3, 242, 2nd Year, Minnesota

- > Jack Gibbens was originally signed by the Titans as an undrafted free agent on May 13, 2022. He rejoined the team on the practice squad on Sept. 12 after being waived in the final roster cutdown.
- ➤ As a rookie in 2022, he appeared in five games with two starts. His totals included 27 tackles, one interception and one special teams tackle.
- > Prior to reaching the NFL, he appeared in 13
- games with 13 starts in one season at Minnesota (2021), totaling 92 tackles, 4.5 tackles for loss, three passes defensed and one forced fumble.
- > Transferred to Minnesota after playing four seasons at Abilene Christian (2017-20) where he saw action in 39 games and recorded 257 tackles, 22 tackles for loss, seven sacks, five interceptions, 11 passes defensed, one forced fumble, three fumble recoveries and one blocked kick.
- Gibbens is a native of Bulverde, Texas.

2023 Game Notes:

- > At New Orleans (9/10), started and ranked third on the defense with seven tackles, including a tackle for loss.
- > At Cleveland (9/24), started and posted seven tackles, two quarterback pressures and one special teams tackle.

- Against Cincinnati (10/1), led the team and tied his career high with 10 tackles. He added a pass defensed.
- > At Indianapolis (10/8), finished second on the team and matched his career high with 10 tackles.
- > Against Baltimore (10/15), registered nine tackles and a quarterback pressure.
- > Against Atlanta (10/29), totaled five tackles, including a sack. In the second quarter, he registered his first career sack, dropping Desmond Ridder for a nine-yard loss.
- At Pittsburgh (11/2), posted six tackles.

57 - LB LUKE GIFFORD

6-3, 243, 5th Year/1st with Titans, Nebraska

- > Luke Gifford was signed by the Titans as an unrestricted free agent on March 20, 2023.
- > Gifford joined the Titans after playing four years (2019-22) with the Dallas Cowboys as a standout special teams player. He totaled 40 tackles on defense and 30 special teams stops in 46 games.
- In 2022, he led the Cowboys with 12 special teams tackles and forced a fumble.
- In both 2021 and 2020, he was second on the team in special teams tackles with a combined 12 stops and a blocked punt.
- ➤ He played four seasons at Nebraska (2015-18), appearing in 29 games with 19 starts and totaling 109 tackles, seven sacks, 19 tackles for loss and three interceptions.
- ➤ As a senior captain, he tallied 62 tackles, 13 tackles for loss, 5.5 sacks, two interceptions and a forced fumble in 12 games, earning All-Big Ten honorable mention. His 5.5 sacks were the most by a Cornhusker linebacker since 2005.
- > He is a native of Lincoln, Neb.

2023 Game Notes:

> At New Orleans (9/10), saw action on special teams in his Titans debut. > At Cleveland (9/24), recorded his first career start, opening the game at outside linebacker. He led the team with two special teams tackles.

56 - LB MONTY RICE

6-0, 233, 2nd Year, Georgia

- > The Titans selected Monty Rice in the third round (92nd overall) of the 2021 NFL Draft.
- ➤ In 2022, Rice played in 13 games with six starts and ranked fourth on the team with 63 tackles. He added three quarterback pressures, four stops for loss, a pass defensed and three special teams stops.
- ➤ In 2021, he appeared in 10 games with four starts before finishing the season on injured reserve. He registered 30 tackles and one pass defensed.
- The Huntsville, Ala., native played four seasons at Georgia (2017-20) where he appeared in 47 games with 28 starts and tallied 219 tackles, 10.5 tackles for loss, two sacks, 21 quarterback pressures, five passes defensed, three forced fumbles and one fumble recovery returned for a touchdown for the Bulldogs.
- In 2020, Rice was named a finalist for the Butkus Award, which recognizes the nation's best linebacker, after amassing 49 tackles, four tackles for loss, one sack, one pass defensed, two forced fumbles and one fumble recovery returned for a score.
- As a junior in 2019, Rice was Georgia's leading tackler with 89 total stops.
- In 2018, he played in nine games and made five starts. Finished as Georgia's third-leading tackler with 59 stops. Also posted 1.5 tackles for loss, one sack, two quarterback pressures, one pass defensed and one forced fumble.

2023 Game Notes:

- > At New Orleans (9/10), recorded two stops on special teams.
- > At Pittsburgh (11/2), led the team and established a career high with three special teams tackles.







No.	Name	Ht	Wt	Ехр	College
51	Gipson, Trevis	6-4	263	4	Tulsa
49	Key, Arden	6-5	240	6	Louisiana State
58	Landry III, Harold	6-2	252	6	Boston College
42	Murphy, Caleb	6-3	254	R	Ferris State
99	Weaver, Rashad	6-4	259	3	Pittsburgh

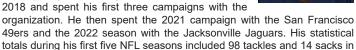
#49 • OLB ARDEN KEY

6-5, 240, 6th Year/1st with Titans, Louisiana State Click for complete bio

TennesseeTitans.com/Media

Outside linebacker **Arden Key** is in his sixth NFL season and his first campaign with the Titans in 2023. He was signed by the Titans as an unrestricted free agent on March 20, 2023.

Key originally entered the NFL as a third-round pick (87th overall) of the Oakland Raiders in 2018 and spent his first three campaigns with the



71 games (13 starts).

In 2022, Key played 17 games with three starts for the Jaguars and totaled 27 tackles, 4.5 sacks, 38 quarterback pressures, five tackles for loss and a fumble recovery. His 38 pressures ranked second for the Jaguars, and over the last five weeks of the season, he posted 25 pressures, which ranked second in the league behind Nick Bosa over that time frame. He was a key figure in helping the Jaguars win the AFC South and advance to the

divisional round of the playoffs.

In 2021, Key notched a career-best 6.5 sacks to go along with 22 tackles and 25 quarterback pressures in his lone season with the 49ers.

During a three-year career at Louisiana State University, Key totaled 21 sacks and 26.5 tackles for loss. As a sophomore, he earned all-conference honors, while setting the school record for sacks in a season (12.0).

He is a native of Atlanta, Ga.

2023 Game Notes:

- > At New Orleans (9/10), made his Titans debut and tied for the team lead with 1.5 sacks. He also led the team with a career-high 11 quarterback pressures, the most by any NFL player in Week 1 through Sunday, Sept. 10. He tied his career high in sacks, equaling his previous high of 1.5 sacks against Dallas as a member of the Jacksonville Jaguars on Dec. 18, 2022. In the second quarter, he tallied his first sack of the season, dropping Derek Carr for a six-yard loss. Later in the second quarter he shared a seven-yard sack with Denico Autry later in the second quarter. His totals also included four total tackles, which tied his career high, and one pass defensed.
- > Against the Los Angeles Chargers (9/17), tied for the team lead with four quarterback pressures.
- > At Cleveland (9/24), tallied three tackles and three quarterback pressures.
- > Against Cincinnati (10/1), sacked Joe Burrow for a 10-yard loss in the fourth quarter. He also totaled two quarterback pressures.
- > At Indianapolis (10/8), posted two tackles and two quarterback pressures.
- > Against Baltimore (10/15), led the defense with four quarterback pressures.
- > Against Atlanta (10/29), registered two tackles and four quarterback
- > At Pittsburgh (11/2), registered two tackles and one quarterback pressure.

Kev	's Car	eer Re	gular S	eason	Statistics:
-----	--------	--------	---------	-------	-------------

Year	ream	GP	GS	lackie	Sack	QBP	IFL	Int	עץ	<u>FF</u>	<u>FK</u>
2018	Oak	16	10	30	1.0	13	4	0	0	0	0
2019	Oak	7	0	4	2.0	14	2	0	0	0	0
2020	LV	14	0	15	0.0	28	2	0	2	0	0
2021	SF	17	0	22	6.5	25	5	0	1	0	0
2022	Jax	17	3	27	4.5	38	5	0	2	0	1
2023	Ten	8	3	14	2.5	31	2	0	1	0	0
NFL To	otals	79	16	112	16.5	149	20	0	6	0	1

Key's Career Postseason Statistics:

Year	Team	GP	GS 1	<u> </u>	Sack	QBP	TFL	Int	PD	FF	FR
2021	SF	3	0	2	0.0	3	0	0	0	0	0
2022	Jax	2	0	2	0.0	2	0	0	1	0	0
Plavo	ff Totals	5	0	4	0.0	5	0	0	1	0	0

Key's Regular Season Single-Game Highs:

Tackles - 4 (Four times, last at New Orleans, 9/10/23)

Sacks - 1.5 (Two times, last at New Orleans, 9/10/23)

Quarterback Pressures - 11 at New Orleans (9/10/23)

Fumble Recovery - 1 at Tennessee 12/11/22)

Passes Defensed - 1 (Six times, last at New Orleans, 9/10/23)

Key's Playoff Single-Game Highs:

Tackles - 1 (Four times, last at Kansas City, 1/21/23)
Passes Defensed - 1 vs. L.A. Chargers (1/14/23)

#58 • OLB HAROLD LANDRY III

6-2, 252, 6th Year, Boston College Click for complete bio

Outside linebacker **Harold Landry III** is in his sixth NFL season in 2023. He was selected by the Titans in the second round (41st overall) of the 2018 NFL Draft after the Titans traded up 16 spots in the second round (57 to 41) in order to take the former Boston College standout.



Landry was placed on injured reserve on Sept. 2, 2022, ending his fifth NFL season before Week 1.

From the start of his rookie campaign through 2021, Landry's 31 total sacks led the Titans. Other than **Jevon Kearse** (37), Landry produced the highest sack total by a Titans/Oilers player in his first four NFL seasons since individual sacks became an official NFL statistic in 1982.

From 2018 to 2021, Landry joined Pittsburgh's **Cameron Heyward** as the NFL's only players to be credited with at least 250 tackles (press box statistics), 30 sacks and two interceptions.

In 2021, Landry was named to his first Pro Bowl after starting all 17 games. He registered his third consecutive season to start every contest, extending his streaks to 64 consecutive games played and 52 consecutive starts. At the conclusion of 2021, his starting streak was the sixth-longest active streak in the NFL among all defensive players.

Landry's 12 sacks in 2021 led the Titans, ranked 10th in the NFL and established a career high. He became the first Titans player to record double-digit sacks in a season since **Brian Orakpo** (10.5) in 2016 and the first Titans player with 12 sacks in a season since **Jason Babin** (12.5) in 2010. Landry tied for second on the squad with 75 tackles, ranked second with a career-high 49 quarterback pressures, led the team with 14 tackles for loss, and added a forced fumble. He joined **Micah Parsons**, **Aaron Donald** and Heyward as the only NFL players in 2021 to post at least 75 tackles and 10 sacks.

Then, in the team's 2021 divisional playoff contest, he recorded 1.5 sacks. He improved his postseason career total to 4.5 sacks, becoming the organization's first player with at least four career postseason sacks since individual sacks became an official statistic in 1982.

In 2020, Landry recorded 16 starts for the second consecutive season. He led the team with 5.5 sacks, a then-career-high 32 quarterback pressures and a then-career-high 10 tackles for loss. He totaled 69 tackles and added one interception and a career-high five passes defensed. In one playoff contest, he led the team with 10 tackles and two sacks.

Landry started all 16 games in 2019 and led the Titans with nine sacks. His 28 quarterback pressures ranked second, and he added 81 tackles, four tackles for loss, one pass defensed, one forced fumble and two fumble recoveries. He also started all three postseason games and registered a sack and a team-high eight quarterback pressures.

As a rookie in 2018, he played in 15 games with three starts. His 4.5

sacks tied for third place on the team, and he also tied for second on the

TennesseeTitans.com/Media

defense with 18 quarterback pressures.

In 46 career games playing defensive end for Boston College, Landry totaled 160 tackles, 26 sacks, 47.5 tackles for loss, seven passes defensed, 10 forced fumbles, one fumble recovery and one interception. His 26 career sacks were exceeded in school history by only **Mathias Kiwanuka** (37.5 from 2002-05).

As a senior in 2017, Landry played and started eight games before a season-ending ankle injury ended his year. He finished second on the team with five sacks and totaled 38 tackles, 8.5 tackles for loss and two passes defensed.

In 2016, Landry set the school's single-season record with 16.5 sacks, which led the nation. He added seven forced fumbles, which also led the country, while his 22 tackles for loss ranked fifth nationally and ranked second all-time for the Eagles. His numerous honors included Walter Camp second-team All-America, AP second-team All-America and second-team All-ACC by the Atlantic Coast Sports Media Association and the league's head coaches.

He is a native of Spring Lake, N.C.

2023 Game Notes:

- > At New Orleans (9/10), made his first appearance in the regular season since 2021 and recorded one tackle and four quarterback pressures. He missed the entire 2022 campaign due to injury.
- ➤ Against the Los Angeles Chargers (9/17), posted three tackles, including a sack. In the final minute of the fourth quarter, he dropped Justin Herbert for an eight-yard sack on third down. It forced the Chargers to attempt a game-tying field goal to extend the game to overtime, when the Titans would win the game. Landry notched his 32nd career sack and his first sack since missing the 2022 campaign due to injury. He added three quarterback pressures against the Chargers.
- > At Cleveland (9/24), registered two tackles.
- > Against Cincinnati (10/1), posted two tackles and one quarterback pressure.
- > At Indianapolis (10/8), credited with four tackles.
- > Against Baltimore (10/15), tallied five tackles, including a sack and two tackles for loss. In the third quarter, he ended a Baltimore drive with a two-yard sack of Lamar Jackson on third down.
- ➤ Against Atlanta (10/29), tied for the team lead with two sacks and added five tackles and five quarterback pressures. In the first quarter, he helped stall a Falcons drive with a three-yard sack of Desmond Ridder on third down. In the fourth quarter, he sacked Taylor Heinicke for an eight-yard loss. He matched his career high and registered his fourth career game with two sacks. The last time he accomplished the feat was against Buffalo on Oct. 18, 2021.
- > At Pittsburgh (11/2), led the defense with two quarterback pressures and added a tackle.

Landry's Career Regular Season Statistics:

Year	GP	GS	Tackle	Sack	QBP	TFL	Int	PD	FF	FR
2018	15	3	46	4.5	18	2	0	2	1	0
2019	16	16	81	9.0	28	4	1	1	1	2
2020	16	16	69	5.5	29	10	1	5	0	0
2021	17	17	75	12.0	49	14	0	0	1	0
2022	0	0		I	njured	Reser	ve			
2023	8	5	23	4.0	16	5	0	0	0	0
Totals	72	57	294	35.0	143	35	2	8	3	2

Landry's Career Postseason Statistics:

Year	GP	GS	Tackle	Sack	QBP	TFL	Int	PD	FF	<u>FR</u>
2019	3	3	8	1.0	8	1	0	1	0	0
2020	1	1	10	2.0	4	1	0	0	0	0
2021	1	1	6	1.5	5	1	0	0	0	0
Totals	5	5	24	4.5	17	3	0	1	0	0

Landry's Regular Season Single-Game Highs:

Tackles - 8 (Three times, last vs. Buffalo, 10/18/21)

Sacks - 2 (Four times, last vs. Atlanta, 10/29/23)

Quarterback Pressures - 9 at N.Y. Giants (12/16/18)

Interceptions - 1 (Twice, last vs. Jacksonville, 9/20/20)

Forced Fumbles - 1 (Three times, last at Indianapolis, 10/31/21)

Fumble Recovery - 1 (Twice, last vs. Tampa Bay, 10/27/19)

Landry's Playoff Single-Game Highs:

Tackles - 10 vs. Baltimore (1/10/21)

Sacks - 2 vs. Baltimore (1/10/21)

Quarterback Pressures - 5 vs. Cincinnati (1/22/22)

FRANCHISE SACK LEADERS

In his sixth NFL season, **Harold Landry III** ranks in the top 12 in franchise history in career sacks. In the franchise's "Titans era" (1999–present), his sack total ranks behind only **Jevon Kearse** (52), **Jurrell Casey** (51), **Derrick Morgan** (44.5) and **Kyle Vanden Bosch** (38.5).

Franchise career sack leaders*:

Play	ver er	Seasons	Sacks
1.	Elvin Bethea	1968–1983	105.0
2.	Ray Childress	1985–1995	75.5
3.	Jesse Baker	1979–1987	66.0
4.	William Fuller	1986–1993	59.0
5.	Sean Jones	1988–1993	57.5
6.	Jevon Kearse	1999–2003, 2008–2009	52.0
7.	Jurrell Casey	2011–2019	51.0
8.	Robert Brazile	1975–1984	48.0
9.	Ted Washington	1973–1982	45.0
10.	Derrick Morgan	2010–2018	44.5
11.	Kyle Vanden Bosch	2005–2009	38.5
12.	Harold Landry III	2018–2023	35.0
13.	Curley Culp	1974–1980	31.0

^{*} Individual sacks did not become an official NFL statistic until 1982.

2021 NFL SACK LEADERS

With a career-high 12 sacks in 2021, Titans outside linebacker **Harold Landry III** ranked fifth in the AFC and 10th in the NFL.

In the franchise's "Titans era" (1999–present), his 12 sacks tied for the fourth-highest single-season total and were the most since **Jason Babin** produced 12.5 sacks in 2010.

Most sacks in 2021:

Play	/er	Team	Sacks	
1.	T.J. Watt	Pittsburgh Steelers	22.5	
2.	Robert Quinn	Chicago Bears	18.5	
3.	Myles Garrett	Cleveland Browns	16.0	
4.	Nick Bosa	San Francisco 49ers	15.5	
5.	Trey Hendrickson	Cincinnati Bengals	14.0	
6.	Micah Parsons	Dallas Cowboys	13.0	
7.	Cameron Jordan	New Orleans Saints	12.5	
	Matt Judon	New England Patriots	12.5	
	Aaron Donald	Los Angeles Rams	12.5	
10.	Harold Landry III	Tennessee Titans	12.0	
5. 6. 7.	Trey Hendrickson Micah Parsons Cameron Jordan Matt Judon Aaron Donald	Cincinnati Bengals Dallas Cowboys New Orleans Saints New England Patriots Los Angeles Rams	14.0 13.0 12.5 12.5 12.5	





SACKS IN FIRST FOUR SEASONS

From the start of his rookie season in 2018 through 2021, **Harold Landry Ill's** 31 total sacks led the Titans. Other than **Jevon Kearse** (37.0 sacks from 1999 through 2001), Landry produced the highest sack total by a Titans/Oilers player in his first four NFL seasons since individual sacks became an official NFL statistic in 1982.

Most sacks for the Titans/Oilers in a player's first three NFL seasons, 1982–2020:

<u>Pla</u>	yer	Seasons	Sacks
1.	Jevon Kearse	1999-2002	37.0
2.	Harold Landry III	2018-2021	31.0
3.	Ray Childress	1985-1988	23.0
4.	Kenny Holmes	1997-2000	22.5
5.	Jurrell Casey	2011-2014	21.0
6.	Travis LaBoy	2004-2007	19.5
7.	Derrick Morgan	2010-2013	16.5
8.	Gary Walker	1995-1998	16.0
9.	(two tied)		15.5

CONSECUTIVE GAMES WITH A HALF SACK

When **Harold Landry III** registered a sack against the New Orleans Saints on Nov. 14, he joined **Jevon Kearse** as the only Titans/Oilers players since individual sacks became an official NFL statistic in 1982 to produce at least a half sack in eight consecutive games. Kearse had a half sack or more in each of the final 10 games of his 1999 NFL Defensive Rookie of the Year campaign and in the first two games of his second season.

In 2019, Landry recorded five consecutive games with at least a half sack

Most consecutive games with at least a half sack for the Titans/Oilers (1982–present):

			Consecutive
Pla	yer	Dates	Games
1.	Jevon Kearse	Oct. 31, 1999-Sept. 10, 2000	12
2.	Harold Landry III	Sept. 26, 2021-Nov. 14, 2021	8
3.	Sean Jones	Nov. 4, 1990-Dec. 23, 1990	7
	Kevin Carter	Dec. 16, 2002-Sept. 28, 2003	7
5.	Jevon Kearse	Sept. 28, 2003-Nov. 9, 2003	6
	William Fuller	Sept. 8, 1991-Oct. 20, 1991	6
7.	Harold Landry III	Oct. 27, 2019-Dec. 1, 2019	5
	Brian Orakpo	Sept. 18, 2016-Oct. 16, 2016	5
	Sean Jones	Nov. 1, 1992-Nov. 26, 1992	5
	Lee Williams	Sept. 13, 1992-Oct. 18, 1992	5

#99 • OLB RASHAD WEAVER

6-4, 259, 3rd Year, Pittsburgh Click for complete bio

Outside linebacker **Rashad Weaver** is in his third NFL season in 2023. He was selected by the Titans in the fourth round (135th overall) of the 2021 NFL Draft.

In 2022, he appeared in 16 games with four starts. His 5.5 sacks ranked fourth on the team, while his 39 quarterback pressures ranked third. His

totals also included 27 tackles, seven tackles for loss, six passes defensed, two forced fumbles and one fumble recovery.

As a rookie in 2021, Weaver totaled two tackles in two games before being placed on injured reserve on Sept. 28.

In four seasons at the University of Pittsburgh (2017-20), Weaver appeared in 35 games with 28 starts. He tallied 110 tackles, 34.5 tackles for loss, 17.0 sacks, nine passes defensed, 28 quarterback pressures, five forced fumbles and four fumble recoveries.

As a senior in 2020, he started nine games and totaled 35 tackles, 14.5 tackles for loss, 7.5 sacks, 12 quarterback pressures, two passes defensed, three forced fumbles and one fumble recovery. Weaver was also Awarded first team All-ACC honors and was a semifinalist for the Bednarik

He is a native of Fort Lauderdale, Fla.

2023 Game Notes:

Against Cincinnati (10/1), recorded a tackle for loss.

Weaver's Career Regular Season Statistics:

Year	GP	GS	Tackle	Sack	QBP	TFL	Int	PD	FF	FR
2021	2	0	2	0.0	0	0	0	0	0	0
2022	16	4	27	5.5	39	7	0	6	2	1
2023	7	0	5	0.0	1	1	0	0	0	0
Totals	25	4	34	5.5	40	8	0	6	2	1

Weaver's Regular Season Single-Game Highs:

Tackles - 4 vs. N.Y. Giants (9/11/22)

Sacks - 2 vs. N.Y. Giants (9/11/22)

Tackles for Loss - 2 vs. N.Y. Giants (9/11/22)

Forced Fumbles - 1 (Twice, last vs. Denver 11/13/22) Fumble Recoveries - 1 at Jacksonville (1/7/23)

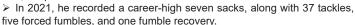
Passes Defensed - 2 vs. Jacksonville (12/11/22)

MORE TITANS OUTSIDE LINEBACKERS

51 - OLB TREVIS GIPSON

6-4, 263, 4th Year/1st with Titans, Tulsa

- > Trevis Gipson was signed by the Titans as a free agent on Aug. 31, 2023.
- ➤ Prior to joining the Titans, he played in 40 games with 19 starts in three seasons with the Chicago Bears (2020-22), totaling 72 tackles, 11 tackles for loss, five passes defensed and 10 sacks.
- ➤ In 2022, he played in 17 games with 10 starts for the Bears. He totaled 31 tackles, four tackles for loss, 11 quarterback hits and three sacks.



- > Gipson was selected by Chicago in the fifth round (155th overall) of the 2020 NFL Draft after four collegiate seasons at Tulsa.
- > At Tulsa, Gipson finished with 114 tackles, 25.5 tackles for loss, eight forced fumbles and 13 sacks in 49 games and 24 starts. He was a four-year letterwinner and two-year starter for the Golden Hurricane.
- > He is a native of Cedar Hill, Texas.

2023 Game Notes:

- > At New Orleans (9/10), played in his first game as a member of the Titans.
- > Against Cincinnati (10/1), notched his fourth career strip-sack, forcing a turnover against Joe Burrow in the third quarter. Kevin Byard recovered the fumble for the Titans. It was Gipson's 11th career sack and his first in a Titans uniform.
- > At Pittsburgh (11/2), totaled four tackles and one quarterback pressure.

42 - OLB CALEB MURPHY

6-3, 254, Rookie, Ferris State

- ➤ Caleb Murphy was signed by the Titans as a rookie free agent on May 12, 2023.
- > Murphy played in 29 games over three seasons at Ferris State (2020-22), where he totaled 156 tackles, 40 sacks, 60.5 tackles for loss and eight forced fumbles.
- > As a senior in 2022, he started in 15 games at Ferris State and accumulated 93 tackles, 25.5

sacks, 39 tackles for loss and three forced fumbles. His 25.5 sacks set an NCAA single-season record. He also tied the NCAA record with 39 tackles for loss. His efforts helped Ferris State repeat as DII national champions.

- > Murphy became the first DII player ever to win the Ted Hendricks Award, given to the nation's top defensive end. He also was named GLIAC Player of the Year; won the Gene Upshaw Award, given to the best DII lineman; and won the Cliff Harris award as the nation's small college defensive player of the year.
- ➤ As a junior in 2021, he recorded 63 tackles, 14.5 sacks, 21.5 tackles for loss, five forced fumbles and one interception en route to being named the GLIAC Defensive Lineman of the Year and helping his team to the DII title.
- ➤ In 2019, he transferred to Ferris State from Grand Valley State, where he played in eight games and recorded 13 tackles and one sack.
- He is a native of Dowagiac, Mich.

2023 Game Notes:

> Against Cincinnati (10/1), made his NFL debut.





TITANS CORNERBACKS

No.	Name	Ht	Wt	Exp	College
23	Avery, Tre	5-11	181	2	Rutgers
3	Farley, Caleb *	6-2	197	3	Virginia Tech
26	Fulton, Kristian	5-11	197	4	Louisiana State
33	Garror, Eric	5-8	174	R	Louisiana-Lafayette
40	Kendall, Anthony	5-10	177	R	Baldwin Wallace
21	McCreary, Roger	5-11	190	2	Auburn
0	Murphy-Bunting, Sean	6-0	195	5	Central Michigan

^{*} Reserve/PUP

#26 • CB KRISTIAN FULTON

5-11, 197, 4th Year, Louisiana State Click for complete bio

Cornerback Kristian Fulton is in his fourth NFL season in 2023. He was selected by the Titans in the second round (61st overall) of the 2020 NFL Draft.

In 2022, Fulton appeared and started in 11 games and established a career high with 48 tackles. He added one interception, five passes defensed, three tackles for loss, one forced fumble and one



fumble recovery. His five passes defensed gave him 20 for his career, which ranked second on the team from 2020 to 2022 behind only Kevin Byard (26).

In 2021, Fulton became a mainstay in the Titans lineup, starting all 13 games in which he played. He contributed two interceptions and tied for 11th in the NFL with a team-high 14 passes defensed. Among all players in their first two NFL seasons, his 14 passes defensed in 2021 tied for the league's fourth-highest total. He also contributed 40 tackles during the regular season and added six stops in the team's divisional playoff contest.

In 2020, Fulton appeared in six games with two starts as a rookie. He totaled 16 tackles, one interception, one pass defensed, one sack, one quarterback pressure and one tackle for loss. He also played in one postseason contest.

Prior to entering the NFL, the New Orleans, La., native was a twoyear starter at Louisiana State. He appeared in 28 games with 25 starts



and finished his career with 65 tackles, 25 passes defensed and two interceptions.

As a senior in 2019, he started all 15 games and posted 38 tackles, one tackle for loss, 15 passes defensed and one interception. He was recognized with second-team All-SEC honors from the Associated Press. In his final collegiate game, Fulton helped LSU secure a National Championship victory over Clemson with a career-high six tackles and one pass defensed.

2023 Game Notes:

- At New Orleans (9/10), registered two tackles.
- > Against the Los Angeles Chargers (9/17), he was inactive due to
- > At Cleveland (9/24), established a career high and tied for third on the defense with nine total tackles, including a tackle for loss.
- > Against Cincinnati (10/1), contributed two tackles and one pass defensed.
- > At Indianapolis (10/8), tallied seven tackles and one pass defensed.
- Against Baltimore (10/15), posted four tackles and one pass defensed.
- Against Atlanta (10/29), finished second on the defense with eight tackles and added a pass defensed.
- > At Pittsburgh (11/2), totaled five tackles, one tackle for loss and one pass defensed. It was his second career game with at least five tackles, one tackle for loss and one pass defensed (Sept. 25, 2022 vs. Las Vegas).

Fulton's Career Regular Season Statistics:

Year	GP	GS	Tackle	Sack	QBP	TFL	Int	PD	FF	FR
2020	6	2	16	1.0	1	1	1	1	0	0
2021	13	13	40	0.0	0	0	2	14	0	0
2022	11	11	48	0.0	0	3	1	5	1	1
2023	7	7	37	0.0	0	2	0	5	0	0
Totals	37	33	141	1.0	1	6	4	25	1	1

Fulton's Career Postseason Statistics:

Year	GP	GS	Tackle	Sack	QBP	TFL	Int	PD	FF	FR
2020	1	0	0	0.0	0	0	0	0	0	0
2021	1	1	6	0.0	0	0	0	0	0	0
Totals	2	1	6	0.0	0					

Fulton's Regular Season Single-Game Highs:

Tackles - 9 at Cleveland (9/24/23)

Sacks - 1 at Minnesota (9/27/20)

Interceptions - 1 (Four times, last at Houston, 10/30/22)

Fumble Recoveries - 1 at Indianapolis (10/2/22)

Fulton's Playoff Single-Game Highs:

Tackles - 6 vs. Cincinnati (1/22/22)

MOST PASSES DEFENSED IN 2021

In his second NFL season, cornerback Kristian Fulton tied for 11th place in the NFL and led the Titans defense with 14 passes defensed. Among all players in their first two NFL seasons in 2021, he tied for the fourth-highest total behind only Trevon Diggs (21), A.J. Terrell (16) and Bryce Hall (16).

Most passes defensed in 2021:

Play	yer	Team	Passes Defensed
1.	J.C. Jackson	New England Patriots	23
2.	Trevon Diggs *	Dallas Cowboys	21
3.	Marshon Lattimore	New Orleans Saints	19
4.	James Bradberry	New York Giants	17
	Anthony Brown	Dallas Cowboys	17
6.	Jalen Ramsey	Los Angeles Rams	16
	Kendall Fuller	Washington Football To	eam 16
	A.J. Terrell *	Atlanta Falcons	16
	Bryce Hall *	New York Jets	16
	Xavien Howard	Miami Dolphins	16
11.	Kristian Fulton *	Tennessee Titans	14
	Chidobe Awuzie	Cincinnati Bengals	14
	Pat Surtain II *	Denver Broncos	14
	Eric Stokes *	Green Bay Packers	14

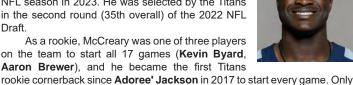
^{*} Rookie, first-year or second-year player in 2021

#21 • CB ROGER McCREARY

5-11, 190, 2nd Year, Auburn Click for complete bio

Cornerback Roger McCreary is in his second NFL season in 2023. He was selected by the Titans in the second round (35th overall) of the 2022 NFL

As a rookie, McCreary was one of three players on the team to start all 17 games (Kevin Byard, Aaron Brewer), and he became the first Titans



two other rookie cornerbacks in the NFL—Seattle's Tariq Woolen and the New York Jets' Sauce Gardner—started all 17 games in 2022. McCreary finished third on the Titans defense with 85 tackles, ranked second on the defense with eight passes defensed, and added one interception, two tackles for loss and one quarterback pressure.

During four seasons at Auburn (2018-21), McCreary appeared in 43 games with 23 starts and posted 135 tackles, five interceptions, 35 passes defensed, 10 stops for loss, a forced fumble and two fumble recoveries.

As a senior in 2021, McCreary started 12 games at cornerback for the Tigers and collected a career-best 49 tackles, an interception, a sack, two stops for loss and a team-best 16 passes defensed. He was a first-team All-America selection by The Athletic, Associated Press, ESPN and Reese's

As a junior in 2020, he established career highs with three interceptions and seven tackles for loss.

McCreary is a native of Mobile, Ala.

2023 Game Notes:

- > Against the Los Angeles Chargers (9/17), posted six tackles, including a tackle for loss.
- > At Cleveland (9/24), finished second on the defense with 10 tackles, including a sack. He notched his first career sack by dropping Deshaun Watson for an eight-yard loss in the third quarter. He also totaled two quarterback pressures.
- ➤ Against Cincinnati (10/1), credited with six tackles, including a tackle
- > At Indianapolis (10/8), totaled eight tackles with a sack and a forced fumble. In the second quarter, he was credited with a 17-yard sack and his first career forced fumble against Anthony Richardson.
- ➤ Against Baltimore (10/15), registered one tackle and one quarterback
- Against Atlanta (10/29) and at Pittsburgh (11/2), he was inactive with a hamstring injury.

McCreary's Career Regular Season Statistics:

Year	GP	GS	Tackle	Sack	QBP	TFL	Int	PD	FF	FR
2022	17	17	85	0.0	1	2	1	8	0	0
2023	6	3	31	2.0	4	3	0	0	1	0
Totals	23	20	115	2.0	5	5	1	8	1	0

McCreary's Regular Season Single-Game Highs:

Tackles - 11 at Buffalo (9/19/22)

Sacks - 1 (Twice, last at Indianapolis, 10/8/23)

Interceptions - 1 at Kansas City (11/6/22)

Passes Defensed - 2 at L.A. Chargers (12/18/22)



#0 • CB SEAN MURPHY-BUNTING

6-0, 195, 5th Year/1st with Titans, Central Michigan Click for complete bio

Cornerback Sean Murphy-Bunting is in his fifth NFL season and his first campaign with the Titans in 2023. He was signed by the Titans as an unrestricted free agent on March 21, 2023.

Murphy-Bunting joined the Titans spending his first four NFL seasons (2019-22) with the Tampa Bay Buccaneers, who selected him in the



second round (39th overall) of the 2019 NFL Draft. During his four years in Tampa Bay, he played 53 games, including 36 starts, and totaled 188 tackles, six interceptions, 21 passes defensed, one sack and one fumble recovery.

In 2022, he accounted for 31 tackles, two interceptions and seven passes defensed for a unit that ranked ninth in yards allowed, ninth in pass yards allowed and sixth in third-down defense.

He also appeared in six playoff games with the Buccaneers, including a win in Super Bowl LV. During the Buccaneers' championship run, he tallied three postseason interceptions—one in each of his first three playoff

The Macomb, Mich., native played three seasons at Central Michigan University. Over his collegiate career, he tallied 104 tackles, seven interceptions, 15 passes defensed, four forced fumbles and a fumble recovery. During his junior season (2018), he earned all-conference honors and was named the Chippewas' Defensive Player of the Year.

2023 Game Notes:

- > At New Orleans (9/10), posted six tackles and a forced fumble in his Titans debut. He was credited with a forced fumble on a carry by Jamaal Williams in the fourth quarter, but Williams recovered the ball.
- > Against the Los Angeles Chargers (9/17), led the team and set a new career high with three passes defensed. He added five tackles.
- > At Cleveland (9/24), totaled six tackles, one forced fumble and one fumble recovery. In the first quarter, he forced wide receiver Elijah Moore to fumble and then recovered the ball to give the Titans possession at Cleveland's 17-yard line. The takeaway resulted in a field goal. He tallied his sixth career forced fumble (second of 2023) and his second career fumble recovery (first of 2023).
- > Against Cincinnati (10/1), credited with five tackles.
- > At Indianapolis (10/8), posted four tackles and added a quarterback pressure.
- Against Baltimore (10/15), intercepted a Lamar Jackson pass in the third quarter. It was his seventh career interception and his first as a member of the Titans. His interception and 10-yard return gave the Titans possession at Baltimore's 25-yard line, leading to a touchdown. He added three tackles.
- Against Atlanta (10/29), registered two tackles.
- > At Pittsburgh (11/2), contributed one tackle before exiting the game in the first quarter with a thumb injury.

Murphy-Bunting's Career Regular Season Statistics:

Year	Team	GP	GS	Tackle	Sack	QBP	TFL	Int	PD	FF	FR
2019	TB	16	10	43	1.0	1	1	3	8	1	0
2020	TB	16	13	66	0.0	5	3	1	3	1	1
2021	TB	9	8	42	0.0	0	1	0	3	1	0
2022	TB	12	5	27	0.0	1	1	2	7	1	0
2023	Ten	8	8	32	0.0	1	0	1	4	2	1
NFI T	ntale	61	44	210	1.0	R	6	7	25	6	2

Murphy-Bunting's Career Postseason Statistics:

Year	Team	GP	GS	Tackle	Sack	QBP	TFL	Int	PD	FF	FR
2020	TB	4	4	19	0.0	0	1	3	5	0	0
2021	TB	1	0	4	0.0	0	0	0	0	0	1
2022	TB	1	1	6	0.0	0	0	0	0	0	0
Playof	f Totals	6	5	29	0.0	0	1	3	5	0	1

Murphy-Bunting's Regular Season Single-Game Highs:

Tackles - 10 vs. L.A. Rams (11/23/20)

Interceptions - 1 (Seven times, last vs. Baltimore, 10/15/23)

Passes Defensed - 3 vs. L.A. Chargers (9/17/23)

Quarterback Pressures - 2 at Las Vegas (10/25/20)

Forced Fumble - 1 (Five times, last at Cleveland, 9/24/23) Fumble Recovery - 1 (Twice, last at Cleveland, 9/24/23)

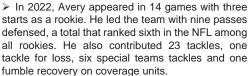


Murphy-Bunting's Playoff Single-Game Highs: Tackles - 6 (Three times, last vs. Dallas, 1/16/23) Interceptions - 1 (Three times, last at Green Bay, 1/24/21) Passes Defensed - 2 at New Orleans (1/17/21)

MORE TITANS CORNERBACKS

23 - CB TRE AVERY 5-11, 181, 2nd Year, Rutgers

> Tre Avery was signed by the Titans as a rookie free agent on May 13, 2022.





- ➤ In four seasons at Rutgers (2018-21), Avery appeared in 35 games with 22 starts. He totaled 92 career tackles, 4.5 tackles for loss, one sack, four interceptions, 17 passes defensed and one forced fumble. He added eight kick returns for 169 yards.
- > As a senior in 2021, he appeared in 12 games with nine starts and tallied a career-high-tying 37 tackles to go along with 1.5 tackles for loss, one interception and six passes defensed.
- ➤ As a junior in 2020, he started all nine games and recorded career-bests with 37 tackles, two tackles for loss and a team-high-tying eight passes defensed. He also had an interception and was named third-team All-Big Ten by the league's coaches and media.
- > Transferred to Rutgers in 2017 from Toledo, where he did not appear in a game.
- > He is a native of Baltimore, Md.

2023 Game Notes:

> Against the Los Angeles Chargers (9/17), tied for second place on the team with a career-high eight tackles, including a tackle for loss. He added a pass defensed.

3 - CB CALEB FARLEY 6-2, 197, 3rd Year, Virginia Tech

- > Caleb Farley was selected by the Titans in the first round (22nd overall) of the 2021 NFL Draft.
- > In 2022, Farley appeared in nine games with one start before landing on injured reserve to conclude the campaign. He totaled 10 tackles.
- > Farley appeared in three games with one start during his rookie season. He finished with four tackles and one pass defensed before his season
- came to a premature end due to a knee injury. He spent the remainder of the season on injured reserve.
- > Farley played two seasons at Virginia Tech, appearing in 24 games with 23 starts. His career totals included six interceptions, 25 passes defensed, 56 tackles, one sack, two quarterback hits and seven kickoff returns for 152

yards (21.7 avg.).

- ➤ In 2019, he started all 11 games in which he appeared for the Hokies and was named first team All-ACC after leading the conference with 16 passes defensed. His four interceptions tied for second place in the conference. He also totaled 20 tackles and a quarterback hit.
- ➤ Farley redshirted as a wide receiver in 2017 and then began playing cornerback for the first time in his redshirt freshman campaign in 2018. He continued playing for the Hokies in 2019 and then opted out of the 2020 campaign due to COVID-19 concerns.
- He is a native of Maiden, N.C.

2023 Game Notes:

➤ He was placed on reserve/physically unable to perform on Aug. 29, 2023.

33 - DB ERIC GARROR 5-8, 174, Rookie, Louisiana-Lafayette

- > Eric Garror (last name pronounced "GAIR-er") was signed by the Titans as a rookie free agent on May 15, 2023 after a rookie camp tryout.
- ➤ In four seasons at Louisiana-Lafayette (2018-22), he appeared in 62 games and recorded 129 tackles, three tackles for loss, 35 passes defensed, one sack and nine interceptions. He also returned 93 punts for 778 yards and three touchdowns.



- ➤ As a senior in 2021, he appeared in 14 games and tallied 23 tackles, two interceptions and nine passes defensed. He also returned 24 punts for 139 yards and three kickoffs for 38 yards. He earned second-team All-Sun Belt Conference honors.
- > He is a native of Mobile, Ala.

2023 Game Notes:

- Against the Los Angeles Chargers (9/17), made his NFL debut.
- > Against Atlanta (10/29), registered his first career start in the nickel defensive package and registered four tackles. He also served as the team's punt returner, totaling 32 yards on five returns for a 6.4-yard average. In the first quarter, he gained 15 yards on his first career punt return.

40 - CB ANTHONY KENDALL 5-10, 177, Rookie, Baldwin Wallace

- > Anthony Kendall was signed by the Titans as a rookie free agent on May 12, 2023.
- ➤ In five seasons at Baldwin Wallace University (2018-22), he appeared in 31 games and recorded 127 tackles, 20 pass breakups, six interceptions, one forced fumble and one sack.
- > As a graduate in 2022, Kendall started in 10 games and led the Yellow Jackets and the OAC
- with a career-high 12 pass breakups. He also had a career-high three interceptions, recorded a career-high 56 tackles and added four tackles for loss, his first career forced fumble and first career sack. He was named the 2022 Lee J. Tressel Ohio Athletic Conference Defensive Back of the Year. He also was selected as an American Football Coaches Association, Associated Press and D3football.com second-team All-American and an All-OAC first-team selection.
- > As a senior in 2021, he appeared in seven games and recorded 11 tackles, two tackles for loss and one pass breakup.
- > He is a native of Port Richey, Fla.

2023 Game Notes:

> At New Orleans (9/10), led the team with three total special teams tackles in his NFL debut.







TITANS SAFETIES

No.	Name	Ht	Wt	Ехр	College
44	Brown, Mike (IR)	6-1	215	1	Miami (Ohio)
38	Edmunds, Terrell	6-1	217	6	Virginia Tech
37	Hooker, Amani	5-11	210	5	lowa
39	Jackson, Matthew	6-1	209	R	Eastern Kentucky
24	Molden, Elijah	5-10	192	3	Washington
35	Wallace, K'Von	5-11	205	4	Clemson

#37 • S AMANI HOOKER

5-11, 210, 5th Year, Iowa Click for complete bio

Safety **Amani Hooker** is in his fifth NFL season in 2023. He was selected by the Titans in the fourth round (116th overall) of the 2019 NFL Draft.

In 2022, Hooker was limited to nine games due to injuries. He contributed 46 tackles, one interception, three passes defensed, one forced fumble, one fumble recovery, four quarterback pressures and one tackle for loss.



Hooker appeared in 12 games in 2021 with a career-high 12 starts. He totaled a career-best 62 tackles, one tackle for loss, one interception, four passes defensed and one forced fumble. He added seven tackles and an interception in the team's divisional playoff contest.

In 2020, Hooker played 16 games with three starts. He tied **Malcolm Butler** for the team lead with four interceptions and ranked fourth on the team with seven special teams tackles. Additionally, he totaled one tackle for loss and eight passes defensed.

As a rookie in 2019, Hooker played as a reserve safety in all 16 games and collected 13 tackles while ranking third on the team with eight special teams tackles.

During a three-year career at lowa, Hooker played in 36 games with 19 starts and totaled 125 tackles, six interceptions, a sack, 3.5 tackles for loss and nine passes defensed. He declared for the NFL Draft following his junior campaign.

Hooker is a native of Minneapolis, Minn.

2023 Game Notes:

➤ At New Orleans (9/10), recorded two takeaways: a fumble recovery on kickoff coverage and an interception. His game totals also included four tackles, one tackle for loss and a team-high two passes defensed. He forced and recovered a fumble on the opening kickoff of the game, stripping the ball from Rashid Shaheed to set up a field goal on the ensuing possession. It was Hooker's first career special teams forced fumble and special teams fumble recovery. It was the team's first time having a special teams forced fumble and recovery by the same player since Daren Bates



did so on kickoff coverage against the Jacksonville Jaguars on Nov. 24, 2019. Hooker notched his seventh career interception when he picked off a pass by Derek Carr to end a Saints drive late in the first half. He returned the ball 10 yards.

- > Against the Los Angeles Chargers (9/17), he was inactive due to injury.
- At Cleveland (9/24), led the team with 11 total tackles.
- > Against Cincinnati (10/1), posted five tackles, one tackle for loss and one pass defensed.
- > At Indianapolis (10/8), registered four tackles.
- > Against Baltimore (10/15), totaled seven tackles, one tackle for loss and one special teams tackle.
- > Against Atlanta (10/29), tied for third on the team with seven tackles and added a pass defensed. He also converted a fake punt for a first down with a two-yard rushing attempt on fourth-and-one in the first quarter.
- > At Pittsburgh (11/2), tied for second on the team with seven tackles.

Hooker's Career Regular Season Statistics:

Year	GP	GS	Tackle	Sack	QBP	TFL	Int	PD	FF	FR
2019	16	0	13	0.0	0	0	0	0	0	0
2020	16	3	44	0.0	0	1	4	8	0	0
2021	12	12	62	0.0	0	1	1	4	1	0
2022	9	9	46	0.0	4	1	1	3	1	1
2023	7	7	45	0.0	1	3	1	4	0	0
Totals	60	31	210	0.0	5	6	7	19	2	1

Hooker's Career Postseason Statistics:

Year	GP	GS	Tackle	Sack	QBP	TFL	Int	PD	FF	FR
2019	3	0	3	0.0	0	0	0	0	0	0
2020	1	0	0	0.0	0	0	0	0	0	0
2021	1	1	7	0.0	0	0	1	2	0	0
Totals	5	1	10	0.0	0	0	1	2	0	0

Hooker's Regular Season Single-Game Highs:

Tackles - 12 at L.A. Rams (11/7/21)

Interceptions - 1 (Seven times, last at New Orleans, 9/10/23) Passes Defensed - 2 (Twice, last at Baltimore, 11/22/20)

Hooker's Playoff Single-Game Highs:

Tackles - 7 vs. Cincinnati (1/22/22)

Interceptions - 1 vs. Cincinnati (1/22/22)

Passes Defensed - 2 vs. Cincinnati (1/22/22)

#24 • DB ELIJAH MOLDEN

5-10, 192, 3rd Year, Washington Click for complete bio

Defensive back **Elijah Molden** is in his third NFL season in 2023. He was selected by the Titans in the third round (100th overall) of the 2021 NFL Draft.

Draft.

In 2022, Molden was limited by injuries to two games and one start. He totaled five tackles, one quarterback pressure and one tackle for loss before

his second stint on injured reserve ended his season.



As a rookie in 2021, Molden appeared in 16 games with seven starts. He ranked fifth on the team and first among Titans rookies with 60 tackles and registered one interception for a touchdown. He was one of six rookie defensive backs with at least 60 tackles and one interception. Additionally, he contributed six quarterback pressures, three tackles for loss, four passes defensed, one forced fumble, one fumble recovery and two stops on special teams. In the team's divisional playoff contest, he started and registered two tackles.

Prior to arriving in Tennessee, Molden totaled 153 tackles, five interceptions, 25 passes defensed, four forced fumbles and two fumble recoveries in 44 games at the University of Washington. He earned first team All-Pac-12 honors on defense as a junior and senior and was named second team All-Pac-12 as an all-purpose/special teams player as a sophomore.

In 2020, Washington's football season was limited to four games due to the COVID-19 pandemic. Molden started all four contests and finished third on the squad with 26 tackles to go with one interception and two passes defensed.

In 2019, Molden set career highs with a team-high 79 tackles, four interceptions and three forced fumbles with the Huskies.

He is a native of West Linn, Oregon.

2023 Game Notes:

- > At New Orleans (9/10), tied for the team lead with eight tackles and added a pass defensed in his first regular-season action since Nov. 27, 2022. His eight tackles tied his career high.
- > Against the Los Angeles Chargers (9/17), posted four tackles and added a stop on special teams.
- > At Cleveland (9/24), tallied four tackles, including a tackle for loss.
- Against Cincinnati (10/1), he was inactive with a hamstring injury.
- > At Indianapolis (10/8), notched three tackles and added a quarterback
- Against Baltimore (10/15), he was inactive with a hamstring injury.
- > Against Atlanta (10/29), started at safety and tied for third on the defense with seven tackles.
- > At Pittsburgh (11/2), registered five tackles.

Molden's Career Regular Season Statistics:

Year	GP	GS	Tackle	Sack	QBP	TFL	Int	PD	FF	FR
2021	16	7	60	0.0	6	3	1	4	1	1
2022	2	1	5	0.0	1	1	0	0	0	0
2023	6	3	31	0.0	1	1	0	1	0	0
Totals	24	11	96	0.0	8	5	1	5	1	1

Molden's Career Postseason Statistics:

Year	GP	GS	Tackle	Sack	QBP	TFL	Int	PD	FF	FR
2021	1	1	2	0.0	0	0	0	0	0	0
Totals	1	1	2	0.0	0	0	0	0	0	0

Molden's Regular Season Single-Game Highs:

Tackles - 8 (Four times, last at New Orleans, 9/10/23)

Interceptions - 1 at Indianapolis (10/31/21)

Passes Defensed - 2 at Indianapolis (10/31/21)

Forced Fumbles - 1 at Jacksonville (10/10/21)

Fumble Recoveries - 1 vs. Miami (1/2/22)

Molden's Playoff Single-Game Highs:

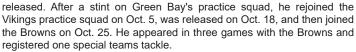
Tackles - 2 vs. Cincinnati (1/22/22)

MORE TITANS SAFETIES

44 - S MIKE BROWN

6-1, 215, 1st Year, Miami (Ohio)

- > Mike Brown was signed by the Titans off the practice squad of the Cleveland Browns on Jan. 2,
- With the Titans in 2022, he was inactive for the only game he was on the 53-man roster.
- > Brown originally signed with the Minnesota Vikings as a rookie free agent on May 1, 2022. He spent training camp with the Vikings before being



- > During his career at the Miami University (Ohio), he played in 54 games, tallying 196 total tackles, 15.5 tackles for loss and four interceptions.
- As a senior in 2021, he appeared in 13 games and posted a career high in tackles (64), tackles for loss (9.5) and sacks (1.5).
- He is a native of Grand Rapids, Mich.

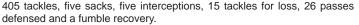
2023 Game Notes:

Placed on injured reserve on Sept. 26, 2023.

38 - S TERRELL EDMUNDS

6-1, 217, 6th Year, Virginia Tech

- > The Titans acquired Terrell Edmunds in a trade with the Philadelphia Eagles on Oct. 23, 2023.
- > Prior to joining the Titans, Edmunds joined the Eagles as an unrestricted free agent during the 2023 offseason. He appeared in seven games for the Eagles before being dealt to the Titans.
- > Edmunds spent the first five seasons of his NFL career with the Pittsburgh Steelers, amassing



- In 2022, he started 15 games at safety for the Steelers and totaled 70 tackles, two sacks, five passes defensed and three tackles for loss.
- > He was originally selected by the Steelers in the first round (28th overall) of the 2018 NFL Draft.
- ➤ In three collegiate seasons at Virginia Tech (2015-17), he appeared in 37 games with 31 starts. He totaled 196 tackles, 14 passes defensed, 6.5 tackles for loss and six interceptions with the Hokies.
- > A native of Danville, Va., he is one of three brothers to play in the NFL along with running back Trey Edmunds and linebacker Tremaine Edmunds.

2023 Game Notes:

- > Against Atlanta (10/29), recorded one tackle at safety and one stop on special teams in his Titans debut.
- > At Pittsburgh (11/2), notched his first start as a member of the Titans and totaled four tackles.

39 - S MATTHEW JACKSON

6-1, 209, Rookie, Eastern Kentucky

- Matthew Jackson was signed by the Titans as an undrafted free agent on May 12, 2023.
- > Jackson appeared in 50 games with 27 starts over five seasons at Eastern Kentucky (2018-22). His totals there included 294 tackles, 27.5 tackles for loss, eight sacks, two interceptions, 14 passes defensed, three forced fumbles and five fumble recoveries.



- > As a graduate in 2022, he started in 10 games and led the team with 87 tackles. He added 7.5 tackles for loss, two sacks, four passes defensed, one forced fumble and two fumble recoveries. He was named a third-team Stats Perform All-American, fourth-team Phil Steele/DraftScout All-American, Phil Steele first-team All-ASUN and an ASUN All-Conference selection.
- > As a senior in 2021, started all 11 games and tied for the team high with 102 tackles, while also leading the squad with 11 tackles for loss and tallying a pair of interceptions. He was an ASUN All-Conference selection.
- A Nashville native, Jackson attended Hillsboro High School, where he was a team captain and the school's leading tackler as a senior in 2016. He was also a member of the track team, winning the city championship in the long jump.

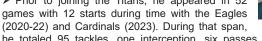
2023 Game Notes:

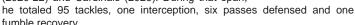
> At New Orleans (9/10), made his NFL debut on special teams.

35 - S K'VON WALLACE

5-11, 205, 4th Year, Clemson

- > Claimed by the Titans off waivers from the Arizona Cardinals on Oct. 25, 2023.
- > Entered the NFL as a fourth-round selection (127th overall) by the Philadelphia Eagles in the 2020 NFL Draft.
- > Prior to joining the Titans, he appeared in 52 games with 12 starts during time with the Eagles





- > Following training camp in 2023, he was waived by the Eagles and claimed by Arizona, where he played seven games with five starts. His totals with the Cardinals included 43 tackles, one interception and four passes defensed.
- ➤ In three seasons with the Eagles (2020-22), he appeared in 45 games with seven starts.
- > Wallace was a captain and two-time national champion during his career at Clemson. From 2016 to 2019, he totaled 178 tackles, two sacks, five interceptions, 21 passes defensed and two fumble recoveries for the Tigers.

2023 Game Notes:

> Against Atlanta (10/29), recorded one tackle on special teams in his Titans debut.





#46 • LS MORGAN COX

6-4, 233, 14th Year/3rd with Titans, Tennessee Click for complete bio

TennesseeTitans.com/Media

Long snapper **Morgan Cox** is in his 14th NFL season and his third campaign with the Titans in 2023. He was signed by the Titans as an unrestricted free agent on March 19, 2021.

In 2022, Cox handled all of the team's long snapping duties for the second consecutive season and was named to his fifth career Pro Bowl. He has

more Pro Bowl appearances than any other player at his position since the league began naming long snappers to the Pro Bowl in 2004.

His steady play in 2022 helped rookie punter **Ryan Stonehouse** lead the league and set a new NFL record with a 53.1-yard gross punting average. Stonehouse also finished fourth in the NFL and set a rookie record with a 44.0-yard net average. Meanwhile, kicker **Randy Bullock** made 17 of 20 field goals (85.0 percent) and made all 28 extra point attempts.

In 2021, Cox handled all of the team's long snapping duties in 17 regular season games and one postseason game. He helped Bullock finish ninth in franchise history with 120 points in a single season, including three game-winning field goals (Sept. 19 at Seattle, Oct. 31 at Indianapolis and Dec. 23 against San Francisco). He also snapped for punter **Brett Kern**, who had the league's third-best ratio of punts inside the 20 to touchbacks (18:1).

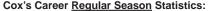
In his first 11 seasons, Cox appeared in 165 regular season games for the Baltimore Ravens, serving as the team's primary long snapper after entering the NFL as an undrafted free agent in 2010. He was selected to four Pro Bowls and was a part of five playoff teams in Baltimore, totaling 10 postseason games played.

In 2020, he earned his fourth career Pro Bowl selection. He helped kicker Justin Tucker record his fifth consecutive season with at least 130 points, tying the NFL record of consecutive seasons with 130-plus points. Tucker connected on 26 of 29 field goals (89.7 percent) and was 52 of 53 on extra points (98.1 percent). Cox also snapped on all 51 of **Sam Koch's** 51 punts, as Koch was the NFL's only punter to place at least 20 punts (22) inside in the 20-yard line and have no more than one touchback.

A native of Collierville, Tenn., Cox played 38 games in three seasons (2007-09) as the primary long snapper at the University of Tennessee.

2023 Game Notes:

> At New Orleans (9/10), appeared in his 200th career regular-season game. He became the 11th active NFL player to do so and the third active long snapper to do so, joining Carolina's J.J. Jansen and Houston's Jon Weeks. He snapped for five field goals on five attempts by Nick Folk in the contest.



Year Tean		GP	GS	SpT Tackles
2010	Bal	15	0	1
2011	Bal	16	0	0
2012	Bal	16	0	2
2013	Bal	16	0	2
2014	Bal	7	0	0
2015	Bal	16	0	0
2016	Bal	16	0	2
2017	Bal	16	0	1
2018	Bal	16	0	1
2019	Bal	16	0	0
2020	Bal	15	0	2
2021	Ten	17	0	1
2022	Ten	17	0	1
2023	Ten	8	0	0
NFL Totals		207	0	13

Cox's Career Postseason Statistics:

Year Team		GP	GS	SpT Tackles
2011	Bal	2	0	0
2012	Bal	4	0	0
2018	Bal	1	0	0
2019	Bal	1	0	0
2020	Bal	2	0	0
2021	Ten	1	0	0
Plavoff Totals		11	0	0

#6 • K NICK FOLK

6-1, 225, 16th Year/1st with Titans, Arizona Click for complete bio

Kicker **Nick Folk** is in his 16th NFL season and his first campaign with the Titans in 2023. He was acquired by the Titans in a trade with the New England Patriots on Aug. 29, 2023.

In his first 15 NFL seasons, Folk appeared in 211 games during his time with the Dallas Cowboys (2007-09), New York Jets (2010-2016), Tampa Bay

Buccaneers (2017) and Patriots (2019-22). During that time, he connected on 82.9 percent (353 of 426) of his field goal attempts and 96.8 percent of his extra point attempts (458 of 473). He had 10 seasons with at least 100 points, including a league-leading 150 points in 2021 with the Patriots. He registered 11 game-winning field goals in the regular season and one in postseason play.

Folk ended the 2022 campaign with an active streak of 60 straight field goals made under 40 yards—every attempt in the regular season since his last miss on Oct. 5, 2017 against New England as a member of the Buccaneers. Through 2022, the NFL record was 70 by **Justin Tucker** of Baltimore (2016-20).

Over his four years with New England, Folk made 108 of his 121 field goal attempts (89.3 percent) in 57 games. He departed the Patriots in fifth place on the New England all-time field goal list and tied for seventh place on the franchise's all-time scoring list with 440 total points.

In 2022, he played in all 17 games for New England and totaled 128 points on 32-of-37 field goal attempts. He was also 32-of-35 on extra points. Folk became one of six all-time NFL players to have at least five seasons with 30 field goals, joining Justin Tucker (eight), Stephen Gostkowski (five), Robbie Gould (five), John Carney (five) and David Akers (five).

Folk established the NFL record for consecutive field goals made under 50 yards with a streak of 64 such kicks from Oct. 5, 2017 to Oct. 16, 2022. He broke the record (56 consecutive) set by **Ryan Succop** of the Titans from 2014 to 2017.

While with the Patriots, he also set the franchise mark for consecutive field goals made (36) during a streak that spanned from 2020 to 2021 and posted the third-highest field goal percentage for a season by a Patriot in 2020 (92.9).

Folk entered the NFL as a sixth-round selection by the Dallas in the 2007 NFL Draft. As a rookie for the Cowboys, he earned a Pro Bowl selection and all-rookie honors.

A native of Sherman Oaks, Calif., Folk attended the University of Arizona, where he earned All-PAC 10 accolades in his final season.

2023 Game Notes:

> At New Orleans (9/10), made his Titans debut and tied his career high



with five field goals. It was his sixth career game with five field goals and the fifth occasion in which he connected on five field goals without a miss. He made a 50-yard field goal to cap the Titans' opening possession and a 27-yarder to end their second drive. In the second quarter, he booted a 31-yard field goal, and he added both a 45-yarder and a 29-yarder in the fourth quarter. He became the first Titans kicker with five field goals in a game since Stephen Gostkowski made six at Minnesota on Sept. 27, 2020. It was his 19th career game with four or more field goals.

- > Against the Los Angeles Chargers (9/17), made both field goal attempts, including a 33-yarder as time expired in the first half and a 41-yard, game-winning field goal in overtime. The latter was the 13th game-winning field goal of his career, including 12 in the regular season and one game-winner in the postseason. It was the organization's 54th all-time game winning field goal and the team's first since Randy Bullock's 44-yarder to beat the San Francisco 49ers on Dec. 23, 2021.
- > At Cleveland (9/24), made a 44-yard field goal in the second quarter to improve his streak to 16 consecutive field goals made.
- ➤ Against Cincinnati (10/1), made both of his field goal attempts (53 and 35 yards) and all three of his extra point attempts. His 53-yard field goal in the first quarter was the team's longest since a 53-yarder by Stephen Gostkowski at Jacksonville on Dec. 13, 2020. He improved his active streak to 18 consecutive field goals made, giving him his fourth career streak in which he made at least 18 field goals in a row (36 from 2020-21; 23 in 2013; 19 from 2010-11). His 35-yarder was his 65th consecutive field goal on attempts from less than 40 yards.
- ➤ At Indianapolis (10/8), made all three field goals (27, 53 and 34 yards) and his only extra point attempt. His 53-yarder in the second quarter was his seventh consecutive made field goal from 50-plus yards, including his first three such attempts as a member of the Titans in 2023. He improved his streak to 21 consecutive field goals made, marking the third time in his career he made at least 21 field goals in a row (36 from 2020-21; 23 in 2013).
- ➤ Against Baltimore (10/15), made all three of his field goal attempts (26, 27 and 38 yards) and his only extra point attempt, increasing his streak to 24 consecutive successful field goals, including 16 consecutive field goals with the Titans. He established the second-longest streak of his 16-year career (36 from 2020-21). He made his 68th, 69th and 70th consecutive field goals from under 40 yards, tying Justin Tucker's NFL record. His 369 career field goals gave him sole possession of 20th place in NFL history, surpassing Norm Johnson (366).
- > Against Atlanta (10/29), made all four extra point attempts.
- ➤ At Pittsburgh (11/2), succeeded on all three field goal attempts and his only extra point attempt. He made a 36-yard field goal in the first quarter, another 36-yard field goal as time expired in the second quarter, and a 48-yarder in the third quarter, notching his 51st career game with three or more field goals. He improved his streak to 27 consecutive field goals made, which is the second-longest streak of his 16-year career (36 from 2020-21). With his 36-yard field goal in the first quarter, he set a new NFL record for the most consecutive field goals made under 40 yards. It was his 71st such field goal without a miss, breaking the mark established by Justin Tucker from 2016 to 2020. His second field goal of the evening increased the streak to 72. Folk's streak of 19 consecutive field goals as a member of the Titans tied for the fifth-longest such streak in franchise history behind the 20 consecutive field goals by Al Del Greco (1998-99), later matched three times by Rob Bironas (2007-08, 2010, 2011-12). His 19 consecutive field goals to start a season extended his franchise record.

Folk's Career Regular Season Statistics:

Year	Team	GP	FGM	FGA	Pct	Lg	XPM	XPA	Pts
2007	Dal	16	26	31	83.9	53	53	53	131
2008	Dal	16	20	22	90.9	52	42	42	102
2009	Dal	14	18	28	64.3	51	36	36	90
2010	NYJ	16	30	39	76.9	56	37	37	127
2011	NYJ	16	19	25	76.0	51	44	44	101
2012	NYJ	16	21	27	77.8	54	30	30	93
2013	NYJ	16	33	36	91.7	54	27	27	126
2014	NYJ	16	32	39	82.1	55	23	23	119
2015	NYJ	8	13	16	81.3	55	19	19	58
2016	NYJ	16	27	31	87.1	51	24	26	105
2017	TB	4	6	11	54.5	50	7	9	25
2019	NE	7	14	17	82.4	51	12	12	54
2020	NE	16	26	28	92.9	51	30	33	108
2021	NE	17	36	39	92.3	53	42	47	150
2022	NE	17	32	37	86.5	54	32	35	128
2023	Ten	8	19	19	100.0	53	13	13	70
NFL 1	Totals	219	372	445	83.6	56	471	486	1,587

Folk's Career Postseason Statistics:

Year	Team	GP	FGM	FGA	Pct	Lg	XPM	XPA	<u>Pts</u>
2007	Dal	1	1	1	100.0	34	2	2	5
2010	NYJ	3	2	3	66.7	42	8	8	14
2019	NE	1	2	2	100.0	36	1	1	7
2021	NE	1	1	1	100.0	44	2	2	5
Playo	ff Totals	6	6	7	85.7	44	13	13	31

Folk's Regular Season Single-Game Highs:

Field Goals Made - 5 (six times, last at New Orleans, 9/10/23)

Field Goal Attempts - 6 vs. Tennessee (11/28/21)

Longest Field Goal - 56 at Denver (10/17/10)

PATs Made - 6 (five times, last vs. Cleveland, 11/14/21)

PATs Attempted - 7 vs. N.Y. Jets (10/24/21)

Points - 18 vs. Tennessee (11/28/21)

Folk's Playoff Single-Game Highs:

Field Goals Made - 2 vs. Tennessee (1/4/20)

Field Goal Attempts - 2 vs. Tennessee (1/4/20)

Longest Field Goal - 44 at Buffalo (1/15/22)

PATs Made - 4 at New England (1/16/11)

PATs Attempted - 4 at New England (1/16/11)

Points - 6 vs. Tennessee (1/4/20)

FIELD GOAL LEADERS, ACTIVE PLAYERS

Among all active NFL kickers (currently on an active roster, practice squad or reserve list), **Nick Folk** ranks third in career field goals. Only Arizona's **Matt Prater** and Baltimore's **Justin Tucker** have more.

Through 2022, Folk's 353 career field goals put him in a tie with **Eddie Money** for 23rd in NFL history.

Most field goals among active NFL players:

Kicker		Current Team	Career FGs
1.	Matt Prater	Arizona Cardinals	387
2.	Justin Tucker	Baltimore Ravens	379
3.	Nick Folk	Tennessee Titans	372
4.	Graham Gano	New York Giants	324
5.	Greg Zuerlein	New York Jets	310
6.	Brandon McManus	Jacksonville Jaguars	240
7.	Chris Boswell	Pittsburgh Steelers	216
8.	Randy Bullock	New York Giants	211
9.	Dustin Hopkins	Cleveland Browns	210
	Jason Myers	Seattle Seahawks	210

CONSECUTIVE FGs, FRANCHISE HISTORY

Since joining the Titans in a trade on Aug. 29, **Nick Folk** has made all 19 field goals he has attempted and is within range of the franchise's all-time record for consecutive field goals made. His 19 straight field goals are tied for the fifth-longest streak in franchise history and within one field goal of tying the franchise record of 20. **Al Del Greco** established the benchmark from 1998 to 1999, and **Rob Bironas** later matched the record on three different occasions.

Folk's 19 consecutive field goals made to start a season are the most in franchise history.

Most consecutive field goals made, franchise history:

vor		Consecutive Field Goals
		rieiu Guais
Rob Bironas	Nov. 27, 2011–Sept. 23, 2012	20
Rob Bironas	Oct. 3, 2010-Jan. 2, 2011	20
Rob Bironas	Dec. 16, 2007-Oct. 27, 2008	20
Al Del Greco	Nov. 15, 1998-Sept. 19, 1999	20
Nick Folk	Sept. 10, 2023-present (active stre	ak) 19*
Ryan Succop	Oct. 23, 2016-Sept. 10, 2017	19
Rob Bironas	Oct. 14, 2007-Nov. 25, 2007	19
Al Del Greco	Oct. 29, 1995-Sept. 1, 1996	18
Ryan Succop	Sept. 17, 2017-Oct. 22, 2017	16
Ryan Succop	Dec. 14, 2014-Nov. 8, 2015	15
	Rob Bironas Al Del Greco Nick Folk Ryan Succop Rob Bironas Al Del Greco Ryan Succop	yer Dates Rob Bironas Nov. 27, 2011–Sept. 23, 2012 Rob Bironas Oct. 3, 2010–Jan. 2, 2011 Rob Bironas Dec. 16, 2007–Oct. 27, 2008 Al Del Greco Nov. 15, 1998–Sept. 19, 1999 Nick Folk Sept. 10, 2023–present (active streently

^{*} Franchise record for consecutive field goals made to start a season

CONSECUTIVE FGs FROM UNDER 40 YARDS

Titans kicker **Nick Folk** has continued a streak that began six years ago by making his last 72 field goals from under 40 yards. His last miss in that range was a 31-yarder against New England on Oct. 5, 2017, when he played for the Tampa Bay Buccaneers.

On Nov. 2 at Pittsburgh, Folk broke the NFL record for most consecutive field goals made from under 40 yards. Baltimore's **Justin Tucker** previously owned the record with 70 straight under-40-yarders from 2016 to 2020.

Most consecutive field goals made from under 40 yards, NFL history:

			Field Goals	
Pla	yer	Seasons	Under 40 Yards	
1.	Nick Folk	2017-2023	72	active streak
	Justin Tucker	2016-2020	70	
3.	Shayne Graham	2009–2015	67	

FIVE SEASONS WITH 30 FIELD GOALS

As a member of the Patriots in 2022, Titans kicker **Nick Folk** became one of six NFL players to have at least five seasons with 30 field goals.

Most NFL seasons with 30 or more field goals:

Pla	yer	Seasons		
1.	Justin Tucker	8		
2.	Nick Folk	5		
	Stephen Gostkowski	5		
	Robbie Gould	5		
	John Carney	5		
	David Akers	5		
7.	Graham Gano	4		
	Adam Vinatieri	4		
	Matt Prater	4		
	Jay Feely	4		
	Matt Stover	4		
	Matt Bryant	4		

CONSECUTIVE FGs, NFL HISTORY

From 2020 to 2021, Nick Folk made 36 consecutive field goals as a member of the New England Patriots. Through the 2022 campaign, Folk's streak was tied for the sixth-longest such streak in NFL history.

Most consecutive field goals in NFL history (through 2022):

		_	• ()	Consecutive
Play	/er	Team	Season(s)	Field Goals
1.	Adam Vinatieri	Indianapolis	2015-2016	44
2.	Mike Vaderjagt	Indianapolis	2002-2004	42
3.	Gary Anderson	San Francisco/Minnesota	1997-1998	40
4.	Graham Gano	New York Giants	2020-2021	37
	Jason Myers	Seattle	2019-2021	37
6.	Nick Folk	New England	2020-2021	36
	Matt Stover	Baltimore	2005-2006	36
8.	Justin Tucker	Baltimore	2015-2016	35
	Adam Vinatieri	Indianapolis	2013-2014	35
10.	Robbie Gould	San Francisco	2017-2018	33
	Justin Tucker	Baltimore	2013	33



#4 • P RYAN STONEHOUSE

5-10, 193, 2nd Year, Colorado State Click for complete bio

Punter **Ryan Stonehouse** is in his second NFL season in 2023. He was signed by the Titans as a rookie free agent on May 13, 2022.

In 2022, Stonehouse finished the season with a gross average of 53.10 yards per punt on 90 total punts (4,779 total yards). In doing so, he broke Sammy Baugh's single-season NFL record of 51.40



yards per punt, which was established in 1940 and was never matched among qualifiers (2.5 punts per team game) until Stonehouse's rookie campaign. Stonehouse's mark also surpassed **Brett Kern's** franchise record of 49.7 yards per punt in 2017.

With a net punting average of 44.03 yards per punt in 2022, Stonehouse also established a new NFL record for the highest net average by a rookie punter. He broke the record set by Indianapolis' **Rigoberto Sanchez**, who averaged 42.64 net yards per punt as a rookie in 2017. Stonehouse finished fourth in the NFL in net punting behind veterans **Tommy Townsend** (45.6), **Michael Dickson** (44.5) and **Johnny Hekker** (44.1). In franchise history, his net average ranked second for a single season, trailing only Kern's 44.6 net average in 2017.

Stonehouse's 90 punts in 2022 made up the NFL's second-highest total. Only Denver's **Corliss Waitman** (96) had more. The 90 punts by Stonehouse tied **Craig Hentrich's** 1999 number for the fourth-highest total in team annals behind **Rich Camarillo** (96 punts in 1994) and Cliff Parsley (93 in 1979; 91 in 1978).

Stonehouse appeared in 53 games over five seasons at Colorado State (2017-21) and set an NCAA career record with a 47.8-yard gross punting average. His career totals included 244 punts for 11,656 yards with 91 punts inside the 20. He totaled 106 punts of 50-plus yards and became the first player in Colorado State history to log 11,000 punting yards in a career.

During his final college season in 2021, Stonehouse appeared in 12 games and averaged 50.9 yards per attempt on 58 punts, including a careerlong 81-yard punt. He placed 27 punts inside the 20-yard line and totaled 32 punts of 50-plus yards en route to being named a second-team All-Mountain West selection and a Ray Guy Award semifinalist.

He is a native of La Verne, Calif.

2023 Game Notes:

- > At New Orleans (9/10), used a 62-yard punt to pin the Saints on their own 13-yard line to end the first quarter.
- ➤ Against Los Angeles Chargers (9/17), established a new franchise single-game record with a gross average of 61.2 yards per punt (minimum four punts to qualify), totaling 306 yards on five punts. It topped Brett Kern's previous franchise record of 60.5 yards, set on Oct. 25, 2020 against Pittsburgh. Since 1960, Stonehouse registered the NFL's second-best gross average in an NFL game (minimum four attempts) behind only Carolina punter Andy Lee's 63.0 yards per punt against Denver on Sept. 8, 2016. Stonehouse recorded punts of 60, 63, 63, 58 and 62 yards and also averaged 44.6 net yards per attempt with one punt placed inside the 20.
- > At Cleveland (9/24), punted seven times for a 53.4-yard gross average and a 46.1-yard net average. He tied his career high (three previous games) with four punts placed inside the 20. In the fourth quarter, he tied his career long (Nov. 13, 2022 vs. Denver) with a 74-yard punt to flip the field.
- > Against Cincinnati (10/1), placed both of his punts inside the 20, averaging 46.5 gross yards and 45.5 net yards per punt.
- ➤ At Indianapolis (10/8), recorded one punt for 43 yards. It was the first time in his career with no more than one punt.
- > Against Baltimore (10/15), averaged 52.6 yards on five punts (34.4 net) with two punts placed inside the 20. In the second quarter, he tallied a special teams tackle by forcing Ravens returner Devin Duvernay out of bounds to help prevent a touchdown.
- ➤ Against Atlanta (10/29), tied his career high with eight punts. It was his fourth career game with eight attempts. He averaged 52.5 yards per punt with a career-high six punts placed inside the 20. His net average was 46.8 yards per punt. He became the first punter for the team to place six punts inside the 20 in a game since Brett Kern's eight-such punts at Denver on Oct. 13, 2019. In the second quarter, he helped pin the Falcons on their seven-yard line with a 64-yard punt. On his next attempt, he hit a 54-yarder to the seven-yard line.
- ➤ At Pittsburgh (11/2), averaged 57.0 gross yards and 52.7 net yards on three punts. He placed all three punts inside the 20. His first attempt was a 59-yarder in the second quarter, followed a 61-yarder in the third quarter

and 51-yarder in the fourth quarter to pin the Steelers at their own eightyard line.

Stonehouse's Career Regular Season Statistics:

Year	Team	GP	No	Yds	Avg	TB	In20	Lg	Blk	Net	
2022	Ten	17	90	4,779	53.1	9	30	74	0	44.0	
2023	Ten	8	34	1,777	52.3	5	18	74	0	43.5	
Totals		25	124	6,556	52.9	14	48	74	0	43.9	

Stonehouse's Regular Season Single-Game Highs:

Punts - 8 (Four times, last vs. Atlanta, 10/29/23)

Gross Avg. - 61.2 vs. L.A. Chargers (9/17/23)

Net Avg. - 48.4 at Washington (10/9/22)

Long Punt - 74 (Twice, last at Cleveland, 9/24/23)

In20 - 6 vs. Atlanta (10/29/23)

NFL RECORD: SINGLE-SEASON AVERAGE

In 1940, Washington's Sammy Baugh punted 35 times for 1,799 yards, averaging 51.40 yards per punt. Eighty-two seasons later, the mark still stood as the best qualifying single-season punting average in NFL history, until Titans rookie punter Ryan Stonehouse broke the record in

Stonehouse, an undrafted rookie from Colorado State University, averaged 53.10 yards per attempt on 90 total punts—1.70 yards per punt ahead of Baugh's number.

Prior to Stonehouse's rookie campaign, Baugh's mark was one of the NFL's longest-held records. In the 2022 NFL Record & Fact Book, only three single-season individual records predated Baugh's punting mark, and all three of those were later tied: most safeties in a season (two by Green Bay's Tom Nash in 1932 and subsequently tied 18 times), most fumbles returned for a touchdown in a season (two by Boston's Harold McPhail in 1934 and tied 44 times), and most opponent fumbles returned for a touchdown in a season (two by McPhail in 1934 and tied 41 times).

To qualify for the single-season average record, a punter needs a minimum of 2.5 attempts per team game.

Highest single-season punting average (gross average) in NFL history (minimum 2.5 punts per team game):

						Punting
Play	/er	Team	Season	Punts	Yards	Average
1.	Ryan Stonehouse	Tennessee	2022	90	4,779	53.10
2.	Sammy Baugh	Washington	1940	35	1,799	51.40
3.	Shane Lechler	Oakland	2009	96	4,909	51.14
4.	Andy Lee	San Francisco	2011	78	3,970	50.90
5.	Corey Bojorquez	Buffalo	2020	41	2,082	50.78
6.	Shane Lechler	Oakland	2011	78	3,960	50.77
7.	Tommy Townsend	Kansas City	2022	53	2,672	50.42
8.	Brandon Fields	Miami	2012	74	3,715	50.20
9.	Thomas Morstead	New Orleans	2012	74	3,707	50.09
10.	A.J. Cole	Las Vegas	2021	64	3,202	50.03

NFL ROOKIE RECORD: NET AVERAGE

In addition to the NFL single-season gross punting average record he set in 2022, Titans punter Ryan Stonehouse also established a new record for net punting average in a season by a rookie. His 44.03 net yards per attempt exceeded the previous record of 42.64 yards, set by Indianapolis Colts rookie punter Rigoberto Sanchez in 2017.

Highest net punting average by a rookie, NFL history:

Player		Team	Season	Net Avg
1.	Ryan Stonehouse	Tennessee Titans	2022	44.03
2.	Rigoberto Sanchez	Indianapolis Colts	2017	42.64
3.	Michael Dickson	Seattle Seahawks	2018	42.47
4.	Jamie Gillan	Cleveland Browns	2019	41.59

2022 NFL PUNTING LEADERS

Despite being a rookie, Titans punter Ryan Stonehouse led the NFL in punting average in 2022 and ranked fourth among the leaders in net punting average. He maintained his gross and net averages despite being ranked second in the NFL with 90 total punts. Only Denver's Corliss Waitman (96) had more punts than Stonehouse in 2022.

NFL gross punting average leaders in 2022:

Player		Team	Gross Punt Avg.
1.	Ryan Stonehouse	Tennessee Titans	53.10
2.	Tommy Townsend	Kansas City Chiefs	50.42
3.	Logan Cooke	Jacksonville Jaguars	49.34
4.	AJ Cole	Las Vegas Raiders	48.88
5.	Jake Camarda	Tampa Bay Buccanee	ers 48.85
6.	Jack Fox	Detroit Lions	48.56
7.	Corey Bojorquez	Cleveland Browns	48.51
8.	Michael Dickson	Seattle Seahawks	48.47
9.	Johnny Hekker	Carolina Panthers	48.46
10.	Bryan Anger	Dallas Cowboys	48.40

NFL net punting average leaders in 2022:

Player		Team	Net Punt Avg.	
1.	Tommy Townsend	Kansas City Chiefs	45.58	
2.	Michael Dickson	Seattle Seahawks	44.42	
3.	Johnny Hekker	Carolina Panthers	44.12	
4.	Ryan Stonehouse	Tennessee Titans	44.03	
5.	AJ Cole	Las Vegas Raiders	43.90	
6.	Logan Cooke	Jacksonville Jaguars	43.78	
7.	Tress Way	Washington Commande	ers 42.89	
8.	Bryan Anger	Dallas Cowboys	42.84	
9.	Cameron Johnston	Houston Texans	42.59	
10.	Drue Chrisman	Cincinnati Bengals	42.57	

SINGLE-GAME GROSS AVERAGE, TEAM HISTORY

Against the Los Angeles Chargers on Sept. 17, 2023, Ryan Stonehouse established a new franchise single-game record with a gross average of 61.2 yards per punt (minimum four punts to qualify), totaling 306 yards on five punts. It topped Brett Kern's previous franchise record of 60.5 yards, set on Oct. 25, 2020 against Pittsburgh.

In only his second season, Stonehouse has recorded five of the franchise's top 11 single-game gross punting averages (minimum four punts).

Highest single-game gross punting average, franchise history (min. 4 punts):

Play	/er	Date	Opponent	Punts	Gross Avg
1.	Ryan Stonehouse	9/17/23	L.A. Chargers	5	61.2
2.	Brett Kern	10/25/20	Pittsburgh	4	60.5
3.	Greg Montgomery	12/27/92	Buffalo	5	59.2
4.	Greg Montgomery	9/19/93	at San Diego	5	57.6
5.	Craig Hentrich	11/4/01	Jacksonville	4	57.5
6.	Ryan Stonehouse	12/4/22	at Philadelphia	7	57.3
7.	Ryan Stonehouse	9/11/22	N.Y. Giants	6	57.0
8.	Brett Kern	9/24/17	Seattle	6	56.8
9.	Brett Kern	11/12/17	Cincinnati	6	56.5
10.	Ryan Stonehouse	12/18/22	at L.A. Chargers	7	56.0
11.	Ryan Stonehouse	9/19/22	at Buffalo	6	55.5



GROSS AVERAGE, 2022-2023

Since he entered the NFL in 2022, Tennessee's **Ryan Stonehouse** has a higher gross punting average than every other NFL punter.

NFL gross punting average leaders from 2022 to 2023:

Play	yer	Current Team	Gross Punt Avg.	
1.	Ryan Stonehouse	Tennessee Titans	52.9	
2.	A.J. Cole	Las Vegas Raiders	50.0	
3.	Jake Camarda	Tampa Bay Buccaneer	s 49.9	
4.	Tommy Townsend	Kansas City Chiefs	49.6	
5.	Corey Bojorquez	Cleveland Browns	49.3	
6.	Michael Dickson	Seattle Seahawks	48.9	
7.	Bryan Anger	Dallas Cowboys	48.8	
8.	Logan Cooke	Jacksonville Jaguars	48.7	
9.	Ethan Evans	Los Angeles Rams	48.4	
10.	Johnny Hekker	Carolina Panthers	48.1	

FRANCHISE SINGLE-SEASON LEADERS

As a rookie in 2022, **Ryan Stonehouse** set franchise and NFL records with a 53.10 gross punting average. His 44.03 net average ranked second in franchise history, while his 90 punts tied for the fourth-highest figure for the organization.

Highest gross punting average in a season, franchise history:

Play	yer	Season	Gross Average	
1.	Ryan Stonehouse	2022	53.10	
2.	Brett Kern	2017	49.71	
3.	Brett Kern	2012	47.59	
4.	Brett Kern	2015	47.44	
5.	Craig Hentrich	1998	47.22	
6.	Brett Kern	2019	47.08	
7.	Brett Kern	2018	47.07	
8.	Greg Montgomery	1992	46.92	
9.	Brett Kern	2014	46.80	
10.	Greg Montgomery	1993	45.59	

Highest net punting average in a season, franchise history:

Pla	yer	Season	Net Average	
1.	Brett Kern	2017	44.56	
2.	Ryan Stonehouse	2022	44.03	
3.	Brett Kern	2019	43.12	
4.	Brett Kern	2018	41.69	
5.	Brett Kern	2014	40.76	
6.	Brett Kern	2021	40.43	
7.	Brett Kern	2012	40.36	
8.	Brett Kern	2015	40.34	
9.	Brett Kern	2013	39.70	
10.	Brett Kern	2011	39.37	

Most punts in a season, franchise history:

Pla	yer	Season	Punt	
1.	Rich Camarillo	1994	96	
2.	Cliff Parsley	1979	93	
3.	Cliff Parsley	1978	91	
4.	Ryan Stonehouse	2022	90	
	Craig Hentrich	1999	90	
6.	Craig Hentrich	2006	88	
	John James	1984	88	
	Lee Johnson	1986	88	
	Brett Kern	2015	88	
	Brett Kern	2014	88	

TITANS PRACTICE SQUAD CAPSULES



TITANS PRACTICE SQUAD

No.	Name	Pos	Ht	Wt	Exp	College
45	Campbell, Chance	LB	6-2	232	2	Mississippi
28	Carter, Shyheim	DB	5-10	194	2	Alabama
29	Cruikshank, Dane	DB	6-1	209	6	Arizona
92	Davidson, Marlon	DT	6-3	303	4	Auburn
30	Gowan, Tay	DB	6-2	185	2	Central Florida
82	Harrison, Tre'Shaun	WR	5-11	188	R	Oregon State
52	Jones, Joe	LB	6-0	240	7	Northwestern
12	Kinsey, Mason	WR	5-11	200	1	Berry College
69	McLendon Jr., TK	DE	6-4	275	R	Eastern Kentucky
89	Odukoya, Thomas	TE	6-6	253	1	Eastern Michigan
61	Ojukwu, John	OL	6-5	309	R	Boise State
41	Reese IV, Otis	LB	6-3	214	R	Mississippi
76	Rupcich, Andrew	OL	6-6	318	1	Culver-Stockton
48	Rush, Thomas	OLB	6-3	251	R	Minnesota
80	Smith, Shi	WR	5-10	190	3	South Carolina
20	Ward, Jonathan	RB	6-0	202	4	Central Michigan

45 - LB CHANCE CAMPBELL

6-2, 232, 2nd Year, Mississippi

- > The Titans selected Chance Campbell in the sixth round (219th overall) of the 2022 NFL Draft.
- In 2022, he spent his entire rookie season on injured reserve.
- ➤ In one season at Mississippi (2021), Campbell started all 13 games and led the team with 109 tackles. He added six sacks, 11 quarterback pressures, 12.5 tackles for loss, two passes defensed, three forced fumbles and led the SEC with three fumble recoveries while with the Rebels.
- ➤ A native of Ellicott City, Md., he transferred to Mississippi following three seasons (2018-20) at the University of Maryland, where he amassed 107 tackles, 1.5 sacks, 10 tackles for loss, one interception, four passes defensed, one forced fumble and one fumble recovery in 25 games.
- > As a junior in 2020, he saw action in five games and made four starts for the Terrapins, leading the squad with 43 tackles. He earned All-Big Ten honorable mention.

2023 Game Notes:

> At Cleveland (9/24), made his NFL debut. He totaled two tackles on defense and one tackle on special teams.

28 - DB SHYHEIM CARTER

5-10, 194, 2nd Year, Alabama

- ➤ The Titans re-signed Carter to the practice squad on Jan. 3, 2023 after he previously served on the practice squad from Week 5 to Week 9 of 2023. He also spent time on the team's practice squad in 2021.
- In 2022, he spent a total of six games on the practice squad.
- > Carter originally entered the NFL as an undrafted college free agent with the New York Jets in 2020.
- ➤ He also spent time with Atlanta (2020) and Houston (2021).
- ➤ The Kentwood, La., native tallied 101 tackles, three interceptions, two of which were returned for touchdowns, 18 passes defensed and two forced fumbles in 50 games at the University of Alabama.

2023 Game Notes:

> Against Cincinnati (10/1), made his NFL debut and recorded a special teams tackle.

TITANS PRACTICE SQUAD CAPSULES

29 - DB DANE CRUIKSHANK

6-1, 209, 6th Year, Arizona

- > Signed to practice squad on September 25, 2023.
- > Earlier in 2023, he signed with the Jets before being released prior of the start of the regular season.
- > The Chino Hills, Calif., native was selected by the Titans in the fifth round (152nd overall) of the 2018 NFL Draft.
- > Prior to rejoining the Titans, he appeared in 52 career games with the Titans, Bears and Jets. He started four games and totaled 66 tackles, one tackle for loss, one interception, two passes defensed and one forced fumble.
- > In 2022, he played in eight games for the Bears before being placed on injured reserve.
- > From 2018-21, Cruikshank played in 44 games with the Titans. From 2018-19, Cruikshank tallied 18 special teams tackles which ranked second on the squad.
- ➤ In 2019, Cruikshank totaled a career-high 10 special teams tackles, which ranked second on the team, and blocked one extra point and one field goal. He saw action as a reserve in all 16 games and all three postseason contests. He tied for the team lead in special teams tackles four times in 2019.
- ➤ In 2018, he scored his first career touchdown with a 66-yard reception on a fake punt against Houston (9/16) and was named AFC Special Teams Player of the Week.
- ➤ During a two-year career at Arizona (2016-2017), he started all 25 games at 'spur' safety and cornerback. Cruikshank recorded 135 tackles, 1.5 sacks, seven tackles for loss, 17 passes defensed, one forced fumble and intercepted five passes for 68 yards.

92 - DT MARLON DAVIDSON

6-3, 303, 4th NFL Season, Auburn

- > Signed as a free agent on October 25, 2023.
- > Prior to joining the Falcons, Davidson played in 19 games with the Falcons and totaled 29 tackles, one sack, one tackle for loss, two passes defensed and one fumble recovery.
- > Also spent time with San Francisco in 2023 during the offseason and during the regular season as a member of the practice squad.
- > Originally drafted by the Falcons in the second-round (47th overall) of the 2020 NFL Draft.
- ➤ Played collegiately at Auburn (2016-2019), where he started 51 games and earned second-team All-America honors in his final campaign. He tallied 175 tackles, 29.5 tackles for loss, 17 sacks, nine passes defensed, four forces fumbles, four fumbles recovered and three blocked kicks as a Tiner.
- > Native of Greenville, Ala.

30 - DB TAY GOWAN

6-2, 185, 2nd Year, Central Florida

- > Signed to the practice squad on Oct. 9, 2023.
- ➤ Gowan was originally drafted by the Cardinals in the sixth round (223rd overall) of the 2021 NFL Draft. He was traded to the Eagles during the 2021 season.
- > Prior to joining the Titans, he played in five games, most recently for the Vikings (three games) in 2022.
- ➤ Gowan finished his college career at Central Florida after playing at Miami (Ohio) and Butler Community College. During his last season at Central Florida, he finished with 31 tackles, two interceptions, eight passes defensed, one fumble recovery and one tackle for loss.
- > He is a native of Covington, Ga.

82 - WR TRE'SHAUN HARRISON

5-11, 188, Rookie, Oregon State

- > Tre'Shaun Harrison was signed by the Titans as a rookie free agent on May 12, 2023.
- ➤ In three seasons at Oregon State (2020-22), he played in 27 games with 17 starts. His career totals included 90 receptions for 1,147 yards and eight touchdowns. His yardage total tied for 29th in the Oregon State record

books.

- > As a senior in 2022, he started all 12 games for the Beavers and led the offense with 52 receptions for 604 yards (11.6-yard average) and scored four touchdowns. He earned All-Pac-12 honorable mention.
- ➤ He transferred to Oregon State after two seasons at Florida State (2018-19), where he saw action in 24 games. He recorded 37 receptions for 355 yards and three touchdowns with the Seminoles and also had nine kickoff returns for 174 yards.
- > He is a native of Seattle, Wash.

52 - LB JOE JONES

6-0, 240, 7th NFL Season, Northwestern

- Signed as a free agent on October 24, 2023.
- > Prior to 2023, played in 73 career games and tallied 47 special teams tackles.
- > Jones spent the 2021 and 2022 seasons with the Titans, where he played in 24 games and led the team in special teams tackles in 2022, good for second-highest in the league.
- > Before joining the Titans, Jones spent four seasons (2017-20) with Denver.
- > Jones originally signed with the Cowboys as a rookie free agent in 2017. He has also spent with the Chargers, Seahawks and Buccaneers.
- ➤ Appeared in 27 games at Northwestern (2013-16), where he totaled 70 tackles, three sacks, two passes defensed and one fumble recovery as a Wildcat.
- > A native of Plano, Ill., Jones' father, Joseph, was a hurdler at Penn State.

12 - WR MASON KINSEY

5-10, 198, 1st Year, Berry College

- > Mason Kinsey rejoined the Titans during the 2021 offseason after previously signing with the team as a rookie free agent following the 2020 NFL Draft.
- > In 2022, he spent the entire season with the Titans on the practice squad. He appeared in two games, totaling one reception for three yards and two punt returns for no yards.
- ➤ In 2021, he spent the entire season on the Titans practice squad. He saw action in one contest (Oct. 24 against Kansas City).
- > He also spent time in 2020 on the New England Patriots' practice squad.
- ➤ A native of Demorest, Ga., he appeared in 43 games with 35 starts over four seasons at Berry College (2016-19). Totaled 203 receptions for 3,343 yards and 50 touchdowns, all of which rank first in program history. His career receiving yardage and touchdowns set Southern Athletic Association records
- ➤ As a senior (2019), he started all 11 games and caught 65 passes for 1,221 yards and 16 touchdowns. Returned 13 kicks for 375 yards and one touchdown and returned 17 punts for 181 yards. Earned All-SAA first team recognition.

2023 Game Notes:

➤ Against Cincinnati (10/1), averaged 12.3 yards on three punt returns, including a career-long 21-yard punt return in the second quarter. It was the team's longest punt return since Robert Woods returned a punt 21 yards against Las Vegas on Sept. 25, 2022.

69 - DE TK McLENDON JR.

6-4, 275, Rookie, Eastern Kentucky

- > TK McLendon Jr. was signed by the Titans as a rookie free agent on May 12, 2023.
- ➤ In two seasons at Eastern Kentucky (2021-22), he appeared in 21 games with 15 starts. He transferred to Eastern Kentucky from Louisiana State after the 2020 season and switched positions from tight end to defensive end.
- ➤ As a graduate in 2022, started all 12 games for Eastern Kentucky and led the team with 11.5 tackles for loss and six sacks. He added 58 tackles, two pass breakups, one forced fumble and one fumble recovery. He was an All-ASUN selection.
- He appeared in three games over two seasons at Louisiana State (2019-20).

TITANS PRACTICE SQUAD CAPSULES

- ➤ Prior to attending Louisiana State, he was a tight end at Copiah-Lincoln Community College (2017-18), where he appeared in 18 games over two years and recorded eight receptions for 106 yards and two touchdowns.
- > He is a native of Soperton, Ga.

TennesseeTitans.com/Media

89 - TE THOMAS ODUKOYA

6-6, 253, 1st Year, Eastern Michigan

- > Thomas Odukoya joined the Titans on May 13, 2022 as part of the NFL's International Player Pathway program, which allows participating teams a practice squad roster exemption.
- ➤ In 2022, Odukoya spent the entire season on the Titans practice squad as an international allocation.
- ➤ A native of Almere, Netherlands, Odukoya played four seasons at Eastern Michigan University (2018-21), where he saw action in 40 games with 30 starts. His career totals included 21 catches for 194 yards and four touchdowns.
- > As a graduate in 2021, he started all 13 games and tallied career-best marks in receptions (13) and receiving yards (130) and tied his career-high mark with two touchdowns.
- ➤ He earned a scholarship to Eastern Michigan after competing at Garden City (Kan.) and West Hills-Coalinga (Calif.) junior colleges.

61 - OL JOHN OJUKWU

6-5, 309, Rookie, Boise State

- > John Ojukwu (last name pronounced "oh-JOO-koo") was signed by the Titans as a rookie free agent on May 12, 2023.
- ➤ In six seasons at Boise State (2017-22), he played in 56 games with 51 starts. He made 18 starts as a right tackle during his first two seasons and then transitioned to left tackle and started in all 33 games he played in his final three seasons. He ended his career with 43 consecutive starts.
- ➤ As a graduate in 2022, he was the only Bronco to start all 14 games on offense. He did not allow a sack and did not commit a false start or a holding penalty. He was a team captain and was named to the All-Mountain West first team.
- > As a senior in 2021, he started all 12 games at left tackle and was named to the All-Mountain West first team.
- > He is a native of Boise, Idaho.

41 - LB OTIS REESE IV

6-3, 214, Rookie, Mississippi

- ➤ Otis Reese IV was signed by the Titans as a rookie free agent on May 12, 2023.
- ➤ In three seasons at Mississippi (2020-22), he played in 29 games with 27 starts and recorded 198 tackles, 10 tackles for loss, 4.5 sacks, two interceptions, eight passes defensed, one forced fumble and one fumble recovery.
- > As a graduate in 2022, he started all 11 games and finished second on the team with 84 total tackles, including eight tackles for loss. He added three sacks, one interception, one fumble recovery and four passes defensed.
- ➤ He transferred to Mississippi from Georgia following the 2019 season. At Georgia, he saw action in 25 games with one start over two seasons (2018-19) and recorded 16 tackles.
- > He is a native of Leesburg, Ga.

2023 Game Notes:

> At New Orleans (9/10), recorded a special teams tackle in his NFL debut.

76 - OL ANDREW RUPCICH

6-6, 318, 1st Year, Culver-Stockton

- ➤ Andrew Rupcich (last name pronounced "RUPP-sitch") was signed by the Titans as a rookie free agent on May 13, 2022.
- In 2022, he spent all 17 games on the Titans practice squad.
- > During his college career, Rupcich appeared in 48 games, registering 48 consecutive starts at left tackle. He became the first three-time All-American at the same position in the NAIA.
- As a fifth-year senior in 2021, he started all 11 games at left tackle and

earned first-team All-American honors from the Associated Press, NAIA, and the American Football Coaches Association.

> He is a native of Wonder Lake, III.

48 - OLB THOMAS RUSH

6-3, 251, Rookie, Minnesota

- Thomas Rush was signed by the Titans as a rookie free agent on May 12, 2023.
- ➤ In five seasons at the University of Minnesota (2018-22), Rush played in 58 games with 19 starts and recorded 86 tackles, 13.5 tackles for loss, 8.5 sacks, five passes defensed, one forced fumble and one fumble recovery.
- > As a graduate in 2022, he started all 13 games and tallied 34 tackles, 2.5 tackles for loss, 1.5 sacks, two passes defensed and one forced fumble. He was named All-Big Ten honorable mention.
- > As a senior in 2021, he appeared in 13 games with five starts and notched 31 tackles, 7.5 tackles for loss, 5.5 sacks and one pass defensed.
- > He is a native of Marysville, Ohio.

80 - WR SHI SMITH

5-10, 190, 3rd Year, South Carolina

- > Signed to the practice squad on Sept. 26, 2023.
- ➤ Smith was originally drafted by the Panthers in the sixth round (204th overall) of the 2021 NFL Draft and played two seasons in Carolina (2021-22).
- > In 23 career games and six starts prior to joining the Titans, Smith totaled 28 receptions for 400 yards and two touchdowns.
- ➤ In 2022, Smith caught 22 passes for 296 yards and two touchdowns in 17 games played, all career highs.
- ➤ He appeared in 43 games at South Carolina and started 35 games for the Gamecocks. He totaled 174 catches (fourth in school history) for 2,204 yards (eighth in school history) and 13 touchdowns in four seasons (2017–2020).
- ➤ He is a native of Union, S.C.

20 - RB JONATHAN WARD

6-0, 202, 4th NFL Season, Central Michigan

- > Signed as a free agent on October 24, 2023.
- > Rejoined the Titans after being waived-injured at the end of 2023 training camp.
- > Played in three games for the Titans in 2022, totaling five rushes for 25 yards along with two receptions for seven yards.
- > Originally signed by the Cardinals as an undrafted free agent in 2020.
- > Played in 41 games at Central Michigan (2016-2019) and rushed for 2,539 yards and 28 touchdowns on 472 carries.
- Native of Kankakee, III.

CONTACT INFORMATION

Titans Practice Facility/Training Camp Site: Ascension Saint Thomas Sports Park 460 Great Circle Road Nashville, TN 37228

Nissan Stadium: One Titans Way Nashville, TN 37213

Media Resources: www.TennesseeTitans.com/media

Phone:

(615) 565-4000 (main) (615) 565-4100 (media relations) (615) 565-4200 (ticket office)

Titans Football Communications:

Robbie Bohren

Vice President of Football Communications rbohren@titans.nfl.com

Jim Wyatt

Senior Writer/Editor jwyatt@titans.nfl.com

Dwight Spradlin

Director of Football Communications dspradlin@titans.nfl.com

Jared Puffer

Associate Director of Football Communications jpuffer@titans.nfl.com

Kaylee Connors

Coordinator of Football Communications kconnors@titans.nfl.com

Travis McDaniel

Football Communications Seasonal Assistant tmcdaniel@titans.nfl.com



TITANS TV RATINGS

2023 Titans television ratings in the Nashville market:

			Rating/	HH				
Date/Opp	Day/Time	Network	Share	(000)	Rank			
9/10 at NO	Sun. noon	CBS	20.2/55	236	1			
9/17 vs. LAC	Sun. noon	CBS	19.8/55	231	1			
9/24 at Cle	Sun. noon	CBS	16.5/48	193	1			
10/1 vs. Cin	Sun. noon	FOX	19.0/57	222	1			
10/8 at Ind	Sun. noon	CBS	18.8/57	220	1			
10/15 vs. Bal (London)	Sun. 8:30 a.m.	NFLN/WTVF	16.8/55	197	1			
10/29 vs. Atl	Sun. noon	CBS	21.0/60	250	1			
11/2 at Pit	Thu. 7:15 p.m.	Prime Video	TBA	TBA	TBA			
11/12 at TB	Sun. noon	CBS						
11/19 at Jax	Sun. noon	CBS						
11/26 vs. Car	Sun. noon	FOX						
12/3 vs. Ind	Sun. noon	CBS						
12/11 at Mia	Mon. 7:15 p.m.	ESPN						
12/17 vs. Hou	Sun. noon	CBS						
12/24 vs. Sea	Sun. noon	CBS						
12/31 at Hou	Sun. noon	FOX						
TBD vs. Jax	TBD	TBD						
2023 Regular Se	2023 Regular Season Average 18.9/55 222							

Previous yearly Titans television ratings in the Nashville market (regular season only):

Season	Rtg/Shr/(000)	Season	Rtg/Shr/(000)	Season	Rtg/Shr
2022*	21.2/50/245	2013	25.0/41/259	2005	21.8/42
2021	27.1/50/239	2012	23.5/39/239	2004	26.5/48
2020	25.8/47/239	2011	27.7/46/285	2003	33.4/57
2019	24.1/44/238	2010	30.2/50/313	2002	26.8/49
2018	22.7/39/232	2009	30.9/50/315	2001	24.5/42
2017	19.9/35/204	2008	32.4/55/327	2000	29.1/50
2016	22.0/38/221	2007	28.6/49/276	1999	19.8/35
2015	21.3/37/211	2006	23.0/42/217		
2014	20.7/36/209				

* New ratings methodology instituted in January 2022, resulting in less meaningful comparisons to prior years across all programming.

TITANS PODCAST



The OTP: Official Titans Podcast

Hosted by Mike Keith and Amie Wells, The OTP features contributions from TennesseeTitans.com senior writer/editor Jim Wyatt, Titans Radio analyst Dave McGinnis and various Titans players and guests each week.

TITANS TV PROGRAMMING



Titans All Access

Airs locally throughout the season on Nashville's FOX 17 on Friday nights at 11:05 p.m., on MyTV 30 on Saturdays at 10;30 a.m., and on CW58 on Saturdays at 3 p.m.

Titans All Access also has affiliates in Chattanooga, Knoxville, Memphis, Jackson, Huntsville, Ala., and Paducah, Ky.



The Mike Vrabel Show

Airs throughout the season on Tuesday nights at 6:30 p.m. CT on WKRN Channel 2.



Titans Gameday

SPORTSBOOK

Chris Harris, Dave McGinnis and Mike Keith get you the last word before kickoff on Titans Gameday, Sundays at 10:30am on WSMV4.

TITANS RADIO



Titans Radio brings football to fans across the Mid-South in one of the NFL's largest radio networks, including Nashville flagship 104.5 The Zone. Play-by-play announcer **Mike Keith** connection with pro football across the Mid-South dates back to 1996, a year before the Oilers arrived in Tennessee, and he became the "Voice of the Titans" in 1999. Former Titans assistant coach and NFL head coach **Dave McGinnis** began serving as Titans Radio's color analyst in 2017, while Titans Radio gameday host **Rhett Bryan's** involvement with the broadcast dates back to 1997. **Amie Wells** has been reporting on the sidelines since 2018. Former Tennessee Volunteer and NFL offensive lineman **Ramon Foster** joins the Titans Radio crew in 2023.

TITANS RADIO WEEKLY PROGRAMMING

Monday:

"The Mike Vrabel Show" | 6-7 p.m. | Titans Radio/104.5 The Zone

Tuesday:

"Mac Talk" with Dave McGinnis & Rhett Bryan | 6-7 p.m. | 104.5 The Zone

Wednesday:

"Titans Tonight" with Keith Bulluck | 6-7 p.m. | Titans Radio/104.5 The Zone

Sunday (Noon Kickoff):

"Countdown to Kickoff" | 10-11 a.m. | 104.5 The Zone

"Titans Countdown" | 11 a.m.-12 p.m. | Titans Radio/104.5 The Zone

"Titans Talkback" | 3-5 p.m. | 104.5 The Zone

TITANS RADIO AFFILIATES

Flagship			
Nashville	WGFX	FM	104.5
Tennessee			
Camden	WRJB	FM	95.9
	WFWL	AM	1220
Chattanooga	WGOW	FM	102.3
		AM	1150
Clarksville	WKFN	AM	540
		FM	104.1
Cleveland	WCLE	FM	104.1
Columbia	WKOM	FM	101.7
Cookeville	WKXD	FM	106.9
Dickson	WDKN	AM	1260
Franklin	WAKM	AM	950
Greeneville	WIKQ	FM	103.1
Jackson	WZDQ	FM	102.3
Knoxville	WOKI	FM	98.7
Lebanon	WANT	FM	98.9
Lebanon	WCOR	AM	1490
Lewisburg	WJJM	FM	94.3
Manchester	WMSR	FM	107.9
		AM	1320
Memphis	WKIM	FM	98.9
Morristown	WCRK	FM	105.7
Nashville	WGFX	FM	104.5
Shelbyville	WZNG	FM	100.9
		AM	1400
Tri-Cities	WXSM	AM	640
Union City	WQAK	FM	105.7

Tennessee			
Waverly	WQMV	FM	93.5
•		AM	1060
Winchester	WCDT	AM	1340
Alabama			
Birmingham	WJOX	FM	94.5
Bridgeport	WJTW	AM	1480
Florence	WQLT	FM	107.3
Huntsville	WUMP	AM	730
		FM	103.9
Huntsville	WVNN	AM	770
		FM	92.5
Scottsboro	WWIC	AM	1050
Kentucky			
Benton	WCBL	AM	1290
Bowling Green	WPTQ	FM	105.3
Cadiz	WKDZ	FM	106.5
Columbia	WAIN	FM	101.9
		AM	1270
Henderson	WSON	AM	860
		FM	96.5
Madisonville	WWKY	FM	97.7
Owensboro	WVJS	FM	92.9
		AM	1420
			0

NISSAN STADIUM GAMEDAY MEDIA INFORMATION

MEDIA RELATIONS CONTACTS

Titans Media Relations (Press Box Seats 1-7): (615) 565-4450

Robbie Bohren, Vice President, Football Communications

Dwight Spradlin, Director of Football Communications

Jared Puffer, Associate Director of Football Communications (Field Contact)

Kaylee Connors, Coordinator of Football Communications

Travis McDaniel, Football Communications Seasonal Assistant (Media Will Call) Visiting Team Media Relations (Press Box Seats 29-32): (615) 565-4452

DIRECTIONS TO NISSAN STADIUM

FROM AIRPORT TO NISSAN STADIUM (APPROXIMATELY 15 MINUTES): Take I-40 West toward Nashville/Memphis to I-24 West (before downtown). Exit at James Robertson Parkway (Exit 48). Turn left at first light (Interstate Drive). Turn right on Woodland Street. Nissan Stadium will be on the left. Follow signs to parking lot ("M" lot on northwest corner/river side of stadium).

NISSAN STADIUM MEDIA WILL CALL/MEDIA ENTRANCE

The media will call window and media entrance are located in the northwest corner of Nissan Stadium near Gate 6. The media will call window opens three hours prior to kickoff.

FIELD MEDIA VESTS

All members of the media with field access during the game must wear a media vest. Still and video photographers will be issued tan vests, while team-affiliated photographers and videographers (scoreboard, social, coaches' shows, etc.) will be issued gray vests. Additionally, media with in-game field access will be issued an armband. All vests and armbands must be obtained prior to each game at the checkin table. Vest check-in is located on the third-floor landing near the press box. All vests must be returned at the conclusion of the game to Titans personnel or to the vest check-in table.

NISSAN STADIUM PRESS BOX INTERNET ACCESS

Wireless internet access is available free of charge in the Nissan Stadium press box. The login information will be available upon arrival in the press box. A limited number of ethernet lines also are available. Accessing the wireless network works the same in the Nissan Stadium press box as it does in most areas with free connectivity. Titans staff may be able to assist in a limited manner, but you should first contact your company's I.T. department with any questions.

FROM NISSAN STADIUM PRESS BOX TO INTERVIEW ROOMS

Take the press box elevator (Level 3) to field level (Level 1). The Titans interview room is immediately on the right. Turn left and continue straight along the concourse to reach the visiting team's interview room (white line).

POSTGAME POLICIES

Reporters with press box credentials will not be allowed on the field during pre-game activities or during the game itself. Press box credentials do NOT provide access to the field at the two-minute warning in the fourth quarter. Media will be allowed to gather in the Titans interview room to watch the end of the game or remain in the press box to make the short walk down to the field level at the conclusion of the game. Interviews with Titans players are not permitted on the field following the game. The press conference will begin approximately 10 minutes following the conclusion of the game and will be held in the interview room across from the Titans locker room. Key players also will be brought to the interview room. Simultaneously, the locker room will open to credentialed media members with a working function. The press conference audio will be played live over the press box speakers.

POSTGAME QUOTES

Quotes from each team's head coach and key players will be transcribed and distributed throughout the Nissan Stadium press box following the game. The quotes also will be available at www.TennesseeTitans.com/media.

POOL REPORTS

Pool reporters are assigned by the Pro Football Writers of America. Requests for pool reports with game officials must be made in advance through the home team's media relations. Interviews will be conducted virtually. Pool reports will be recorded, transcribed and then distributed in the press box.

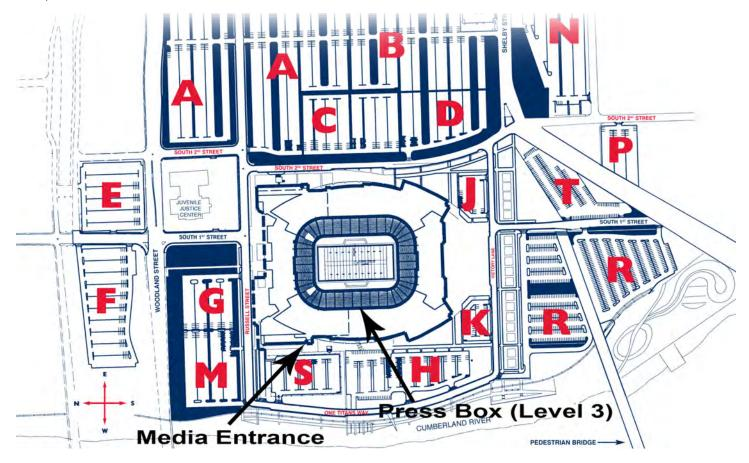
EXITING NISSAN STADIUM

FROM NISSAN STADIUM PRESS BOX TO STADIUM EXIT: Cross the press box catwalk to the third floor lobby. Take the stairs or elevator one floor down to Level 2. Exit through the doors and walk right to get to the "M" lot.

FROM NISSAN STADIUM TO AIRPORT (APPROXIMATELY 15 MINUTES): Take I-24 East toward Chattanooga to I-40 East toward Knoxville. The airport is at Exit 2164

NISSAN STADIUM PARKING AND MEDIA ENTRANCE

The media will call window and media entrance are located in the northwest corner of Nissan Stadium near Gate 6. The media will call window opens three hours prior to kickoff.





2023 NFL SCHEDULE

Games grouped by start times and listed alphabetically by home team. Times listed are local.

WEEK 1

Thursday,	September	7,	2023
-----------	-----------	----	------

Det at KC (Thu) Detroit, 21-20

Sunday, September 10, 2023

Car at Atl Atlanta, 24-10 Hou at Bal Baltimore, 25-9 Cleveland, 24-3 Cin at Cle Jax at Ind Jacksonville, 31-21 TB at Min Tampa Bay, 20-17 Ten at NO New Orleans, 16-15 SF at Pit San Francisco, 30-7 Washington, 20-16 Ari at Was GB at Chi Green Bay, 38-20 IV at Den Las Vegas, 17-16 Mia at LAC Miami, 36-34 Phi at NF Philadelphia, 25-20 LAR at Sea LA Rams, 30-13 Dal at NYG Dallas, 40-0

Monday, September 11, 2023

Buf at NYJ (Mon) NY Jets, 22-16 (OT)

WEEK 2

Thursday, September 14, 2023

Min at Phi (Thu) Philadelphia, 34-28

Sunday, September 17, 2023

GB at Atl Atlanta, 25-24 LV at Buf Buffalo, 38-10 Bal at Cin Baltimore, 27-24 Sea at Det Seattle, 37-31 (OT) Ind at Hou Indianapolis, 31-20 KC at Jax Kansas City, 17-9 Chi at TB Tampa Bay, 27-17 LAC at Ten Tennessee, 27-24 (OT) NYG at Ari NY Giants, 31-28 SF at LAR San Francisco, 30-23 NYJ at Dal Dallas, 30-10 Was at Den Washington, 35-33 Mia at NE Miami, 24-17

Monday, September 18, 2023

NO at Car (Mon) New Orleans, 20-17 Cle at Pit (Mon) Pittsburgh, 26-22

WEEK 3

Thursday, September 21, 2023

NYG at SF (Thu) San Francisco, 30-12

Sunday, September 24, 2023

Ind at Bal Indianapolis, 22-19 (OT) Ten at Cle Cleveland, 27-3 Atl at Det Detroit, 20-6 NO at GB Green Bay, 18-17 Houston, 37-17 Hou at Jax Den at Mia Miami, 70-20 LAC at Min L.A. Chargers, 28-24 NE at NYJ New England, 15-10 Buf at Was Buffalo, 37-3 Car at Sea Seattle, 37-27 Dal at Ari Arizona, 28-16 Chi at KC Kansas City, 41-10 Pit at LV Pittsburgh, 23-18

Monday, September 25, 2023

Phi at TB (Mon) Philadelphia, 25-11

LAR at Cin (Mon) Cincinnati, 19-16

WEEK 4

Thursday, September 28, 2023

Det at GB (Thu) Detroit, 34-20

Sunday, October 1, 2023

Atl vs Jax (Wembley) Jacksonville, 23-7 Mia at Buf Buffalo, 48-20 Min at Car Minnesota, 21-13 Den at Chi Denver, 31-28 Baltimore, 28-3 Bal at Cle Pit at Hou Houston, 30-6 LAR at Ind LA Rams, 29-23 (OT) TB at NO Tampa Bay, 26-9 Was at Phi Philadelphia, 34-31 (OT) Cin at Ten Tennessee, 27-3

NE at Dal Dallas, 38-3
Ari at SF San Francisco, 35-16

LA Chargers, 24-17

KC at NYJ Kansas City, 23-20 **Monday, October 2, 2023**

LV at LAC

Sea at NYG (Mon) Seattle, 24-3

WEEK 5

Thursday, October 5, 2023

Chi at Was (Thu) Chicago, 40-20

Sunday, October 8, 2023

Jax vs Buf (Tottenham) Jacksonville, 25-20 Hou at Atl Atlanta, 21-19 Car at Det Detroit, 42-24 Ten at Ind Indianapolis, 23-16 Miami, 31-16 NYG at Mia NO at NE New Orleans, 34-0 Bal at Pit Pittsburgh, 17-10 Cin at Ari Cincinnati, 34-20 Phi at LAR Philadelphia, 23-14 NYJ at Den New York Jets, 31-21 KC at Min Kansas City, 27-20 Dal at SF San Francisco, 42-10

Monday, October 9, 2023

GB at LV (Mon) Las Vegas, 17-13

WEEK 6

Thursday, October 12, 2023

Den at KC (Thu) Kansas City, 19-8

Sunday, October 15, 2023

Bal vs Ten (Tottenham) Baltimore, 24-16 Was at Atl Washington, 24-16 Min at Chi Minnesota, 19-13 Sea at Cin Cincinnati, 17-13 SF at Cle Cleveland, 19-17 NO at Hou Houston, 20-13 Ind at Jax Jacksonville, 37-20 Car at Mia Miami, 42-21 NF at IV Las Vegas, 21-17 Ari at LAR L.A. Rams, 26-9 Phi at NYJ N.Y. Jets, 20-14 Det at TB Detroit, 20-6 NYG at Buf Buffalo, 14-9

Monday, October 16, 2023

Dal at LAC (Mon) Dallas, 20-17

WEEK 7

Thursday, October 19, 2023

Jax at NO (Thu) Jacksonville, 31-24

Sunday, October 22, 2023

Det at Bal Baltimore, 38-6 LV at Chi Chicago, 30-12 Cle at Ind Cleveland, 39-38 Buf at NE New England, 29-25 Was at NYG N.Y. Giants, 14-7 Atl at TB Atlanta, 16-13 Pit at LAR Pittsburgh, 24-17 Ari at Sea Seattle, 20-10 GB at Den Denver, 19-17 LAC at KC Kansas City, 31-17 Mia at Phi Philadelphia, 31-17

Monday, October 23, 2023

SF at Min (Mon) Minnesota, 22-17

WEEK 8

Carolina, 15-13

Thursday, October 26, 2023

TB at Buf (Thu) Buffalo, 24-18

Sunday, October 29, 2023

Hou at Car

LAR at Dal Dallas, 43-20 Minnesota, 24-10 Min at GB NO at Ind New Orleans, 38-27 NE at Mia Miami, 31-17 NYJ at NYG NY Jets, 13-10 (OT) Jax at Pit Jacksonville, 20-10 Atl at Ten Tennessee, 28-23 Phi at Was Philadelphia, 38-31 Cle at Sea Seattle, 24-20 Bal at Ari Baltimore, 31-24 KC at Den Denver, 24-9 Cin at SF Cincinnati, 31-17 Chi at LAC LA Chargers, 30-13

Monday, October 30, 2023

LV at Det (Mon) Detroit, 26-14

WEEK 9

Thursday, November 2, 2023

Ten at Pit (Thu) Pittsburgh, 20-16

Sunday, November 5, 2023

Mia vs KC (Frankfurt) Kansas City, 21-14 Min at Atl Minnesota, 31-28 Sea at Bal Baltimore, 37-3 Ari at Cle Cleveland, 27-0 LAR at GB Green Bay, 20-3 TB at Hou Houston, 39-37 Was at NE Washington, 20-17 Chi at NO New Orleans, 24-17 Ind at Car Indianapolis, 27-13 NYG at I V Las Vegas, 30-6 Dal at Phi Philadelphia, 28-23 Cincinnati, 24-18 Buf at Cin

Monday, November 6, 2023

LAC at NYJ (Mon) 8:15p (ET) ESPN

WEEK 10

Thursday, November 9, 2023

Car at Chi (Thu) 7:15p (CT) Prime Video

Sunday, November 12, 2023

Ind vs NE (Frankfurt) 3:30p (CET) NFLN
Cle at Bal 1:00p (ET) FOX

12:00p (CT)

1:00p (ET)

1:00p (ET)

1:00p (ET)

12:00p (CT)

Det at NO

Atl at NYJ

Ari at Pit

Car at TB

Ind at Ten

FOX

FOX

CBS

CBS

CBS

Buf at LAC (Sat)

Ind at Atl

GB at Car

Cle at Hou

Sunday, December 24, 2023

5:00p (PT)

1:00p (ET)

1:00p (ET)

12:00p (CT)

Dal at Was

Week 18 games TBD

Peacock

FOX

FOX

CBS

TBD

* - Select Prime Time games subject to change;

TBD

Tomicoccontant	o.com, modia		2020 Rogular Goadon	WOOK TO: THUILD	at Baccaricoro			. ago oo
			2023 N	FL SCHED	ULE			
Hou at Cin	1:00p (ET)	CBS	Mia at Was	1:00p (ET)	FOX	Det at Min	12:00p (CT)	FOX
SF at Jax	1:00p (ET)	FOX	Den at Hou	3:05p (CT)	CBS	Was at NYJ	1:00p (C1)	CBS
NO at Min	12:00p (CT)		Cle at LAR	1:25p (PT)	FOX	Sea at Ten	12:00p (LT)	
GB at Pit	1:00p (C1)	CBS	SF at Phi	4:25p (FT)	FOX	Jax at TB	4:05p (ET)	CBS
Ten at TB	1:00p (ET)	CBS	KC at GB	7:20p (CT)	NBC*	Ari at Chi	3:25p (CT)	FOX
Atl at Ari	2:05p (MST)		Monday, December		NDC	Dal at Mia	4:25p (ET)	FOX
Det at LAC	1:05p (MST)	CBS	Cin at Jax (Mon)	8:15p (ET)	ESPN*	NE at Den	6:15p (MT)	NFLN
NYG at Dal	3:25p (CT)	FOX	Cili at Jax (WOII)	6.15p (E1)	LOFIN	Monday, December	,	INITLIN
Was at Sea	1:25p (CT)	FOX		WEEK 14		LV at KC (Mon)	12:00p (CT)	CBS
NYJ at LV	5:20p (PT)	NBC*	Thursday, Decemb			NYG at Phi (Mon)	4:30p (ET)	FOX
Monday, November	,	NBC	NE at Pit (Thu)	8:15p (ET)	Prime Video	Bal at SF (Mon)	5:15p (PT)	ABC
Den at Buf (Mon)	8:15p (ET)	ESPN	Sunday, Decembe	,	T TILLIC VIGCO	Darat Or (MOII)	5.15p (1 1)	ABO
Dell'at Bai (Moli)	0.10p (L1)	LOIN	TB at Atl	1:00p (ET)	CBS	\	WEEK 17	
V	VEEK 11		LAR at Bal	1:00p (ET)	FOX	Thursday, Decemb	er 28, 2023	
Thursday, November	er 16, 2023		Det at Chi	12:00p (CT)	FOX	NYJ at Cle (Thu)	8:15p (ET)	Prime Video
Cin at Bal (Thu)	8:15p (ET)	Prime Video	Ind at Cin	1:00p (ET)	CBS	Saturday, December	er 30, 2023	
Sunday, November	19, 2023		Jax at Cle	1:00p (ET)	CBS	Det at Dal (Sat)	7:15p (CT)	ESPN/ABC
Dal at Car	1:00p (ET)	FOX	Car at NO	12:00p (CT)	FOX	Sunday, December	31, 2023	
Pit at Cle	1:00p (ET)	CBS	Hou at NYJ	1:00p (ET)	CBS	Mia at Bal	1:00p (ET)	CBS
Chi at Det	1:00p (ET)	FOX	Min at LV	1:05p (PT)	FOX	NE at Buf	1:00p (ET)	CBS
LAC at GB	12:00p (CT)	FOX	Sea at SF	1:05p (PT)	FOX	Atl at Chi	12:00p (CT)	CBS
Ari at Hou	12:00p (CT)		Buf at KC	3:25p (CT)	CBS	Ten at Hou	12:00p (CT)	
Ten at Jax	1:00p (ET)	CBS	Den at LAC	1:25p (PT)	CBS	LV at Ind	1:00p (ET)	CBS
LV at Mia	1:00p (ET)	CBS	Phi at Dal	7:20p (CT)	NBC*	Car at Jax	1:00p (ET)	CBS
NYG at Was	1:00p (ET)	FOX	Monday, Decembe			LAR at NYG	1:00p (ET)	FOX
TB at SF	1:05p (PT)	FOX	Ten at Mia (Mon)	8:15p (ET)	ESPN*	Ari at Phi	1:00p (ET)	FOX
NYJ at Buf	4:25p (ET)	CBS	GB at NYG (Mon)	8:15p (ET)	ABC*	NO at TB	1:00p (ET)	FOX
Sea at LAR	1:25p (PT)	CBS	,	,		SF at Was	1:00p (ET)	FOX
Min at Den	6:20p (MT)	NBC*		WEEK 15		Pit at Sea	1:05p (PT)	FOX
Monday, November	,		Thursday, Decemb			LAC at Den	2:25p (MT)	CBS
Phi at KC (Mon)	7:15p (CT)	ESPN/ABC	LAC at LV (Thu)	5:15p (PT)	Prime Video	Cin at KC	3:25p (CT)	CBS
- (/	-1 (-)		Saturday, Decemb	,		GB at Min	7:20p (CT)	NBC*
٧	VEEK 12		TBD	TBD	NFLN		,	
Thursday, November	er 23, 2023		TBD	TBD	NFLN	1	WEEK 18	
GB at Det	12:30p (ET)	FOX	TBD	TBD	NFLN	Saturday, January	6, 2024	
Was at Dal	3:30p (CT)	CBS	Saturday Pool Dat	e/Time/Networl	k TBD	Game TBD	TBD	ESPN/ABC*
SF at Sea	5:20p (PT)	NBC	Atl at Car	TBD	TBD	Game TBD	TBD	ESPN/ABC*
Friday, November 2	4, 2023		Min at Cin	TBD	TBD	Sunday, January 7	, 2024	
Mia at NYJ	3:00p (ET)	Prime Video	Chi at Cle	TBD	TBD	Games TBD	TBD	CBS*
Sunday, November			Den at Det	TBD	TBD	Games TBD	TBD	FOX*
NO at Atl	1:00p (ET)	FOX	Pit at Ind	TBD	TBD	Games TBD	TBD	CBS*
Pit at Cin	1:00p (ET)	CBS	Sunday, Decembe	r 17, 2023		Games TBD	TBD	FOX*
Jax at Hou	12:00p (CT)		TB at GB	12:00p (CT)	FOX	Game TBD	TBD	NBC*
TB at Ind	1:00p (ET)	CBS	NYJ at Mia	1:00p (ET)	CBS	Week 18 Game Poo	ol Date/Time/N	etwork TBD
NE at NYG	1:00p (ET)	FOX	NYG at NO	12:00p (CT)	FOX	Sea at Ari	TBD	TBD
Car at Ten	12:00p (CT)	FOX	Hou at Ten	12:00p (CT)		Pit at Bal	TBD	TBD
LAR at Ari	2:05p (MST)		SF at Ari	2:05p (MST)		TB at Car	TBD	TBD
Cle at Den	2:05p (MT)	FOX	Was at LAR	1:05p (PT)	CBS	Cle at Cin	TBD	TBD
KC at LV	1:25p (PT)	CBS	Dal at Buf	4:25p (ET)	FOX	Min at Det	TBD	TBD
Buf at Phi	4:25p (ET)	CBS	Phi at Sea	1:25p (PT)	FOX	Chi at GB	TBD	TBD
Bal at LAC	5:20p (PT)	NBC*	Bal at Jax	8:20p (ET)	NBC*	Hou at Ind	TBD	TBD
Monday, November	,		Monday, December	,		KC at LAC	TBD	TBD
Chi at Min (Mon)	7:15p (CT)	ESPN*	KC at NE (Mon)	8:15p (ET)	ESPN*	Den at LV	TBD	TBD
J at 11111 (111011)		_0114	at the (Mon)	5.10p (L1)	20114	Buf at Mia	TBD	TBD
v	VEEK 13			WEEK 16		NYJ at NE	TBD	TBD
Thursday, November			Thursday, Decemb			Atl at NO	TBD	TBD
Sea at Dal (Thu)	7:15p (CT)	Prime Video	NO at LAR (Thu)	5:15p (PT)	Prime Video	Phi at NYG	TBD	TBD
Sunday, December	,	. IIIIC VIGEO	Saturday, Decemb	,	. IIIIIG VIGGO	LAR at SF	TBD	TBD
LAC at NE	1:00p (ET)	CBS	Cin at Pit (Sat)	4:30p (ET)	NBC	Jax at Ten	TBD	TBD
Data ANO	1.00P (L1)	CD3	Duf at I AC (Cat)	T.00P (L1)	Dannak	Dal at Maa	TDD	TDD



									DNAL STANDINGS								
AFC East	W	L	Т	Pct			Conf		NFC East	W	L	Т	Pct	Home			
Miami Dolphins	6	3	0	.667			4-2-0		Philadelphia Eagles	8	1	0	.889			6-0-0	
New York Jets	4	3	0	.571	2-2-0	2-1-0	2-2-0	1-1-0	Dallas Cowboys	5	3	0	.625	3-0-0	2-3-0	2-3-0	1-1-
Buffalo Bills	5	4	0	.556	4-1-0		2-4-0		Washington Commanders	4	5	0	.444			2-4-0	0-3-
New England Patriots	2	7	0	.222	1-4-0	1-3-0	2-3-0	2-2-0	New York Giants	2	7	0	.222	1-3-0	1-4-0	2-3-0	1-1-
AFC North	w	L	т	Pct	Home	Road	Conf	Div	NFC North	w	L	Т	Pct	Home	Road	Conf	Div
Baltimore Ravens	7	2	0	.778	3-1-0	4-1-0	4-2-0	2-1-0	Detroit Lions	6	2	0	.750	3-1-0	3-1-0	4-1-0	1-0-
Pittsburgh Steelers	5	3	0	.625	3-2-0	2-1-0	4-2-0	2-0-0	Minnesota Vikings	5	4	0	.556	1-3-0	4-1-0	5-2-0	2-0-
Cleveland Browns	5	3	0	.625	4-1-0	1-2-0	3-2-0	1-2-0	Green Bay Packers	3	5	0	.375	2-2-0	1-3-0	3-3-0	1-2-
Cincinnati Bengals	5	3	0	.625	3-1-0	2-2-0	1-3-0	0-2-0	Chicago Bears	2	7	0	.222	1-3-0	1-4-0	1-4-0	0-2-
AFC South	w	L	т	Pct	Home	Road	Conf	Div	NFC South	w	L	Т	Pct	Home	Road	Conf	Div
Jacksonville Jaguars	6	2	0	.750	2-2-0	4-0-0	4-2-0	2-1-0	New Orleans Saints	5	4	0	.556	2-2-0	3-2-0	2-2-0	1-1-
Houston Texans	4	4	0	.500	3-1-0	1-3-0	2-2-0	1-1-0	Atlanta Falcons	4	5	0	.444	3-2-0	1-3-0	3-3-0	2-0-
Indianapolis Colts	4	5	0	.444	1-4-0	3-1-0	3-3-0	2-2-0	Tampa Bay Buccaneers	3	5	0	.375	1-3-0	2-2-0	3-3-0	1-1-
Tennessee Titans	3	5	0	.375	3-1-0	0-4-0	2-4-0	0-1-0	Carolina Panthers	1	7	0	.125	1-3-0	0-4-0	0-5-0	0-2-
AFC West	w	L	т	Pct	Home	Road	Conf	Div	NFC West	w	L	Т	Pct	Home	Road	Conf	Div
Kansas City Chiefs	7	2	0	.778	4-1-0	3-1-0	5-1-0	2-1-0	San Francisco 49ers	5	3	0	.625	3-1-0	2-2-0	4-1-0	2-0-
Las Vegas Raiders	4	5	0	.444	3-1-0	1-4-0	2-3-0	1-1-0	Seattle Seahawks	5	3	0	.625	3-1-0	2-2-0	4-1-0	1-1-
Los Angeles Chargers	3	4	0	.429	2-2-0	1-2-0	1-3-0	1-1-0	Los Angeles Rams	3	6	0	.333	1-3-0	2-3-0	2-4-0	2-1-
Denver Broncos	3	5	0	.375	2-3-0	1-2-0	1-4-0	1-2-0	Arizona Cardinals	1	8	0	.111	1-3-0	0-5-0	1-5-0	0-3-

x - Clinched Playoffs; y - Clinched Division; z - Clinched Home Field

Page 94

TITANS OFFENSIVE AND DEFENSIVE RANKINGS BY THE WEEK AND BY THE SEASON															
2023 S	eason	NF	L OFFEN	SE	AF	C OFFEN	SE	2023 Se	eason	NF	L DEFEN	SE	AF	C DEFEN	SE
Week	Орр.	Tot	Rush	Pass	Tot	Rush	Pass	Week	Орр.	Tot	Rush	Pass	Tot	Rush	Pass
1	at NO	14	12	17	7	5	10	1	at NO	23	5	26	10	3	13
2	LAC	21	11	22	11	5	13	2	LAC	20	3T	28	9	1	14
3	at Cle	30	25T	29	14	12	14	3	at Cle	17	5	27	7	2	14
4	Cin	28	15	28	13	8	14	4	Cin	12	4	23	6	1	11
5	at Ind	24 26	18 17	28	11 12	10 10	14	5	at Ind	15	9 13	23	6	4	11 10
6 7	Bal	26 28	17	29 30	13	10	14 14	6 7	Bal Bye	18 17	13	21 22	7	5 6	11
8	Bye Atl	26 24	13	29	11	6	14	8	Atl	22	16	19	10	7	9
9	at Pit	23	12	26	11	6	13	9	at Pit	20	19	16	10	10	8
10	at TB	20	12	20	l ''	O	10	10	at TB	20	10	10	10	10	O
11	at Jax							11	at Jax						
12	Car							12	Car						
13	Ind							13	Ind						
14	at Mia							14	at Mia						
15	Hou							15	Hou						
16	Sea							16	Sea						
17	at Hou							17	at Hou						
18	Jax •							18	Jax •						
Titans i			ensive ra		15	4	16	Titans in			fensive ra 1	_	10	4	16
Titans i		30 17	13 5	30 24	9	4 4	16 13	Titans ir		23 12	2	32 25	13 5	1 2	16 12
Titans i		2T	2	23	2T	2	10	Titans in		28	19	29	14	9	16
Titans i		12	3	21	5	2	9	Titans ir		21	12	24	11	7	13
Titans i		25	7	29	11	3	14	Titans in		8	18	6	5	8	4
Titans i		23	15	23	9	8	11	Titans in		13	4	25	5	1	12
Titans i	n 2016	11	3	25	5	2	11	Titans in		20	2	30	11	1	16
Titans i	n 2015	30	25	25T	16	10	14	Titans ir	1 2015	12	18	7	8	12	3
Titans i	n 2014	29	26	22	14	14	11	Titans ir	1 2014	27	31	15	16	15	9
Titans i		22	14	21	11	7	11	Titans in		14	20	11	8	8	6
Titans i		26	21	22	12	10	11	Titans ir		27	24	26	15	11	14
Titans i		17	31	12	8	16	5	Titans ir		18T	24	14	11	11	10
Titans i		27	17	25	15	10	13	Titans in		26	20	29	13	10	14
Titans i Titans i		12 21	2 7	23 27	6 10	2	10 12	Titans ir Titans ir		28 7	11T 6	31 9	14	5T 3	16 4
Titans i		21	5	27	10	3	14	Titans ir		, 5	5	10	4	3	9
Titans i		27	5	30	12	3	15	Titans ir		32	30	27	16	15	15
Titans i		17	23	9	10	12	5	Titans ir		19	22	17	10	11	7
Titans i		11	14	10	6	10	5	Titans ir		27	18	26	13	11	12
Titans i		8	26	5	4	14	3	Titans in		12	1	30	9	1	15
Titans i		17	11	20	9	7	11	Titans in		10	2	25	5	2	13
Titans i	n 2001	8	12	8T	5	8	4	Titans in	2001	25	5	31	15	3	16
Titans i	n 2000	14	7	16	8	6	8	Titans in	2000	1	3	1	1	2	1
Titans i	n 1999	13	13	13T	6	9	5T	Titans in	1999	17	10	25	12	6	15

OPP KICKOFF RET

OPP TOUCHDOWNS

Avg return

Rushina

Passing

Returns

32

20.3

41

9

29 24

3 0

40 37

20.3

38 55 39

14 18 14

22.2 23.7

36

1

37

25 21

0 2

32 21

23.4 22.0

27 25

43 51

10 11 17

25

27.8

32 36

9 5

22

27.2 27.6

34

6 3

31

48

28

45

24.4 26.1

40 55

21

15 31 21

33 30 56

16

8 3 2

61

25.0 24.2

12

12

1

71

16

24.8 24.1

7

23 31

22.7

34 32 48 25

10

58

35

11

21 24 33

3 2

58 57

21.8

46 51

20

22.6 20.1

12

57

17 7

81 74

18.8

10 7

20 27 27

5 6 2

20.0 24.9

40 46 20 39

69

52 35

18

29

76

20.9

10 26

3

76

21.0

8

5

TENNESSEE TITANS OFFENSIVE AND DEFENSIVE STATS, 1999-2022 (REGULAR SEASON) 1999-2022 TITANS - OFFENSE **OFFENSE** 2022 2021 2020 2019 2018 2017 2016 2015 2014 2013 2012 2011 | 2010 2009 2008 2007 | 2006 2005 2004 2003 2002 2001 2000 13-3 GAMES (Won-Lost) 7-10 12-5 11-5 9-7 9-7 9-7 9-7 3-13 2-14 7-9 6-10 9-7 6-10 8-8 13-3 10-6 8-8 4-12 5-11 12-4 11-5 7-9 13-3 381 290 322 308 299 294 FIRST DOWNS 362 317 289 298 258 311 260 28 252 288 268 306 261 279 310 312 288 71 87 107 109 104 134 142 106 97 115 66 75 103 70 73 115 108 118 105 72 85 112 Rushina 104 84 Passing 153 194 203 177 156 157 175 195 159 172 166 185 155 154 143 171 133 191 200 211 182 179 167 167 Penalty 20 36 27 36 37 24 36 24 25 24 19 23 16 23 18 22 25 18 YDS GAINED (tot) 5.352 5.045 5.822 6.343 5.805 4.998 5.024 5.728 4.988 4.859 5.390 5.010 5.361 4.834 5.623 5.018 4.987 4.810 5.122 5.487 5.501 5.272 5.350 5.296 296.8 342 5 396 4 362.8 3124 314 0 358.0 311.8 303.7 336.9 313 1 335.1 302 1 3514 313.6 311.7 300.6 320 1 342 9 343 8 329.5 334 5 334 4 331.0 Avg per Game RUSHING (net) 2.131 2.404 2.223 2.023 1.833 2.187 1.485 1.447 1.894 1.687 1.438 1.727 2.199 2.109 1.525 1.871 1.623 1.952 1.794 2.085 1.811 Avg per Game 125.4 141.4 168.1 138.9 126.4 114.6 136.7 92.8 90.4 118.4 105.4 89.9 107.9 162.0 137.4 131.8 138.4 95.3 116.9 101.4 122.0 112.1 130.3 113.2 Rushes 487 551 521 445 454 443 476 371 356 462 378 376 406 499 508 543 469 397 420 486 511 468 546 459 4.5 4.1 4.1 4.1 4.5 3.8 4.4 5.2 5.0 4.6 4.0 4.5 3.8 4.3 5.2 4.3 3.9 4.7 3.8 3.3 3.8 3.8 3.9 Yards per Rush 4.4 PASSING (net) 2,914 3.418 3.653 3.582 2.975 3,191 3.541 3.503 3.412 3.496 3.323 3.923 3.107 3.031 2.819 2,878 2.596 3.597 3.616 3.878 3.320 3.558 3.265 3.485 Avg per Game 201.1 228.3 223.9 185.9 221.3 218.9 213.3 218.5 245.2 194.2 189.4 176.2 162.3 226.0 242.4 207.5 222.4 204.1 217.8 456 474 476 453 500 527 Passes Att 535 485 448 437 496 504 551 513 533 540 584 464 447 594 589 502 515 462 285 359 316 297 293 306 307 342 299 328 318 353 273 271 265 288 226 358 356 315 306 307 286 304 Completed Pct Completed 62.5 67.1 65.2 66.3 67.0 61.7 60.9 62.1 58.3 61.5 58.9 60.4 57.6 56.9 58.5 62.1 50.6 60.3 60.4 62.7 61.2 59.6 57.7 Yards Gained 3.227 3.745 3.826 3.956 3.255 3.394 3.720 3.893 3.738 3.710 3.577 4.113 3.278 3.104 2.902 3.077 2.748 3.797 3.933 4.031 3.441 3.867 3.430 3.622 29 25 49 47 25 56 47 35 28 54 50 37 39 24 27 15 12 30 31 44 25 21 43 28 313 374 203 390 326 214 254 171 73 200 317 121 309 Yards Lost 327 173 280 179 190 83 199 152 153 165 137 Had intercepted 11 14 7 8 12 17 11 17 16 16 16 14 15 15 9 17 19 14 19 9 15 17 16 13 ards Opp Ref 179 252 81 204 219 262 203 263 214 132 260 167 120 121 88 116 250 293 306 264 179 163 236 227 Opp TDs on Inf 0 0 3 2 0 0 0 **PUNTS** 90 58 50 78 75 75 77 88 89 79 83 86 77 69 87 73 88 78 79 71 66 85 76 90 Avg Yards 53.1 44.3 45.1 47. 46.4 49.7 44.2 47.4 46.3 42.9 46.4 43.6 42.9 43.4 42.8 41.9 42.7 43.2 42.9 43.9 42.0 40.8 42.5 **PUNT RETURNS** 36 30 23 22 27 36 30 38 30 31 31 47 27 33 34 42 37 45 40 37 28 36 53 40 9.0 8.5 7.9 8.1 6.9 7.7 15.3 10.4 12.2 9.7 8.7 12.6 9.3 4.3 7.8 7.8 12.7 9.0 Avg Return 8.4 9.8 7.7 8.8 6.7 11.6 0 0 0 0 0 0 0 0 0 0 0 3 0 0 0 Returned for TD 0 0 3 KICKOFF RETURNS 37 40 38 30 23 28 33 33 48 44 63 32 64 69 52 52 79 70 79 68 50 71 47 56 Avg Return 21.4 19.5 20.2 21.3 32.0 22.1 19.1 20.6 23.4 24.9 23.6 26.0 24.3 20.5 25.4 21.1 23.2 24.2 19.7 19.1 19.6 19.9 26.1 18.6 Returned for TD 0 0 0 0 0 0 0 0 0 0 0 0 0 0 0 0 0 0 **PENALTIES** 111 103 86 99 82 85 110 93 111 101 106 104 128 98 108 101 94 125 110 110 112 119 107 114 Yards Penalized 1.012 779 960 1.040 923 887 1.025 1.069 **FUMBLES BY** 23 25 15 21 18 10 17 25 23 27 21 17 22 27 18 32 29 27 33 24 20 18 24 17 12 11 5 9 6 7 16 10 9 12 8 14 16 8 17 7 12 12 12 10 11 14 9 Fumbles Lost 8 Opp Fumbles 19 21 21 16 14 23 12 16 24 15 20 25 20 28 26 19 20 22 21 22 21 39 39 Opp Fum Lost 6 6 8 9 6 9 8 12 5 12 8 11 12 11 11 12 13 11 11 13 24 POSS. TIME (avg) 32:40 28:31 29:51 30:32 29:25 27:31 30:00 27:18 27:52 25:54 28:27 29:09 31:38 31:40 32:52 29:16 28:28 29:28 27:17 31:13 32:47 31:29 33:48 31:30 TOUCHDOWNS 34 49 62 54 34 33 46 37 28 41 36 34 40 39 41 28 36 33 41 48 42 39 38 46 Rushing 16 23 26 21 15 18 16 10 6 16 10 8 13 19 24 17 15 8 12 11 16 12 14 19 16 22 33 29 16 14 29 25 20 22 17 22 24 16 13 9 13 20 27 30 22 23 18 23 Returns 3 3 3 8 6 EXTRA-PT KICKS 32/33 43/47 51/53 50/52 28/31 31/33 39/41 29/31 27/27 41/41 35/35 34/34 38/38 37/37 40/40 28/28 32/32 30/32 39/39 43/44 36/36 34/35 37/38 43/43 1/1 2/2 4/7 1/2 0/1 0/0 0/5 3/5 0/1 0/0 1/1 0/0 1/2 1/2 1/1 0/0 3/3 0/1 1/2 3/4 2/6 3/4 0/0 1/3 FIELD GOALS/FGA 20/24 26/32 20/28 8/18 26/30 35/42 22/24 14/16 19/22 25/29 25/31 29/32 24/26 27/32 29/33 35/39 22/28 23/29 19/27 32/37 25/31 20/28 27/33 21/25 POINTS SCORED 419 402 310 334 254 330 356 375 301 324 344 367 336 346 392 298 491 381 299 362 325 354 299 435 TURNOVER DIFF. -10 0 0 +13 +19 -3 +11 +6 1999-2022 TITANS - DEFENSE DEFENSE 2022 2021 2020 2019 2018 2017 2016 2015 2014 2013 2012 2011 2010 2009 2008 2007 2006 2005 2004 2003 2002 2001 2000 1999 POINTS ALLOWED 354 439 331 303 356 378 423 438 381 471 317 339 402 234 297 400 421 439 324 324 388 191 324 359 OPP FIRST DOWNS 339 331 391 335 298 323 324 317 357 329 358 324 356 323 276 268 329 294 318 275 297 300 215 300 121 Rushina 93 90 113 95 98 68 70 101 119 108 122 111 107 89 81 80 89 99 79 75 79 62 81 215 204 247 213 182 231 227 192 211 191 210 187 214 210 166 165 181 180 189 167 197 192 134 193 37 25 31 31 27 18 24 30 26 26 35 24 29 27 25 30 29 26 Penalty 24 19 OPP YARDS GAINED 5.978 5.607 6.372 5.752 5.334 5.248 5.720 5.475 5.968 5.407 5.999 5.682 5.883 5.850 4.698 4.665 5.915 5.110 5.724 4.901 4.964 5.515 3.814 5.245 329.8 398.3 359.5 333.4 328.0 357.5 342.2 373.0 337.9 374.9 355.1 367.7 365.6 293.6 291.6 369.7 319.4 357.8 306.3 310.3 238.4 327.8 2,053 OPP RUSHING(net) 1,438 1,797 2,035 1,711 1,390 1,307 1,933 1,672 1,863 1,420 1,413 2.195 1,795 1,851 1,502 1,478 2.313 1.894 1,917 1,295 1.424 1,431 1,550 76.9 84.6 104.5 116.4 88.3 112.3 128.3 106.9 93.9 92.4 118.4 119.8 80.9 89.0 89 4 86.9 96.9 Avg per Game 120.8 88.88 137.2 112.2 127.2 115.7 144.6 390 427 415 429 356 462 515 483 461 402 403 506 449 421 372 405 387 383 4.0 4.2 Yards per Rush 3.4 3.9 4.5 4.0 4.3 3.6 4.0 3.9 4.3 4.2 4.5 39 4.3 3.7 4.0 46 4.6 3.8 3.8 3.5 3.6 4.0 OPP PASSING(net) 4.671 4,439 3.471 3,828 4.307 3.678 3,773 3.612 3.964 4.032 4.139 3.196 3,187 3.602 3,216 3,807 3,606 3.540 4.084 2.424 3,695 4.169 4.080 3.629 269.2 235.8 252.0 258.7 274.8 245.2 277.4 255.0 216.9 239.3 229.9 225.8 247.8 226.8 199.8 199.2 225.1 201.0 237.9 225.4 221.3 255.3 151.5 230.9 Avg per Game Passes Att 671 628 630 598 533 605 635 502 545 545 564 591 625 604 575 569 530 470 524 546 562 559 466 557 Completed 439 395 423 386 337 369 388 319 347 344 374 369 410 404 342 349 335 296 333 332 339 328 242 312 64.5 63.2 61.0 61.1 63.5 63.7 63.1 66.3 66.9 59.5 63.2 63.0 63.5 60.8 60.3 58.7 56.0 Pct Completed 65.4 62.9 67.1 62.4 65.6 61.3 51.9 39 43 19 43 39 43 40 39 39 36 39 28 40 32 26 41 32 38 40 32 55 54 Sacked 44 40 Yards Los 264 316 154 276 248 272 278 271 222 227 241 180 272 224 262 241 148 246 220 223 213 175 337 305 INTERCEPTED BY 12 16 14 16 15 14 11 12 11 12 13 19 11 17 20 20 22 17 9 18 21 18 13 17 149 128 189 158 120 154 68 164 122 113 358 179 198 433 351 358 282 129 285 312 198 78 285 257 Yards Returned Returned for TD 0 0 0 3 3 0 OPP PUNT RETURNS 59 22 20 30 33 41 36 47 43 35 39 36 35 29 32 31 33 32 31 30 28 36 28 45 Avg return 9.0 9.0 9.6 12.9 8.1 6.0 10.4 7.2 9.1 6.3 9.2 13.9 7.3 7.4 10.8 10.1 8.6 7.0 6.1 6.1 8.8 8.4 4.5 5.7

2023 TENNESSEE TITANS REGULAR SEASON STATISTICS

Won 3, Lost 5											
Date	W-L	Score	OT	Opponent	Attendance						
09/10	L	15-16		at New Orleans	70,024						
09/17	W	27-24	OT	L.A. Chargers	67,438						
09/24	L	3-27		at Cleveland	67,919						
10/01	W	27-3		Cincinnati	68,951						
10/08	L	16-23		at Indianapolis	65,287						
10/15	L	16-24		Baltimore	61,011						
10/29	W	28-23		Atlanta	68,008						
11/02	L	16-20		at Pittsburgh	65,969						
11/12				at Tampa Bay							
11/19				at Jacksonville							
11/26				Carolina							
12/03				Indianapolis							
12/11				at Miami							
12/17				Houston							
12/24				Seattle							
12/31				at Houston							
01/07				Jacksonville							

Statistic		Ten		Opr		
Total First Downs		143		151	<u>).</u>	
Rushing		47	'	48		
Passing		70		88		
Penalty		26		15		
3rd Down: Mad	le/Att	32/	99	43/1	108	
3rd Down Pct		32.		39.8		
4th Down: Mad	e/Att	5/8		5/8		
4th Down Pct.		62.	5	62.5	5	
Possession Avg.		29:	55	30:0)5	
Total Net Yards		241	6	270	2	
Avg. Per Game	;	302	0	337	.8	
Total Plays		468		504		
Avg. Per Play		5.2		5.4		
Net Yards Rushing	9	916	;	918		
Avg. Per Game	•	114	.5	114	.8	
Total Rushes		206	i	226		
Net Yards Passing	J	150	0	178	4	
Avg. Per Game	;	187	.5	223	.0	
Sacked/Yards I	_ost	29/2		21/1	62	
Gross Yards		170	4	194	6	
Att./Completion		233	/144	257	/177	
Completion Pct	t.	61.8	3	68.9)	
Had Intercepted	d	7		2		
Punts/Average			52.3	33/4		
Net Punting Av	g.		43.5	33/4		
Penalties/Yards		49/	404	51/4	112	
Fumbles/Ball Lost		6/2		9/4		
Touchdowns		13		13		
Rushing		6		5		
Passing		7		8		
Returns		0		0		
Score By Periods	Q1	Q2	Q3	Q4	ОТ	PTS
Team	25	57	40	23	3	148
Opponents	35	42	33	50	0	160

Scoring	TD	Rush	Rec	Ret	K-PAT	FG	S	PTS
Folk	0	0	0	0	13/13	19/19	0	70
Henry	4	4	0	0			0	24
Hopkins	3	0	3	0			0	18
Westbrook-Ikhine	3	0	3	0			0	18
Spears	1	1	0	0			0	6
Tannehill	1	1	0	0			0	6
Whyle	1	0	1	0			0	6
Team	13	6	7	0	13/13	19/19	0	148
Opponents	13	5	8	0	11/12	23/23	0	160
2-Pt Conv: TM ()-0, OPF	P 1-1						

Sacks: Autry 5, Simmons 4.5, Landry 4, Key 2.5, McCreary 2, Al-Shaair 1, Gibbens 1, Gipson 1, TM 21, OPP 25

FUM/Lost: Tannehill 3/0, C. Moore 1/0, Philips 1/1, Willis 1/1

Rushing	No.	Yds	Avg	Long	TD			
Henry	137	601	4.4	63	4			
Spears	39	216	5.5	23	1			
Tannehill	12	40	3.3	13	1			
Willis	5	21	4.2	11	0			
Burks	2	14	7.0	9	0			
Levis	8	13	1.6	5	0			
Hopkins	1	5	5.0	5	0			
Okonkwo	1	4	4.0	4	0			
Hooker	1	2	2.0	2	0			
Team	206	916	4.4	63	6			
Opponents	226	918	4.1	56t	5			
Dessiring	Na	Valo	A	Lana	TD			
Receiving Hopkins	<u>No.</u> 35	<u>Yds</u> 564	Avg 16.1	Long 61t	<u>TD</u> 3			
Okonkwo	24	173	7.2	20	0			
Spears	22	124	5.6	48	0			
Westbrook-Ikhine	18	224	12.4	40 33t	3			
	18				0			
Henry		165	9.2	46				
Burks	8	122	15.3	70	0			
Philips	8	98	12.3	24	0			
C. Moore	6	169	28.2	49	0			
Whyle	4	44	11.0	24	1			
Wesco	1	21	21.0	21	0			
Team	144	1704	11.8	70	7			
Opponents	177	1946	11.0	52	8			
Interceptions	No.	Yds	Avq	Long	TD			
Hooker	1	10	10.0	10	0			
Murphy-Bunting	1	10	10.0	10	0			
Team	2	20	10.0	10	0			
Opponents	7	39	5.6	24	0			
								_
Punting	No.	Yds	Avg	Net	TB	<u>In</u>	<u>Lg</u>	<u>B</u>
Stonehouse	34	1777	52.3	43.5	5	18	74	0
Team	34	1777	52.3	43.5	5	18	74	0
Opponents	33	1572	47.6	42.2	1	14	62	0
Punt Returns	Ret	FC	Yds	Avg	Long	TD		
Garror	7	2	39	5.6	15	0		
K. Jackson	6	3	48	8.0	14	0		
Kinsey	4	1	50	12.5	21	0		
Philips	4	0	23	5.8	12	0		
Team	21	6	160	7.6	21	Ō		
Opponents	16	4	197	12.3	70	0		
Kickoff Returns	No.	Yds	Avg	Long	TD			
Spears	5	95	19.0	29	0			
Philips	1	13	13.0	13	0			
Team	6	108	18.0	29	0			
Opponents	15	326	21.7	29	0			
Field Goals	1-19	20-29	30-39	40-49	50 +			
Folk	0/0	5/5	7/7	4/4	3/3			
Team	0/0	5/5	7/7	4/4	3/3			
	0/0	40/40	-/-	4/4	0/0			

Folk: (50G,27G,31G,45G,29G)(33G,41G)(44G)(53G, 35G)(27G,53G,34G) (26G,27G,38G)()(36G,36G,48G)

10/10 7/7

4/4

2/2

OPP: (26G,33G,52G)(27G,30G,33G)(48G,52G)(21G) (43G,35G,28G) (41G,28G,23G,29G,20G,36G)(29G,49G, 39G)(29G,30G)

0/0

Opponents

Passing	Att	Cmp	Yds	Cmp%	Yds/Att	TD	TD%	Int	Int%	Long	Sack/Lost	Rating
Tannehill	158	98	1128	62.0	7.14	2	1.3	6	3.8	70	19/135	71.9
Levis	68	41	500	60.3	7.35	4	5.9	1	1.5	61t	6/39	96.4
Willis	5	4	74	80.0	14.80	0	0.0	0	0.0	48	4/30	118.8
Henry	2	1	2	50.0	1.00	1	50.0	0	0.0	2t	0/0	95.8
Team	233	144	1704	61.8	7.31	7	3.0	7	3.0	70	29/204	81.6
Opponents	257	177	1946	68.9	7.57	8	3.1	2	8.0	52	21/162	98.2

2023 TENNESSEE TITANS REGULAR SEASON DEFENSIVE STATISTICS **TACKLES SACKS INTERCEPTIONS FUMBLES PLAYER** Tot Solo Asst Sk Yds **QBP TFL** No Yds Lg TD PD FR Yds Al-Shaair, Azeez 2.0 1.0 Gibbens, Jack 1.0 9.0 Byard, Kevin 0.0 0.0 Hooker, Amani 0.0 0.0 0.0 Fulton, Kristian 0.0 Murphy-Bunting, Sean32 0.0 0.0 30.0 Simmons, Jeffery 4.5 n McCreary, Roger 2.0 25.0 Molden, Elijah 0.0 0.0 Autry, Denico 5.0 47.5 Landry III, Harold 4.0 21.0 Avery, Tre 0.0 0.0 Key, Arden 2.5 19.5 Tart, Teair 0.0 0.0 0.0 0.0 Peko, Kyle 0.0 Johnson, Jaleel 0.0 Jones, Naquan 0.0 0.0 Gipson, Trevis 1.0 8.0 Edmunds, Terrell 0.0 0.0 Garror, Eric 0.0 0.0 Weaver, Rashad 0.0 0.0 Campbell, Chance 0.0 0.0 Carter, Shyheim 0.0 0.0 Jackson, Matthew 0.0 0.0 Vildor, Kindle 0.0 0.0 O 0.0 O Ω O n Brown, Mike 0.0 Stallworth, Taylor 0.0 0.0 **TEAM TOTALS:**

TITANS SPECIAL TEAMS STATISTICS

21.0

162.0

	TACKLES			FUM	BLES	BLOCKS			
PLAYER	Tot	Solo	Asst	FF	FR	PAT	FG	PUNT	
Rice, Monty	8	5	3	0	0	0	0	0	
Kendall, Anthony	6	3	3	0	0	0	0	0	
Jackson, Matthew	4	2	2	0	0	0	0	0	
Rader, Kevin	4	2	2	0	0	0	0	0	
Gifford, Luke	3	0	3	0	0	0	0	0	
Chestnut, Julius	2	1	1	0	0	0	0	0	
Gibbens, Jack	2	1	1	0	0	0	0	0	
Hooker, Amani	2	2	0	1	1	0	0	0	
Campbell, Chance	1	0	1	0	0	0	0	0	
Carter, Shyheim	1	0	1	0	0	0	0	0	
Edmunds, Terrell	1	0	1	0	0	0	0	0	
Jones, Joe	1	0	1	0	0	0	0	0	
Molden, Elijah	1	1	0	0	0	0	0	0	
Moore, Chris	1	1	0	1	0	0	0	0	
Reese IV, Otis	1	0	1	0	0	0	0	0	
Stonehouse, Ryan	1	1	0	0	0	0	0	0	
Wallace, K'Von	1	1	0	0	0	0	0	0	
Weaver, Rashad	1	1	0	0	0	0	0	0	
Whyle, Josh	1	1	0	0	0	0	0	0	
Autry, Denico	0	0	0	0	0	1	0	0	
TEAM TOTALS:	42	22	20	2	1	1	0	0	

MISCELLANEOUS STATISTICS

		TACKLI	FUM	BLES	
PLAYER	Tot	Solo	Asst	FF	FR
Hopkins, DeAndre	2	2	0	0	0
Spears, Tyjae	2	2	0	0	1
Moore, Chris	1	1	0	0	0
Dowell, Colton	1	1	0	0	0
Henry, Derrick	0	0	0	0	1
Tannehill, Ryan	0	0	0	0	1
TEAM TOTALS:	6	6	0	0	3

Legend: Tot **Total Tackles** Solo.... Unassisted Tackles Asst.... Assisted Tackles Quarterback Sacks Yards Lost on Sack QBP..... Quarterback Pressure Tackle for Loss Int Interceptions Interception Return Yards

Interceptions Return Touchdowns

Passes Defensed Forced Fumble FR Fumble Recoveries Yds Yards on Fumble Returns

2023 TAMPA BAY BUCCANEERS REGULAR SEASON STATISTICS

WON 3, LOST 5		
09/10 W 20-17	at Minnesota	66,741
09/17 W 27-17	Chicago	62,976
09/25 L 11-25	Philadelphia	65,426
10/01 W 26- 9	at New Orleans	70,003
10/15 L 6-20	Detroit	65,854
10/22 L 13-16	Atlanta	62,620
10/26 L 18-24	at Buffalo	70,416
11/05 L 37-39	at Houston	70,785
11/12	Tennessee	
11/19	at San Francisco	
11/26	at Indianapolis	
12/03	Carolina	
12/10	at Atlanta	
12/17	at Green Bay	
12/24	Jacksonville	
12/31	New Orleans	
01/07	at Carolina	
	m D 0	

		T.1	в.			Opp.		
TOTAL FIRST DOWNS			1	40		1	65	
Rushing				33			45	
Passing				87		1	09	
Penalty				20			11	
3rd Down: Made/At	t	4:	2/1	109		53/1	10	
3rd Down Pct.				38	. 5		48.	. 2
4th Down: Made/At	t		6	5/8		4	/7	
4th Down Pct.				75	. 0		57.	. 1
POSSESSION AVG.		:	28:	58		31:	02	
TOTAL NET YARDS			24	120		29	78	
Avg. Per Game			3	302	. 5	3	72	. 3
Total Plays			4	191		5	16	
Avg. Per Play				4	. 9		5.	. 8
NET YARDS RUSHING			6	526		7	43	
Avg. Per Game				78	. 3		92	. 9
Total Rushes			2	201		1	95	
NET YARDS PASSING			17	794		22	35	
Avg. Per Game			2	224	. 3	2	79.	. 4
Sacked/Yards Lost		:		71		21/1	34	
Gross Yards				365			69	
Att./Completions		27	7/1	79		300/2	06	
Completion Pct.			.,-	64		,-	68	. 7
Had Intercepted				4			7	
PUNTS/AVERAGE		:	37/	/52	. 3	29/	46	. 8
NET PUNTING AVG.				43		29/		
PENALTIES/YARDS				147		53/4		-
FUMBLES/BALL LOST)/3		-	/8	
TOUCHDOWNS				16			17	
Rushing				3			4	
Passing				12			13	
Returns				1			0	
* SCORE BY PERIODS		01	(_	Q3	Q4	-	PTS
TEAM		23	_	57	23	55		158
OPPONENTS		33		50	41	43	0	167
* SCORING TD-R	11-		_	-		FG	-	PTS
	0	0	0			15/17		58
_	0	5	0			10,1,	0	30
	0	3	0				0	20
	3	0	0				0	18
	0	2	0				0	12
	0	1	0				0	8
	0	0	1				0	6
	0	1	0				0	6
	3	_	-	12	/12	1 5 /1 7	-	-
		13				15/17 16/17		
						- •		
2-Pt Conv: Godwin,	Οt	ton	, 1	IM :	4-3	, OPP	1 -4	±

SACKS: Vea 3.5, Barrett 3, Tryon-Shoyinka 3, David 2, Kancey 2, Nelson 2, Winfield 2, Diaby 1, Gill 1, D. White 1, Hall 0.5, TM 21,

R. White 1/1

+ ========				_	1				
* RUSHING				<u>10.</u>				Long	TD
R. White			11		378		3.4	16	3
Mayfield				35	122		3.5	31	0
Vaughn			2	24	42		1.8	9	0
Thompkins				3	27		9.0	11	0
Tucker			1	L5	23		1.5	7	0
Edmonds			1	LO	20		2.0	14	0
Godwin				1	14	1	4.0	14	0
Jarrett				1	0		0.0	0	0
TEAM			20)1	626		3.1	31	3
OPPONENTS			19	95	743		3.8	29	4
* RECEIVING				ю.	Yds			Long	TD
Godwin				10	468		1.7	42	1
Evans				37	594		6.1	70	5
R. White				33	279		8.5	33	0
Otton				28	244		8.7	24	3
				15					
Palmer					167		1.1	26	2
Thompkins			1	13	73		5.6	26	1
Jarrett				3	19		6.3	9	0
Edmonds				3	15		5.0	9	0
Tucker				2	9		4.5	6	0
Vaughn				2	2		1.0	3	0
D. Wells				2	-10	-	5.0	1	0
Durham				1	8		8.0	8	0
Hainsey				0	-3			-3	0
TEAM			17	79	1865	1	0.4	70	12
OPPONENTS			20)6	2369	1	1.5	75t	13
* INTERCEPTIONS			No	٠.	Yds	A·	vg	Long	TD
Izien					18		. 0	14	0
Delaney			2	,	4		. 0	4	0
D. White			1		26	26		26	0
Barrett			1		4		. 0	4t	1
Gholston			1		0		. 0	0	0
TEAM			-		52		. 4	26	1
OPPONENTS			4		4		. 0	4	0
* PUNTING		. Y						In Lo	
Camarda	37				.3 4		4	17 74	
TEAM	37				.3 4		4	17 74	
OPPONENTS	29	13			.8 4		2	10 62	
* PUNT RETURNS			et	FC				Long	
Thompkins			12	7	-	8	5.		0
TEAM		:	12	7	-	8	5.	7 16	0
OPPONENTS			18	4	24	2	13.4	4 52	0
* KICKOFF RETURNS			No	٠.	Yds	A·	vg 1	Long	TD
Thompkins			11	L	226	20	. 5	32	0
TEAM			11	L	226	20	. 5	32	0
OPPONENTS			12	2	225	18	. 8	30	0
* FIELD GOALS	1-1	19	20-	-29	30-			49 50)+
McLaughlin	0/	0	4/				1/	2 4	
TEAM	0/	0	4/				1/	2 4	
OPPONENTS	0/	0	4/			7	2/	2 3	
							-		
McLaughlin: (36G,5			-						10G)
(33G, 36G) (24G, 36G)									~
OPP: (25G) (52G) (360	ا3 , ف	⊌G,	260	i) (37G,	32G	,440) (300) (ف	ġ,

Page 98

OPP: (25G) (52G) (36G,38G,26G) (37G,32G,44G) (30G,52N,36G) (24G,41G,51G) (37G) (50G,29G)

* PASSING	Att	Cmp	Yds	Cmp%	Yds/Att	TD	T D%	Int	Int%	Long	Sack/	Lost	Rating
Mayfield	276	179	1865	64.9	6.76	12	4.3	4	1.4	70	13/	71	92.7
Godwin	1	0	0	0.0	0.00	0	0.0	0	0.0		0/	0	39.6
TEAM	277	179	1865	64.6	6.73	12	4.3	4	1.4	70	13/	71	92.4
OPPONENTS	300	206	2369	68.7	7.90	13	4.3	7	2.3	75t	21/	134	96.9

REGULAR SEASON: THE LAST TIME THE TENNESSEE TITANS ...

GAMES WON

WON BY SCORING IN THE LAST TWO MINUTES OF REGULATION

By Titans—Randy Bullock 44-yard FG (0:04 remaining) vs. San Francisco, 12/23/21 (W)

By Opponents—Cameron Dicker 43-yard field goal (0:04 remaining), at Los Angeles Chargers, 12/18/22 (L)

WON OVERTIME GAME

By Titans—at Tennessee 27, L.A. Chargers 24, 9/17/23 (W)

By Opponents—at Kansas City 20, Tennessee 17, 11/6/22 (L)

WON BY 20 OR MORE POINTS

By Titans—at Tennessee 27, Cincinnati 3, 10/1/23 (W)

By Opponents—Tennessee 3, at Cleveland 27, 9/24/23 (L)

WON BY SHUTOUT

By Titans—at Tennessee 20, Jacksonville 0, 12/12/21 (W)

By Opponents—at Denver 16, Tennessee 0, 10/13/19 (L)

TEAM SCORING

SCORED 50 POINTS

By Titans—Never in Titans era (since 1999)

By Oilers—Houston 58, vs. Cleveland 14, 12/9/90 (W)

By Opponents—at Houston 57, Tennessee 14, 10/1/17 (L)

SCORED 40 POINTS

By Titans—at Houston 38, Tennessee 41, 1/3/21 (W)

By Opponents—Tennessee 7, at Buffalo 41, 9/19/22 (L)

SCORED 20 POINTS IN A QUARTER

By Titans—21 points in second quarter, vs. Cincinnati, 10/1/23 (W)

By Opponents—24 points in third quarter, at Buffalo, 9/19/22 (L)

SCORED 30 POINTS IN A HALF

By Titans—35 points in first half, at Indianapolis, 11/29/20 (W)

By Opponents—38 points in first half, vs. Cleveland, 12/6/20 (L)

SCORED TOUCHDOWNS ON OFFENSE, DEFENSE AND SPECIAL TEAMS

By Titans—One rushing, two interception returns, two punt returns, vs. Jacksonville, 12/30/12 (W)

By Opponents—Four passing, one interception return, two punt returns, at Oakland, 9/29/02 (L)

SCORED A TOUCHDOWN ON FIRST OFFENSIVE POSSESSION

By Titans—Derrick Henry 3-yard run, vs. Jacksonville, 12/11/22 (L)

By Opponents—Najee Harris 10-yard run, at Pittsburgh, 11/2/23 (L)

TEAM YARDAGE TOTALS

500 TOTAL NET YARDS

By Titans—at Seattle (532 yards), 9/19/21 (W)
By Opponents—vs. Kansas City (530 yards), 11/10/19 (W)

400 TOTAL NET YARDS

By Titans—vs. Cincinnati (400 yards), 10/1/23 (W)

By Opponents—at Indianapolis (429 yards), 10/8/23 (L)

TEAM DEFENSE

HELD OPPONENT WITHOUT A TOUCHDOWN

By Titans—at Tennessee 27, Cincinnati 3, 10/1/23 (W)

By Opponents—at Cleveland 27, Tennessee 3, 9/24/23 (L)

HELD OPPONENT TO 200 OR FEWER NET YARDS OF OFFENSE

By Titans—at Houston (161 yards), 10/30/22 (W)

By Opponents—at Cleveland (94 net yards), 9/24/23 (L)

HELD OPPONENT TO 50 OR FEWER YARDS RUSHING

By Titans—at Jacksonville (19 yards), 1/7/23 (L) By Opponents—at Cleveland (26 yards),

HELD OPPONENT TO 100 OR FEWER NET YARDS PASSING

By Titans—at Miami (78 net yards), 10/8/17 (L) **By Opponents**—at Cleveland (68 net yards), 9/24/23 (L)

SEVEN OR MORE SACKS BY TEAM

By Titans—at Arizona (8 sacks), 12/10/17 (L)

By Opponents—at N.Y. Jets (7 sacks), 10/3/21 (L)

SIX OR MORE SACKS BY TEAM

By Titans—vs. Atlanta (6 sacks), 10/29/23 (W)

By Opponents—vs. Baltimore (6 sacks), 10/15/23 (L)

FIVE OR MORE SACKS BY TEAM

By Titans—vs. Atlanta (6 sacks), 10/29/23 (W)

By Opponents—vs. Baltimore (6 sacks), 10/15/23 (L)

FORCED FIVE OR MORE OPPONENT TURNOVERS

By Titans—vs. N.Y. Jets (4 interceptions, 1 fumble), 12/17/12 (W)

By Opponents—vs. Houston (4 interceptions, 1 fumble), 11/21/21 (L)

FORCED FOUR OR MORE OPPONENT TURNOVERS

By Titans—vs. Jacksonville (4 interceptions, 0 fumbles), 12/12/21 (W)

By Opponents—vs. Jacksonville (1 interception, 3 fumbles), 12/11/22 (L)

SPECIAL TEAMS

KICKOFF RETURNED FOR TOUCHDOWN

By Titans—A.J. Brown (42 yards) at Indianapolis, 11/29/20 (W)

By Opponents—Jakeem Grant (102 yards) at Miami, 9/9/18 (L)

OPENING KICKOFF RETURNED FOR TOUCHDOWN

By Titans—Derrick Mason (101 yards) at Cincinnati, 11/18/01 (W)

By Opponents—Josh Huff (107 yards) at Philadelphia, 11/23/14 (L)

PUNT RETURNED FOR TOUCHDOWN

By Titans—Darius Reynaud (twice—69 yards and 81 yards) vs. Jacksonville, 12/30/12 (W)

By Opponents—Jakeem Grant (74 yards) at Miami, 10/9/16 (W)

FIELD GOAL BLOCKED

By Titans—Denico Autry vs. Miami (Jason Sanders), 1/2/22 (W)

By Opponents—Justin Reid, vs. Houston (Stephen Gostkowski), 10/18/20 (W)

FIELD GOAL BLOCKED, RETURNED FOR TD

By Titans—Tye Smith (63 yards) at Indianapolis (Adam Vinatieri's FG blocked by Dane Cruikshank), 12/1/19 (W)

By Opponents—Rob Morris (68 yards) at Indianapolis (Gary Anderson's FG blocked by Montae Reagor), 12/5/04 (L)

PUNT BLOCKED

By Titans—Tim Shaw vs. Pittsburgh (Drew Butler), 10/11/12 (W)

By Opponents—E.J. Speed, vs. Indianapolis (Trevor Daniel), 11/12/20 (L)

PUNT BLOCKED AND RETURNED FOR TD

By Titans—Jason McCourty vs. Indianapolis (Pat McAfee's punt blocked by Patrick Bailey and recovered in end zone by McCourty), 10/30/11 (W)

By Opponents—T.J. Carrie (6 yards), vs. Indianapolis (Trevor Daniel's punt blocked by E.J. Speed), 11/12/20 (L)

FIVE FIELD GOALS

By Titans—Nick Folk (5) at New Orleans, 9/10/23 (L)

By Opponents—Justin Tucker (6), vs. Baltimore, 10/15/23 (L)

FOUR FIELD GOALS

By Titans—Nick Folk (5) at New Orleans, 9/10/23 (L)

By Opponents—Justin Tucker (6), vs. Baltimore, 10/15/23 (L)

THREE FIELD GOALS

By Titans—Nick Folk (3) at Pittsburgh, 11/2/23

By Opponents—Younghoe Koo (3), vs. Atlanta, 10/29/23 (W)

REGULAR SEASON: THE LAST TIME THE TENNESSEE TITANS ...

SUCCESSFUL ONSIDE KICK

By Titans—Rob Bironas kicks and Daimion Stafford recovers, vs. Arizona, 12/15/13 (L)

By Opponents—Connar Barth kicks and Adrian Amos recovers, at Chicago, 11/27/16 (W)

MISSED PAT

By Titans—Josh Lambo, at Green Bay, 11/17/22 (W)

By Opponents— Justin Tucker (kick blocked), vs. Baltimore, 10/15/23 (L)

TWO-POINT CONVERSIONS

TWO-POINT CONVERSION MADE

By Titans—Chig Okonkwo (pass from Ryan Tannehill) vs. Jacksonville, 12/11/22 (L)

By Opponents—Trey Pipkins (pass from Justin Herbert), vs. L.A. Chargers, 9/17/23 (W)

TWO-POINT CONVERSION FAILED

By Titans—vs. Cleveland (run failed), 12/6/20 (L)

By Opponents—vs. Houston (pass failed, 12/24/22 (L)

INDIVIDUAL OFFENSIVE PERFORMANCES

INDIVIDUAL WITH 200 SCRIMMAGE YARDS

By Titans—Derrick Henry (228 yards) at Houston, 10/30/22 (W)

By Opponents—Todd Gurley (276 yards), vs. Los Angeles Rams, 12/24/17 (L)

RUSHING TOUCHDOWN AND RECEIVING TOUCHDOWN

By Titans—Derrick Henry (1 rushing, 1 receiving) at Carolina, 11/3/19 (L)

By Opponents—Jerome Ford (1 rushing, 1 receiving), at Cleveland, 9/24/23 (L)

RUSHING TOUCHDOWN AND PASSING TOUCHDOWN

By Titans—Derrick Henry (1 passing, 1 rushing) vs. Cincinnati, 10/1/23 (W)

By Opponents—Trevor Lawrence (3 passing, 1 rushing), vs. Jacksonville, 12/11/22 (L)

INDIVIDUAL RUSHING

200 YARDS RUSHING

By Titans—Derrick Henry (219 yards) at Houston, 10/30/22 (W)

By Opponents—Le'Veon Bell (204 yards) vs. Pittsburgh, 11/17/14 (L)

150 YARDS RUSHING

By Titans—Derrick Henry (219 yards) at Houston, 10/30/22 (W)

By Opponents—Zack Moss (165 yards), at Indianapolis, 10/8/23 (L)

100 YARDS RUSHING

By Titans—Derrick Henry (101 yards) vs. Atlanta, 10/29/23 (W)

By Opponents—Zack Moss (165 yards), at Indianapolis, 10/8/23 (L)

CONSECUTIVE 100-YARD RUSHING GAMES

By Titans— Derrick Henry vs. Jacksonville, 12/11/22 (L); at Los Angeles Chargers, 12/18/22 (L); vs. Houston, 12/24/22 (L)

30 OR MORE CARRIES

By Titans—Derrick Henry (30 carries) at Jacksonville, 1/7/23 (L)

By Opponents—Melvin Gordon (32 carries) at San Diego, 11/6/16 (L)

RUSHING PLAY OF 80 OR MORE YARDS

By Titans—Derrick Henry (94 yards) vs. Houston, 10/18/20 (W)

By Opponents—Lamar Miller (97 yards), at Houston, 11/26/18 (L)

RUSHING PLAY OF 50 OR MORE YARDS

By Titans—Derrick Henry (63 yards) vs. Baltimore, 10/15/23 (L)

By Opponents—Zack Moss (56 yards), at Indianapolis, 10/8/23 (L)

THREE TOUCHDOWNS RUSHING

By Titans—Derrick Henry (3) vs. Buffalo, 10/18/21 (W)

By Opponents—Corey Dillon (4) at Cincinnati, 12/4/97 (L)

TWO TOUCHDOWNS RUSHING

By Titans—Derrick Henry (2) at Kansas City, 11/6/22 (L)

By Opponents—Zack Moss (2), at Indianapolis, 10/8/23 (L)

INDIVIDUAL PASSING

400 YARDS PASSING

By Titans—Ryan Fitzpatrick (402 yards) vs. Arizona, 12/15/13 (L)

By Opponents—Patrick Mahomes (446 yards), at Kansas City, 11/6/22 (L)

300 YARDS PASSING

By Titans—Ryan Tannehill (333 yards) at Green Bay, 11/17/22 (W)

By Opponents—Justin Herbert (305 yards), vs. L.A. Chargers, 9/17/23 (W)

CONSECUTIVE 300-YARD PASSING GAMES

By Titans—Matt Hasselbeck vs. Baltimore (358 yards), 9/18/11 (W), vs. Denver (311 yards), 9/25/11 (W)

FIVE TOUCHDOWN PASSES

By Titans—Steve McNair vs. Jacksonville, 12/26/99 (W)

By Opponents—Blake Bortles vs. Jacksonville, 12/6/15 (W)

FOUR TOUCHDOWN PASSES

By Titans—Will Levis vs. Atlanta, 10/29/23 (W)

By Opponents—Josh Allen, at Buffalo, 9/19/22

(L

50 OR MORE PASS ATTEMPTS

By Titans—Ryan Tannehill (52 att) vs. Houston, 11/21/21 (L)

By Opponents—Patrick Mahomes (68), at Kansas City, 11/6/22 (L)

40 OR MORE PASS ATTEMPTS

By Titans—Ryan Tannehill (52 att) vs. Houston, 11/21/21 (L)

By Opponents—Justin Herbert (41), vs. L.A. Chargers, 9/17/23 (W)

30 OR MORE COMPLETIONS

By Titans—Ryan Tannehill (35 comp) vs. Houston, 11/21/21 (L)

By Opponents—Trevor Lawrence (30 comp), vs. Jacksonville, 12/11/22 (L)

NO SACKS ALLOWED

By Titans—vs. Buffalo, 10/18/21 (W)

By Opponents—at Pittsburgh, 11/2/23 (L)

COMPLETION OF 80 OR MORE YARDS

By Titans—Ryan Tannehill (91 yards) at Oakland, 12/8/19 (W)

By Opponents—Jared Goff (80 yards), vs. Los Angeles Rams, 12/24/17 (L)

COMPLETION OF 50 OR MORE YARDS

By Titans—Will Levis (61 yards) vs. Atlanta, 10/29/23 (W)

By Opponents—Taylor Heinicke (52 yards), vs. Atlanta, 10/29/23 (W)

INDIVIDUAL RECEIVING

200 YARDS RECEIVING

By Titans—Kenny Britt (225 yards) vs. Philadelphia, 10/24/10 (W)

By Opponents—DeAndre Hopkins (238 yards) at Houston, 11/30/14 (L)

150 YARDS RECEIVING

By Titans—A.J. Brown (155 yards) at Indianapolis, 10/31/21 (W)

By Opponents—Evan Engram (162 yards), vs. Jacksonville, 12/11/22 (L)

100 YARDS RECEIVING

By Titans—DeAndre Hopkins (128 yards) vs. Atlanta, 10/29/23 (W)

By Opponents—Amari Cooper (116 yards), at Cleveland, 9/24/23 (L)

CONSECUTIVE 100-YARD RECEIVING GAMES

By Titans—A.J. Brown vs. Kansas City (133 yards), 10/24/21 (W), at Indianapolis (155 yards), 10/31/21 (W)

10 OR MORE RECEPTIONS

By Titans—A.J. Brown (11 rec.) vs. San Francisco, 12/23/21 (W)

By Opponents—CeeDee Lamb (11 rec.), vs. Dallas, 12/29/22 (L)

RECEPTION OF 80 OR MORE YARDS

By Titans—A.J. Brown (91 yards) at Oakland, 12/8/19 (W)

REGULAR SEASON: THE LAST TIME THE TENNESSEE TITANS ...

By Opponents—Todd Gurley (80 yards), vs. Los Angeles Rams, 12/24/17 (L)

RECEPTION OF 50 OR MORE YARDS

TennesseeTitans.com/Media

By Titans—DeAndre Hopkins (61 yards) vs. Atlanta, 10/29/23 (W)

By Opponents—KhaDarel Hodge (52 yards), vs. Atlanta, 10/29/23 (W)

THREE TOUCHDOWN RECEPTIONS

By Titans—DeAndre Hopkins vs. Atlanta, 10/29/23 (W)

By Opponents—Stefon Diggs, at Buffalo, 9/19/22 (L)

TWO TOUCHDOWN RECEPTIONS

By Titans—DeAndre Hopkins (3) vs. Atlanta, 10/29/23 (W)

By Opponents—Keenan Allen, vs. L.A. Chargers, 9/17/23 (W)

COMBINED OFFENSIVE PERFORMANCES BY TEAMMATES

100-YARD RUSHER AND 100-YARD RECEIVER IN A GAME

By Titans—Derrick Henry (101 rush.) and DeAndre Hopkins (128 rec.) DeAndre Hopkins vs. Atlanta, 10/29/23 (W)

By Opponents—AJ Dillon (124 rush.) and Davante Adams (142 rec.), at Green Bay, 12/27/20 (L)

By One Player (Opponent)—Todd Gurley (118 rush. and 158 receiving), vs. Los Angeles Rams, 12/24/17 (L)

100-YARD RUSHER, 100-YARD RECEIVER AND 300-YARD PASSER IN A GAME

By Titans—Derrick Henry (182 rush.), Julio Jones (128 rec.) and Ryan Tannehill (347 pass.) at Seattle, 9/19/21 (W)

By Opponents—Todd Gurley (118 rush. and 158 rec.) and Jared Goff (301 pass.), vs. Los Angeles Rams, 12/24/17 (L)

300-YARD PASSER AND 100-YARD RECEIVER IN A GAME

By Titans— Ryan Tannehill (333 pass.) and Treylon Burks (111 rec.) at Green Bay, 11/17/22 (W)

By Opponents—Justin Herbert (305 pass.) and Keenan Allen (111 rec.), vs. L.A. Chargers, 9/17/23 (W)

100-YARD RUSHER AND 300-YARD PASSER IN A GAME

By Titans—Derrick Henry (182 rush.) and Ryan Tannehill (347 pass.) at Seattle, 9/19/21 (W)

By Opponents— Gardner Minshew II (339 pass.) and James Robinson (102 rush.), vs. Jacksonville, 9/20/20 (W)

TWO 100-YARD RUSHERS IN A GAME

By Titans—Dontrell Hilliard (131 yards) and D'Onta Foreman (109), at New England, 11/28/21 (L)

By Opponents—Arian Foster (115 yards) and Ben Tate (104 yards) vs. Houston, 10/23/11 (L)

TWO 100-YARD RECEIVERS IN A GAME

By Titans—Justin Hunter (109 yards) and Kendall Wright (103 yards) at Oakland, 11/24/13 (W)

By Opponents—A.J. Brown (119 rec.) and DeVonta Smith (102 rec.), at Philadelphia, 12/4/22 (L)

INDIVIDUAL DEFENSE

INTERCEPTION RETURNED FOR TOUCHDOWN

By Titans— Andrew Adams (76 yards) against Indianapolis, 10/23/22 (W)

By Opponents—Matt Milano (43 yards), at Buffalo, 9/19/22 (L)

FUMBLE RETURNED FOR TOUCHDOWN

By Titans—Kevin Byard (30 yards) at Jacksonville, 10/10/21 (W)

By Opponents—Josh Allen (37 yards) at Jacksonville, 1/7/23 (L)

SAFETY SCORED

By Titans—Browns quarterback Baker Mayfield sacked in end zone by Cameron Wake, at Cleveland, 9/8/19 (W)

By Opponents—Ryan Tannehill sacked in end zone by Romeo Okwara vs. Detroit, 12/20/20 (W)

THREE INTERCEPTIONS

By Titans—Kevin Byard (3) at Cleveland, 10/22/17 (W)

By Opponents—Glover Quin (3) at Houston, 11/28/10 (L)

TWO INTERCEPTIONS

By Titans—Kevin Byard (2) vs. Dallas, 12/29/22 (L)

By Opponents—Desmond King (2), vs. Houston, 11/21/21 (L)

THREE SACKS

By Titans—Jeffery Simmons (3.0) at L.A. Rams, 11/7/21 (W)

By Opponents—Myles Garrett (3.5), at Cleveland, 9/24/23 (L)

POSTSEASON: THE LAST TIME THE TENNESSEE TITANS ...

GAMES WON (PLAYOFFS)

WON BY SCORING IN THE LAST TWO MINUTES OF REGULATION

By Titans—Gary Anderson 46-yard field goal with 0:29 remaining, at Baltimore, 1/3/04 (W)

By Opponents—Evan McPherson 52-yard field goal with 0:00 remaining, vs. Cincinnati, 1/22/22 (L)

WON OVERTIME GAME

By Titans—Tennessee 34, vs. Pittsburgh 31, 1/11/03 (W)

By Opponents—at Buffalo 41, Houston 38, 1/3/93 (L)

WON BY 20 OR MORE POINTS

By Titans/Oilers—Never Happened

By Opponents—at New England 35, Tennessee 14, 1/13/18 (L)

WON BY SHUTOUT

By Titans/Oilers—Never Happened

By Opponents—Never Happened

TEAM SCORING (PLAYOFFS)

SCORED 50 POINTS

By Titans/Oilers—Never Happened

By Opponents—at Oakland 56, Houston 7, 12/21/69 (L)

SCORED 40 POINTS

By Titans/Oilers—Never Happened

By Opponents—at Oakland 41, Tennessee 24, 1/19/03 (L)

SCORED 20 POINTS IN A QUARTER

By Titans—Never in Titans era (since 1999)

By Oilers—21 points in second quarter, at Buffalo, 1/3/93 (L)

By Opponents—21 points in second quarter, at New England, 1/13/18 (L)

SCORED 30 POINTS IN A HALF

By Titans/Oilers—Never Happened

By Opponents—35 points in second half, at Buffalo, 1/3/93 (L)

SCORED TOUCHDOWNS ON OFFENSE. DEFENSE AND SPECIAL TEAMS

By Titans/Oilers—Never Happened

By Opponents—Never Happened

SCORED A TOUCHDOWN ON FIRST OFFENSIVE POSSESSION

By Titans—Anthony Firkser 12-yard pass from Ryan Tannehill, at New England, 1/4/20 (W)

By Opponents—Bethel Johnson 41-yard pass from Tom Brady, at New England, 1/10/04 (L)

TEAM YARDAGE TOTALS (PLAYOFFS)

500 TOTAL NET YARDS

By Titans/Oilers—Never Happened

By Opponents—at Baltimore (530 yards), 1/11/20 (W)

400 TOTAL NET YARDS

By Titans—vs. Pittsburgh (430 yards), 1/11/03

By Opponents—vs Baltimore (401 yards), 1/10/21 (L)

POSTSEASON: THE LAST TIME THE TENNESSEE TITANS ...

TEAM DEFENSE (PLAYOFFS)

HELD OPPONENT WITHOUT A TOUCHDOWN

TennesseeTitans.com/Media

By Titans—Never in Titans era (since 1999)

By Oilers-Houston 10, at San Diego 3, 12/24/61 (W)

By Opponents—at San Diego 17, Tennessee 6, 1/6/08 (L)

HELD OPPONENT TO 200 OR FEWER NET YARDS OF OFFENSE

By Titans—vs. Baltimore (134 net yards), 1/7/01

By Opponents-vs. Buffalo (194 net yards), 1/8/00 (W)

HELD OPPONENT TO 50 OR FEWER YARDS **RUSHING**

By Titans—vs. Baltimore (50 yards), 1/10/09 (L) By Opponents-vs. Kansas City (39 yards),

HELD OPPONENT TO 100 OR FEWER NET YARDS PASSING

By Titans-vs. Buffalo (97 net yards), 1/8/00 (W)

By Opponents—at Baltimore (83 net yards), 1/11/20 (W)

SEVEN OR MORE SACKS BY TEAM

By Titans/Oilers-vs. Cincinnati (9 sacks), 1/22/22 (L)

By Opponents—at New England (8 sacks), 1/13/18 (L)

SPECIAL TEAMS (PLAYOFFS)

KICKOFF RETURNED FOR TOUCHDOWN

By Titans-Derrick Mason (80 yards) at Jacksonville, 1/23/00 (W)

By Opponents—Never Happened

RETURNED OPENING KICKOFF FOR TOUCHDOWN

By Titans/Oilers-Never Happened

By Opponents—Never Happened

PUNT RETURNED FOR TOUCHDOWN

By Titans/Oilers—Never Happened

By Opponents—Never Happened

FIELD GOAL BLOCKED

By Titans/Oilers—Never Happened

By Opponents-Richard Seymour at New England (Gary Anderson), 1/10/04 (L)

FIELD GOAL BLOCKED, RETURNED FOR TD

By Titans/Oilers—Never Happened

By Opponents—Anthony Mitchell (90 yards) vs. Baltimore (Al Del Greco's FG blocked by Keith Washington), 1/7/01 (L)

PUNT BLOCKED

By Titans-Chris Coleman vs. Baltimore (Kyle Richardson, twice), 1/7/01 (L)

By Opponents-Jerry Olsavsky vs. Pittsburgh (Greg Montgomery), 12/31/89 (L)

PUNT BLOCKED AND RETURNED FOR TD

By Titans/Oilers—Never Happened

By Opponents—Never Happened

FIVE FIELD GOALS

By Titans/Oilers—Never Happened

By Opponents—Never Happened

FOUR FIELD GOALS

By Titans—Al Del Greco at Indianapolis, 1/16/00 (W)

McPherson, Opponents—Evan Βv Cincinnati, 1/22/22 (L)

THREE FIELD GOALS

By Titans-Al Del Greco (4) at Indianapolis, 1/16/00 (W)

By Opponents-Evan McPherson (4), vs. Cincinnati, 1/22/22 (L)

MISSED PAT (KICK)

By Titans/Oilers—Never Happened

By Opponents—David Treadwell (Wide Left) at Denver, 1/4/92 (L)

TWO-POINT CONVERSIONS (PLAYOFFS)

TWO-POINT CONVERSION MADE

By Titans/Oilers—Never Happened

By Opponents-Plaxico Burress (pass from Hines Ward) vs. Pittsburgh, 1/11/03 (W)

TWO-POINT CONVERSION FAILED

By Titans-vs. Cincinnati (run failed), 1/22/22

By Opponents—at Baltimore (pass failed), 1/11/20 (W)

INDIVIDUAL OFFENSIVE PERFORMANCES (PLAYOFFS)

INDIVIDUAL WITH 200 SCRIMMAGE YARDS

By Titans-Derrick Henry (202 yards) at Baltimore, 1/11/20 (W)

By Opponents—Never Happened

RUSHING TOUCHDOWN AND RECEIVING **TOUCHDOWN**

By Titans—Never in Titans era (since 1999)

By Oilers—Allen Pinkett at Cleveland, 12/24/88

By Opponents—James White at New England, 1/13/18 (L)

RUSHING TOUCHDOWN AND PASSING **TOUCHDOWN**

By Titans—Ryan Tannehill at Baltimore, 1/11/20 (W)

By Opponents-Patrick Mahomes at Kansas City, 1/19/20 (L)

INDIVIDUAL RUSHING (PLAYOFFS)

200 YARDS RUSHING

By Titans/Oilers—Never Happened

By Opponents—Never Happened

150 YARDS RUSHING

By Titans-Derrick Henry (195 yards) at Baltimore, 1/11/20 (W)

By Opponents—Paul Lowe (165 yards) vs. Los Angeles Chargers, 1/1/61 (W)

100 YARDS RUSHING

By Titans-Derrick Henry (195 yards) at Baltimore, 1/11/20 (W)

By Opponents—Lamar Jackson (136 yards), vs. Baltimore, 1/10/21 (L)

CONSECUTIVE 100-YARD RUSHING GAMES

By Titans—Derrick Henry at New England (182 yards), 1/4/20 (W), at Baltimore (195 yards), 1/11/20 (W)

30 OR MORE CARRIES

By Titans-Derrick Henry (30) at Baltimore, 1/11/20 (W)

By Opponents—Never Happened

RUSHING PLAY OF 80 OR MORE YARDS

By Titans/Oilers—Never Happened

By Opponents—Never Happened

RUSHING PLAY OF 50 OR MORE YARDS

By Titans—Derrick Henry (66 yards) at Baltimore, 1/11/20 (W)

By Opponents—Never Happened

THREE TOUCHDOWNS RUSHING

By Titans/Oilers—Never Happened

By Opponents—Never Happened

TWO TOUCHDOWNS RUSHING

By Titans-Steve McNair at Oakland, 1/19/03

By Opponents—Antowain Smith vs. Buffalo, 1/8/00 (W)

INDIVIDUAL PASSING (PLAYOFFS)

400 YARDS PASSING

By Titans/Oilers—Never Happened

By Opponents—Kurt Warner (414 yards) vs. St. Louis, 1/30/00 (L)

300 YARDS PASSING

By Titans-Steve McNair (338 yards) vs. Pittsburgh, 1/11/03 (W)

By Opponents-Joe Burrow (348 yards), vs. Cincinnati, 1/22/22 (L)

CONSECUTIVE 300-YARD PASSING GAMES Playoffs:

By Titans/Oilers—Never Happened

POSTSEASON: THE LAST TIME THE TENNESSEE TITANS ...

FIVE TOUCHDOWN PASSES

By Titans/Oilers—Never Happened

By Opponents—Daryle Lamonica (6) at Oakland, 12/21/69 (L)

FOUR TOUCHDOWN PASSES

By Titans—Never in Titans era (since 1999)

By Oilers—Warren Moon at Buffalo, 1/3/93 (L)

By Opponents—Frank Reich at Buffalo, 1/3/93 (L)

50 OR MORE PASS ATTEMPTS

By Titans—Never in Titans era (since 1999)

By Oilers—Warren Moon (50 att) at Buffalo,

By Opponents—Lamar Jackson (59 att), at Baltimore, 1/11/20 (W)

40 OR MORE PASS ATTEMPTS

By Titans—Kerry Collins (42 att) vs. Baltimore, 1/10/09 (L)

By Opponents—Lamar Jackson (59 att), at Baltimore, 1/11/20 (W)

30 OR MORE COMPLETIONS

By Titans—Never in Titans era (since 1999)

By Oilers— Warren Moon (32 comp) vs. Kansas City, 1/16/94 (L)

By Opponents—Lamar Jackson (31 comp), at Baltimore, 1/11/20 (W)

NO SACKS ALLOWED

By Titans—at Baltimore, 1/3/04 (W)

By Opponents—at New England, 1/4/20 (W)

COMPLETION OF 80 OR MORE YARDS

By Titans/Oilers—Never Happened

By Opponents—Never Happened

COMPLETION OF 50 OR MORE YARDS

By Titans—Never in Titans era (since 1999)

By Oilers— Dan Pastorini (71 yards) at New England, 12/31/78 (L)

By Opponents—Joe Burrow (57 yards), vs. Cincinnati, 1/22/22 (L)

INDIVIDUAL RECEIVING (PLAYOFFS)

200 YARDS RECEIVING

By Titans/Oilers—Never Happened

By Opponents—Never Happened

150 YARDS RECEIVING

By Titans/Oilers—Never Happened

By Opponents—Isaac Bruce (162 yards) vs. St. Louis, 1/30/00 (L)

100 YARDS RECEIVING

By Titans—A.J. Brown (142 yards) vs. Cincinnati, 1/22/22 (L)

By Opponents—Ja'Marr Chase (109 yards), vs. Cincinnati, 1/22/22 (L)

CONSECUTIVE 100-YARD RECEIVING GAMES

By Titans—Never in Titans era (since 1999)

By Oilers—Ernest Givins at Denver (111 yards), 1/4/92 (L), at Buffalo (117 yards), 1/3/93 (L)

10 OR MORE RECEPTIONS

By Titans—Justin Gage (11 rec.) vs. Baltimore, 1/10/09 (L)

By Opponents—Danny Amendola (11 rec.) at New England, 1/13/18 (L)

RECEPTION OF 80 OR MORE YARDS

By Titans/Oilers—Never Happened

By Opponents—Never Happened

RECEPTION OF 50 OR MORE YARDS

By Titans—Never in Titans era (since 1999)

By Oilers—Ken Burrough (71 yards) at New England, 12/31/78 (L)

By Opponents—Ja'Marr Chase (57 yards), vs. Cincinnati, 1/22/22 (L)

THREE TOUCHDOWN RECEPTIONS

By Titans/Oilers—Never Happened

By Opponents—Andre Reed at Buffalo, 1/3/93

TWO TOUCHDOWN RECEPTIONS

By Titans/Oilers—Corey Davis at New England, 1/13/18 (L)

By Opponents—Tyreek Hill, at Kansas City, 1/19/20 (L)

COMBINED OFFENSIVE PERFORMANCES BY TEAMMATES (PLAYOFFS)

100-YARD RUSHER AND 100-YARD RECEIVER IN A GAME

By Titans/Oilers—Never Happened

By Opponents—Lamar Jackson (136 rush.) and Marquise Brown (109 rec.), vs. Baltimore, 1/10/21 (L)

100-YARD RUSHER, 100-YARD RECEIVER AND 300-YARD PASSER IN A GAME

By Titans/Oilers—Never Happened

By Opponents—Lamar Jackson (143 rush.), Lamar Jackson (365 pass.) and Marquis Brown (126 rec.), at Baltimore, 1/11/20 (W)

300-YARD PASSER AND 100-YARD RECEIVER IN A GAME

By Titans—Steve McNair (338 pass.) and Frank Wycheck (123 rec.) vs. Pittsburgh, 1/11/03 (W)

By Opponents—Joe Burrow (348 pass.) and Ja'Marr Chase (109 rec.), vs. Cincinnati, 1/22/22 (L)

100-YARD RUSHER AND 300-YARD PASSER IN A GAME

By Titans/Oilers—Never Happened

By Opponents—Lamar Jackson (143 rush. and 365 pass.), at Baltimore, 1/11/20 (W)

TWO 100-YARD RUSHERS IN A GAME

By Titans/Oilers—Never Happened

By Opponents—Hewritt Dixon (144 yards) and Pete Banaszak (116 yards) at Oakland, 12/31/67 (L)

TWO 100-YARD RECEIVERS IN A GAME

By Titans—Never in Titans era (since 1999)

By Oilers—Mike Barber (112 yards) and Ken Burrough (103 yards) at Miami, 12/24/78 (W)

By Opponents—Chris Chambers (121 yards) and Vincent Jackson (114 yards) at San Diego, 1/6/08 (L)

INDIVIDUAL DEFENSE (PLAYOFFS)

INTERCEPTION RETURNED FOR TOUCHDOWN

By Titans—Logan Ryan (9 yards) at New England, 1/4/20 (W)

By Opponents—Will Demps (56 yards), at Baltimore, 1/3/04 (W)

FUMBLE RETURNED FOR TOUCHDOWN

By Titans/Oilers—Never Happened

By Opponents—Never Happened

SAFETY SCORED

By Titans—Josh Evans and Jason Fisk (sacked Mark Brunell), at Jacksonville, 1/23/00 (W)

By Opponents— Dan Pastorini ran out of the End Zone, at Miami, 12/24/78 (W)

THREE INTERCEPTIONS

By Titans—Never in Titans era (since 1999)

By Oilers—Vernon Perry (4*) at San Diego, 12/29/79 (W)

By Opponents—Never Happened

TWO INTERCEPTIONS

By Titans—Never in Titans era (since 1999)

By Oilers—Bubba McDowell vs. N.Y. Jets, 12/29/91 (W)

By Opponents—Johnny Robinson vs. Dallas Texans, 12/23/62 (L)

THREE SACKS

By Titans—Jeffery Simmons vs. Cincinnati, 1/22/22 (L)

By Opponents—Willie McGinest at New England, 1/10/04 (L)

LAST TIME IN A SEASON THE TITANS ...

TEAM OFFENSE

Ranked 1st in Overall Offense — 1990 Ranked 1st in Rushing Offense — 1967 (AFL)

 ${\bf Ranked~1st~in~Passing~Offense} - 1992$

TEAM DEFENSE

Ranked 1st in Overall Defense — 2000 Ranked 1st in Rushing Defense — 2022 Ranked 1st in Passing Defense — 2000

GAMES WON (REGULAR SEASON)

10 Wins — 2021 (12-5)

11 Wins — 2021 (12-5)

12 Wins — 2021 (12-5) **13 Wins** — 2008 (13-3)

ADVANCED IN PLAYOFFS

Wild Card Round — 2021

Divisional Round — 2021

Conference Championship — 2019

Super Bowl — 1999

RUSHING

1,000 Yards — **Derrick Henry** (1,538), 2022 **1,500 Yards — Derrick Henry** (1,538), 2022 **2,000 Yards — Derrick Henry** (2,027), 2020 300 Attempts — Derrick Henry (349), 2022 400 Attempts — Eddie George (403), 2000 10 Touchdowns — Derrick Henry (13), 2022 15 Touchdowns — Derrick Henry (17), 2020

PASSING

3,000 Yards — Ryan Tannehill (3,734), 2021 3,500 Yards — Ryan Tannehill (3,734), 2021 **4,000 Yards** — Warren Moon (4,690), 1991 **400 Attempts — Ryan Tannehill** (531), 2021 **500 Attempts — Ryan Tannehill** (531), 2021 **600 Attempts** — Warren Moon (655), 1991 20 Touchdowns — Ryan Tannehill (21), 2021 30 Touchdowns — Ryan Tannehill (33), 2020 90.0 Passer Rating — Ryan Tannehill (94.6), 2022 100.0 Passer Rating — Ryan Tannehill (106.5), 2020

RECEIVING

80 Receptions — Delanie Walker (94), 2015 90 Receptions — Delanie Walker (94), 2015 100 Receptions — Haywood Jeffires (100), 1991 **1,000 Yards** — A.J. Brown (1,075), 2020 1,500 Yards — Charlie Hennigan (1,546), 1964 **10 Touchdowns** — A.J. Brown (11), 2020 15 Touchdowns — Bill Groman (17), 1961

SCORING

100 Points — Randy Bullock (120), 2021 110 Points — Randy Bullock (120), 2021 120 Points — Randy Bullock (120), 2021 130 Points — Ryan Succop (136), 2017 30 Field Goals — Ryan Succop (35), 2017 35 Field Goals — Ryan Succop (35), 2017 10 Touchdowns — Derrick Henry (13), 2022 15 Touchdowns — Derrick Henry (17), 2020

DEFENSE

7 Interceptions — Kevin Byard (8), 2017 8 Interceptions — Kevin Byard (8), 2017 9 Interceptions — Mike Reinfeldt (12), 1979 10 Interceptions — Mike Reinfeldt (12), 1979 10 Sacks — Harold Landry III (12), 2021 12 Sacks — Harold Landry III (12), 2021 14 Sacks — Jevon Kearse (14.5), 1999 150 Tackles — Wesley Woodyard (172), 2017 175 Tackles — Keith Bulluck (180), 2002 200 Tackles — Gregg Bingham (212), 1980

TITANS RECORDS AT A GLANCE

Team record holders in major statistical categories

SCORING

Points (Game) — 30 by Billy Cannon (5 TDs) at N.Y. Titans, 12/10/61 Points (Season) — 136 by Al Del Greco, 1998; by Ryan Succop, 2017 **Points (Career)** — 1,060 by Al Del Greco, 1991-00 Touchdowns (Game) — 5 by Billy Cannon at N.Y. Titans, 12/10/61 Touchdowns (Season) — 19 by Earl Campbell, 1979 Touchdowns (Career) — 85 by Derrick Henry, 2016-23 Field Goals (Game) — 8 by Rob Bironas at Hou., 10/21/07 Field Goals (Season) — 36 by Al Del Greco, 1998 Field Goals (Career) — 246 by Al Del Greco, 1991-00

RUSHING

Rushing Yards (Game) — 250 by Derrick Henry at Hou., 1/3/21 Rushing Yards (Season) — 2,027 by Derrick Henry, 2020 Rushing Yards (Career) — 10,009 by Eddie George, 1996-03 Rushing Touchdowns (Game) — 4 by Earl Campbell vs. Mia., 11/20/78; Lorenzo White vs. Cle., 12/9/90; Derrick Henry vs. Jax, 12/6/18 Rushing Touchdowns (Season) — 19 by Earl Campbell, 1979 Rushing Touchdowns (Career) — 82 by Derrick Henry, 2016-23

PASSING

Passing Yards (Game) — 527 by Warren Moon at K.C., 12/16/90 Passing Yards (Season) — 4,690 by Warren Moon, 1991 Passing Yards (Career) — 33,685 by Warren Moon, 1984-93 Passing Touchdowns (Game) — 7 by George Blanda vs. N.Y. Titans, 11/19/61 Passing Touchdowns (Season) — 36 by George Blanda, 1961 Passing Touchdowns (Career) — 196 by Warren Moon, 1984-93 Passer Rating (Game) — 158.3 by Chris Chandler at Cin., 9/24/95 Passer Rating (Season) — 117.5 by Ryan Tannehill, 2019 Passer Rating (Career) — 98.0 by Ryan Tannehill, 2019-23

RECEIVING

Receptions (Game) — 13 (three times, last by Drew Bennett at Oak., (12/19/04)Receptions (Season) — 101 by Charlie Hennigan, 1964

Receptions (Career) — 542 by Ernest Givins, 1986-94 Receiving Yards (Game) — 272 by Charlie Hennigan at Bos., 10/13/61 Receiving Yards (Season) — 1,746 by Charlie Hennigan, 1961

Receiving Yards (Career) — 7,935 by Ernest Givins, 1986-94 Receiving Touchdowns (Game) — 3 (18 times, last by DeAndre Hopkins vs. Atl., 10/29/23)

Receiving Touchdowns (Season) — 17 by Bill Groman, 1961 Receiving Touchdowns (Career) — 51 by Charlie Hennigan, 1960-66

PUNTING

Punts (Game) — 11 (twice by Rich Camarillo, last at Pit., 12/3/95) Punts (Season) — 96 by Rich Camarillo, 1994 Punts (Career) — 923 by Brett Kern, 2009-21

PUNT RETURNS

Punt Return Yards (Game) — 160 by Darius Reynaud vs. Jax., 12/30/12 Punt Return Average (Season) — 15.4 by Billy Johnson, 1977 Punt Return Average (Career) — 13.2 by Billy Johnson, 1974-80

KICKOFF RETURNS

Kickoff Return Yards (Game) — 240 by Bobby Jancik at Oak.,

Kickoff Return Average (Season) — 31.7 by Darius Jennings, 2018 Kickoff Return Average (Career) — 26.5 by Bobby Jancik, 1962-67

INTERCEPTIONS

Interceptions (Game) — 3 (nine times, last by Kevin Byard at Cle., 10/22/17)

Interceptions (Season) — 12 by Freddy Glick, 1963; by Mike Reinfeldt, 1979

Interceptions (Career) — 45 by Jim Norton, 1960-68

SACKS

Sacks (Game) — 4 (five times, last by William Fuller vs. Pit., 11/28/93) Sacks (Season) — 17 by Elvin Bethea, 1973 Sacks (Career) - 105 by Elvin Bethea, 1968-83

Amery Tensor Amery Ame	TENNESSEE TITANS 2023 PARTICIPATION CHART																					
Accordance	Diever																		_{CB}			14
Mary Denses										@ I B	@Jax	Cai	IIIu	WIVIIA	пои	Sea	шпои	Jax				
Areky Tro	,																					0
President Association C																						
Riston, Shade	Brewer, Aaron		С	С	С	С	С	С	С										8	8	0	0
Blassed Both	Brown, Mike	Р	Р	Р	IR	IR	IR	IR	IR										3	0	0	0
Burkets, Floreyon Wis	Brown, Shakel																					0
Speed Femiles Speed Sp																						0
Campoint Chance PS PS P P P X PS																						
Carlest, Pulsebreit PS																						
Cheshord, Julius							-															
Cost, Morgian			1																			0
Desident Audition	Cox, Morgan			P																		Ō
Dillard Andrew LT LT LT LT LT LT LT L	Cruikshank, Dane	X	X	X	PS	Р	Р	PS	PS										2	0	0	0
Downset, Contone IA IA IA IA IA IA P P P P P P P IA IA	Davidson, Marlon																					0
Discost, July Discost, Jul	,																					
Downforty Fig. Fi	,					-																
Elements Fames			1																			
Farley, Caleb PUP PUB PUR PUR	,		1																			
Fals, Nicks. P.																			_			0
Fulson, Firstealm CB JA CB CB CB CB CB CB CB CB CB C			_				_															0
Carroc, Eric PS PS PS PS PS PS PS P	Fulton, Kristian	CB	IA			CB	СВ	CB														1
Gilford, Liske	Garror, Eric		Р																			0
Gigson, Traves	Gibbens, Jack																					0
Govern Tay	Gifford, Luke																					3
Harrison, Fernisch PS PS PS PS PS PS PS P	Gipson, Trevis																					2
Hashiman, Hashaman EX																			1 -			
Febry Derrick RB							_															
Hostorian																			_			0
Hospiens, DeAndrew WR WR WR WR WR WR WR W	Hooker, Amani																					1
Jackson, Mentes	Hopkins, DeAndre																					0
Jackson Matthew P	Hubbard, Chris			RT	RT	RT	RT	RT												7		1
Johnson, Jaleel X X X P PS P P P IA Johnson, Jaleel X X X X X X P PS P P P IA Johnson, Johnso	Jackson, Kearis																					0
Jones, Jone Jones, Jone Jones, Jones Jo	,																					
Jones, Naquan	,					-													1 .			
Remdall, Anthony	,																		1 '			
Key_Arden																						
Kinsey, Mason PS PS P P P PS PS PS PS PS PS PS PS PS																			_			0
Landry II, Harold OLB OLB OLB OLB OLB P P P P P P P P P	Kinsey, Mason	PS	1																			0
Levis, Will	Landry III, Harold	OLB	OLB		OLB	OLB	OLB	Р											8	5	0	0
Mack Alize IR X X X X X X X X X	Levin, Corey	DNP	1																			0
Marsh, Armani	Levis, Will																		_			6
McCreary, Roger P	,																					
Mailendon Jr., TK	,																					
Moder, Elliah																						
Moore, Chris			1																			2
Murphy-Bunting, Sean CB CB CB CB CB CB CB C	Moore, Chris	Р		Р		WR													8			0
Murray Justin	Murphy, Caleb																		1			7
Newman, Xavier DNP LG	Murphy-Bunting, Sean							CB	CB										8			0
October Part	Murray, Justin																					0
Ojukwi, John					-														_			
Okonkwo, Chig																						
Patrick, Jacques																						
Peevy, Jaydem	Patrick, Jacques																					0
Peko, Kyle DT DT DT P DT DE DT DT DT DT DP DP DP DP P P P P P P P P	Peevy, Jayden																					1
Philips, Kyle IR IR IR IR R P P P P P Radder, Kevin PS PS PS PS P P P P P	Peko, Kyle	DT		DT	Р	DT	DE		DT												0	0
Rader, Kevin	Petit-Frere, Nicholas		1																			0
Radury Dillon IA P LG LG P P P P P P Reses IV, Otis P P X PS PS PS PS PS	Philips, Kyle		1																			0
Reese IV, Otis																						
Rice, Monty																						0
Roos, Jordan			1																			0
Rupcich, Andrew	Roos, Jordan	-	1																			0
Rush, Thomas	Rupcich, Andrew																					0
Simmons, Jeffery DT DT DT DT DT DT DT D	Rush, Thomas								PS											0	0	0
Skoronski, Peter LG	Shelvin, Tyler																					0
Smith, Shi X X X P	Simmons, Jeffery		1																			0
Spears, Tyjae																						3
Stallworth, Taylor																						
Stonehouse, Ryan				-				-											1			0
Tannehill, Ryan QB QB QB QB QB QB QB Q																			8			0
Tart, Teair NT	Tannehill, Ryan																					2
Vildor, Kindle P DNP IA DNP P X	Tart, Teair		1																			2
Ward, Jonathan X	Vildor, Kindle	Р				Р	Х		X										2	0	2	1
Weaver, Rashad P DNP DNP P DNP P P DNP DNP P P DNP P P DNP P P P DNP P P DNP P P DNP P P P DNP P P P P DNP	Wallace, K'Von																					0
Wesco, Trevon TE P TE TE P TE TE P 0 0 Westbrook-Ikhine, Nick P WR P WR WR P P R 4 0 0 Whyle, Josh P P P P P T T 1 0 1 Willis, Malik DNP DNP P DNP DNP P P DNP York, Cade PS PS PS PS PS PS PS PS O 0 0	Ward, Jonathan																					0
Westbrook-Ikhine, Nick P WR P WR WR WR P P Whyle, Josh P P P P TE P IA P Willis, Malik DNP DNP DNP DNP DNP DNP T 1 0 <td>Weaver, Rashad</td> <td></td> <td>1</td>	Weaver, Rashad																					1
Whyle, Josh P P P P TE P IA P Willis, Malik DNP DNP DNP DNP DNP DNP 3 0 5 0 York, Cade PS PS PS PS PS PS PS 0 0 0 0			1																			0
Willis, Malik DNP DNP P DNP DNP P P DNP York, Cade PS PS PS PS PS PS PS O 0 0 0																			_			
York, Cade PS PS PS PS PS PS PS DS PS PS DS																						
· · · · · · · · · · · · · · · · · · ·																						0
			,				,			otivo hut	did not =	Jay: IA	inaction	o for ac-	or DC	nractics	sauad.	DQ_I _ ~	1 *		-	



2023 TENNESSEE TITANS TRANSACTIONS

<u>January 2</u>

Placed on injured reserve - DB ANDREW ADAMS

Signed - S MIKE BROWN from the Cleveland Browns practice squad

Signed to the practice squad – **DB NATE MEADORS**

January 3

Signed to the practice squad – DT CURTIS BROOKS, CB SHYHEIM CARTER, OLB SAM OKUAYINONU

January 9

Relieved of their duties – offensive line coach **KEITH CARTER**, offensive coordinator **TODD DOWNING**, offensive skills assistant **ERIK FRAZIER** and secondary coach **ANTHONY MIDGET**

January 10

Signed to future contracts – DT CURTIS BROOKS, CB SHYHEIM CARTER, OL ZACK JOHNSON, WR MASON KINSEY, OLB ZACH McCLOUD, TE THOMAS ODUKOYA, OLB SAM OKUAYINONU, DT JAYDEN PEEVY, WR REGGIE ROBERSON JR., OL ANDREW RUPCICH, K CALEB SHUDAK

January 12

Signed to a future contract - TE JUSTIN RIGG

January 17

Signed to a future contract - OL JOHN LEGLUE

January 18

Hired - RAN CARTHON as the franchise's 14th general manager

January 23

Signed to a future contract - NT TYLER SHELVIN

February 7

Elevated to offensive coordinator - TIM KELLY

Elevated to offensive line coach - JASON HOUGHTALING

Hired as passing game coordinator/quarterbacks coach - CHARLES LONDON

Hired as defensive pass game coordinator/cornerbacks coach – CHRIS

HARRIS

Hired as defensive quality control coach - JUSTIN HAMILTON

Hired as defensive quality control coach - LORI LOCUST

Moved to tight ends coach – TONY DEWS

Moved to pass game analyst - PAT O'HARA

Moved to run game analyst - LUKE STECKEL

February 21

Elevated to assistant director of sports performance – BRIAN BELL

Elevated to assistant head coach - defense/defensive line coach - **TERRELL WILLIAMS**

Elevated to director of football administration – JOHN STREICHER

Hired as run game coordinator/running backs coach – JUSTIN OUTTEN

February 22

Terminated vested veterans - K RANDY BULLOCK, WR ROBERT WOODS

Terminated vested veterans failed physical – LB ZACH CUNNINGHAM, T

TAYLOR LEWAN

March 10

Terminated vested veteran failed physical - C BEN JONES

March 16

Terminated vested veteran - OLB BUD DUPREE

Signed as exclusive rights free agent – DT NAQUAN JONES

Signed as free agent – WR NICK WESTBROOK-IKHINE

March 20

Signed as unrestricted free agents – LB AZEEZ AL-SHAAIR, OL DANIEL BRUNSKILL, T ANDRE DILLARD, LB LUKE GIFFORD, OLB ARDEN KEY

March 21

Signed as unrestricted free agent - CB SEAN MURPHY-BUNTING

Hired as offensive line assistant - MATT JONES

Hired as special teams assistant – ANTHONY LEVINE

Hired as special teams assistant - TOM QUINN

March 31

Signed as unrestricted free agents – $\mbox{C/G}$ COREY LEVIN, TE TREVON WESCO

April 4

Signed as restricted free agent - G/C AARON BREWER

<u> April 17</u>

Signed as unrestricted free agent - LB BEN NIEMANN

April 19

Signed as unrestricted free agent - WR CHRIS MOORE

April 27

Drafted - OL PETER SKORONSKI (first round, 11th overall)

April 28

Traded - a 2023 second-round pick (41st overall), a 2023 third-round pick (72nd overall) and a 2024 third-round pick to the Arizona Cardinals for their 2023 second-round pick (33rd overall) and their 2023 third-round pick (81st overall)

Page 106

Drafted – QB WILL LEVIS (second round, 33rd overall), RB TYJAE SPEARS (third round, 81st overall)

April 29

Drafted – TE JOSH WHYLE (fifth round, 147th overall), OL JAELYN DUNCAN (sixth round, 186th overall), WR COLTON DOWELL (seventh round, 228th overall)

May 12

Signed - fifth-round choice TE JOSH WHYLE, sixth-round choice OL JAELYN DUNCAN and seventh-round choice WR COLTON DOWELL

Signed undrafted free agents – DT SHAKEL BROWN, WR JACOB COPELAND, WR TRE'SHAUN HARRISON, S MATTHEW HARRISON, CB STEVEN JONES JR., S TYREQUE JONES, CB ANTHONY KENDALL, RB CHUCK McCLELLAND, DE TK McLENDON JR., OLB CALEB MURPHY, T JOHN OJUKWU, LB OTIS REESE IV, OLB THOMAS RUSH and K TREY WOLFF

May 15

Signed free agents – DB ALONZO DAVIS, C JAMES EMPEY, DB ERIC GARROR, WR GAVIN HOLMES, WR KEARIS JACKSON and DB ARMANI MARSH

May 18

Signed as free agent - TE ALIZÉ MACK

May 25

Signed - third-round choice RB TYJAE SPEARS

May 30

Signed - first-round choice OL PETER SKORONSKI

Signed as free agent - DT JALEEL JOHNSON

June 5

Signed as restricted free agent - NT TEAIR TART

July 20

Waived - RB CHUCK McCLELLAND

July 23

Signed - second-round choice QB WILL LEVIS

Declared physically unable to perform – CB CALEB FARLEY, OL DILLON RADUNZ

Declared non-football illness - DB JOSH THOMPSON

July 24

Signed as free agent - WR DeANDRE HOPKINS

July 26

Waived - DT CURTIS BROOKS

Signed as free agent - S A.J. MOORE JR.

July 28

Waived - C JAMES EMPEY

Signed as free agent - OL CHRIS HUBBARD

August 2

Waived - WR JACOB COPELAND

Signed as free agent - C/G JIMMY MURRAY

August 3

Terminated vested veteran – OL JAMARCO JONES

August :

Signed as free agent - OL JUSTIN MURRAY

August 14

Passed physical - DB JOSH THOMPSON

Placed on injured reserve - DT SHAKEL BROWN

Waived - CB CHRIS JACKSON

Signed as free agents - RB JACQUES PATRICK, DT KYLE PEKO

August 16

Waived - OLB ZACH McCLOUD

Signed as free agent - DT MICHAEL DWUMFOUR

August 20



2023 TENNESSEE TITANS TRANSACTIONS

Terminated vested veteran - S A.J. MOORE JR.

August 21

Signed as free agent - DT TREVON COLEY

August 22

Waived - K CALEB SHUDAK, K TREY WOLFF

Signed as free agent – K MICHAEL BADGLEY

August 27

Terminated vested veteran – K MICHAEL BADGLEY

 $\label{eq:waived-db} \mbox{Waived-DB ALONZO DAVIS, WR GAVIN HOLMES, OL ZACK JOHNSON, C/G JIMMY MURRAY, TE JUSTIN RIGG$

August 28

Waived injured – TE ALIZÉ MACK, DB JOSH THOMPSON, RB JONATHAN WARD

Passed physical - OL DILLON RADUNZ

Placed on injured reserve - RB HASSAN HASKINS

August 29

Terminated vested veterans – DT TREVON COLEY, DT JALEEL JOHNSON, LB BEN NIEMANN, DT KYLE PEKO, TE KEVIN RADER, G JORDAN ROOS

Waived – LB CHANCE CAMPBELL, CB SHYHEIM CARTER, DT MICHAEL DWUMFOUR, DB ERIC GARROR, WR TRE'SHAUN HARRISON, CB STEVEN JONES JR., S TYREQUE JONES, WR MASON KINSEY, OL JOHN LEGLUE, DB ARMANI MARSH, DE TK McLENDON JR., WR RACEY McMATH, TE THOMAS ODUKOYA, T JOHN OJUKWU, OLB SAM OKUAYINONU, RB JACQUES PATRICK, WR REGGIE ROBERSON JR., OL ANDREW RUPCICH, OLB THOMAS RUSH

Waived injured - NT TYLER SHELVIN

Placed on reserve/physically unable to perform – CB CALEB FARLEY

Placed on Commissioner exempt list - RB HASSAN HASKINS

Placed on reserve/suspended by Commissioner – OL NICHOLAS PETITFRERE

Traded – a 2025 seventh-round pick to the New England Patriots for **K NICK FOLK**

August 30

Claimed - CB KINDLE VILDOR off waivers from the Chicago Bears

Terminated vested veteran - C/G COREY LEVIN

Signed to the practice squad – LB CHANCE CAMPBELL, CB SHYHEIM CARTER, DT MICHAEL DWUMFOUR, DB ERIC GARROR, WR TRE'SHAUN HARRISON, WR MASON KINSEY, DB ARMANI MARSH, DE TK McLENDON JR., TE THOMAS ODUKOYA, T JOHN OJUKWU, OLB SAM OKUAYINONU, DT KYLE PEKO, TE KEVIN RADER, G JORDAN ROOS, OL ANDREW RUPCICH, OLB THOMAS RUSH

Waived with an injury settlement – DB JOSH THOMPSON, RB JONATHAN WARD

August 31

Placed on injured reserve - WR KYLE PHILIPS

Terminated vested veteran - OL JUSTIN MURRAY

Signed as free agents – C/G COREY LEVIN, OLB TREVIS GIPSON

Released from the practice squad - OLB SAM OKUAYINONU

Signed to the practice squad - K CADE YORK

September 4

Waived with an injury settlement - TE ALIZÉ MACK

September 7

Waived with an injury settlement - NT TYLER SHELVIN

September 9

Activated from the practice squad to the active roster standard elevation – **OL JUSTIN MURRAY**, **DT KYLE PEKO**

September 14

Released from the practice squad - G JORDAN ROOS

Signed to the practice squad – RB JACQUES PATRICK

September 16

Activated from the practice squad to the active roster standard elevation – **CB ERIC GARROR**, **DT KYLE PEKO**

September 19

Waived – **DE JAYDEN PEEVY**

Signed to the active roster from the practice squad – $\mbox{\bf DT}$ KYLE $\mbox{\bf PEKO}$

Released from the practice squad – DT MICHAEL DWUMFOUR

September 20

Signed to the practice squad - DT JALEEL JOHNSON

September 21

Signed to the practice squad – **DE JAYDEN PEEVY**

September 22

Waived – LB OTIS REESE IV

Placed on injured reserve – WR KEARIS JACKSON

Signed to the active roster from the practice squad – LB CHANCE

CAMPBELL, WR MASON KINSEY

September 23

Reverted back to injured reserve from Commissioner exempt list – $\ensuremath{\textbf{RB}}$ $\ensuremath{\textbf{HASSAN}}$ $\ensuremath{\textbf{HASKINS}}$

Activated from the practice squad to the active roster standard elevation – DT JALEEL JOHNSON, OL JUSTIN MURRAY

September 25

Signed to the practice squad - DB DANE CRUIKSHANK

September 26

Placed on injured reserve - S MIKE BROWN, RB JULIUS CHESTNUT

Signed to the active roster from the practice squad – **OL JUSTIN MURRAY**

Signed to the practice squad - LB OTIS REESE IV, WR SHI SMITH

September 30

Activated from the practice squad to the active roster standard elevation – **DB SHYHEIM CARTER**, **TE KEVIN RADER**

October 2

Waived - WR MASON KINSEY, C/G XAVIER NEWMAN

Designated to return to practice - WR KYLE PHILIPS

October 4

Signed to the active roster from the practice squad – TE KEVIN RADER

Signed to the practice squad - WR MASON KINSEY

October 7

Activated from the practice squad to the active roster standard elevation – **DB DANE CRUIKSHANK**, **DT JALEEL JOHNSON**

Activated from injured reserve to the active roster - WR KYLE PHILIPS

October 9

Reinstated to active roster from Commissioner exempt list – **OL NICHOLAS PETIT-FRERE**

Released from the practice squad – $\mbox{\bf DB}$ ARMANI MARSH, $\mbox{\bf DE}$ JAYDEN PEEVY

Signed to the practice squad - DB TAY GOWAN, DT TAYLOR STALLWORTH

October 14

Waived - CB KINDLE VILDOR

Terminated vested veteran - OL JUSTIN MURRAY

Signed to the active roster from the practice squad – $\mbox{DB SHYHEIM CARTER},$ $\mbox{DT TAYLOR STALLWORTH}$

Activated from the practice squad to the active roster standard elevation – **DB DANE CRUIKSHANK**. **DT JALEEL JOHNSON**

October 24

Traded – **S KEVIN BYARD** to the Philadelphia Eagles for **S TERRELL EDMUNDS**, their 2024 fifth-round pick and their 2024 sixth-round pick

Released from the practice squad – $\mbox{\bf RB}$ JACQUES PATRICK

Signed to the practice squad – LB JOE JONES, RB JONATHAN WARD

October 25

Signed to the practice squad – **DT MARLON DAVIDSON**

Placed on injured reserve – **DT TAYLOR STALLWORTH**

 ${\sf Claimed-S~K'VON~WALLACE}~off~waivers~from~the~Arizona~Cardinals$

October 28

Waived – LB CHANCE CAMPBELL, DB SHYHEIM CARTER

Signed to the active roster from the practice squad – DB ERIC GARROR, DT JALEEL JOHNSON

Activated from the practice squad to the active roster standard elevation – ${\sf LB}$ JOE JONES. RB JONATHAN WARD

October 30

Designated to return to practice - S MIKE BROWN

Signed to the practice squad – LB CHANCE CAMPBELL, DB SHYHEIM CARTER

TENNESSEE TITANS UNOFFICIAL DEPTH CHART

OFFENSE

WR	16	Treylon Burks	11	Chris Moore	18	Kyle Philips
TE	88	Trevon Wesco	86	Kevin Rader		
LT	78	Nicholas Petit-Frere	71	Andre Dillard		
LG	<u>77</u>	Peter Skoronski	75	Dillon Radunz		
С	55	Aaron Brewer	62	Corey Levin		
RG	60	Daniel Brunskill	75	Dillon Radunz		
RT	66	Chris Hubbard	79	Jaelyn Duncan		
TE	85	Chig Okonkwo	81	Josh Whyle		
WR	10	DeAndre Hopkins	15	Nick Westbrook-Ikhine	<u>14</u>	Colton Dowell
QB	17	Ryan Tannehill	8	Will Levis	7	Malik Willis
RB	22	Derrick Henry	32	Tyjae Spears		

DEFENSE

DE	96	Denico Autry		95	Kyle Peko		
NT	93	Teair Tart		90	Naquan Jones		
DT	98	Jeffery Simmons		94	Jaleel Johnson		
OLB	49	Arden Key		99	Rashad Weaver	42	Caleb Murphy
ILB	2	Azeez Al-Shaair		57	Luke Gifford		
ILB	50	Jack Gibbens		56	Monty Rice		
OLB	58	Harold Landry III		51	Trevis Gipson		
СВ	0	Sean Murphy-Bunting	/	21	Roger McCreary	40	Anthony Kendall
S	24	Elijah Molden		38	Terrell Edmunds		
S	37	Amani Hooker		35	K'Von Wallace	39	Matthew Jackson
СВ	26	Kristian Fulton		23	Tre Avery	33	Eric Garror

SPECIAL TEAMS

K	6	Nick Folk	4	Ryan Stonehouse
KO	6	Nick Folk	4	Ryan Stonehouse
Р	4	Ryan Stonehouse	6	Nick Folk
Н	4	Ryan Stonehouse	17	Ryan Tannehill
PR	18	Kyle Philips	37	Amani Hooker
KOR	32	Tyjae Spears	11	Chris Moore
LS	46	Morgan Cox	50	Jack Gibbens

Rookies are underlined

As of Nov. 5, 2023

TITANS PRONUNCIATION GUIDE

AZEEZ AL-SHAAIR (uh-ZEEZ al-SHY-er); TREYLON Burks (TRAY-lin); Chig OKONKWO (oh-KAHN-kwoh); Nicholas PETIT-FRERE (puh-TEET FRAIR); Dillon RADUNZ (RAY-dinz); Peter SKORONSKI (skuh-RON-ski); TYJAE Spears (TAH-zhay); Ryan TANNEHILL (TAN-uh-hill); TEAIR Tart (tee-AIR); Nick Westbrook-IKHINE (uh-KEEN-ay); Josh WHYLE (WHY-lee)

		TENNE	SSEE TITANS RO	STER E	BY DRAFT	ROUND		
ROUND 1			ROUND 4			UNDRAFTED		
Player	Pos.	Year	Player	Pos.	Year	Player	Pos.	Year
Peter Skoronski	OL	2023	Hassan Haskins (IR)	RB	2022	Shakel Brown (IR)	DT	2023
Treylon Burks	WR	2022	Chig Okonkwo	TE	2022	Eric Garror	CB	2023
Caleb Farley (PUP)	CB	2021	Rashad Weaver	OLB	2021	Kearis Jackson (IR)	WR	2023
Andre Dillard	Т	2019 (Phi)	K'Von Wallace	S	2020 (Phi)	Matthew Jackson	S	2023
Jeffery Simmons	DT	2019	Amani Hooker	S	2019	Anthony Kendall	CB	2023
Terrell Edmunds	S	2018 (Pit)	Trevon Wesco	TE	2019 (NYJ)	Caleb Murphy	OLB	2023
DeAndre Hopkins	WR	2013 (Hou)	Jaleel Johnson	DT	2017 (Min)	Tre Avery	CB	2022
Ryan Tannehill	QB	2012 (Mia)	Chris Moore	WR	2016 (Bal)	Mike Brown (IR)	S	2022 (Min)
						Julius Chestnut (IR)	RB	2022
ROUND 2			ROUND 5			Jack Gibbens	LB	2022
Player	Pos.	Year	Player	Pos.	Year	Ryan Stonehouse	Р	2022
Will Levis	QB	2023	Josh Whyle	TE	2023	Naquan Jones	DT	2021
Roger McCreary	CB	2022	Kyle Philips	WR	2022	Aaron Brewer	G/C	2020
Dillon Radunz	Т	2021	Trevis Gipson	OLB	2020 (Chi)	Teair Tart	DT	2020
Kristian Fulton	CB	2020				Nick Westbrook-Ikhine	WR	2020
Sean Murphy-Bunting	CB	2019 (TB)	ROUND 6			Azeez Al-Shaair	LB	2019 (SF)
Harold Landry III	OLB	2018	Player	Pos.	Year	Luke Gifford	LB	2019 (Dal)
Derrick Henry	RB	2016	Jaelyn Duncan	OL	2023	Kevin Rader	TE	2018 (GB)
			Corey Levin	C/G	2017	Taylor Stallworth (IR)	DT	2018 (NO)
ROUND 3			Nick Folk	K	2007 (Dal)	Daniel Brunskill	OL	2017 (Atl)
Player	Pos.	Year				Kyle Peko	DT	2016 (Den)
Tyjae Spears	RB	2023	ROUND 7			Denico Autry	OLB	2014 (Oak)
Nicholas Petit-Frere	OL	2022	Player	Pos.	Year	Chris Hubbard	OL	2013 (Pit)
Malik Willis	QB	2022	Colton Dowell	WR	2023	Morgan Cox	LS	2010 (Bal)
Elijah Molden	CB	2021						
Monty Rice	LB	2021						
Arden Key	OLB	2018 (Oak)				As of Nov. 5, 2023		

		HOW	THE TE	NNESSEE TITANS WERE	BUILT	
YEAR	DR	AFTEES (21)	FRE	EE AGENTS (27)	TR	ADES/WAIVERS (5)
2023	OL QB RB TE OL WR	Peter Skoronski (1) Will Levis (2) Tyjae Spears (3) Josh Whyle (5) Jaelyn Duncan (6) Colton Dowell (7)	LB OL T LB OLB CB TE WR DB S CB OLB WR OL DT OLB	Azeez Al-Shaair (UFA-SF) Daniel Brunskill (UFA-SF) Andre Dillard (UFA-PHI) Luke Gifford (UFA-DAL) Arden Key (UFA-JAX) Sean Murphy-Bunting (UFA-TB) Trevon Wesco (UFA-CHI) Chris Moore (UFA-HOU) Eric Garror (FA) Matthew Jackson (FA) Anthony Kendall (FA)	K S S	Nick Folk (T-NE) Terrell Edmunds (T-PHI) K'Von Wallace (W-ARI)
2022	WR CB OL QB TE WR	Treylon Burks (1) Roger McCreary (2) Nicholas Petit-Frere (3a) Malik Willis (3b) Chig Okonkwo (4b) Kyle Philips (5)	CB LB P TE	Tre Avery (FA) Jack Gibbens (FA) Ryan Stonehouse (FA) Kevin Rader (FA)		
2021	OL LB DB OLB	Dillon Radunz (2) Monty Rice (3a) Elijah Molden (3b) Rashad Weaver (4b)	DL LS DT	Denico Autry (UFA-IND) Morgan Cox (UFA-BAL) Naquan Jones (FA)	C/G	Corey Levin (W-NYJ)
2020	СВ	Kristian Fulton (2)	G/C DT WR	Aaron Brewer (FA) Teair Tart (FA) Nick Westbrook-Ikhine (FA)		
2019	DT S	Jeffery Simmons (1) Amani Hooker (4)			QB	Ryan Tannehill (T-MIA)
2018	OLB	Harold Landry III (2)				
2016	RB	Derrick Henry (2c)				

As of Nov. 5, 2023

	TENNESSEE TITANS POSITIONAL ROSTER - OFFENSE													
OLIAE	RTERBACKS (3)													
8	Levis, Will	QB	6-4	229	6/27/99	R	Kentucky	Madison, Conn.	D2-'23					
17	Tannehill, Ryan	QB	6-4	217	7/27/88	12	Texas A&M	Big Spring, Texas	T (MIA)-'19					
7	Willis, Malik	QB	6-1	219	5/25/99	2	Liberty	Atlanta, Ga.	D3b-'22					
							,							
RUNN	NING BACKS (2)													
22	Henry, Derrick	RB	6-3	247	1/4/94	8	Alabama	Yulee, Fla.	D2c-'16					
32	Spears, Tyjae	RB	5-11	195	6/15/01	R	Tulane	Ponchatoula, La.	D3-'23					
WIDE	RECEIVERS (6)													
16	Burks, Treylon	WR	6-2	225	3/23/00	2	Arkansas	Warren, Ark.	D1-'22					
14	Dowell, Colton	WR	6-3	212	4/19/99	R	Tennessee-Martin	Lebanon, Tenn.	D7-'23					
10	Hopkins, DeAndre	WR	6-1	212	6/6/92	11	Clemson	Central, S.C.	FA-'23					
11	Moore, Chris	WR	6-1	200	6/16/93	8	Cincinnati	Tampa, Fla.	UFA (HOU)-'23					
18	Philips, Kyle	WR	5-11	189	6/17/99	2	UCLA	San Marcos, Calif.	D5-'22					
15	Westbrook-Ikhine, Nick	WR	6-2	211	3/21/97	4	Indiana	Lake Mary, Fla.	FA-'20					
								•						
TIGH	T ENDS (4)													
85	Okonkwo, Chig	TE	6-3	238	9/8/99	2	Maryland	Powder Springs, Ga.	D4b-'22					
86	Rader, Kevin	TE	6-4	250	4/26/95	3	Youngstown State	Pittsburgh, Pa.	FA-'22					
88	Wesco, Trevon	TE	6-3	267	9/12/95	5	West Virginia	Martinsburg, W.Va.	UFA (CHI)-'23					
81	Whyle, Josh	TE	6-7	248	9/8/99	R	Cincinnati	Cincinnati, Ohio	D5-'23					
CENT	TERS (2)													
55	Brewer, Aaron	G/C	6-1	295	10/28/97	4	Texas State	Dallas, Texas	FA-'20					
62	Levin, Corey	C/G	6-4	307	8/12/94	5	Chattanooga	Dacula, Ga.	FA-'21					
	•						· ·							
<u>GUAF</u>	RDS (3)													
60	Brunskill, Daniel	OL	6-5	300	1/27/94	5	San Diego State	Valley Center, Calif.	UFA (SF)-'23					
75	Radunz, Dillon	OL	6-6	301	3/28/98	3	North Dakota State	Becker, Minn.	D2-'21					
77	Skoronski, Peter	OL	6-4	313	7/31/01	R	Northwestern	Park Ridge, III.	D1-'23					
TACK	(LES (4)													
71	Dillard, Andre	Т	6-5	315	10/3/95	5	Washington State	Woodinville, Wash.	UFA (PHI)-'23					
79	Duncan, Jaelyn	OL	6-6	306	7/8/00	R	Maryland	New Carrollton, Md.	D6-'23					
66	Hubbard, Chris	OL	6-4	295	4/23/91	10	Alabama-Birmingham	Columbus, Ga.	FA-'23					
78	Petit-Frere, Nicholas	OL	6-5	316	9/15/99	2	Ohio State	Tampa, Fla.	D3a-'22					
LONG	ONADDED (4)													
	SNAPPER (1)	LS	6-4	233	4/26/86	14	Tennessee	Collierville, Tenn.	LIEA (BAL) 194					
46	Cox, Morgan	LO	0-4	233	4/20/00	14	10111105500	Contendine, Term.	UFA (BAL)-'21					
PLAC	EKICKERS (1)													
6	Folk, Nick	K	6-1	225	11/5/84	16	Arizona	Sherman Oaks, Calif.	T (NE)-'23					

As of Nov. 5, 2023

TennesseeTitans.com/Media

Page 112

TennesseeTitans.com/Media

	TENNESSEE TITANS POSITIONAL ROSTER - DEFENSE													
DEFE	ENSIVE LINEMEN (6)													
96	Autry, Denico	DL	6-5	285	7/15/90	10	Mississippi State	Albemarle, N.C.	UFA (IND)-'21					
94	Johnson, Jaleel	DT	6-3	316	7/12/94	7	lowa	Brooklyn, N.Y.	FA-'23					
90	Jones, Naquan	DT	6-3	313	2/5/98	3	Michigan State	Evanston, III.	FA-'21					
95	Peko, Kyle	DT	6-1	305	7/23/93	5	Oregon State	La Habra, Calif.	FA-'23					
98	Simmons, Jeffery	DL	6-4	305	7/28/97	5	Mississippi State	Macon, Miss.	D1-'19					
93	Tart, Teair	DT	6-2	304	2/28/97	4	Florida International	Philadelphia, Pa.	FA-'20					
LINE	BACKERS (9)													
2	Al-Shaair, Azeez	LB	6-2	228	8/4/97	5	Florida Atlantic	Tampa, Fla.	UFA (SF)-'23					
50	Gibbens, Jack	LB	6-3	242	11/24/98	1	Minnesota	Bulverde, Texas	FA-'22					
57	Gifford, Luke	LB	6-3	243	8/28/95	5	Nebraska	Lincoln, Neb.	UFA (DAL)-'23					
51	Gipson, Trevis	OLB	6-4	263	6/13/97	4	Tulsa	Cedar Hill, Texas	FA-'23					
49	Key, Arden	OLB	6-5	240	5/3/96	6	Louisiana State	Atlanta, Ga.	UFA (JAX)-'23					
58	Landry III, Harold	OLB	6-2	252	6/5/96	6	Boston College	Spring Lake, N.C.	D2-'18					
42	Murphy, Caleb	OLB	6-3	254	12/15/99	R	Ferris State	Dowagiac, Mich.	FA-'23					
56	Rice, Monty	LB	6-0	233	1/8/99	3	Georgia	Huntsville, Ala.	D3a-'21					
99	Weaver, Rashad	OLB	6-4	259	11/10/97	3	Pittsburgh	Fort Lauderdale, Fla.	D4b-'21					
CORI	NERBACKS (6)													
23	Avery, Tre	CB	5-11	181	2/26/97	2	Rutgers	Baltimore, Md.	FA-'22					
26	Fulton, Kristian	CB	5-11	197	9/3/98	4	Louisiana State	New Orleans, La.	D2-'20					
33	Garror, Eric	DB	5-8	174	3/31/00	R	Louisiana-Lafayette	Mobile, Ala.	FA-'23					
40	Kendall, Anthony	CB	5-10	188	12/17/99	R	Baldwin Wallace	Port Richey, Fla.	FA-'23					
21	McCreary, Roger	CB	5-11	190	2/10/00	2	Auburn	Mobile, Ala.	D2-'22					
0	Murphy-Bunting, Sean	СВ	6-0	195	6/19/97	5	Central Michigan	Macomb, Mich.	UFA (TB)-'23					
SAFE	ETIES (5)													
38	Edmunds, Terrell	S	6-1	217	1/20/97	6	Virginia Tech	Danville, Va.	T (PHI)-'23					
37	Hooker, Amani	S	5-11	210	6/14/98	5	lowa	Minneapolis, Minn.	D4-'19					
39	Jackson, Matthew	S	6-1	209	11/9/98	R	Eastern Kentucky	Nashville, Tenn.	FA-'23					
24	Molden, Elijah	DB	5-10	192	1/30/99	3	Washington	West Linn, Ore.	D3b-'21					
35	Wallace, K'Von	S	5-11	205	7/25/97	4	Clemson	Highland Springs, Va.	W (ARI)-'23					
PUN1	ΓERS (1)													
4	Stonehouse, Ryan	Р	5-10	193	5/11/99	2	Colorado State	La Verne, Calif.	FA-'22					

As of Nov. 5, 2023

	TENNESSEE TITANS ALPHABETICAL ROSTER									
Ю.	NAME	POS.	HT.	WT.	BIRTHDATE	EXP.	COLLEGE	HOMETOWN	ACQUIRED	
	Al-Shaair, Azeez	LB	6-2	228	8/4/97	5	Florida Atlantic	Tampa, Fla.	UFA (SF)-'23	
6	Autry, Denico	DL	6-5	285	7/15/90	10	Mississippi State	Albemarle, N.C.	UFA (IND)-'21	
3	Avery, Tre	CB	5-11	181	2/26/97	2	Rutgers	Baltimore, Md.	FA-'22	
5	Brewer, Aaron	G/C	6-1	295	10/28/97	4	Texas State	Dallas, Texas	FA-'20	
0	Brunskill, Daniel	OL	6-5	300	1/27/94	5	San Diego State	Valley Center, Calif.	UFA (SF)-'23	
6	Burks, Treylon	WR	6-2	225	3/23/00	2	Arkansas	Warren, Ark.	D1-'22	
6	Cox, Morgan	LS	6-4	233	4/26/86	14	Tennessee	Collierville, Tenn.	UFA (BAL)-'21	
1	Dillard, Andre	T	6-5	315	10/3/95	5	Washington State	Woodinville, Wash.	UFA (PHI)-'23	
4	Dowell, Colton	WR	6-3	212	4/19/99	R	Tennessee-Martin	Lebanon, Tenn.	D7-'23	
9	Duncan, Jaelyn	OL	6-6	306	7/8/00	R	Maryland	New Carrollton, Md.	D6-'23	
8	Edmunds, Terrell	S	6-1	217	1/20/97	6	Virginia Tech	Danville, Va.	T (PHI)-'23	
	Folk, Nick	K	6-1	225	11/5/84	16	Arizona	Sherman Oaks, Calif.	T (NE)-'23	
6	Fulton, Kristian	CB	5-11	197	9/3/98	4	Louisiana State	New Orleans, La.	D2-'20	
3	Garror, Eric	DB	5-8	174	3/31/00	R	Louisiana-Lafayette	Mobile, Ala.	FA-'23	
0	Gibbens, Jack	LB	6-3	242	11/24/98	1	Minnesota	Bulverde, Texas	FA-'22	
7	Gifford, Luke	LB	6-3	243	8/28/95	5	Nebraska	Lincoln, Neb.	UFA (DAL)-'23	
1	Gipson, Trevis	OLB	6-4	263	6/13/97	4	Tulsa	Cedar Hill, Texas	FA-'23	
2	Henry, Derrick	RB	6-3	247	1/4/94	8	Alabama	Yulee, Fla.	D2c-'16	
,	Hooker, Amani	S	5-11	210	6/14/98	5	lowa		D4-'19	
)		S WR	6-1	210	6/6/92	ວ 11	Clemson	Minneapolis, Minn.	FA-'23	
	Hopkins, DeAndre							Central, S.C.		
ì	Hubbard, Chris	OL	6-4	295	4/23/91	10	Alabama-Birmingham	Columbus, Ga.	FA-'23	
)	Jackson, Matthew	S	6-1	209	11/9/98	R	Eastern Kentucky	Nashville, Tenn.	FA-'23	
	Johnson, Jaleel	DT	6-3	316	7/12/94	7	lowa	Brooklyn, N.Y.	FA-'23	
)	Jones, Naquan	DT	6-3	313	2/5/98	3	Michigan State	Evanston, III.	FA-'21	
)	Kendall, Anthony	CB	5-10	188	12/17/99	R	Baldwin Wallace	Port Richey, Fla.	FA-'23	
)	Key, Arden	OLB	6-5	240	5/3/96	6	Louisiana State	Atlanta, Ga.	UFA (JAX)-'23	
3	Landry III, Harold	OLB	6-2	252	6/5/96	6	Boston College	Spring Lake, N.C.	D2-'18	
2	Levin, Corey	C/G	6-4	307	8/12/94	5	Chattanooga	Dacula, Ga.	FA-'21	
	Levis, Will	QB	6-4	229	6/27/99	R	Kentucky	Madison, Conn.	D2-'23	
1	McCreary, Roger	CB	5-11	190	2/10/00	2	Auburn	Mobile, Ala.	D2-'22	
1	Molden, Elijah	DB	5-10	192	1/30/99	3	Washington	West Linn, Ore.	D3b-'21	
	Moore, Chris	WR	6-1	200	6/16/93	8	Cincinnati	Tampa, Fla.	UFA (HOU)-'23	
2	Murphy, Caleb	OLB	6-3	254	12/15/99	R	Ferris State	Dowagiac, Mich.	FA-'23	
•	Murphy-Bunting, Sean	CB	6-0	195	6/19/97	5	Central Michigan	Macomb, Mich.	UFA (TB)-'23	
	Okonkwo, Chig	TE	6-3	238	9/8/99	2	Maryland	Powder Springs, Ga.	D4b-'22	
5	Peko, Kyle	DT	6-1	305	7/23/93	5	Oregon State	La Habra, Calif.	FA-'23	
3	Petit-Frere, Nicholas	OL	6-5	316	9/15/99	2	Ohio State	Tampa, Fla.	D3a-'22	
3	Philips, Kyle	WR	5-11	189	6/17/99	2	UCLA	San Marcos, Calif.	D5-'22	
3	Rader, Kevin	TE	6-4	250	4/26/95	3	Youngstown State	Pittsburgh, Pa.	FA-'22	
5	Radunz, Dillon	OL	6-6	301	3/28/98	3	North Dakota State	Becker, Minn.	D2-'21	
3	Rice, Monty	LB	6-0	233	1/8/99	3	Georgia	Huntsville, Ala.	D3a-'21	
3	Simmons, Jeffery	DT	6-4	305	7/28/97	5	Mississippi State	Macon, Miss.	D1-'19	
7	Skoronski, Peter	OL	6-4	313	7/31/01	R	Northwestern	Park Ridge, III.	D1-'23	
2	Spears, Tyjae	RB	5-11	195	6/15/01	R	Tulane	Ponchatoula, La.	D3-'23	
	Stonehouse, Ryan	Р	5-10	193	5/11/99	2	Colorado State	La Verne, Calif.	FA-'22	
7	Tannehill, Ryan	QB	6-4	217	7/27/88	12	Texas A&M	Big Spring, Texas	T (MIA)-'19	
3	Tart, Teair	DT	6-2	304	2/28/97	4	Florida International	Philadelphia, Pa.	FA-'20	
5	Wallace, K'Von	S	5-11	205	7/25/97	4	Clemson	Highland Springs, Va.	W (ARI)-'23	
)	Weaver, Rashad	OLB	6-4	259	11/10/97	3	Pittsburgh	Fort Lauderdale, Fla.	D4b-'21	
}	Wesco, Trevon	TE	6-3	267	9/12/95	5	West Virginia	Martinsburg, W.Va.	UFA (CHI)-'23	
	Westbrook-Ikhine, Nick	WR	6-2	211	3/21/97	4	Indiana	Lake Mary, Fla.	FA-'20	
5 1										
	Whyle, Josh	TE	6-7	248	9/8/99	R	Cincinnati	Cincinnati, Ohio	D5-'23	
	Willis, Malik	QB	6-1	219	5/25/99	2	Liberty	Atlanta, Ga.	D3b-'22	
_	PRACTICE SQUAD (16):					_				
5	Campbell, Chance	LB	6-2	232	10/8/99	2	Mississippi	Ellicott City, Md.	D6b-'22	
3	Carter, Shyheim	DB	5-10	194	12/15/97	1	Alabama	Kentwood, La.	FA-'22	
)	Cruikshank, Dane	DB	6-1	209	4/27/95	6	Arizona	Chino Hills, Calif.	FA-'23	
2	Davidson, Marlon	DT	6-3	303	5/11/98	4	Auburn	Greenville, Ala.	FA-'23	
)	Gowan, Tay	DB	6-2	185	1/7/98	2	Central Florida	Covington, Ga.	FA-'23	
2	Harrison, Tre'Shaun	WR	5-11	188	6/26/00	R	Oregon State	Seattle, Wash.	FA-'23	
2	Jones, Joe	LB	6-0	240	2/21/94	7	Northwestern	Plano, III.	FA-'21	
2	Kinsey, Mason	WR	5-11	200	8/29/98	1	Berry College	Demorest, Ga.	FA-'21	
)	McLendon Jr., TK	DE	6-4	275	2/27/99	R	Eastern Kentucky	Soperton, Ga.	FA-'23	
)	Odukoya, Thomas	TE	6-6	253	5/5/97	1	Eastern Michigan	Almere, Netherlands	FA-'22	
<u>, </u>	Ojukwu, John	OL	6-5	309	1/9/99	R	Boise State	Boise, Idaho	FA-'23	
1	Reese IV, Otis	LB	6-3		7/2/98	R	Mississippi	-	FA-23 FA-'23	
				214				Leesburg, Ga.		
)	Rupcich, Andrew	OLD	6-6	318	4/1/99	1	Culver-Stockton	Wonder Lake, III.	FA-'22	
3	Rush, Thomas	OLB	6-3	251	1/31/00	R	Minnesota	Marysville, Ohio	FA-'23	
)	Smith, Shi	WR	5-10	190	10/26/98	3	South Carolina	Union, S.C.	FA-'23	
)	Ward, Jonathan	RB	6-0	202	9/30/97	4	Central Michigan	Kankakee, III.	FA-'22	
	RESERVE/INJURED (6):									
	Brown, Mike * (9/26)	S	6-1	215	4/7/99	1	Miami (Ohio)	Grand Rapids, Mich.	FA-'22	
ļ	Brown, Shakel (8/14)	DT	6-3	295	12/4/98	R	Troy	Miami, Fla.	FA-'23	
1 1	DIOWII, SHAKEI (0/ 14)	RB	5-11	228	10/26/00	2	Sacred Heart	Bowie, Md.	FA-'22	
		IND				2	Michigan	St. Louis, Mo.	D4a-'22	
1 3	Chestnut, Julius * (9/26)		6-2	228	11/26/44					
	Chestnut, Julius * (9/26) Haskins, Hassan (8/28)	RB	6-2 5-11	228 196	11/26/99 12/9/99					
6	Chestnut, Julius * (9/26) Haskins, Hassan (8/28) Jackson, Kearis * (9/22)	RB WR	5-11	196	12/9/99	R	Georgia	Fort Valley, Ga.	FA-'23	
	Chestnut, Julius * (9/26) Haskins, Hassan (8/28)	RB WR DT	5-11 6-2	196 305						

Active Roster Count: 53 As of Nov. 5, 2023 * - Eligible to Return From Reserve/Injured; () - date placed on IR

HEAD COACH: MIKE VRABEL

TennesseeTitans.com/Media

ASSISTANT COACHES: SHANE BOWEN (defensive coordinator), TIM KELLY (offensive coordinator), CRAIG AUKERMAN (assistant head coach/special teams coordinator), BRIAN BELL (assistant director of sports performance), SCOTT BOOKER (safeties), KYLAN BUTLER (offensive assistant), RYAN CROW (outside linebackers), TONY DEWS (tight ends), JUSTIN HAMILTON (defensive quality control), CHRIS HARRIS (defensive pass game coordinator/cornerbacks), JASON HOUGHTALING (offensive line), MATT JONES (offensive line assistant), BOBBY KING (inside linebackers), ZAK KUHR (inside linebackers assistant), ANTHONY LEVINE (special teams assistant), LORI LOCUST (defensive quality control), CHARLES LONDON (pass game coordinator/quarterbacks), CLINTON McMILLAN (defensive line assistant), ROB MOORE (wide receivers), PAT O'HARA (passing game analyst), JUSTIN OUTTEN (run game coordinator/running backs), FRANK PIRAINO (director of sports performance), TOM QUINN (special teams assistant), HALEY ROBERTS (sports performance assistant), TYLER ROUSE (sports performance assistant), LUKE STOCKER (offensive assistant), JOHN STREICHER (director of football administration), MIKE SULLIVAN (assistant offensive line), TERRELL WILLIAMS (assistant head coach - defense/defensive line)

	TENNESSEE TITANS NUMERICAL ROSTER										
NO.	NAME Sean Murphy-Bunting	POS.	HT.	WT. 195	26	EXP.	COLLEGE Central Michigan	HOMETOWN Macomb. Mich.	ACQUIRED		
0 2	Azeez Al-Shaair	LB	6-0 6-2	228	26	5 5	Florida Atlantic	Tampa, Fla.	UFA (TB)-'23 UFA (SF)-'23		
4	Ryan Stonehouse	P	5-10	193	24	2	Colorado State	La Verne, Calif.	FA-'22		
6	Nick Folk	K	6-1	225	38	16	Arizona	Sherman Oaks, Calif.	T (NE)-'23		
7	Malik Willis	QB	6-1	219	24	2	Liberty	Atlanta, Ga.	D3b-'22		
8	Will Levis	QB	6-4	229	24	R	Kentucky	Madison, Conn.	D2-'23		
10	DeAndre Hopkins	WR	6-1	212	31	11	Clemson	Central, S.C.	FA-'23		
11	Chris Moore	WR	6-1	200	30	8	Cincinnati	Tampa, Fla.	UFA (HOU)-'23		
14	Colton Dowell	WR	6-3	212	24	R	Tennessee-Martin	Lebanon, Tenn.	D7-'23		
15	Nick Westbrook-Ikhine	WR	6-2	211	26	4	Indiana	Lake Mary, Fla.	FA-'20		
16	Treylon Burks	WR	6-2	225	23	2	Arkansas	Warren, Ark.	D1-'22		
17	Ryan Tannehill	QB WR	6-4 5-11	217	35 24	12	Texas A&M UCLA	Big Spring, Texas San Marcos, Calif.	T (MIA)-'19 D5-'22		
18 21	Kyle Philips Roger McCreary	CB	5-11 5-11	189 190	23	2	Auburn	Mobile, Ala.	D5-22 D2-'22		
22	Derrick Henry	RB	6-3	247	29	8	Alabama	Yulee, Fla.	D2-22 D2c-'16		
23	Tre Avery	CB	5-11	181	26	2	Rutgers	Baltimore, Md.	FA-'22		
24	Elijah Molden	DB	5-10	192	24	3	Washington	West Linn, Ore.	D3b-'21		
26	Kristian Fulton	CB	5-11	197	25	4	Louisiana State	New Orleans, La.	D2-'20		
32	Tyjae Spears	RB	5-11	195	22	R	Tulane	Ponchatoula, La.	D3-'23		
33	Eric Garror	DB	5-8	174	23	R	Louisiana-Lafayette	Mobile, Ala.	FA-'23		
35	K'Von Wallace	S	5-11	205	26	4	Clemson	Highland Springs, Va.	W (ARI)-'23		
37	Amani Hooker	S	5-11	210	25	5	lowa	Minneapolis, Minn.	D4-`19 ´		
38	Terrell Edmunds	S	6-1	217	26	6	Virginia Tech	Danville, Va.	T (PHI)-'23		
39	Matthew Jackson	S	6-1	209	24	R	Eastern Kentucky	Nashville, Tenn.	FA-'23		
40	Anthony Kendall	CB	5-10	188	23	R	Baldwin Wallace	Port Richey, Fla.	FA-'23		
42	Caleb Murphy	OLB	6-3	254	23	R	Ferris State	Dowagiac, Mich.	FA-'23		
46	Morgan Cox	LS	6-4	233	37	14	Tennessee	Collierville, Tenn.	UFA (BAL)-'21		
49	Arden Key	OLB	6-5	240	27	6	Louisiana State	Atlanta, Ga.	UFA (JAX)-'23		
50	Jack Gibbens	LB	6-3	242	24	1	Minnesota	Bulverde, Texas	FA-'22		
51	Trevis Gipson	OLB	6-4	263	26	4	Tulsa	Cedar Hill, Texas	FA-'23		
55	Aaron Brewer	G/C	6-1	295	26	4	Texas State	Dallas, Texas	FA-'20		
56	Monty Rice	LB	6-0	233	24	3	Georgia	Huntsville, Ala. Lincoln. Neb.	D3a-'21		
57 58	Luke Gifford	LB OLB	6-3 6-2	243 252	28 27	5 6	Nebraska Reston College	,	UFA (DAL)-'23 D2-'18		
60	Harold Landry III Daniel Brunskill	OLB	6-2 6-5	300	29	5	Boston College San Diego State	Spring Lake, N.C. Valley Center, Calif.	UFA (SF)-'23		
62	Corey Levin	C/G	6-4	307	29	5	Chattanooga	Dacula, Ga.	FA-'21		
66	Chris Hubbard	OL	6-4	295	32	10	Alabama-Birmingham	Columbus, Ga.	FA-'23		
71	Andre Dillard	T	6-5	315	28	5	Washington State	Woodinville, Wash.	UFA (PHI)-'23		
75	Dillon Radunz	OL.	6-6	301	25	3	North Dakota State	Becker, Minn.	D2-'21		
77	Peter Skoronski	OL	6-4	313	22	R	Northwestern	Park Ridge, III.	D1-'23		
78	Nicholas Petit-Frere	OL	6-5	316	24	2	Ohio State	Tampa, Fla.	D3a-'22		
79	Jaelyn Duncan	OL	6-6	306	23	R	Maryland	New Carrollton, Md.	D6-'23		
81	Josh Whyle	TE	6-7	248	24	R	Cincinnati	Cincinnati, Ohio	D5-'23		
85	Chig Okonkwo	TE	6-3	238	24	2	Maryland	Powder Springs, Ga.	D4b-'22		
86	Kevin Rader	TE	6-4	250	28	3	Youngstown State	Pittsburgh, Pa.	FA-'22		
88	Trevon Wesco	TE	6-3	267	28	5	West Virginia	Martinsburg, W.Va.	UFA (CHI)-'23		
90	Naquan Jones	DT	6-3	313	25	3	Michigan State	Evanston, III.	FA-'21		
93	Teair Tart	DT	6-2	304	26	4	Florida International	Philadelphia, Pa.	FA-'20		
94	Jaleel Johnson	DT	6-3	316	29	7	lowa	Brooklyn, N.Y.	FA-'23		
95	Kyle Peko	DT	6-1	305	30	5	Oregon State	La Habra, Calif.	FA-'23		
96	Denico Autry Jeffery Simmons	DL DT	6-5 6-4	285 305	33 26	10 5	Mississippi State	Albemarle, N.C.	UFA (IND)-'21 D1-'19		
98 99	Rashad Weaver	OLB	6-4	259	26 25	3	Mississippi State Pittsburgh	Macon, Miss. Fort Lauderdale, Fla.	D1- 19 D4b-'21		
99	PRACTICE SQUAD (16):	OLB	0-4	209	25	3	Fillsburgii	Fort Lauderdale, Fla.	D40-21		
12	Mason Kinsey	WR	5-11	200	25	1	Berry College	Demorest, Ga.	FA-'21		
20	Jonathan Ward	RB	6-0	202	26	4	Central Michigan	Kankakee, III.	FA-21 FA-'22		
28	Shyheim Carter	DB	5-10	194	25	1	Alabama	Kentwood, La.	FA-'22		
29	Dane Cruikshank	DB	6-1	209	28	6	Arizona	Chino Hills, Calif.	FA-'23		
30	Tay Gowan	DB	6-2	185	25	2	Central Florida	Covington, Ga.	FA-'23		
41	Otis Reese IV	LB	6-3	214	25	R	Mississippi	Leesburg, Ga.	FA-'23		
45	Chance Campbell	LB	6-2	232	24	2	Mississippi	Ellicott City, Md.	D6b-'22		
48	Thomas Rush	OLB	6-3	251	23	R	Minnesota	Marysville, Ohio	FA-'23		
52	Joe Jones	LB	6-0	240	29	7	Northwestern	Plano, III.	FA-'21		
61	John Ojukwu	OL	6-5	309	24	R	Boise State	Boise, Idaho	FA-'23		
69	TK McLendon Jr.	DE	6-4	275	24	R	Eastern Kentucky	Soperton, Ga.	FA-'23		
76	Andrew Rupcich	OL	6-6	318	24	1	Culver-Stockton	Wonder Lake, III.	FA-'22		
80	Shi Smith	WR	5-10	190	25	3	South Carolina	Union, S.C.	FA-'23		
82	Tre'Shaun Harrison	WR	5-11	188	23	R	Oregon State	Seattle, Wash.	FA-'23		
89	Thomas Odukoya	TE	6-6	253	26	1	Eastern Michigan	Almere, Netherlands	FA-'22		
92	Marlon Davidson	DT	6-3	303	25	4	Auburn	Greenville, Ala.	FA-'23		
_	RESERVE/INJURED (6):	ME	F 44	400	00	_	Ci-	F+1/-II 0	EA 100		
5	Kearis Jackson * (9/22)	WR	5-11	196	23	R	Georgia	Fort Valley, Ga.	FA-'23		
25	Hassan Haskins (8/28)	RB	6-2	228	23	2	Michigan Sacrad Heart	St. Louis, Mo.	D4a-'22		
36	Julius Chestnut * (9/26)	RB	5-11	228	23	2	Sacred Heart	Bowie, Md.	FA-'22		
44 01	Mike Brown * (9/26)	S	6-1 6-3	215	24	1 P	Miami (Ohio)	Grand Rapids, Mich.	FA-'22		
91 97	Shakel Brown (8/14) Taylor Stallworth * (10/25)	DT DT	6-3 6-2	295 305	24 28	R5	Troy South Carolina	Miami, Fla. Mobile, Ala.	FA-'23 FA-'23		
91	RESERVE/PHYSICALLY U				20	Ü	Godin Caronila	Mobile, Ala.	1'M-23		
3	Caleb Farley	CB	6-2	197	25	3	Virginia Tech	Maiden, N.C.	D1-'21		
0	Jaiob i diloy	05	0 2	101	20	J		maidon, N.O.	51.21		
Active Roster Count: 53 As of Nov. 5, 2023 *- Eligible to Return From Reserve/Injured; () - date placed on IR											

HEAD COACH: MIKE VRABEL

ASSISTANT COACHES: SHANE BOWEN (defensive coordinator), TIM KELLY (offensive coordinator), CRAIG AUKERMAN (assistant head coach/special teams coordinator), BRIAN BELL (assistant director of sports performance), SCOTT BOOKER (safeties), KYLAN BUTLER (offensive assistant), RYAN CROW (outside linebackers), TONY DEWS (tight ends), JUSTIN HAMILTON (defensive quality control), CHRIS HARRIS (defensive pass game coordinator/cornerbacks), JASON HOUGHTALING (offensive line), MATT JONES (offensive line assistant), BOBBY KING (inside linebackers), ZAK KUHR (inside linebackers assistant), ANTHONY LEVINE (special teams assistant), LORI LOCUST (defensive quality control), CHARLES LONDON (pass game coordinator/quarterbacks), CLINTON McMILLAN (defensive line assistant), ROB MOORE (wide receivers), PAT O'HARA (passing game analyst), JUSTIN OUTTEN (run game coordinator/running backs), FRANK PIRAINO (director of sports performance), TOM QUINN (special teams assistant), HALEY ROBERTS (sports performance assistant), TYLER ROUSE (sports performance assistant), LUKE STOCKER (offensive assistant), JOHN STREICHER (director of football administration), MIKE SULLIVAN (assistant offensive line), TERRELL WILLIAMS (assistant head coach defense/defensive line)