PRESS RELEASE



TENNESSEE TITANS

SAINT THOMAS SPORTS PARK | 460 Great Circle Road | Nashville, TN 37228 | 615-565-4100 | TennesseeTitans.com | @Titans

ROBBIE BOHREN Senior Director of Communications | DWIGHT SPRADLIN Assistant Director of Media Relations

JARED PUFFER Media Relations Manager | KATE GUERRA Team Publicist | KIM SMITH Media Relations Coordinator

FOR IMMEDIATE RELEASE

SEPTEMBER 15, 2020



TITANS HOST JAGUARS IN HOME OPENER

Tennessee Titans (1-0) vs. Jacksonville Jaguars (1-0)

Sunday, Sept. 20, 2020 • Noon CDT • Nissan Stadium • Nashville, Tenn. • TV: CBS

NASHVILLE — The Tennessee Titans (1-0) play their home opener this week against the AFC South rival Jacksonville Jaguars (1-0). Kickoff at Nissan Stadium is scheduled for noon CDT on Sunday, Sept. 20.

For the first time, the Titans will host a game at Nissan Stadium with no fans present. In August, the Titans and the city of Nashville announced the decision that no fans would attend the contest due to COVID-19 restrictions. No decision has been announced for the remaining Titans home dates, including three games in October.

With a win this week, the Titans would even their all-time record to 11-11 in home openers at Nissan Stadium, which opened in 1999.

THE BROADCAST

This week's game will be regionally televised on CBS, including Nashville affiliate WTVF NewsChannel 5. The broadcast team includes play-by-play announcer **Andrew Catalon**, analyst **James Lofton** and reporter **AJ Ross**.

Fans can livestream the game on their mobile devices from the Titans Mobile App (iOS and Android) and on TennesseeTitans.com mobile web. Restrictions apply. For more information visit TennesseeTitans.com or NFL.com/ways-to-watch.

The Titans Radio Network, including Nashville flagship 104.5 The Zone, will carry the game across the Mid-South with the "Voice of the Titans" **Mike Keith**, analyst **Dave McGinnis**, sideline reporter **Amie Wells**, and gameday hosts **Rhett Bryan** and **Jonathan Hutton**.

TITANS EARN NARROW WIN IN OPENER

The Titans will have a short week to prepare for the Jaguars after traveling to Denver in Week 1 for Monday Night Football. They escaped Mile High with a hard-earned 16-14 victory after **Stephen Gostkowski** made a go-ahead 25-yard field goal with 17 seconds remaining in the fourth quarter.

Starting quarterback **Ryan Tannehill** led his 17th career game-winning drive, capping a game in which he completed 29 of 43 passes for 249 yards and two touchdowns.

Running back **Derrick Henry** totaled 116 rushing yards on 31 attempts to notch his 14th career 100-yard rushing game (regular season and playoffs) and his eighth such performance in his last 10 regular season and postseason contacts.

Meanwhile, the Titans defense limited the Broncos to 122 total yards in the second half. Safety **Kevin Byard** and defensive tackle **Jeffery Simmons** combined for the game's only takeaway, with a forced fumble and recovery, respectively.

THE JAGUARS

The Jaguars are in their fourth full season under head coach **Doug Marrone**, who led the team to a division title in 2017. They are looking to rebound after a 6-10 finish in 2019.

In Week 1, the Jaguars hosted the division rival Indianapolis Colts and won 27-20. They were outgained in total yards 445 to 241 but recorded two interceptions and scored the game's final 10 points.

Jaguars second-year quarterback **Gardner Minshew** completed 19 of 20 pass attempts (95.0 percent) for 173 yards with three touchdowns and zero interceptions for a 142.3 passer rating. He became the fourth quarterback in NFL history with a completion percentage of 95 of higher (minimum 20 attempts) in a single game.

2020 TITANS SCHEDULE

			Result,	Score,
Day	Date	Opponent	Kickoff	TV
Mon.	Sept. 14	at Denver	W	16-14
Sun.	Sept. 20	JACKSONVILLE	Noon	CBS
Sun.	Sept. 27	at Minnesota	Noon	CBS
Sun.	Oct. 4	PITTSBURGH	Noon	CBS
Sun.	Oct. 11	BUFFALO	Noon*	CBS
Sun.	Oct. 18	HOUSTON	Noon*	CBS
Sun.	Oct. 25	Bye		
Sun.	Nov. 1	at Cincinnati	Noon*	CBS
Sun.	Nov. 8	CHICAGO	Noon*	FOX
Thur.	Nov. 12	INDIANAPOLIS	7:20 p.m.	FOX/NFLN/
				Amazon
Sun.	Nov. 22	at Baltimore	Noon*	CBS
Sun.	Nov. 29	at Indianapolis	Noon*	CBS
Sun.	Dec. 6	CLEVELAND	Noon*	CBS
Sun.	Dec. 13	at Jacksonville	Noon*	CBS
Sat./Sun.	Dec. 19/20	DETROIT	TBD	TBD
Sun.	Dec. 27	at Green Bay	7:20 p.m.*	NBC
Sun.	Jan. 3	at Houston	Noon*	CBS

All kickoff times Central

* Time, TV subject to change

AFC SOUTH STANDINGS

TEAM	W	L	<u>T</u>	PCT	DIV	CONF
Tennessee Titans	1	0	0	1.000	0-0	1-0
Jacksonville Jaguars	1	0	0	1.000	1-0	1-0
Indianapolis Colts	0	1	0	.000	0-1	0-1
Houston Texans	0	1	0	.000	0-0	0-1

LAST WEEK: Hou 20 at KC 34, Ind 20 at Jax 27, Ten 16 at Den 14

THIS WEEK (central time): Bal at Hou (Sun 12:00), Min at Ind (Sun 12:00), Jax at Ten (Sun 12:00)

NEXT WEEK (central time): Mia at Jax (Thu 7:20), Ten at Min (Sun 12:00), Hou at Pit (Sun 12:00), NYJ at Ind (Sun 3:05)



Date of Game Sunday, Sept. 20, 2020

Kickoff Time Noon CDT Venue Nissan Stadium Location Nashville, Tenn.

Surface Natural Grass Normal Capacity 69,143

Fans allowed? No fans present through September

Home Team Tennessee Titans (1-0)

Website.....www.TennesseeTitans.com

Media Guide www.TennesseeTitans.com/Media

Tennessee Oilers)

Ownership Amy Adams Strunk (Controlling Owner

and Co-Chairman. Board of Directors): Susie Adams Smith (Co-Chairman, Board of Directors); Kenneth S. Adams, IV (Board of Directors); Barclay Adams;

Susan Lewis

President/CEO Burke Nihill EVP/General Manager..... Jon Robinson

Head Coach Mike Vrabel (2018–present)

Offensive Coordinator. Arthur Smith

2020 NFL Offensive Rank 12T (Total), 14 (Rush), 12 (Pass) 2020 NFL Defensive Rank. 11 (Total), 13T (Rush), 14 (Pass)

Visiting Team Jacksonville Jaguars (1-0)

Website..... www.jaguars.com

Franchise since 1995 Owner Shad Khan President Mark Lamping General Manager David Caldwell Head Coach Doug Marrone Special Teams Coordinator . . . Joe DeCamillis Offensive Coordinator. Jay Gruden Defensive Coordinator Todd Wash

2020 NFL Offensive Rank 31 (Total), 22 (Rush), 31 (Pass) 2020 NFL Defensive Rank. 30 (Total), 10 (Rush), 30 (Pass)

Referee.....Clay Martin

Television.....CBS

Nashville Affiliate...... WTVF NewsChannel 5

Mobile* Titans Mobile Site, Titans App, CBS All Access, NFL App, Yahoo! Sports App

*Geographic and device restrictions apply. Data charges may apply.

Play-by-Play Andrew Catalon Analysts James Lofton Reporter AJ Ross

Radio Titans Radio Network

Flagship WGFX 104.5 FM-The Zone Satellite Radio Sirius 103, XM 233, SXM 233 (Streaming 830)

Play-by-Play Mike Keith Analyst Dave McGinnis

Gameday Hosts Rhett Bryan, Jonathan Hutton

Sideline Reporter..... Amie Wells



Week 2: Titans vs. Jaguars



SERIES AT A GLANCE

- Overall series (regular & postseason): Titans lead 30-21
- Regular season series: Titans lead 29-21
- Postseason series: Titans lead 1-0
- > Total points: Titans 1,077, Jaguars 957
- Current streak: One win by Titans
- > Titans at home vs. Jaguars: 16-9
- Titans on the road vs. Jaguars: 14-12 (including 1-0 in playoffs)
- Longest winning streak by Titans: 5 (twice, last 2001-03)
- Longest losing streak by Titans: 4 (1996-98)
- Titans vs. Jaguars at Nissan Stadium: 16-5
- Last time at Nissan Stadium: Jaguars 20 at TITANS 42 (11-24-19)
- Titans vs. Jaguars at TIAA Bank Field: 14-12
- Last Time at TIAA Bank Field: Titans 7 at JAGUARS 20 (9-19-19)
- First time: OILERS 10 at Jaguars 3 (9-3-95)
- Mike Vrabel's record vs. Jaguars: 3-1
- Doug Marrone's record vs. Titans: 2-5
- Mike Vrabel's record vs. Doug Marrone: 3-1

A TITANS VICTORY WOULD ...

- Improve the Titans' record in home openers at Nissan Stadium to 11-11 since the venue opened in 1999.
- Give the Titans a 2-0 start for the first time since 2008 and for the third time in the team's "Titans era" (1999).
- Improve the Titans' all-time record against the Jaguars to 31-21, including playoffs.
- Improve the Titans' all-time record at Nissan Stadium, including playoffs, to 98-75.
- Give the Titans 21 wins in their 29 most recent home games.
- Improve Mike Vrabel's career record to 22-15 as a head coach, including playoffs.
- Improve QB Ryan Tannehill's combined starting record in the regular season and playoffs to 53-50, including an 11-4 record with the Titans.



WHAT TO LOOK FOR THIS WEEK

- WR Corey Davis (149 career receptions for 1,968 yards) needs one reception to reach 150 career catches and 32 receiving yards to reach 2,000 for his career.
- WR Corey Davis can record back-to-back 100-yard receiving games for the first time in his four-year career.
- RB Derrick Henry can notch his 15th career 100-yard rushing game, including regular season and playoffs. It would be his third consecutive regular season game with at least 100 rushing yards.
- RB Derrick Henry (3,949 career rushing yards) needs 51 rushing yards to become the fifth player in franchise history to reach the 4,000-yard career rushing mark.
- > RB **Derrick Henry** needs 131 rushing yards to pass **Lorenzo White** (4,079) for fourth place on the franchise's all-time rushing list.
- RB Derrick Henry can become the second player in franchise history to record 11 consecutive regular season games with at least 80 scrimmage yards, joining Chris Johnson (12 from 2009 to 2010) as the only Titans/ Oilers to do so. The only active NFL streak better than Henry's is owned by Carolina Panthers running back Christian McCaffrey, who has an 11-game stretch of 80-yard scrimmage games after Week 1.
- QB Ryan Tannehill can record his 100th career start in the regular season.
- QB Ryan Tannehill can extend his career-best streak to nine consecutive regular season games with at least two touchdown passes, which would set a franchise record. Marcus Mariota set the team record with eight consecutive games with two touchdown passes in 2016.
- QB Ryan Tannehill can extend his streak to 12 consecutive regular season games with at least one touchdown pass. He currently has the longest streak by a Titans quarterback since Steve McNair set the franchise record from 2001 to 2002 with a streak of 23 consecutive games with a touchdown pass.
- QB Ryan Tannehill needs three touchdown passes to reach 150 for his career.

SERIES HISTORY

The Jaguars are the Titans' longest-standing division rival. The clubs have met at least twice each year since Jacksonville began play as an expansion franchise in 1995. For the first seven seasons of the rivalry they played in the AFC Central, and since 2002 they have been members of the AFC South.

The teams have met a total of 51 times, with the Titans holding a 30-21 advantage. For eight consecutive seasons (2009–2016), the Titans and Jaguars split the annual series before Tennessee took both matchups in 2017 and 2018. In 2019, the they exchanged wins once again.

In their first battle of 2019, the Titans and Jaguars were featured on Thursday Night Football for the fifth time in six seasons (2014-19). The Jaguars hosted the game and won by a final score of 20-7, taking a 3-2 lead in the Thursday night series. Jaguars rookie quarterback **Gardner Minshew** earned his first career victory as a starter.

In the rematch at Nissan Stadium on Nov. 24, the Titans used a 28-point third quarter en route to a 42-20 victory. Running back **Derrick Henry** rushed for 159 yards and two touchdowns, and **Ryan Tannehill** registered his first career game with multiple touchdown passes and multiple touchdown runs, with two each.

On Thursday night, Dec. 6, 2018, Henry rushed for a franchise-record 238 yards and four touchdowns on 17 carries, lifting the Titans to a 30-9 win over the Jaguars. On one of his scores, Henry matched **Tony Dorsett** to become only the second running back in NFL history to record a 99-yard rushing attempt.

The Titans have posted two separate five-game winning streaks against the Jaguars, dating from 1998-00 and 2001-03. Jacksonville's longest winning streak in the series was a four-game run from 1996-98.

The stakes of the rivalry were never higher than in 1999, when the Titans and Jaguars met three times, including the AFC Championship Game in Jacksonville. **Steve McNair** rushed for two touchdowns and **Derrick Mason** returned a kickoff 80 yards for a touchdown as the Titans earned their first Super Bowl berth with a 33-14 win. Tennessee went on to Super Bowl XXXIV and eventually fell at the hands of the St. Louis Rams, 23-16.

The Jaguars played their first game in franchise history against the then-Houston Oilers on Sept. 3, 1995. In Jacksonville, the Oilers won the game by a 10-3 final score.

MOST RECENT MATCHUPS

2018 Week 3 • Sept. 23, 2018 • TITANS 9 at Jaguars 6

Marcus Mariota does not start due to an elbow injury but comes off the bench in the first quarter after Blaine Gabbert exits with a concussion ... Ryan Succop boots three field goals, including the game-winning 28-yarder with 4:06 remaining ... The Titans rush for 150 yards, including 57 by Derrick Henry and 51 by Mariota ... The Jaguars score the fewest points by a Titans opponent since the Dolphins (three points) on Nov. 11, 2012.

2018 Week 14 • Dec. 6, 2018 • Jaguars 9 at TITANS 30

On Thursday Night Football, Derrick Henry rushes for a franchise-record 238 yards and ties Tony Dorsett's NFL record with a 99-yard touchdown run ... Henry's four rushing touchdowns tie a franchise record, and he becomes the second NFL player with a 90-yard (99) and 50-yard (54) rushing touchdown in a game, joining Chris Johnson ... The Titans defense sacks Jaguars quarterback Cody Kessler four times and provides a goal-line stop on fourth down that precedes Henry's 99-yarder.

2019 Week 3 • Sept. 19, 2019 • Titans 7 at JAGUARS 20

The Jaguars score 14 points in the first quarter, including a touchdown on a possession resulting from a muffed Titans punt return ... Jaguars rookie Gardner Minshew II tosses two touchdown passes ... Titans quarterback Marcus Mariota is sacked nine times, with Calais Campbell accounting for three sacks and Josh Allen and Dawuane Smoot accounting for two sacks each ... Derrick Henry rushes for the Titans' lone touchdown in the fourth quarter ... Leonard Fournette is held to negative rushing yards before a 69-yard run late in the fourth quarter.

2019 Week 12 • Nov. 24, 2019 • Jaguars 20 at TITANS 42

After leading 7-3 at halftime, the Titans score 28 points in the third quarter to tie a franchise record for third-quarter scoring ... Derrick Henry rushes for 159 and two touchdowns, including a 74-yard touchdown and then a seven-yard touchdown on the offense's next play ... The Titans offense scores on three consecutive scrimmage plays ... Ryan Tannehill passes for two touchdowns and rushes for two touchdowns for the first time in his career ... A.J. Brown leads team with 135 receiving yards on four catches, including a 65-yard score.

ALL-TIME SERIES RESULTS

TITANS vs. JAGUARS Titans lead 30-21

Titalis lead 30-21							
Date	Site	W/L	Score	Date	Site	W/L	Score
9-3-95	Jax	W	10-3	9-7-08	Tenn	W	17-10
10-1-95	Hou	L	17-16	11-16-08	Jax	W	24-14
9-8-96	Jax	W	34-27	10-4-09	Jax	L	17-37
12-8-96	Hou	L	17-23	11-1-09	Tenn	W	30-13
11-2-97	Tenn	L	24-30	10-18-10	Jax	W	30-3
11-16-97	Jax	L	9-17	12-5-10	Tenn	L	6-17
9-27-98	Tenn	L	22-27	9-11-11	Jax	L	14-16
12-13-98	Jax	W	16-13	12-24-11	Tenn	W	23-17
9-26-99	Jax	W	20-19	11-25-12	Jax	L	19-24
12-26-99	Tenn	W	41-14	12-30-12	Tenn	W	38-20
1-23-00	Jax	W	33-14*	11-10-13	Tenn	L	27-29
10-16-00	Tenn	W	27-13	12-22-13	Jax	W	20-16
11-26-00	Jax	L	13-16	10-12-14	Tenn	W	16-14
9-23-01	Jax	L	6-13	12-18-14	Jax	L	13-21
11-4-01	Tenn	W	28-24	11-19-15	Jax	L	13-19
10-13-02	Tenn	W	23-14	12-6-15	Tenn	W	42-39
12-22-02	Jax	W	28-10	10-27-16	Tenn	W	36-22
10-26-03	Jax	W	30-17	12-24-16	Jax	L	17-38
11-16-03	Tenn	W	10-3	9-17-17	Jax	W	37-16
9-26-04	Tenn	L	15-12	12-31-17	Tenn	W	15-10
11-21-04	Jax	W	18-15	9-23-18	Jax	W	9-6
11-20-05	Tenn	L	28-31	12-6-18	Tenn	W	30-9
1-1-06	Jax	L	13-40	9-19-19	Jax	L	7-20
11-5-06	Jax	L	7-37	11-24-19	Tenn	W	42-20
12-17-06	Tenn	W	24-17				
9-9-07	Jax	W	13-10	* AFC Ch	ampion	ship	
11-11-07	Tenn	L	13-28				



TITANS-JAGUARS: THE LAST MEETING

Week 12: Titans 42, Jaguars 20 Sunday, Nov. 24, 2019 • 3:05 p.m. CT • Nissan Stadium



In Week 12 of the 2019 season, the Titans hosted the AFC South opponent Jacksonville Jaguars and won by a score of 42-20. Tennessee accumulated 471 total net yards on offense, including 248 net yards in the third quarter alone.

Both teams held each other scoreless through the first quarter. Tennessee got on the board first in the second stanza, as QB Ryan Tannehill led the offense on a seven-play, 73-yard scoring drive. With help from a 24-yard reception by WR Corey Davis, Tannehill ran into the end zone for a 21-yard touchdown and a 7-0 lead. Jacksonville responded on their following possession, as Jaguars QB Nick Foles led his team on a scoring drive that culminated in a 49-yard field goal, 7-3.

The Titans tied a franchise record by racking up 28 total points in the third quarter and scoring on three consecutive scrimmage plays. First, Tannehill tossed a one-yard touchdown pass to T/G Dennis Kelly for a 14-3 lead. After forcing Jacksonville to punt on the ensuing drive, RB Derrick Henry took a handoff and raced 74 yards into the end zone for a one-play scoring drive and a 21-3 lead. As Tennessee kicked the ball off after the touchdown, LB Daren Bates forced Jaguars KR Michael Walker to fumble the ball on the return. Bates recovered the ball to give the Titans possession at the Jacksonville seven-yard line. Henry again took the ball and on the first play immediately ran into the end zone for a 28-3 lead. Henry became the first player since 2006 to record two touchdowns in a 20-second span. The Titans then added their fourth touchdown of the quarter, as WR A.J. Brown took a Tannehill pass 65 yards to extend the lead to 35-3.

Later in the third quarter, Jacksonville strung together a 12-play scoring drive. With first down receptions by Jaguars WRs Dede Westbrook and Keelan Cole, as well as one rushing and one receiving first down by Jaguars RB Leonard Fournette, Fournette ultimately ran in a one-yard score. Jacksonville's two-point conversion attempt was successful as Foles connected with Jaguars WR DJ Chark to cut the lead, 35-11.

In the fourth quarter, Fournette ran in his second one-yard touchdown of the day. However, Jacksonville's two-point conversion attempt was unsuccessful, 35-17. On the following Tennessee possession, the Titans put together a quick, four-play scoring drive

that saw Tannehill rush for a three-yard score to extend the lead, 42-17.

Jacksonville added a 50-yard field goal in the fourth quarter to make it a 42-20 game, but ultimately the Titans preserved the lead and won a divisional game at home.

	1	2	3	4	Final
Jacksonville	0	3	8	9	20
Tennessee	0	7	28	7	42

TEAM	SCORING PLAY	TIME
Titans	R.Tannehill 21 yd. run (R.Succop kick)	2-6:29
Jaguars	J.Lambo 49 yd. Field Goal	2-1:50
Titans	D.Kelly 1 yd. pass from R.Tannehill (R.Succop kick)	3-13:13
Titans	D.Henry 74 yd. run (R.Succop kick)	3-10:40
Titans	D.Henry 7 yd. run (R.Succop kick)	3-10:24
Titans	A.Brown 65 yd. pass from R.Tannehill (R.Succop kick)	3-6:57
Jaguars	L.Fournette 1 yd. run (N.Foles-D.Chark Jr. pass)	3-2:23
Jaguars	L.Fournette 1 yd. run (pass failed)	4-11:50
Titans	R.Tannehill 3 yd. run (R.Succop kick)	4-9:47
Jaguars	J.Lambo 50 yd. Field Goal (13-56, 4:59)	4-4:48

Missed FGs: None Attendance: 60.926 Time of Game: 3:01

Weather: Sunny, 52° F, wind WSW 9 mph

Referee: Shawn Smith

CLICK TO WATCH HIGHLIGHTS



TEAM STATISTICS

	Jaguars	Titans
TOTAL FIRST DOWNS	23	21
THIRD DOWN EFFICIENCY	7-18-39%	4-8-50%
FOURTH DOWN EFFICIENCY	1-2-50%	0-0-0%
TOTAL NET YARDS	369	471
Plays - Avg.	78-4.7	52-9.1
NET YARDS RUSHING	117	219
Rushes - Avg.	27-4.3	33-6.6
NET YARDS PASSING	252	252
Sacks - Yards Lost	3-20	1-7
PASS ATT-COMP-INT	48-32-0	18-14-0
PUNTS - Avg.	6-48.0	3-44.0
Net Punting Average	44.3	45.7
PUNT RETURNS - Yards	25	2-22
KICKOFF RETURNS - Yards	7-157	2-34
INTERCEPTIONS - Yards	0-0	0-0
PENALTIES Number and Yards	11-104	6-54
FUMBLES - Lost	1-1	2-2
TOUCHDOWNS	2	6
EXTRA POINTS Made-Attempts	1-2	6-6
RED ZONE EFFICIENCY	2-2-100%	3-4-75%
GOAL TO GO EFFICIENCY	2-2-100%	2-3-67%
SAFETIES	0	0
GIVEAWAYS	2	1
TAKEAWAYS	1	2
TIME OF POSSESSION	36:56	23:04

3		TITA	NS	STARTERS			
DEFENSE		OFF	ENS	Ε	DEFE	NSE	
DE 91	Y.Ngakoue	WR	84	C.Davis	DE	98	J.Simmons
NT 95	A.Jones	TE	81	J.Smith	NT	90	D.Jones
DT 90	T.Bryan	LT	77	T.Lewan	DT	99	J.Casey
DE 93	C.Campbell	LG	76	R.Saffold	OLB	44	K.Correa
WLB 56	Q.Williams	С	60	B.Jones	ILB	54	R.Evans
MLB 44	M.Jack	RG	64	N.Davis	ILB	55	J.Brown
SLB 48	L.Jacobs	RT	78	J.Conklin	OLB	58	H.Landry
LCB 37	T.Herndon	WR	19	T.Sharpe	CB	26	L.Ryan
FS 26	J.Wilson	QB	17	R.Tannehill	SS	24	K.Vaccaro
SS 36	R.Harrison	FB	41	K.Blasingam	eFS	31	K.Byard
RCB 21	A.Bouye	RB	22	D.Henry	CB	25	A.Jackson
	DEFENSE DE 91 NT 95 DT 90 DE 93 WLB 56 MLB 44 SLB 48 LCB 37 FS 26 SS 36	DEFENSE DE 91 Y.Ngakoue NT 95 A.Jones DT 90 T.Bryan DE 93 C.Campbell WLB 56 Q.Williams MLB 44 M.Jack SLB 48 L.Jacobs LCB 37 T.Herndon FS 26 J.Wilson SS 36 R.Harrison	DEFENSE OFF DE 91 Y.Ngakoue WR NT 95 A.Jones TE DT 90 T.Bryan LT DE 93 C.Campbell LG WLB 56 Q.Williams C MLB 44 M.Jack RG SLB 48 L.Jacobs RT LCB 37 T.Herndon WR FS 26 J.Wilson QB SS 36 R.Harrison FB	DEFENSE OFFENS DE 91 Y.Ngakoue WR 84 NT 95 A.Jones TE 81 DT 90 T.Bryan LT 77 DE 93 C.Campbell LG 76 WLB 56 Q.Williams C 60 MLB 44 M.Jack RG 64 SLB 48 L.Jacobs RT 78 LCB 37 T.Herndon WR 19 FS 26 J.Wilson QB 17 SS 36 R.Harrison FB 41	DEFENSE DE 91 Y.Ngakoue WR 84 C.Davis NT 95 A.Jones TE 81 J.Smith DT 90 T.Bryan LT 77 T.Lewan DE 93 C.Campbell LG 76 R.Saffold WLB 56 Q.Williams C 60 B.Jones MLB 44 M.Jack RG 64 N.Davis SLB 48 L.Jacobs RT 78 J.Conklin LCB 37 T.Herndon WR 19 T.Sharpe FS 26 J.Wilson QB 17 R.Tannehill SS 36 R.Harrison FB 41 K.Blasingam	DEFENSE DEFENSE DEFENSE DEFENSE DEFENSE DEFENSE DE DES DES DENSE DE DES DES DENSE DE DES DENSE	DEFENSE DEFENSE DEFENSE DE 91 Y.Ngakoue WR 84 C.Davis DE 98 NT 95 A.Jones TE 81 J.Smith NT 90 DT 90 T.Bryan LT 77 T.Lewan DT 99 DE 93 C.Campbell LG 76 R.Saffold OLB 44 WLB 56 Q.Williams C 60 B.Jones ILB 54 MLB 44 M.Jack RG 64 N.Davis ILB 55 SLB 48 L.Jacobs RT 78 J.Conklin OLB 58 LCB 37 T.Herndon WR 19 T.Sharpe CB 26 FS 26 J.Wilson QB 17 R.Tannehill SS 24 SS 36 R.Harrison FB 41 K.Blassingame FS 31

JAGUARS INDIVIDUAL STATISTICS

Duching

Rusning	Att	Yas	Avg	Lg	<u> 10</u>
L.Fournette	24	97	4.0	16	2
N.Foles	3	20	6.7	13	0
Total	27	117	4.3	16	2
Passing	Att Cr	np Yds	TD	Lg IN	Rt
N.Foles	48	32 272	2 0	27 0	81.3
Total	48	32 272	2 0	27 0	81.3
Receiving	No	Yds	Avg	Lg	TD
L.Fournette	9	62	6.9	27	0
D.Westbrook	8	69	8.6	22	0
D.Chark Jr.	5	38	7.6	12	0
C.Conley	4	49	12.3	16	0
N.O'Leary	4	36	9.0	15	0
K.Cole	2	18	9.0	14	0
Total	32	272	8.5	27	0
Interceptions	No	Yds	Avg	Lg	TD
None					
		_			

Leading Tacklers (Press Box Totals)

M. Jack 7-6-1; Q. Williams 6-4-2; A. Wingard 5-3-2

Sacks: Y. Ngakoue 1 FF: Y. Ngakoue 1; C. Campbell 1 FR: Y. Ngakoue 1; A. Jones 1

TITANS INDIVIDUAL STATISTICS

Rushing		Att	Yds	Avg		Lg	TD
D.Henry		19	159	8.4		74	2
R.Tannehill		7	40	5.7		21	2
D.Lewis		5	21	4.2		8	0
J.Smith		1	4	4.0		4	0
K.Raymond		1	-5	-5.0		-5	0
Total		33	219	6.6		74	4
Passing	Att	Cmp	Yds	TD	Lg	IN	Rt
R.Tannehill	18	14	259	2	65	01	55.8
Total	18	14	259	2	65	01	55.8
Doggiving		No	Vdo	Ava		١٨	TD

Receiving	No	Yds	Avg	Lg	TD
A.Brown	4	135	33.8	65	1
A.Humphries	3	20	6.7	8	0
C.Davis	2	29	14.5	24	0
D.Lewis	1	24	24.0	24	0
M.Pruitt	1	20	20.0	20	0
D.Henry	1	16	16.0	16	0
K.Raymond	1	14	14.0	14	0
D.Kelly	1	1	1.0	1	1
Total	14	259	18.5	65	2

Total		_00		-	_
Interceptions	No	Yds	Avg	Lg	TD

Leading Tacklers (Coaching Totals)

J. Brown 16-11-5; K. Byard 11-4-7; A. Jackson 10-

Sacks: K. Vaccaro 1; H. Landry 1; R. Evans 1 FF: None FR: None

2020 TALE OF THE TAPE

EUEU IAL	'L UI		ALL
OFFENSE	Jax	Tenn.	NFL/Avg
GAMES (Won-Lost)	1-0	1-0	
FIRST DOWNS	17	26	22.7
Rushing Passing	4 11	6 17	7.1 13.2
Penalty	2	3	2.4
YDS GAINED (tot)	241	377	355.6
Avg per Game	241.0	377.0	355.6
RUSHING (net)	91	130	116.8
Avg per Game Rushes	91.0 23	130.0 34	116.8 28.3
Yards per Rush	4.0	3.8	4.1
PASSING (net)	150	247	238.7
Avg per Game	150.0	247.0	238.7
Passes Att.	20	43	35.1
Completed Pct Completed	19 95.0	29 67.4	23.3 66.5
Yards Gained	173	249	252.4
Sacked	4	1	2.1
Yards Lost	23	2	13.7
Had intercepted	0	0	0.6
Yards Opp Ret Opp TDs on Int	0	0	6.3 0.0
PUNTS	3	4	3.7
Avg Yards	45.3	51.0	46.0
PUNT RETURNS	0	3	1.7
Avg Return	0.0	6.3	9.0
Returned for TD	0 2	0 1	0.0
KICKOFF RETURNS Avg Return	25.0	19.0	1.2 27.2
Returned for TD	0	0	0.0
PENALTIES	6	5	5.7
Yards Penalized	61	37	55.3
FUMBLES BY	0	0	1.0
Fumbles Lost Opp Fumbles	0	4	0.4 1.0
Opp Fum Lost	Ö	1	0.4
POSS. TIME (avg)	26:37	32:40	30:00
TOUCHDOWNS	3	2	2.8
Rushing	0 3	0 2	1.1
Passing Returns	0	0	1.6 0.0
EXTRA-PT KICKS	3/3	1/2	94%
2-PT CONVERSIONS	0/0	0/0	56%
FIELD GOALS/FGA	2/2	1/4	2/2
POINTS SCORED	27	16	23.7
DEFENSE	Jax	Tenn.	NFL/Avg
POINTS ALLOWED	20	14	23.7
OPP FIRST DOWNS	27	19	22.7
Rushing	5	6	7.1
Passing Penalty	17 5	12 1	13.2 2.4
OPP YARDS GAINED	445	323	355.6
Avg per Game	445.0	323.0	355.6
OPP RUSHING(net)	88	107	116.8
Avg per Game	88.0	107.0	116.8
Rushes Yards per Rush	22 4.0	26 4.1	28.3 4.1
OPP PASSING(net)	357	216	238.7
Avg per Game	357.0	216.0	238.7
Passes Att.	46	33	35.1
Completed	36	22	23.3
Pct Completed Sacked	78.3 1	66.7 0	66.5 2.1
Yards Lost	6	Ŏ	13.7
INTERCEPTED BY	2	0	0.6
Yards Returned	34	0	6.3
Returned for TD	0	0	0.0
OPP PUNT RETURNS Avg return	0 0.0	2 8.0	1.7 9.0
OPP KICKOFF RET	3	0.0	1.2
Avg return	30.0	0.0	27.2
OPP TOUCHDOWNS	2	2	2.8
Rushing	1	1	1.1
Passing Returns	0	0	1.6 0.0
			-

2020 SCHEDULE & RESULTS

Date	Opponent	W/L	Score
09/14	at Denver	W	16-14
09/20	Jacksonville		
09/27	at Minnesota		
10/04	Pittsburgh		
10/11	Buffalo		
10/18	Houston		
11/01	at Cincinnati		
11/08	Chicago		
11/12	Indianapolis		
11/22	at Baltimore		
11/29	at Indianapolis		
12/06	Cleveland		
12/13	at Jacksonville		
12/19-20	Detroit		
12/27	at Green Bay		
01/03	at Houston		
	09/14 09/20 09/27 10/04 10/11 10/18 11/01 11/08 11/12 11/22 11/29 12/06 12/13 12/19-20 12/27	09/14 at Denver 09/20 Jacksonville 09/27 at Minnesota 10/04 Pittsburgh 10/11 Buffalo 10/18 Houston 11/01 at Cincinnati 11/08 Chicago 11/12 Indianapolis 11/22 at Baltimore 11/29 at Indianapolis 12/06 Cleveland 12/13 at Jacksonville 12/19-20 Detroit 12/27 at Green Bay	09/14 at Denver W 09/20 Jacksonville 09/27 at Minnesota 10/04 Pittsburgh 10/11 Buffalo 10/18 Houston 11/01 at Cincinnati 11/08 Chicago 11/12 Indianapolis 11/22 at Baltimore 11/29 at Indianapolis 12/06 Cleveland 12/13 at Jacksonville 12/19-20 Detroit 12/27 at Green Bay

JACKSONVILLE

	REGULAR SEASON											
Date	Opponent	W/L	Score									
09/13	Indianapolis	W	27-20									
09/20	at Tennessee											
09/24	Miami											
10/04	at Cincinnati											
10/11	at Houston											
10/18	Detroit											
11/01	at LA Chargers											
11/08	Houston											
11/15	at Green Bay											
11/22	Pittsburgh											
11/29	Cleveland											
12/06	at Minnesota											
12/13	Tennessee											
12/20	at Baltimore											
12/27	Chicago											
01/03	at Indianapolis											

اعسر	020 REGL	ILA	R SE	ASO	N IN	IDIV	DU.	AL	LE/	ADERS /
Passing		Att	Cmp	Yds	Pct	Y/Att	TD	Int	Lg	Sack/Lost Rtg
Titans	R. Tannehill	43	29	249	67.4	5.8	2	0	23	1/2 97.9
Jaguars	G. Minshew	20	19	173	95.0	8.6	3	0	28	4/23 142.3
Rushing		No.	Yds		Long	TD				
Titans	D. Henry	31	116	3.7	13	0				
Jaguars	J. Robinson	16	62	3.9	12	0				
Receiving		No.	Yds	Avg	Long	TD				
Titans	C. Davis	7	101	14.4	23	0				
	A. Humphries	6	47	7.8	10	0				
	A. Brown	5	39	7.8	12	0				
	J. Smith	4	36	9.0	22	1				
Jaguars	K. Cole	5	47	9.4	22t	1				
	L. Shenault	3	37	12.3	18	1				
	D. Chark	3	25	8.3	12	1				
	C. Thompson	2	6	3.0	4	0				
Interception	ons	No.	Yds	Avg	Long	TD				
Titans	(none)									
Jaguars	C. Henderson	1	22	22.0	22	0				
	A. Wingard	1	12	12.0	12	0				
Punting		No.	Yds	Avg	Net	ТВ	In	Lg	В	
Titans	B. Kern	4	204	51.0	47.0	0	2	66	0	
Jaguars	L. Cooke	3	136	45.3	45.3	0	1	53	0	
Punt Retu	rns	No.	FC	Yds	Avg	Lg	TD			
Titans Jaguars	K. Raymond (none)	3	1	19	6.3	11	0			
Kickoff Re	eturns	No.	Yds	Avg	Lg	TD				
Titans	K. Raymond	1	19	19.0	19	0				
Jaguars	C. Claybrooks	2	50	25.0	39	0				
Scoring/K	ickers	PAT	FG	Pts						
Titans	S. Gostkowski	1/2	1/4	4						
Jaguars	J. Lambo	3/3	2/2	9						
Sacks		Tot								
Titans	(none)									
Jaguars	M. Jack	1.0								
Tackles		Tot	Solo	Asst						
Titans	K. Byard	9	8	1						
Jaguars	J. Jones	12	6	6						

2020 INDIVIDUAL NFL RANKINGS

(qualifiers only, where applicable)

Category	Team	Player	Stat	NFL Rank
Passer Rating	Titans	Ryan Tannehill	97.9	15
	Jaguars	Gardner Minshew	142.3	3
Passing Yards	Titans	Ryan Tannehill	249	16
	Jaguars	Gardner Minshew	173	30
Passing TDs	Titans	Ryan Tannehill	2	t-8
	Jaguars	Gardner Minshew	3	t-3
Rushing Yards	Titans	Derrick Henry	116	2
	Jaguars	James Robinson	62	19
Rushing Average	Titans	Derrick Henry	3.7	t-31
	Jaguars	James Robinson	3.9	t-27
Rushing TDs	Titans	(none)		
	Jaguars	(none)		
Receptions	Titans	Corey Davis	7	t-12
	Jaguars	Keelan Cole Sr.	5	t-30
Receiving Yards	Titans	Corey Davis	101	t-11
	Jaguars	Keelan Cole Sr.	47	t-58
Receiving TDs	Titans	(two tied)	1	t-7
	Jaguars	(three tied)	1	t-7
Sacks	Titans	(none)		
	Jaguars	Myles Jack	1	t-8
Interceptions	Titans	(none)		
	Jaguars	(two tied)	1	t-1

NOTABLE PERFORMANCES VS. THE JAGUARS

WR A.J. BROWN

On 11/24/19 against Jacksonville, Brown led the team with four catches for a thencareer-high 135 yards and one touchdown. His touchdown reception went for 65 yards.

LB JAYON BROWN

> On 11/24/19 against Jacksonville, Brown posted a career-high 16 tackles.

S KEVIN BYARD

- > In eight career games, Byard has posted 45 tackles, one sack and two interceptions.
- On 12/31/17 against Jacksonville, Byard was named AFC Defensive Player of the Week after recording eight tackles and two interceptions.

OLB JADEVEON CLOWNEY

- In six career games against Jacksonville, Clowney has totaled 22 tackles, three sacks and one fumble recovery.
- On 10/21/18 against Jacksonville, he posted seven tackles, two sacks and one fumble recovery while with the Houston Texans.

DL JACK CRAWFORD

On 11/9/14 at Jacksonville in London, Crawford registered two tackles, one sack and his first career forced fumble while with the Dallas Cowboys.

RB DERRICK HENRY

- In eight career games against Jacksonville, Henry has carried the ball 133 times for 714 yards and nine touchdowns. He has also caught nine passes for 143 yards and one score.
- On 12/31/17 against Jacksonville, Henry caught a 66-yard touchdown pass.
- On 12/6/18 against Jacksonville on Thursday Night Football, Henry recorded a record-setting performance when he rushed for a 99-yard touchdown. He finished the night with 17 carries for a franchise-record 238 yards and a franchise-recordtying four touchdowns.
- On 11/24/19 against Jacksonville, Henry rushed 19 times for 159 yards and two touchdowns.

WR ADAM HUMPHRIES

On 9/19/19 at Jacksonville, Humphries led the Titans with 93 receiving yards on six catches.

CB JOHNATHAN JOSEPH

- On 11/2/08 against Jacksonville, Joseph had a career-high 12 tackles while with the Cincinnati Bengals.
- On 11/27/11 at Jacksonville, he had a 29-yard interception as a member of the Houston Texans.

OLB HAROLD LANDRY III

On 11/24/19 against Jacksonville, Landry amassed a career-high eight tackles and one sack.

QB RYAN TANNEHILL

In five career games against Jacksonville, Tannehill has completed 97 of 141 passes for 1,180 yards and eight touchdowns with two interceptions for a 107.3

- passer rating. He has also rushed for 179 yards and two touchdowns.
- On 9/20/15 at Jacksonville, Tannehill completed 30 of 44 pass attempts for 359 yards and two touchdowns for a passer rating of 108.0 while with the Miami Dolphins.
- On 11/24/19 against Jacksonville, Tannehill completed 14 of 18 pass attempts for 259 yards and two touchdowns for a 155.8 passer rating. He also rushed for two touchdowns.

S KENNY VACCARO

- In five career games against Jacksonville, Vaccaro has compiled 25 tackles and four sacks.
- On 12/27/15 against Jacksonville, he had three tackles and a career-high two sacks while with the New Orleans Saints.

LAST WEEK'S STARTERS

Titans vs. Broncos | Jaguars vs. Colts

	TITANS OFFENSE		JAGUARS DEFENSE						
WR	84 Corey Davis	СВ	23 CJ Henderson						
TE	81 Jonnu Smith	FS	26 Jarrod Wilson						
LT	77 Taylor Lewan	SS	29 Josh Jones						
LG	76 Rodger Saffold III	СВ	37 Tre Herndon						
С	60 Ben Jones	DE	41 Josh Allen						
RG	64 Nate Davis	LB	44 Myles Jack						
RT	71 Dennis Kelly	LB	47 Joe Schobert						
TE	85 MyCole Pruitt	DT	90 Taven Bryan						
WR	11 A.J. Brown	DT	95 Abry Jones						
QB	17 Ryan Tannehill	DE	96 Adam Gotsis						
RB	22 Derrick Henry	СВ	25 D.J. Hayden						
	TITANS DEFENSE		JAGUARS OFFENSE						
NT	TITANS DEFENSE 90 DaQuan Jones	QB	JAGUARS OFFENSE 15 Gardner Minshew						
NT DT		QB WR							
	90 DaQuan Jones		15 Gardner Minshew						
DT	90 DaQuan Jones 98 Jeffery Simmons	WR	15 Gardner Minshew 17 D.J. Chark Jr.						
DT OLB	90 DaQuan Jones 98 Jeffery Simmons 99 Jadeveon Clowney	WR WR	15 Gardner Minshew17 D.J. Chark Jr.10 Laviska Shenault						
DT OLB ILB	90 DaQuan Jones 98 Jeffery Simmons 99 Jadeveon Clowney 55 Jayon Brown	WR WR RB	15 Gardner Minshew17 D.J. Chark Jr.10 Laviska Shenault30 James Robinson						
DT OLB ILB ILB	90 DaQuan Jones 98 Jeffery Simmons 99 Jadeveon Clowney 55 Jayon Brown 54 Rashaan Evans	WR WR RB G	15 Gardner Minshew17 D.J. Chark Jr.10 Laviska Shenault30 James Robinson60 A.J. Cann						
DT OLB ILB ILB OLB	90 DaQuan Jones 98 Jeffery Simmons 99 Jadeveon Clowney 55 Jayon Brown 54 Rashaan Evans 58 Harold Landry III	WR WR RB G	15 Gardner Minshew17 D.J. Chark Jr.10 Laviska Shenault30 James Robinson60 A.J. Cann65 Brandon Linder						
DT OLB ILB ILB OLB	90 DaQuan Jones 98 Jeffery Simmons 99 Jadeveon Clowney 55 Jayon Brown 54 Rashaan Evans 58 Harold Landry III 35 Chris Jackson	WR WR RB G C	 15 Gardner Minshew 17 D.J. Chark Jr. 10 Laviska Shenault 30 James Robinson 60 A.J. Cann 65 Brandon Linder 68 Andrew Norwell 						
DT OLB ILB ILB OLB DB	90 DaQuan Jones 98 Jeffery Simmons 99 Jadeveon Clowney 55 Jayon Brown 54 Rashaan Evans 58 Harold Landry III 35 Chris Jackson 33 Johnathan Joseph	WR WR RB G C	15 Gardner Minshew 17 D.J. Chark Jr. 10 Laviska Shenault 30 James Robinson 60 A.J. Cann 65 Brandon Linder 68 Andrew Norwell 74 Cam Robinson						

THIS WEEK'S NFL SCHEDULE

All Times Central

<u>Thursday, September 17</u>													
Cincinnati	at Cleveland	(NFLN) 7:20											
Sunday, September 20													
New York Giants	at Chicago	(CBS) 12:00											
Atlanta	at Dallas	(FOX) 12:00											
Detroit	at Green Bay	(FOX) 12:00											
Baltimore	at Houston	(CBS) 12:00											
Minnesota	at Indianapolis	(FOX) 12:00											
Buffalo	at Miami	(CBS) 12:00											
San Francisco	at New York Jets	(FOX) 12:00											
L.A. Rams	at Philadelphia	(FOX) 12:00											
Denver	at Pittsburgh	(CBS) 12:00											
Carolina	at Tampa Bay	(FOX) 12:00											
Jacksonville	at Tennessee	(CBS) 12:00											
Washington	at Arizona	(FOX) 3:05											
Kansas City	at L.A. Chargers	(CBS) 3:25											
New England	at Seattle	(NBC) 7:20											

Monday, September 21

New Orleans at Las Vegas (ESPN) 7:15

WHERE THE TEAMS RANK IN 2020

Week 2: Titans vs. Jaguars

2020 OFFENSIVE STATISTICS AND NFL RANKING											
	TITANS	JAGUARS									
OFFENSIVE CATEGORY	STAT (RANK)	STAT (RANK)									
Yards / Game	377.0 (12t)	241.0 (31)									
Yards / Play	4.83 (23)	5.13 (20)									
Rushing Yards / Game	130.0 (14)	91.0 (22)									
Rushing Yards / Play	3.82 (22)	3.96 (20)									
Passing Yards / Game	247.0 (12)	150.0 (31)									
Passing Yards / Play	5.74 (27)	7.50 (11)									
Interception Rate	0.00% (1t)	0.00% (1t)									
Sacks / Pass Attempt	2.33% (5)	20.00% (32)									
First Downs / Game	26.0 (8t)	17.0 (31)									
Punt Return Avg	6.3 (15)	0.0 (22t)									
Kickoff Return Avg	19.0 (18)	25.0 (12)									
Field Goals Made	25.00% (28)	100.00% (1t)									
3rd Down Pct	43.75% (15)	50.00% (9t)									
4th Down Pct	100.00% (1t)	0.00% (17t)									
Red Zone Pct	66.67% (14t)	100.00% (1t)									
Goal to Go%	100.00% (1t)	100.00% (1t)									
Avg Time of Possession	32:40 (7)	26:37 (27)									
Points / Game	16.0 (25t)	27.0 (8t)									
Turnover Ratio	+1 (8t)	+2 (3t)									

2020 <u>DEFENSIVE</u> STATISTICS AND NFL RANKING TITANS JAGUARS											
DEFENSIVE CATEGORY		STAT (RANK)									
Yards / Game	323.0 (11)	445.0 (30)									
Yards / Play	5.47 (16)	6.45 (27)									
Rushing Yards / Game	107.0 (13t)	88.0 (10)									
Rushing Yards / Play	4.12 (16)	4.00 (15)									
Passing Yards / Game	216.0 (14)	357.0 (30)									
Passing Yards / Play	6.55 (16)	7.76 (25)									
Interception Rate	0.00% (15t)	4.35% (5)									
Sacks / Pass Attempt	0.00% (30t)	2.17% (29)									
First Downs / Game	19.0 (6t)	27.0 (26)									
Punt Return Avg	8.0 (19t)	0.0 (2t)									
Kickoff Return Avg	0.0 (1t)	30.0 (23)									
3rd Down Pct	33.33% (6t)	33.33% (6t)									
4th Down Pct	0.00% (1t)	33.33% (17t)									
Red Zone Pct	66.67% (17t)	40.00% (6t)									
Goal to Go%	50.00% (4t)	100.00% (14t)									
Points / Game	14.0 (4)	20.0 (11t)									
Point Differential / Game	2.0 (16)	7.0 (10)									
Yard Differential / Game	54.0 (10)	-204.0 (32)									

JAGUARS HEAD COACH DOUG MARRONE

DOUG MARRONE AT A GLANCE

- Regular season record: 38-45
- Postseason record: 2-1
- Overall record: 40-46
- vs. Titans: 2-5
- on the road vs. Titans: 0-3
- at home vs. Titans: 2-2vs. Mike Vrabel: 1-3
- Year as Jaguars head coach: 5*
- Year as NFL head coach: 7



* Served as interim head coach with Jacksonville for two games in 2016

Doug Marrone's Assistant Coaching Staff:

Joe DeCamillis Special Teams Coordinator
Jay Gruden Offensive Coordinator
Todd Wash Defensive Coordinator
Mark Collins Linebackers
Joe Danna Secondary/Safeties

Joe Danna Secondary/Safeties
Tony Gilbert Assistant Linebackers

Sean Karpf Strength and Conditioning Associate
Jess Langvardt Strength and Conditioning Associate
Mike Mallory Assistant Special Teams Coordinator
Elizabeth Mayers Assisant to the Head Coach and
Administrator of Coaching Operations

Ben McAdooQuarterbacksKeenan McCardellWide ReceiversRon MiddletonTight Ends

Tom Myslinski Strength and Conditioning Coordinator

Chris O'Hara Offensive Assistant
Eric Price Offense-Research
Jason Rebrovich Defensive Line

Denard Robinson Offensive Quality Control

Terry Robiskie Running Backs

Cedric Scott Assistant Strength and Conditioning Coord.

Tony Sparano Jr. Assistant Offensive Line
Dwayne Stukes Defensive Assistant
Tim Walton Secondary/Cornerbacks
George Warhop Offensive Line

Tyler Wolf Director of Team Administration

Doug Marrone was named the fifth head coach of the Jaguars on Jan. 9, 2017 after previously serving as the team's interim head coach for the final two games of the 2016 season.

In 2019, the Jaguars posted a 6-10 record, winning two of their final three games. Three players were selected to the Pro Bowl in 2020 under Marrone's watch, including then-rookie defensive end **Josh Allen**, defensive lineman **Calais Campbell** and wide receiver **DJ Chark Jr.**

In 2018, the Jaguars finished with a 5-11 record, including a 3-4 mark at TIAA Bank Field. The Jaguars had two players selected to the 2019 Pro Bowl: cornerback **Jalen Ramsey**, making his second consecutive appearance as a Pro Bowl starter, and Campbell.

In 2017, Marrone's first full season as the team's head coach, the Jaguars finished 10-6 and earned an AFC South division title, which was the team's first division title since winning the AFC Central in 1999. For the first time in 18 years, the Jaguars hosted a playoff game and defeated the Buffalo Bills 10-3 in an AFC Wild Card game. The team advanced to the AFC Championship for the first time since 1999 after defeating the Pittsburgh Steelers 45-42 in the AFC Divisional round, ultimately falling to the New England Patriots, 20-24.

From 2015-16, Marrone was the assistant head coach-offense/ offensive line coach for the Jaguars. His offensive line only allowed 34 sacks, the fewest sacks allowed by the team since it yielded 31 sacks in 2007. In the final two games as interim head coach (2016), Marrone lead the Jaguars to a 1-1 record.

As head coach of the Bills (2013-14), Marrone's squad went 15-17 in two seasons, including a 9-7 mark in 2014, the most wins for the franchise since 2004. He became only the third head coach in Bills history to win 15 games in his first two seasons (Marv Levy, 19; Wade Phillips, 21).

Prior to joining the Bills, Marrone spent four seasons (2009-12) as the head coach of his alma mater, Syracuse, where he guided the Orange to an 8-5 record in 2010 and 2012, and both seasons culminated with a New Era Pinstripe Bowl Championship.

From 2006-08, Marrone served as the offensive coordinator for the New Orleans Saints. He directed an offense that led the NFL in total offense and passing yards per game in two different seasons (2006, 2008).

Marrone broke into the NFL with the N.Y. Jets, where he was the offensive line coach from 2002-05. The team made two postseason appearances (2002, 2004) during his tenure.

Before he joined the NFL coaching ranks, Marrone had stops at Tennessee (2001), Georgia (2000), Georgia Tech (1995-99), Northeastern (1994). U.S. Coast Guard Academy (1993) and Cortland (1992).

A native of the Bronx, N.Y., Marrone was a sixth-round draft pick by the Los Angeles Raiders in 1986 and had playing stints with Miami, New Orleans, Pittsburgh, Dallas and Minnesota before closing his career with the NFL Europe's London Monarchs from 1991-92. He was a three-year letterman at Syracuse. He returned to Syracuse and graduated in 1991 with a degree in liberal arts.

TITANS-JAGUARS CONNECTIONS

Week 2: Titans vs. Jaguars

FORMER TITANS

- Jaguars running backs coach Terry Robiskie served as the Titans offensive coordinator from 2016-17.
- > Jaguars defensive coordinator Todd Wash had a tryout as an undrafted rookie with the Houston Oilers in 1992.

FORMER JAGUARS

Titans special teams coach Craig Aukerman served as both the defensive assistant (2011) and the assistant special teams coach (2012) for Jacksonville.

TITANS WITH JACKSONVILLE AREA/FLORIDA CONNECTIONS

- Titans assistant special teams coach Ryan Crow was an assistant at Florida in 2010.
- Titans defensive assistant Matt Edwards was an assistant at Florida Atlantic in 2013.
- Titans running back Derrick Henry attended Yulee (Fla.) High School, where he was a five-star recruit, and was listed as the nation's No. 1 athlete. In 2012, Henry broke Ken Hall's 51-year-old national high school rushing record with 12,124 yards after rushing for 4,261 yards his senior year. The Yulee, Fla., native finished his high school career with 153 rushing touchdowns, which ranks fifth all time, and set the Florida high school record with a 510-yard performance against Jacksonville
- The Titans' third-round pick (93rd overall) in the 2020 NFL Draft, running back Darrynton Evans, attended New Smyrna Beach High School (Fla.), where he was a two-star recruit. The Daytona Beach, Fla., native rushed for more than 1,600 yards and 25 touchdowns over his final two high school seasons despite missing six games due to injury.
- Titans cornerback Chris Milton is from Folkston, Ga., which is less than an hour drive from Jacksonville.
- Titans quarterbacks coach Pat O'Hara served as the offensive coordinator for the Arena Football League's Tampa Bay Storm in 2005 and again from 2007-08. O'Hara also served as the offensive coordinator for Olympia (Fla.) High School from 2001-03 after serving as the quarterbacks coach for New Smyrna Beach (Fla.) High School from 1998-00. He played for the AFL's Orlando Predators from 1995-2000 and was the head coach of the Predators from 2010-2011.
- Titans tight end Jonnu Smith attended West Port High School (Ocala, Fla.). He later went on to play at Florida International University, where he appeared in 43 games and tallied 178 receptions for 2,001 yards with 18 touchdowns.
- Titans assistant offensive line coach Mike Sullivan has ties to the University of Miami (Fla.). Sullivan was a four-year starting offensive lineman (1987-90), winning two national championships during that time, and also spent one season as a graduate assistant (2000).
- Titans quality control coach Zak Kuhr is a native of Jacksonville, Fla., and launched his coaching career in his hometown at a young age. He first worked as an assistant coach at Mandarin High School and Westside High School, where he served as offensive coordinator. He then spent two seasons (2009-10) as special teams coordinator at Edward Waters College. Kuhr earned his bachelor's degree in sports management at Florida in 2013.
- Titans secondary coach Anthony Midget began his coaching career at Lake Worth (Fla.) High School, where he served as an assistant coach for four seasons (2003-06).

JAGUARS WITH TENNESSEE CONNECTIONS

- Jaguars head coach Doug Marrone served as the tight ends/tackles coach at the University of Tennessee in 2001. Marrone's father-in-law is former Middle Tennessee State coach and athletic director Boots Donnelly.
- Jaguars linebackers coach Mark Collins was a four-year starter at defensive end and outside linebacker at East Tennessee State (1995-98). Following his playing career, Collins spent four seasons at his alma mater serving as the assistant defensive backs coach (1999), outside linebackers coach (2000), defensive line coach/special teams coordinator (2001) and outside linebackers coach/special teams coordinator (2002).

- > Jaguars strength and conditioning coordinator Tom Myslinski earned all-conference honors at the University of Tennessee and earned eight varsity letters including four in football and four in track and field. He started at guard for back-to-back SEC championship teams (1989-90) and was also a member of the Volunteers' 1991 NCAA Champion track and field team.
- Jaguars strength and conditioning associate Jess Langvardt earned his master's degree from the University of Memphis, where he coached from January 2009 to July 2011 under Tom Myslinski.
- Jaguars offense-research coach Eric Price was the offensive coordinator at Memphis from 2010 to 2011.
- Jaguars offensive line coach George Warhop was on the coaching staff at Vanderbilt from 1987-89.
- Jaguars cornerback Tre Herndon was a three-year starter for Vanderbilt (2015-17), racking up 93 solo stops, 126 total tackles, two interceptions and 25 defended passes as a Commodore. Herndon was the first football player from East Hamilton High School (Chattanooga, Tenn.) to earn a Southeastern Conference scholarship. Herndon was a three-year starter for East Hamilton, helping the Hurricanes to 10-3 record and 5A state playoffs in his senior year (2014).
- Jaguars director of team administration Tyler Wolf is a native of Cookeville, Tenn., and played college football at the University of Tennessee. He also served on the Tennessee Tech coaching staff from
- Jaguars defensive back/kick returner Chris Claybrooks transferred to Memphis after two seasons of junior college at Fort Scott Community College (2016) and Coahoma Community College (2017). Claybrooks moved to defensive back at Memphis after playing his prep and junior college careers on offense and played in 21 games, posting 54 tackles, five passes defensed, two interceptions, one forced fumble and a sack. Claybrooks also contributed on special teams, recording 11 kick returns for 338 yards and one touchdown.

COACH-PLAYER CONNECTIONS

- > Titans head coach Mike Vrabel and outside linebackers coach Shane Bowen were on the coaching staff at Ohio State when Jaguars offensive lineman Andrew Norwell was on the roster.
- Titans outside linebacker Vic Beasley Jr. was on the roster with the Atlanta Falcons while Jaguars running backs coach Terry Robiskie was on the coaching staff.

COACHING CONNECTIONS

- > Titans head coach Mike Vrabel and Jaguars secondary-cornerbacks coach Tim Walton were on the same Ohio State Buckeyes roster in the 1990s, winning the Big Ten championship together in 1993.
- > Jaguars head coach Doug Marrone coached at his alma mater, Syracuse University, while Titans wide receivers coach Rob Moore played there (2010-12). Marrone and Moore later served together in their same positions for the Buffalo Bills organization (2014).
- Titans assistant offensive line coach Mike Sullivan with Jaguars strength and conditioning coordinator Tom Myslinski at Cleveland (2007-08).

NOTABLE COLLEGE TEAMMATES

> Titans running back **Derrick Henry** and linebacker **Rashaan Evans** with Jaquars offensive lineman Cam Robinson at Alabama ... Titans outside linebacker Vic Beasley Jr. and wide receiver Adam Humphries with Jaguars offensive lineman Tyler Shatley at Clemson ... Titans center Ben Jones with Jaguars wide receiver Chris Conley and defensive tackle Abry Jones at Georgia ... Titans cornerback Chris Milton with Jaguars defensive end Adam Gotsis at Georgia Tech ... Titans cornerback Kristian Fulton with Jaguars defensive end/linebacker K'Lavon Chaisson and wide receiver DJ Chark Jr. at Louisiana State ... Titans defensive lineman Jeffery Simmons with Jaguars punter Logan Cooke at Mississippi State ... Titans linebacker Jayon Brown and defensive end Matt Dickerson with Jaguars linebacker Myles Jack and defensive end Cassius Marsh at UCLA.

TD

QUARTERBACKS

_		/D : \
Rvan	Tannehill	(Passing)

Date	Opp	W-L	G/S	Att	Cmp	Pct	Yds	Yd/A	TD	TD%	Int	Int%	Lg	Sk	Lst	Rate	
12/16/12	Jax	W	QB	28	22	78.6	220	7.9	2	7.1	0	0.0	37	1	11	123.2	
10/26/14	@ Jax	W	QB	29	16	55.2	196	6.8	1	3.4	1	3.4	50	3	18	73.3	
9/20/15	@ Jax	L	QB	44	30	68.2	359	8.2	2	4.5	0	0.0	48	2	15	108.0	
12/23/18	Jax	L	QB	22	15	68.2	146	6.6	1	4.5	1	4.5	31	3	25	82.8	
11/24/19	Jax	W	QB	18	14	77.8	259	14.4	2	11.1	0	0.0	65	1	7	155.8	
Totals		3-2	5/5	141	97	68.8	1180	8.4	8	5.7	2	1.4	65	10	76	107.3	

Ryan Tannehill (Rushing)

Date	Opp	W-L	G/S	Att	Yds	Avg	Lg	TD
12/16/12	Jax	W	QB	8	52	6.5	30	0
10/26/14	@ Jax	W	QB	5	48	9.6	30	0
9/20/15	@ Jax	L	QB	3	17	5.7	9	0
12/23/18	Jax	L	QB	3	22	7.3	12	0
11/24/19	Jax	W	QB	7	40	5.7	21	2
Totals		3-2	5/5	26	179	6.9	30	2

Logan Woodside

Date	Opp	W-L	G/S	Att	Cmp	Pct	Yds	Yd/A	TD	TD%	Int	Int%	Lg	Sk	Lst	Rate
None																
Totals		0-0	0/0	0	0	-	0	-	0	-	0	-	-	0	0	-

RUNNING BACKS

Khari Blas		Rushing					Receiving						
Date	Opp	W-L	G/S	Att	Yds	Avg	Lg	TD	Rec	Yds	Avg	Lg	TD
11/24/19	Jax	W	FB	0	0	-	-	0	0	0	-	-	0
Totals		1-0	1/1	0	0	-	-	0	0	0	-	-	0

Darrynto	n Evans			Rushing Receiving									
Date	Opp	W-L	G/S	Att	Yds	Avg	Lg	TD	Rec	Yds	Avg	Lg	TD
None													
Totals		0-0	0/0	0	0	_	_	0	0	0	_		0

Derrick Hen	ry					Ru	Receiving						
Date	Opp	W-L	G/S	Att	Yds	Avg	Lg	TD	Rec	Yds	Avg	Lg	TD
10/27/16	Jax	W		16	60	3.8	15	1	4	37	9.3	15	0
12/24/16	@ Jax	L		4	13	3.3	10	0	2	22	11.0	11	0
9/17/17	@ Jax	W		14	92	6.6	17t	1	0	0	-	-	0
12/31/17	Jax	W	RB	28	51	1.8	13	0	1	66	66.0	66t	1
9/23/18	@ Jax	W	RB	18	57	3.2	14	0	0	0	-	-	0
12/6/18	Jax	W		17	238	14.0	99t	4	0	0	-	-	0
9/19/19	@ Jax	L	RB	17	44	2.6	11	1	1	2	2.0	2	0
11/24/19	Jax	W	RB	19	159	8.4	74	2	1	16	16.0	16	0
Totals		6-2	8/4	133	714	5.4	99t	9	9	143	15.9	66t	1

Senorise P		Rushing					Receiving						
Date	Opp	W-L	G/S	Att	Yds	Avg	Lg	TD	Rec	Yds	Avg	Lg	TD
12/23/18	Jax	L		0	0	-	-	0	0	0	-	-	0
Totals		0-1	1/0	0	0	-	-	0	0	0	-	-	0

WIDE RECEIVERS

	_
A.J.	Brown

9/23/18

12/6/18

9/19/19

Totals

11/24/19

@ Jax

@ Jax

Jax

Jax

W

W

L

W

Date	Орр	W-L	G/S	Rec	Yds	Avg	Lg	TD
9/19/19	@ Jax	L	WR	1	4	4.0	4	0
11/24/19	Jax	W		4	135	33.8	65t	1
Totals		1-1	2/1	5	139	27.8	65t	1
Corey Davi	s							
Date	Орр	W-L	G/S	Rec	Yds	Avg	Lg	TD
9/17/17	@ Jax	W	WR	1	4	4.0	4	0
12/31/17	Jax	W	WR	0	0	-	-	0

2

2

3

2

10

34

21

44

29

132

17.0

10.5

14.7

14.5

13.2

22

13

19

24

24

0

0

0

0

0

WR

WR

WR

WR

6/6

Adam Humphries Date Onn

		7119			0,0		Opp	Date
0	30	15.5	93	6	WR	L	@ Jax	9/19/19
0	8	6.7	20	3		W	Jax	11/24/19
0	30	12.6	113	9	2/1	1-1		Totals
							nond	Kalif Raym
	30	12.0	113	9	2/1	1-1	nond	

G/S

W-I

Date	Орр	W-L	G/S	Rec	Yds	Avg	Lg	TD
12/4/16	@ Jax	W		0	0	-	-	0
11/24/19	Jax	W		1	14	14.0	14	0
Totals		2-0	2/0	1	14	14.0	14	0

CAREER GAME-BY-GAME STATS VS. THE JAGUARS: TITANS OFFENSE

TIGHT ENDS

Anthony Firkser											
Date	Opp	W-L	G/S	Rec	Yds	Avg	Lg	TD			
12/6/18	Jax	W		3	27	9.0	16	0			
9/19/19	@ Jax	L		0	0	-	-	0			
11/24/19	Jax	W		0	0	-	-	0			
Totals		2-1	3/0	3	27	9.0	16	0			
MyCole Pru	ıitt										
Date	Opp	W-L	G/S	Rec	Yds	Avg	Lg	TD			
9/23/18	@ Jax	W		0	0	-	-	0			
12/6/18	Jax	W		1	9	9.0	9	0			
9/19/19	@ Jax	L		0	0	-	-	0			
11/24/19	Jax	W		1	20	20.0	20	0			
Totals		3-1	4/0	2	29	14.5	20	0			

Jonnu Smi	th							
Date	Орр	W-L	G/S	Rec	Yds	Avg	Lg	TD
9/17/17	@ Jax	W	TE	2	30	15.0	32t	1
12/31/17	Jax	W	TE	3	12	4.0	5	0
9/23/18	@ Jax	W	TE	1	9	9.0	9	0
12/6/18	Jax	W	TE	0	0	-	-	0
9/19/19	@ Jax	L	TE	2	20	10.0	20	0
11/24/19	Jax	W	TE	0	0	-	-	0
Totals		5-1	6/6	8	71	8.9	32t	1
Geoff Swai	m							
Date	Орр	W-L	G/S	Rec	Yds	Avg	Lg	TD
10/14/18	Jax	W	TE	2	21	10.5	11	0
Totals		1-0	1/1	2	21	10.5	11	0

CAREER GAME-BY-GAME STATS VS. THE JAGUARS: TITANS SPECIALISTS

KICKERS

Stephen Gostkowski																
Date	Орр	W-L	FGM	FGA	Pct	XPM	XPA	1-19	20-29	30-39	40-49	50+	Lg	KO	TB	
12/24/06	@ Jax	W	1	2	50.0	3	3	0-0	0-0	0-0	1-2	0-0	48	5	1	
12/27/09	Jax	W	0	0	0.0	5	5	0-0	0-0	0-0	0-0	0-0	0	6	1	
12/23/12	@ Jax	W	3	3	100.0	2	2	0-0	1-1	1-1	1-1	0-0	49	6	1	
9/27/15	Jax	W	3	3	100.0	6	6	0-0	1-1	0-0	2-2	0-0	46	10	7	
9/16/18	@ Jax	L	2	3	66.7	2	2	0-0	1-1	0-0	1-1	0-1	46	5	2	
Totals		4-1	9	11	81.8	18	18	0-0	3-3	1-1	5-6	0-1	49	32	12	
Playoffs																
1/12/08	Jax	W	1	2	50.0	4	4	0-0	0-0	1-2	0-0	0-0	35	6	1	
1/21/18	Jax	W	1	1	100.0	3	3	0-0	0-0	1-1	0-0	0-0	31	5	3	
Playoff Tota	als		2-0	2	3	66.7	7	7	0-0	0-0	2-3	0-0	0-0	35	11	

PUNTERS

Brett Kern										
Date	Орр	W-L	Num	Blk	Yds	Avg	Lg	TB	In20	NetAvg
10/12/08	Jax	L	4	0	192	48.0	52	1	0	39.5
11/1/09	Jax	W	4	0	193	48.3	55	1	3	43.3
10/18/10	@ Jax	W	2	0	98	49.0	51	0	1	50.0
12/5/10	Jax	L	2	0	72	36.0	40	0	0	36.0
9/11/11	@ Jax	L	7	0	291	41.6	48	1	2	34.3
12/24/11	Jax	W	4	0	172	43.0	51	0	3	41.8
11/25/12	@ Jax	L	4	0	201	50.3	57	0	1	49.0
12/30/12	Jax	W	4	1	204	51.0	55	0	1	35.8
11/10/13	Jax	L	5	0	219	43.8	53	0	1	42.6
12/22/13	@ Jax	W	3	0	140	46.7	50	1	0	38.7
10/12/14	Jax	W	5	0	249	49.8	69	2	3	39.8
12/18/14	@ Jax	L	5	0	203	40.6	51	1	1	34.4
11/19/15	@ Jax	L	5	0	226	45.2	56	0	2	30.0
12/6/15	Jax	W	3	0	133	44.3	51	0	1	38.3
10/27/16	Jax	W	4	0	155	38.8	44	0	2	38.8
12/24/16	@ Jax	L	7	0	313	44.7	54	0	3	43.3
9/17/17	@ Jax	W	3	0	125	41.7	42	0	0	40.3
12/31/17	Jax	W	9	0	383	42.6	70	0	4	41.1
9/23/18	@ Jax	W	6	0	280	46.7	54	1	3	41.5
12/6/18	Jax	W	2	0	118	59.0	62	0	1	59.0
9/9/19	@ Jax	L	8	0	372	46.5	63	2	4	40.1
11/24/19	Jax	W	3	0	132	44.0	49	0	1	45.7
Totals		13-9	99	1	4471	45.2	70	10	37	40.2

RETURNERS

Darrynto	n Evans												
Date	Орр	W-L	PR	FC	Yds	Avg	Lg	TD	KR	Yds	Avg	Lg	TD
None													
Totals		0-0	0	0	0	-	-	0	0	0	-	-	0

CAREER GAME-BY-GAME STATS VS. THE JAGUARS: TITANS SPECIALISTS Adam Humphries Date One Will BR 56 Vde Avg. Lg TD 46 Vde Avg. Lg TD

Date	Opp	W-L	PR	FC	Yds	Avg	Lg	TD	KR	Yds	Avg	Lg	TD
9/19/19	@ Jax	L	0	1	0	-	-	0	0	0	-	-	0
11/24/19	Jax	W	2	3	22	11.0	21	0	0	0	-	-	0
Totals		1-1	2	4	22	11.0	21	0	0	0	-	-	0
K-lif D													
Kalif Raym	ona												
Date	Opp	W-L	PR	FC	Yds	Avg	Lg	TD	KR	Yds	Avg	Lg	TD
12/4/16	@ Jax	W	4	3	40	10.0	22	0	0	0	-	0	0
11/24/19	Jax	W	0	0	0	-	-	0	1	34	34.0	34	0
Totals		2-0	4	3	40	10.0	22	0	1	34	34.0	34	0

CAREER GAME-BY-GAME STATS VS. THE JAGUARS: TITANS DEFENSE

Kamalei Correa (OLB)

	L.	AME	K U	4ME-E	וט-ונ	AME	DIA	19
Vic Beasle	v Jr. (OLB)							
Date	Opp	W-L	G/S	Tackle	Sack	Int	FF	FR
12/20/15	@ Jax	W	OLB	0	0.0	0	0	0
12/22/19	Jax	W	OLB	2	1.0	0	0	0
Totals		2-0	2/2	2	1.0	0	0	0
Jayon Brow	wn (LB)							
Date	Орр	W-L	G/S	Tackle	Sack	Int	FF	FR
9/17/17	@ Jax	W		3	0.0	0	0	0
12/31/17	Jax	W		2	0.0	0	0	1
9/23/18	@ Jax	W		6	0.0	0	0	0
12/6/18	Jax	W	LB	6	0.0	0	0	0
9/19/19	@ Jax	L	LB	11	0.0	0	0	0
11/24/19	Jax	W	LB	16	0.0	0	0	0
Totals		5-1	6/3	44	0.0	0	0	1
	(0.7)							
Malcolm B	, ,	147.1	0/0	T14-	01-	11		-
Date	Орр	W-L	G/S	Tackle	Sack	Int	FF	<u>FR</u>
9/27/15	Jax	W	LCB	4	0.0	0	0	0
9/23/18	@ Jax	W	CB	3	0.0	0	0	0
12/6/18	Jax	W	CB	4	0.0	0	0	0
9/19/19 Totals	@ Jax	L 3-1	CB 4/4	0 11	0.0 0.0	0 0	0 0	0 0
Totals Playoffs		3-1	4/4	- ''	0.0	U	U	U
1/21/18	Jax	W	LCB	6	0.0	0	0	0
Playoff Tot		VV	1-0	1/1	6	0.0	0	0
0	ais		1-0	1/1	Ū	0.0	Ū	Ū
Kevin Byar	rd (S)							
Date	Орр	W-L	G/S	Tackle	Sack	Int	FF	FR
10/27/16	Jax	W		5	0.0	0	0	0
12/24/16	@ Jax	L	FS	2	0.0	0	0	0
9/17/17	@ Jax	W	FS	9	0.0	0	0	0
12/31/17	Jax	W	FS	8	0.0	2	0	0
9/23/18	@ Jax	W	FS	2	0.0	0	0	0
12/6/18	Jax	W	FS	3	1.0	0	0	0
9/19/19	@ Jax	L	FS	5	0.0	0	0	0
11/24/19	Jax	W	FS	11	0.0	0	0	0
Totals		6-2	8/7	45	1.0	2	0	0
	01 (0							
Jadeveon (Opp	W-L	G/S	Tackle	Sack	Int	FF	FR
11/13/16	@ Jax	W	RDE	4	0.0	0	0	0
12/18/16	Jax	W	JACK	5	1.0	0	0	0
9/10/17	Jax	L	JACK	1	0.0	0	0	0
12/17/17	@ Jax	L	JACK	4	0.0	0	0	0
10/21/18	Jax	W	JACK	7	2.0	0	0	1
12/30/18	@ Jax	W	JACK	1	0.0	0	0	0
Totals	w our	4-2	6/6	22	3.0	0	0	1
. 0.0.0		-7 <u>-</u>	3/0		3.0	Ū	Ū	•
Will Compt	ton (LB)							
Date	Орр	W-L	G/S	Tackle	Sack	Int	FF	FR
9/14/14	Jax	W		0	0.0	0	0	0
9/23/18	@ Jax	W		0	0.0	0	0	0
12/6/18	Jax	W		1	0.0	0	0	0
10/15/10	lase		LD	0	0.0	0	0	0

L

3-1

LB **4/1**

Jax

12/15/19

Totals

9

10

0

0

0.0

0.0

0

0

0

0

Namalei G	illea (OLD)							
Date	Орр	W-L	G/S	Tackle	Sack	Int	FF	<u>FR</u>
9/25/16	@ Jax	W		0	0.0	0	0	0
9/24/17	@ Jax	L		2	0.0	0	0	0
9/19/19	@ Jax	L		1	0.0	0	0	0
11/24/19	Jax	W	OLB	5	0.0	0	0	0
Totals		2-2	4/1	8	0.0	0	0	0
Jack Crawf	ord (DL)							
Date	Орр	W-L	G/S	Tackle	Sack	Int	FF	FR
11/9/14	@ Jax	W		2	1.0	0	1	0
12/22/19	Jax	W		0	0.5	0	0	0
Totals		2-0	2/0	2	1.5	0	1	0
Matt Dicker	rson (DE)							
Date	Орр	W-L	G/S	Tackle	Sack	Int	FF	FR
9/23/18	@ Jax	W		0	0.0	0	0	0
Totals		1-0	1/0	0	0.0	0	0	0
Nick Dzubr	nar (LB)							
Date	Орр	W-L	G/S	Tackle	Sack	Int	FF	FR
11/29/15	@ Jax	W		0	0.0	0	0	0
9/18/16	Jax	W		0	0.0	0	0	0
11/12/17	@ Jax	L		0	0.0	0	0	0
12/8/19	@ Jax	W		0	0.0	0	0	0
Totals		3-1	4/0	0	0.0	0	0	0
Rashaan E	vans (LB)							
Date	Орр	W-L	G/S	Tackle	Sack	Int	FF	FR
9/23/18	@ Jax	W	LB	1	0.0	0	0	0
12/6/18	Jax	W		5	0.0	0	0	0
9/19/19	@ Jax	L	LB	7	0.0	0	0	0
11/24/19	Jax	W	LB	3	1.0	0	0	0
Totals		3-1	4/3	16	1.0	0	0	0
Kristian Fu	Iton (CB)							
Date	Орр	W-L	G/S	Tackle	Sack	Int	FF	FR
None								
Totals		0-0	0/0	0	0.0	0	0	0
	. (5.5)							
Amani Hoo			- 10					
Date	Орр	W-L	G/S	Tackle	Sack	Int	FF	FR
9/19/19	@ Jax	L		0	0.0	0	0	0
11/24/19	Jax	W	0.10	0	0.0	0	0	0
Totals		1-1	2/0	0	0.0	0	0	0
Chris last	oon (DD)							
Chris Jack	. ,	10/ 1	CIC	Toolds	Cools	les 4	ee.	ED
Date	Орр	W-L	G/S	Tackle	Sack	Int	FF	FR
None		0.0	0/0	•	0.0	•	•	
Totals 0		0-0	0/0	0	0.0	0	0	
U								

VS. THE JAGUARS: TITANS DEFENSE


Week 2: Titans vs. Jaguars

	C	AREE	R G/	AME-E	BY-G/	AME	STA	TS \
DaQuan Jo	nes (DL)							
Date	Орр	W-L	G/S	Tackle	Sack	Int	FF	FR
12/18/14	@ Jax	L		2	0.0	0	0	0
11/19/15	@ Jax	L	DE	3	0.0	0	0	0
12/6/15	Jax	W	DE	3	0.0	0	0	0
10/27/16	Jax	W	DE	1	0.0	0	0	0
12/24/16	@ Jax	L	DE	4	0.0	0	0	0
9/17/17	@ Jax	W	DE	1	0.0	0	0	0
9/23/18	@ Jax	W	DE	1	0.0	0	0	0
12/6/18	Jax	W	DE	3	0.0	0	0	0
9/19/19	@ Jax	L	NT	2	0.0	0	0	0
11/24/19	Jax	W	NT	2	0.0	0	0	0
Totals		6-4	10/9	22	0.0	0	0	0
Johnathan	Joseph (C	В)						
Date	Орр	W-L	G/S	Tackle	Sack	Int	FF	FR
11/2/08	Jax	W	CB	12	0.0	0	0	0
10/30/11	Jax	W	CB	1	0.0	0	0	0
11/27/11	@ Jax	W	CB	2	0.0	1	0	0
9/16/12	@ Jax	W	CB	5	0.0	0	0	0
11/18/12	Jax	W	CB	2	0.0	0	0	0
11/24/13	Jax	L	CB	9	0.0	0	0	0
12/5/13	@ Jax	L	CB	1	0.0	0	0	0
12/7/14	@ Jax	W	CB	4	0.0	0	0	0
12/28/14	Jax	W	CB	4	0.0	0	0	0
10/18/15	@ Jax	W	CB	6	0.0	0	0	0
1/3/16	Jax	W	CB	0	0.0	0	0	0
11/13/16	@ Jax	W	CB	7	0.0	0	1	0
9/10/17	Jax	L	CB	1	0.0	0	0	0
12/17/17	@ Jax	L	CB	2	0.0	0	0	0
10/21/18	@Jax	W	CB	7	0.0	0	0	0
9/15/19	Jax	W	CB	7	0.0	0	0	0
11/3/19	@ Jax	W	CB	4	0.0	0	0	0
Totals	Ü	13-4	17/17	74	0.0	1	1	0
Joshua Ka	lu (DB)							
Date	Орр	W-L	G/S	Tackle	Sack	Int	FF	FR
12/6/18	Jax	W		0	0.0	0	0	0
11/24/19	Jax	W		2	0.0	0	0	0
Totals		2-0	2/0	2	0.0	0	0	0
Harold Lar	dry III (OLI	•						
Date	Орр	W-L	G/S	Tackle	Sack	Int	FF	FR
9/23/18	@ Jax	W		3	0.0	0	0	0
10/6/10	lov	۱۸/		^	0.0	0	^	0

12/6/18	Jax	W		0	0.0	0	0	0
11/24/19	Jax	W		2	0.0	0	0	0
Totals		2-0	2/0	2	0.0	0	0	0
Harold Lar	dry III (OLE	3)						
Date	Орр	W-L	G/S	Tackle	Sack	Int	FF	FR
9/23/18	@ Jax	W		3	0.0	0	0	0
12/6/18	Jax	W		0	0.0	0	0	0
9/19/19	@ Jax	L	OLB	4	0.0	0	0	0
11/24/19	Jax	W	OLB	8	1.0	0	0	0
Totals		3-1	4/2	15	1.0	0	0	0

David Long	Jr. (LB)							
Date	Орр	W-L	G/S	Tackle	Sack	Int	FF	FR
9/19/19	@ Jax	L		0	0.0	0	0	0
11/24/19	Jax	W		0	0.0	0	0	C
Totals		1-1	2/0	0	0.0	0	0	0
Isaiah Mac	k (DT)							
Date	Орр	W-L	G/S	Tackle	Sack	Int	FF	FR
9/19/19	@ Jax	L	DT	0	0.0	0	0	0
11/24/19	Jax	W		1	0.0	0	0	0
Totals		1-1	2/1	1	0.0	0	0	0
Chris Milto	n (CB)							
Date	Орр	W-L	G/S	Tackle	Sack	Int	FF	FR
1/1/17	Jax	W	CB	3	0.0	0	0	0
10/22/17	Jax	L		1	0.0	0	0	C
12/3/17	@ Jax	L		1	0.0	0	0	C
11/11/18	Jax	W		0	0.0	0	0	C
12/2/18	@ Jax	L		0	0.0	0	0	C
11/24/19	Jax	W		0	0.0	0	0	C
Totals		3-3	6/1	5	0.0	0	0	0
Larrell Mur	chison (DL	.)						
Date	Opp `	W-L	G/S	Tackle	Sack	Int	FF	FR
None								
Totals		0-0	0/0	0	0.0	0	0	0
Derick Rob	erson (OL	В)						
Date	Орр	W-L	G/S	Tackle	Sack	Int	FF	FR
None								
Totals		0-0	0/0	0	0.0	0	0	0
Jeffery Sim	mons (DL))						
Date	Орр	W-L	G/S	Tackle	Sack	Int	FF	FR
11/24/19	Jax	W	DE	6	0.0	0	0	C
Totals		1-0	1/1	6	0.0	0	0	C
Tye Smith ((CB)							
Date	Орр	W-L	G/S	Tackle	Sack	Int	FF	FR
9/19/19				0	0.0	0	^	_
	@ Jax	L		U	0.0	U	0	U
Totals	@ Jax	0-	1/0	0	0.0	0	0	
	O		1/0			-		
Totals	O		1/0 G/S			-		C
Totals Kenny Vac	caro (S)	0-		0	0.0	0	0	FR
Totals Kenny Vac	caro (S) Opp	0- W-L	G/S	0 Tackle	0.0 Sack	0 Int	0 FF	FR
Totals Kenny Vaccond Date 12/27/15	caro (S) Opp Jax	W-L	G/S SS	0 Tackle	0.0 Sack 2.0	0 Int 0	o FF 0	FR C
Totals Kenny Vace Date 12/27/15 9/23/18	caro (S) Opp Jax @ Jax	W-L W	G/S SS SS	0 Tackle 3 6	0.0 Sack 2.0 1.0	0 Int 0 0	0 FF 0 0	FR 00 00 00 00 00 00 00 00 00 00 00 00 00
Totals Kenny Vace Date 12/27/15 9/23/18 12/6/18	Caro (S) Opp Jax @ Jax Jax	W-L W W	G/S SS SS SS	0 Tackle 3 6 5	0.0 Sack 2.0 1.0 0.0	0 Int 0 0 0	0 FF 0 0	FR 00 00 00 00 00 00 00 00 00 00 00 00 00





REGULAR TITANS LINEUP

OFFENSIVE STARTERS

WR 84-<u>Corey Davis</u> (6-3, 209, 4th Year, Western Michigan) - The fifth-overall draft pick in 2017 led the Titans in receptions (142) and receiving yards (1,867) over his first three seasons. He had 43 catches for 601 yards and two touchdowns in 2019.

	G	GS	Rec	Yds	Avg	Lg	TD
2020	1	1	7	101	14.4	23	0
Career	43	37	149	1,968	13.2	51	6

TE 81-Jonnu Smith (6-3, 248, 4th Year, Florida International) - The 2017 third-round draft pick was the team's leading receiver among tight ends from 2018 through 2019 with 55 receptions, 697 yards and six touchdowns.

	G	GS	Rec	Yds	Avg	Lg	TD
2020	1	1	4	36	9.0	22	1
Career	46	40	77	890	11.6	61	9

LT 77-<u>Taylor Lewan</u> (6-7, 309, 7th Year, Michigan) - The team's first-round pick in 2014 (11th overall) started 80 total games at left tackle in his first six seasons. From 2016-18, he started all but one game and was voted to the Pro Bowl in all three seasons.

2020 G/GS: 1/1, Career G/GS: 86/81

LG 76-Rodger Saffold (6-5, 325, 11th Year, Indiana) - The former second-round pick was signed in 2019 as an unrestricted free agent from the Rams. He started every game at left guard in 2019, his second consecutive season to do so.

2020 G/GS: 1/1, Career G/GS: 131/128

C 60-Ben Jones (6-3, 308, 9th Year, Georgia) - Added as an unrestricted free agent in 2016, the former fourth-round pick played in 64 games in four previous seasons with the Houston Texans. He started 63 of 64 possible games during his first four seasons in Tennessee.

2020 G/GS: 1/1, Career G/GS: 128/107

RG 64-Nate Davis (6-3, 316, 2nd Year, Charlotte) - The 2019 third-round pick appeared in 41 games with 37 starts at Charlotte. As a rookie, he started 12 contests at right guard.

2020 G/GS: 1/1, Career G/GS: 14/13

RT 71-Dennis Kelly (6-8, 321, 9th Year, Purdue) - The former fifth-round pick was acquired in a 2016 trade with the Eagles. In his first four seasons in Tennessee, he played in 58 games, with five starts at right tackle in 2018 and four starts at left tackle in 2019.

2020 G/GS: 1/1, Career G/GS: 89/32

WR 10-Adam Humphries (5-11, 195, 6th Year, Clemson) - After entering the NFL as a rookie free agent, Humphries played four seasons in Tampa Bay before signing with the Titans in 2019. He appeared in 12 games in his first season in Tennessee, totaling 37 receptions for 374 yards and two scores.

Receivin	<u> </u>	G	GS	Rec	rus	<u> </u>	vg	Lg	עו		
2020		1	0	6	47	7	7.8	10	0		
Career		73	20	262	2,750	10	0.5	51	11		
Returns	PR	FC	Yds	Avg	Lg	TD	KR	Yds	Avg	Lg	TD
Returns 2020	PR 0	FC 0	Yds 0	Avg -	Lg -	TD 0	KR 0	Yds 0	Avg -	Lg -	TD 0

WR 11-A.J. Brown (6-1, 226, 2nd Year, Mississippi) - The second-round pick led all rookie receivers in 2019 with 1,051 receiving yards and ranked second in the NFL in receiving average (20.2). No NFL player had more receiving yards than him (605) over the final six games of 2019.

	G	GS	Rec	Yds	Avg	Lg	10
2020	1	1	5	39	7.8	12	0
Career	17	12	57	1,090	19.1	91	8

QB 17-Ryan Tannehill (6-4, 217, 9th Year, Texas A&M) - Acquired via trade from Miami in 2019, Tannehill took over the starting role for the Titans in Week 7. He was named to his first Pro Bowl after leading the NFL in passer rating (117.5) and passing average (9.6).

	G	GS	Att	Cmp	Pct	Yds	TD	Int	Lg	Sk	Rate
2020	1	1	43	29	67.4	249	2	0	23	1	97.9
Career	101	99	3,240	2,059	63.5	23,425	147	81	91	280	89.9

RB 22-<u>Derrick Henry</u> (6-3, 247, 5th Year, Alabama) - The 2016 second-round pick and former Heisman winner led the Titans in rushing in 2017 (744 yards) and 2018 (1,059). In 2019, he earned Pro Bowl honors and won the NFL rushing title (1,540), followed by 446 playoff rushing yards.

			0	, ,	,,		,		,	0	,	
	G	GS	Att	Yds	Avg	Lg	TD	Rec	Yds	Avg	Lg	TD
2020	1	1	31	116	3.7	13	0	3	15	5.0	6	0
Career	63	32	835	3 949	47	99	38	60	593	99	75	3

OFFENSIVE RESERVES

FB 31-Khari Blasingame (6-0, 233, 2nd Year, Vanderbilt) - Originally an undrafted free agent with the Vikings, he was signed by the Titans off Minnesota's practice squad during the 2019 campaign.

	G	GS	Att	Yds	Avg	Lg	TD	Rec	Yds	Avg	Lg	TD
2020	1	0	0	0	-	0	0	1	5	5.0	5	0
Career	7	3	0	0	-	0	0	5	59	11.8	24	0

G/C 75-Jamil Douglas (6-4, 309, 3rd Year, Arizona State) - Douglas arrived on the Titans practice squad in 2018 after previous experience with the Dolphins, Patriots, Falcons and Colts. He was a fourth-round pick with Miami in 2015.

2020 G/GS: 0/0, Career G/GS: 32/11

RB 32-<u>Darrynton Evans</u> (5-10, 203, Rookie, Appalachian State) - The third-round pick was a two-time All-Sun Belt first-team selection and was the conference's Offensive Player of the Year in 2019. He finished his collegiate career with 2,884 rushing yards, 4,642 all-purpose yards and 34 total touchdowns in three total seasons (2016, 2018-19).

G	GS	Att	Yds	Avg	Lg	TD	Rec	Yds	Avg	Lg	<u>TD</u>
'20/Career 0	0	0	0	-	-	0	0	0	-	-	0

TE 86-Anthony Firkser (6-2, 246, 3rd year, Harvard) - The former undrafted free agent appeared in a career-high 15 games in 2019.

	G	GS	Rec	Yds	Avg	Lg	TD
2020	1	0	2	5	2.5	6	0
Career	28	1	35	434	12.4	39	2

TE 85-MyCole Pruitt (6-2, 245, 5th year, Southern Illinois) - Pruitt was signed off Houston's practice squad in September 2018 after previous stints with the Vikings and Bears. He played in 31 games in his first two seasons in Tennessee, totaling 15 catches for 192 yards and two scores.

	G	GS	Rec	Yds	Avg	Lg	TD
2020	1	1	1	1	1.0	1	1
Career	53	15	28	295	10.5	42	3

WR 14-Kalif Raymond (5-8, 182, 3rd Year, Holy Cross) - After joining the Titans practice squad in 2018, he posted career highs with nine catches, 170 receiving yards and a touchdown in 2019.

g	G	GS	Rec	Yds	5 A	vg	Lg	שו		
	1	0	0	C)	-	-	0		
	21	1	10	182	2 18	3.2	52	1		
PR	FC	Yds	Avg	Lg	TD	KR	Yds	Avg	Lg	TD
PR 3	FC	Yds 19	Avg 6.3	Lg 11	TD 0	KR	Yds 19	Avg 19.0	Lg 19	TD 0
	9	1	1 0	1 0 0	1 0 0 0	1 0 0 0	1 0 0 0 -	1 0 0 0	1 0 0 0 0	1 0 0 0 0

T 70-Ty Sambrailo (6-5, 311, 6th Year, Colorado State) - The former second-round pick spent his first five NFL seasons with the Broncos (2015-16) and Falcons (2017-19), appearing in 57 games with 13 starts in that time. He was added by the Titans as a free agent in 2020. 2020 G/GS: 1/0, Career G/GS: 58/13

QB 5-Logan Woodside (6-1, 213, 1st Year, Toledo) - Originally a seventh-round draft pick with Cincinnati in 2018, he spent time on the practice squad as a rookie with the Titans in 2018 and re-signed in 2019. He spent the entire 2019 campaign on practice squad/injured list.

	G	GS	Att	Cmp	Pct	Yds	TD	Int	Lg	Sk	Rate
2020	0	0	0	0	-	0	0	0	-	0	-
Career	0	0	0	0	_	0	0	0	-	0	-

SPECIALISTS

P 6-Brett Kern (6-2, 214, 13th Year, Toledo) - Claimed off waivers from the Broncos during the 2009 season, he was named to the Pro Bowl in 2017, 2018 and 2019. He is the franchise's career and single-season leader (2017) in both gross and net punting average.

	G	Punt	Blk	Yds	Avg	Lg	TB	120	NetAvg
2020	1	4	0	204	51	66	0	2	47.0
Career	193	916	5	42,132	46	79	54	357	40.4

K 3-Stephen Gostkowski (6-1, 215, 15th Year, Memphis) - Signed by the Titans on Sept. 3, the four-time Pro Bowler and three-time Super Bowl champion played 14 seasons in New England, where he became the team's all-time leading scorer (1,775 points). Through 2019, his 87.4 field goal percentage (374 of 428) ranked fifth in NFL history.

	G	FGM	FGA	Pct	Lg	XPM	XPA	Pts Pts	
2020	1	1	4	25.0	25	1	2	4	
Career	205	375	432	86.8	62	654	666	1,779	

REGULAR TITANS LINEUP

DEFENSIVE STARTERS

DE	94-Jack Crawford (6-5, 274, 9th Year, Penn State) - The London native
	was signed as an unrestricted free agent in 2020 after spending his first
	eight seasons with Oakland (2012-13), Dallas (2014-16) and Atlanta
	(2017-19). He did not miss a game (15 total starts) from 2018-19.

	GP	GS	Tackle	Sack	TFL	QBP	Int	PD	FF	FR	
2020	1	0	0	0.0	0	0	0	0	0	0	
Career	94	26	132	16.0	22	NA	1	4	2	0	

90-DaQuan Jones (6-4, 322, 7th Year, Penn State) - The 2014 fourthround pick started every contest from 2015-16 and 2018-19. He set career highs in 2019 with 21 quarterback pressures and three passes defensed.

	GP	GS	Tackle	Sack	TFL	QBP	Int	PD	FF	FR
2020	1	1	2	0.0	0	0	0	0	0	0
Career	84	78	234	7.0	11	70	0	4	1	2

98-Jeffery Simmons (6-4, 305, 2nd Year, Mississippi State) - The twotime All-SEC selection and 2019 19th overall draft pick registered two sacks in nine regular season games as a rookie.

	GP	GS	Tackle	Sack	TFL	QBP	Int	PD	FF	FR
2020	1	1	4	0.0	0	0	0	0	0	1
Career	10	8	44	2.0	2	14	Ο	1	0	1

OLB 99-Jadeveon Clowney (6-5, 255, 7th Year, South Carolina) - The former first-overall draft pick (2014, Houston) joined the Titans a week prior to the start of the season. A three-time Pro Bowl selection, his career stats during his first six NFL seasons included 32 sacks, 71 tackles for loss and nine forced fumbles in 75 games.

	GP	GS	Tackle	Sack	TFL	QBP	Int	PD	FF	FR
2020	1	1	3	0.0	1	1	0	0	0	0
Career	76	67	175	32.0	72	193	1	14	9	7

54-Rashaan Evans (6-2, 232, 3rd Year, Alabama) - Drafted 22nd overall in 2018, he played in 15 games with seven starts as a rookie. In 2019, he led the team with 139 tackles and 11 tackles for loss.

	GP	GS	Tackle	Sack	TFL	QBP	Int	PD	FF	FR
2020	1	1	1	0.0	0	0	0	0	0	0
Career	32	24	203	2.5	13	17	0	4	0	1

55-Jayon Brown (6-0, 226, 4th Year, UCLA) - The 2017 fifth-round pick appeared in 46 games in his first three seasons. After posting six sacks in 2018, he set career highs in 2019 with 117 tackles (third on team) and nine passes defensed.

	GP	GS	Tackle	Sack	TFL	QBP	Int	PD	FF	FR
2020	1	1	5	0.0	1	0	0	0	0	0
Caroor	17	24	206	0.5	12	21	2	20	2	2

98-Harold Landry III (6-2, 252, 3rd Year, Boston College) - The 41st overall draft pick in 2018 started all 16 games in 2019 and led the team with nine sacks. His 28 quarterback pressures in 2019 ranked second.

	GP	GS	Tackle	Sack	TFL	QBP	Int	PD	FF	FR
2020	1	1	4	0.0	1	2	0	0	0	0
Career	32	20	131	13.5	7	48	1	3	2	2

21-Malcolm Butler (5-11, 190, 7th Year, West Alabama) - Butler signed with the Titans in 2018 after spending his first four NFL seasons with New England, where he won two Super Bowls and earned two Pro Bowl bids. He was placed on injured reserve after nine games in 2019.

	GP	GS	Tackle	Sack	TFL	QBP	Int	PD	FF	FR
2020	1	1	3	0.0	0	0	0	0	0	0
Career	85	69	293	3.0	NA	NA	13	70	5	2

24-Kenny Vaccaro (6-0, 214, 8th Year, Texas) - The Saints' former firstround pick was signed by the Titans as a free agent in August 2018. In his second season in Tennessee, his totals included 16 starts, 104 tackles and one interception.

	GP	GS	Tackle	Sack	TFL	QBP	Int	PD	FF	FR
2020	1	1	6	0.0	1	0	0	1	0	0
Career	98	97	662	10.5	NA	NA	10	40	5	3

31-Kevin Byard (5-11, 212, 5th Year, Middle Tennessee State) - The 2016 third-round pick appeared in all 64 games with 55 starts during his first four seasons. He had five interceptions in 2019, and his 17 total interceptions from 2017-19 were the most in the NFL.

	GP	GS	Tackle	Sack	TFL	QBP	Int	PD	FF	FR
2020	1	1	9	0.0	0	0	0	1	1	0
Career	65	56	346	3.0	11	11	17	43	1	2

СВ 33-Johnathan Joseph (5-11, 186, 15th Year, South Carolina) - The twotime Pro Bowl selection arrived in Tennessee with 31 career interceptions and 194 passes defensed in 14 seasons with the Cincinnati Bengals (2006-10) and Houston Texans (2011-19).

	GP	GS	Tackle	Sack	TFL	QBP	Int	PD	FF	FR
2020	1	1	2	0.0	0	0	0	0	0	0
Career	201	187	752	0.0	13	2	31	194	7	5

DEFENSIVE RESERVES

OLB 44-Vic Beasley Jr. (6-3, 246, 6th Year, Clemson) - After spending five seasons in Atlanta, the former first-round pick signed with the Titans as an unrestricted free agent in 2020. He totaled 37.5 sacks in 78 games with the Falcons, including eight sacks in 2019.

	GP	GS	lackie	Sack	IFL	QBP	Int	טץ	FF	FK
2020	0	0	0	0.0	0	0	0	0	0	0
Career	78	60	156	37.5	36	NA	1	12	11	2

OLB 40-Kamalei Correa (6-3, 241, 5th Year, Boise State) - The second-round pick was acquired in August 2018 in a trade with Baltimore, where he played in 25 games in two seasons. After 3.5 sacks in 2018, he set career highs with five starts and five sacks in 2019.

		GP	GS	Tackle	Sack	TFL	QBP	Int	PD	FF	<u>FR</u>
2	020	1	0	2	0.0	0	2	0	0	0	0
C	areer	55	13	77	8.5	NA	NA	0	4	2	1

CB 26-Kristian Fulton (5-11, 197, Rookie, Louisiana State) - The secondround pick appeared in 28 games for the Tigers, totaling 65 tackles, 25 passes defensed and two interceptions. As a senior in 2019, he started all 15 games for the national champions and earned second-team All-SEC recognition by the Associated Press.

GP	GS	Tackle	Sack	TFL	QBP	Int	PD	FF	FR
'20/Career 1	0	4	0.0	0	0	0	0	0	0

DB 37-Amani Hooker (5-11, 210, 2nd Year, lowa) - The fourth-round pick in 2019 played in all 16 games as a rookie, appearing on special teams and on defense in sub packages.

	GP	GS	Tackle	Sack	TFL	QBP	Int	PD	FF	FR
2020	1	0	0	0.0	0	0	0	0	0	0
Career	4	0	3	0.0	0	0	Ω	Ω	0	0

DB 35-Chris Jackson (5-10, 193, Rookie, Marshall) - The seventh-round pick started 48 games during a four-year collegiate career. His 45 passes defensed rank first in Marshall history, and he added 189 tackles and seven interceptions.

GP	GS	Tackle	Sack	TFL	QBP	Int	PD	FF	FR
'20/Career 1	0	1	0.0	0	0	0	0	0	0

ILB 51-David Long Jr. (5-11, 227, 2nd Year, West Virginia) - As a rookie in 2019, the fifth-round pick appeared in 14 games during the regular season and all three playoff contests (one start).

	GP	GS	Tackle	Sack	TFL	QBP	Int	PD	FF	FR
2020	1	0	2	0.0	1	0	0	0	0	0
Career	15	0	17	0.0	3	0	0	1	1	0

97-Isaiah Mack (6-1, 299, 2nd Year, Chattanooga) - As an undrafted rookie in 2019, Mack appeared in 13 games with one start.

	GP	GS	Tackle	Sack	TFL	QBP	Int	PD	FF	FR
2020	1	0	0	0.0	0	0	0	0	0	0
Career	14	1	11	1.5	0	8	0	0	0	1

OLB 50-Derick Roberson (6-3, 250, 2nd Year, Sam Houston State) - As an undrafted free agent in 2019, he spent most of his rookie year on the practice squad before finishing the season on the 53-man roster.

•				_						
	GP	GS	Tackle	Sack	TFL	QBP	Int	PD	FF	FR
2020	0	0	0	0.0	0	0	0	0	0	0
Career	3	0	4	3.0	0	0	0	0	0	0

TD





Week 1: Titans 16, Broncos 14 Monday, Sept. 14, 2020 • 8:20 p.m. MT • Empower Field at Mile High

CAME DECAD

In Week 1 of the 2020 NFL season, the Titans traveled to Denver to take on the Broncos on Monday Night Football. Tennessee won by a score of 16-14.

Denver got on the board first with a 10-play, 63-yard scoring drive. Broncos RB **Melvin Gordon III** and QB **Drew Lock** each rushed for a first down, and Lock tossed a 12-yard pass to Broncos WR **Jerry Jeudy** to help move the chains. Ultimately, Lock connected with Broncos TE **Noah Fant** for a nine-yard score and an early 7-0 lead.

In the second quarter at the Denver 21-yard line, Lock tossed a two-yard pass to Gordon III, but S **Kevin Byard** forced a fumble and the ball was recovered by DL **Jeffery Simmons**. Tennessee took possession and capitalized on the turnover. RB **Derrick Henry** contributed 13 yard on the ground as QB **Ryan Tannehill** hit TE **MyCole Pruitt** for a one-yard touchdown to tie the game, 7-7.

On the ensuing Denver drive, the Broncos drove into Titans territory but were denied a score. On first-and-goal at the Tennessee two-yard line, Broncos RB **Phillip Lindsay** gained one yard on the ground, but Denver was stopped on the following three downs. On fourth down, Lock tossed a shovel pass to Broncos TE **Jake Butt**, who was taken down by Simmons and DL **DaQuan Jones** for no gain to preserve the score.

In the second half, the Titans took the lead with a 15-play, 82-yard scoring drive. Tannehill completed two first-down passes to WR Corey Davis, one to WR Adam Humphries, and Henry added one rushing first down before Tannehill threw a one-yard touchdown pass to TE Jonnu Smith. The extra point attempt was no good as the Titans pulled ahead, 13-7. The Broncos responded on the ensuing possession with a scoring drive of their own. Gordon III rushed for a gain of 25, and Jeudy contributed a 21-yard reception before Gordon ran in a one-yard score as the Broncos retook the lead, 14-13.

Late in the fourth quarter, the Titans offense moved efficiently down the field for an 83-yard scoring drive that took 2:48 to complete. With 17 seconds remaining in regulation, K Stephen Gostkowski tacked on a 25-yard field goal to put the Titans ahead, 16-14. Tennessee's defense preserved the score and the Titans opened up the season with a primetime victory.

SCORING					
	1	2	3	4	Final
Tennessee	0	7	0	9	16
Denver	7	0	0	7	14

TEAM	SCORING PLAY	TIME	
Broncos	N.Fant 9 yd. pass from D.Lock (B.McManus kick)	1-0:26	
Titans	M.Pruitt 1 yd. pass from R.Tannehill (S.Gostkowski kick)	2-9:21	
Titans	J.Smith 1 yd. pass from R.Tannehill (kick failed, wl)	4-13:49	
Broncos	M.Gordon 1 yd. run (B.McManus kick)	4-9:08	
Titans	S.Gostkowski 25 yd. Field Goal	4-0:17	

Missed FGs: S. Gostkowski 47WR, 44B, 42WL

Attendance: 0 Time of Game: 3:06

Weather: 79°, Mostly Clear, Wind SE 10 mph

Referee: Scott Novak

CLICK TO WATCH HIGHLIGHTS



TEAM STATISTICS

	Titans	Broncos
TOTAL FIRST DOWNS	26	19
THIRD DOWN EFFICIENCY	7-16-44%	3-9-33%
FOURTH DOWN EFFICIENCY	1-1-100%	0-1-0%
TOTAL NET YARDS	377	323
Plays - Avg.	78-4.8	59-5.5
NET YARDS RUSHING	130	107
Rushes - Avg.	34-3.8	26-4.1
NET YARDS PASSING	247	216
Sacks - Yards Lost	1-2	0-0
PASS ATT-COMP-INT	43-29-0	33-22-0
PUNTS - Avg.	4-51.0	5-46.4
Net Punting Average	47.0	42.6
PUNT RETURNS - Yards	3-19	2-16
KICKOFF RETURNS - Yards	1-19	0-0
INTERCEPTIONS - Yards	0-0	0-0
PENALTIES Number and Yards	5-37	5-56
FUMBLES - Lost	0-0	4-1
TOUCHDOWNS	2	2
EXTRA POINTS Made-Attempts	1-2	2-2
RED ZONE EFFICIENCY	2-3-67%	2-3-67%
GOAL TO GO EFFICIENCY	2-2-100%	1-2-50%
SAFETIES	0	0
GIVEAWAYS	0	1
TAKEAWAYS	1	0
TIME OF POSSESSION	32:40	27:20

TITANS STARTERS	BRO	NC	OS STARTERS	3				
OFFENSE	DEFEN	ISE	OFF	ENS	E	DEFE	NSE	
WR 84 C.Davis	DB 3	35 C.Jackso	on LT	72	G.Bolles	DE	96	S.Harris
TE 81 J.Smith	NT 9	0 D.Jones	LG	66	D.Risner	NT	98	M.Purcell
LT 77 T.Lewan	DT 9	98 J.Simmo	ns C	79	L.Cushenberr	yDE	99	J.Casey
RT 76 R.Saffold	OLB 9	99 J.Clowne	ey RG	61	G.Glasgow	SLB	97	J.Attaochu
C 60 B.Jones	ILB 5	54 R.Evans	RT	68	E.Wilkinson	WLB	55	B.Chubb
RG 64 N.Davis	ILB 5	55 J.Brown	TE	87	N.Fant	ILB	45	A.Johnson
RT 71 D.Kelly	OLB 5	8 H.Landry	/ WR	81	T.Patrick	ILB	47	J.Jewell
TE 85 M.Pruitt	CB 3	33 J.Joseph	n RB	25	M.Gordon	LCB	21	A.Bouye
WR 11 A.Brown	SS 2	24 K.Vacca	ro QB	3	D.Lock	RCB	29	B.Callahan
QB 17 R.Tannehill	FS 3	31 K.Byard	WR	17	D.Hamilton	SS	22	K.Jackson
RB 22 D.Henry	CB 2	21 M.Butler	RB	30	P.Lindsay	FS	31	J.Simmons

TITANS	INDIVIDUAL	STATISTICS

Yds

R.Tannehill		3	14	4.7		11	0
Total		34	130	3.8		13	0
Passing	Att	Cmp	Yds	TD	Lg	IN	Rt
R.Tannehill	43	29	249	2	23	0	97.9
Total	43	29	249	2	23	0	97.9
Receiving		No	Yds	Avg		Lg	TD
C.Davis		7	101	14.4		23	0
A.Humphries		6	47	7.8		10	0
A.Brown		5	39	7.8		12	0
J.Smith		4	36	9.0		22	1
D.Henry		3	15	5.0		6	0
A.Firkser		2	5	2.5		6	0
K.Blasingame		1	5	5.0		5	0
M.Pruitt		1	1	1.0		1	1
Total		29	249	8.6		23	2
Interceptions		No	Yds	Avg		Lg	TD
None							

Leading Tacklers (Press Box Totals)

K. Byard 9-8-1; K. Vaccaro 6-5-1; J. Brown 5-3-2

Sacks: None

Rushing

D.Henry

FF: K. Byard 1; J. Kalu 1 FR: J. Simmons 1

BRONCOS INDIVIDUAL STATISTICS

Rushing	Att	Yds	Avg	Lg	TD
M.Gordon	15	78	5.2	25	1
P.Lindsay	7	24	3.4	10	0
D.Lock	3	5	1.7	3	0
R.Freeman	1	0	0.0	0	0
Total	26	107	4.1	25	1
B	A., O.		TD .		ъ.

Passing	Att	Cmp	Yds	TD	Lg	IN	Rt
D.Lock	33	22	216	1	31	0	95.0
Total	33	22	216	1	31	0	95.0

Receiving	No	Yds	Avg	Lg	TD
N.Fant	5	81	16.2	31	1
J.Jeudy	4	56	14.0	25	0
T.Patrick	4	29	7.3	15	0
M.Gordon	3	8	2.7	8	0
D.Hamilton	1	18	18.0	18	0
R.Freeman	1	12	12.0	12	0
P.Lindsay	1	11	11.0	11	0
T.Cleveland	1	7	7.0	7	0
J.Butt	1	0	0.0	0	0
N.Vannett	1	-6	-6.0	-6	0
Total	22	216	9.8	31	1

interceptions	INO	Tus	Avy	
None				

Leading Tacklers (Press Box Totals)

A. Johnson 12-8-4; B. Callahan 8-6-2; J. Jewell 8-5-3

Sacks: J. Attaochu 1 FF: None FR: None

Page 16 of 100

NOTES FROM LAST WEEK'S GAME

TEAM NOTES

- The Titans improved the franchise's <u>all-time Kickoff Weekend record to 32-29</u>, including a 12-10 Kickoff Weekend record in the Titans era (since 1999).
- The Titans earned their <u>second consecutive Week 1 victory</u>. They won at Cleveland in their 2019 opener.
- The Titans earned the <u>franchise's first win at Denver</u> since the Oilers won at Mile High on Oct. 4, 1987.
- > The Titans won time of possession against the Broncos by more than five minutes—32:40 to 27:20.
- ➤ The Titans offense converted <u>43.8 percent on third down</u>—seven conversions on 16 attempts.
- In the second quarter, the defense produced a goal-line stand, stopping the Broncos on fourth-and-goal from the one-yard line, when tight end Jake Butt was tackled by Jeffery Simmons and DaQuan Jones for no gain on a pass from Drew Lock. The Broncos originally had a first-and-goal from the two-yard line.
- The Titans defense limited the Broncos offense to three total yards in the third quarter. The Titans offense had 101 yards in the third stanza.
- For the second consecutive regular season game, dating back to the 2019 finale at Houston, the Titans had a 100-yard rusher (116 by Derrick Henry) and a 100-yard receiver (101 by Corey Davis).
- The offense converted touchdowns on both of its goal-to-go possessions and two of its three possessions in the red zone.
- The 9:20 p.m. CDT kickoff time was the <u>latest kickoff time for any regular season or postseason game</u> played by the franchise in its "Titans era" (1999-present).
- The game was played at Empower Field at Mile High without fans in the stadium due to COVID-19 restrictions.

WR A.J. BROWN

Posted <u>five receptions for 39 yards</u>. It was his 17th consecutive regular season game to begin his career with at least one reception.

S KEVIN BYARD

- Recorded his first career forced fumble in the second quarter on a reception by **Melvin Gordon III**. The ball was recovered at Denver's 23-yard line by defensive lineman **Jeffery Simmons**, and the offense scored a touchdown on the ensuing drive.
- Led the defense with nine tackles and added a pass defensed.

OLB JADEVEON CLOWNEY

Made his <u>debut in a Titans uniform</u> and totaled three tackles, including a tackle for loss.

WR COREY DAVIS

- Led the team with seven receptions and 101 receiving yards, including a long reception of 23 yards in the second quarter. His reception total tied for the second-highest number of his career, and his yardage total ranked third in his career.
- Contributed a <u>nine-yard catch for a first down during the game-winning scoring drive</u> late in the fourth quarter.
- Recorded the eighth 100-yard receiving game in franchise history by a player in a Week 1 road game. It was the team's second consecutive Week 1 game with such a performance after A.J. Brown recorded 100 yards at Cleveland in the 2019 season opener.



K STEPHEN GOSTKOWSKI

- Made his debut in a Titans uniform.
- Made the game-winning 25-yard field goal with 17 seconds remaining in the fourth quarter to notch his 10th career game-winning field goal (ninth in the regular season).

RB DERRICK HENRY

- Rushed for 116 yards on 31 carries to notch his 14th career 100-yard rushing game (regular season and playoffs).
- ➢ Became the fourth player in franchise history to record 10 consecutive regular season games with at least 80 scrimmage yards. He had 131 scrimmage yards against the Broncos—116 rushing and 15 receiving—to join Chris Johnson (12 games from 2009 to 2010), Eddie George (10 games in 1998) and Billy Cannon (10 games from 1961 to 1962) as the only franchise players to accomplish the feat. The only active NFL streak better than Henry's is owned by Carolina Panthers running back Christian McCaffrey, who is currently riding an 11-game stretch of 80-yard scrimmage games after Week 1.
- Dating back to Nov. 10, 2019, he has <u>eight 100-yard rushing games in his 10 most recent games</u>, including six 100-yard efforts in the regular season and two in the postseason.
- His 31 attempts made up the third-highest total of his career in the regular season.

WR ADAM HUMPHRIES

- Finished second on the team with six receptions and 47 receiving yards. He had two receptions for 14 yards during the game-winning drive in the fourth quarter.
- Find his high mark for number of receptions in a Titans uniform. He had two such performances in 2019, his first season with the club.

DB CHRIS JACKSON

Became the franchise's <u>first rookie drafted in the seventh round or later to start a Week 1 game since Sept. 10, 1989</u>, when Oilers ninth-round rookie tight end Bob Mrosko started at Minnesota. Jackson registered one tackle in the contest.

NOTES FROM LAST WEEK'S GAME

Week 2: Titans vs. Jaguars



P BRETT KERN

- Became the seventh player in franchise history to play in 12 seasons with the organization, joining Bruce Matthews (1983-2001), Elvin Bethea (1968-1983), Brad Hopkins (1993-2005), Gregg Bingham (1973-1983), Mike Munchak (1982-1993) and Craig Hentrich (1998-2009). Kern is the first to accomplish the feat exclusively in the "Titans era" (1999-present).
- Punted four times at Denver for a 51.0-yard gross average and a 47.0yard net average with two punts inside the 20, including a long punt of 66 yards to help pin the Broncos inside their 10-yard line in the second quarter.

TE MYCOLE PRUITT

Caught a one-yard touchdown pass from Ryan Tannehill in the second quarter on his only reception of the game. It was his third career touchdown reception.

DL JEFFERY SIMMONS

Recorded his first career fumble recovery in the second quarter on a reception by Melvin Gordon III (fumble forced by Kevin Byard). He recovered the ball at Denver's 23-yard line, and the offense scored a touchdown on the ensuing drive. He also totaled four tackles in the contest.

TE JONNU SMITH

- Totaled four receptions for 38 yards, including a one-yard touchdown reception on a pass on fourth-and-goal from Ryan Tannehill in the fourth quarter. It was his ninth career touchdown reception.
- Recorded a 22-yard reception on a screen play in the first quarter.

QB RYAN TANNEHILL

- Improved his record to 10-4 as a starter with the Titans, including playoffs.
- Improved his career record as a starter in season openers to 5-2.
- Finished with a 97.9 passer rating after completing 29 of 43 passes for 249 yards with two touchdowns and no interceptions. He also rushed for 14 yards on three attempts.
- Registered his 17th career game-winning drive and his fourth as a member of the Titans. On the team's final drive, which ended with the go-ahead 25-yard field goal by Stephen Gostkowski, Tannehill completed five of seven attempts for 40 yards.
- His two touchdown passes included a two-yard pass to tight end MyCole Pruitt in the second guarter and a one-yard touchdown toss to tight end Jonnu Smith in the fourth quarter.
- Extended his streak to 11 consecutive regular season games with at least one touchdown pass, the longest streak by a Titans quarterback since Steve McNair set the franchise record from 2001 to 2002 with a streak of 23 consecutive games with a touchdown pass.
- Extended his streak to eight consecutive regular season games with at least two touchdown passes, which is the best streak of his career (five in 2015) and tied for the best such streak in franchise history. He tied Marcus Mariota's record, which was set in 2016.
- His 43 passing attempts were his most in a game since Sept. 18, 2016, when he attempted 45 passes as a member of the Miami Dolphins against the New England Patriots.

SELECT TITANS POSTGAME OUOTES

MONDAY, SEPT. 14, 2020

HEAD COACH MIKE VRABEL

(on if he had any second thoughts about letting kicker Stephen Gostkowski attempt the game-winning field goal)

No. They did obviously, because they weren't using their timeouts. They were banking on him missing. We've all got to do our job. It's not on just one player. We'll get this stuff fixed. We've got a lot of faith in our players. We're excited to get out of here with a win, this is a tough place to play.

(on the defensive stands in the fourth quarter)

To come back and let them answer after we had scored that touchdown, I give our defense a lot of credit. All night they kept battling. It's not great, but again, it was hard-fought and I think sometimes the tougher it gets, the better we are. We can embrace those types of games and win those tight football games.

(on the decision to have three outside linebackers active on gameday and if he liked the production he saw today)

Every week we see who's healthy and that's where we were today. Jack (Crawford) helped us a little bit on first and second down. We have to watch the tape and see how we played and see what we did. There are a lot of things that we'll have to correct to get better against Jacksonville.

(on Stephen Gostkowski's missed kicks)

We all have a job to do, and I'm very confident that that will get corrected. Again, like I said earlier, it's not all one guy. Whether there's some push and snap, we've got to make them. That's a whole operation. That was one of the keys to the game, the field goal block unit. Fortunately for us, it didn't cost us.

(on quarterback Ryan Tannehill's poise today)

Yeah, huge drive there late. We just stayed together and I thought Corey (Davis) was fantastic. They pressured us the one time which kind of got us. Then late there, to be able to move the ball down and grind out some clock and some yards to get us down there into chip-shot range, was huge. We've got a lot of faith in Ryan (Tannehill) to get us in the right play and operate our offense.

(on the performance by wide receiver Corey Davis and if he feels this was one of Davis' better games)

Absolutely. I'm really proud of his effort to get himself to this game. I think admittedly, he's probably not at 100 percent, but I was happy to present him with a game ball in there in front of the team for his effort, toughness and Week 2: Titans vs. Jaguars Page 18 of 100

Telliessee Halls.com/w

SELECT TITANS POSTGAME QUOTES

competitiveness.

(on running back Derrick Henry and committing to the run game)

I think that's what you have to do. That's a good defense. I think if you start dropping back and throwing all over the place – that is an excellent defense. We came out here and didn't score last year. They're well-coached and have got really good players. This was a good test off the bat for all of us.

(on the fourth quarter delay of game penalty and if he was considering going for it there)

Yeah, just kind of felt like at that point in time that the timeouts were going to be critical. We didn't like our operation, and at that point in time we just felt like if we couldn't get out there and do it efficiently, that we should just take the delay and punt it and play defense, and see if we couldn't do what we did here at the end of the game.

(on the importance of keeping timeouts to have late in the game)

That's the thing. Those things, they're the golden ticket. To be able to keep them allows you a lot of flexibility down the stretch obviously to challenge plays, but also to use the entire field and to be able to manage the clock and do what we did.

(on linebacker Rashaan Evans being ejected)

Yeah, it does (hurt). We have to use great decisions. We talk about this when it's penalties and keeping our composure at the end of the play. We try to practice that that if those things happen in practice, you're out of a game. When you throw a punch, that's what happens. You hurt the team, and I think he'll learn from it.

(on what defensive back Chris Jackson has done to earn his playtime today)

He's been available. He's been able to practice almost every day. I think he missed a day or two throughout camp, so when you're available and you can go out and practice, you earn reps and opportunities.

(on how much he feels the team needs to clean up going forward)

A lot. I don't know how many penalties we had, I think there – five maybe. I think that there are always things to clean up, and more so now than ever. We've got to do it quickly with a long flight and a quick turnaround.

(on practicing ball disruption drills during the week and seeing that carry over in today's game)

That's the nature of this game. When you practice a certain way you have the ability to build confidence. Practice carries over to the game. When you're in traffic and you're a receiver, you have to go attack the football. I thought Corey (Davis) exemplified that. We still need to create more turnovers and do some more of those things on defense. But again, any time we can attack the football out in front of our eyes and be strong with the catch, those are great things.

(on if the plan was to get Corey Davis involved early or if those plays were just the open reads)

I think a lot of those things are just kind of where the read takes us. Corey (Davis) does a lot of dirty work in there, so to be able to get him out on some of those play-action passes proved to be helpful tonight.

(on if the Broncos not taking timeouts on the game-winning drive impacted how he managed the situation)

Yeah, I think at that point in time it was, 'Let's just get it down here close enough and take care of the football and win the football game with a field goal.' I've got a lot of confidence, I coached Stephen (Gostkowski) early on and I think after whatever miss, I said, 'Hey, you're going to have an opportunity to win this game. I know you will, and you're going to make the most of it.'

(on holding Broncos tight end Noah Fant without a catch in the second half)

Just an awareness and understanding, and playing correct leverage. There are a lot of things we've got to get fixed defensively, but Week One is always difficult. It's a great challenge, so hopefully we can watch the film and learn from it and understand what we need to do better to continue to win.

(on if his past experiences with Stephen Gostkowski impacted his

decision to allow Gostkowski to attempt what became the gamewinning field goal)

Yeah, I just kind of know. I mean, you have to. It's like sitting there and being like, 'It's been red ten times so I'm going to bet black because it's been red ten times.' It doesn't work that way. I just felt like we were going to be able to make the field goal and that that was the right play. That's the proper way to approach it, and everyone did their job on the last one.

QUARTERBACK RYAN TANNEHILL

(on the importance of keeping his composure when circumstances favor the opponent)

I mean, it wasn't pretty. We didn't come out and execute the way we wanted to for the length of the football game, but we battled and the guys keep battling. We fought through a lot of adversity and we found a way to win in the end. When we needed to put points up, we found a way to do it. I'm proud of the guys and how we battled through that adversity.

(on his confidence in kicker Stephen Gostkowski making the gamewinning field goal after missing earlier in the game)

Yeah, I still had confidence in Stephen (Gostkowski). Being a part of the offense, we want to put that thing in the end zone, and I had opportunity to hit A.J. (Brown). Really not too happy about that. That's a big opportunity we're missing. I had a ton of confidence in Stephen (Gostkowski) regardless of what happened. That guy has made a ton of kicks in his career, and there was no question that he was going to make that.

(on if he adopted a more aggressive mindset after Gostkowski began struggling)

No, I didn't say anything to him. He's a guy that's been doing it for a long time. I had confidence that he was going to be able to come back and make the kick when we needed him. Any time you're in a situation like that you want to get in the end zone, and if not in the end zone, as close as possible to make it a chip-shot field goal. That's our mindset. We had plenty of time to work with. Let's get this thing in the end zone, and if it's not in the end zone, we want to be down there. That way it's an easy field goal.

(on why the offense was disjointed early in the game)

We moved the ball on several drives throughout the night. I wouldn't say it was a struggle to move it. We didn't have the explosive runs that we're used to having. They did a really good job of keeping the runs short on first and second down. Derrick (Henry) was getting the tough yardage inside. He was banging and they were making the tough tackles on him. I have to give a lot of credit to Denver and the way they bottled up everything inside and made it tough yards to gain. We should have been able to gain positive yards. Like I said, we weren't getting those explosive runs that we're used to seeing. We have to give a lot of credit to Denver. I'm sure we will look at the tape and see what we can do next time to create more explosive plays and bigger runs. We were able to move the ball a few times throughout the night. Unfortunately, we didn't capitalize and finish on a couple of them. That'll be an emphasis this week.

(on how he personally views the win)

Obviously we're happy to win. Any win in the NFL is a good win. They don't put any asterisks on them in the win column. It's a win, it's a W and we'll take it. We're 1-0, but we do have a lot to work on and a lot to clean up. I think we're excited. We didn't play the way we wanted to, but we're excited to be able to come back next week and clean up some things and put a good football game together.

(on the team's poise)

We know our guys are going to battle. Obviously, we want to save things up and not be in that situation at the end, but I think we had a lot of confidence going into that drive that we were going to find a way to win. There was no panic on the sideline, not happy about the way things were going, but there was no panic. We had a lot of confidence that we were going to go out and score. In the huddle, everyone just focused on the task at hand, taking it one play at a time. That's what I told the guys, 'Hey, just take it one play at a time. Make one play at a time and we'll march this thing down and win this.' That's exactly what we did.



SELECT TITANS POSTGAME QUOTES

(on the role of wide receiver Corey Davis in today's game)

He was huge. He came up with some huge catches, scores. I'm really proud of the way he went out and battled. Obviously, just dealing with some things throughout the week and being able to go out and make some huge catches for us, successful catches in traffic, big catch and runs as well. I'm really proud of the way Corey (Davis) played. Obviously a talented guy and he made big plays for us.

(on utilizing the run game and if he thinks it impacted the score)

I don't know. We ran a lot of plays and we were feeling it and they were feeling it. I know it went both ways. Like I said, our guys continue to battle, dug down deep and we found a way to win. We found a way to put the ball in the endzone. We got it in the red zone and then get that two-minute drive going, get down in tight, making sure the field goal is receiving. I'm proud of the guys way of pushing through that element of being tired, being short of breath and altitude. We were able to just battle through that and found a way to make the play when it counted.

(on using the run game on the final drive while also having timeouts) It was huge. It gave us a lot of freedom to call what we wanted to call and we had everything on the table at that point. Get down inside the 20, or close to it, and really had the whole playbook open to do what we wanted to do because of timeouts. It was a good job of being able to hold onto those throughout the game and be able to use them at the end.

(on his level of calm in a close game situation)

I try to keep a steady hand. A steady hand drives the ship. Honestly focused and tense, but calm. We can't panic. They make the play, we go to second down. You just have to be able to reset one play at a time, whether it was good or bad. Reset and make the next one. I believe in myself, but the whole offense in that situation, we knew we (had the length) of the field, we knew we were going to have to put a drive together and had to do it one play at a time.

RUNNING BACK DERRICK HENRY

(on Denver's defensive line and on the Titans committing to the run)

That defense is definitely solid. They're stout, they're very good at what they do and we just had to trust in what we do. Keep pounding, and eventually something will open up for us. Just keep trying to make plays and sticking with it. Like I said, they're a good defense so we just had to be physical and stick to our plan, just like they were sticking to theirs.

(on not having fans at the game)

I think once we got going and started playing, I think guys were just locked in and not really worried about the fans. You've got to go out there and do your job. We came out and it was different, but when the game got going, we got to focus on what we needed to do.

(on having a 100-yard rushing game despite having a long carry of 13 yards today)

It definitely was a grind. I was hoping I could pop one, but that wasn't the case. Sometimes that's how the game goes. You've got to grind it out. Like I said, they're a great defense, so we just had to grind and keep pushing forward. That's what we tried to do.

KICKER STEPHEN GOSTKOWSKI

(on if he can celebrate kicking a game-winning field goal when he struggled earlier in the game)

It's tough. It's part of the position. It's definitely an opportunity I didn't deserve but I'm grateful I got it for my team and the guys that went out there and busted their butt. I'd rather we put them in a tough spot. You don't always get that lucky to have a chance to redeem yourself. I'm just happy the guys got to celebrate. I'm disappointed in myself and embarrassed and frustrated, but at the end of the day we won and luckily the guys are happy going home.

(on if he felt like something was off mechanically)

Some of them I felt like I hit well. It's just a frustrating thing. Maybe my timing was off a little bit. I've been kicking pretty well, definitely a lot better than that. It's a very fickle job and it's an easy job when you're doing good and a tough job when you're doing bad. I'm just disappointed in myself that I couldn't bounce back quicker. That's usually something I pride myself on, is on to the next kick. Letting one kick turn into two, obviously it just snowballed from there.

(on what teammates were saying to him on the sideline)

I just got here and come out and play like that. For the guys to still support me and still have my back was pretty cool. That's the cool thing about team sports. You win and lose as a team. Obviously in a position like mine, everyone sees it when you screw up. That's why I was grateful for the opportunity at the end. The guys deserved to win. We're all pros here, we've all had our days but the kicking position, if you miss a couple kicks, the camera follows you around. It can get to a lonely spot but you just need to keep your head high and keep on going.

(on taking his kicking shoe off and putting it back on while seated on the sideline)

I practice without socks all summer so then I started putting them on. I would have taken my pants off to make that last kick to try something different. I wasn't doing very well so I had to switch something up for mental sake. It's just a weird quirk I guess.

(on how he felt during warmups)

I felt good going into the game. I had a strong week of practice and felt good in warmups. The first one I kicked didn't miss by much but that doesn't really matter. I thought I put a good boot on it, maybe just pushed it a little bit. The second one got blocked and I just started to speed up after that. That's on me. I've got to keep my composure and not worry about what else is going on. A lot of kicking is timing and rhythm and doing the same thing over and over again. Hopefully I can get back on track and get my timing and rhythm back.

(on if he anticipated having a chance to kick on the final drive)

Obviously you're hoping for a chance. That's really the only positive play I had all day, so you want some kind of chance to help the team win. I don't shy away from those situations, even when I have an awful game like that. I like being in that moment. I wish I didn't put the team in that situation to get there. Football is a crazy sport and there are a lot of things going on. You have to keep your poise and keep your head up. I'm just happy for the opportunity, even if I didn't deserve it.

(on if he felt he over-compensated after the first two missed kicks)

I don't think so. I think I just ran at the ball too fast. I was aiming down the middle on all of them. It's not like I was trying to move the ball.

(on if his relationship with Head Coach Mike Vrabel is beneficial to know Vrabel will still have confidence in him)

It's hard to answer. I just got to this team and I really wanted to come out and make a strong first impression, and I didn't. The exact opposite. The positive thing is they send you back out there. That's part of the game. I've played for a long time and hopefully this is the last game like that. You have to trust the guys on your team and trust they can go back out and do it, and if they can't you find someone else to do it. I don't think about stuff like that in the moment.

EVP/GENERAL MANAGER JON ROBINSON

Week 2: Titans vs. Jaquars

Video: Titans GM Jon Robinson on Social Justice

Video: Titans All Access recaps the 2020 NFL Draft

Video: Jon Robinson from the 2020 NFL Scouting

Video: Jaimie Robinson's Work with Diabetes Nonprofit JDRF

JDRF Event a Success, with Help of Titans GM Jon Robinson

Jon Robinson was hired as Titans general manager on Jan. 14, 2016 after spending two years as director of player personnel for the Tampa Bay Buccaneers. Nearly one year later, on Jan. 5, 2017, he was promoted to executive vice president/general manager.

In his first four years on the job, the Titans finished with four consecutive 9-7 seasons. It marked the first time the organization produced at least four consecutive winning seasons since a seven-year run of winning records from 1987-1993. The Titans were one of four NFL teams to accomplish the feat from 2016-2019, joining New England, Seattle and Kansas City.

Robinson became only the second general manager in franchise history whose first four teams finished above the .500 mark, joining Mike Holovak (1989-92).

Robinson's work helped the team go from three wins in the season prior to his arrival (2015) to a divisional round playoff finish following the 2017 campaign. He became the fifth general manager in franchise history to have the team in the playoffs within his first two full seasons.

Then, in 2019, the team he constructed advanced to the AFC Championship game. It was the organization's first appearance in the conference title game in 17 seasons (2002).

When the Titans took the field for the 2019 postseason, only seven players remained on the 53-man roster from prior to Robinson's arrival—a turnover rate of 87 percent. That included 23 free agents, 18 draft picks, four players acquired via trade and one waiver pickup. An additional six players he acquired (four free agents, one draft pick and one waiver claim) ended 2019 on injured reserve.

The 2020 NFL Draft was Robinson's fifth draft as general manager. In those five drafts, he selected 35 total players, and 21 of those players remained with the club at the beginning of training camp in 2020. During that same time period (as of July 28, 2020), he engineered 20 trades and made 11 waiver claims.

2020: Prior to the 2020 free agent signing period, the Titans reached an agreement on a multi-year contract to keep quarterback Ryan Tannehill in Tennessee. The Titans also re-signed tackle Dennis Kelly and outside linebacker Kamalei Correa, among others.

After initially placing the franchise tag on running back Derrick Henry, the Titans and Henry were able to come to an agreement on a multi-year contract extension in July 2020.

Robinson also led the acquisition of unrestricted free agent outside



The Titans used their first-round pick in 2018 on Rashaan Evans.

linebacker Vic Beasley from the Atlanta Falcons. The former first-round pick spent his first five NFL seasons (2015-19) in Atlanta, capping his tenure there with eight sacks in 2019. He led the NFL with 15.5 sacks in 2016, and from his rookie season through 2019, he ranked 16th in the NFL in sacks by edge rushers (outside linebackers and defensive ends).

Robinson patiently waited to add two more significant free agents just prior to the beginning of the 2020 regular season, picking up kicker Stephen Gostkowski and outside linebacker Jadeveon Clowney during the first week of September. Gostkowski earned four Pro Bowl berths and three Super Bowl rings during 14 seasons with the Patriots, becoming the team's all-time leading scorer (1,775 points). Through 2019, he was the NFL's fifth-most accurate kicker in history (374 of 428). Clowney, a threetime Pro Bowl selection, joined Aaron Donald and Chandler Jones as the only NFL players with at least 60 tackles for loss, eight forced fumbles and 150 quarterback pressures from 2016 through 2019.

In the 2020 NFL Draft, the Titans had six total picks. The first of those was Georgia tackle Isaiah Wilson (first round, 29th overall), followed by Louisiana State cornerback Kristian Fulton (second round, 61st overall) and Appalachian State running back Darrynton Evans (third round, 93rd overall) in the first three rounds.

2019: Near the beginning of the 2019 free agent signing period, Robinson worked quickly to add several veterans from other teams who played key roles in 2019: Buccaneers wide receiver Adam Humphries. Rams guard Rodger Saffold and Tannehill in a trade with the Dolphins. Robinson also worked to re-sign starting safety **Kenny Vaccaro** and punter **Brett Kern**.

Then, in the 2019 NFL Draft, Robinson directed the selection of six total players, including Mississippi State defensive lineman Jeffery Simmons in the first round (19th overall), Ole Miss wide receiver A.J. Brown in the second round (51st overall) and Charlotte offensive lineman Nate Davis in the third round (82nd overall).

Tannehill, who proved to be one of the NFL's top acquisitions of 2019, started every game after Week 6, leading the team into the playoffs. He led the NFL and set franchise records with a 117.5 passer rating and a 9.6-yard passing average. In addition to being named to his first Pro Bowl, he earned Associated Press Comeback Player of the Year honors.

As a rookie, Brown led the Titans in every major receiving category. Among all rookies in 2019, he ranked first in receiving yards (1,051), tied for the rookie lead in touchdown receptions (eight) and placed fifth in receptions (52). Among all NFL players in 2019-rookies and veterans-Brown finished second in receiving average (20.2), behind only the Los Angeles Chargers' Mike Williams (20.4).

2018: The Titans' 2018 free agent class included Pro Bowl cornerback Malcolm Butler. In his first two seasons in Tennessee, Butler played in 25 games (20 starts) and totaled five interceptions. In early August, the Titans signed Vaccaro, who went on to start 13 games his first season in Tennessee and all 16 games in 2019.

Robinson's 2018 draft class was comprised of four players after he used multiple trades to go up and get his targets. It included first-round linebacker Rashaan Evans from Alabama (22nd overall pick) and secondround outside linebacker Harold Landry III from Boston College (41st overall). Evans started all 16 games in 2019 and led the team with 139 tackles. Landry appeared in 31 games (19 starts) in his first two seasons, and his 13.5 sacks from 2018-2019 (nine in 2019) ranked first on the team.

2017: During the 2017 offseason, Robinson used free agency to address needs on defense and special teams. Most notably, he spearheaded deals for cornerback Logan Ryan (New England) and special teams contributor and 2017 Pro Bowler Brynden Trawick (Oakland).

In the 2017 NFL Draft, Robinson spent first-round picks on wide receiver Corey Davis (fifth overall) and cornerback Adoree' Jackson (18th overall). It marked the first time the franchise had a pair of first-round draft selections since 1987. The Titans' 2017 draft haul also featured tight end Jonnu Smith in the third round and linebacker Jayon Brown in the fifth

The 2017 Titans advanced to the playoffs for the first time since 2008. Robinson became the fifth general manager in franchise history to have the team in the postseason within his first two full seasons.

2016: In his first year as an NFL general manager, Robinson's leadership and decision-making helped the Titans triple their win total from the previous season, finishing 9-7 in 2016 after a 3-13 finish in 2015. The sixwin improvement tied for the most in franchise history (1967 and 1974) and

TITANS FOOTBALL ADMINISTRATION/ PLAYER PERSONNEL STAFF

Jon Robinson Executive Vice President/General Manager Vin Marino Vice President of Football Administration

Ryan Cowden Vice President of Player Personnel Monti Ossenfort . . Director of Player Personnel

Brian Gardner ... Director of Pro Scouting
Jon Salge Director of College Scouting

Kevin Turks Assistant Director of Pro Scouting

Jay Thomas Personnel Analyst Mike Boni National Scout Dale Thompson .. National Scout Brandon Taylor .. Pro Scout Casey Callahan .. College Scout Patrick Callaway . College Scout T.J. Earley College Scout Tom Roth College Scout Wes Slay College Scout

Rob Riederer Scouting Coordinator Patrick Woo Scouting Coordinator Matt Miller Scouting Assistant Blaise Taylor Scouting Assistant

Max Curtis Executive Assistant to EVP & General Manager/

Football Administration Coordinator

doubled the previous club benchmark for the most wins in the first year under a new general manager (three by **Bum Phillips** in 1975).

Within the first four months at his post, Robinson pulled the trigger on several key personnel decisions. On March 9, 2016, he made his first major acquisition, swapping fourth-round draft picks with the Philadelphia Eagles in exchange for running back **DeMarco Murray**. The trade provided major dividends in 2016, as Murray led the AFC and ranked third in the NFL with 1,287 rushing yards.

Around the same time, Robinson began to work the free agent market. Center **Ben Jones** and wide receiver **Rishard Matthews** highlighted the haul, and both were instrumental in helping to transform the Titans offense into the 11th-ranked unit in the NFL.

On April 14, 2016, two weeks before the NFL Draft, Robinson and the Titans dealt the first overall pick to the Los Angeles Rams in one of the biggest trades in recent NFL history. The Titans gave up the No. 1 pick and a fourth-rounder in order to receive the 15th overall pick, two second-rounders and a third-rounder in 2016, plus the Rams' first- and third-round picks in 2017. From 1990–2015, there were seven trades involving the No. 1 overall pick, but this was the first since 2004, when the San Diego Chargers selected **Eli Manning** with the first pick and dealt his rights to the New York Giants.

The Titans had their hands at one point or another on 17 selections in the 2016 draft due to five different trades (including one trade in 2015), and in the end, they ended up with a class of 10 players, including four of the top 45 picks. Robinson swung a draft-day trade with the Cleveland Browns to move back up to the eighth slot to choose Michigan State tackle **Jack Conklin**.

All 10 members of Robinson's first draft class played in at least one game in 2016. They accumulated a total of 110 games played and 38 starts, including 16 starts at right tackle by Conklin. The eighth-overall pick capped his successful rookie campaign by being named first-team All-Pro by Associated Press.

Henry, a second-rounder in 2016, led the Titans in rushing every season from 2017 through 2019. In 2019, he won the NFL's rushing crown with 1,540 yards and tied for the NFL lead with 16 rushing touchdowns.

Third-round safety **Kevin Byard** earned first-team All-Pro honors in his second campaign. He led the NFL from 2017–2019 with 17 total interceptions also was named to the Pro Bowl in 2017.

PRIOR HISTORY: Robinson arrived in Tennessee with a wide range of experience from working his way up on the personnel side of the NFL. From

2014–2015, he served as director of player personnel for the Buccaneers and oversaw both college and pro departments as the team rebuilt its roster. The 2015 Buccaneers draft class made a significant impact, including four rookie starters: quarterback **Jameis Winston**, tackle **Donovan Smith**, guard **Ali Marpet** and linebacker **Kwon Alexander**.

Prior to joining Tampa Bay, Robinson spent 12 years with the New England Patriots, including his last five years (2009-13) as the director of college scouting. In the five years heading up their college scouting, the Patriots added a number of key components to their roster that won the Super Bowl in 2014, including wide receiver Julian Edelman, defensive back Devin McCourty, tight end Rob Gronkowski, tackle Nate Solder and defensive end Chandler Jones. He joined the Patriots as an area scout in 2002, a role he served for four seasons. Robinson then spent two years (2006-07) as a regional scout, before being promoted to assistant director of college scouting in 2008 and then director of college scouting in 2009. In his time scouting for the Patriots the team won 10 division titles, four conference titles and two Super Bowls (2003, 2004).

Robinson played three years at Southeast Missouri State as a defensive lineman after starting his college career at the Air Force Academy. Following his college career as a player, he spent one season (1998) coaching at his alma mater and three years (1999-2001) coaching at Nicholls State.

A native of Union City, Tenn., Robinson and his wife, Jaimie, have two daughters, Taylor and Bailey.

JON ROBINSON'S BACKGROUND:

2017-20: Tennessee Titans - Executive Vice President/General Manager

2016: Tennessee Titans - General Manager

2014-15: Tampa Bay Buccaneers - Director of Player Personnel 2009-13: New England Patriots - Director of College Scouting

2008: New England Patriots - Assistant Director of College Scouting

2006-07: New England Patriots - Regional Scout2002-05: New England Patriots - Area Scout1999-01: Nicholls State - Assistant Coach

1998: Southeast Missouri State - Assistant Coach

FOUR WINNING SEASONS

Jon Robinson constructed a roster that produced four consecutive winning seasons in Robinson's first four years on the job. The club went 9-7 in 2016, 2017, 2018 and 2019 with postseason berths following the 2017 and 2019 campaigns.

Robinson became only the second general manager in franchise history whose first four teams finished above the .500 mark, joining **Mike Holovak** (1989-92).

Most winning seasons in a general manager's first four seasons, franchise history:

	1st 4 Seasons	Seasons	4	-Year	Total	
New GM	(or fewer)	Over .500	W	L	Т	Pct
Mike Holovak	1989-92	4	39	25	0	.609
Jon Robinson	2016-19	4	36	28	0	.563
Bum Phillips	1975-78	3	33	25	0	.569
Don Suman	1961-62 (2)	2	21	6	1	.768
Mike Reinfeldt	2007-10	2	37	27	0	.578
Don Klosterma	n 1966-69	1	25	28	3	.473
Frank "Pop" Ivy	/ 1963 (1)	0	6	8	0	.429
Floyd Reese	1994-97	0	25	39	0	.390
Sid Gillman	1973-74 (2)	0	8	20	0	.286
Carroll Martin	1964-65 (2)	0	8	20	0	.286
Ruston Webste	er 2012-15	0	18	46	0	.281
Ladd Herzeg	1981-84	0	13	44	0	.228
John Breen	1971-72 (2)	0	5	22	1	.196

ROBINSON TO THE PLAYOFFS IN YEAR 2

In January 2016, Titans controlling owner **Amy Adams Strunk** hired general manager **Jon Robinson**, who helped turn the Titans into a playoff team by his second season.

Robinson became the fifth general manager in franchise history to have the team in the playoffs within his first two full seasons.

Titans/Oilers general managers in the playoffs within their first two full seasons:

	First Full Season	Postseason Berths
Head Coach	as General Manager	in First Two Seasons
Jon Robinson	2016	2017 (Year 2)
Mike Reinfeldt	2007	2007, 2008 (Years 1 & 2)
Mike Holovak	1989	1989, 1990 (Years 1 & 2)
Don Klosterman	1966	1967 (Year 2)
Don Suman	1961	1961, 1962 (Years 1 & 2)

FREE AGENCY UNDER ROBINSON

2020

Free Agents Signed	Former Team
OLB Vic Beasley Jr.	Atlanta
DB Ibraheim Campbell	Green Bay
DL Jack Crawford	Atlanta
LB Nick Dzubnar	L.A. Chargers
CB Johnathan Joseph	Houston
RB Senorise Perry	Buffalo
T Ty Sambrailo	Atlanta

Free Agents Lost	New Team
T Jack Conklin	Cleveland
WR Darius Jennings	L.A. Chargers
DL Austin Johnson	N.Y. Giants
QB Marcus Mariota	Las Vegas
WR Tajaé Sharpe	Minnesota
CB LeShaun Sims	Cincinnati

2019

Free Agents Signed	Former Team
WR Adam Humphries	Tampa Bay
G Rodger Saffold	L.A. Rams
DL Brent Urban	Baltimore
OLB Cameron Wake	Miami
Free Agents Lost	New Team
TE Luke Stocker	Atlanta
G Quinton Spain	Buffalo

2018

Free Agents Signed	Former Team
CB Malcolm Butler	New England
WR Michael Campanaro	Baltimore
LB Will Compton	Washington
QB Blaine Gabbert	Arizona
RB Dion Lewis	New England
S Kendrick Lewis	Baltimore
DL Bennie Logan	Kansas City
G Kevin Pamphile	Tampa Bay
OL Xavier Su'a-Filo	Houston
S Kenny Vaccaro	New Orleans
WR Nick Williams	Atlanta



Malcolm Butler was signed as an unrestricted free agent in 2018.

Free Agents Lost	New Team
DB Curtis Riley	N.Y. Giants
QB Brandon Weeden	Houston
LB Avery Williamson	N.Y. Jets
G/C Brian Schwenke	New England
WR Eric Decker	New England

Week 2: Titans vs. Jaguars

2017

Free Agents Lost	New Team
T/G Byron Bell	Dallas
CB Valentino Blake	N.Y. Giants
TE Anthony Fasano	Miami
C/G Brian Schwenke	Indianapolis (later re-signed in Tennessee)
LB Sean Spence	Indianapolis
G Chance Warmack	Philadelphia
WR Kendall Wright	Chicago

2016

Los Angeles

Free Agents Signed	Former Team
CB Brice McCain	Miami
C Ben Jones	Houston
QB Matt Cassel	Dallas
WR Rishard Matthews	Miami
LB Sean Spence	Pittsburgh
CB Valentino Blake	Pittsburgh
S Rashad Johnson	Arizona
Free Agents Lost	New Team
LB Zach Brown	Buffalo
LB Steven Johnson	Pittsburgh
OL Joe Looney	Dallas

CB Coty Sensabaugh

JON ROBINSON'S DRAFT CLASSES

Bold = currently on the Titans roster, practice squad or reserve lists

	2020								
Rd.	Pick	Player	Pos.	College					
1	29	Isaiah Wilson	Т	Georgia					
2	61	Kristian Fulton	CB	Louisiana State					
3	93	Darrynton Evans	RB	Appalachian State					
5	174	Larrell Murchison	DL	North Carolina State					
7	224	Cole McDonald	QB	Hawaii					
7	243	Chris Jackson	DB	Marshall					
2019									
Rd.	Pick	Player	Pos.	College					
1	19	Jeffery Simmons	DL	Mississippi State					
2	51	A.J. Brown	WR	Mississippi					
3	82	Nate Davis	OL	Charlotte					
4	116	Amani Hooker	DB	lowa					
5	168	D'Andre Walker	OLB	Georgia					
6	188	David Long Jr.	LB	West Virginia					
2018									
Rd.	Pick	Player	Pos.	College					
1	22	Rashaan Evans	LB	Alabama					
2	41	Harold Landry III	OLB	Boston College					
5	152	Dane Cruikshank	DB	Arizona					
6	199	Luke Falk	QB	Washington State					

	2017								
Rd.	Pick	Player	Pos.	College					
1	5	Corey Davis	WR	Western Michigan					
1	18	Adoree' Jackson	CB	Southern California					
3	72	Taywan Taylor	WR	Western Kentucky					
3	100	Jonnu Smith	TE	Florida International					
5	155	Jayon Brown	LB	UCLA					
6	217	Corey Levin	OL	Chattanooga					
7	227	Josh Carraway	OLB	Texas Christian					
7	236	Brad Seaton	Т	Villanova					
7	241	Khalfani Muhammad	RB	California					
		2016	6						
Rd.	Pick	Player	Pos.	College					
1	8	Jack Conklin	Т	Michigan State					
2	33	Kevin Dodd	OLB	Clemson					
2	43	Austin Johnson	DL	Penn State					
2	45	Derrick Henry	RB	Alabama					
3	64	Kevin Byard	S	Middle Tennessee St.					
5	140	Tajaé Sharpe	WR	Massachusetts					

CB

OLB

CB

G

Southern Utah

Southern Mississippi

Arkansas

UCLA

2020 TITANS DRAFT CLASS

5

6

7

OL ISAIAH WILSON | 6-6, 350, Georgia

1st round, 29th overall

College: Following a redshirt season, Wilson started 24 total games for the Bulldogs from 2018 to 2019. All of his starts came at right tackle. As a sophomore (2019), Wilson was named second-team Associated Press All-SEC and was the co-winner of the Offensive "Up Front" Award. Wilson was named to the Football Writers Association of America Freshman All-America team and the 2018 Coaches Freshman All-SEC Team his redshirt freshman year (2018).

CB KRISTIAN FULTON | 5-11, 197, Louisiana State

2nd round, 61st overall

College: In a three-year career at LSU (2016-19), Fulton appeared in 28 games and made 25 starts. He finished his career with 65 tackles, 25 passes defended, two interceptions, and one forced fumble. As a senior in 2019, Fulton started all 15 games and posted 38 tackles, one tackle for loss, 15 passes defensed and one interception. He also earned second-team All-SEC recognition by the Associated Press. During his junior season (2018), Fulton started 10 games and tallied 25 tackles, one tackle for loss, 10 passes defensed, one interception and one forced fumble.

RB DARRYNTON EVANS | 5-10, 203, Appalachian State

3rd round, 93rd overall

College: In three on-field seasons at Appalachian State (2016, 2018-19), Evans appeared in 39 games and made 22 starts. He was a two-time All-Sun Belt first-team selection and was the Sun Belt's Offensive Player of the Year in 2019. Evans was a two-time Sun Belt Championship Game MVP and MVP of the 2019 New Orleans Bowl. He finished his career with 2,884 rushing yards (ninth all-time at Appalachian State) despite being the primary running back for just 23 career games. Evans set school records for most career rushes without a fumble (482) and singleseason rushes without a fumble (255 in 2019). Evans had 4,642 allpurpose yards, including 1,439 yards on kickoff returns and 319 yards as a receiver, plus 14 passing yards. Evans scored 34 total touchdowns with 25 rushing, six receiving and a program-record three as a kick returner. Evans totaled 11 runs of at least 50 yards in his final two seasons.

DL LARRELL MURCHISON | 6-2, 297, North Carolina State

LeShaun Sims

Aaron Wallace

Kalan Reed

Sebastian Tretola

5th round, 174th overall

157

193

222

253

College: During a two-year stint as a defensive tackle at North Carolina State, Murchison started all 25 contests. As a senior in 2019, Murchison started all 12 games at defensive tackle and registered 51 tackles. He led the Wolfpack with 12 tackles for loss and seven sacks. Murchison was named a second-team All-ACC choice by the league and an honorable mention All-ACC by Pro Football Focus. Murchison ranked sixth in the ACC in sacks with 0.58 per game. In 2018 as a reshirt junior, Murchison ranked second on the team with four sacks, earned the team's Cary Brewbaker Award for Defensive Lineman of the Year. He finished his Wolfpack career with 85 tackles, 11 sacks, 20 tackles for loss, five quarterback hits, an interception, three passes defensed and three fumble recoveries. He started his collegiate career at Louisburg College and was named a NJCAA junior-college honorable mention All-American.

QB COLE MCDONALD | 6-3, 215, Hawaii

7th round, 224th overall

Currently not on the roster

College: After redshirting in 2016, McDonald was a reserve in 2017 before taking control as the starter in 2018. In 33 career games, including 24 starts, he completed 616 of 1,004 passes for 8,032 yards, 70 touchdowns and 24 interceptions. He added 880 yards and 12 touchdowns on 251 career rushing attempts. He finished in Hawaii's top five in nearly a dozen career statistical categories, including finishing fourth in all-time passing yards, attempts, completions, touchdowns and total offense (8,912).

DB CHRIS JACKSON | 5-10, 193, Marshall

7th round, 243th overall

College: During a four-year career at Marshall, started 48 games and posted 189 tackles, 6.5 tackles for loss, two sacks, seven interceptions with one returned for a touchdown, 45 passes defensed and two fumble recoveries with one returned for a score on kickoff coverage for the Thundering Herd. Jackson's 45 passes defensed rank first in Marshall history and his 48 career starts rank 14th in program history. He earned all-conference recognition in all four of his collegiate seasons.

GAME PREVIEW

TRADES BY JON ROBINSON

Week 2: Titans vs. Jaguars

2020 TRADES

Trade Date/Teams	Compensation		Overall	Player Selected	Note	
1. March 19, 2020						
Tennessee Receives:	Draft Choice:	Round 7, 2020	#237	CB Thakarius Keyes	Pick originally from New England	
Denver Receives:	Player:	DT Jurrell Casey				
2. April 25, 2020 (Draft Day Trade)						
Tennessee Receives:	Draft Choice:	Round 6, 2021				
Kansas City Receives:	Draft Choice:	Round 7, 2020	#237	CB Thakarius Keyes	Pick originally from New England through Denver	

2019 TRADES

Trade Date/Teams	Compensation		Overall	Player Selected	Note
1. March 15, 2019					
Tennessee Receives:	Player:	QB Ryan Tannehill			
	Draft Choice:	Round 6, 2019	#188	LB David Long	
Miami Receives:	Draft Choice:	Round 7, 2019	#233	RB Chandler Cox	
	Draft Choice:	Round 4, 2020	#135	G Kevin Dotson	Pick traded to Pittsburgh
2. April 27, 2019 (Draft Day	Trada)				
	,	D 14 0040	11440	DD 4 '11 1	D: 1 : 1 1 1 1 1 1 1 1 1
Tennessee Receives:	Draft Choice:	Round 4, 2019	#116	DB Amani Hooker	Pick originally from Miami through New Orleans
	Draft Choice:	Round 5, 2019	#168	OLB D'Andre Walker	Pick originally from New Orleans
N.Y. Jets Receive:	Draft Choice:	Round 4, 2019	#121	TE Trevon Wesco	
	Draft Choice:	Round 5, 2019	#157	LB Blake Cashman	
3. August 29, 2019					
Tennessee Receives:	Player:	OLB Reggie Gilber	t		
Green Bay Receives:	Draft Choice:	Round 6, 2020	#208	C Jake Hanson	
4. August 31, 2019					
Tennessee Receives:	Draft Choice:	Round 7, 2020	#224	QB Cole McDonald	
Cleveland Receives:	Player:	WR Taywan Taylor			

2018 TRADES

Trade Date/Teams	Compensation		Overal	Player Selected	Note	
1. April 26, 2018 (Draft D	ay Trade)					
Tennessee Receives:	Draft Choice: Draft Choice:	Round 1, 2018 Round 6, 2018	#22 #215	LB Rashaan Evans C Bradley Bozeman	Pick originally from Kansas City through Buffalo Pick traded back to Baltimore	
Baltimore Receives:	Draft Choice: Draft Choice:	Round 1, 2018 Round 4, 2018	#25 #125	TE Hayden Hurst DB Avonte Maddox	Pick traded to Philadelphia	
2. April 27, 2018 (Draft D	ay Trade)					
Tennessee Receives:	Draft Choice:	Round 2, 2018	#41	OLB Harold Landry III		
Oakland Receives:	Draft Choice: Draft Choice:	Round 2, 2018 Round 3, 2018	#57 #89	DT P.J. Hall T Joseph Noteboom	Pick traded to L.A. Rams	
3. April 28, 2018 (Draft D	ay Trade)					
Tennessee Receives:	Draft Choice:	Round 5, 2018	#152	DB Dane Cruikshank		
Baltimore Receives:	Draft Choice: Draft Choice:	Round 5, 2018 Round 6, 2018	#162 #215	WR Jordan Lasley C Bradley Bozeman	Pick originally from Baltimore	
4. August 28, 2018						
Tennessee Receives:	Player:			LB Kamalei Correa		
Baltimore Receives:	Draft Choice:	Round 6, 2019		DB Marcus Epps	Pick traded to Minnesota	

2017 TRADES

Trade Date/Teams	Compensation		Overall	Player Selected	Note		
1. April 28, 2017 (Draft Day Trade)							
Tennessee Receives:	Draft Choice: Draft Choice:	Round 3, 2017 Round 6, 2017	#72 #200	WR Taywan Taylor T Adam Bisnowaty	Pick originally from Carolina Pick traded to N.Y. Giants; originally from Indianapolis		
New England Receives: 2. April 29, 2017 (Draft Da	Draft Choice: Draft Choice:	Round 3, 2017 Round 4, 2017	#83 #124	DE Derek Rivers LB Jalen Reeves-Maybin	Pick traded to Detroit		
Tennessee Receives:	Draft Choice:	Round 5, 2017	#155	LB Jayon Brown			
Philadelphia Receives:	Draft Choice: Draft Choice:	Round 5, 2017 Round 6, 2017	#164 #214	G Isaac Asiata DT Elijah Qualls	Pick traded to Miami Pick originally from Atlanta		

TRADES BY JON ROBINSON

Week 2: Titans vs. Jaguars

3. April 29, 2017 (Draft Day Trade)								
Tennessee Receives:	Draft Choice: Draft Choice:	Round 6, 2017 Round 7, 2017	#207 #241	DB Brandon Wilson RB Khalfani Muhammad	Pick traded to Cincinnati			
N.Y. Giants Receive:	Draft Choice:	Round 6, 2017	#200	T Adam Bisnowaty	Pick originally from Indianapolis through New England			
4. April 29, 2017 (Draft Da	y Trade)							
Tennessee Receives:	Draft Choice:	Round 6, 2017	#217	OL Corey Levin	Compensatory pick			
	Draft Choice:	Round 7, 2017	#227	OLB Josh Carraway				
Cincinnati Receives:	Draft Choice:	Round 6, 2017	#207	DB Brandon Wilson	Pick originally from N.Y. Giants			
5. Sept. 1, 2017								
Tennessee Receives:	Player:	DE David King						
Kansas City Receives:	Draft Choice:	Round 7, 2018	#243	DB Keion Crossen	Conditional draft choice; traded to New England			

2016 TRADES

Trade Date/Teams	Compensation		Overall	Player Selected	Note
1. March 9, 2016	Componication		Ovoran	1 layor colocica	Note
Tennessee Receives:	Player:	RB DeMarco Mur	rav		
	Draft Choice:	Round 4, 2016	#113	LB Nick Kwiatkoski	Pick traded from Tennessee to Los Angeles to Chicago
Philadelphia Receives:	Draft Choice:	Round 4, 2016	#100	QB Connor Cook	Pick traded from Philadelphia to Cleveland to Oakland
2. April 14, 2016					
Tennessee Receives:	Draft Choice:	Round 1, 2016	#15	WR Corey Coleman	Pick traded from Tennessee to Cleveland
	Draft Choice:	Round 2, 2016	#43	DL Austin Johnson	Pick originally from Philadelphia
	Draft Choice:	Round 2, 2016	#45	RB Derrick Henry	• •
	Draft Choice:	Round 3, 2016	#76	T Shon Coleman	Pick traded from Tennessee to Cleveland
	Draft Choice:	Round 1, 2017	#5	WR Corey Davis	
	Draft Choice:	Round 3, 2017	#100	TE Jonnu Smith	Compensatory pick
Los Angeles Receives:	Draft Choice:	Round 1, 2016	#1	QB Jared Goff	1 71
· ·	Draft Choice:	Round 4, 2016	#113	LB Nick Kwiatkoski	Pick originally from Philadelphia; traded from Los Angeles to Chicago
	Draft Choice:	Round 6, 2016	#177	TE Temarrick Hemingway	
3. April 28, 2016 (Draft D	ay Trade)				
Tennessee Receives:	Draft Choice:	Round 1, 2016	#8	T Jack Conklin	Pick originally from Miami through Philadelphia
	Draft Choice:	Round 6, 2016	#176	RB Andy Janovich	Pick traded from Tennessee to Denver
Cleveland Receives:	Draft Choice:	Round 1, 2016	#15	WR Corey Coleman	Pick originally from Los Angeles
	Draft Choice:	Round 3, 2016	#76	T Shon Coleman	Pick originally from Los Angeles
	Draft Choice:	Round 2, 2017	#52	QB DeShone Kizer	
4. April 30, 2016 (Draft D	ay Trade)				
Tennessee Receives:	Draft Choice:	Round 5, 2016	#157	CB LeShaun Sims	Pick originally from N.Y. Jets
	Draft Choice:	Round 7, 2016	#253	CB Kalan Reed	,
Denver Receives:	Draft Choice:	Round 6, 2016	#176	RB Andy Janovich	Pick originally from Cleveland
	Draft Choice:	Round 6, 2017	#203	RB De'Angelo Henderson	- •
5. Aug. 16, 2016					
Tennessee Receives:	Player:	G/T Dennis Kelly			
Philadalphia Passiyas	Diever	WD David Creen	Daaldaana		



HEAD COACH MIKE VRABEL

Week 2: Titans vs. Jaguars

Click For Complete Online Bio

Video: Mike Vrabel Recaps Offseason Program, Looks Ahead to 2020 Season

Video: Watch "The Mike Vrabel Show"

Video: Watch Mike Vrabel's latest press conference

Video: Introducing Mike Vrabel's Second and Seven **Foundation**

Video: Igniting the Fire - Who is Mike Vrabel?

Mike Vrabel enters his third season as head coach in 2020. He was named to the position on Jan. 20, 2018, becoming the 19th head coach in franchise history.

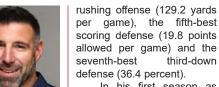
In Vrabel's first two years, he directed the Titans to a 20-15 record, including a 2-1 mark in the 2019 playoffs. His 20 wins made up the secondhighest total in franchise history for a head coach's first two seasons, behind only Jack Pardee's 21 wins from 1990-1991.

Vrabel became the first head coach in the organization's history to win multiple playoff games within his first two seasons. The Titans won a pair of road games—at New England in the wild card round and at Baltimore in the divisional round—to advance to the 2019 AFC championship game, falling at Kansas City to the eventual Super Bowl champion Chiefs.

The Titans began the 2019 campaign with two wins in their first six games but rallied to win seven of their final 10 games in the regular season. From the time the NFL went to its current playoff format in 1990 through 2019, 345 teams went 2-4 or worse in their first six games of a season. From that group, the Titans became only the third team to advance to a conference championship game, joining the 2002 Titans (2-4) and the 1996 Jacksonville Jaguars (2-4).

The 2019 Titans ranked in the NFL's top 10 in scoring margin (eighth, +71), turnover margin (sixth, +6), offensive yards per play (fourth, 6.12), rushing offense (third, 138.9 yards per game), red zone efficiency (first, 75.6 percent), total touchdowns (tied for third, 54) and third-down defense (eighth, 36.3 percent).

From 2018-2019, Vrabel's Titans were the second-least penalized NFL team (181). Over the same period of time, they were the fourth-best



In his first season as head coach, Vrabel directed the Titans to a 9-7 record. His nine wins tied for the fourthhighest total in franchise history by a first-year head coach.

With only 82 penalties enforced against the Titans in 2018, Vrabel's team led the NFL and set a franchise record (16-game season) for fewest penalties in a season. The 2018 Titans also placed third in points allowed (18.9 per game), eighth in total defense (333.4 yards per game), sixth in passing defense (216.9), second in red zone defense (44.7 percent touchdown rate) and seventh in rushing offense (126.4) in the league rankings.

Vrabel arrived in Tennessee with 18 years of

Offensive Coordinator Craig Aukerman **Special Teams** Strength & Conditioning Outside Linebackers Offensive Line Asst. Special Teams **Running Backs** Strength & Conditioning **Chandler Henley** Def. Quality Control Anthony Midget Rob Moore Secondary Wide Receivers Quarterbacks **Quality Control** Strength & Conditioning Offensive Assistant Coordinator of Football Terrell Williams Defensive Line

TITANS 2020

COACHING STAFF

Mike Vrabel

Brian Bell

Arthur Smith

Scott Booker

Shane Bowen

Todd Downing

Matt Edwards

Mondray Gee

Jim Haslett

Zak Kuhr

Pat O'Hara

Matt Pees

Frank Piraino

John Streicher

Mike Sullivan

Keith Carter

Ryan Crow Tony Dews

NFL experience, including four seasons as a coach and 14 seasons as a player. His distinguished playing career included three Super Bowl wins (2001, 2003 and 2004), one Pro Bowl selection (2007) and an All-Pro honor (2007). Vrabel played in 206 NFL games and totaled 57 sacks, 496 tackles, 11 interceptions, 20 forced fumbles, nine fumble recoveries and 10 touchdown receptions. Additionally, his teams advanced to the playoffs eight times (20 postseason games), with Vrabel recording eight postseason sacks and two postseason touchdown receptions.

Vrabel joined the Titans after four seasons with the Houston Texans, spending the first three seasons (2014-16) coaching linebackers and one year (2017) as the team's defensive coordinator. During his time in Houston, the Texans built one of the best defenses in the NFL and experienced tremendous success as a team – earning two division titles (2015, 2016).

Between 2014-16, the Texans defense ranked third in the NFL in yards allowed per game (319.9) and net passing yards (218.4). Houston also ranked first in third-down defense (33.6), fourth in opponent completion percentage (59.5) and sixth in points allowed per game (19.8). The 2016 defense ranked number one in the NFL, for the first time in franchise history, in yards allowed (301.3).

In 2017, his first year as a defensive coordinator, the Texans finished the campaign with 19 players on injured reserve. Despite the injuries, Vrabel led the defense to the fifth-best third-down percentage in the NFL and a franchise-record 3.97 yards per carry by opponents. Houston also



MIKE VRABEL AT A GLANCE

- Year as Titans head coach: 3
- Year as NFL head coach: 3
- Regular season record: 19-14
- Postseason record: 2-1
- Overall record: 21-15
- Regular season home record: 10-6
- Regular season road record: 9-8
- vs. Jaguars: 3-1
- At home vs. Jaguars: 2-0
- On the road vs. Jaguars: 1-1
- vs. Doug Marrone: 3-1

Mike Vrabel's Career Coaching Ledger:

Years	Team	Position
2018-20	Tennessee Titans	Head Coach
2017	Houston Texans	Defensive Coordinator
2014-16	Houston Texans	Linebackers Coach
2012-13	Ohio State University	Defensive Line Coach
2011	Ohio State University	Linebackers Coach

Mike Vrabel's Career Playing Ledger:

Years	Team	Position
2009-10	Kansas City Chiefs	Linebacker
2001-08	New England Patriots	Linebacker
1997-00	Pittsburgh Steelers	Linebacker





had 18 different players record at least half a sack last year and 26 players tally at least one tackle for loss.

Vrabel spent his career playing and coaching with accomplished leaders, including Bill Belichick, Bill Cowher, Romeo Crennel, Urban Meyer, Bill O'Brien and Todd Haley.

As the Texans linebackers coach from 2014-16, Vrabel developed several players into top-notch performers, including Jadeveon Clowney (Pro Bowl, 2016), Whitney Mercilus, Benardrick McKinney (secondteam All-Pro, 2016) and Brian Cushing. The 2015 Texans defense had the top third-down defense in the NFL (28.5 percent), which was the lowest percentage in franchise history and the lowest by any NFL team since the 2003 Titans (27.7 percent). The 2015 defense also set a franchise mark for sacks in a season with 45 - 22.5 coming from Vrabel's linebacking corps.

Prior to joining the NFL coaching ranks, Vrabel transitioned immediately from an NFL player to college coach. He started as the linebacker coach at Ohio State in 2011 and coached the defensive line from 2012-2013. The 2012 Buckeyes finished the season undefeated at 12-0. He also was named Big Ten Recruiter of the Year by ESPN.com in 2012.

Vrabel was selected by the Pittsburgh Steelers in the third round (91st overall) of the 1997 NFL Draft, after his playing career at Ohio State, where he earned All-America honors and Big Ten Conference Defensive Lineman of the Year in both 1995 and 1996.

A native of Akron, Ohio, Vrabel attended Walsh Jesuit High School. He and his wife, Jennifer, have two sons: Tyler and Carter.

20 WINS IN FIRST TWO YEARS

Mike Vrabel won nine games as a rookie head coach in 2018. Of the 19 head coaches in the organization's history, beginning in 1960, Vrabel became the eighth to reach nine wins in his first full season as head coach.

Then, in 2019, Vrabel's team again went 9-7 in the regular season. The club earned a wild card playoff berth and won two postseason games before falling in the AFC title game.

Including regular season and postseason games, Vrabel's 20 wins from 2018–2019 give him the second-highest total in franchise history for a head coach's first two seasons (not including interim seasons). Only Jack Pardee's 21 wins from 1990-1991 rank better than Vrabel's total.

Most combined regular season and postseason wins in a head coaches first two seasons, franchise history*:

Coach		Seasons	Wins	Losses	Ties	Pct.
1.	Jack Pardee	1990-91	21	14	0	.600
2.	Mike Vrabel	2018-19	20	15	0	.571
3.	Mike Mularkey	2016-17	19	15	0	.559
4.	Frank "Pop" Ivy	1962-63	17	12	0	.586
5.	O.A. "Bum" Phillips	1975-76	15	13	0	.536
6.	Jeff Fisher	1995-96	15	17	0	.469
7.	Mike Munchak	2011-12	15	17	0	.469
8.	Jerry Glanville	1986-87	15	18	0	.455
9.	Lou Rymkus	1960-61	12	7	1	.625
10.	Wally Lemm	1966-67	12	16	1	.431

^{*} Does not include interim seasons

VRABEL LEADS TITANS TO AFC TITLE GAME

Week 2: Titans vs. Jaguars

Titans head coach Mike Vrabel became the franchise's sixth head coach in franchise annals to have the team in the playoffs within his first two full seasons

Vrabel is the fourth head coach in Titans/Oilers history to win at least one playoff game in his first two full seasons, joining Mike Mularkey (2017 playoff victory), Jack Pardee (1991) and Lou Rymkus (1960 and 1961). He is the first head coach in the team's history to win multiple playoff games within his first two seasons.

Titans/Oilers head coaches in the playoffs within their first two full seasons:

	1st Full Season	Postseason Berths	Playoff Wins in
Head Coach	as Head Coach	in 1st 2 Seasons	1st 2 Seasons
Mike Vrabel	2018	2019 (Year 2)	2
Mike Mularkey	2016*	2017 (Year 2)	1
Jack Pardee	1990	1990, 1991 (Years 1 & 2)	1
Wally Lemm	1966*	1967 (Year 2)	0
Frank "Pop" Ivy	1962	1962 (Year 1)	0
Lou Rymkus	1960	1960 (Year 1)	1

* Mularkey served as interim head coach for the final nine games of the 2015 season. Lemm was the head coach for the 1961 AFL Champion Oilers after taking over as head coach for the final nine games of the season. He left the team following the season and returned in 1966.

TITANS/DI	LERS HEA	O CC	JACH	HISTU	RY 🗾
COACH	YEARS	WON	LOST	TIED	PCT.
Lou Rymkus	1960-61	12	7	1	.625
Wally Lemm	1961, 1966-70	38	40	4	.487
Frank "Pop" Ivy	1962-63	17	12	0	.586
Sammy Baugh	1964	4	10	0	.285
Hugh "Bones" Taylor	1965	4	10	0	.285
Ed Hughes	1971	4	9	1	.321
Bill Peterson	1972-73	1	18	0	.052
Sid Gillman	1973-74	8	15	0	.347
O.A. "Bum" Phillips	1975-80	59	38	0	.608
Ed Biles	1981-83	8	23	0	.258
Chuck Studley	1983	2	8	0	.200
Hugh Campbell	1984-85	8	22	0	.266
Jerry Glanville	1985-89	35	35	0	.500
Jack Pardee	1990-94	44	35	0	.556
Jeff Fisher	1994-2010	147	126	0	.538
Mike Munchak	2011-13	22	26	0	.458
Ken Whisenhunt	2014-15	3	20	0	.130
Mike Mularkey	2015-17	21	22	0	.488
Mike Vrabel	2018-20	21	15	0	.583

Records include postseason



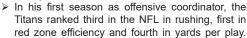
TITANS 2020 ASSISTANT COACHES

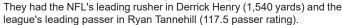
Week 2: Titans vs. Jaguars

ARTHUR SMITH OFFENSIVE COORDINATOR

Click For Complete Online Bio

Smith was promoted to offensive coordinator on Jan. 21, 2019 after working his way up the coaching ladder under four different head coaches during his time at the Titans.





- Seven games into the 2015 campaign, Smith was promoted from offensive assistant/tight ends to tight ends coach. From that point through 2018, the Titans ranked fifth in receiving yards by tight ends (3,779), sixth in receptions by tight ends (326), and tied for fifth in receiving touchdowns by tight ends (30).
- ➤ He was hired in 2011 as a defensive assistant/quality control coach, and from 2012–2013 he served as the offensive assistant/quality control coach.
- In 2010, he worked at Ole Miss as an administrative assistant/defensive intern and worked primarily with the linebackers.
- He spent two years (2007–2008) working for the Washington Redskins. He worked two years as defensive quality control coach after joining the organization as a college scouting assistant.
- The Memphis, Tenn., native graduated from North Carolina and played offensive line before joining the coaching staff for one season (2006) as a graduate assistant.

CRAIG AUKERMAN SPECIAL TEAMS

Click For Complete Online Bio

- Aukerman was promoted to special teams coach in 2018. He joined the Titans in January 2017 as the assistant special teams coach.
- In 2019, the Titans finished fourth in the NFL in net punting and tied for the NFL lead with four total blocked kicks. Brett Kern was named to his third consecutive Pro Bowl.
- The 2018 Titans set the NFL kickoff return average record (32.0).
- Prior to his arrival in Tennessee, he gained 17 years of coaching experience, including 10 seasons on the college level and seven years in the NFL.
- He spent four seasons (2013-16) with the San Diego Chargers working with their special teams, first as an assistant special teams coach (2013-15) and then as the special teams coordinator (2016).
- ➤ He also spent time in the NFL on the coaching staffs with the Jacksonville Jaquars (2011-12) and Denver Broncos (2010).
- In the college ranks, he coached at Findlay (2000), Miami (Ohio) (2001-02, 2005-08), Western Kentucky (2003-04), and Kent State (2009).
- Aukerman was a two-time NAIA All-American at the University of Findlay (Ohio), where he played defensive back and wide receiver from 1995-98.

BRIAN BELL STRENGTH & CONDITIONING ASSISTANT Click For Complete Online Bio

Bell joined the Titans in 2018 after spending three seasons with the Houston Texans as assistant strength and conditioning coach. He was a member of back-to-back AFC South Division Championships in his first two campaigns in Houston.



- ➢ Bell was an assistant strength and conditioning coach at Penn State from 2012-13 and the head football strength and conditioning coach at his high school alma mater, DeMatha Catholic, in Hyattsville, Md., from 2011-12.
- Bell was a tight end and fullback at Kent State from 2002-06. In 2007, Bell signed with the Washington Redskins as an undrafted free agent and served on the team's practice squad.

SCOTT BOOKER SAFETIES

Click For Complete Online Bio

- > Booker joined the Titans in 2018 after spending 15 seasons in the college coaching ranks.
- ➤ After two seasons as a defensive assistant, he was promoted to safeties coach in 2020.
- He spent the 2017 season as the safeties coach/ special teams coordinator at Nebraska.
- Previously, Booker spent seven years (2010-16) at Notre Dame, as a tight ends/special teams coordinator (2012-16) and offensive intern (2010-11). He coached the secondary at Western Kentucky for one season (2009).
- Booker began his coaching career at his alma mater Kent State as a graduate assistant (2003-04) and secondary coach (2005-08).
- > The Pittsburgh, Pa., native played collegiately at Kent State.

SHANE BOWEN OUTSIDE LINEBACKERS

Click For Complete Online Bio

- Bowen joined the Titans in 2018 after spending two seasons (2016-17) as a defensive assistant for the Houston Texans. He arrived with nine years of coaching experience.
- In 2019, Harold Landry III (nine sacks) and Kamalei Correa (five) achieved career highs in sacks, while undrafted rookie Derick Roberson added three sacks.



- In 2018, the Titans defense ranked eighth overall (333.4 yards per game).
- In 2016, Bowen was part of a Texans staff that produced the NFL's number one defense (yards allowed) for the first time in franchise history. In 2017, the defense ranked fifth in third-down defense and set a franchise record for yards per carry by opponents (3.97).
- ➢ He also served at Kennesaw State as linebackers coach (2013-15), at Ohio State as a defensive graduate assistant (2012). He began his coaching career as an assistant at Georgia Tech (2009-11).
- ➤ A native of Pickerington, Ohio, Bowen was a three-year letter winner at Georgia Tech as an outside linebacker.

KEITH CARTER OFFENSIVE LINE

Click For Complete Online Bio

- Carter joined the Titans in 2018 with 13 years of prior coaching experience, including five seasons in the NFL.
- In 2019, the Titans finished third in the NFL in rushing offense with Derrick Henry leading the league in rushing yards (1,540). Rookie Nate Davis started 15 consecutive games (including playoffs) at right guard.



- In 2018, the Titans ranked seventh in the NFL in rushing, and left tackle Taylor Lewan was named to the Pro Bowl.
- ➢ Prior to arriving in Tennessee, he spent three seasons with the Atlanta Falcons as running backs coach (2017) and assistant offensive line coach (2015-16). The 2016 Falcons offensive line protected NFL MVP Matt Ryan and paved the way for the NFL's fifth-best rushing attack while also winning the NFC Championship.
- He tallied two seasons as the offensive quality control coach for the Seattle Seahawks (2012-13).
- ➢ In the college ranks, Carter has experience as the offensive line/run game coach at San Jose State (2014), tight ends (2009) and offensive line coach (2010-11) at the University of San Diego, offensive line coach at University of the Redlands (2007-08), tight ends coach at Wagner College (2006) and as an undergraduate assistant at UCLA (2005).
- The Downington, Pa., native was a tight end, H-back and fullback at UCLA.

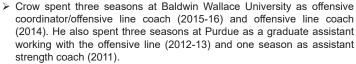
TITANS 2020 ASSISTANT COACHES

Week 2: Titans vs. Jaquars

RYAN CROW ASSISTANT SPECIAL TEAMS

Click For Complete Online Bio

- Crow joined the Titans in 2018 with seven previous seasons of coaching experience in the college ranks.
- After serving as a defensive assistant for two seasons, his title was changed to assistant special teams coach in 2020.
- Crow served as a graduate assistant at Ohio State (2017) and worked primarily with linebackers.



A native of Findlay, Ohio, Crow played linebacker at Bowling Green and earned a scholarship after initially walking on.

TONY DEWS RUNNING BACKS

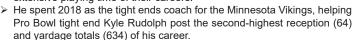
Click For Complete Online Bio

- > Dews joined the Titans in 2018 with 20 previous years of coaching in the college ranks.
- In 2019, the Titans finished third in the NFL in rushing offense with Derrick Henry leading the league with 1,540 rushing yards.
- In 2018, the Titans finished with the NFL's seventhranked rushing offense, and Derrick Henry ranked second in the AFC with 1,059 rushing yards.
- > Prior to his arrival in Tennessee, Dews coached running backs at West Virginia in 2017.
- Dews had stints coaching wide receivers at Arizona (2012-16), tight ends at Pittsburgh (2011), wide receivers at Michigan (2008-10), wide receivers at West Virginia (2007), linebackers at UNLV (2006), special teams (2005) and tackles/tight ends (2004) at Central Michigan, defensive line at Holy Cross (2002), offensive line at California (Pa.) and defensive line at Millersville (1998). He was a graduate assistant at West Virginia from 1999-2001.
- A native of Clifton, Va., Dews played tight end at Liberty University, where he was the team's leading receiver in both of his final two seasons.

TODD DOWNING TIGHT ENDS

Click For Complete Online Bio

- > Downing joined the Titans in 2019 with 18 years of previous NFL coaching experience.
- In his first season with the Titans, he helped Jonnu Smith set career highs in receptions (35) and yards (439). Anthony Firkser (15 games) and MyCole Pruitt (10 starts) also saw the most extensive playing time of their careers.



- Downing spent three seasons (2015-17) with the Oakland Raiders, first as quarterbacks coach and then one season as offensive coordinator. In all three seasons with the Raiders, quarterback Derek Carr earned Pro Bowl invites.
- Downing coached the quarterbacks for one season (2014) in Buffalo and spent five seasons (2009-13) with the Detroit Lions. He originally joined the Lions as an offensive quality control coach and worked his way up to quarterbacks coach for the final three seasons.
- Downing began his NFL coaching career with the Minnesota Vikings (2001-05) and then the St. Louis Rams (2006-08).
- The Minneapolis, Minn., native attended the University of Minnesota.



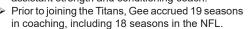
MATT EDWARDS DEFENSIVE ASSISTANT

Click For Complete Online Bio

- Edwards joined the Titans in 2018 with 15 previous years of collegiate coaching experience.
- After serving as assistant special teams coach for two seasons, his title was changed to defensive assistant in 2020.
- He spent four seasons (2014-17) as the defensive coordinator at Tiffin University.
- > Edwards served as the defensive line/special teams coordinator at Florida Atlantic (2013), the linebackers/special teams coordinator (2012) and defensive ends coach (2011) at Miami (Ohio), and seven seasons (2004-10) at Kent State primarily coaching the defensive line. Edwards began his coaching career as linebackers coach at the College of Wooster.
- > A native of Cincinnati, Ohio, Edwards played linebacker and defensive end at Miami (Ohio).

MONDRAY GEE STRENGTH & CONDITIONING ASSISTANT Click For Complete Online Bio

Gee (pronounced "jee") joined the Titans in 2019 after spending nine seasons with the Seattle Seahawks (2010-18), where he served as an assistant strength and conditioning coach.



- The Seahawks earned playoff berths in seven of his nine seasons there, including a Super Bowl XLVII victory following the 2013 season and an NFC title the following year.
- > From 2008-09, Gee was a strength and conditioning assistant with the Green Bay Packers. His stint in Green Bay followed seven seasons (2001-07) with the Detroit Lions as a strength and conditioning assistant.
- Gee also worked at Michigan State (1996-2001), first as an intern as an undergrad and then as a strength and conditioning graduate assistant.
- > He is a native of Detroit, Mich.

JIM HASLETT **INSIDE LINEBACKERS**

Click For Complete Online Bio

- > Haslett joined the Titans in 2020 with 24 years of NFL coaching experience and nine years of NFL playing experience.
- > He arrived in Tennessee after spending three seasons (2016-18) as the linebackers coach for the Cincinnati Bengals.
- > He holds the distinction as being the only person recognized as a College Football Hall of Fame member (as a player), an Associated Press NFL Defensive Rookie of the Year and an AP NFL Coach of the Year.
- > His 12 total seasons as an NFL coordinator include stints with New Orleans (1996), Pittsburgh (1997-99), St. Louis (2006-08) and Washington (2010-
- He coached Mike Vrabel during his stint as defensive coordinator in
- > His experience includes six seasons (2000-05) as the head coach for the New Orleans Saints, where he earned AP Coach of the Years honors in 2000. He also had stints as a head coach in 2008 on an interim basis with the St. Louis Rams, and for the Florida Tuskers in the United Football
- > A Pittsburgh native, Haslett was a four-time little All-America defensive player (LB and DE) at Indiana (Pa.) University. He was a second-round draft pick by the Buffalo Bills in 1979.







TennesseeTitans.com/Media

TITANS 2020 ASSISTANT COACHES

Week 2: Titans vs. Jaguars

CHANDLER HENLEY QUALITY CONTROL

Click For Complete Online Bio

- Chandler Henley joined the Titans in 2018 after spending the previous three years coaching tight ends at Yale, his alma mater.
- The 2019 Titans ranked third in the NFL in rushing, first in red zone efficiency and fourth in yards per
- The 2017 Yale squad earned its first outright lvy League title since 1980, and Henley helped starting tight end Jaeden Graham win first-team All-Ivy League honors.
- Henley spent three total seasons at Vanderbilt University, starting as an offensive/recruiting graduate assistant (2012-13) and adding assistant quarterback coach to his responsibilities in 2014.
- A native of Littleton, Colo., Henley played wide receiver for Yale (2002-06), recording 110 receptions for 1,609 yards and 11 touchdowns during his career.

ZAK KUHR QUALITY CONTROL

Click For Complete Online Bio

- Offensive analyst at the University of Texas in
- Spent two seasons at Texas State. In addition to coaching running backs for the Bobcats from 2017-18, he was the co-offensive coordinator in 2017 and the offensive coordinator/assistant head coach in 2018.



- Coached running backs at Rutgers in 2016.
- Spent two years on the coaching staff at James Madison, serving as cooffensive coordinator and running backs coach in 2015 after coaching the running backs during the previous season.
- Served as a graduate assistant at Old Dominion in 2013.
- Interned under Urban Meyer at Ohio State for two seasons after a twoyear stint as a special teams coordinator at Edward Waters College.
- He is a native of Jacksonville, Fla.

ANTHONY MIDGET SECONDARY

Click For Complete Online Bio

- Midget was hired by the Titans in 2020 to coach the Titans secondary. He arrived in Tennessee with 14 years of coaching experience, including six seasons (2014-19) with the Houston Texans.
- From 2018-19, he was the Texans secondary coach. In 2018, the Texans finished ninth in the NFL with 15 interceptions and ranked fourth in points allowed (19.8 per game).
- He joined the Texans in 2014 as the assistant secondary coach and spent four seasons in that role before being promoted.
- Before joining the NFL, he spent one season at Penn State coaching safeties (2013) and five seasons (2008-12) at Georgia State, including his final season there as defensive coordinator.
- His college coaching career started at his alma mater as a graduate assistant at Virginia Tech (2007) after entering coaching at Lake Worth (Fla.) High School from 2003-06.
- A Florida native, Midget was a three-year starter at cornerback for Virginia Tech and was a fifth-round selection by the Atlanta Falcons in 2000.

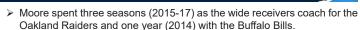
ROB MOORE WIDE RECEIVERS

Click For Complete Online Bio

- Moore joined the Titans in 2018 with 16 years of NFL experience as a player and coach.
- In 2019, A.J. Brown led the 2019 NFL rookie class in receiving yards (1,051), tied for the rookie lead in touchdown receptions (eight), ranked fifth among rookies in receptions (52) and ranked second among all NFL players in receiving average (20.2).



In 2018, Corey Davis, led the offense in his second season with 65 receptions, 891 receiving yards and four touchdowns, seeing dramatic increases from his rookie campaign. Davis' yardage total ranked ninth among all AFC receivers.

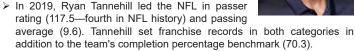


- During his three years in Oakland, he worked with Amari Cooper and Michael Crabtree, who totaled 435 receptions, 5,556 receiving yards and 43 touchdowns in that time.
- During his one year in Buffalo, he worked with Sammy Watkins, who set franchise records for a rookie with 65 receptions for 982 yards.
- Moore also spent time coaching at Syracuse (2010-13), Phoenix (Ariz.) Junior College (2009) and Montclair (N.J.) High School (2002-03).
- A native of Hempstead, N.Y., Moore had a 12-year NFL career playing for the New York Jets (1990-94) and Arizona Cardinals (1995-2001).

PAT O'HARA **QUARTERBACKS**

Click For Complete Online Bio

> O'Hara joined the Titans in 2018 after spending three seasons (2015-17) with the Houston Texans as an offensive assistant who helped coach quarterbacks. He arrived in Tennessee with 19 previous seasons of coaching experience.



- In 2018, quarterback Marcus Mariota set a then-franchise record with a 68.9 completion percentage. He also finished with a career-best average of 7.64 yards per attempt and a career-low eight interceptions.
- O'Hara spent 10 years coaching in the Arena Football League, including stints as a head coach for the Los Angeles Avengers (2009), Tri-Cities Fever (AF2, 2009), Orlando Predators (2010-11) and New Orleans Voo-Doo (2012-14).
- O'Hara was an offensive coordinator for the AFL's Tampa Bay Storm for three seasons (2005, 2007-08).
- A native of Santa Monica, Calif., O'Hara was a 10th round selection for the Tampa Bay Buccaneers in the 1991 NFL Draft.

FRANK PIRAINO STRENGTH & CONDITIONING

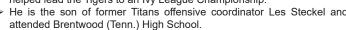
Click For Complete Online Bio

- ➤ Piraino joined the Titans in 2019 after serving as head strength and conditioning coach for football at Boston College, where he spent six total seasons (2013-18).
- Piraino joined head coach Steve Addazio at Boston College after spending two seasons (2011-12) as his head strength and conditioning coach
 - at Temple and one year as the head strength and conditioning coach for football at Marshall (2010).
- He served on the strength and conditioning staff at the University of Florida for five years (2005-09), during a stretch when Florida won a pair of national championships (2006 and 2008) under head coach Urban Meyer.
- He also spent time at Notre Dame (2004), Michigan State (2003-04) and Walsh Jesuit (Cuyahoga Falls, Ohio) High School (2000-03), as well as an internship with the Cleveland Indians (2000-01).
- Piraino graduated from the University of Akron and later earned a master's degree from Michigan State.

LUKE STECKEL OFFENSIVE ASSISTANT

Click For Complete Online Bio

- > Steckel joined the Titans in 2013 as an assistant to the head coach and was promoted to offensive assistant the following season. He also served as assistant wide receivers coach in 2017.
- The 2019 Titans ranked third in the NFL in rushing. first in red zone efficiency and fourth in yards per
 - He joined the Titans after spending four seasons (2009-2012) with the Cleveland Browns as the assistant to the head coach. He spent three seasons as a linebacker at Princeton (2004-06), where he
- helped lead the Tigers to an Ivy League Championship. He is the son of former Titans offensive coordinator Les Steckel and







TITANS 2020 ASSISTANT COACHES

JOHN STREICHER COORDINATOR OF FOOTBALL DEVELOPMENT

TennesseeTitans.com/Media

Click For Complete Online Bio

Streicher joined the Titans in 2018 after spending the previous two years (2016-17) as Texas State's director of football operations. There he managed the day-to-day operations of the program and oversaw recruiting under Bobcats head coach Everett Withers.




- From 2014-15, Streicher served on James Madison's football staff. He was promoted to the director of football operations and player personnel in 2015 after originally joining JMU as special assistant to the head coach.
- A native of Cincinnati, Ohio, Streicher went to James Madison after spending six seasons on the football staff at Ohio State.

MIKE SULLIVAN ASSISTANT OFFENSIVE LINE

Click For Complete Online Bio

- Sullivan is in his 17th season coaching in the NFL in 2019. His resume includes eight years as an NFL offensive line coach and five campaigns with the Titans.
- ➤ In 2019, the Titans finished third in the NFL in rushing offense with Derrick Henry leading the league in rushing yards (1,540). Rookie Nate



- Davis started 15 consecutive games (including playoffs) at right guard.
 ➤ He joined the Titans in 2014 after one season as offensive line coach for the Cleveland Browns (2013).
- Sullivan spent four seasons (2009-12) as offensive line coach for the San Diego Chargers. He had two other stints with the Browns as offensive line coach (2007-08) and assistant offensive line coach (2001-04).
- ➤ He has three seasons of college experience, as offensive line coach for Western Michigan (2005-06) and as a graduate assistant for the University of Miami (Fla.) (2000).
- Sullivan began his coaching career in 1997, spending five seasons coaching in Europe.
- A native of Chicago, Ill., Sullivan played in 48 games for the Tampa Bay Buccaneers from 1992-95.

TERRELL WILLIAMS DEFENSIVE LINE

Click For Complete Online Bio

- Williams joined the Titans in 2018 with 20 previous years of coaching experience, including six seasons in the NFL.
- In 2019, he helped acclimate first-round rookie Jeffery Simmons to the NFL, while veteran Jurrell Casey earned his fifth consecutive Pro Bowl berth.
- In 2018, Casey was named to the Pro Bowl after leading the defense with seven sacks. The Titans defense ranked eighth overall and third in points allowed.
- He spent three seasons coaching the defensive line with the Miami Dolphins (2015-17).
- During Williams' tenure with the Dolphins, Cameron Wake tallied 29 sacks, the eighth-highest total by a player, and Ndamukong Suh posted 15.5 sacks, the eighth-highest number of sacks among defensive tackles.
- Williams also spent three seasons coaching the defensive line with the Oakland Raiders (2012-14).
- Prior to joining the NFL coaching ranks, Williams spent time at Texas A&M (2010-11), Purdue (2006-09), Akron (2004-05), Youngstown State (2002-03), North Carolina A&T (1999-2001) and Fort Scott Community College (1998).
- ➤ A native of Los Angeles, Calif., Williams played collegiately at East Carolina as a nose tackle.



)

Fans that will be present for at least Titans' first three games of 2020—at Denver (Sept. 14), against Jacksonville (Sept. 20) and at Minnesota (Sept. 27).

3

NFL players who tallied at least 60 tackles for loss, eight forced fumbles and 150 quarterback pressures (per Sportradar) from 2016 to 2019. The list includes Titans outside linebacker **Jadeveon Clowney**, as well as the Los Angeles Rams' **Aaron Donald** and the Arizona Cardinals' **Chandler Jones**.

3

Yards allowed by the Titans defense in the third quarter last week at Denver.

4

Consecutive winning seasons by the Titans, including their 9-7 record during the 2019 regular season. The Titans are one of four teams with an active streak of four or more consecutive winning seasons (New England, Seattle, Kansas City).

17

Career game-winning drives by quarterback **Ryan Tannehill**, including last week's win at Denver.

17

Interceptions since the beginning of 2017 by fourth-year safety **Kevin Byard**, who owns the highest total in the NFL in that time period.

20

Total wins, including playoffs, by **Mike Vrabel** in his first two seasons as head coach (2018-19). He owns the second-highest total in franchise history for a head coach's first two campaigns (21 by **Jack Pardee**).

20.2

Receiving average in 2019 by wide receiver **A.J. Brown**, who ranked second in the NFL (**Mike Williams**, L.A. Chargers) and tied for the sixth-best figure in franchise history.

30.4

Average points per game by the Titans in their final 10 games of the 2019 regular season. Only Baltimore (34.7) and New Orleans (33.0) averaged more points in that span.

75.6

Percent of drives in the red zone that ended in touchdowns for the Titans during the 2019 regular season (34 of 45). They led the NFL in the category.

101

Receiving yards last week at Denver by wide receiver Corey Davis, who tallied the third-highest single-game total of his career.

117.5


Passer rating by **Ryan Tannehill** during the 2019 regular season. He led the NFL, joining **Steve McNair** (100.4 in 2003) as the only franchise quarterbacks to lead the NFL in passing since the current passer rating system was implemented in 1973.

1,051

Receiving yards in 2019 by **A.J. Brown**, who led all NFL rookies and ranked 10th overall in the AFC.

1.540

Rushing yards by **Derrick Henry** in 2019. He led the NFL and produced the fourth-best rushing yardage total in franchise history.



WHAT TO LOOK FOR IN 2020

WHAT TO LOOK FOR - TEAM

- The Titans need three wins to reach 100 all-time wins at Nissan Stadium, including postseason. They enter 2020 with a combined regular season and postseason record at Nissan Stadium (opened in 1999) of 97-75.
- The Titans can record their fifth consecutive season with a winning record. It would be the second-longest such streak in franchise history trailing only the Oilers' seven consecutive winning records from 1987 through 1993. Entering 2020, the Titans own the fourth-longest active streak of winning seasons in the NFL behind only the New England Patriots (19), Seattle Seahawks (eight) and Kansas City Chiefs (seven).

WR A.J. BROWN

- Needs 1,000 receiving yards to become the 11th player to reach 1,000 receiving yards in each of his first two NFL seasons. He would be the first NFL player since Michael Thomas (2016-17) and the only player in Titans/Oilers history other than Bill Groman (1960-61) to accomplish the feat.
- Needs 1,000 receiving yards, 50 receptions and five receiving touchdowns to become the ninth player in NFL history to accomplish the feat in each of his first two seasons.
- Needs five 100-yard receiving games to become the ninth NFL player with 10 such games through his first two seasons.

S KEVIN BYARD

- Needs three interceptions in 2020 (17 interceptions entering the season) to become the 15th player in franchise history to reach 20 career interceptions. The most recent Titans player to do so was safety Michael Griffin.
- Can record four or more interceptions for the fourth consecutive season. He would join **Darryll Lewis** (1994-98) as the only players to do so in franchise history.
- Needs three interceptions and two sacks to become the sixth player with at least 20 interceptions and five sacks through his first five seasons in NFL history. He would join Kenny Easley, David Fulcher, Michael Downs, Erik McMillan and Greg Wesley.



RB DERRICK HENRY

- Can become the ninth player in NFL history to reach 1,000 rushing yards and 12 rushing touchdowns in three consecutive seasons. The most recent player to do so was LaDainian Tomlinson (2002-07).
- Needs 247 rushing yards in 2020 (3,833 yards entering the season) to pass Lorenzo White (4,079) for fourth place on the franchise's all-time rushing list. He would trail only Eddie George (10,009), Earl Campbell (8,574) and Chris Johnson (7,965).
- Can become the fourth player in franchise history with three consecutive 1,000-yard rushing seasons, joining Earl Campbell (1978–1981), Eddie George (1996–2000) and Chris Johnson (2008–2013).
- Needs 13 rushing touchdowns in 2020 (38 entering the season) to pass Chris Johnson for third place on the franchise's all-time rushing touchdowns list. He would sit behind only Earl Campbell (73) and Eddie George (64).
- Needs 1,500 rushing yards and 15 rushing touchdowns to become the fourth player in NFL history to accomplish the feat in consecutive seasons. He would join Terrell Davis (1997-98), Shaun Alexander



Page 32 of 100

(2004-05) and Larry Johnson (2005-06).

Needs two games with at least 200 rushing yards to become the third player in NFL history with four such games in his first five seasons. Only Earl Campbell and LaDainian Tomlinson have previously accomplished the feat.

CB JOHNATHAN JOSEPH

Can record his eighth career season with at least one interception return for a touchdown to tie Charles Woodson and Rod Woodson for first place in NFL history.

P BRETT KERN

- > Can record his seventh total season and fourth consecutive campaign with a net punting average of at least 40.0 yards. No other punter in franchise history has had one such season.
- Needs 23 punts in 2020 (839 punts with the Titans entering the season) to pass Craig Hentrich (861) for the most career punts in franchise history.
- Became the seventh player in franchise history to play 12 seasons for the organization, joining Bruce Matthews (1983–2001), Elvin Bethea (1968–1983), Brad Hopkins (1993–2005), Gregg Bingham (1973–1983), Mike Munchak (1982–1993) and Craig Hentrich (1998–2009). Kern is the first to accomplish the feat exclusively in the "Titans era" (1999–present).
- Needs four games in 2020 (170 career games with the Titans entering the season) to pass Gregg Bingham (173) for fifth place on the franchise's career games played list, and Kern needs eight games to pass Craig Hentrich for fourth place. He would trail only Bruce Matthews (296), Elvin Bethea (210) and Brad Hopkins (194).

GM JON ROBINSON

Can become the only Titans/Oilers general manager other than Mike Holovak (1989–1993) to oversee five consecutive winning seasons in his first five years on the job. Only two general managers in franchise history have presided over five total winning seasons with the organization: Bum Phillips and Holovak.

QB RYAN TANNEHILL

- > Can produce his fifth career season with at least 3,000 passing yards and his third career season with at least 4,000 passing yards.
- Entered 2020 with a current streak of seven consecutive regular season games with at least two touchdown passes, which is the best streak of his career (five in 2015) and ranks second in franchise history to Marcus Mariota's record eight consecutive games with two touchdown passes in 2016.
- ➤ Entered 2020 with a current streak of 10 consecutive regular season games with at least one touchdown pass, the longest streak by a Titans quarterback since **Steve McNair** (10) from 2003 to 2004.
- Can become the first player in franchise history to produce consecutive seasons with a passer rating of at least 100.0 (117.5 in 2019).

HEAD COACH MIKE VRABEL

Mike Vrabel can become the second head coach in franchise history to produce winning seasons in each of his first three seasons as head coach, joining Jack Pardee (four seasons: 1990–1993).

Page 33 of 100

NISSAN STADIUM

In 2015, the Titans and Nissan North America announced the formation of a 20-year, exclusive namingrights partnership that



Week 2: Titans vs. Jaguars

rebranded Nashville's downtown stadium as Nissan Stadium.

Nissan Stadium hosts all Titans home football games, Tennessee State University football games, the Music City Bowl, the CMA Music Festival and numerous other events.

The procurement of naming rights to Nissan Stadium fit the automotive company's 'Fewer, Bigger, Better' marketing strategy, which has included ongoing sponsorships of NBC's 'The Voice,' the Heisman House college football program and a major advertising presence in this year's Super Bowl. Nissan is also now the official automotive partner of the Tennessee Titans.

Nissan's ever-growing footprint in Tennessee includes vehicle and powertrain manufacturing facilities in Smyrna and Decherd respectively, along with its North American headquarters in Franklin.

The Nissan Smyrna Plant began operations in 1983 and employs more than 8,400 people. In 2014, the Smyrna plant assembled more than 648,000 vehicles, making it the highest volume automotive assembly plant in North America. Nissan also has a major manufacturing presence in Canton, Miss., along with research and development groups in California, Arizona and Michigan. In total, the company employs more than 22,000 employees in the U.S.

One component of the Titans-Nissan partnership is assisting charitable organizations throughout Middle Tennessee in an array of community outreach programs. A centerpiece of this is the annual "Taste of Titans" charitable event, for which Nissan serves as presenting sponsor. During the course of a 20-year relationship, a total of more than \$1 million resulting from these annual events is anticipated to be distributed to local non-profit organizations.

Nissan Stadium is a city-owned venue that has housed the Titans since 1999. The naming rights agreement includes the opportunity for Nissan branding on the exterior of the stadium, as well as stadium signage and other unique displays inside the stadium. LP Building Products held the naming rights to the stadium from 2006 until the Nissan partnership was established in 2015.

Titans/Oilers all-time regular-season record by home venue:

Stadium	Seasons	W-L-T	Pct.	
Jeppesen Stadium	1960-1964	25-11-0	.694	Ī
Rice Stadium	1965-1967	11-10-0	.524	
Astrodome	1968-1996	113-103-2	.523	
Liberty Bowl	1997	6-2-0	.750	
Dudley Field (Vanderbilt Stadium)	1998	3-5-0	.375	
Nissan Stadium	1999-2020	95-73-0	.565	



NISSAN STADIUM RECORD WHEN ...

The Titans at Nissan Stadium (1999-present):

	Games	Record	Pct.	
Regular Season	168	95-73	.565	
Postseason	4	2-2	.500	
Combined	172	97-75	.564	

Record When	Reg. Season	Playoffs
September	19-15	-
October	21-20	
November	22-16	
December	31-21	
January	2-1	2-2
Thursday	4-2	
Friday	0-1	
Saturday	2-1	2-1
Sunday	83-66	0-1
Monday	6-3	
Against own division	39-30	0-1
Against AFC	69-57	2-2
Against NFC	26-16	
Overtime games	6-6	1-0
In primetime	11-10	
Temperature 80+	7-6	
Temperature <40	8-10	1-0
Titans score 20 points	78-30	2-0
Titans score 30 points	33-5	1-0
Titans allow <20 points	62-13	1-1
Titans allow <10 points	13-0	
Titans net 300 yards	71-44	1-2
Opponents net <300 yar	ds 48-10	1-2
Titans commit 0 turnove	rs 29-9	
Titans force 2 turnovers	62-22	

WINNING AT HOME

Since the midway point of the 2016 season, the Titans have been one of the NFL's most successful teams at home. In that time, the Titans have won 20 of their 28 games at Nissan Stadium.

In 2018, the Titans won six games and lost twice at Nissan Stadium. They followed that with a 4-4 home record in 2019.

Since the weekend of their 2016 home victory over the Jaguars (Oct. 27, 2016), the Titans' winning percentage in home games is one of the highest in the NFL.

Highest winning percentage in home games (regular season) from Week 8 of 2016 (Oct. 27, 2016) through 2019:

Team		Wins	Losses	Ties	Win Pct
1.	New England Patriots	23	5	0	.821
2.	Baltimore Ravens	23	6	0	.793
3.	New Orleans Saints	22	7	0	.759
4.	Kansas City Chiefs	21	8	0	.724
5.	Tennessee Titans	20	8	0	.714
6.	Green Bay Packers	19	8	1	.696
7.	Philadelphia Eagles	20	9	0	.690
	Minnesota Vikings	20	9	0	.690
	Dallas Cowboys	20	9	0	.690
10.	Pittsburgh Steelers	19	9	0	.679

TITANS/OILERS ALL-TIME RECORD

	W	L	Т	
Regular Season:	441	470	6	
Home	253	203	2	
Road	188	267	4	
As Titans (1999-present)	174	163	0	
As Oilers (1960-1998)	267	307	6	
Postseason:	17	21	0	
Home	6	5	0	
Road	11	15	0	
Super Bowl (XXXIV)	0	1	0	
As Titans (1999-present)	8	8	0	
As Oilers (1960-1998)	9	13	0	

All-time playoff appearances by the Oilers/Titans: 1960, 1961, 1962, 1967, 1969, 1978, 1979, 1980, 1987, 1988, 1989, 1990, 1991, 1992, 1993, 1999, 2000, 2002, 2003, 2007, 2008, 2017, 2019

All-time division titles by the Oilers/Titans: 1960, 1961, 1962, 1967, 1991, 1993, 2000, 2002, 2008

FOUR CONSECUTIVE WINNING SEASONS

In 2019, the Titans recorded their fourth season with a winning record in four seasons since Jon Robinson was hired as general manager.

In the "Titans era" (1999–present), it marks the first time the team has had as many as three consecutive winning campaigns.

With 9-7 records every season from 2016 through 2019, the Titans own the fourth-longest active streak of winning seasons in the NFL through 2019. Only the New England Patriots (19), Seattle Seahawks (eight) and Kansas City Chiefs (seven) have longer streaks.

Most current consecutive winning seasons (through 2019):

Team		Total	Seasons
1.	New England Patriots	19	2001-2019
2.	Seattle Seahawks	8	2012-2019
3.	Kansas City Chiefs	7	2013-2019
4.	Tennessee Titans	4	2016-2019
5.	New Orleans Saints	3	2017-2019
	Baltimore Ravens	3	2017-2019
	Philadelphia Eagles	3	2017-2019
	Los Angeles Rams	3	2017-2019

WINNING IN THE AFC SOUTH

From 2017 through 2019, the Titans were 11-7 in games versus AFC South opponents. Their .611 winning percentage was the best in the division during that time period.

The Titans finished the 2017 regular season with a 5-1 record in the AFC South, giving them their second-best divisional record since the formation of the AFC South in 2002. In 2018 and 2019, the Titans went 3-3 within the division.

Best division winning percentage in the AFC South from 2017–2019:

Tea	ım	Wins	Losses	Ties	Win %
1.	Tennessee Titans	11	7	0	.611
2.	Indianapolis Colts	9	9	0	.500
	Houston Texans	9	9	0	.500
4.	Jacksonville Jaguars	7	11	0	.389

Best final division records for the Titans since the AFC South was formed in 2002:

Sea	ason	Wins	Losses	Win %
1.	2002	6	0	1.000
2.	2017	5	1	.833
3.	2008	4	2	.667
	2003	4	2	.667
	2006	4	2	.667
	2007	4	2	.667
7.	2019	3	3	.500
	2018	3	3	.500
	2011	3	3	.500

YARDS PER PLAY IN 2019

The 2019 Titans finished the season with 5.805 total vards on 949 total plays. Their average of 6.12 yards per play was the fourth-best in the NFL.

The Titans' 6.12 yards per play was the franchise's best finish since 1990 (6.18).

Highest average yards per play in 2019:

Week 2: Titans vs. Jaguars

Tear	n	Yards Per Play	_
1.	Dallas Cowboys	6.46	
2.	Kansas City Chiefs	6.22	
3.	Baltimore Ravens	6.13	
4.	Tennessee Titans	6.12	
5.	San Francisco 49ers	6.02	
6.	New Orleans Saints	5.92	
7.	Los Angeles Chargers	5.90	
8.	Oakland Raiders	5.88	
9.	Tampa Bay Buccaneer	rs 5.86	
10.	Minnesota Vikings	5.83	

TOUCHDOWNS IN 2019

The Titans tied for third in the NFL in 2019 with 54 total touchdowns. The Titans' 2019 touchdown total ranked second all-time for the franchise behind only the 1961 club, which had 66 touchdowns.

Most touchdowns in 2019:

Tea	m	Total Touchdowns
1.	Baltimore Ravens	64
2.	San Francisco 49ers	56
3.	Tennessee Titans	54
	Tampa Bay Buccaneers	54
5.	New Orleans Saints	52
6.	Kansas City Chiefs	50
7.	Dallas Cowboys	49
	Seattle Seahawks	49
	New England Patriots	49
10.	Minnesota Vikings	47

SCORING DEFENSE, 2018-19

The Titans defense allowed 18.9 points per game in 2018, which was the third-best average in the NFL. It was the Titans' lowest average points allowed since 2008 (14.6). The Titans surrendered 21 or fewer points in 10 of their 16 games in 2018.

Since the beginning of the 2018 campaign, the Titans have allowed the fifth-fewest points in the NFL.

Fewest points allowed per game from 2018-2019:

Tea	m	Points Allowed/Game
1.	New England Patriots	17.2
2.	Baltimore Ravens	17.8
3.	Chicago Bears	18.2
4.	Buffalo Bills	19.8
5.	Tennessee Titans	19.8
6.	Minnesota Vikings	20.1
7.	Dallas Cowboys	20.2
8.	Pittsburgh Steelers	20.7
9.	Denver Broncos	20.8
10.	Los Angeles Chargers	21.1

Page 35 of 100

THIRD-DOWN DEFENSE IN 2019

In 2019, the Titans defense limited opponents to 74 conversions on 204 attempts on third down. The Titans defense ranked eighth in the NFL on third down with a 36.3 percentage.

In the combined first two seasons with **Mike Vrabel** as head coach from 2018–2019, the Titans defense ranked seventh in the NFL with a third-down percentage of 36.4 (149 of 409).

Top third-down defenses in 2019:

				Opp. 3ru	
Opponent		Conversions	Attempts	Down Pct.	
1.	New England Patriots	47	195	24.1	
2.	San Francisco 49ers	64	192	33.3	
	Dallas Cowboys	67	201	33.3	
4.	Philadelphia Eagles	70	205	34.1	
5.	Tampa Bay Buccanee	rs 75	218	34.4	
6.	New Orleans Saints	73	210	34.8	
7.	Buffalo Bills	76	212	35.8	
8.	Tennessee Titans	74	204	36.3	
9.	Pittsburgh Steelers	76	209	36.4	
	Chicago Bears	76	209	36.4	

LEAST PENALIZED TEAMS FROM 2018-2019

In **Mike Vrabel's** first two seasons as head coach, the Titans were called for the second-fewest total penalties in the NFL.

In 2019, the Titans finished eighth in the NFL in fewest penalties with a total of 99.

In 2018, the Titans were called for only 82 penalties, leading the NFL and setting a team record for the lowest number in a 16-game season (since 1978, excluding strike-shortened 1982 and 1987 seasons). They received no more than four penalties in nine of their 16 games. The previous franchise record for fewest penalties in a 16-game season was 84 by the 1983 Oilers.

Fewest total penalties from 2018-2019:

Tea	m	Penalties
1.	Carolina Panthers	179
2.	Tennessee Titans	181
3.	New England Patriots	187
4.	Minnesota Vikings	188
5.	Indianapolis Colts	199
6.	Chicago Bears	200
	Miami Dolphins	200
	Philadelphia Eagles	200
9.	New York Giants	204
10.	Cincinnati Bengals	207
	Detroit Lions	207



TITANS REBOUND AFTER 2-4 START

Week 2: Titans vs. Jaguars

Onn 3rd

After winning their 2019 regular season opener at Cleveland (Sept. 8), the Titans dropped four of their next five games to begin the season with a 2-4 record. From that point forward, they won nine of their last 13 games, including playoffs.

Since the NFL went to its current playoff format in 1990, 345 teams have gone 2-4 or worse in their first six games of a season. From that group, the Titans became the 21st team to earn a postseason berth.

Their wild card victory over the Patriots made the Titans the 10th team to win a playoff game and the 11th team to advance to the divisional round after faring no better than 2-4 in their first six games.

A week later, the Titans became the third such team to advance to the conference championship, joining the 2002 Titans (2-4) and the 1996 Jacksonville Jaguars (2-4).

As a franchise, the Titans/Oilers have advanced to the divisional round or beyond three times following a 2-4 or worse start through six games. In addition to the 2019 squad and the 2002 club, the 1993 Oilers went to the divisional round with a first-round bye.

NFL teams that advanced to the divisional playoff round and beyond after going 2-4 or worse in their first six regular season games, 1990–2019:

Toom	Saaaan	First	Final Reg.	Advanced
Team	Season	6 Games	Season W-L	To (Round)
Tennessee Titans	2019	2-4	9-7	Conference
Indianapolis Colts	2018	1-5	10-6	Divisional
Seattle Seahawks	2015	2-4	10-6	Divisional
Kansas City Chiefs	2015	1-5	11-5	Divisional
Denver Broncos	2011	2-4	8-8	Divisional
Tennessee Titans	2002	2-4	11-5 ^a	Conference
New York Jets	2002	2-4	9-7	Divisional
Minnesota Vikings	1999	2-4	10-6	Divisional
Jacksonville Jaguars	s 1996	2-4	9-7	Conference
Houston Oilers	1993	2-4	12-4 ^b	Divisional
San Diego Chargers	1992	2-4	11-5	Divisional

a - First-round bye; b - First-round bye

THE SIXTH SEED

The Titans entered the 2019 playoffs with a 9-7 record and the sixth and final seed in the AFC playoffs. In winning their wild card game at New England and their divisional matchup at Baltimore, they became the NFL's first No. 6 seed to reach the conference championship game since 2010.

Since the NFL instituted the current 12-team playoff format in 1990, the Titans joined the 2005 Pittsburgh Steelers, 2008 Philadelphia Eagles, 2008 Baltimore Ravens, 2010 New York Jets and 2010 Green Bay Packers in reaching the conference championship game as No. 6 seeds.

No. 6 playoff seeds to reach the conference championship game, 1990–2019:

Season 2019	Team Tennessee	Conference AFC	Advanced To AFC Championship Game
2010	Green Bay	NFC	Won Super Bowl XLV
2010	New York Jets	AFC	Conference Championship
2008	Baltimore	AFC	Conference Championship
2008	Philadelphia	NFC	Conference Championship
2005	Pittsburgh	AFC	Won Super Bowl XL



TITANS OUARTERBACKS

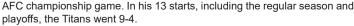
No.	Name	Ht	Wt	Exp	College
17	Tannehill, Ryan	6-4	217	9	Texas A&M
5	Woodside, Logan	6-1	213	1	Toledo

#17 - QB RYAN TANNEHILL

6-4, 207, 9th Year (2nd with Titans), Texas A&M Click for complete bio

Quarterback Ryan Tannehill is in his ninth NFL season and his second campaign with the Titans in 2020. He received a multi-year contract extension during the 2020 offseason.

In 2019, Tannehill took control as the team's starting quarterback in Week 7 and subsequently led the Titans to the playoffs and an appearance in the



Tannehill set single-season franchise records and led the NFL with a 117.5 passer rating and a passing average of 9.6 yards per attempt. His passer rating was the fourth-highest figure in NFL history among qualifiers. Additionally, he set a club record and placed third in the NFL with a 70.3 completion percentage.

Tannehill was named AFC Offensive Player of the Month for December 2019 and was named to his first career Pro Bowl. He also won the Associated Press Comeback Player of the Year Award.

Originally a first-round selection (eighth overall) by the Miami Dolphins in the 2012 NFL Draft, Tannehill was acquired by the Titans in a trade with the Dolphins on March 15, 2019. The Titans sent a 2019 seventh-round pick and a 2020 fourth-round selection to Miami in exchange for Tannehill and a 2019 sixth-rounder.

Over his seven seasons in Miami, he started 88 games, threw for 20,434 yards and 123 touchdowns, and rushed for 1,210 yards and six scores. When he left Miami, he ranked second in franchise history behind Chad Pennington in both career completion percentage (62.8) and career passer rating (87.0). He authored 13 game-winning drives for the Dolphins.

During the first four seasons of his career (2012-15), Tannehill's passing yardage total—15,460 yards—was the third highest mark in NFL history, behind only Peyton Manning and Dan Marino. Tannehill's two 4,000-yard passing seasons (2015 and 2014) were the only ones recorded by a Dolphins quarterback other than Marino (six times). The Dolphins reached the playoffs in 2016, breaking an eight-year postseason drought.

A native of Big Spring, Texas, Tannehill attended Texas A&M, where he earned honorable mention All-America honors as a senior. He played both quarterback and wide receiver, passing for 5,450 yards and 42 touchdowns and adding 112 receptions for 1,596 yards and 10 scores.

2020 Notes:

> At Denver (9/14), opened the season on Monday Night Football with a 97.9 passer rating after completing 29 of 43 passes for 249 yards with two touchdowns and no interceptions. He also rushed for 14 yards on three attempts. He registered his 17th career game-winning drive and his fourth as a member of the Titans. On the team's final drive, which ended with the go-ahead 25-yard field goal by Stephen Gostkowski, Tannehill completed five of seven attempts for 40 yards. His two touchdown passes included a one-yard pass to tight end MyCole Pruitt in the second quarter and a one-yard touchdown toss to tight end Jonnu Smith in the fourth quarter. He extended his streak to 11 consecutive regular season games with at least one touchdown pass, the longest streak by a Titans quarterback since Steve McNair's franchise-record 23 straight games from 2001 to 2002. He also extended his streak to eight consecutive regular season games with at least two touchdown passes, the best streak of his career (five in 2015) and tied for the best such streak in franchise history (Marcus Mariota, 2016). His 43 passing attempts were his most in a game since Sept. 18, 2016 (45 vs. New England).

2019 NFL PASSING LEADERS

Rvan Tannehill led the NFL in 2019 with a 117.5 passer rating and a 9.6-yard passing average. He also placed third in completion percentage (70.3) and second in touchdown percentage (7.7).

Tannehill became the organization's only quarterback other than Steve McNair in 2003 to lead the NFL in passer rating. New Orleans' Drew Brees finished in second place behind Tannehill with a 116.3 passer rating.

Highest passer rating in 2019 (qualifiers only):

Week 2: Titans vs. Jaguars

Player		Team	Passer Rating
1.	Ryan Tannehill	Tennessee Titans	117.5
2.	Drew Brees	New Orleans Saints	116.3
3.	Lamar Jackson	Baltimore Ravens	113.3
4.	Kirk Cousins	Minnesota Vikings	107.4
5.	Russell Wilson	Seattle Seahawks	106.3
6.	Matthew Stafford	Detroit Lions	106.0
7.	Patrick Mahomes	Kansas City Chiefs	105.3
8.	Jimmy Garoppolo	San Francisco 49ers	102.0
9.	Derek Carr	Oakland Raiders	100.8
10.	Dak Prescott	Dallas Cowboys	99.7

Highest completion percentage in 2019 (qualifiers only):

Play	yer	Team	Comp. Pct.	
1.	Drew Brees	New Orleans Saints	74.3	
2.	Derek Carr	Oakland Raiders	70.4	
3.	Ryan Tannehill	Tennessee Titans	70.3	
4.	Kirk Cousins	Minnesota Vikings	69.1	
	Jimmy Garoppolo	San Francisco 49ers	69.1	
6.	Deshaun Watson	Houston Texans	67.3	
7.	Matt Ryan	Atlanta Falcons	66.2	
8.	Russell Wilson	Seattle Seahawks	66.1	
	Lamar Jackson	Baltimore Ravens	66.1	
10.	Philip Rivers	Los Angeles Chargers	66.0	

Highest passing average in 2019 (yards per attempt; qualifiers only):

Pla	yer	Team	Yards/Att.
1.	Ryan Tannehill	Tennessee Titans	9.6
2.	Matthew Stafford	Detroit Lions	8.6
3.	Jimmy Garoppolo	San Francisco 49ers	8.4
4.	Patrick Mahomes	Kansas City Chiefs	8.3
5.	Dak Prescott	Dallas Cowboys	8.2
	Jameis Winston	Tampa Bay Buccaneers	8.2
7.	Kirk Cousins	Minnesota Vikings	8.1
8.	Russell Wilson	Seattle Seahawks	8.0
9.	Derek Carr	Oakland Raiders	7.9
	Drew Brees	New Orleans Saints	7.9

Highest touchdown percentage in 2019 (qualifiers only):

Pla	yer	Team	TD Pct.	
1.	Lamar Jackson	Baltimore Ravens	9.0	
2.	Ryan Tannehill	Tennessee Titans	7.7	
3.	Drew Brees	New Orleans Saints	7.1	
4.	Matthew Stafford	Detroit Lions	6.5	
5.	Russell Wilson	Seattle Seahawks	6.0	
6.	Kirk Cousins	Minnesota Vikings	5.9	
7.	Jimmy Garoppolo	San Francisco 49ers	5.7	
8.	Patrick Mahomes	Kansas City Chiefs	5.4	
9.	Jameis Winston	Tampa Bay Buccaneers	5.3	
	Deshaun Watson	Houston Texans	5.3	

Tannehill's 2020	annehill's 2020 Game-by-Game Statistics:																		
		-		Pa	ssing											R	ushing		
Date/Opp W-L	G/S	Att	Cmp	Pct	Yds	Yd/Att	TD	TD%	Int	Int%	Lg	Sack	Lost	Rate	Att	Yds	Avg	Lg	TD
9/14 at Den W	QB	43	29	67.4	249	5.8	2	4.7	0	0.0	23	1	2	97.9	3	14	4.4	11	0
9/20 vs. Jax																			
9/27 at Min																			
10/4 vs. Pit																			
10/11 vs. Buf																			
10/18 vs. Hou																			
11/1 at Cin																			
11/8 vs. Chi																			
11/12 vs. Ind																			
11/22 at Bal																			
11/29 at Ind																			
12/6 vs. Cle																			
12/13 at Jax																			
12/19-20 vs. Det																			
12/27 at GB																			
1/3 at Hou																			

Tannehill's Career Regular Season Statistics (2012-18 with Miami):

		_			F	assing			,								R	ushing		
Year	G	S	Att	Cmp	Pct	Yds	Yd/Att	TD	TD%	Int	Int%	Lg	Sack	Lost	Rate	Att	Yds	Avg	Lg	TD
2012	16	16	484	282	58.3	3,294	6.8	12	2.5	13	2.7	80	35	234	76.1	49	211	4.3	31	2
2013	16	16	588	355	60.4	3,913	6.7	24	4.1	17	2.9	67	58	399	81.7	40	238	6.0	48	1
2014	16	16	590	392	66.4	4,045	6.9	27	4.6	12	2.0	50	46	337	92.8	56	311	5.6	40	1
2015	16	16	586	363	61.9	4,208	7.2	24	4.1	12	2.0	54	45	420	88.7	32	141	4.4	28	1
2016	13	13	389	261	67.1	2,995	7.7	19	4.9	12	3.1	74	29	216	93.5	39	164	4.2	18	1
2017	0	0						lı	njured F	Reserv	/e									
2018	11	11	274	176	64.2	1,979	7.2	17	6.2	9	3.3	75	35	279	92.7	32	145	4.5	20	0
2019	12	10	286	201	70.3	2,742	9.6	22	7.7	6	2.1	91	31	212	117.5	43	185	4.3	25	4
2020	1	1	43	29	67.4	249	5.8	2	4.7	0	0.0	23	1	2	97.9	3	14	4.67	11	0
Totals	101	993	3,240	2,059	63.5	23,425	7.2	147	4.5	81	2.5	91	280	2,099	89.9	294	1,409	4.79	48	10

Tannehill's 2019/Career Postseason Statistics:

	Passing									R	ushing									
Year	G	S	Att	Cmp	Pct	Yds	Yd/Att	TD	TD%	Int	Int%	Lg	Sack	Lost	Rate	Att	Yds	Avg	Lg	TD
2016	0	0	0	0	-	0	-	0	-	0	-	-	0	0	-	0	0	-	-	0
2019	3	3	60	36	60.0	369	6.2	5	8.3	1	1.7	45	5	40	98.5	13	35	2.7	9	1
Totals	3	3	60	36	60.0	369	6.2	5	8.3	1	1.7	45	5	40	98.5	13	35	2.7	9	1

Tannehill's Regular Season Single-Game Highs:

Attempts - 58 at N.Y. Jets (11/29/15)

Completions - 35 vs. Minnesota (12/21/14)

Passing Yards - 431 at Arizona (9/30/12)

Touchdown Passes - 4 (Twice, last vs. Houston, 10/25/15)

Long Completion - 91t at Oakland (12/8/19)

Completion Percentage - 79.3 vs. L.A. Chargers (10/20/19)

Passer Rating - 155.3 vs. Oakland (9/23/18)

Rushing Attempts - 8 (Twice, last at N.Y. Jets 9/16/18)

Rushing Yards - 56 at Pittsburgh (12/8/13)

Long Rush - 48 at Pittsburgh (12/8/13)

Rushing Touchdowns - 2 vs. Jacksonville (11/24/19)

Tannehill's Playoff Single-Game Highs:

Attempts - 31 at Kansas City (1/19/20)

Completions - 21 at Kansas City (1/19/20)

Passing Yards - 209 at Kansas City (1/19/20)

Touchdown Passes - 2 (Twice, last at Kansas City, 1/19/20)

Long Completion - 45t at Baltimore (1/11/20)

Completion Percentage - 67.7 at Kansas City (1/19/20)

Passer Rating - 108.1 at Kansas City (1/19/20)

Rushing Attempts - 6 at Baltimore (1/11/20)

Rushing Yards - 13 at Baltimore (1/11/20)

Long Rush - 9 at Baltimore (1/11/20)

Rushing Touchdowns - 1 at Baltimore (1/11/20)



GAME PREVIEW

SINGLE-SEASON FRANCHISE RECORDS

Rvan Tannehill's 2019 regular season totals included 2.742 vards. 22 touchdowns and six interceptions on 201-of-286 passing. His passer rating of 117.5 ranked first in the NFL.

Tannehill set three of the franchise's major single-season passing records. He established new benchmarks for passer rating, completion percentage (70.3) and passing average (9.6).

Steve McNair established the franchise's single-season record with a passer rating of 100.4 in 2003, his MVP season. Marcus Mariota set the completion percentage mark for the club in 2018, completing 68.9 percent of his passes. For passing average (yards per attempt), George Blanda held the team record since 1961, the franchise's second season, when he averaged 9.2 yards per pass.

Single-season passer rating leaders, franchise history:

Pla	yer	Season	Rating	
1.	Ryan Tannehill	2019	117.5	
2.	Steve McNair	2003	100.4	
3.	Warren Moon	1990	96.8	
4.	Marcus Mariota	2016	95.6	
5.	Marcus Mariota	2018	92.3	

Single-season completion percentage leaders, franchise history:

Pla	yer	Season	Comp Pct	
1.	Ryan Tannehill	2019	70.3	
2.	Marcus Mariota	2018	68.9	
3.	Cody Carlson	1992	65.6	
4.	Warren Moon	1992	64.7	
5.	Ken Stabler	1980	64.1	

Single-season passing average leaders (yards per attempt), franchise history:

Pla	yer	Season	Yards/Att	
1.	Ryan Tannehill	2019	9.6	
2.	George Blanda	1961	9.2	
3.	Steve McNair	2003	8.0	
	Warren Moon	1990	8.0	
5.	Warren Moon	1988	7.9	

<u>SEASON GAMES WITH A 130 RATING</u>

Ryan Tannehill registered a total of six single-game passer ratings of 130 or greater in only 10 starts during the 2019 regular season. He tied Seattle's Russell Wilson with the most such performances in 2019 and also tied for the most by any NFL starting quarterback in any season since 1960. Green Bay's Aaron Rodgers (2011) and Dallas' Tony Romo (2014) are the only other quarterbacks to accomplish the feat.

In franchise history, former Oilers quarterback Chris Chandler previously had the most season games with a 130-plus passer rating, with four in 1995.

Most starts by a quarterback with a passer rating of 130.0 or greater, 1960-2019:

Pla	yer	Season	Team	Games
1.	Ryan Tannehill	2019	Tennessee Titans	6
	Russell Wilson	2019	Seattle Seahawks	6
	Tony Romo	2014	Dallas Cowboys	6
	Aaron Rodgers	2011	Green Bay Packers	6
5.	Lamar Jackson	2019	Baltimore Ravens	5
	Kirk Cousins	2019	Minnesota Vikings	5
	Matt Ryan	2016	Atlanta Falcons	5
	Aaron Rodgers	2014	Green Bay Packers	5
	Peyton Manning	2013	Denver Broncos	5
	Steve Young	1993	San Francisco 49ers	5
	Joe Montana	1989	San Francisco 49ers	5

CONSECUTIVE GAMES WITH A 130 RATING

Week 2: Titans vs. Jaquars

During the 2019 campaign. Rvan Tannehill produced a streak of four consecutive games with a passer rating greater than 130. The run included a 133.9 passer rating against the Kansas City Chiefs (Nov. 10), a 155.8 against the Jacksonville Jaguars (Nov. 24), a 131.2 at the Indianapolis Colts (Dec. 1) and a 140.4 at the Oakland Raiders (Dec. 8).

In franchise history, no quarterback prior to Tannehill had ever produced four consecutive starts with a passer rating of 100 or better (minimum 10 attempts per game). Marcus Mariota (2016) was the most recent of six Titans/Oilers signal callers to do so for three games before Tannehill.

Most consecutive games in a single season with a 100 passer rating, franchise history (minimum 10 attempts each game):

Pla	yer	Dates	Games	
1.	Ryan Tannehill	Nov. 10-Dec. 8, 2019	4	
2.	Marcus Mariota	Nov. 13-Nov. 27, 2016	3	
	Ryan Fitzpatrick	Nov. 10-Nov. 24, 2013	3	
	Steve McNair	Dec. 2-Dec. 16, 2001	3	
	Warren Moon	Oct. 22-Nov. 5, 1989	3	
	Dan Pastorini	Nov. 11-Nov. 22, 1979	3	
	George Blanda	Dec. 3-Dec. 17, 1961	3	

Tannehill joined Russell Wilson (2015) and John Hadl (1973) as the only players in NFL history to register four consecutive games with a minimum of 10 pass attempts and a passer rating of at least 130.

Most consecutive games in a single season with a 130 passer rating, NFL history (minimum 10 attempts each game):

Pla	yer	Team	Dates	Games
1.	Ryan Tannehill	Tennessee	Nov. 10-Dec. 8, 2019	4
	Russell Wilson	Seattle	Nov. 22-Dec. 13, 2015	4
	John Hadl	L.A. Rams	Sept. 16-Oct. 7, 1973	4
4.	(several tied)			3

SINGLE-SEASON NFL LEADERS

Ryan Tannehill established the fourth-highest single-season passer rating in NFL history in 2019. His 117.5 passer rating is surpassed in league annals by only Aaron Rodgers' 122.5 passer rating in 2011, Peyton Manning's 121.1 in 2004 and Nick Foles' 119.2 in 2013.

Meanwhile, his 9.6-yard passing average tied for eighth in NFL annals.

NFL all-time single-season passer rating leaders:

Pla	yer	Team	Season	Rating
1.	Aaron Rodgers	Green Bay Packers	2011	122.5
2.	Peyton Manning	Indianapolis Colts	2004	121.1
3.	Nick Foles	Philadelphia Eagles	2013	119.2
4.	Ryan Tannehill	Tennessee Titans	2019	117.5
5.	Tom Brady	New England Patriots	2007	117.2
6.	Matt Ryan	Atlanta Falcons	2016	117.1
7.	Drew Brees	New Orleans Saints	2019	116.3
8.	Drew Brees	New Orleans Saints	2018	115.7
9.	Peyton Manning	Denver Broncos	2013	115.1
10.	Patrick Mahomes	Kansas City Chiefs	2018	113.8

NFL all-time single-season passing average leaders:

Pla	ver	Team	Season	Yds/Att
1.	Sid Luckman	Chicago Bears	1943	10.9
2.	Otto Graham	Cleveland Browns	1953	10.6
3.	Otto Graham	Cleveland Browns	1947	10.2
4.	Norm Van Brocklin	Los Angeles Rams	1954	10.1
5.	Ed Brown	Chicago Bears	1956	9.9
	Kurt Warner	St. Louis Rams	2000	9.9
7.	Otto Graham	Cleveland Browns	1949	9.8
8.	Chris Chandler	Atlanta Falcons	1998	9.6
	Ryan Fitzpatrick	Tampa Bay Buccaneers	2018	9.6
	Rvan Tannehill	Tennessee Titans	2019	9.6

RYAN TANNEHILL'S GAME-WINNING DRIVES

Week 2: Titans vs. Jaguars

In his NFL career, guarterback Ryan Tannehill has led 17 game-winning drives in the fourth guarter or overtime, including the regular season and postseason. That includes three games in 2019, his first season with the Titans: a 23-20 win against the Los Angeles Chargers in his first start with the team (10/20), a 27-23 victory against the Tampa Bay Buccaneers (10/27) and a 35-32 win against the Kansas City Chiefs (11/10). He has one such performance in 2020—at Denver (9/14). Per the Elias Sports Bureau, a game-winning drive is defined as when a quarterback's team scores on an offensive possession to put the team ahead (whether

tied or from behind) for good in the fourth quarter or overtime.

Ryan Tannehill's game-winning drives:

	Largest 4th	Score, Sta	rt Drive	Tannehill's Drive	Drive	Drive		Final
Date/Opp.	Qtr Deficit/Tie	of Drive	Start	Stats (Att-Cmp-Yds, TD, Rushing)	Totals	End	Game-Winning Scoring Play	Score
Dolphins Ca	reer:							
11/25/12 at S	ea 14-21	21-21	1:32	4-3-51, 0 TD, 1 rush for 15 yds	7-65-1:32	0:00	D. Carpenter 43-yard FG	24-21
9/22/13 vs. A	tl 20-23	20-23	4:46	12-9-69, 1 TD, 0 rushes	13-75-4:08	0:38	Tannehill 1-yard pass to D. Sims	27-23
12/8/13 at Pi	24-28	24-28	4:31	3-3-25, 1 TD, 0 rushes	4-80-1:38	2:53	Tannehill 12-yard pass to C. Clay	34-28
12/15/13 vs.	NE 17-20	17-20	4:07	8-6-66, 1 TD, 0 rushes	9-60-2:52	1:15	Tannehill 14-yard pass to M. Thigpen	24-20
12/1/14 at N	/J 6-13	13-13	5:42	5-4-43, 0 TD, 0 rushes	9-57-3:45	1:57	C. Sturgis 26-yard FG	16-13
11/15/15 at F	hi 13-16	13-16	3:09 (3rd Q)	3-3-62, 1 TD, 0 rushes	7-87-3:14	14:55	Tannehill 4-yard pass to J. Landry	20-19
1/3/16 vs. NE	10-10	10-10	9:50	4-4-77, 1 TD, 0 rushes	6-82-2:52	6:58	Tannehill 2-yard pass to J. Cameron	20-10
9/25/16 vs. C	le 24-24	24-24	9:39 (OT)	1-1-32, 0 TD, 0 rushes	3-44-1:13	8:26	J. Ajayi 11-yard run	30-24
10/23/16 vs.	Buf 14-17	14-17	7:45	1-1-18, 0 TD, 0 rushes	6-64-3:49	3:56	D. Williams 12-yard run	28-25
11/20/16 at L	AR 0-10	7-10	2:11	5-5-53, 1 TD, 0 rushes	7-75-1:35	0:36	Tannehill 9-yard pass to D. Parker	14-10
9/23/18 vs. C	ak 14-17	14-17	8:06	0-0-0, 0 TD, 1 rush for 18 yds	2-70-0:48	7:18	A. Wilson end around 52-yard pass to J. Grant	28-20
12/2/18 vs. B	uf 14-17	14-17	12:00	3-3-25, 1 TD, 0 rushes	6-75-3:18	8:42	Tannehill 13-yard pass to K. Stllls	21-17
12/9/18 vs. N	IE 28-33	28-33	0:07	1-1-69, 1 TD, 0 rushes	1-69-0:07	0:00	K. Drake 69-yard pass play by R. Tannehill	34-33
Titans Care	er:							
10/20/19 vs.	LAC 10-10	10-10	5:20 (3rd Q)	8-6-76, 1 TD, 1 rush for 2 yds	14-85-7:09	13:11	Tannehill 5-yard pass to T. Sharpe	23-20
10/27/19 vs.	TB 20-23	20-23	13:49	11-9-85, 1 TD, 0 rushes	12-90-6:54	6:55	Tannehill 8-yard pass to A. Brown	27-23
11/10/19 vs.	KC 20-29	27-32	1:21	3-2-43, 1 TD, 1 rush for 18 yds	4-61-0:58	14:37	Tannehill 23-yard pass to A. Humphries	35-32
9/14/20 at De	en 13-14	13-14	3:05	7-5-40, 0 TD, 0 rushes	12-83-2:48	0:17	Gostkowski 25-yard FG	16-14

RYAN TANNEHILL'S STARTING RECORD WHEN ...

	Regul	ar Season	Playoff
Record When Tannehill	2020	Career	Career
Starts at quarterback	1-0	50-49	2-1
Starts vs. division opponents	0-0	16-20	0-0
Passes for 300 or more yards	0-0	8-11	0-0
Completes 1 or more TD passes	1-0	45-34	2-1
Completes 2 or more TD passes	1-0	35-14	1-1
Completes 3 or more TD passes	0-0	13-4	0-0
Starts and passes for no INTs	1-0	31-16	1-1
Completes 70.0% of his passes	0-0	23-5	0-0
Has a passer rating of 80.0+	1-0	45-23	1-1
Has a passer rating of 90.0+	1-0	40-10	1-1
Has a passer rating of 100.0+	0-0	25-5	1-1
Sacked 0 times	0-0	5-3	0-0
Rushes for 1 or more TDs	0-0	3-6	1-0
Rushes for 2 or more TDs	0-0	1-0	0-0
Rushes and Passes for 1 TD	0-0	2-3	1-0

LEADING VETERAN QBS ON NEW

In 2019, Ryan Tannehill set a new standard for veteran quarterbacks in their first year with a new team. Tannehill, who was acquired in a trade after seven years with the Miami Dolphins, had a passer rating of 117.5. No quarterback has ever finished with a passer rating that high in his first season with a new team after playing at least one year with another team.

Brett Favre held the distinction until 2019. In 2009, Favre's 107.2 passer rating with the Minnesota Vikings became the best figure in league annals by a veteran in his first campaign with a new club.

Highest passer rating in a veteran's first season with a new team:

Play	/er	Season	New Team	Former Team	Rating
1.	Ryan Tannehill	2019	Tennessee	Miami	117.5
2.	Brett Favre	2009	Minnesota	N.Y. Jets	107.2
3.	Peyton Manning	2012	Denver	Indianapolis	105.8
4.	Vinny Testaverde	1998	N.Y. Jets	Baltimore	101.6
5.	Kirk Cousins	2018	Minnesota	Washington	99.7
6.	Tyrod Taylor	2015	Buffalo	Baltimore	99.4
7.	Sam Bradford	2016	Minnesota	Philadelphia	99.3
8.	Len Dawson	1962	Dallas Texans	Cleveland	98.3
	Case Keenum	2017	Minnesota	L.A. Rams	98.3
10.	Brian Griese	2004	Tampa Bay	Miami	97.5



TennesseeTitans.com/Media

To end the 2019 regular season, Ryan Tannehill completed multiple touchdown passes for seven consecutive games, one game shy of Marcus Mariota's 2016 franchise record of eight consecutive games with multiple touchdown passes.

2 TD PASSES W/ LESS THAN 2 INTS

However, Tannehill did establish a franchise benchmark in his final seven contests for most consecutive games with multiple touchdown passes and fewer than two interceptions. Over those seven games, he had two total interceptions—one each on Dec. 8 (at Oakland) and Dec. 15 (vs. Houston)—to go along with 19 touchdown passes and a 129.8 passer

During Mariota's 2016 season, he registered the previous franchisebest streak of four straight games with at least two touchdown passes and fewer than two interceptions.

Most consecutive games in a season in franchise history with multiple touchdown passes and fewer than two interceptions:

Pla	yer	Season	Consec. Games	
1.	Ryan Tannehill	2019	7	
2.	Marcus Mariota	2016	4	
	Warren Moon	1990	4	
4.	Marcus Mariota	2016	3	
	Steve McNair	2001	3	
	Don Trull	1968	3	
	George Blanda	1963	3	

Tannehill's streak was the best in the NFL in 2019. Drew Brees, Kirk Cousins and Jacoby Brissett had runs of four consecutive games with multiple touchdown passes and fewer than two interceptions, tying for second.

Most consecutive games in 2019 with multiple touchdown passes and fewer than two interceptions:

Pla	yer	Team	Consec. Games
1.	Ryan Tannehill	Tennessee Titans	7
2.	Drew Brees	New Orleans Saints	4
	Kirk Cousins	Minnesota Vikings	4
	Jacoby Brissett	Indianapolis Colts	4
5.	(several tied)		3

MOST TD PASSES IN A POSTSEASON

During the 2019 playoffs, Ryan Tannehill completed at least one touchdown pass in all three of the team's games and totaled five touchdown passes.

Tannehill tied Warren Moon's 1991 franchise record for the most touchdown passes in a single postseason.

Most touchdown passes in a single postseason, franchise history:

Player		Season	TD Passes	
1.	Ryan Tannehill	2019	5	
	Warren Moon	1991	5	
3.	Marcus Mariota	2017	4	
	Warren Moon	1992	4	
	Dan Pastorini	1978	4	
6.	Steve McNair	2002	3	
	George Blanda	1960	3	

BAUGH, MONTANA & TANNEHILL

During the 2019 season, Titans quarterback Ryan Tannehill accomplished a statistical feat only reached previously by a pair of Pro Football Hall of Fame quarterbacks.

Tannehill's season statistics included a 70.3 completion percentage and an average of 9.6 yards per passing attempt.

In the history of the NFL, only two previous qualifying passers have enjoyed a season in which they completed at least 70.0 percent of their passes and averaged at least 9.0 yards per attempt: Sammy Baugh and Joe Montana

Montana led the San Francisco 49ers to a Super Bowl XXIV title and won the NFL MVP award following a 1989 season in which he completed 70.2 percent of his passes (271 of 386) and averaged 9.1 yards per attempt

Baugh directed the Washington Redskins to the NFL Championship game in 1945, while completing 70.3 percent of his passes (128 of 182) and averaging 9.2 yards per attempt (1,669 yards).

Players in NFL history with a completion rate of at least 70.0 percent and a passing average of at least 9.0 yards per attempt (qualifiers only):

Player	Team	Year	Comp %	Yards/Att	
Ryan Tannehill	Tennessee	2019	70.3	9.6	
Joe Montana	San Francisco	1989	70.2	9.1	
Sammy Baugh	Washington	1945	70.3	9.2	

MORE TITANS QUARTERBACKS

5 - QB LOGAN WOODSIDE 6-1, 213, 1st Year, Toledo

Week 2: Titans vs. Jaguars

- ➤ Logan Woodside was re-signed by the Titans as a free agent on April 8, 2019 after spending three weeks on the Titans practice squad during the 2018 season.
- > He spent the entire 2019 season on the Titans' practice squad/injured list.
- > Prior to rejoining the Titans during the 2019 offseason, he had a stint with the Alliance of American Football League's San Antonio Commanders. In seven AAF games, he completed 116-of-201 passes for 1,385 yards and seven touchdowns.
- > Woodside was originally selected by the Cincinnati Bengals in the seventh round (249th overall) of the 2018 NFL Draft.
- > A native of Frankfort, Ky., he established program records at Toledo in passing yards (10,514), touchdowns (93), passing efficiency (162.87) and 300-yard games (17) during a four-year career. His 93 touchdown passes ranks fifth all-time in MAC history.
- As a senior for the Rockets in 2017, he led the MAC in completion percentage (64.2), passing efficiency (162.2), touchdowns (28), passing yards (3,882), yards per completion (14.7), and yards per attempt (9.45). He was named the MAC Offensive Player of the Year.
- > Woodside attended Franklin County High School (Frankfort, Ky.) where he completed 138-of-212 passes for 2,951 yards and a school-record 41 touchdowns as a senior.



TITANS RUNNING BACKS

No.	Name	Ht	Wt	Exp	College
41	Blasingame, Khari	6-0	233	2	Vanderbilt
32	Evans, Darrynton	5-10	203	R	Appalachian State
22	Henry, Derrick	6-3	247	5	Alabama
20	Perry, Senorise	6-0	210	6	Louisville

#22 - RB DERRICK HENRY

6-3, 247, 5th Year, Alabama Click for complete bio

Running back Derrick Henry is in his fifth NFL season in 2020. He was selected by the Titans with the 45th overall pick in the second round of the 2016 NFL Draft and received a multi-year contract extension in 2020.



Week 2: Titans vs. Jaguars

In 2019, Henry was named to his first career Pro Bowl and added second-team Associated Press

All-Pro honors after leading the NFL in rushing in 2019. In 15 games, he totaled 1,540 yards on 303 carries (5.1 avg.), joining Billy Cannon (AFL, 1961), Earl Campbell (1978-80) and Chris Johnson (2009) as the only running backs in franchise history to lead their respective leagues in rushing. Henry's single-season total ranked fourth in franchise annals behind Johnson's 2009 total (2,006) and Campbell's 1979 (1,697) and 1980 (1,934) performances. He was named the FedEx Ground Player of the Year.

With 16 rushing touchdowns in 2019, Henry tied for the NFL lead (Aaron Jones) and finished second in team history (19 by Campbell in 1979). Adding his two receiving touchdowns, his 18 total touchdowns were third in the NFL and tied for second in franchise annals (19 by Campbell in 1979; 18 by Bill Groman in 1961).

Henry's performance late in the 2019 season was instrumental in the team's run to the AFC championship game. Over the final six games of the regular season plus three playoff appearances, Henry registered seven 100-yard games. During a three-game stretch (Dec. 29 at Houston, Jan. 4 at New England and Jan. 11 at Baltimore), he became the first player in NFL history to rush for at least 180 yards in three consecutive regular season and/or postseason games.

Henry authored his first career 1,000-yard season in 2018 and the 28th 1,000-yard rushing season in franchise history, totaling 1,059 yards and 12 touchdowns on 215 carries—all then-career highs.

His 2018 rushing yardage ranked second in the AFC to Joe Mixon's 1,168 yards, and he finished seventh in the NFL. Henry's 12 rushing touchdowns tied James Connor for third place in the NFL behind Todd Gurley (17) and Alvin Kamara (14).



Henry was named AFC Offensive Player of the Month for December 2018. His 625 rushing yards in the month were the most by any NFL player in any month during the season.

Against the Jacksonville Jaguars on Dec. 6, 2018, Henry recorded one of the greatest single games in franchise history in front of a national television audience. He broke Johnson's single-game franchise record (228) with 238 rushing yards, including a 99-yard touchdown run. He joined Tony Dorsett as the only two players in NFL history to rush for a 99-yard

In 2017, Henry shared time in the Titans backfield with DeMarco Murray. Henry led the team with 744 rushing yards on 176 carries, and he added 11 receptions for 136 yards and a touchdown. His five rushing touchdowns tied for second on the club.

As a rookie in 2016, Henry played in 15 games with one start, splitting reps in the backfield with Murray. He carried the ball 110 times for 490 yards and five touchdowns and added 137 yards on 13 receptions. Henry became the third rookie for the franchise in the "Titans era" to score at least five touchdowns in a season, joining Vince Young (seven rushing touchdowns in 2006) and Johnson (nine rushing and one receiving in 2008).

The Heisman Trophy winner played three seasons (2013-2015) at the University of Alabama, where he set numerous school and SEC records while helping his team win a National Championship in 2015. He played in 39 games and totaled 602 carries for 3,591 yards and 42 rushing touchdowns and added 285 yards on 17 career receptions with three receiving scores. During Alabama's victory over Clemson in the 2016 College Football Playoff National Championship, he broke Shaun Alexander's record for most career rushing yards in Alabama history.

In his final collegiate season, Henry rushed for an Alabama and Southeastern Conference record 2,219 yards, which led the nation and ranked fifth in FBS history. He recorded 100-yard rushing games 10 times and had four 200-yard games during the season. His 28 rushing touchdowns were a national best and an SEC record, snapping Tim Tebow and Tre Mason's old mark of 23. In addition to the Heisman, he also won the Doak Walker Award, Walter Camp Award and Maxwell Award, among a multitude of other honors.

Henry is a native of Yulee, Fla.

2020 Notes:

> At Denver (9/14), rushed for 116 yards on 31 carries on Monday Night Football to notch his 14th career 100-yard rushing game (regular season and playoffs). Became the fourth player in franchise history to record 10 consecutive regular season games with at least 80 scrimmage yards, joining Chris Johnson (12 from 2009 to 2010), Eddie George (10 games in 1998) and Billy Cannon (10 games from 1961 to 1962). The only active NFL streak better than Henry's is owned by Carolina Panthers running back Christian McCaffrey, who is currently riding an 11-game stretch of 80-yard scrimmage games after Week 1. His 31 rushing attempts made up the third-highest total of his career in the regular season.

Henry's Career Regular Season Statistics:

Year	GP	GS	Att	Yds	Avg	Lg	TD	Rec	Yds	Avg	Lg	TD
2016	15	2	110	490	4.5	22	5	13	137	10.5	29	0
2017	16	2	176	744	4.2	75t	5	11	136	12.4	66t	1
2018	16	12	215	1,059	4.9	99t	12	15	99	6.6	21	0
2019	15	15	303	1,540	5.1	74t	16	18	206	11.4	75t	2
2020	1	1	31	116	3.7	13	0	3	15	5.0	6	0
Totals	63	32	835	3,949	4.7	99t	38	60	593	9.9	75t	3

Henry's Career Postseason Statistics:

Year	GP	GS	Att	Yds	Avg	Lg	TD	Rec	Yds	Avg	Lg	TD
2017	2	2	35	184	5.3	35t	1	5	56	11.2	29	0
2019	3	3	83	446	5.4	66	2	5	21	4.2	22	0
Totals	5	5	118	630	5.3	66	3	10	77	7.7	29	0

Henry's Regular Season Single-Game Highs:

Rushing Attempts - 33 at N.Y. Giants (12/16/18)

Rushing Yards - 238 vs. Jacksonville (12/6/18)

Long Rush - 99t vs. Jacksonville (12/6/18)

Rushing Touchdowns - 4 vs. Jacksonville (12/6/18)

Receptions - 4 vs. Jacksonville (10/27/16)

Receiving Yards - 75 at Cleveland (9/8/19) Long Reception - 75t at Cleveland (9/8/19)

Receiving Touchdowns - 1 (Three times, last at Carolina, 11/3/19)

GAME PREVIEW





Henry's Playoff Single-Game Highs:
Rushing Attempts - 34 at New England (1/4/20)
Rushing Yards - 195 at Baltimore (1/11/20)
Long Rush - 66 at Baltimore (1/11/20)
Rushing Touchdowns - 1 (Three times, last at Kansas City, 1/19/20)
Receptions - 3 at New England (1/13/18)
Receiving Yards - 35 at Kansas City (1/6/18)
Long Reception - 29 at Kansas City (1/6/18)
Receiving Touchdowns - (none)

2019 NFL RUSHING LEADERS

Titans running back **Derrick Henry** claimed the NFL's 2019 rushing title with 1,540 yards on 303 carries (5.1 avg.). The next-closest finisher was Cleveland's **Nick Chubb**, who had 1,494 rushing yards.

Henry joined **Billy Cannon** (AFL, 1961), **Earl Campbell** (1978-80) and **Chris Johnson** (2009) as the only running backs in franchise history to lead their respective leagues in rushing.

NFL rushing leaders in 2019:

Play	yer	Team	Rushing Yards
1.	Derrick Henry	Tennessee Titans	1,540
2.	Nick Chubb	Cleveland Browns	1,494
3.	Christian McCaffrey	Carolina Panthers	1,387
4.	Ezekiel Elliott	Dallas Cowboys	1,357
5.	Chris Carson	Seattle Seahawks	1,230
6.	Lamar Jackson	Baltimore Ravens	1,206
7.	Leonard Fournette	Jacksonville Jaguars	1,152
8.	Josh Jacobs	Oakland Raiders	1,150
9.	Joe Mixon	Cincinnati Bengals	1,137
10.	Dalvin Cook	Minnesota Vikings	1,135

SINGLE-SEASON FRANCHISE RUSHING LEADERS

Derrick Henry led the NFL with 1,540 yards on 303 rushing attempts in 2019 (5.1 avg.). In franchise history, his rushing yardage total ranks fourth for a single season. Only **Chris Johnson** (2,006 rushing yards in 2009) and **Earl Campbell** (1,934 in 1980; 1,697 in 1979) have rushed for more yards than Henry for the organization in a season.

Most rushing yards in a season, franchise history:

Play	yer	Season	Att	Yds	Avg	Long	TD
1.	Chris Johnson	2009	358	2,006	5.6	91	14
2.	Earl Campbell	1980	373	1,934	5.2	55	13
3.	Earl Campbell	1979	368	1,697	4.6	61	19
4.	Derrick Henry	2019	303	1,540	5.1	74	16
5.	Eddie George	2000	403	1,509	3.7	35	14
6.	Earl Campbell	1978	302	1,450	4.8	81	13
7.	Eddie George	1997	357	1,399	3.9	30	6
8.	Earl Campbell	1981	361	1,376	3.8	43	10
9.	Eddie George	1996	335	1,368	4.1	76	8
10.	Chris Johnson	2010	316	1,364	4.3	76	11

FRANCHISE ALL-TIME RUSHING LEADERS

In 2019, Titans running back **Derrick Henry** secured a place in the franchise's all-time top 10 leading rushers. He began the season outside of the top 10 but ascended all the way to fifth place on the team's rushing charts. On Dec. 8 at Oakland, he moved past **Steve McNair** (3,439) and **Hoyle Granger** (3,514) and now sits in fifth place all-time.

Franchise all-time rushing leaders:

Week 2: Titans vs. Jaguars

Play	yer	Seasons	Rushing Yards
1.	Eddie George	1996-2003	10,009
2.	Earl Campbell	1978-1984	8,574
3.	Chris Johnson	2008-2013	7,965
4.	Lorenzo White	1988-1994	4,079
5.	Derrick Henry	2016-2020	3,949
6.	Hoyle Granger	1966-1970,1972	3,514
7.	Steve McNair (QB)	1995–2005	3,439
8.	Mike Rozier	1985-1990	3,426
9.	Charles Tolar	1960-1966	3,277
10.	Ronnie Coleman	1974-1981	2,769

300 CARRIES/15 TOUCHDOWNS/5.0 AVG

Derrick Henry won the NFL's rushing title with 303 carries for 1,540 yards and 16 touchdowns in 2019.

He became the first player in franchise history and the ninth player in NFL history to produce a season with a minimum of 300 rushing attempts, a rushing average of at least 5.0 yards per carry and a minimum of 15 rushing touchdowns. The other players on the list are **O.J. Simpson** (1975), **Terrell Davis** (1998), **Priest Holmes** (2002), **Ahman Green** (2003), **Larry Johnson** (2005), **Shaun Alexander** (2005), **LaDainian Tomlinson** (2016) and **Ezekiel Elliott** (2016).

Players in NFL history with a minimum of 300 rushing attempts, 15 rushing touchdowns and a 5.0 rushing average in a single season:

Player	Team	Season	Att	Yards	Avg	TD
Derrick Henry	Tennessee	2019	303	1,540	5.1	16
Ezekiel Elliott	Dallas	2016	322	1,631	5.1	15
LaDainian Tomlinson	San Diego	2006	348	1,815	5.2	28
Shaun Alexander	Seattle	2005	370	1,880	5.1	27
Larry Johnson	Kansas City	2005	336	1,750	5.2	20
Ahman Green	Green Bay	2003	355	1,883	5.3	15
Priest Holmes	Kansas City	2002	313	1,615	5.2	21
Terrell Davis	Denver	1998	392	2,008	5.1	21
O.J. Simpson	Buffalo	1975	329	1,817	5.5	16

SINGLE-SEASON RUSHING TDS, TEAM HISTORY

Derrick Henry's 16 rushing touchdowns in 2019 gave him the second-highest single-season total in team history. Only **Earl Campbell**—with 19 rushing touchdowns in 1979—had more.

Most rushing touchdowns in a season, franchise history:

yer	Season	Rushing TDs
Earl Campbell	1979	19
Derrick Henry	2019	16
LenDale White	2008	15
Eddie George	2000	14
Chris Johnson	2009	14
Earl Campbell	1978	13
Earl Campbell	1980	13
Derrick Henry	2018	12
Earl Campbell	1983	12
Eddie George	2002	12
	Earl Campbell Derrick Henry LenDale White Eddie George Chris Johnson Earl Campbell Earl Campbell Derrick Henry Earl Campbell	Earl Campbell 1979 Derrick Henry 2019 LenDale White 2008 Eddie George 2000 Chris Johnson 2009 Earl Campbell 1978 Earl Campbell 1980 Derrick Henry 2018 Earl Campbell 1983

2019 TOUCHDOWN LEADERS

Week 2: Titans vs. Jaguars

Titans running back Derrick Henry tied Green Bay's Aaron Jones for the NFL lead with 16 rushing touchdowns in 2019.

Additionally, Henry ranked third in the NFL with 18 total touchdowns behind Carolina's Christian McCaffrey and Jones, who each scored 19 total touchdowns

NFL leaders in rushing touchdowns in 2019:

/er	Team	Rushing TDs
Derrick Henry	Tennessee Titans	16
Aaron Jones	Green Bay Packers	16
Christian McCaffrey	Carolina Panthers	15
Dalvin Cook	Minnesota Vikings	13
Todd Gurley	Los Angeles Rams	12
Ezekiel Elliott	Dallas Cowboys	12
Mark Ingram	Baltimore Ravens	10
Josh Allen	Buffalo Bills	9
(five tied)		8
	Derrick Henry Aaron Jones Christian McCaffrey Dalvin Cook Todd Gurley Ezekiel Elliott Mark Ingram Josh Allen	Derrick Henry Aaron Jones Christian McCaffrey Dalvin Cook Todd Gurley Ezekiel Elliott Mark Ingram Josh Allen Tennessee Titans Green Bay Packers Carolina Panthers Minnesota Vikings Los Angeles Rams Dallas Cowboys Baltimore Ravens Buffalo Bills

NFL leaders in total touchdowns in 2019:

Player		Team	Total TDs	
1.	Christian McCaffrey	Carolina Panthers	19	
	Aaron Jones	Green Bay Packers	19	
3.	Derrick Henry	Tennessee Titans	18	
4.	Mark Ingram	Baltimore Ravens	15	
5.	Ezekiel Elliott	Dallas Cowboys	14	
	Todd Gurley	Los Angeles Rams	14	
7.	Dalvin Cook	Minnesota Vikings	13	
8.	Kenny Golladay	Detroit Lions	11	
	Austin Ekeler	Los Angeles Chargers	11	
10.	(three tied)	- · ·	10	

ACTIVE RUSHING AVERAGE LEADERS BY RBS

In passing 750 career rushing attempts on Dec. 8, 2019, Derrick Henry reached the minimum number of carries to qualify for franchise and NFL career rushing average records.

Henry moved into first place among all active NFL running backs in career rushing average through the end of the 2019 season.

Best career rushing average (yards per carry) among all active NFL running backs through 2019 (minimum 750 career attempts):

Play	/er	Rushing Average	
1.	Derrick Henry	4.77	
2.	Adrian Peterson	4.68	
3.	Ezekiel Elliott	4.62	
4.	Mark Ingram	4.61	
5.	LeSean McCoy	4.52	
6.	Jordan Howard	4.34	
7.	Lamar Miller	4.33	
8.	Frank Gore	4.33	
9.	Bilal Powell	4.32	
10.	Isaiah Crowell	4.32	

RUSHING YARDS SINCE WEEK 14 OF 2018

Since Dec. 6, 2018, when Derrick Henry set the franchise record with 238 rushing yards in a game, he has been the NFL's rushing leader. He has more rushing yards than any other player since that time.

NFL rushing yards leaders since Week 14 of 2018:

Player		Rushing Yards	
1.	Derrick Henry	2,241	
2.	Nick Chubb	1,856	
3.	Ezekiel Elliott	1,738	
4.	Christian McCaffrey	1,718	
5.	Chris Carson	1,698	
6.	Joe Mixon	1,619	
7.	Lamar Jackson	1,542	
8.	Dalvin Cook	1,488	
9.	Marlon Mack	1,442	
10.	Saquon Barkley	1,362	

RUSHING TDS OF 50+ YARDS

Since he entered the NFL as a second-round draft pick in 2016, Derrick Henry has had a league-high seven touchdown runs of at least 50 yards, including three such runs in 2019.

Chris Johnson (11) and DeMarco Murray (two) are the only other Tennessee players in the "Titans era" (1999-present) with more than one total rushing touchdown of at least 50 yards.

Most rushing touchdowns of 50 yards or more from 2016-2019:

Player		Rushing TDs	
1.	Derrick Henry	7	
2.	Saquon Barkley	6	
3.	Christian McCaffrey	3	
	Nick Chubb	3	
	Kenyan Drake	3	
6.	(seven tied)	2	

65+ YARD SCRIMMAGE TOUCHDOWNS

In the Titans' Week 10 victory over the Kansas City Chiefs, running back Derrick Henry took a handoff and raced 68 yards for a touchdown. He followed that with a 74-yard touchdown run in the following game against the Jacksonville Jaguars in Week 12.

Since the beginning of the 2017 campaign, Henry has scored seven total touchdowns—five rushing and two receiving—that have gone for 65 yards or more. He leads the NFL in that time period.

Most scrimmage touchdowns of 65-plus yards, 2017-19:

		65+ Yard Scrimmage	
Play	/er	Touchdowns	
1.	Derrick Henry	7	
2.	Tyreek Hill	5	
3.	JuJu Smith-Schuster	4	
	Saquon Barkley	4	
5.	Amari Cooper	3	
	Robby Anderson	3	
	Kenyan Drake	3	
	Kareem Hunt	3	
	Tyrell Williams	3	
10.	(several tied)	2	

Derrick Henry's career scrimmage touchdowns of 65-plus yards:

Date	Opponent	Rush/Rec	Yards
Dec. 6, 2018	Jacksonville	Rushing	99
Sept. 9, 2019	at Cleveland	Receiving	75
Nov. 24, 2019	Jacksonville	Rushing	74
Dec. 3, 2017	Houston	Rushing	75
Oct. 16, 2017	Indianapolis	Rushing	72
Nov. 10, 2019	Kansas City	Rushing	68
Dec. 31, 2017	Jacksonville	Receiving	66



HENRY'S CAREER 100-YARD RUSHING GAMES Date TD Opp Yds Lq 12/6/18 **Jacksonville** 12/29/19 at Houston 32 6.6 53t 3 211 1/11/20 at Baltimore* 30 6.5 66 11/10/19 **Kansas City** 23 188 8.2 68t 1/4/20 at New England* 34 182 29 at N.Y. Giants 22 12/16/18 33 170 74t 11/24/19 **Jacksonville** 19 159 8.4 1/6/18 at Kansas City* 23 6.8 35t at Indianapolis 12/1/19 149 10/16/17 Indianapolis 131 72t 19 9/14/20 at Denver 31 116 3.7 12/3/17 109 75t Houston 12/8/19 at Oakland 24 18 103 5.7 9/29/19 at Atlanta * Playoffs

RUSHING IN THE FOURTH QUARTER

Since 2017, running back **Derrick Henry** has accumulated more rushing yards in the fourth quarter than any other NFL running back.

In 2019, 328 of Henry's 1,540 rushing yards came in the fourth quarter, which ranked third in the NFL.

In 2017, Henry accumulated 390 of his 744 rushing yards in the fourth quarter. The only player with more rushing yards in the fourth quarter that season was Kansas City's league-leading rusher, **Kareem Hunt**.

Most fourth-quarter rushing yards from 2017-2019:

Play	/er	Att	Yds	Avg	Lg	TD
1.	Derrick Henry	204	1,003	4.92	75	8
2.	Todd Gurley	187	879	4.70	36	8
3.	Ezekiel Elliott	197	836	4.24	27	10
4.	Kareem Hunt	147	683	4.65	69	6
5.	Alvin Kamara	138	678	4.91	49	7
6.	Joe Mixon	157	657	4.18	51	7
7.	Nick Chubb	112	644	5.75	88	6
8.	Leonard Fournette	130	621	4.78	90	4
9.	Jordan Howard	169	601	3.56	24	5
10.	Melvin Gordon	134	570	4.25	34	1

FIVE CONSECUTIVE GAMES WITH RUSHING TD

Derrick Henry scored at least one rushing touchdown in five consecutive team games from Nov. 3-Dec. 8, 2019. His feat is tied for the longest such streak in franchise history. **DeMarco Murray** (2016) and **Earl Campbell** (twice—1979 and 1983) are the only other franchise players with five consecutive team games with a rushing touchdown.

Henry recorded four consecutive games with a rushing touchdown in 2018.

Most consecutive team games with a rushing touchdown, franchise history:

			Consec. Games	
Player		Season	with a Rushing TD	_
1.	Derrick Henry	2019	5	
	DeMarco Murray	2016	5	
	Earl Campbell	1983	5	
	Earl Campbell	1979	5	
5.	Derrick Henry	2018	4	
	LenDale White	2008	4	
	Eddie George	2000	4	
	Gary Brown	1993	4	
	Alonzo Highsmith	1989	4	
	Earl Campbell	1981	4	
	Earl Campbell	1979	4	

3 CONSEC. GAMES W/ 200 SCRIMMAGE YDS

From the final week of the 2019 regular season (Dec. 29 at Houston) through the Titans' first two playoff games (Jan. 4 at New England and Jan. 11 at Baltimore), **Derrick Henry** became the **first player in NFL history** to rush for at least 180 yards in three consecutive regular season or postseason games.

He also became only the third player since the 1970 NFL-AFL merger to have 200 scrimmage yards in three consecutive games. The other two players to accomplish the feat were Chicago Bears running back **Walter Payton** (1977) and Pittsburgh Steelers running back **Le'Veon Bell** (2014).

During the 2019 regular season and playoffs, Henry and Carolina Panthers running back **Christian McCaffrey** (two) were the only two players with multiple 200-yard scrimmage games. Together they accounted for five of the 14 such individual performances.

Most consecutive games with at least 200 scrimmage yards in the regular season and/or postseason, 1970-present:

Pla	yer	Team	Dates	Games
1.	Derrick Henry	Tennessee	Dec. 29, 2019-Jan. 11, 2020	3
	Le'Veon Bell	Pittsburgh	Nov. 17-Dec. 7, 2014	3
	Walter Payton	Chicago	Nov. 13-Nov. 24, 1977	3
4.	(several tied)			2

RUSHING YARDS IN A TITANS PLAYOFF GAME

On Jan. 4, 2020, **Derrick Henry** rushed for 182 yards and one touchdown on 34 attempts in a wild card playoff victory at New England. In doing so, he set a new franchise single-game postseason record for rushing yards in a game, surpassing **Eddie George's** 162 yards at Indianapolis on Jan. 16, 2000.

One week later, on Jan. 11, 2020, Henry broke his own record, going for 195 rushing yards on 30 carries at Baltimore.

Henry now owns two of the top three rushing games in franchise postseason history.

Most single-game rushing yards in franchise postseason history:

Play	/er	Date	Орр	Att	Yds	Avg	TD
1.	Derrick Henry	1/11/20	at Bal	30	195	6.5	0
2.	Derrick Henry	1/4/20	at NE	34	182	5.4	1
3.	Eddie George	1/16/00	at Ind	26	162	6.2	1
4.	Derrick Henry	1/6/18	at KC	23	156	6.8	1
5.	Earl Campbell	12/31/78	at NE	27	118	4.4	1
6.	Eddie George	1/8/00	Buf	29	106	3.7	0
7.	Eddie George	1/30/00	StL (SB)	28	95	3.4	2

SCRIMMAGE YARDS IN A TITANS PLAYOFF GAME

Derrick Henry's 182 rushing yards and 22 receiving yards in the team's wild card playoff victory at New England on Jan. 4, 2020 gave him a franchise-record 204 scrimmage yards.

Henry broke his own record of 191 scrimmage yards in a wild card playoff contest at Kansas City on Jan. 6, 2018 (156 rushing, 35 receiving).

On Jan. 11, 2020, one week after establishing the current record, Henry had 202 scrimmage yards (195 rushing, seven receiving) at Baltimore, giving him the three biggest scrimmage yards totals in franchise postseason history.

Prior to Henry, the organization record stood for 57 years. It was set on Jan. 1, 1961, when **Billy Cannon** had 178 scrimmage yards against the Los Angeles Chargers.

Most single-game scrimmage yards in franchise postseason history:

				Rush	Rec	Scrim
Pla	yer	Date	Орр	Yards	Yards	Yards
1.	Derrick Henry	1/4/20	at NE	182	22	204
2.	Derrick Henry	1/11/20	at Bal	195	7	202
3.	Derrick Henry	1/6/18	at KC	156	35	191
4.	Billy Cannon	1/1/61	LAC	50	128	178
5.	Eddie George	1/16/00	at Ind	162	14	176
6.	Eddie George	1/7/01	Bal	91	52	143
7.	Ernest Givins	12/31/89	at Pit	0	136	136

RUSHING YARDS IN A SINGLE POSTSEASON

Week 2: Titans vs. Jaguars

Derrick Henry accumulated 446 rushing yards during the 2019 playoffs. He had 182 yards on 34 carries in the wild card round at New England, followed by 195 yards on 30 attempts in the divisional round at Baltimore. In the AFC championship game, he had 69 yards on 19 rushing attempts.

Henry's average of 148.7 rushing yards per game ranked fourth in NFL history for players with at least two games played. Only a trio of Pro Football Hall of Fame members-Denver Broncos running back Terrell Davis (156.0 in 1998), Los Angeles Raiders running back Marcus Allen (155.3 in 1983) and Washington Redskins running back John Riggins (152.5 in 1982) have averaged more rushing yards in a single postseason

In Titans/Oilers history, Eddie George established the previous record for average rushing yards in a single postseason during the 1999 playoffs. In four games, George carried the ball 108 times for 449 yards, or an average of 112.3 yards per contest.

Most rushing yards per game in a single NFL postseason (minimum two games):

Duch

					Rusii	rei
Play	ver	Team	Season	Games	Yards	Game
1.	Terrell Davis	Denver	1998	3	468	156.0
2.	Marcus Allen	L.A. Raiders	1983	3	466	155.3
3.	John Riggins	Washington	1982	4	610	152.5
4.	Derrick Henry	Tennessee	2019	3	446	148.7
5.	Eric Dickerson	L.A. Rams	1985	2	294	147.0
6.	Terrell Davis	Denver	1997	4	581	145.3
7.	Arian Foster	Houston	2011	2	285	142.5
8.	Thurman Thomas	Buffalo	1990	3	390	130.0
9.	Brian Westbrook	Philadelphia	2006	2	257	128.5
10.	Fred Taylor	Jacksonville	1998	2	248	124.0

George's 449 yards during the team's run to Super Bowl XXXIV also established the franchise benchmark for most total rushing yards in a single postseason. Henry came within three yards of the mark in one fewer game.

Most rushing yards in a single postseason, franchise history:

Player		Season	Games	Rush Yards	
1.	Eddie George	1999	4	449	
2.	Derrick Henry	2019	3	446	
3.	Earl Campbell	1978	3	264	
4.	Steve McNair	1999	4	209	
5.	Derrick Henry	2017	2	184	

Henry's 2019 playoff rushing yardage total ranked sixth in NFL history. It was the most by any NFL player since George's 1999 postseason.

Most total rushing yards in a single NFL postseason:

					Rush	
Play	er	Team	Season	Games	Yards	
1.	John Riggins	Washington	1982	4	610	
2.	Terrell Davis	Denver	1997	4	581	
3.	Terrell Davis	Denver	1998	3	468	
4.	Marcus Allen	L.A. Raiders	1983	3	466	
5.	Eddie George	Tennessee	1999	4	449	
6.	Derrick Henry	Tennessee	2019	3	446	
7.	Thurman Thomas	Buffalo	1990	3	390	
8.	Natrone Means	Jacksonville	1996	3	358	
9.	Le'Veon Bell	Pittsburgh	2016	3	357	
10.	Freeman McNeil	N.Y. Jets	1982	3	349	



FRANCHISE PLAYOFF RUSHING LEADERS

By improving his career playoff totals to 630 rushing yards on 118 attempts, Derrick Henry vaulted up the franchise's all-time postseason rushing list in 2019.

On Jan. 11, 2020, he passed Earl Campbell (420 career postseason rushing yards) for second place on the list, and he now trails only Eddie

Franchise career postseason rushing leaders:

Player		Games	Att	Yards	Avg	TD	
1.	Eddie George	9	206	776	3.8	5	
2.	Derrick Henry	5	118	630	5.3	3	
3.	Earl Campbell	6	135	420	3.1	4	
4.	Steve McNair	9	54	349	6.5	6	
5.	Lorenzo White	7	76	264	3.5	1	

2018-19 RUSHING TOUCHDOWN LEADERS

Since Derrick Henry became the team's primary ball carrier in 2018, his 28 rushing touchdowns rank second behind only Todd Gurley's 29 rushing touchdowns.

NFL leaders in rushing touchdowns from 2018-present:

Pla	iyer	Rushing Touchdowns	
1.	Todd Gurley	29	
2.	Derrick Henry	28	
3.	Aaron Jones	24	
4.	Christian McCaffrey	22	
5.	Alvin Kamara	19	
6.	Ezekiel Elliott	18	
	Melvin Gordon	18	
8.	Saquon Barkley	17	
	Marlon Mack	17	
	Josh Allen	17	

2018 NFL RUSHING LEADERS

Derrick Henry recorded 215 carries in 2018 for 1,059 yards. He ranked second in the AFC in rushing yardage behind Cincinnati's Joe Mixon (1,168) and ranked seventh overall in the NFL.

NFL rushing leaders in 2018 (rushing yards):

Player		Team	Rushing Yards
1.	Ezekiel Elliott	Dallas Cowboys	1,434
2.	Saquon Barkley	New York Giants	1,307
3.	Todd Gurley	Los Angeles Rams	1,251
4.	Joe Mixon	Cincinnati Bengals	1,168
5.	Chris Carson	Seattle Seahawks	1,151
6.	Christian McCaffrey	Carolina Panthers	1,098
7.	Derrick Henry	Tennessee Titans	1,059
8.	Adrian Peterson	Washington Redskins	1,042
9.	Phillip Lindsay	Denver Broncos	1,037
10.	Nick Chubb	Cleveland Browns	996

TennesseeTitans.com/Media

2018 RUSHING TOUCHDOWN LEADERS

Derrick Henry's scored a career-high 12 rushing touchdowns in 2018. He tied for the third-highest rushing touchdown total in the NFL.

Henry became the first Titans player with 12 rushing touchdowns in a season since **Chris Johnson** had 14 rushing touchdowns in 2009.

Most rushing touchdowns in 2018:

Player		Team	Rushing TDs
1.	Todd Gurley	Los Angeles Rams	17
2.	Alvin Kamara	New Orleans Saints	14
3.	Derrick Henry	Tennessee Titans	12
4.	James Conner	Pittsburgh Steelers	12
5.	Saquon Barkley	New York Giants	11
6.	Melvin Gordon	Los Angeles Chargers	10
7.	Phillip Lindsay	Denver Broncos	9
8.	Chris Carson	Seattle Seahawks	9
9.	Marlon Mack	Indianapolis Colts	9
10.	Jordan Howard	Chicago Bears	9

DECEMBER TO REMEMBER

In five games in the month of December 2018, **Derrick Henry's** rushing totals included 97 carries for 625 yards and eight touchdowns. His 625 yards were the most by any NFL player in any calendar month in 2018.

Additionally, Henry authored one of only four calendar months for the franchise since 1970 in which a player rushed for at least 600 yards. **Chris Johnson** (800 rushing yards in November 2009) and **Earl Campbell** (633 in October 1980; 662 in November 1980) were the organization's only other players to accomplish the feat in that timespan.

Henry's December rushing totals included 40 yards against the New York Jets (Dec. 2), a franchise-record 238 yards against the Jacksonville Jaguars (Dec. 6), 170 yards at the New York Giants (Dec. 16), 84 yards against the Washington Redskins (Dec. 22) and 93 yards against the Indianapolis Colts (Dec. 30).

For his efforts, Henry was named AFC Offensive Player of the Month.

Titans/Oilers with 500 rushing yards in any calendar month from 1970-2019 (includes playoffs):

Play	/er	Season	Month	Rushing Yards
1.	Chris Johnson	2009	November	800
2.	Earl Campbell	1980	November	662
3.	Earl Campbell	1980	October	633
4.	Derrick Henry	2018	December	625
5.	Earl Campbell	1979	September	569
6.	Derrick Henry	2019	December	549
7.	Eddie George	2000	October	548
8.	Earl Campbell	1979	November	534
9.	DeMarco Murray	2016	October	511
10.	Earl Campbell	1981	October	510

RUSHING YARDS IN A TWO-GAME SPAN

Following a franchise-record 238 rushing yards against the Jackson-ville Jaguars on Dec. 6, 2018, **Derrick Henry** then totaled 170 rushing yards at the New York Giants on Dec. 16 to give him a franchise record of 408 rushing yards in a two-game span.

The previous record of 405 rushing yards in two games was set by **Earl Campbell** in 1980, when Campbell posted 203 yards against Tampa Bay (Oct. 19) and 202 yards against Cincinnati (Oct. 26).

Most total rushing yards in two consecutive games, franchise history:

Player	Game 1	Yds	Game 2	Yds	Total
Derrick Henry	12/6/18 vs. Jax	238	12/16/18 at NYG	170	408
Earl Campbell	10/19/80 vs. TB	203	10/26/80 vs. Cin	202	405

RECORD-SETTING NIGHT

On Dec. 6, 2018, **Derrick Henry** had one of the most memorable rushing performances in NFL history on Thursday Night Football. He rushed for a team-record 238 yards and four touchdowns (tied), including a 99-yard touchdown run.

WATCH: Highlights from Derrick Henry's performance on 12/6/18

Henry's 238 rushing yards set a new franchise record, breaking **Chris Johnson's** mark of 228 yards against the Jaguars on Nov. 1, 2009. It was the highest single-game rushing total in the NFL in 2018 and the league's highest total since **Doug Martin's** 251 rushing yards for the Tampa Bay Buccaneers against the Oakland Raiders on Nov. 4, 2012.

Most rushing yards in a game, franchise history:

Week 2: Titans vs. Jaguars

				Rushing	
Pla	yer	Date	Opponent	Yards	
1.	Derrick Henry	12/6/18	Jacksonville	238	
2.	Chris Johnson	11/1/09	Jacksonville	228	
3.	Eddie George	8/31/97	Oakland	216	
	Billy Cannon	12/10/61	at New York	216	
5.	Earl Campbell	11/16/80	at Chicago	203	
	Earl Campbell	10/19/80	Tampa Bay	203	
7.	Earl Campbell	10/26/80	Cincinnati	202	
8.	Eddie George	12/9/99	Oakland	199	
	Earl Campbell	11/20/78	Miami	199	
10.	Chris Johnson	9/20/09	Houston	197	

In the second quarter, Henry took a handoff from **Marcus Mariota** inside his own one-yard line and raced 99 yards for a touchdown. It was the second 99-yard run in NFL history, tying **Tony Dorsett's** record-setting touchdown run for the Dallas Cowboys against the Minnesota Vikings on Jan. 3, 1983. It was also the team record, topping Johnson's 94-yard touchdown run against the New York Jets on Dec. 17, 2012. The only other runs in franchise history of at least 90 yards were Johnson's 91-yard rush against the Houston Texans on Sept. 20, 2009 and a 91-yarder by Sid Blanks against the Jets on Dec. 13, 1964.

Henry's 99-yard touchdown run tied for the longest scrimmage play in NFL history. It was the 15th such play, including his and Dorsett's runs and 13 passing plays. The last 99-yard scrimmage play before Henry's was New York Giants wide receiver **Victor Cruz's** 99-yard reception from **Eli Manning** against the New York Jets on Dec. 24, 2011.

Longest runs from scrimmage in NFL history:

Pla	yer	Team	Date	Opponent	Rushing Yards
1.	Derrick Henry	Tennessee	12/6/18	Jacksonville	99t
	Tony Dorsett	Dallas	1/3/83	Minnesota	99t
3.	Ahman Green	Green Bay	12/28/03	Denver	98t
4.	Lamar Miller	Houston	11/26/18	Tennessee	97t
	Lamar Miller	Miami	12/28/14	N.Y. Jets	97t
	Andy Uram	Green Bay	10/8/39	Chi. Cardinals	97t
	Bob Gage	Pittsburgh	12/4/49	Chi. Bears	97t



TennesseeTitans.com/Media

Henry scored on a three-yard run in the first quarter, a 99-yard run in the second quarter, a 16-yard run in the third quarter, and finally a 54-yard run in the third quarter. He tied the franchise record and became the third player in franchise history to rush for four touchdowns in a game, joining Earl Campbell (against Miami on Nov. 20, 1978) and Lorenzo White (against Cleveland on Dec. 9, 1990).

The only franchise player with more overall touchdowns in a game than Henry was Oilers running back **Billy Cannon**, who had five total touchdowns (three rushing, two receiving) at the New York Titans on Dec. 10, 1961. Henry became the first NFL player with four rushing touchdowns in a game since New England Patriots running back **Jonas Gray** at Indianapolis on Nov. 16, 2014.

Most rushing touchdowns in a game, franchise history:

Pla	yer	Date	Opponent	Rushing Touchdowns	
1.	Derrick Henry	12/6/18	Jacksonville	4	
	Lorenzo White	12/9/90	Cleveland	4	
	Earl Campbell	11/20/78	Miami	4	
4.	(several tied)			3	

Additionally, Henry's rushing performance against the Jaguars accomplished the following:

- ➢ He became the ninth NFL player since 1975 with at least one 90-yard run and at least one 60-yard reception in his career. The others were Tony Dorsett, Garrison Hearst, Tiki Barber, Chris Johnson, Jamaal Charles, Herschel Walker, Warrick Dunn and Adrian Peterson.
- Henry became the seventh NFL player since the 1970 AFL-NFL merger with at least four rushing touchdowns and at least 200 rushing yards in a game, joining Clinton Portis, Barry Sanders, Doug Martin, Jonas Gray, Mike Anderson and Corey Dillon. Henry became the first to accomplish the feat in fewer than 20 carries (17).
- Henry recorded his NFL-high three rushing attempts of at least 70 yards since the beginning of the 2017. Leonard Fournette (two) was the only other player with more than one through 14 weeks of the 2018 campaign.
- ➢ He matched former Titans running back Chris Johnson as the only players in NFL history with a rushing touchdown of at least 90 yards and a rushing touchdown of at least 50 yards in the same game. Johnson accomplished the feat against the Houston Texans on Sept. 20, 2009.
- ➢ His 24 points tied for the fourth-highest single-game total in franchise history, trailing only Billy Cannon (30 on Dec. 10, 1961), Rob Bironas (26 on Oct. 21, 2007) and George Blanda (26 on Sept. 18, 1960). Earl Campbell (Nov. 20, 1978) and Lorenzo White (Dec. 9, 1990) also had 24 points on four touchdowns in a single game.
- His 238 rushing yards and four rushing touchdowns were each the most in any Thursday Night Football game in history.

MORE TITANS RUNNING BACKS

41 - RB/FB KHARI BLASINGAME 6-0, 233, 2nd Year, Vanderbilt

Week 2: Titans vs. Jaguars


- ➤ Blasingame was signed by the Titans to their active roster from the Minnesota Vikings' practice squad on Nov. 13, 2019.
- ➤ In his rookie season (2019), he saw action in six games with three starts at fullback, catching four passes for 54 yards and collecting two special teams tackles, tying for the team lead in special teams tackles twice in 2019 (at IND, at NE).
- > The former Vanderbilt product played in all three postseason contests with a start at fullback and notched two special teams tackles and a forced fumble on coverage units.
- > Made his first career start in his NFL debut against Jacksonville (11/24/19).
- Amassed 997 rushing yards and 15 rushing scores as well as 35 catches for 380 yards and two receiving touchdowns during his collegiate career at Vanderbilt.
- ➤ The New Market, Ala., native was originally signed by the Minnesota Vikings as a rookie free agent on May 3, 2019.

32 - RB DARRYNTON EVANS 5-10, 203, Rookie, Appalachian State

- > The Oak Hill, Fla., native was selected by the Titans in the third round (93rd overall) of the 2020 NFL Draft.
- ➤ In three on-field seasons at Appalachian State (2016, 2018-19), Evans appeared in 39 games and made 22 starts.
- > He was a two-time All-Sun Belt first-team selection and was the Sun Belt's Offensive Player of the Year
- in 2019. Evans was a two-time Sun Belt Championship Game MVP and MVP of the 2019 New Orleans Bowl.
- ➤ He finished his career with 2,884 rushing yards (ninth all-time at Appalachian State) despite being the primary running back for just 23 career games. Set school records for most career rushes without a fumble (482) and single-season rushes without a fumble (255 in 2019). Had 4,642 all-purpose yards, including 1,439 yards on kickoff returns and 319 yards as a receiver, plus 14 passing yards on a forward-flipped jet sweep. Scored 34 total touchdowns with 25 rushing, six receiving and a program-record three as a kick returner. Totaled 11 runs of at least 50 yards in his final two seasons.

20 - RB SENORISE PERRY 6-0, 210, 6th Year, Louisville

- > Perry was signed by the Titans as a free agent on April 30, 2020 after originally signing as a rookie free agent with the Chicago Bears in 2014 and later spending time with the Dolphins and Bills.
- > Prior to joining the Titans, his totals included 11 rushing attempts for 33 yards and three receptions for three yards in 59 career games. He also returned 23 career kickoffs for 456 yards (19.8 avg.).
- ➤ In 2019, he appeared in 11 games for the Bills, totaling three carriers for three yards. He added six special teams tackles, which ranked second on
- ➤ In four seasons (2010-13) at Louisville, he played in 46 games with six starts and posted 289 carries for 1,409 yards and 18 touchdowns to go along with 36 receptions for 359 yards and a score. Tallied 22 kickoff returns for 513 yards. Collected 30 tackles and a forced fumble on special teams.











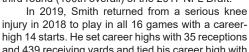
TITANS

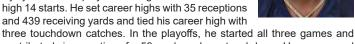
Ţ	<u>чо.</u>	name	Ht	vvt	EXP	College
8	36	Firkser, Anthony	6-2	246	3	Harvard
8	35	Pruitt, MyCole	6-2	245	5	Southern Illinois
8	31	Smith, Jonnu	6-3	248	4	Florida International
8	37	Swaim, Geoff	6-4	260	6	Texas

#81 - TE JONNU SMITH

6-3, 248, 4th Year, Florida International Click for complete bio

Tight end Jonnu Smith is in his fourth NFL season in 2020. He was selected by the Titans in the third round (100th overall) of the 2017 NFL Draft.





contributed six receptions for 59 yards and one touchdown. He was named the team's 2019 Ed Block Courage Award recipient. Smith's 2018 campaign came to a premature end when he suffered a knee injury against the Jacksonville Jaguars on Dec. 6 and was

subsequently placed on injured reserve on Dec. 11. Prior to the injury, he played in 13 games with 12 starts and achieved then-career highs with 20 receptions, 258 receiving yards and three touchdowns. He led the club's tight ends in all three categories at the time of his injury.

During the 2017 regular season, Smith was one of three rookie tight ends to appear in all 16 games (Gerald Everett and David Njoku) and one of two rookie tight ends with at least 13 starts (O.J. Howard). He caught 18 passes for 157 yards and two touchdowns, ranking fifth among all rookie tight end in receptions. He also caught three passes for 19 yards in two postseason games.

Smith concluded his four-year career at Florida International University's all-time leader among tight ends in receptions and receiving yards, totaling 178 receptions for 2,001 yards and 18 touchdowns. On the school's all-time receiving list, regardless of position, Smith finished fourth in receptions, fifth in receiving yards and third in receiving touchdowns.

Smith finished his collegiate career registering at least one reception in every game he played. The 43-game streak was the second-longest streak of its kind in school annals.

During his senior campaign, he started 11 games and earned secondteam All-Conference USA honors. He registered 42 receptions for 506 yards and four touchdowns.

As a sophomore (2014), led all college tight ends with 61 receptions, 710 receiving yards and eight touchdown catches.

Smith is a native of Philadelphia, Pa.

> At Denver (9/14), totaled four receptions for 36 yards, including a oneyard touchdown reception on a pass from Ryan Tannehill in the fourth quarter. It was his ninth career touchdown reception. He also recorded a 22-yard reception on a screen play in the first quarter.

Smith's Career Regular Season Statistics:

Year	GP	GS	Rec	Yds	Avg	Lg	TD
2017	16	13	18	157	8.7	32t	2
2018	13	12	20	258	12.9	61t	3
2019	16	14	35	439	12.5	57	3
2020	1	1	4	36	9.0	22	1
Totals	46	40	77	890	11.6	61	9

mith's	Career	Postseason	Statistics:
IIIIIIII 3	Career	I USISEASUII	otationes.

Week 2: Titans vs. Jaguars

Year	GP	GS	Rec	Yds	Avg	Lg	TD
2017	2	1	3	19	6.3	10	0
2019	3	3	6	59	9.8	22	1
Totals	5	4	9	78	8.7	22	1

Smith's NFL Regular Season Single-Game Highs:

Receptions - 6 (Twice, last vs. Tampa Bay, 10/27/19)

Receiving Yards - 78 vs. Tampa Bay (10/27/19)

Long Reception - 61t at Houston (11/26/18)

Touchdowns - 1 (nine times, last at Denver, 9/14/20)

Smith's NFL Playoff Single-Game Highs:

Receptions - 3 at Kansas City (1/19/20)

Receiving Yards - 38 at Kansas City (1/19/20)

Long Reception - 22 at Kansas City (1/19/20)

Receiving Touchdowns - 1 at Baltimore (1/11/20)

YARDS AFTER CATCH

Tight end Jonnu Smith emerged in 2019 as one of the team's top playmakers and one of the NFL's most capable tight ends in production after the catch. He had 35 receptions for 439 yards during the season, and according to Sportradar, 273 of his receiving yards came after the catchan average of 7.8 yards after each reception.

Among all qualifying NFL tight ends in 2019 (minimum 32 receptions), Smith's 7.8 average yards after catch ranked second. Only Denver Broncos first-round pick Noah Fant (8.3) averaged more YAC than Smith.

Per Sportradar, tight ends with the highest average yards after catch per reception in 2019 (minimum 32 receptions):

				Rec		Avg
Play	yer	Team	Rec	Yds	YAC	YAC
1.	Noah Fant	Denver Broncos	40	562	330	8.3
2.	Jonnu Smith	Tennessee Titans	35	439	273	7.8
3.	George Kittle	San Francisco 49ers	85	1,053	599	7.0
4.	Jordan Akins	Houston Texans	36	418	246	6.8
5.	Darren Waller	Oakland Raiders	90	1,145	570	6.3
	T.J. Hockenson	Detroit Lions	32	367	200	6.3
7.	Jimmy Graham	Green Bay Packers	38	447	226	5.9
	Jared Cook	New Orleans Saints	43	705	254	5.9
9.	Tyler Higbee	Los Angeles Rams	69	734	396	5.7
	Evan Engram	New York Giants	44	467	252	5.7

SMITH EXCEEDS 600 SNAPS

A year after leading all rookie tight ends with 13 starts in 2017, Jonnu Smith continued to see a high rate of offensive snaps in 2018, his second NFL season.

Despite spending the final three contests on injured reserve, he participated in 609 total offensive snaps in 2018 (including penalized plays), a total that ranked fourth among all tight ends in their rookie, first-year or second-year seasons. The only three such tight ends with more offensive snaps than Smith were San Francisco's George Kittle (925), Cleveland's David Njoku (863) and the New York Jets' Christopher Herndon (624).

Smith's offensive play total ranked third among all non-linemen on the Titans. Only wide receiver Corey Davis (870) and quarterback Marcus Mariota (773) had more.

Most offensive snaps in 2018 among rookie, first-year and second-year tight ends (includes offensive plays called back due to penalty):

Pla	yer	Team	Offensive Snaps
1.	George Kittle	San Francisco 49ers	925
2.	David Njoku	Cleveland Browns	863
3.	Christopher Herndon	New York Jets	624
4.	Jonnu Smith	Tennessee Titans	609
5.	Ricky Seals-Jones	Arizona Cardinals	535
6.	lan Thomas	Carolina Panthers	526
7.	Dallas Goedert	Philadelphia Eagles	520
8.	Evan Engram	New York Giants	471
9.	Jordan Thomas	Houston Texans	470
10.	O.J. Howard	Tampa Bay Buccaneers	433



86 - TE ANTHONY FIRKSER 6-2, 246, 3rd Year, Harvard

- > Anthony Firkser was signed by the Titans during the 2018 offseason.
- ➤ In 2019, he set career highs with 15 games played and one start and contributed 14 receptions for 204 yards and one touchdown. He added three catches for 45 yards and a team-high two touchdowns in three playoff games.



> In 2018, Firkser spent the first two weeks of the

season on the Titans' 53-man roster and played one game before spending the next three weeks on the practice squad. He was added back to the 53-man roster on Oct. 9 and went on to produce 19 receptions for 225 yards and one touchdown in 12 games.

- ➤ He was originally signed by the New York Jets as an undrafted free agent on May 5, 2017. After his release from the Jets, he spent time as a rookie on the practice squad of the Kansas City Chiefs and stayed with the Chiefs for part of the 2018 offseason.
- ➤ Firkser appeared in 29 games with 24 starts over four seasons at Harvard (2013-16) and caught 99 passes for 1,559 yards and 14 touchdowns. He finished his career ranked 12th all-time in school history in receptions, ninth all-time in receiving yards and sixth all-time in touchdown receptions. He was named to the All-Ivy League second team as both a junior and sophomore.
- > He is a native of Manalapan, N.J.

85 - TE MyCOLE PRUITT 6-2, 245, 5th Year, Southern Illinois

- > MyCole Pruitt was signed by the Titans off the Houston Texans practice squad on Sept. 10, 2018, one day after the season opener.
- ➤ In 2019, he played in all 16 games for the second time in his career and set a career high with 10 starts. He posted six receptions for 90 yards and one touchdown, and he added four catches for 28 yards in three playoff games (one start).



- > His 2018 totals included nine receptions for 102 yards and one touchdown in 15 games (one start).
- ➤ He arrived in Tennessee with 21 games of NFL experience with the Texans, Chicago Bears and Minnesota Vikings. His statistics prior to joining the Titans included 12 receptions for 102 yards.
- > Pruitt was a fifth-round selection by the Vikings in the 2015 NFL Draft.
- > A native of South Bend, Ind., he amassed multiple school records for tight ends during a four-year career at Southern Illinois, where he tallied 211 career receptions for 2,601 yards and 25 touchdowns. He earned All-America honors for both his junior and senior seasons. Pruitt also was named the best tight end in the 30-year history of Missouri Valley Conference

2020 Notes:

> At Denver (9/14), caught a one-yard touchdown pass from Ryan Tannehill in the second quarter on his only reception of the game. It was his third career touchdown reception.

87 - TE GEOFF SWAIM 6-4, 260, 6th Year, Texas

- > Swaim was signed by the Titans prior to the start of the 2020 season.
- ➤ Originally a seventh-round pick by the Cowboys in the 2015 NFL Draft, Swaim played in 43 total games over five seasons with the Cowboys (2015-18) and the Jaguars (2019). His career totals in that time included 48 catches for 401 yards and a touchdown in his career.



- > In 2019, Swaim appeared in six games with two starts for the Jaguars, totaling 13 receptions for 65 yards.
- > As a senior at the University of Texas, he started all 13 games, spending most of his time helping block for a running game that rushed for 1,786 yards and seven touchdowns. He totaled 13 catches for 84 yards.
- > A native of Chico, Calif., Swaim played at Butte College in Oroville, Calif., for two years prior to transferring to Texas.



TITANS WIDE RECEIVERS

No.	Name	Ht	Wt	Exp	College
11	Brown, A.J.	6-1	226	2	Mississippi
84	Davis, Corey	6-3	209	4	Western Michigan
10	Humphries, Adam	5-11	195	6	Clemson
14	Raymond, Kalif	5-8	182	3	Holy Cross
	•				•

#11 = WR A.J. BROWN

6-1, 226, 2nd Year, Mississippi Click for complete bio

Wide receiver **A.J. Brown** is in his second NFL season in 2020. He was selected by the Titans in the second round (51st overall) of the 2019 NFL Draft.

As a rookie, Brown led the Titans in every major receiving category, totaling 52 catches for 1,051 yards and eight touchdowns. He added a 49-yard rushing touchdown. Among all rookies in franchise



history, Brown ranked third in receiving yards and fifth in receptions, and he tied for the third-highest receiving touchdown total.

Brown led the 2019 NFL rookie class in receiving yards and total touchdowns, and he tied for the rookie lead in touchdown receptions. He also placed fifth among rookies in receptions. Among all NFL players in 2019—rookies and veterans—Brown finished second in receiving average (20.2), behind only the Los Angeles Chargers' **Mike Williams** (20.4).

During a three-year career at Mississippi (2016-18), Brown became the program's all-time leading receiver with 2,984 yards. He ranked third in school history with 189 receptions and fifth all-time with 19 touchdowns. Brown averaged 15.8 yards per catch and 82.9 yards per game, and he tallied the most 100-yard receiving games in Ole Miss history with 12. He became the only receiver in Ole Miss history to tally 60 or more receptions in back-to-back seasons.

In 2018, Brown started all 12 games and set Ole Miss' single-season receiving records in yards (1,320) and catches (85), leading the SEC in both categories. His 1,320 receiving yards ranked seventh in the nation. Brown caught six touchdowns, averaging 110.0 yards per game, and he topped the 100-yard receiving mark in six contests. He earned AP first-team All-SEC and third-team All-American honors for the second consecutive season.

Brown was selected in the 19th round of the 2016 Major League Baseball Draft by the San Diego Padres as a centerfielder and he participated in the team's extended spring training program each summer from 2016-18.

He is a native of Starkville, Miss.

2020 Notes:

➤ At Denver (9/14), posted five receptions for 39 yards. It was his 17th consecutive regular season game with at least one reception to begin his career. On the game-winning drive late in the fourth quarter, he drew a key 16-yard pass interference penalty.

Brown's Career Regular Season Statistics:

Year	Team	GP	GS	Rec	Yds	Avg	Lg	TD
2019	Ten	16	11	52	1,051	20.2	91	8
2020	Ten	1	1	5	39	7.8	12	0
Totals		17	12	57	1,090	19.1	91	8

Brown's 2019/Career Postseason Statistics:

Year	Team	GP	GS	Rec	Yds	Avg	Lg	TD
2019	Ten	3	3	5	64	12.8	37	0

Week 2: Titans vs. Jaguars



Brown's Regular Season Single-Game Highs:

Receptions - 8 vs. Houston (12/15/19)

Receiving Yards - 153 at Oakland (12/8/19) Long Reception - 91t at Oakland (12/8/19)

Touchdown Receptions - 2 (twice, last at Oakland, 12/8/19)

Brown's Playoff Single-Game Highs:

Receptions - 3 at Kansas City (1/19/20)

Receiving Yards - 51 at Kansas City (1/19/20)

Long Reception - 37 at Kansas City (1/19/20)

Touchdown Receptions - (none)

FRANCHISE ROOKIE RECEIVING

Wide receiver A.J. Brown was the team's leading receiver in every major category during the 2019 regular season, and he vaulted high up the franchise's all-time rookie receiving charts.

Brown had 52 receptions for 1,051 yards for an average of 20.2 yards per catch, and he scored on eight touchdown receptions. He added a 49yard rushing touchdown.

Among rookies in the history of the organization, Brown ranked third in receiving yards and fifth in receptions, and he tied for the third-highest receiving touchdown total.

Most receiving yards by a rookie in franchise history:

Play	/er	Season	Rec Yds	
1.	Bill Groman	1960	1,473	
2.	Ernest Givins	1986	1,062	
3.	A.J. Brown	2019	1,051	
3.	Chris Sanders	1995	823	
5.	Charlie Hennigan	1960	722	
6.	Kenny Britt	2009	701	
7.	Jerry LeVias	1969	696	
8.	Kendall Wright	2012	626	
9.	Mac Haik	1968	584	
10.	Dorial Green-Beckham	2015	549	

Most receptions by a rookie in franchise history:

Play	yer	Season	Receptions	
1.	Bill Groman	1960	72	
2.	Kendall Wright	2012	64	
3.	Ernest Givins	1986	61	
4.	Sid Blanks	1964	56	
5.	A.J. Brown	2019	52	
6.	Charlie Hennigan	1960	44	
7.	Chris Johnson	2008	43	
8.	Kenny Britt	2009	42	
	Jerry LeVias	1969	42	
10.	Tajaé Sharpe	2016	41	

Most touchdown receptions by a rookie in franchise history:

Play	yer	Season	Rec TD	
1.	Bill Groman	1960	12	
2.	Chris Sanders	1995	9	
3.	A.J. Brown	2019	8	
	Mac Haik	1968	8	
5.	Charlie Hennigan	1960	6	
	Tony Jones	1990	6	
7.	Billy Cannon	1960	5	
	Curtis Duncan	1987	5	
	Jerry LeVias	1969	5	
10.	(several tied)		4	

ROOKIE & IST-YEAR RECEIVING LEADERS

Titans wide receiver A.J. Brown, a second-round pick in the 2019 NFL Draft (51st overall), led the 2019 rookie class in receiving yards (1,051), and he tied for the rookie lead in touchdown receptions (eight). He also placed fifth in receptions.

Most receiving yardage in 2019 by NFL rookies and first-year players:

Play	er	Team	Position	Rec Yds
1.	A.J. Brown	Tennessee Titans	WR	1,051
2.	Terry McLaurin	Washington Redskins	WR	919
3.	DK Metcalf	Seattle Seahawks	WR	900
4.	Deebo Samuel	San Francisco 49ers	WR	802
5.	Darius Slayton	New York Giants	WR	740
6.	Diontae Johnson	Pittsburgh Steelers	WR	680
7.	Hunter Renfrow	Oakland Raiders	WR	605
8.	Marquise Brown	Baltimore Ravens	WR	584
9.	Noah Fant	Denver Broncos	TE	562
10.	Mecole Hardman	Kansas City Chiefs	WR	538

Most receptions in 2019 by NFL rookies and first-year players:

Play	/er	Team	Position	Rec	
1.	Diontae Johnson	Pittsburgh Steelers	WR	59	
2.	Terry McLaurin	Washington Redskins	WR	58	
	DK Metcalf	Seattle Seahawks	WR	58	
4.	Deebo Samuel	San Francisco 49ers	WR	57	
5.	A.J. Brown	Tennessee Titans	WR	52	
6.	Miles Sanders	Philadelphia Eagles	RB	50	
7.	Hunter Renfrow	Oakland Raiders	WR	49	
8.	Darius Slayton	New York Giants	WR	48	
9.	Marquise Brown	Baltimore Ravens	WR	46	
10.	Noah Fant	Denver Broncos	TE	40	

Most touchdown receptions in 2019 by NFL rookies and first-year players:

Pla	yer	Team	Position	TD	
1.	A.J. Brown	Tennessee Titans	WR	8	
	Darius Slayton	New York Giants	WR	8	
3.	DK Metcalf	Seattle Seahawks	WR	7	
	Terry McLaurin	Washington Redskins	WR	7	
	Marquise Brown	Baltimore Ravens	WR	7	
6.	Mecole Hardman	Kansas City Chiefs	WR	6	
7.	Diontae Johnson	Pittsburgh Steelers	WR	5	
	Foster Moreau	Oakland Raiders	TE	5	
9.	Hunter Renfrow	Oakland Raiders	WR	4	
	Steven Sims	Washington Redskins	WR	4	

2019 RECEIVING LEADERS, FINAL 6 GAMES

Over the final six regular season games of 2019, Titans second-round pick A.J. Brown not only led all rookies but also led all NFL players with 605 receiving yards and a remarkable average of 24.2 yards per catch. His five touchdown receptions in the final six games tied for the second-most in the NFL.

Most receiving yards in the final six games (team games) of 2019:

Pla	yer	Team	Rec	Yds	Avg	TD
1.	A.J. Brown	Tennessee	25	605	24.2	5
2.	DeVante Parker	Miami	32	598	18.7	5
3.	Michael Thomas	New Orleans	55	584	10.6	4
4.	Robert Woods	L.A. Rams	45	568	12.6	2
5.	Breshad Perriman	Tampa Bay	26	550	21.2	5
6.	Tyler Higbee	L.A. Rams	48	542	11.3	2
7.	Allen Robinson	Chicago	41	514	12.5	4
8.	George Kittle	San Francisco	39	512	13.1	3
	Julio Jones	Atlanta	40	512	12.8	2
10.	Travis Kelce	Kansas City	41	488	11.9	2
	Christian McCaffrey	Carolina	57	488	8.6	1

2019 RECEIVING AVERAGE LEADERS

Titans rookie wide receiver A.J. Brown finished second among all qualifying NFL players in 2019 in receiving average. Only the Chargers' Mike Williams (20.4) averaged more yards per reception than Brown.

Highest receiving average in 2019 (all players; minimum 16 receptions):

Play	ver er	Rec	Rec Yds	Rec Avg	
1.	Mike Williams	49	1,001	20.4	
2.	A.J. Brown	52	1,051	20.2	
3.	Kenny Golladay	65	1,190	18.3	
4.	Stefon Diggs	63	1,130	17.9	
	Breshad Perriman	36	645	17.9	
6.	Mike Evans	67	1,157	17.3	
7.	Michael Gallup	66	1,107	16.8	
8.	James Washington	44	735	16.7	
	DeVante Parker	72	1,202	16.7	
10.	Chris Conley	47	775	16.5	

45+ YARD SCRIMMAGE PLAYS

A.J. Brown had a league-leading total among all players of nine scrimmage plays of at least 45 yards during the 2019 regular season. He had eight receptions that went for a minimum of 45 yards and added a 49yard rushing attempt for a touchdown.

Wide receivers Mike Williams of the Los Angeles Chargers and **Stefon Diggs** of the Minnesota Vikings tied for second in the NFL with six scrimmage plays of at least 45 yards in 2019.

Most scrimmage plays of 45 yards or more in 2019:

			45+ Yard
Play	/er	Team	Scrimmage Plays
1.	A.J. Brown	Tennessee Titans	9
2.	Mike Williams	Los Angeles Charge	ers 6
	Stefon Diggs	Minnesota Vikings	6
4.	Amari Cooper	Dallas Cowboys	5
	Saquon Barkley	New York Giants	5
6.	Derrick Henry	Tennessee Titans	4
	D.J. Moore	Carolina Panthers	4
	DeVante Parker	Miami Dolphins	4
	Kenny Golladay	Detroit Lions	4
	Leonard Fournette	Jacksonville Jaguar	rs 4
	Marquez Valdes-Scantling	Green Bay Packers	4
	Mike Evans	Tampa Bay Buccan	

45+ YARD RUN & 90+ YARD CATCH

A.J. Brown's longest scrimmage play of his rookie season was a 91yard touchdown reception at Oakland on Dec. 8. That play in combination with his 49-yard touchdown run on Dec. 22 against New Orleans made him only the fifth NFL player since 1948 with at least one touchdown catch of 90-plus yards and at least one touchdown run of 45-plus yards in the same season.

Prior to Brown, the last time a player did so was 1985, when New England Patriots running back Craig James had a 90-yard touchdown reception to go with touchdown runs of 65 and 57 yards.

NFL players since 1948 with a touchdown reception of at least 90 yards and a rushing touchdown of at least 45 yards in the same season:

			Long	Long
Player (Pos)	Team	Year	TD Rec	TD Run
A.J. Brown (WR)	Tennessee	2019	91	49
Craig James (RB)	New England	1985	90	65
Ollie Matson (RB/FL)	L.A. Rams	1961	96	69
John David Crow (RB/TE)	Chicago Cardinals	1958	91	83
Billy Grimes (RB)	Green Bay	1950	96	73

50 RECEPTIONS, 1,000 YARDS

A.J. Brown enjoyed one of the finest seasons in franchise history by a rookie wide receiver. His 2019 regular season totals included 52 receptions, 1,051 receiving yards and eight touchdown catches, and his 20.2-yard receiving average ranked second in the NFL.

Brown achieved a rare statistical combination matched by only three other NFL rookies since 1970. Since then, John Jefferson (1978), Bill Brooks (1986), Randy Moss (1998) and Brown are the league's only rookies to have a minimum of 50 receptions, 1,000 receiving yards and five receiving touchdowns while averaging at least 17.0 yards per catch.

NFL rookies since 1970 with 50 receptions, 1,000 receiving yards, five touchdown receptions and a 17.0-yard receiving average:

Player	Year	Team	Rec	Yards	TD	Avg
A.J. Brown	2019	Tennessee	52	1,051	8	20.2
Randy Moss	1998	Minnesota	69	1,313	17	19.0
Bill Brooks	1986	Indianapolis	65	1,131	8	17.4
John Jefferson	1978	San Diego	56	1,001	13	17.9

#84 - WR COREY DAVIS

6-3, 209, 4th Year, Western Michigan Click for complete bio

Week 2: Titans vs. Jaguars

Wide receiver Corey Davis is in his fourth NFL season in 2020. He was selected by the Titans with the fifth overall pick in the 2017 NFL Draft.

During his first three seasons, Davis led the Titans in total receptions (142), receiving yards (1,867) and receiving first downs (97), and his six touchdown catches tied for third place on the club.



Davis' 2019 statistics included 43 receptions for 601 yards and a pair of touchdowns in 15 games (11 starts). He added 68 yards and a touchdown on six receptions during the playoffs.

Davis led the Titans offense in 2018 with 65 receptions, 891 receiving yards and four touchdowns. His yardage total ranked ninth among all AFC

As a rookie, Davis totaled 34 receptions for 375 yards in 11 games (nine starts). He started both postseason contests and contributed nine receptions for 98 yards and a team-high two touchdowns.

In four seasons at Western Michigan (2013-2016), Davis played and started 50 games. He registered 332 career receptions for 5,285 yards and 52 touchdowns, setting the Mid-American Conference record in each category and becoming the only player in FBS history with 300 catches, 5,000 yards and 50 touchdowns. His 5,285 career receiving yards were the most in FBS history, and he ended his career ranked second all-time in FBS history with 52 career receiving touchdowns (60 by Jarett Dillard). Davis' 332 career receptions ranked fourth all-time in FBS annals.

As a senior, he set career highs with 97 receptions, 1,500 receiving yards and 19 touchdowns, ranking eighth, seventh and first (tied) in the FBS, respectively. He helped the Broncos win the MAC and go undefeated until suffering their first loss in the Cotton Bowl. Davis' record-setting, All-American campaign included five games of 100-plus yards and six games of two or more receiving touchdowns.

Davis is a native of Wheaton, III.

2020 Notes:

> At Denver (9/14), led the team on Monday Night Football with seven receptions and 101 receiving yards, including a long reception of 23 yards in the second quarter. His reception total tied for the second-highest number of his career, and his yardage total ranked third in his career. He contributed a nine-yard catch for a first down during the game-winning scoring drive late in the fourth quarter. It was the eighth 100-yard receiving game in franchise history by a player in a Week 1 road game, most recently by A.J. Brown at Cleveland in 2019.

Davis' Career Regular Season Statistics:

		- 3,						
Year	Team	GP	GS	Rec	Yds	Avg	Lg	TD
2017	Ten	11	9	34	375	11.0	37	0
2018	Ten	16	16	65	891	13.7	51	4
2019	Ten	15	11	43	601	14.0	38	2
2020	Ten	1	1	7	101	14.4	23	0
Totals		43	37	149	1,968	13.2	51	6

Davis' Career Postseason Statistics:

Year	Team	GP	GS	Rec	Yds	Avg	Lg	<u>TD</u>
2017	Ten	2	2	9	98	10.9	17	2
2019	Ten	3	3	6	68	11.3	22	1
Playoff	Totals	5	5	15	166	11.1	22	3

Davis' Regular Season Single-Game Highs:

Receptions - 9 vs. Philadelphia (9/30/18)

Receiving Yards - 161 vs. Philadelphia (9/30/18)

Long Reception - 51 vs. Philadelphia (9/30/18)

Receiving Touchdowns - 1 (Six times, last vs. L.A. Chargers, 10/20/19)

Davis' Playoff Single-Game Highs:

Receptions - 5 (Twice, last at Kansas City, 1/19/20)

Receiving Yards - 65 at Kansas City (1/19/20)

Long Reception - 22 at Kansas City, 1/19/20)

Receiving Touchdowns - 2 at New England (1/13/18)

CONVERTING THIRD DOWNS

Corey Davis led the team in overall receiving in 2018, and he also became a favorite target on third down.

Twenty-three of his 65 catches came on third down, and of those plays, 20 resulted in first downs. His 20 receptions to convert third downs tied for the eighth-highest total in the NFL and were the most by a Titans player since tight end Delanie Walker's 21 such catches in 2015.

Most third-down conversions on receptions in 2018:

Play	/er	3rd Down Receptions	Converted for 1st Down
1.	Julio Jones	32	24
2.	Tyler Boyd	24	22
	Michael Thomas	30	22
	DeAndre Hopkins	30	22
5.	Adam Thielen	29	21
	Travis Kelce	24	21
	T.Y. Hilton	24	21
8.	Corey Davis	23	20
	Mike Evans	21	20
10.	Davante Adams	27	19
	Dede Westbrook	22	19

100 RECEPTIONS IN 29 GAMES

Against Indianapolis on Sept. 15, 2019, Corey Davis reached 100 career receptions. In doing so, he became one of the franchise's fastest players to 100 receptions.

Since the 1970 AFL-NFL merger, only wide receivers Kendall Wright (22 games) and Ernest Givins (24) hit 100 receptions with the Titans/Oilers within their first 30 games prior to Davis.

Fewest career NFL games needed to reach 100 receptions with the franchise, 1970-2019:

			Games to Reach	
Pla	yer	Pos	100 Receptions	
1.	Kendall Wright	WR	22	
2.	Ernest Givins	WR	24	
3.	Corey Davis	WR	29	
4.	Kenny Britt	WR	31	
5.	Chris Johnson	RB	33	
6.	Haywood Jeffires	WR	37	
	Ben Troupe	TE	37	
8.	Kevin Dyson	WR	38	
9.	Billy Johnson	WR	39	
10.	Chris Sanders	WR	40	

AMONG FASTEST TO 1,000 REC YARDS

On Nov. 26, 2018 at Houston, Titans wide receiver Corey Davis hit the 1,000-yard career receiving mark in his 22nd NFL game.

Davis reached the 1,000-yard mark in fewer career games than all but two players for the franchise since 1970. In that time period, only Ernest Givins and Chris Sanders hit the mark in fewer games. Givins reached 1,000 receiving yards in his 14th career game in 1985, and Sanders took 21 games from 1995-1996 to reach the plateau. Davis tied Kendall Wright, who also hit 1,000 receiving yards in his 22nd game (2012-2013).

Titans/Oilers to reach 1,000 receiving yards in the fewest games at the beginning of a career, 1970-present:

			Games to		
Player		Season(s)	1,000 Rec Yards		
1.	Ernest Givins	1985	14		
2.	Chris Sanders	1995-1996	21		
3.	Corey Davis	2017-2018	22		
	Kendall Wright	2012-2013	22		
5.	Kenny Britt	2009–2010	23		

#10 - WR ADAM HUMPHRIES

5-11, 195, 6th Year, Clemson Click for complete bio

Wide receiver Adam Humphries is in his sixth NFL season and his second campaign with the Titans in 2020. He was signed as an unrestricted free agent on March 15, 2019 after spending the first four years of his career (2015-18) with the Tampa Bay Buccaneers.



Humphries appeared in the first 12 games of the regular season before suffering an ankle injury, which caused him to be inactive for the final four games in December. His regular season totals included 37 receptions for 374 yards and a pair of touchdowns. He returned for the AFC Championship Game and registered four catches for 25 yards.

In 60 career games with the Buccaneers (17 starts), Humphries totaled 219 receptions for 2,329 yards and nine touchdowns, increasing his reception and yardage totals every season. He also returned 51 punts for 425 yards.

In 2018, Humphries set career highs with 76 receptions, 816 receiving yards and five touchdowns. Aligned in the slot (per Sportradar and Next Gen Stats), he ranked first in the NFL in receiving first downs (42), tied for second in receptions (59), and finished second in total yards after catch (319).

A native of Spartanburg, S.C., Humphries played four seasons at Clemson, where he accumulated 127 catches for 1,097 yards and three touchdowns in 53 career games.

He entered the NFL by signing with the Buccaneers as an undrafted free agent on May 11, 2015.

> At Denver (9/14), finished second on the team with six receptions and 47 receiving yards. He had two receptions for 14 yards during the gamewinning drive in the fourth quarter. His six catches tied his high mark for number of receptions in a Titans uniform.

Humphries' Career Regular Season Receiving Statistics:

Year	Team	GP	GS	Rec	Yds	Avg	Lg	TD
2015	TB	13	0	27	260	9.6	27	1
2016	TB	15	4	55	622	11.3	42t	2
2017	TB	16	3	61	631	10.3	43	1
2018	TB	16	10	76	816	10.7	51	5
2019	Ten	12	3	37	374	10.1	30	2
2020	Ten	1	0	6	47	7.8	10	0
Totals		73	20	262	2.750	10.5	51	11

Humph	Humphries' Career <u>Regular Season Punt/Kickoff Return</u> Statistics:										
Year	Team	PR	Yds	Avg	Lg	TD	KR	Yds	Avg	Lg	TD
2015	TB	0	0	-	-	0	0	0	-	-	0
2016	TB	24	237	9.9	25	0	4	47	11.8	17	0
2017	TB	6	49	8.2	19	0	0	0	-	0	0
2018	TB	21	139	6.6	16	0	2	17	8.5	13	0
2019	Ten	12	78	6.5	21	0	0	0	-	-	0
2020	Ten	0	0	-	-	0	0	0	-	-	0
Totals		63	503	8.0	25	0	6	64	10.7	17	0

Humphries' 2019/Career Postseason Receiving Statistics:

Year	Team	GP	GS	Rec	Yds	Avg	Lg	TD
2019	Ten	1	0	4	25	6.3	9	0

Humphries' Regular Season Single-Game Highs:

Receptions - 10 vs. Carolina (1/1/17)

Receiving Yards - 102 vs. New Orleans (12/31/17)

Long Reception - 51 at Atlanta (10/14/18)

Receiving Touchdowns - 2 at Carolina (11/4/18)

Punt Returns - 5 at Arizona (9/18/16)

Punt Return Yards - 48 vs. Seattle (11/2716)

Punt Return Long - 25 at Arizona (9/18/16)

Kickoff Retuns - 1 (Six times, last vs. Philadelphia 9/16/18)

Kick Return Yards - 17 at San Francisco (10/23/16)

Kickoff Return Long - 17 at San Francisco (10/23/16)

Humphries' Playoff Single-Game Highs:

Receptions - 4 at Kansas City (1/19/20)

Receiving Yards - 25 at Kansas City (1/19/20)

Long Reception - 9 at Kansas City (1/19/20)

Receiving Touchdowns - (none)

2018 RECEIVING FROM THE SLOT

While playing for the Tampa Bay Buccaneers in 2018, Adam Humphries totaled 76 receptions for 816 yards and five touchdowns.

When he was aligned in the slot, Humphries was among the NFL's most productive players. Per Sportradar and Next Gen Stats, among all NFL wide receivers in the slot, Humphries ranked first in receiving first downs (42), tied for second in receptions (59), and finished second in total yards after catch (319).

Most first-down receptions from the slot among wide receivers in 2018:

Wic	de Receiver	1st Downs
1.	Adam Humphries	42
2.	Adam Thielen	38
3.	Cole Beasley	36
4.	JuJu Smith-Schuster	35
5.	Tyler Boyd	33

Most receptions from the slot among wide receivers in 2018:

Wid	de Receiver	Receptions	
1.	Adam Thielen	69	
2.	Adam Humphries	59	
	JuJu Smith-Schuster	59	
4.	Dede Westbrook	55	
5.	Cole Beasley	54	

Most receiving yards from the slot among wide receivers in 2018:

Wid	de Receiver	Rec Yards	
1.	Tyreek Hill	858	
2.	JuJu Smith-Schuster	788	
3.	Tyler Boyd	722	
4.	Adam Thielen	718	
5.	Adam Humphries	666	

Most yards after catch from the slot among wide receivers in 2018:

Wid	e Receiver	Yards After Catch
1.	JuJu Smith-Schuste	r 349
2.	Adam Humphries	319
3.	Dede Westbrook	313
4.	Tyreek Hill	301
5.	Tyler Boyd	298

MORE TITANS WIDE RECEIVERS

14 - WR KALIF RAYMOND 5-8, 182, 3rd Year, Holy Cross

Week 2: Titans vs. Jaguars

> Raymond joined the Titans as a member of the practice squad on Dec. 24, 2018. He was first promoted to the active roster from the practice

squad on Oct. 26, 2019. In eight games in 2019, he produced nine



two playoff games and totaled one reception for a 45-yard touchdown, one punt return for nine yards and four kickoff returns for 68 yards (17.0 avg.).

- ➤ In 2018, Raymond spent a total of three games on the Titans practice squad, as well as one game on the New York Giants practice squad.
- > Raymond arrived in Tennessee with 12 games of NFL experience with the Denver Broncos, New York Jets and Giants. His statistics prior to joining the Titans included 29 punt returns for 210 yards and 20 kick returns for 408 yards.
- > Raymond originally signed with the Broncos as a rookie free agent on May 6, 2016. He spent the majority of his rookie season on the Broncos practice squad before being elevated to the active roster and appearing in four contests. He tallied 11 punt returns for 111 yards and six kick returns for 137 yards.
- In 2017, Raymond spent time on the practice squads and active rosters of both the New York Jets and New York Giants. He appeared in two games for the Jets (Weeks 1-2) and returned five punts for 38 yards and three kicks for 85 yards. He was re-signed to the Jets practice squad for Weeks 3-4 before being waived and signed to the Giants' practice squad on Oct. 11, 2017. He was elevated to the active roster and saw action in six total contests for the Giants, returning 13 punts for six yards and 11 kicks for 186 yards.
- > Raymond played in 40 games with 23 starts over four seasons (2012-15) as a wide receiver and return specialist for Holy Cross. He totaled 155 receptions for 1,683 yards and 14 touchdowns, returned 62 punts for 464 yards and a score, as well as 80 kick returns for 1,809 yards and two touchdowns.
- He is a native of Lawrenceville, Ga.

16 - WR CODY HOLLISTER 6-4, 216, 3rd Year, Arkansas

- > The Titans signed Cody Hollister as a free agent following a tryout during 2019 rookie minicamp.
- ➤ He spent the entire 2019 campaign with the team on either the 53-man roster or the practice squad, appearing in a total of five contests. He caught two passes for 13 yards and added two special teams tackles.
- > Hollister originally signed with the New England

Patriots as a rookie free agent on May 5, 2017. He spent the entire 2017 season on the Patriots' practice squad and spent the entire 2018 season on the Patriots' injured reserve list with a non-football injury.

- ➤ Hollister played in 29 games with 12 starts over three seasons at Arkansas (2014-16), and caught 27 passes for 342 yards and one touchdown.
- His twin brother, Jacob, is a tight end with the Seattle Seahawks.
- He is a native of Bend, Ore.









TITANS OFFENSIVE LINEMEN

CENTERS

No.	Name	Ht	Wt	Exp	College
62	Brewer, Aaron	6-1	274	R	Texas State
60	Jones, Ben	6-3	308	9	Georgia
52	Munyer, Daniel	6-1	305	3	Colorado

GUARDS

No.	Name	Ht	Wt	Exp	College
64	Davis, Nate	6-3	316	2	Charlotte
75	Douglas, Jamil	6-4	309	3	Arizona State
76	Saffold III Rodger	6-5	325	11	Indiana

IACKLES								
No.	Name	Ht	Wt	Exp	College			
71	Kelly, Dennis	6-8	321	9	Purdue			
77	Lewan, Taylor	6-7	309	7	Michigan			
70	Sambrailo, Ty	6-5	311	6	Colorado State			
79	Wilson, Isaiah (R/COVID)	6-6	350	R	Georgia			



#64 - G NATE DAVIS

6-3, 316, 2nd Year, Charlotte Click for complete bio

Nate Davis is in his second NFL season in 2020. He was selected by the Titans in the third round (82nd overall) of the 2019 NFL Draft.

As a rookie in 2019, Davis played in 13 games with 12 starts at right guard. It was the highest number of starts at guard by a Titans rookie since Chance Warmack's 16 starts in 2013. He also started all three of the team's postseason games.



In four seasons at Charlotte (2015-18), Davis appeared in 41 career games with 37 starts. A four-year starter on the offensive line, Davis started at guard from 2015-17 before switching to right tackle for his senior season in 2018.

He is a native of Ashburn. Va.

Davis' Career Regular Season Games Played/Games Started:

Year	Team	GP	GS	Starts by Position	
2019	Ten	13	12	RG-12	
2020	Ten	1	1	RG-1	
NFL Totals		14	13	RG-13	

Davis' Career Postseason Games Played/Games Started:

Year	Team	GP	GS	Starts by Position	
2019	Ten	3	3	RG-3	
Playof	f Totals	3	3	RG-3	

#60 - C BEN JONES

6-3, 303, 9th Year, Georgia Click for complete bio

Center Ben Jones is in his ninth NFL season and his fifth campaign with the Titans in 2020. He was signed as an unrestricted free agent on March

From 2012 through 2019, Jones appeared in 127 of 128 possible regular season games, including starts in all but one game during his first four seasons in Tennessee.



Page 54 of 100

In 2019, Jones captained an offensive line that helped running back Derrick Henry win the NFL's rushing title (1,540 yards). He started all three playoff games en route to an AFC Championship Game appearance.

On Dec. 12, 2019, Jones was named the Titans nominee for the Walter Payton NFL Man of the Year Award. Considered one of the league's most prestigious honors, the award recognizes an NFL player for outstanding community service activities off the field, as well as excellence on the field.

On Nov. 3, 2019, Jones' streak of 120 consecutive games played and 88 consecutive starts came to an end when he was deactivated with a concussion. At the time, Jones' consecutive games streak tied Kansas City's Mitchell Schwartz for the longest active streak in the NFL among offensive linemen, and his starting streak ranked first in the NFL among all

Jones started all 16 games at center in 2018, registering a start in every contest for the fifth consecutive season, dating back to his third year in Houston (2014).

In his first year in Tennessee, Jones played a key role in an offensive turnaround. The veteran was a key cog in a line that helped the Titans finish 11th overall in offense, third in rushing and tied for seventh in fewest sacks

Jones was originally selected by the Houston Texans in the fourth round (99th overall) of the 2012 NFL Draft. Over the following four seasons, he started contests at center and both guard spots. He was a starter on two playoff teams in Houston (2012 and 2015).

In 2015, Jones started every game at center, extending his streak of consecutive regular season games played to 64, which was the secondlongest active streak among NFL centers at the conclusion of the season.

A native of Centreville, Ala., Jones attended the University of Georgia, where his 49 total starts ranked third in school annals. He was a two-time All-SEC selection by the league's coaches and was named to Georgia's Team of the Decade. As a senior (2011), the team captain earned All-SEC first-team honors.

Jones' Career Regular Season Games Played/Games Started:

Year	Team	GP	GS	Starts by Position
2012	Hou	16	10	RG-10
2013	Hou	16	1	RG-1
2014	Hou	16	16	LG-16
2015	Hou	16	16	C-16
2016	Ten	16	16	C-16
2017	Ten	16	16	C-16
2018	Ten	16	16	C-16
2019	Ten	15	15	C-15
2020	Ten	1	1	C-1
NFL To	tals	128	107	C-80. LG-16. RG-11

Jones' Career Postseason Games Played/Games Started:

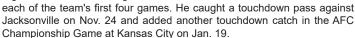
	<u>-</u>	-	<u></u>	,	
Year	Team	GP	GS	Starts by Position	_
2012	Hou	2	2	RG-2	
2015	Hou	1	1	C-1	
2017	Ten	2	2	C-2	
2019	Ten	3	3	C-3	_
Playoff Totals		8	8	C6 RG-2	

#71 • T DENNIS KELLY

6-8, 321, 9th Year, Purdue Click for complete bio

Dennis Kelly is in his ninth NFL season and his fifth campaign with the Titans in 2020. He was acquired in a trade with the Philadelphia Eagles on Aug. 16, 2016. In exchange for Kelly, the Titans dealt wide receiver Dorial Green-Beckham to the Eagles.

Kelly appeared in 15 games during the 2019 regular season, including starts at left tackle in



Kelly played in 11 games in 2018 with five starts at right tackle. It was the third-highest start total of his career.

Kelly played in all 16 games in both 2016 and 2017. During that time he had a regular role in the team's "heavy" personnel package and earned six total starts—six in 2016 and one in 2017. He helped the Titans rush for an average of 136.7 yards per game in 2016, which ranked third in the NFL.

Kelly entered the NFL as a fifth-round selection by the Eagles in the 2012 NFL Draft. In four seasons with the Eagles, he recorded 15 starts and 30 games played. He recorded nine starts with the Eagles at right tackle, four starts at right guard and two starts at left guard.

A native of Chicago Heights, Ill., Kelly was a team captain and a twotime offensive MVP at Purdue. He started his final three seasons at left tackle for the Boilermakers.

Kelly's Career Regular Season Games Played/Games Started:

Year	Team	GP	GS	Starts by Position	
2012	Phi	13	10	RG-3, RT-7	
2013	Phi	0	0		
2014	Phi	3	3	LG-2, RG-1	
2015	Phi	14	2	RT-2	
2016	Ten	16	6	TE-6	
2017	Ten	16	1	TE-1	
2018	Ten	11	5	RT-5	
2019	Ten	15	4	LT-4	
2020	Ten	1	1	RT-1	
NFL To	tals	89	32	LT-4. LG-2. RG-4. RT-15. T	E-7

Kelly's Career Postseason Games Played/Games Started:

Year	ream	GP	GS	Starts by Position
2017	Ten	2	0	
2019	Ten	3	0	
Playof	f Totals	5	0	

#77 - T TAYLOR LEWAN

6-7, 309, 7th Year, Michigan Click for complete bio

Tackle **Taylor Lewan** is in his seventh NFL season in 2020. He was selected by the Titans with the 11th overall pick of the 2014 NFL Draft and received a multi-year contract extension in 2018.

In 2019, Lewan registered 12 starts during the regular season, anchoring an offensive line that helped running back **Derrick Henry** win the NFL's

rushing title (1,540 yards). He started all three playoff games, including the AFC Championship Game.

Lewan was named to the Pro Bowl for the third consecutive season in 2018. He played and started in 15 of the team's 16 games at left tackle, marking his fourth consecutive season with at least 15 starts.

In 2017, Lewan became the team's first offensive lineman to make multiple Pro Bowls since center **Kevin Mawae** from 2008–2009. Lewan started all 16 games for the second consecutive season in 2017 and added starts in both postseason contests.

In 2016, Lewan started all 16 games for the first time. The left tackle was the anchor a line that helped the Titans finish 11th overall in offense, third in rushing and tied for seventh in fewest sacks allowed.

In 2015, Lewan started the first 15 games of the season at left tackle before missing the finale with a concussion.



As a rookie in 2014, Lewan played in 11 games with six starts before suffering an ankle injury. He played as a reserve for the first five games and then started in six consecutive contests before the injury caused him to be inactive the final five weeks. For his efforts, Lewan was named to the Pro Football Writers of America All-Rookie Team.

In four seasons at Michigan, Lewan appeared in 50 games with 48 starts at left tackle. He started the final 41 games of his career and was named the Big Ten Conference Offensive Lineman of the Year in 2012 and 2013. As a senior in 2013, he started all 13 games at left tackle for the third consecutive season and was named second-team *Associated Press* All-American.

At the 2014 NFL Scouting Combine, he ran the 40-yard dash in 4.87 seconds, beating all other offensive linemen in his class and clocking the fourth-fastest time among offensive linemen in the last five years (2010-14). He also ranked among the top offensive linemen at the 2014 combine in the broad jump (first at nine feet, nine inches), vertical jump (tied for third at 30.5 inches) and three-cone drill (fourth at 7.39 seconds).

A native of Cave Creek, Ariz., Lewan became the first offensive tackle selected by the Titans/Oilers in the first round since tackle Brad Hopkins (13th overall) in 1993.

Lewan's Career Regular Season Games Played/Games Started:

Year	Team	GP	GS	Starts by Position	
2014	Ten	11	6	LT-6	
2015	Ten	15	15	LT-15	
2016	Ten	16	16	LT-16	
2017	Ten	16	16	LT-16	
2018	Ten	15	15	LT-15	
2019	Ten	12	12	LT-12	
2020	Ten	1	1	LT-1	
NFL Totals		86	81	LT-81	

Lewan's Career <u>Postseason</u> Games Played/Games Started:

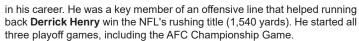
Year	Team	GP	GS	Starts by Position	_
2017	Ten	2	2	LT-2	
2019	Ten	3	3	LT-3	
Plavof	Totals	5	5	LT-5	

#76 • G RODGER SAFFOLD III

6-5, 325, 11th Year, Indiana Click for complete bio

Guard Rodger Saffold III is in his 11th NFL season and his second campaign with the Titans in 2020. He was signed by the Titans as an unrestricted free agent from the Los Angeles Rams on March 15, 2019.

In 2019, Saffold started all 16 games for the second consecutive season and for the fourth time



During the first nine seasons of his career (2010-18), Saffold appeared in 114 regular season games with 111 starts. He also gained experience in the postseason, starting four career playoff games, including all three postseason contests on the Rams' run to Super Bowl LIII at the conclusion

From 2017-18, Saffold played an integral role in one of the NFL's topranked offenses. According to STATS Inc., he allowed only two sacks during that time.

Saffold is extremely versatile, having started with the Rams at right tackle (three games), left tackle (36), right guard (13) and left guard (43).

A native of Bedford, Ohio, he spent four seasons at Indiana University (2006-09), where he started 41 career games and earned All-Big Ten honors as a senior.

Saffold was originally selected by the Rams in the second round (33rd overall) of the 2010 NFL Draft.

Saffold's Career $\underline{\textbf{Regular Season}} \ \textbf{Games Played/Games Started} :$

Year	Team	GP	GS	Starts by Position
2010	StL	16	16	LT-16
2011	StL	9	9	LT-9
2012	StL	10	10	LT-10
2013	StL	12	9	RG-5, RT-3, LT-1
2014	StL	16	16	LG-13, RG-3
2015	StL	5	5	RG-5
2016	LAR	15	15	LG-12, LT-2, RT-1
2017	LAR	15	15	LG-15
2018	LAR	16	16	LG-16
2019	Ten	16	16	LG-16
2020	Ten	1	1	LG-1
NFL Totals		131	128	LG-73, LT-38, RG-13, RT-4

Saffold's Career Postseason Games Played/Games Started:

Ganoid	3 Carco	1 031	<u>scason</u>	Carries i layeu/Carries Clartea.
Year	Team	GP	GS	Starts by Position
2017	LAR	1	1	LG-1
2018	LAR	3	3	LG-3
2019	Ten	3	3	LG-3
Plavoff	Totals	7	7	LG-7

MORE TITANS OFFENSIVE LINEMEN

62 - C AARON BREWER

6-1, 274, Rookie, Texas State

- > Brewer was signed by the Titans as an undrafted free agent on May 7, 2020.
- ➤ The Dallas, Texas, native appeared in 48 games with 47 consecutive starts in four seasons at Texas State.
- > He started at least five games at every position on the offensive line. He totaled eight starts at left tackle, seven starts at left guard, 15 starts at center, five starts at right guard and 12 starts at right tackle.
- As a senior, he started all 12 contests at right tackle and earned All-Sun Belt second-team recognition. He was the highest-graded offensive lineman in the Sun Belt Conference (82.8) by Pro Football Focus, surrendering just three combined sacks and hits in 496 snaps in pass protection.



75 - G/C JAMIL DOUGLAS 6-4, 309, 3rd Year, Arizona State

Week 2: Titans vs. Jaguars

- > Douglas was signed by the Titans to the practice squad on Oct. 3, 2018.
- > The 6-foot-4-inch, 309-pounder was originally drafted by the Miami Dolphins in the fourth round (114th overall) of the 2015 NFL Draft and has also spent time with the New England Patriots, Atlanta Falcons and Indianapolis Colts.
- ➤ In 2019, Douglas appeared in 15 games for the
- Titans and made four starts at right guard and one start at center. Made his postseason debut and saw action in all three playoff contests.
- Douglas helped open holes for Derrick Henry to lead the NFL with 1,540 rushing yards in 2019.
- ➤ In 2015, rookie Douglas saw action in a career-high 16 games for the Dolphins and made a career-high six starts with four at right guard and two at center.
- ➤ In four seasons at Arizona State (2011-14), Douglas appeared in 53 games and made 40 consecutive starts. A three-year starter, Douglas made 27 starts at guard and 13 at tackle.



6-1, 305, 3rd Year, Colorado

- > Munyer was signed by the Titans to the team's practice squad on Oct. 8, 2019 after previously spending time with the Kansas City Chiefs (2015-16), Arizona Cardinals (2016-2018) and Indianapolis Colts (2019).
- > The 6-foot-1-inch, 305-pounder originally signed with Kansas City as a rookie free agent following the 2015 NFL Draft.
- > The Harbor City, Calif., native appeared in 16 total games with one start at right guard prior to joining the Titans.
- In four seasons at Colorado (2011-14), Munyer played in 43 games with 39 starts, including 36 consecutive starts over his final three seasons. Thirty of his starts came at right guard, and he made six starts at center.

70 - T TY SAMBRAILO

6-5, 311, 6th Year, Colorado State


- > Sambrailo was signed by the Titans as a free agent on March 25, 2020.
- ➤ The 6-foot-5-inch, 311-pounder was originally drafted by the Denver Broncos in the second round (59th overall) of the 2015 NFL Draft. He appeared in 57 games with 13 starts during his first five NFL seasons with the Broncos (2015-16) and the Atlanta Falcons (2017-19).
- > He started 42 of 48 games during his career at Colorado State, seeing
- time at all five positions along the offensive line in four seasons with the > He helped lead the Rams to their best record (10-3) since 2000 and
- blocked for a 4,000-yard passer (Grayson 4,006) and 1,200-yard rusher (Hart - 1,275).
- He is a native of Watsonville, Calif.

79 - T ISAIAH WILSON 6-6, 350, Rookie, Georgia

- > The Brooklyn, N.Y., native was selected by the Titans in the first round (29th overall) of the 2020 NFL Draft.
- > After redshirting in 2017, Wilson played two seasons at Georgia (2018-19), appearing in 25 total games with 24 starts. All of his starts came at right tackle. The Bulldogs finished 11-3 in 2018 and 12-2 in 2019 in his two playing seasons in Athens.
- > As a senior, Wilson played in 11 games, starting in 10. He played every offensive snap vs. Kentucky, Florida, Auburn and Texas A&M and over 95 percent of offensive snaps in three others: Vanderbilt, Tennessee and Missouri.









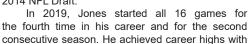
TITANS DEFENSIVE LINEMEN

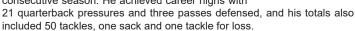
No.	Name	Ht	Wt	Exp	College
94	Crawford, Jack	6-5	274	9	Penn State
92	Dickerson, Matt	6-5	292	3	UCLA
90	Jones, DaQuan	6-4	322	7	Penn State
97	Mack, Isaiah	6-1	299	2	Chattanooga
91	Murchison, Larrell	6-2	297	R	North Carolina St.
98	Simmons, Jeffery	6-4	305	2	Mississippi State

#90 - DL DAQUAN JONES

6-4, 322, 7th Year, Penn State Click for complete bio

Defensive lineman DaQuan Jones is in his seventh NFL season in 2020. He was selected by the Titans in the fourth round (112th overall) of the 2014 NFL Draft.





In 2018, Jones started all 16 games and tallied 39 tackles on the season. He added 14 quarterback pressures, a career-high four tackles for loss and one pass defensed.

Jones was placed on injured reserve on Dec. 4, 2017 due to a bicep injury he suffered the previous day against the Houston Texans. It concluded a season in which he totaled a career-high 3.5 sacks. The injury put an end to his streak of 45 consecutive starts.

Jones was one of two Titans who started every game from 2015–2016, holding down a spot at defensive end for consecutive seasons. Outside linebacker Brian Orakpo was the other member of the team to start every game in that time period.

As a rookie, Jones appeared in seven games with one start. He registered 13 tackles, a sack, three quarterback pressures, two tackles for loss and a forced fumble.

A leader at Penn State during a time of turmoil, Jones started 23 of 46 college games, with all of his starting assignments coming during the last two seasons. Jones finished his career with 92 tackles, adding 4.5 sacks for minus 28 yards, 15.5 stops for losses totaling 55 yards, two fumble recoveries and a pass deflection.

As a senior in 2013, he started all 12 games at defensive tackle, finishing fifth on the team with a career-high 56 tackles (33 solos). His tackle total was the most for any interior defensive lineman in the Big Ten during the 2013 campaign. Jones was named first-team All-Big Ten by the league's coaches and second-team All-Conference by the media. He was named Penn State's Outstanding Senior Player and the recipient of the team's Reid-Robinson Award.

Jones is a native of Johnson City, N.Y.

2020 Notes:

> At Denver (9/14), registered two tackles on Monday Night Football.

Jones' Career Regular Season Statistics:

Year	GP	GS	Tackle	Sack	TFL	QBP	Int	PD	FF	FR
2014	7	1	13	1.0	2	3	0	0	1	0
2015	16	16	67	0.0	2	15	0	0	0	1
2016	16	16	29	1.5	1	8	0	0	0	1
2017	12	12	36	3.5	1	9	0	0	0	0
2018	16	16	39	0.0	4	14	0	1	0	0
2019	16	16	50	1.0	1	21	0	3	0	0
2020	1	1	2	0.0	0	0	0	0	0	0
Totals	84	78	234	7.0	11	70	0	4	1	2

Jones' Career Postseason Statistics:

Week 2: Titans vs. Jaguars

Year	GP	GS	Tackle	Sack	TFL	QBP	Int	PD	FF	<u>FR</u>
2019	3	3	9	0.5	0	3	0	0	0	0

Jones' Regular Season Single-Game Highs:

Tackles - 7 (Three times, last at Buffalo, 10/7/18)

Sacks - 2 at Indianapolis (11/26/17)

Quarterback Pressures - 4 (Twice, last vs. L.A. Chargers, 10/20/19)

Forced Fumble - 1 vs. Indianapolis (12/28/14)

Fumble Recovery - 1 (Twice, last vs. Houston, 1/1/17)

Jones' Playoff Single-Game Highs:

Tackles - 4 at Kansas City (1/19/20)

Sacks - 0.5 at Kansas City (1/19/20)

#98 - DT JEFFERY SIMMONS

6-4, 305, 2nd Year, Mississippi State Click for complete bio

Defensive lineman Jeffery Simmons is in his second NFL season. He was selected by the Titans in the first round (19th overall) of the 2019 NFL Draft.

Simmons began his rookie season on the nonfootball injury list due to a knee injury he suffered during training in February 2019. He missed the first six games of the season before joining the 53-man roster in Week 7.



His rookie totals included 40 tackles, two sacks, two tackles for loss, 14 quarterback pressures and one pass defensed in nine games (seven starts). He added four tackles, three quarterback pressures and a fumble recovery in three playoff contests.

During a three-year career as a defensive tackle at Mississippi State, Simmons appeared in 38 contests with 28 starts. He finished his career ranked sixth in school history with 32.5 in tackles for loss. He also tied for sixth in MSU annals with five forced fumbles and tied for fourth with three blocked kicks. His totals also included 163 tackles, seven sacks, seven passes defensed and two defensive touchdowns.

He was a first-team All-SEC selection as a sophomore and junior and was one of two players in the nation to be named a Bednarik Award Semifinalist in both 2017 and 2018.

As a junior in 2018, Simmons was named second-team All-American after totaling 63 tackles, 17 tackles for loss and two sacks. His 17 tackles for loss led the team, ranked fourth in the SEC and were the third-most in single-season school history.

During his sophomore season (2017), he set a career high with five sacks and added 12 tackles for loss. With three total blocked kicks and punts, he became the first SEC player since 2004 to lead the nation in the category.

Simmons is a native of Macon, Miss.

2020 Notes:

> At Denver (9/14), tallied four tackles and a fumble recovery on Monday Night Football. He notched his first career fumble recovery in the second quarter on a reception by Melvin Gordon III (fumble forced by Kevin Byard). He recovered the ball at Denver's 23-yard line, and the offense scored a touchdown on the ensuing drive.

Simmons' Career Regular Season Statistics:

Year			Tackle		_		Int	PD	FF	FR
2019	9	7	40	2.0	2	14	0	1	0	0
2020	1	1	4	0.0	0	0	0	0	0	1
Totals	10	8	44	2.0	2	14	0	1	0	1

Simmons' 2019/Career Postseason Statistics:

Year	GP	GS	Tackle	Sack	TFL	QBP	Int	PD	FF	FR
2019	3	0	4	0.0	0	3	0	0	0	1

Simmons' Regular Season Single-Game Highs:

Tackles - 6 (Twice, last vs. Jacksonville, 11/24/19)

Sacks - 2 (Twice, last at Oakland, 12/8/19)

Quarterback Pressures - 3 (Twice, last at Houston, 12/29/19)

Tackles for Loss - 1 (Twice, last at Oakland, 12/8/19)

Fumble Recoveries - 1 at Denver (9/14/20)

Fumble Recoveries - 1 at Baltimore (1/11/20)

MORE TITANS DEFENSIVE LINEMEN

94 - DL JACK CRAWFORD 6-5, 274, 9th Year, Penn State

> Crawford was signed by the Titans as an unrestricted free agent on April 8, 2020.

> The London, United Kingdom, native was originally selected by the Oakland Raiders in the fifth round (158th overall) of the 2012 NFL Draft and was spent his first two seasons with the Raiders. He then played three seasons with the Dallas Cowboys (2014-16) and three seasons with the Atlanta Falcons (2017-2019).



▶ In 2019, he played in all 16 games with four starts for the Falcons and totaled 27 tackles, one tackle for loss and a half sack.

In 2018, Crawford played in all 16 games with a career-best 11 starts for the Falcons and recorded career-bests with 35 tackles and six sacks.

▶ In 2016, his final season in Dallas, Crawford saw action in all 16 games and posted 27 tackles, 3.5 sacks, and 12 quarterback pressures.

➤ In 2015, Crawford played in all 16 games for the first time in his career and registered 18 tackles, four sacks which ranked fourth on the team, 10 quarterback pressures and three tackles for loss.

In four seasons at Penn State, he saw action in 49 games with 33 starts and tallied 89 tackles, 14 sacks, 26.5 stops for loss, 11 passes defensed, three fumble recoveries and a forced fumble. 2020 Notes:

> At Denver (9/14), made his Titans debut on Monday Night Football.

92 - DE MATT DICKERSON 6-5, 292, 3rd Year, UCLA

> Matt Dickerson was signed by the Titans as an undrafted free agent on May 11, 2018.

> His 2019 totals included two tackles, one quarterback pressure and one tackle for loss in five games. He added one tackle in three playoff contests.



As a rookie in 2018, he totaled three tackles in three games.

Dickerson appeared in 44 games with 16 starts over four seasons at UCLA. He totaled 97 tackles, seven tackles for loss, four passes defensed and 1.5 sacks as a Bruin.

> As a senior in 2017, he started seven games before missing the remainder of the season due to injury. Prior to the injury he recorded 21 tackles and a tackle for loss.

Dickerson is a native of San Mateo, Calif.

97 - DT ISAIAH MACK 6-1, 299, 2nd Year, Chattanooga

> The Tunnel Hill, Ga., native was signed by the Titans as a rookie free agent on May 10, 2019.

➤ As a rookie in 2019, he appeared in 13 games (one start) and totaled 11 tackles, 1.5 sacks, eight quarterback pressures and one fumble recovery.

Mack started 48 games and made 32 starts over four seasons at Chattanooga and posted 222 tackles, 41 tackles for loss, 21 sacks, two passes



defensed, three forced fumbles and two fumble recoveries. He finished his career ranked third in team history in tackles for loss and fourth in sacks.

91 - DL LARRELL MURCHISON 6-2, 297, Rookie, North Carolina State

> Murchison was selected by the Titans in the fifth round (174th overall) of the 2020 NFL Draft.

During a two-year stint as a defensive tackle at North Carolina State, Murchison started in all 25 contests. He finished his Wolfpack career with 85 tackles, 11 sacks, 20 tackles for loss, five quarterback hits, an interception, three passes defensed and three fumble recoveries.



➤ In 2019, Murchison was named second-team All-ACC after leading the Wolfpack with a 12 tackles for loss and seven sacks as a senior.

In 2018, Murchison received N.C. State's Cary Brewbaker Award for Defensive Lineman of the Year, as well as the Alpha Wolf Rising Award, which is given to the Most Improved Player.

> The Elizabethtown, N.C., native started his collegiate career at Louisburg (N.C.) College and was named a NJCAA junior-college honorable mention All-American.

TITANS INSIDE LINEBACKERS

No.	Name	Ht	Wt	Ехр	College
55	Brown, Jayon	6-0	226	4	UCLA
53	Compton, Will	6-1	235	7	Nebraska
49	Dzubnar, Nick	6-1	240	6	Cal Poly-San Luis Obispo
54	Evans, Rashaan	6-2	232	3	Alabama
51	Long Jr., David	5-11	227	2	West Virginia
	-				_

#55 - ILB JAYON BROWN

6-0, 226, 4th Year, UCLA Click for complete bio

Linebacker Javon Brown is in his fourth NFL season in 2020. He was selected by the Titans in the fifth round (155th overall) of the 2017 NFL Draft.

Brown appeared in 14 contests in 2019 with a career-high 14 starts. He finished third on the team and set a career high with 117 tackles while adding one sack, four tackles for loss, seven quarterback



pressures, one interception, nine passes defensed and one fumble return for a touchdown. He added eight tackles and one pass defensed in two

Brown played in all 16 games with nine starts in 2018. He finished second on the defense with 107 tackles and six sacks, and his 18 quarterback pressures tied for the second-highest total on the team. He was one of only six NFL linebackers with at least six sacks, one interception, one forced fumble and one fumble recovery during the season.

As a rookie, Brown appeared in all 16 regular season games and both postseason games as the team's nickel linebacker. He registered 67 tackles, which tied for the 10th-highest total by a "Titans era" rookie (1999present) and ranked fifth among the team's rookie linebackers in that span.

In four seasons at UCLA (2013-16), Brown appeared in 49 games with 21 starts and totaled 220 tackles, three sacks, nine tackles for loss, three interceptions, 15 passes defensed, one forced fumble and four fumble recoveries. He started 21 games over his final two seasons and totaled nine games with double-digit tackles.

As a senior in 2016, he earned first-team All-Pac-12 honors after leading the Bruins with 119 tackles, which tied for 16th on the all-time school single-season list. He added 2.5 sacks, seven tackles for loss, three interceptions, 23 passes defensed and two fumble recoveries.

Brown is a native of Long Beach, Calif.

2020 Notes:

> At Denver (9/14), registered five tackles and a tackle for loss on Monday Night Football.

Brown's Career Regular Season Statistics:

Year	GP	GS	Tackle	Sack	TFL	QBP	Int	PD	FF	FR
2017	16	0	67	1.5	2	6	0	4	0	1
2018	16	9	107	6.0	6	18	1	7	2	1
2019	14	14	117	1.0	4	7	1	9	0	1
2020	1	1	5	0.0	1	0	0	0	0	0
Totals	47	24	296	8.5	13	31	2	20	2	3

Brown's Career Postseason Statistics:

Year	GP	GS	Tackle	Sack	TFL	QBP	Int	PD	FF	FR
2017	2	0	5	0.0	0	0	0	1	0	0
2019	2	2	8	0.0	0	0	0	1	0	0
Totals	4	2	13	0.0	0	0	0	2	0	

Brown's NFL Regular Season Single-Game Highs:

Tackles - 16 vs. Jacksonville (11/24/19)

Sacks - 1 (Seven times, last at Atlanta, 9/29/19)

Interceptions - 1 (Twice, last vs. Houston, 12/15/19)

Pass Defensed - 3 vs. Tampa Bay, 10/27/19

Forced Fumbles - 1 (Twice, last vs. Indianapolis, 12/30/18) Fumble Recoveries - 1 (Three times, last at Oakland, 12/8/19)

Brown's NFL Playoff Single-Game Highs:

Tackles - 5 at Kansas City (1/19/20)

ACKS AMONG YOUNG NFL LINEBACKERS

Inside linebacker Jayon Brown was one of the Titans' top pass rushers in 2018, his second NFL season. He finished second on the team with six sacks and also tied for second place on the defense with 18 quarterback pressures.

Brown was one of the NFL's top pass rushers among young linebackers. Counting both inside and outside linebackers in their rookie, first or second seasons, only three players ranked ahead of Brown in sacks-Pittsburgh Steelers 3-4 outside linebacker T.J. Watt (13.0), Denver Broncos 3-4 outside linebacker Bradley Chubb (12.0) and Indianapolis Colts 4-3 outside linebacker Darius Leonard (7.0). Brown tied with Detroit Lions 4-3 middle linebacker Jarrad Davis (6.0).

Most sacks in 2018 among rookie, first- or second-year linebackers:

yer	Team	Position	Year	Sacks
T.J. Watt	Pittsburgh Steelers	OLB	2	13.0
Bradley Chubb	Denver Broncos	OLB	R	12.0
Darius Leonard	Indianapolis Colts	OLB	R	7.0
Jayon Brown	Tennessee Titans	ILB	2	6.0
Jarrad Davis	Detroit Lions	MLB	2	6.0
Roquan Smith	Chicago Bears	ILB	R	5.0
Harold Landry	Tennessee Titans	OLB	R	4.5
Genard Avery	Cleveland Browns	OLB	R	4.5
Lorenzo Carter	New York Giants	OLB	R	4.0
Haason Reddick	Arizona Cardinals	OLB	2	4.0
	T.J. Watt Bradley Chubb Darius Leonard Jayon Brown Jarrad Davis Roquan Smith Harold Landry Genard Avery Lorenzo Carter	T.J. Watt Bradley Chubb Darius Leonard Jayon Brown Jarrad Davis Roquan Smith Harold Landry Genard Avery Lorenzo Carter Pentsburgh Steelers Denver Broncos Indianapolis Colts Tennessee Titans Chicago Bears Tennessee Titans Cleveland Browns New York Giants	T.J. Watt Pittsburgh Steelers OLB Bradley Chubb Denver Broncos OLB Darius Leonard Indianapolis Colts OLB Jayon Brown Tennessee Titans ILB Jarrad Davis Detroit Lions MLB Roquan Smith Chicago Bears ILB Harold Landry Tennessee Titans OLB Genard Avery Cleveland Browns OLB Lorenzo Carter New York Giants OLB	T.J. Watt Pittsburgh Steelers OLB 2 Bradley Chubb Denver Broncos OLB R Darius Leonard Indianapolis Colts OLB R Jayon Brown Tennessee Titans ILB 2 Jarrad Davis Detroit Lions MLB 2 Roquan Smith Chicago Bears ILB R Harold Landry Tennessee Titans OLB R Genard Avery Cleveland Browns OLB R Lorenzo Carter New York Giants OLB R

BROWN IN ELITE GROUP IN 2018

Jayon Brown emerged in 2018 as one of the top playmakers on the Titans defense. He was one of only six NFL linebackers during the season to accumulate at least six sacks, one interception, one forced fumble and one opponent fumble recovery, joining Denver's Von Miller, Chicago's Khalil Mack, Kansas City's Justin Houston, Indianapolis' Darius Leonard and Buffalo's Lorenzo Alexander.

NFL linebackers in 2018 with at least six sacks, one interception, one forced fumble and one opponent fumble recovery:

				Forcea	Opp
Player	Team	Sacks	Int	Fum	Fum Rec
Von Miller	Denver Broncos	14.5	1	4	3
Khalil Mack	Chicago Bears	12.5	1	6	2
Justin Houston	Kansas City Chiefs	9.0	1	5	3
Darius Leonard	Indianapolis Colts	7.0	2	4	2
Lorenzo Alexander	Buffalo Bills	6.5	2	2	1
Jayon Brown	Tennessee Titans	6.0	1	2	1

#54 - ILB RASHAAN EVANS

6-2, 232, 3rd Year, Alabama Click for complete bio

Week 2: Titans vs. Jaguars

Linebacker Rashaan Evans is in his third NFL season in 2020. He was selected by the Titans with the 22nd pick in the first round of the 2018 NFL Draft. The Titans traded up from the 25th spot in order to take the former Alabama standout.

In 2019, Evans started all 16 games at inside linebacker and led the Titans with 139 tackles and

11 tackles for loss. He added 2.5 sacks, 11 quarterback pressures, one pass defensed and one fumble return for a touchdown. He started all three postseason games and finished second on the squad with 22 tackles, including a team-high three tackles for loss.

During his rookie season, Evans overcame an injury that kept him out of the preseason. He played in 15 games with seven starts at inside linebacker and totaled 63 tackles, six quarterback pressures, two tackles for loss and three passes defensed.

In four seasons with the Crimson Tide (2014–2017), Evans appeared in 53 games with 14 starts and totaled 152 tackles, 15.0 sacks, 23.5 tackles for loss, five passes defensed, 19 quarterback hurries, two forced fumbles and two fumble recoveries. During his four years there, he appeared in three CFP National Championship contests with two victories.

As a senior in 2017, Evans started 12 games and tied for the team lead with 74 tackles. He led the Crimson Tide with 13 tackles for loss despite missing a pair of games due to injury and also posted seven quarterback hurries, six sacks, three passes defensed, one forced fumble and one fumble recovery.

Following his senior campaign, he was named a first-team All-American by the AFCA, earned first-team All-SEC honors from Associated Press and second-team All-SEC honors from the conference coaches.

Evans is a native of Auburn, Ala.

Evans' Career Regular Season Statistics:

Year	GP	GS	Tackle	Sack	TFL	QBP	Int	PD	FF	FR
2018	15	7	63	0.0	2	6	0	3	0	0
2019	16	16	139	2.5	11	11	0	1	0	1
2020	1	1	1	0.0	0	0	0	0	0	0
Totals	32	24	203	2.5	13	17	0	4	0	1

Evans' 2019/Career Postseason Statistics:

Year	GP	GS	Tackle	Sack	TFL	QBP	Int	PD	FF	FR
2019	3	3	22	0.0	3	2	0	0	0	0

Evans' Regular Season Single-Game Highs:

Tackles - 14 vs. Tampa Bay (10/27/19)

Sacks - 1 (Twice, last vs. Jacksonville, 11/24/19) Fumble Recoveries - 1 vs. Kansas City (11/10/19)

Evans' Playoff Single-Game Highs:

Tackles - 12 at New England (1/4/20)

Tackles for Loss - 3 at New England (1/4/20)

2019 TITANS TACKLE LEADERS

Linebacker Rashaan Evans set a career high and led the Titans defense with 139 tackles during the 2019 regular season, according to the Titans coaches' film review. It was his first season to lead the team in

Titans tackle leaders in 2019 (by total tackles)*:

Play	/er	Pos	Total	Solo	Assist
1.	Rashaan Evans	ILB	139	84	55
2.	Logan Ryan	CB	120	76	44
3.	Jayon Brown	ILB	117	89	28
4.	Kenny Vaccaro	S	104	62	42
5.	Kevin Byard	S	91	57	34
6.	Harold Landry III	OLB	81	56	25
7.	Jurrell Casey	DT	61	41	20
8.	DaQuan Jones	DL	50	34	16
9.	Wesley Woodyard	ILB	46	32	14
10.	Adoree' Jackson	CB	40	36	4

^{*} Titans tackle statistics from coaches' tally

MORE TITANS INSIDE LINEBACKERS

53 - LB WILL COMPTON 6-1, 235, 7th Year, Nebraska

- > Compton is in his seventh NFL season. He rejoined the Titans on August 27, 2020 after spending one season in Oakland.
- Through the first six seasons of his NFL career, Compton played in 78 games with 39 starts.
- In 2019, he played in nine games with four starts for the Raiders and totaled 39 tackles and one special teams stop.
- In 2018, Compton played in 12 games for the Titans and led the team with 11 special teams tackles.
- > He entered the NFL as an undrafted college free agent with Washington in 2013, where he played five seasons (2013-17).
- > A native of Bonne Terre, Mo., Compton was a three-year starter at the University of Nebraska (2010-12) and finished his career with 247 tackles to rank 12th on the Nebraska all-time tackles chart, including 110 tackles in his senior season.

2020 Notes:

At Denver (9/14), registered three tackles on Monday Night Football.

49 - LB NICK DZUBNAR

6-1, 240, 6th Year, Cal Poly-San Luis Obispo

- > Dzubnar (pronounced duh-ZOOB-nar) was signed by the Titans as an unrestricted free agent on March 26, 2020.
- > The Mission Viejo, Calif., native was originally signed by the San Diego Chargers as undrafted free agent on May 12, 2015.
- In five seasons with the Chargers, he produced 61 special teams tackles in 65 games.
- In 2019, Dzubnar appeared in all 16 games for the third time in his career, posting 12 special teams tackles.
- In 2018, Dzubnar collected 15 special teams tackles on coverage units and tied for the team lead with three special teams tackles in the 2018 postseason.
- ➤ In 2017, Dzubnar led the Chargers with a career-best 21 special teams
- ➤ Played four seasons (2011-14) at Cal Poly-San Luis Obispo, ending his Mustang career as the second-leading tackler in school history with 414 stops.

2020 Notes:

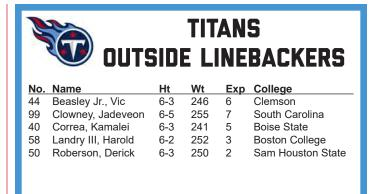
> At Denver (9/14), made his Titans debut on Monday Night Football and registered a tackle.

51 - LB DAVID LONG JR. 5-11, 227, 2nd Year, West Virginia

- > The Cincinnati, Ohio, native was selected by the Titans in the sixth round (188th overall) of the 2019
- > As a rookie in 2019, Long appeared in 14 games during the regular season. He also played in all three playoff contests with one start.
- During a three-year career at West Virginia, he played in 34 games with 31 starts and totaled 252
- tackles, 14 sacks and 40 career tackles for loss which tied for third place on West Virginia's all-time list. In his final campaign in 2018, tied for the singleseason program record with 19 tackles for loss.
- As a junior at West Virginia in 2018, he was selected Big 12 Defensive Player of the Year by the coaches and the Associated Press. He also received second-team All-America honors by the Associated Press and first-team All-Big 12 accolades by the Associated Press.
- > Attended Winton Woods High School (Cincinnati, Ohio) where he finished with 283 career tackles, six sacks and six interceptions. 2020 Notes:
- > At Denver (9/14), posted two tackles and a tackle for loss on Monday Night Football.



Week 2: Titans vs. Jaguars

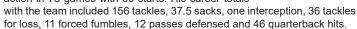


#44 - OLB VIC BEASLEY JR.

6-3, 246, 6th Year, Clemson Click for complete bio

Outside linebacker Vic Beasley Jr. is in his sixth NFL season and his first campaign with the Titans. He was signed as an unrestricted free agent from the Atlanta Falcons in March 2020.

During his first five NFL seasons (2015-19), all of which were spent with the Falcons, Beasley saw action in 78 games with 60 starts. His career totals



His 37.5 sacks over his first five seasons ranked 16th among all NFL edge rushers (outside linebackers and defensive ends).

In his final season with the Falcons, Beasley notched a career-best 42 tackles, including eight tackles for loss and a team-high eight sacks.

In 2016, Beasley Jr. led the NFL with 15.5 sacks and added 39 tackles, 10 tackles for loss, six forced fumbles and 28 quarterback hurries. He was named to his first Pro Bowl and earned Associated Press All-Pro honors for his breakout performance.

A native of Adairsville, Ga., Beasley played in 48 games with 25 starts in four seasons at Clemson University (2011-14). He finished his collegiate career ranked first in school history in sacks (33) and fourth in tackles for loss (52.5). He was honored twice as a first-team All-American.

Beasley selected by the Atlanta Falcons in the first round (eighth overall) of the 2015 NFL Draft.

2020 Notes:

> At Denver (9/14), he was inactive due to a knee injury.

Beasley's Career Regular Season Statistics:

Year	Team	GP	GS	Tackle	Sack	TFL	QBP	Int	PD	FF	FR
2015	Atl	16	16	26	4.0	2	NA	1	3	2	0
2016	Atl	16	12	39	15.5	11	NA	0	2	6	1
2017	Atl	14	8	29	5.0	8	NA	0	2	1	0
2018	Atl	16	9	20	5.0	7	NA	0	3	0	1
2019	Atl	16	15	42	8.0	8	NA	0	2	2	0
2020	Ten	0	0	0	0.0	0	0	0	0	0	0
Totals		78	60	156	37.5	36	NA	1	12	11	2

Beasley's Career Postseason Statistics:

Year	Team	GP	GS	Tackle	Sack	TFL	QBP	Int	PD	FF	FR
2016	Atl	3	2	2	0.0	0	NA	0	2	0	0
2017	Atl	2	2	6	1.0	1	NA	0	1	0	0
Totals		5	4	8	1.0	1	NA	0	3	0	0

Beasley's Regular Season Single-Game Highs:

Tackles - 8 at Denver (10/9/16)

Sacks - 3.5 at Denver (10/9/16)

Tackles for Loss - 2 (Six times, last vs. Arizona 12/16/18) Forced Fumbles - 2 (Twice, last vs. Carolina 12/8/19) Fumble Recovery - 1 (Twice, last vs. Baltimore 12/2/18)

Passes Defensed - 2 vs. Arizona (12/16/18)



Tackles - 3 (Twice, last at Philadelphia 1/13/18)

Sacks - 1 at L.A. Rams (1/6/18)

Tackles for Loss - 1 at L.A. Rams (1/6/18)

Beasley's Playoff Single-Game Highs:

Passes Defensed - 1 (Three times, last at L.A. Rams 1/6/18)

#99 - OLB JADEVEON CLOWNEY

6-5, 255, 7th Year, South Carolina Click for complete bio

Jadeveon Clowney (first name pronounced juh-DEV-ee-on) is in his seventh NFL season and his first campaign with the Titans. He joined the Titans as an unrestricted free agent in September 2020.

Clowney played his first five NFL seasons with the Houston Texans after he was the first overall pick in the 2014 NFL Draft. He was traded to the Seattle Seahawks in 2019.



In his first six NFL seasons, Clowney played in 75 games and tallied 236 tackles, 32 sacks, 71 tackles for loss, 14 passes defensed, nine forced fumbles and seven fumble recoveries. He also scored four total touchdowns—three on fumble recoveries and one on an interception return. Clowney was named to the Pro Bowl each season from 2016 through 2018, and he added second-team Associated Press All-Pro honors in 2016.

Over a four-season span from 2016 through 2019, Clowney was one of only three NFL players with at least 60 tackles for loss, eight forced fumbles and 150 quarterback pressures, per Sportradar. The others on the list were **Aaron Donald** and **Chandler Jones**. Clowney ranked fourth in the NFL over those four seasons with 60 tackles for loss.

In 2019, Clowney played for the Seattle Seahawks and tallied 31 tackles, three sacks, seven tackles for loss, a career-best four forced fumbles and two fumble recoveries in 13 games.

Before being traded to the Seahawks just prior to the 2019 season kicking off, Clowney played five seasons (2014-18) for the Texans. His best statistical output came in 2017, when he started 16 games and recorded 9.5 sacks, 21 quarterback hits, 21 tackles for loss, two forced fumbles and two fumble recoveries. He joined Jones as the only NFL players to register 20 or more tackles for loss and 20 or more quarterback hits.

A native of Rock Hill, S.C., Clowney had a three-year (2011-13) career at the University of South Carolina and became the third Gamecock to earn All-American honors twice during their career. His college career stats included 130 tackles, 24 sacks, 47 tackles for loss, a school-record nine forced fumbles and one fumble recovery in 36 games played.

2020 Notes:

> At Denver (9/14), started in his Titans debut on Monday Night Football. He totaled three tackles, including a tackle for loss, and one quarterback pressure.

Clowney's Career Regular Season Statistics:

Year	Team	GP	GS	Tackle	Sack	TFL	QBP	Int	PD	FF	FR
2014	Hou	4	2	7	0.0	3	3	0	0	0	0
2015	Hou	13	9	40	4.5	8	30	0	6	1	0
2016	Hou	14	14	52	6.0	16	34	0	2	1	0
2017	Hou	16	16	59	9.5	21	47	0	2	2	2
2018	Hou	15	14	47	9.0	16	48	0	1	1	3
2019	Sea	13	11	31	3.0	7	30	1	3	4	2
2020	Ten	1	1	3	0.0	1	1	0	0	0	0
Totals		76	67	175	32.0	72	193	1	14	9	7

Clowney's Career Postseason Statistics:

Year	Team	GP	GS T	ackle	Sack	TFL	QBP	Int	PD	FF	FR
2016	Hou	2	2	3	0	1	3	1	2	0	0
2018	Hou	1	1	5	0	0	3	0	0	0	0
2019	Sea	2	2	12	1.5	3	6	0	0	0	0
NFL To	otals	5	5	20	1.5	4	12	1	2	0	0

Clowney's Regular Season Single-Game Highs:

Tackles - 9 at Philadelphia (12/23/18)

Sacks - 2.0 (five times, last at Jacksonville, 10/21/18)

Tackles for Loss - 4 (three times, last at Indianapolis, 9/30/18)

Forced Fumbles - 1 (nine times, last vs. Minnesota, 12/2/19)

Fumble Recovery - 1 (7 times, last at San Francisco, 11/11/19)

Interceptions - 1 at Arizona (9/29/19)

Passes Defensed - 2 at Carolina (9/20/15)

Touchdowns - 1 (four times, last at San Francisco, 11/11/19)

Clowney's Playoff Single-Game Highs:

Tackles - 7 at Green Bay (1/12/20)

Sacks - 1 at Philadelphia (1/5/20)

Tackles for Loss - 2 at Philadelphia (1/5/20)

Interceptions - 1 vs. Oakland (1/7/17)

Passes Defensed - 2 vs. Oakland (1/7/17)

TACKLES FOR LOSS, 2016-19

During a four-season span from 2016 through 2019, Jadeveon Clowney totaled 60 tackles for loss during his time with the Houston Texans (2016-18) and Seattle Seahawks (2019). Only three NFL players had more tackles for loss than Clowney in that time period: **Aaron Donald** (77), **Chandler Jones** (67) and **Cameron Jordan** (67).

In 2017, the last time current Titans head coach **Mike Vrabel** was Clowney's defensive coordinator in Houston, Clowney posted a careerhigh 21 tackles for loss, which ranked second in the NFL behind Jones' 28 tackles for loss.

Most tackles for loss from 2016 to 2019:

Play	er	Tackles For Loss					
1.	Aaron Donald	77					
2.	Chandler Jones	67					
	Cameron Jordan	67					
4.	Jadeveon Clowney	60					
5.	Danielle Hunter	59					
6.	Michael Bennett	57					
7.	Calais Campbell	56					
8.	Von Miller	54					
9.	Brandon Graham	53					
	Joey Bosa	53					

60 TFLs, 8 FFs, 150 QBPs

From 2016 through 2019, **Jadeveon Clowney** was one of only three NFL players with at least 60 tackles for loss, eight forced fumbles and 150 quarterback pressures, per Sportradar. The others on the list are **Aaron Donald** and **Chandler Jones**.

Players with at least 60 tackles for loss, eight forced fumbles and 150 quarterback pressures from 2016-19:

	Tackles	Forced	Quarterback	
Player	For Loss	Fumbles	Pressures	
Aaron Donald	77	13	225.0	
Chandler Jones	67	17	183.0	
Jadeveon Clowney	60	8	159.0	



QUARTERBACK PRESSURES, 2018-19

From 2018 through 2019, Jadeveon Clowney totaled 78 quarterback pressures, per Sportradar-48 in 2018 and 30 in 2019. In that time period, he tied Yannick Ngakoue for the eighth-highest total in the NFL.

Most quarterback pressures from 2018-19 (per Sportradar):

Play	/er	Quarterback Pressures
1.	Aaron Donald	122
2.	T.J. Watt	97
3.	Khalil Mack	94
4.	Cameron Jordan	93
5.	J.J. Watt	86
6.	Za'Darius Smith	85
7.	Chandler Jones	80
8.	Jadeveon Clowne	y 78
	Yannick Ngakoue	78
10.	Chris Jones	76

#40 - OLB KAMALEI CORREA

6-3, 241, 5th Year, Boise State Click for complete bio

linebacker Outside Kamalei Correa (pronounced KAH-mah-lay kor-AY-uh) is in his fifth NFL season and his third campaign with the Titans in 2020. He was acquired in 2018 in a trade with the Baltimore Ravens.



In 2019, Correa appeared in every game and set career highs with five starts, 37 tackles,

five sacks, seven tackles for loss, two passes defensed and one fumble recovery. His sack total tied for second on the team. He started all three postseason games and added two sacks.

In 2018, Correa played in 13 games in 2018 and established career bests with four starts, 27 tackles, 3.5 sacks, five quarterback pressures, four tackles for loss and one forced fumble (tied).

Correa was a second-round selection (42nd overall) by the Ravens in the 2016 NFL Draft. Over his first two years in the NFL, he played in 25 games, including four starts, and totaled 11 tackles, one forced fumble and eight special teams stops.

A native of Honolulu, Hawaii, Correa was an all-conference performer at Boise State, he totaled 27 starts and 40 games over his three-year college career. His collegiate statistics included 110 career tackles, 20 sacks, 31.5 tackles for loss and five forced fumbles.

2020 Notes:

> At Denver (9/14), posted a pair of tackles and two quarterback pressures on Monday Night Football.

Correa's Career Regular Season Statistics:

Year	Team	GP	GS	Tackle	Sack	TFL	QBP	Int	PD	FF	FR
2016	Bal	9	1	3	0.0	NA	NA	0	1	1	0
2017	Bal	16	3	8	0.0	NA	NA	0	1	0	0
2018	Ten	13	4	27	3.5	4	5	0	0	1	0
2019	Ten	16	5	37	5.0	2	7	0	2	0	1
2020	Ten	1	0	2	0.0	0	2	0	0	0	0
Totals		55	13	77	8.5	NA	NA	0	4	2	1

Correa's Career Postseason Statistics:

Year	Team	GP	GS	Tackle	Sack	TFL	QBP	Int	PD	FF	FR
2019	Ten	3	3	16	2.0	0	2	0	0	0	0
Totals		3	3	16	2.0	0	2	0	0	0	

Correa's Regular Season Single-Game Highs:

Tackles - 5 (Three times, last at Indianapolis 12/1/19)

Sacks - 1 (Eight times, last at Houston 12/29/19)

Tackles for Loss - 1 (Six times, last at Indianapolis 12/1/19)

Forced Fumbles - 1 (Twice, last at N.Y. Giants 12/16/18)

Fumble Recovery - 1 at Indianapolis (12/1/19)

Passes Defensed - 1 (Four times, last vs. New Orleans 12/22/19)

Correa's Playoff Single-Game Highs:

Tackles - 10 at Kansas City (1/19/20)

Week 2: Titans vs. Jaguars

Sacks - 1 (Twice, last at Kansas City 1/19/20)

Special Teams Tackles - 1 at New England (1/4/20)

#58 - OLB HAROLD LANDRY III

6-2, 252, 3rd Year, Boston College Click for complete bio

Outside linebacker Harold Landry III is in his third NFL season in 2020. He was selected by the Titans in the second round (41st overall) of the 2018 NFL Draft. The Titans traded up 16 spots in the second round (57 to 41) in order to take the former Boston College standout.



Landry started all 16 games in 2019 and led the

Titans with nine sacks. His 28 quarterback pressures ranked second, and he added 81 tackles, four tackles for loss, one pass defensed, one forced fumble and two fumble recoveries. He also started all three postseason games and registered a sack and a team-high eight quarterback pressures.

As a rookie in 2018, he played in 15 games with three starts. His 4.5 sacks tied for third place on the team, and he also tied for second on the defense with 18 quarterback pressures.

In 46 career games playing defensive end for Boston College, Landry totaled 160 tackles, 26 sacks, 47.5 tackles for loss, seven passes defensed, 10 forced fumbles, one fumble recovery and one interception. His 26 career sacks were exceeded in school history by only Mathias Kiwanuka (37.5 from 2002-05).

As a senior in 2017, Landry played and started eight games before a season-ending ankle injury ended his year. He finished second on the team with five sacks and totaled 38 tackles, 8.5 tackles for loss and two passes defensed.

In 2016, Landry set the school's single-season record with 16.5 sacks, which led the nation. He added seven forced fumbles, which also led the country, while his 22 tackles for loss ranked fifth nationally and ranked second all-time for the Eagles. His numerous honors included Walter Camp second-team All-America, AP second-team All-America and second-team All-ACC by the Atlantic Coast Sports Media Association and the league's head coaches.

He is a native of Spring Lake, N.C.

2020 Notes:

> At Denver (9/14), registered four tackles, two quarterback pressures and a tackle for loss on Monday Night Football.

Landry's Career Regular Season Statistics:

Year	GP	GS	Tackle	Sack	TFL	QBP	Int	PD	FF	FR
2018	15	3	46	4.5	2	18	0	2	1	0
2019	16	16	81	9.0	4	28	1	1	1	2
2020	1	1	4	0.0	1	2	0	0	0	0
Totals	32	20	131	13.5	7	48	1	3	2	2

Landry's 2019/Career Postseason Statistics:

Year	GP	GS	Tackle	Sack	TFL	QBP	Int	PD	FF	FR
2019	3	3	8	1.0	1	8	0	1	0	0

Landry's Regular Season Single-Game Highs:

Tackles - 8 vs. Jacksonville (11/24/19)

Sacks - 2 at Atlanta (9/29/19)

Quarterback Pressures - 9 at N.Y. Giants (12/16/18)

Interceptions - 1 at Carolina (11/3/19)

Forced Fumbles - 1 (Twice, last vs. Tampa Bay, 10/27/19) Fumble Recovery - 1 (Twice, last vs. Tampa Bay, 10/27/19) Passes Defensed - 1 (Three times, last at Carolina, 11/3/19)

Landry's Playoff Season Single-Game Highs:

Tackles - 5 at Baltimore (1/11/20)

Sacks - 1 at Baltimore (1/11/20)

Quarterback Pressures - 3 (Twice, last at Baltimore, 1/11/20)



2019 AFC SACK LEADERS

Titans second-year outside linebacker Harold Landry III tied for 10th place in the AFC with nine sacks during the 2019 regular season.

Most sacks in 2019 among AFC players:

Play	ver er	Team	Pos	Sacks
1.	T.J. Watt	Pittsburgh Steelers	LB	14.5
2.	Bud Dupree	Pittsburgh Steelers	LB	11.5
	Joey Bosa	Los Angeles Chargers	DE	11.5
4.	Justin Houston	Indianapolis Colts	DE	11.0
5.	Josh Allen	Jacksonville Jaguars	DE	10.5
6.	Maxx Crosby	Oakland Raiders	DE	10.0
	Myles Garrett	Cleveland Browns	DE	10.0
8.	Jordan Phillips	Buffalo Bills	DT	9.5
	Matt Judon	Baltimore Ravens	LB	9.5
10.	Harold Landry	Tennessee Titans	LB	9.0
	Cameron Heyward	Pittsburgh Steelers	DT	9.0
	Chris Jones	Kansas City Chiefs	DT	9.0
	Carlos Dunlap	Cincinnati Bengals	DE	9.0

SACKS IN FIRST 25 GAMES

Titans outside linebacker Harold Landry III produced 11.5 career sacks in his first 25 career games, placing him in select company for defensive performance in the early stages of a career.

Since individual sacks became an official statistic in 1982, his sack total ranks third for the club among players in their first 25 NFL games.

The only previous Titans/Oilers players to record more sacks than Landry in their initial 25 NFL outings were former defensive end Jevon Kearse (17.5) and defensive lineman Anthony Cook (12.0).

Most sacks for the Titans/Oilers in a player's first 25 NFL games (1982-present):

Play	yer	Seasons	Sacks	
1.	Jevon Kearse	1999-2000	17.5	
2.	Anthony Cook	1995-1997	12.0	
3.	Harold Landry III	2018-2019	11.5	
4.	Jason Jones	2008-2010	11.0	
5.	Jacob Ford	2008-2009	10.5	
6.	Carlos Hall	2002-2003	10.0	
7.	Zach Brown	2012-2013	8.5	
	Kenny Holmes	1997-1998	8.5	
	Travis LaBoy	2004-2005	8.5	
10.	Gary Walker	1995–1996	8.0	

MORE TITANS OUTSIDE LINEBACKERS

50 - DERICK ROBERSON

6-3, 250, 2nd Year, Sam Houston State

- > Roberson signed with the Titans as a rookie free agent on May 10, 2019.
- ➤ In 2019, Roberson played in three regular season games and totaled four tackles and three sacks. He also played in all three playoff games, adding two tackles, three quarterback pressures and one tackle



- on the practice squad before being elevated to the 53-man roster on Oct. 19. He then spent the next four weeks on the practice squad before being re-signed to the 53-man roster on Nov. 26.
- > Roberson appeared in 32 games with 20 starts over three seasons at Sam Houston State (2016-18) and totaled 123 tackles. 23 sacks, eight passes defensed, one interception and seven forced fumbles.
- Transferred to Sam Houston State from Texas where he played one season as a redshirt freshman. He saw action in 10 contests at Texas and registered six tackles, two sacks and one forced fumble.
- ➤ He is a native of San Antonio, Texas.



Week 2: Titans vs. Jaguars

TITANS CORNERBACKS

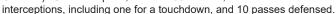
No.	Name	Ht	Wt	Exp	College
21	Butler, Malcolm	5-11	190	7	West Alabama
26	Fulton, Kristian	5-11	197	R	Louisiana State
25	Jackson, Adoree' (IR)	5-11	185	4	Southern California
35	Jackson, Chris	5-10	193	R	Marshall
33	Joseph, Johnathan	5-11	186	15	South Carolina
30	Milton, Chris	5-11	190	5	Georgia Tech
23	Smith, Tye	6-0	195	5	Towson

#21 - CB MALCOLM BUTLER

5-11, 190, 7th Year, West Alabama Click for complete bio

Cornerback Malcolm Butler is in his seventh NFL season and his third campaign with the Titans in 2020. He was signed by the Titans as an unrestricted free agent on March 16, 2018.

Butler's 2019 season was cut short due to a wrist injury he suffered in the ninth game (Nov. 3 at Carolina). Until that point, he had 30 tackles, two



In 2018, Butler led the Titans with 13 passes defensed in his first season as a Titan and was second on the team with three interceptions, which included an interception return for a touchdown. He added 56 tackles, one sack, one quarterback pressure, three tackles for loss and one forced fumble in 16 games (11 starts).

Prior to his arrival in Tennessee, Butler spent the first four seasons of his career with the New England Patriots. During his time in New England, he appeared in 59 career regular season games with 48 starts and amassed 204 tackles, eight interceptions, 47 passes defensed, four forced fumbles and two fumble recoveries.

Butler appeared in 11 career playoff games with seven starts with the Patriots. He started all three postseason contests on the Patriots' run to the Super Bowl LI title in 2016 and made the crucial, game-winning interception at the goal line in New England's Super Bowl XLIX victory over the Seattle Seahawks to conclude the 2014 campaign.

In 2017, he played in all 16 games during the regular season with 15 starts and amassed 60 tackles, two interceptions, a sack, 12 passes defensed and three forced fumbles. He saw action in all three postseason games (two starts) and posted four tackles.





In 2016, Butler earned his second consecutive Pro Bowl invitation and was named Associated Press second-team All-Pro after starting all 16 regular season games and recording 63 tackles, one sack, a career-high four interceptions and 17 passes defensed.

As a rookie free agent in 2014, Butler was involved in one of the most memorable plays in Super Bowl history. With 26 seconds remaining against the Seattle Seahawks in Super Bowl XLIX, he intercepted a pass intended for Ricardo Lockette at the goal line, preventing a go-ahead touchdown by the Seahawks and sealing New England's championship victory.

The Vicksburg, Miss., native was originally signed by the New England Patriots on May 19, 2014, following two seasons at the University of West Alabama, where he was a two-time first team All-Gulf South Conference selection at cornerback. He transferred to West Alabama from Hinds (Miss.) Community College.

> At Denver (9/14), notched three tackles on Monday Night Football in his first action since being injured in Week 9 of the 2019 season.

Butler's Career Regular Season Statistics:

Year	Team	GP	GS	Tackle	Sack	TFL	QBP	Int	PD	FF	FR
2014	NE	11	1	14	0.0	NA	NA	0	3	0	0
2015	NE	16	16	67	0.0	NA	NA	2	15	0	0
2016	NE	16	16	63	1.0	NA	NA	4	17	1	2
2017	NE	16	15	60	1.0	NA	NA	2	12	3	0
2018	Ten	16	11	56	1.0	3	1	3	13	1	0
2019	Ten	9	9	30	0.0	0	0	2	10	0	0
2020	Ten	1	1	3	0.0	0	0	0	0	0	0
Totals		85	69	293	3.0	NA	NA	13	70	5	2

Butler's Career Postseason Statistics:

Year	Team	GP	GS	Tackle	Sack	TFL	QBP	Int	PD	FF	FR
2014	NE	3	0	4	0.0	NA	NA	1	3	0	0
2015	NE	2	2	12	0.0	NA	NA	0	3	0	0
2016	NE	3	3	11	0.0	NA	NA	0	1	0	0
2017	NE	3	2	10	0.0	NA	NA	0	1	0	0
2019	Ten	0	0		Ir	njured	Reserv	е			
Totals		11	7	37	0.0	NA	NA	1	8	0	0

Butler's Regular Season Single-Game Highs:

Tackles - 9 (Twice, last vs. Seattle 11/13/16) Interceptions - 2 vs. N.Y. Jets (12/24/16)

Sacks - 1 (Twice, last vs. Buffalo 12/24/17)

Passes Defensed - 4 vs. Cincinnati (10/16/16)

Forced Fumble - 1 (Five times, last vs. Philadelphia, 9/30/18)

Fumble Recoveries - 1 (Twice, last vs. N.Y. Jets 12/24/16)

Butler's Playoff Single-Game Highs:

Tackles - 7 at Denver (1/24/15) Interceptions - 1 vs. Seattle (2/1/15) Interception Long - 3 vs. Seattle (2/1/15) Passes Defensed - 3 vs. Seattle (2/1/15)

#25 - CB ADOREE' JACKSON

5-11, 185, 4th Year, Southern California Click for complete bio

Cornerback Adoree' Jackson is in his fourth NFL season in 2020. He was selected by the Titans with the 18th overall pick in the first round of the 2017 NFL Draft.

Jackson played in 11 games with 10 starts in 2019 and totaled 40 tackles, two tackles for loss and seven passes defensed. He missed five total

contests due to injury, including the final four weeks of the regular season, and then returned to start all three postseason contests. His six passes defensed during the playoffs led the squad.

In 2018, Jackson appeared in all 16 games for the second consecutive season with 13 starts. He set single-season career highs with 69 tackles and two interceptions. His 11 passes defensed ranked second on the squad, and he added one quarterback pressure and three tackles for loss. He also handled the team's punt return duties, averaging 9.3 yards on 16

In 2017, Jackson was the first rookie cornerback for the team in the "Titans era" (1999-present) to record 16 starts. His 1,260 total plays (1,017



defensive snaps, 231 special teams snaps and 12 offensive snaps) ranked second in the NFL among all players behind only Arizona Cardinals safety Tyrann Mathieu (1,261).

Jackson's rookie defensive totals included a team-high 23 passes defensed, 67 tackles, four tackles for loss, one guarterback pressures and three forced fumbles (tied for team lead). He ranked fifth in the NFL with 290 punt return yards (34 returns), ranked sixth in the NFL with a 23.1-yard kickoff return average (25 returns), and finished sixth with 868 combined kickoff return and punt return yards. He added 55 yards on five rushing

In three seasons at Southern California, Jackson appeared in 39 games with 36 starts. Although he was a starter at cornerback, he was a three-way threat, contributing as a returner and on offense. He scored 15 total touchdowns during his career in four different ways: via reception (6), interception (1), punt return (4) and kickoff return (4).

Jackson's career defensive totals with the Trojans included 139 tackles, 29 passes defensed, six interceptions, six stops for loss, three fumble recoveries and two forced fumbles.

As a return specialist, Jackson notched 79 kickoff returns for 2,141 yards with four touchdowns and 46 punt returns for 578 yards with four touchdowns. He tied two NCAA records with his eight career touchdowns on kick/punt returns and nine touchdowns on all runbacks. He also set Southern California career records for kickoff returns and kickoff return yards.

As a junior in 2016, Jackson was awarded the Jim Thorpe Award as the nation's top defensive back. Additionally, he was a consensus All-American, the 2016 Pac-12 Defensive Player of the Year, a team captain and the team MVP (the first Trojan to repeat as team MVP since 2004-05), and he earned first-team All-Pac-12 honors at two different positions (defensive back and return specialist). He started all 13 games at cornerback and led the team with five interceptions, 11 passes defensed and two fumble recoveries. He scored twice on kickoff returns, twice on punt returns and once on offense

A native of East St. Louis, III., Jackson also made his name as a worldclass track athlete. He was a long jumper and sprinter on USC's track team in 2015 and 2016, winning the Pac-12 outdoor long jump title both years (and placing second in the Pac-12 100 meters in 2016) and earning All-American status both years after twice placing fifth in the NCAA long jump. He also placed 10th in the long jump in the U.S. Olympic Trials.

2020 Notes:

Week 2: Titans vs. Jaguars

> Placed on injured reserve on Sept. 14 due to a knee injury.

Jackson's Career Regular Season Defensive Statistics:

Year	Team	GP	GS	Tackle	Sack	TFL	QBP	Int	PD	FF	FR
2017	Ten	16	16	67	0.0	4	1	0	23	3	0
2018	Ten	16	13	69	0.0	3	1	2	11	0	0
2019	Ten	11	10	40	0.0	2	0	0	7	0	0
2020	Ten	0	0	0	0.0	0	0	0	0	0	0
Totals		43	39	176	0.0	9	2	2	41	3	0

Jackson's Career Regular Season Punt/Kickoff Return Statistics:

			,								
Year	Team	PR	Yds	Avg	Lg	TD	KR	Yds	Avg	Lg	TD
2017	Ten	34	290	8.5	46	0	25	578	23.1	57	0
2018	Ten	16	148	9.3	26	0	0	0	0.0	0	0
2019	Ten	3	26	8.7	17	0	2	23	11.5	23	0
2020	Ten	0	0	-	-	0	0	0	-	-	0
Totals		53	464	8.8	46	0	27	601	22.3	57	0

Jackson's Career Postseason Defensive Statistics:

Year	Team	GP	GS	Tackle	Sack	TFL	QBP	Int	PD	FF	FR
2017	Ten	2	2	7	0.0	0	0	0	3	0	0
2019	Ten	3	3	9	0.0	0	0	0	6	0	0
Playof	f Totals	5	5	16	0.0	0	0	0	9	0	0

Jackson's Career Postseason Punt/Kickoff Return Statistics:

Year	Team	PR	Yds	Avg	Lg	TD	KR	Yds	Avg	Lg	TD
2017	Ten	4	18	4.5	13	0	6	126	21.0	25	0
2019	Ten	0	0	-	-	0	0	0	-	-	0
Playof	f Totals	4	18	4.5	13	0	6	126	21.0	25	0

Jackson's NFL Regular Season Single-Game Highs:

Tackles - 10 vs. Jacksonville (11/24/19)

Interceptions - 1 (Twice, last at Buffalo, 10/7/18)

Pass Defensed - 4 vs. Baltimore (11/5/17)

Punt returns - 5 vs. Seattle (9/24/17)

Punt return yards - 55 at Jacksonville (9/17/17)

Long punt return - 46 at Jacksonville (9/17/17)

Kickoff returns - 5 at Pittsburgh (11/16/17)

Kickoff return yards - 109 vs. L.A. Rams (12/24/17)

Long kickoff return - 57 vs. L.A. Rams (12/24/17)

Jackson's NFL Playoff Single-Game Highs:

Tackles - 4 (Twice, last at Kansas City, 1/19/20)

Pass Defensed - 4 at Baltimore (1/11/20)

Punt returns - 3 at Kansas City (1/6/18)

Punt return yards - 18 at Kansas City (1/6/18)

Long punt return - 13 at Kansas City (1/6/18)

Kickoff returns - 4 at New England (1/13/18)

Kickoff return yards - 83 at New England (1/13/18)

Long kickoff return - 25 at New England (1/13/18)

#33 - CB JOHNATHAN JOSEPH

5-11, 186, 15th Year, South Carolina Click for complete bio



A two-time Pro Bowl selection (2012-13), Joseph appeared in 200 total games for the Cincinnati Bengals (2006-10) and Houston Texans

(2011-19) in 14 seasons prior to his arrival in Tennessee. His career totals during that time included 750 tackles, 31 interceptions, eight touchdown returns, seven forced fumbles and five fumble recoveries.

At the end of the 2019 campaign, Joseph ranked fourth among active NFL players with 31 career interceptions and led all active NFL cornerbacks with 750 career tackles. He also led all NFL players over a 20-year span (2000–2019) in passes defensed (194).

In 2019, his final season with the Texans, he recorded 51 tackles and one interception in 14 games. It marked his 11th consecutive season with at least 11 starts.

The Rock Hill, S.C., native played two years (2004-05) at the University of South Carolina after starting his college career at Coffeyville (Kan.) Community College.

He was originally drafted by the Bengals in the first round (24th overall) of the 2006 NFL Draft.

2020 Notes:

> At Denver (9/14), started in his Titans debut on Monday Night Football and posted two tackles.

	oseph's	Career	Regular	Season	Statistics:
--	---------	--------	---------	--------	-------------

Week 2: Titans vs. Jaguars

Year	leam	GP	GS	Tackle	Sack	TFL	QBP	Int	PD	FF	FR
2006	Cin	16	9	57	0.0	0	1	0	20	0	1
2007	Cin	15	14	58	0.0	0	0	4	15	0	0
2008	Cin	8	7	42	0.0	1	0	1	13	1	1
2009	Cin	16	16	69	0.0	2	0	6	20	1	0
2010	Cin	12	12	42	0.0	2	0	3	8	0	0
2011	Hou	15	15	44	0.0	2	0	4	15	1	0
2012	Hou	14	14	57	0.0	0	0	2	10	0	0
2013	Hou	15	15	47	0.0	1	1	3	16	0	0
2014	Hou	16	16	75	0.0	1	0	2	11	2	2
2015	Hou	16	16	58	0.0	1	0	1	22	1	1
2016	Hou	13	11	45	0.0	0	0	0	9	1	0
2017	Hou	16	16	47	0.0	2	0	2	9	0	0
2018	Hou	14	14	58	0.0	1	0	2	13	0	0
2019	Hou	14	11	51	0.0	0	0	1	13	0	0
2020	Ten	1	1	2	0.0	0	0	0	0	0	0
Totals		201	187	752	0.0	13	2	31	194	7	5

Joseph's Career Postseason Statistics:

Year	Team	GP	GS	<u>Tackle</u>	Sack	TFL	QBP	Int	PD	FF	<u>FR</u>
2009	Cin	1	1	5	0.0	0	0	0	0	0	0
2011	Hou	2	2	8	0.0	1	0	1	5	0	0
2012	Hou	2	2	10	0.0	0	0	1	2	0	0
2015	Hou	1	1	2	0.0	0	0	0	0	0	0
2016	Hou	2	2	14	0.0	0	0	0	3	0	0
2018	Hou	1	1	6	0.0	0	0	0	0	0	0
2019	Hou	11	0	0	0.0	0	0	0	0	0	0
Totals		10	9	45	0.0	1	0	2	10	0	0

Joseph's Regular Season Single-Game Highs:

Tackles - 15 vs. Jacksonville (11/2/08)

Interceptions - 2 (Twice, last vs. Cleveland 10/15/17)

Interception Return Yards - 85 vs. Cleveland (10/15/17)

Passes Defensed - 5 (Twice, last vs. Tampa Bay 9/27/15)

Tackles for Loss - 1 (13 times, last vs. Tennessee 11/26/18)

Forced Fumble - 2 at Oakland (9/14/14)

Fumble Recovery - 1 (Five times, last at Miami 10/25/15)

Special Teams Tackles - 3 vs. St. Louis (12/9/07)

Joseph's Playoff Single-Game Highs:

Tackles - 10 vs. Oakland (1/7/17)

Interceptions - 1 (Twice, last vs. Cincinnati 1/5/13)

Interception Return Yards - 14 vs. Cincinnati (1/5/13)

Passes Defensed - 3 (Twice, last vs. Oakland 1/7/17)

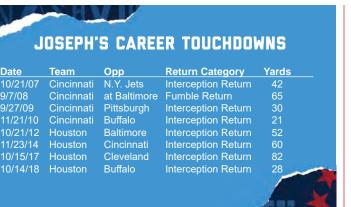
Tackles for Loss - 1 vs. Cincinnati (1/7/12)

INTS BY ACTIVE PLAYERS THROUGH '19

Through 2019, **Johnathan Joseph** recorded 31 career interceptions in 14 NFL seasons. His total ranked fourth in the NFL among active players behind only **Richard Sherman** (35), **Aqib Talib** (35) and **Tramon Williams** (34).

Most interceptions among active players at the end of the 2019 season:

Play	yer (Career Interceptions	
1.	Richard Sherman	35	
	Aqib Talib	35	
3.	Tramon Williams	34	
4.	Johnathan Joseph	31	
5.	Mike Adams	30	
	Dominique Rodgers-Cromarti	e 30	
	Earl Thomas	30	
8.	Eric Weddle	29	
9.	Joe Haden	27	
	Marcus Peters	27	



PASSES DEFENSED, 2000-2019

Over a 20-year period from 2000 through 2019, no NFL player produced more passes defensed than **Johnathan Joseph**, who had a total of 194 in that time period. Joseph entered the NFL in 2006 with the Bengals, and after five seasons in Cincinnati, he played for the Houston Texans from 2011-19.

Most total passes defensed from 2000-2019:

Play	yer	Passes Defensed	
1.	Johnathan Joseph	194	
2.	Champ Bailey	187	
3.	Terence Newman	183	
4.	Ronde Barber	179	
5.	Charles Woodson	168	
6.	Asante Samuel	164	
7.	Tramon Williams	152	
8.	Sheldon Brown	146	
	Dominique Rodgers-Cromarti	e 146	
10.	Nate Clements	144	

MORE TITANS CORNERBACKS

<u>26 - CB KRISTIAN FULTON</u> 5-11, 197, Rookie, Louisiana State

- > The Titans selected Kristian Fulton with the 61st overall pick in the second round of the 2020 NFL Draft
- ➤ The New Orleans, La., native was a two-year starter at Louisiana State. He appeared in 28 games with 25 starts and finished his career with 65 tackles, 25 passes defensed and two interceptions.
- As a senior in 2019, he started all 15 games and posted 38 tackles, one tackle for loss, 15 passes defensed and one interception. He was recognized with second-team All-SEC honors from the
- Associated Press.

 In his final collegiate game, Fulton helped LSU secure a National Championship victory over Clemson with a career-high six tackles and one pass defensed.

2020 Notes:

> At Denver (9/14), totaled four tackles in his NFL debut on Monday Night Football

35 - DB CHRIS JACKSON 5-10, 193, Rookie, Marshall

Week 2: Titans vs. Jaquars

- > The Tallahassee, Fla., native was selected by the Titans in the seventh round (243rd overall) of the 2020 NFL Draft.
- > During a four-year career at Marshall, he started 48 games and posted 189 tackles, 6.5 tackles for loss, two sacks, seven interceptions with one returned for a touchdown, 45 passes defensed and two fumble recoveries with one returned for a score for the Thundering Herd.



- > Jackson's 45 passes defensed rank first in Marshall history and his 48 career starts rank 14th in program history. He earned all-conference recognition in all four of his collegiate seasons.
- ➤ Jackson earned all-Conference USA recognition each year of his collegiate career, including first-team all-conference as a senior in 2019 after recording a team-high 11 passes defensed.

 2020 Notes:
- ➤ At Denver (9/14), started and registered a tackle in his NFL debut on Monday Night Football. He became the franchise's first rookie drafted in the seventh round or later to start a Week 1 game since Sept. 10, 1989, when Oilers ninth-round rookie tight end Bob Mrosko started at Minnesota.

30 - CB CHRIS MILTON 5-11, 190, 5th Year, Georgia Tech

- > Milton was claimed by the Titans off waivers from the Colts on Sept. 2, 2019.
- > The Folkstown, Ga., native excelled on special teams during his first four NFL campaigns.
- ➤ He was limited to six games during his first season in Tennessee (2019) due to injuries. He totaled five special teams tackles before being placed on injured



- ➤ The Georgia Tech product appeared in 35 games for the Colts from 2016-18 and notched 15 special teams tackles and two forced fumbles on coverage units.
- > In 2018, Milton played in 15 games for the Colts and posted three tackles, seven special teams stops and one fumble recovery. He saw action in both postseason games and contributed on special teams with two tackles and one forced fumble.
- > In 2017, Milton appeared in 14 games and recorded four tackles and one fumble recovery while adding five special teams tackles.
- ➤ Milton was originally signed by the Indianapolis Colts as a rookie free agent on May 3, 2016 and spent time on the practice squad and active roster.
- ➤ He played in 53 games with 33 starts at Georgia Tech and collected 96 tackles, three tackles for loss, a forced fumble, 14 passes defensed and five interceptions with two returned for touchdowns. He finished his career with seven blocked kicks. Also recorded four kickoff returns for 44 yards and two punt returns for 39 yards.

GAME PREVIEW



TITANS SAFETIES

No.	Name	Ht	Wt	Exp	College
31	Byard, Kevin	5-11	212	5	Middle Tennessee St.
29	Cruikshank, Dane (IR)	6-1	209	3	Arizona
37	Hooker, Amani	5-11	210	2	Iowa
46	Kalu, Joshua	6-0	203	2	Nebraska
24	Vaccaro, Kenny	6-0	214	8	Texas

#31 - S KEVIN BYARD

5-11, 212, 5th Year, Middle Tennessee State Click for complete bio

Safety Kevin Byard is in his fifth NFL season in 2020. He was selected by the Titans in the third round (64th overall) of the 2016 NFL Draft.

From 2017 through 2019, no NFL player had more interceptions than Byard, who had 17. His 2019 totals included a team-leading five interceptions,



10 passes defensed, 91 tackles, one quarterback pressure and two tackles for loss. He started all 16 regular season games for the third consecutive season. In three postseason games, he added 20 tackles and one interception.

In 2018, Byard finished with a team-leading four interceptions, 10 passes defensed, 96 tackles and two sacks in 16 games (all starts). He also completed a touchdown pass on a memorable fake punt to help defeat the Houston Texans (Sept. 16).

Byard experienced a breakthrough second-year season in 2017. He was named to the Pro Bowl and earned first-team Associated Press All-Pro honors after tying Detroit's Darius Slay for the NFL lead with eight interceptions. He added a pair of fumble recoveries to pace the league with 10 total takeaways.

As a rookie in 2016, Byard played in every game, starting the final seven contests at free safety. His 63 tackles were the most by a Titans rookie safety since Tank Williams' 69 tackles in 2002. He also ranked second on the squad with 10 special teams tackles.

During a four-year career at Middle Tennessee State University, he appeared in 49 games and notched 46 starts at safety while becoming one of the most prolific defenders in school history. He set school records with 19 career interceptions, 377 interception return yards and four interception returns for touchdowns, and he finished sixth in MTSU history with 312 career tackles. In total, he had a hand in 25 turnovers (19 interceptions, five forced fumbles and one fumble recovery) during his career and added 17 career passes defensed and five tackles for loss. He was twice named first-team All-Conference USA.

As a senior in 2015, Byard appeared in 12 games with nine starts as a permanent team captain and was named first-team All-Conference USA for the second consecutive year. He ranked fourth on the team with 66 tackles and led the squad with four interceptions and six additional pass breakups.



The Lithonia, Ga., native set a career high in college with six interceptions as a junior and forced to fumbles the same season.

2020 Notes:

Week 2: Titans vs. Jaguars

> At Denver (9/14), recorded his first career forced fumble in the second quarter on a reception by Melvin Gordon III. The ball was recovered at Denver's 23-yard line by defensive tackle Jeffery Simmons, and the offense scored a touchdown on the ensuing drive. Byard also led the defense with nine tackles and added a pass defensed.

Byard's Career Regular Season Statistics:

Year	GP	GS	Tackle	Sack	TFL	QBP	Int	PD	FF	<u>FR</u>
2016	16	7	63	1.0	5	3	0	4	0	0
2017	16	16	87	0.0	4	3	8	18	0	2
2018	16	16	96	2.0	0	4	4	10	0	0
2019	16	16	91	0.0	2	1	5	10	0	0
2020	1	1	9	0.0	0	0	0	1	1	0
Totals	65	56	346	3.0	11	11	17	43	1	2

Byard's Career Postseason Statistics:

Year	GP	GS	Tackle	Sack	TFL	QBP	Int	PD	FF	FR	
2017	2	2	16	0.0	0	0	0	0	0	0	
2019	3	3	20	0.0	0	0	1	1	0	0	
Totals	5	5	36	0.0	0	0	1	1	0	0	

Byard's Regular Season Single-Game Highs:

Tackles - 16 vs. Washington (12/22/18)

Sacks - 1 (Three times, last at N.Y. Giants, 12/16/18)

Tackles For Loss - 2 (Twice, last at Miami, 10/8/17)

Interceptions - 3 at Cleveland (10/22/17)

Passes Defensed - 3 (Twice, vs. Baltimore, 11/5/17)

Forced Fumbles - 1 at Denver (9/14/20)

Byard's Playoff Single-Game Highs:

Tackles - 11 at Baltimore (1/11/20) Interceptions - 1 at Baltimore (1/11/20)

INTERCEPTIONS FROM

Since the beginning of the 2017 campaign, Titans safety Kevin Byard leads the NFL lead with 17 interceptions.

Most interceptions from 2017-2019:

Play	er	Position	Interceptions	
1.	Kevin Byard	S	17	
2.	Marcus Peters	CB	13	
	Darius Slay	CB	13	
4.	Xavien Howard	CB	12	
	Kyle Fuller	DB	12	
	Tre'Davious White	CB	12	
7.	Tre Boston	S	11	
	Jordan Poyer	S	11	
	Harrison Smith	S	11	
10.	(five tied)		10	

2019 NFL INTERCEPTION LEADERS

Titans safety Kevin Byard tied for fourth place in the NFL with five interceptions in 2019.

Most interceptions in 2019:

Pla	yer	Interceptions	
1.	Stephon Gilmore	6	
	Anthony Harris	6	
	Tre'Davious White	6	
4.	Kevin Byard	5	
	J.C. Jackson	5	
	Devin McCourty	5	
	Janoris Jenkins	5	
	Marcus Peters	5	
	Minkah Fitzpatrick	5	
	Darius Leonard	5	
	Kevin King	5	
	Joe Haden	5	

TennesseeTitans.com/Media

INTERCEPTIONS IN FIRST FOUR SEASONS

Titans safety **Kevin Byard** totaled 17 interceptions from the time he entered the NFL in 2016 as a third-round draft pick through 2019. Since the 1970 NFL-AFL merger, his total ranked second among all franchise players in their first four seasons.

Most interceptions in a Titans/Oilers player's first four seasons, 1970–2019:

		First Four		
Pla	yer (Position)	Seasons	Interceptions	
1.	Mike Reinfeldt (S)	1976-1979	19	
2.	Kevin Byard (S)	2016-2019	17	
3.	Andre Dyson (CB)	2001-2004	16	
4.	Michael Griffin (S)	2007-2010	15	
5.	Cris Dishman (CB)	1988-1991	14	
	Samari Rolle (CB)	1998-2001	14	

Among all active NFL players in 2019, only two had more interceptions than Byard in their first four NFL seasons: **Richard Sherman** and **Marcus Peters**.

Active NFL players with the most interceptions their first four NFL seasons:

		First Four		
Ρ	layer (Position)	Seasons	Interceptions	
1.	Richard Sherman (CB)	2011-2014	24	
2.	Marcus Peters (CB)	2015-2018	22	
3.	Kevin Byard (S)	2016-2019	17	
	Aqib Talib (CB)	2008-2011	17	
5.	Devin McCourty (S)	2010-2013	15	
	Earl Thomas (S)	2010-2013	15	
	Patrick Peterson (CB)	2011-2014	15	
	Trumaine Johnson (CB)	2012-2015	15	

SEASON INTERCEPTIONS, TEAM HISTORY

Kevin Byard recorded a team-high eight interceptions in 2017. His total tied for seventh in franchise history and was the highest by any franchise player since Oilers cornerback **Rishard Johnson** picked off eight passes in 1990.

Most interceptions in a season, franchise history:

Pla	yer	Season	Position	Interceptions
1.	Mike Reinfeldt	1979	S	12
	Fred Glick	1963	S	12
3.	Miller Farr	1967	CB	10
4.	Ken Houston	1971	S	9
	W.K. Hicks	1965	CB	9
	Jim Norton	1961	S	9
7.	Kevin Byard	2017	S	8
	Richard Johnson	1990	CB	8
	Pete Jaquess	1964	CB	8
	Jim Norton	1962	S	8
	Tony Banfield	1961	СВ	8

2017 NFL INTERCEPTION LEADERS

Titans safety **Kevin Byard** tied for the NFL lead with eight interceptions in 2017, his second NFL season. He shared the top of the leaderboard with Detroit Lions cornerback **Darius Slay**.

Most interceptions in 2017:

Pla	yer	Team	Position	Interceptions
1.	Kevin Byard	Tennessee	S	8
	Darius Slay	Detroit	CB	8
3.	Eric Weddle	Baltimore	S	6
	A.J. Bouye	Jacksonville	CB	6
5.	Micah Hyde	Buffalo	S	5
	Jordan Poyer	Buffalo	S	5
	Antoine Bethea	Arizona	S	5
	Marcus Peters	Kansas City	CB	5
	Marshon Lattimore	New Orleans	CB	5
	Tre Boston	LA Chargers	S	5
	Harrison Smith	Minnesota	S	5

2017 TAKEAWAY LEADERS

Kevin Byard tied for the NFL interception lead in 2017. His eight interceptions matched Detroit cornerback **Darius Slay's** total for the most in the league.

Additionally, Byard recorded two fumble recoveries on defense. His 10 total defensive takeaways were the most in the NFL.

Slay ranked second with nine takeaways, while Kansas City cornerback **Marcus Peters** tied Baltimore safety **Eric Weddle** for third place with seven takeaways.

Most total defensive takeaways in 2017:

Week 2: Titans vs. Jaguars

				Def. Fumble	Total
Player		Team	Interceptions	Recoveries	Takeaways
1.	Kevin Byard	Ten	8	2	10
2.	Darius Slay	DeT	8	1	9
3.	Marcus Peters	KC	5	2	7
	Eric Weddle	Bal	6	1	7
5.	A.J. Bouye	Jax	6	0	6
	Jordan Poyer	Buf	5	1	6
	Casey Hayward	LAC	4	2	6
	Tre'Davious White	Buf	4	2	6
9.	(14 tied)				5

INTERCEPTIONS IN A GAME, TEAM HISTORY

With three interceptions at Cleveland on Oct. 22, 2017, safety **Kevin Byard** tied a franchise record and became the ninth player in franchise history to record three interceptions in a regular season game.

Byard became the first NFL player in 2017 to record three interceptions in a game and the first NFL player to do so since Philadelphia Eagles safety **Kurt Coleman** at Washington on Oct. 16, 2011. He was the first Titans player to record three interceptions in a game since linebacker **Keith Bulluck** accomplished the feat at New Orleans on Monday night, Sept. 24, 2007.

Most interceptions in a game, franchise history:

Play	yer (Pos)	Date	Opp	Int	Yds	Avg	TD
1.	Kevin Byard (S)	10/22/17	Cle	3	60	20.0	0
	Keith Bulluck (LB)	9/24/07	NO	3	51	17.0	0
	Samari Rolle (CB)	12/26/99	Jac	3	66	22.0	0
	Marcus Robertson (S) 11/21/93	Cle	3	69	23.0	0
	Willie Alexander (CB)	11/14/71	Oak	3	40	13.3	0
	Ken Houston (S)	10/24/71	Pit	3	28	9.3	0
	Miller Farr (CB)	10/15/67	NYJ	3	128	42.7	1
	W.K. Hicks (CB)	10/31/65	Buf	3	50	16.7	0
	Jim Norton (S)	12/2/62	Den	3	22	7.3	0

PLAYERS WITH INTERCEPTION & TD PASS

In a victory over the Houston Texans on Sept. 16, 2018, **Kevin Byard** completed a 66-yard touchdown pass to defensive back **Dane Cruikshank**.

Byard became the first defensive player in franchise history to record a touchdown pass, while Cruikshank became the first defensive player in team annals to record a touchdown reception. Additionally, Byard's touchdown pass was the longest by a defensive player in the Super Bowl era. The previous long was held by Los Angeles Rams defensive back **Ed Meador**, who had an 18-yard touchdown pass at Atlanta on Nov. 19, 1967.

Byard, who tied for the NFL lead in 2017 with eight interceptions, also became only the fifth player in the Super Bowl era to throw at least one touchdown pass and record at least one career interception.

NFL players in the Super Bowl era with at least one career interception and one career touchdown pass (1966 through 2018):

Player	NFL Seasons	Career Pass TDs	Career Interceptions
Kevin Byard	2016-2018	1	12
Randy Moss	1998-2012	2	1
Tom Myers	1972-1981	1	36
Eddie Meador	1966*-1970	1	26
Paul Krause	1966*–1979	1	63

^{*} Meador played from 1959-1970; Krause played from 1964-1979

FIVE INTERCEPTIONS IN TWO GAMES

On Oct. 22, 2017 at Cleveland, Titans safety Kevin Byard registered three interceptions. The following game, on Nov. 5, 2017 against Baltimore, Byard tallied two interceptions to become the first player in franchise history to record five interceptions in a two-game span.

Prior to Byard, the last NFL player to accomplish the feat was Washington Redskins cornerback DeAngelo Hall in 2010. On Oct. 24, 2010, Hall intercepted four passes at Chicago, and seven days later at Detroit, Hall picked off another pass.

Byard became only the fifth player since the 1970 AFL-NFL merger with five interceptions over two games. In addition to Byard and Hall, the others were Patriots cornerback Mike Haynes in 1976, Packers cornerback Willie Buchanon in 1978 and Chiefs cornerback Albert Lewis in 1985.

Most interceptions in a two-game span, 1970-2017:

Player		Team	Season	Interceptions in Two Games
1.	Kevin Byard	Ten	2017	5
	DeAngelo Hall	Was	2010	5
	Albert Lewis	KC	1985	5
	Willie Buchanon	GB	1978	5
	Mike Haynes	NE	1976	5

#24 - S KENNY VACCARO

6-0, 214, 8th Year, Texas

Click for complete bio

Safety Kenny Vaccaro is in his eighth NFL season and his third campaign with the Titans in 2020. He was signed as a free agent on Aug. 4, 2018.

In 2019, Vaccaro started all 16 regular season games for the second time in his career and for the first time since 2015. He ranked fourth on the Titans

with 104 tackles and added one sack, one quarterback pressure, one tackle for loss, one interception, five passes defensed and seven special teams tackles. He also started all three postseason games and tallied 19 tackles

Vaccaro recorded 13 starts in 13 games during his first year in Tennessee. He finished with 70 tackles, two sacks, three quarterback pressures, four tackles for loss, one interception and five passes defensed.

Vaccaro (6-0, 214) joined the Titans after five years as a starter with the New Orleans Saints. In 68 career games with 67 starts in New Orleans, he totaled 482 tackles, eight interceptions, 7.5 sacks, five forced fumbles and three fumble recoveries.

In 2017, Vaccaro started 12 games at strong safety and recorded three interceptions, seven passes defensed, 60 tackles, 1.5 sacks and one fumble recovery. He tallied three total interceptions in a three-game stretch from Weeks 3-6. He missed four total games due to injury, including spending the final two weeks of the campaign on injured reserve.

In 2016, Vaccaro started 11 games at strong safety and totaled 80 tackles (56 solo), one sack, six passes defensed, two forced fumbles, one fumble recovery, two interceptions and a special teams stop.

Vaccaro was named to the PFWA and Bleacher Report All-Rookie teams in 2013, and in 2014 he won the Jim Finks Good Guy Award for cooperation with the New Orleans media.

The Brownwood, Texas, native was selected by the Saints in the first round (15th overall) of the 2013 NFL Draft.

During his time at the University of Texas, Vaccaro appeared in 51 games with 32 starts and totaled 264 tackles and five interceptions. He earned first-team All-American honors as a senior and All-Big 12 first-team recognition from league coaches in each of his final two years. The versatile defender played four different positions including both safety spots for the Longhorns.

2020 Notes:

> At Denver (9/14), finished second on the team with six tackles to go with one tackle for loss and one pass defensed.



Vaccaro's Career Regular Season Statistics:

Year	Team	GP	GS	Tackle	Sack	TFL	QBP	Int	PD	FF	FR
2013	NO	14	14	93	1.0	NA	NA	1	6	1	0
2014	NO	15	14	113	1.0	NA	NA	2	5	0	0
2015	NO	16	16	136	3.0	NA	NA	0	5	2	1
2016	NO	11	11	80	1.0	NA	NA	2	6	2	1
2017	NO	12	12	60	1.5	NA	NA	3	7	0	1
2018	Ten	13	13	70	2.0	4	3	1	5	0	0
2019	Ten	16	16	104	1.0	1	1	1	5	0	0
2020	Ten	1	1	6	0.0	1	0	0	1	0	0
Totals		98	97	662	10.5	NA	NA	10	40	5	3

Vaccaro's Career Postseason Statistics:

Year	Team	GP	GS	Tackle	Sack	TFL	QBP	Int	PD	FF	FR
2013	NO	0	0	Injured Reserve							
2019	Ten	3	3	19	0.0	1	0	1	2	0	0
Totals		3	3	19	0.0	1	0	1	2	0	0

Vaccaro's Regular Season Single-Game Highs:

Tackles - 16 (Twice, last at Houston, 11/29/15)

Interceptions - 1 (10 times, last vs. Houston, 12/15/19)

Sacks - 2 vs. Jacksonville (12/27/15)

Forced Fumble - 1 (Five times, last at San Francisco, 11/6/16)

Fumble Recovery - 1 (Three times, last vs. Detroit, 10/15/17)

Passes Defensed - 3 vs. Detroit (10/15/17)

Vaccaro's Playoff Single-Game Highs:

Tackles - 7 (Twice, last at Baltimore, 1/11/20)

Interceptions - 1 at Baltimore (1/11/20)

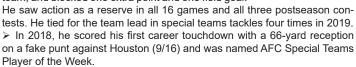
MORE TITANS SAFETIES

29 - DB DANE CRUIKSHANK 6-1, 209, 3rd Year, Arizona

> The Chino Hills, Calif., native was selected by the Titans in the fifth round (152nd overall) of the 2018 NFL Draft.

From 2018-19, Cruikshank tallied 18 special teams tackles which ranked second on the squad. In 2019, Cruikshank totaled a career-high 10

special teams tackles, which ranked second on the team, and blocked one extra point and one field goal.



During a two-year career at Arizona (2016-2017), he started all 25 games at 'spur' safety and cornerback. Cruikshank recorded 135 tackles, 1.5 sacks, seven tackles for loss, 17 passes defensed, one forced fumble and intercepted five passes for 68 yards

Placed on injured reserve on Sept. 6.

37 - DB AMANI HOOKER 5-11, 210, 2nd Year, lowa

- > The Minneapolis, Minn., native was selected by the Titans in the fourth round (116th overall) of the 2019 NFL Draft.
- ➤ In 2019, Hooker played as a reserve safety in all 16 games as a rookie and collected 13 tackles while ranking third on the team with eight special teams tackles.
- > During a three-year career at Iowa, he played in
- 36 games with 19 starts and totaled 125 tackles, six interceptions, a sack, 3.5 tackles for loss and nine passes defensed. He declared for the NFL Draft following his junior campaign.
- As a junior in 2018, Hooker received the Tatum-Woodson award given to the best defensive back in the Big Ten.

46 - DB JOSHUA KALU 6-0, 203, 2nd Year, Nebraska

- > The Houston, Texas, native was signed by the Titans as an undrafted free agent on May 11, 2018 and has spent time on the practice squad and active
- In Week 10 of 2019 against Kansas City, Kalu secured the victory by coming off the edge and blocking Harrison Butker's potential game-tying 52-yard field goal as time expired.
- In 2018, made his NFL debut and appeared in five games during his rookie season.
- > Played in 48 games with 37 starts at cornerback and safety over four seasons at Nebraska. Totaled 215 tackles, two sacks, 27 passes defensed, seven interceptions for 78 yards and a score, three forced fumbles and one fumble recovery. His 27 passes defensed rank tied for seventh in Cornhusker history and his 215 career tackles rank fifth all-time among Nebraska defensive backs and among the top 30 overall tacklers in Cornhusker history.
- > At Denver (9/14), credited with a forced fumble on the final play of the first half. He also registered a tackle in the contest.



Week 2: Titans vs. Jaguars



#48 - LS BEAU BRINKLEY

6-4, 260, 9th Year, Missouri Click for complete bio

Long snapper Beau Brinkley is in his ninth NFL season in 2020. He was signed by the Titans as an undrafted free agent on May 4, 2012.

In his first eight seasons, Brinkley never missed a game and handled all of the team's long snapping duties in that time period.

In 2019, he registered three special teams

tackles while helping punter Brett Kern earn his third consecutive Pro Bowl appearance. Kern also was named first-team Associated Press All-Pro.

In 2018, Brinkley posted five special teams tackles and helped Kern get to his second consecutive Pro Bowl. Kicker Ryan Succop convert 26 of his 30 field goal attempts.

In 2017, Brinkley's efforts helped punter Kern earn Pro Bowl and second-team Associated Press All-Pro honors while setting new franchise records for gross punting and net punting average.

In 2016, Brinkley helped Succop make 22 of his 24 field goal attempts, with the only misses coming from 51 and 58 yards. Succop's 91.7 percent rate ranked third in the NFL in 2016 behind only Justin Tucker (97.4) and Matt Bryant (91.9).

In 2014, he Brinkley tied for third on the team with a career-high 10 special teams tackles.

The Kearney, Mo., native spent four seasons as Missouri's long snapper after joining the team as a preferred walk-on. Appeared in 50 career games during his time at Missouri.

Brinkley's Career Regular Season Statistics:

				SpT	
Year	Team	GP	GS	Tackles	
2012	Ten	16	0	6	
2013	Ten	16	0	6	
2014	Ten	16	0	10	
2015	Ten	16	0	7	
2016	Ten	16	0	6	
2017	Ten	16	0	2	
2018	Ten	16	0	5	
2019	Ten	16	0	3	
2020	Ten	1	0	0	
NFL Totals		129	0	45	

Brinkley's Career Postseason Statistics:

				SpT	
Year	Team	GP	GS	Tackles	
2017	Ten	2	0	1	
2019	Ten	3	0	1	
Totals		5	0	2	

#3 • K STEPHEN GOSTKOWSKI

6-1, 215, 15th Year, Memphis

Click for complete bio

Kicker Stephen Gostkowski (pronounced gost-COW-ski) is in his 15th NFL season and his first campaign with the Titans in 2020. He was signed by the Titans as a free agent on Sept. 3, 2020.

After entering the NFL as a fourth-round pick by the New England Patriots in 2006, he spent the next 14 years with the club, earning four Pro Bowl

selections (2008, 2013-15) and three Super Bowl championships (2014, 2016, 2018). He became the franchise's leading scorer with 1,775 career points over 204 games.

In his first 14 seasons, he made 374 of his 428 field goal attempts. At the end of the 2019 season, his 87.4 percent success rate on field goals made him the fifth-most accurate kicker in NFL history.

Gostkowski also scored 205 points in the postseason for the Patriots to rank second in NFL history in playoff scoring.

One of his finest statistical seasons came in 2017, when he scored 156 points, made 37 of 40 field goal attempts and made a career-long 62yard field goal.

In 2019, he was limited to four games before being placed on injured reserve. He made seven of his eight field goal attempts in his final season in New England.

Gostkowski finished his collegiate career at the University of Memphis ranked 13th in NCAA Division 1-A history with 369 points and ranked 14th with 70 career field goals. He also played baseball at Memphis.

> At Denver (9/14), made his debut in a Titans uniform on Monday Night Football and connected on the game-winning 25-yard field goal with 17 seconds remaining in the fourth quarter. It was his 10th career gamewinning field goal (ninth in the regular season).

Gostkowski's Career Regular Season Statistics:

	residential of the second seco											
Year	Team	GP	FGM	FGA	Pct	Lg	XPM	XPA	Pts			
2006	NE	16	20	26	76.9	52	43	44	103			
2007	NE	16	21	24	87.5	45	74	74	137			
2008	NE	16	36	40	90.0	50	40	40	148			
2009	NE	16	26	31	83.9	53	47	47	125			
2010	NE	8	10	13	76.9	43	26	26	56			
2011	NE	16	28	33	84.8	50	59	59	143			
2012	NE	16	29	35	82.9	53	66	66	153			
2013	NE	16	38	41	92.7	54	44	44	158			
2014	NE	16	35	37	94.6	53	51	51	156			
2015	NE	16	33	36	91.7	57	52	52	151			
2016	NE	16	27	32	84.4	53	46	49	127			
2017	NE	16	37	40	92.5	62	45	47	156			
2018	NE	16	27	32	84.4	52	49	50	130			
2019	NE	4	7	8	87.5	41	11	15	32			
2020	Ten	1	1	4	25.0	25	1	2	4			
NFL T	otals	205	375	432	86.8	62	654	666	1,779			

Gostkowski's Career Postseason Statistics:

Year	Team	GP	FGM	FGA	Pct	Lg	XPM	XPA	Pts
2006	NE	3	8	8	100.0	50	9	9	33
2007	NE	3	1	2	50.0	35	9	9	12
2009	NE	1	0	1	0.0	0	2	2	2
2011	NE	3	5	5	100.0	35	10	10	25
2012	NE	2	4	4	100.0	38	6	6	18
2013	NE	2	1	1	100.0	47	6	6	9
2014	NE	3	1	1	100.0	21	15	15	18
2015	NE	2	4	4	100.0	46	3	4	15
2016	NE	3	7	7	100.0	47	7	9	28
2017	NE	3	3	5	60.0	45	11	12	20
2018	NE	3	5	6	83.3	47	10	10	25
2019 NE Injured Reserve									
Playo	ff Totals	28	39	44	88.6	50	88	92	205

Gostkowski's Regular Season Single-Game Highs:

Field Goals Made - 5 (Twice, last vs. Kansas City, 10/14/18)

Field Goal Attempts - 6 vs. L.A. Chargers (10/29/17)

Longest Field Goal - 62 at Oakland (11/19/17)

PATs Made - 8 (Three times, last vs. Indianapolis, 11/18/12)

PATs Attempted - 8 (Three times, last vs. Indianapolis, 11/18/12) Points - 19 (Twice, last vs. Kansas City, 10/14/18)

Gostkowski's Playoff Single-Game Highs:

Field Goals Made - 3 (Four times, last vs. Pittsburgh, 1/22/17)

Field Goals Attempts - 3 (Six times, last vs. L.A. Rams in Super Bowl,

Longest Field Goal - 50 at San Diego (1/14/07)

PATs Made - 6 (Twice, last vs. Indianapolis, 1/18/15)

PATs Attempted - 6 (Twice, last vs. Indianapolis, 1/18/15)

Points - 13 vs. N.Y. Jets (1/07/07)

Week 2: Titans vs. Jaguars

NFL ALL-TIME LEADERS

Entering 2020, Stephen Gostkowski ranks 12th in NFL history in career scoring. He is the only active kicker in the NFL's top 15 all-time leading scorers.

Most points in NFL history:

Play	er	Career Points
1.	Adam Vinatieri	2,673
2.	Morten Andersen	2,544
3.	Gary Anderson	2,434
4.	Jason Hanson	2,150
5.	John Carney	2,062
6.	Matt Stover	2,004
7.	George Blanda	2,000
8.	Jason Elam	1,983
9.	John Kasay	1,970
10.	Sebastian Janikowski	1,913
11.	Phil Dawson	1,847
12.	Stephen Gostkowski	1,779
13.	Matt Bryant	1,758
14.	Norm Johnson	1,736
15.	David Akers	1,721

Additionally, Gostkowski is ranked 15th in NFL history in career field goals. He is second among active players behind Robbie Gould.

Most field goals in NFL history:

Play	/er	Career Field Goals
1.	Adam Vinatieri	599
2.	Morten Andersen	565
3.	Gary Anderson	538
4.	Jason Hanson	495
5.	John Carney	476
6.	Matt Stover	471
7.	John Kasay	461
8.	Phil Dawson	441
9.	Sebastian Janikowsk	i 436
10.	Jason Elam	436
11.	Matt Bryant	397
12.	David Akers	386
13.	Robbie Gould	383
	Nick Lowery	383
15.	Stephen Gostkowsl	ki 375

During his career, Gostkowski has made 375 of his 432 field goal attempts. His career percentage of 86.8 ranks eighth in NFL history.

Most accurate field goal kickers in NFL history (min. 50 attempts):

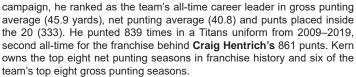
Play	/er	FG Made	FG Att	Pct
1.	Justin Tucker	266	293	90.8
2.	Harrison Butker	98	109	89.9
3.	Josh Lambo	125	141	88.7
4.	Wil Lutz	121	138	87.7
5.	Dan Bailey	235	269	87.4
6.	Chris Boswell	129	148	87.2
7.	Robbie Gould	383	441	86.8
8.	Stephen Gostkowski	375	432	86.8
9.	Kai Forbath	131	151	86.8
10.	Mike Vanderjagt	230	266	86.5

#6 • P BRETT KERN

6-2, 214, 13th Year, Toledo Click for complete bio

Punter Brett Kern is in his 13th NFL season and his 11th full campaign with the Titans in 2019. He was claimed off waivers by the Titans during the 2009 season.

During his time in Tennessee, Kern has placed his name at the top of most of the franchise's leaderboards at his position. At the end of the 2019



In 2019, Kern was named to the Pro Bowl for the third consecutive season, and he earned first-team Associated Press All-Pro honors for the first time in his career. His 37 punts inside the 20 led the NFL, and his 43.1yard net average ranked second in team history.

At the end of the 2019 campaign, Kern's 170 consecutive games played (regular season) ranked second in team history behind only Bruce Matthews (232). Kern's 170 career games ranked sixth in franchise annals and were the most in the organization's "Titans era" (1999-2019).

In 2018, his 47.1-yard gross average ranked fifth in team history, and his 41.7-yard net average ranked second in team annals. He set a franchise record and recorded a career high with 39 of his 74 punts inside the 20-yard line. He finished the season with a career-long streak of 16 consecutive punts placed inside the 20, including every punt in the final three games of the season.

In 2017, Kern had arguably one of the best seasons by a punter in NFL history and was named to his first career Pro Bowl in addition to earning second-team Associated Press All-Pro honors. He punted 75 times for 3,728 yards with 28 punts placed inside the 20-yard line. His 44.6-yard net average broke his own team record and finished second in NFL history behind only Johnny Hekker's 46.0-yard net average in 2016. Kern's 49.7-yard gross average also broke his team mark and finished eighth in NFL history.

In 2015, Kern continued his annual assault on the team's all-time punting records and accomplished a first-of-its-kind NFL feat, becoming the first punter in league history to record 80 or more punts, a net average of 40 yards, and one or zero touchbacks in a single season. His season totals included 88 punts (tied for fifth place in franchise history), a 47.4-yard gross average (second in franchise history), a 40.3 net average (third in franchise history), a career-high 34 punts inside the 20 (third in franchise history) and only one touchback (career low).

In 2014, Kern launched a career-high 88 total punts for a gross average of 46.8 yards and a net average of 40.8 yards, which broke his own single-season team record (40.4-yard net average in 2012).

Kern produced one of the best punting seasons in team history in 2012. He set then-franchise records with a gross punting average of 47.6 yards and a net punting average of 40.4 yards (he later broke both marks).

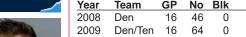
Kern was claimed by the Titans off waivers from the Denver Broncos on Oct. 27, 2009. He spent the entire 2008 season and the first six games of 2009 campaign in Denver, totaling 73 punts and a 46.5-yard average in 22 games with the Broncos.

In 2008, Kern ranked fifth in the league with a 46.7-yard punting average that marked the third-best season total by a Bronco in club history. At the time, his punting average was the best in NFL history by a rookie. He was named to the All-Rookie team by Pro Football Weekly/PFWA and The Sporting News.

The Grand Island, N.Y., native was originally signed by the Broncos as a rookie free agent on April 28, 2008, following four seasons at the University of Toledo.

2020 Notes:

> At Denver (9/14), punted four times for a 51.0-yard gross average and a 47.0-yard net average with two punts inside the 20, including a long punt of 66 yards to help pin the Broncos inside their 10-yard line in the second quarter. He became the seventh player in franchise history to play in 12 seasons with the organization, joining Bruce Matthews (1983-2001), Elvin Bethea (1968-1983), Brad Hopkins (1993-2005), Gregg Bingham (1973-1983), Mike Munchak (1982-1993) and Craig Hentrich (1998-2009). Kern became the first to accomplish the feat exclusively in the "Titans era" (1999-present).



rear	ream	GP	NO	BIK	ras	Avg	Lg	IВ	ın∠u	net
2008	Den	16	46	0	2,150	46.7	64	4	13	37.8
2009	Den/Ten	16	64	0	2,910	45.5	67	10	27	38.5
2010	Ten	16	77	0	3,302	42.9	68	4	24	39.1
2011	Ten	16	86	0	3,747	43.6	64	7	31	39.4
2012	Ten	16	81	2	3,855	47.6	71	5	30	40.4
2013	Ten	16	78	1	3,386	43.4	63	2	32	39.7
2014	Ten	16	88	1	4,118	46.8	79	7	28	40.8
2015	Ten	16	88	0	4,175	47.4	61	1	34	40.3
2016	Ten	16	77	0	3,402	44.2	71	4	32	38.6
2017	Ten	16	75	0	3,728	49.7	74	5	28	44.6
2018	Ten	16	74	1	3,483	47.1	62	3	39	41.7
2019	Ten	16	78	0	3,672	47.1	70	2	37	43.1
2020	Ten	1	4	0	204	51	66	0	2	47.0
Totals		193	916	5	42,132	46	79	54	357	40.4

Kern's Career Postseason Statistics:

Kern's Career Regular Season Statistics:

Year	Team	GP	No	Blk	Yds	Avg	Lg	TB	In20	Net
2017	Ten	2	10	0	447	44.7	62	0	4	41.2
2019	Ten	3	15	0	729	48.6	63	4	6	41.3
Totals		5	25	0	1,176	47.0	63	4	10	41.2

Kern's Regular Season Single-Game Highs:

Punts - 10 (Twice, last at Miami, 10/8/17) Gross Avg. - 56.8 vs. Seattle (9/24/17) Net Avg. - 50.2 at Miami (10/8/17)

Long Punt - 79 vs. Indianapolis (12/28/14)

In20 - 8 at Denver (10/14/19)

Kern's Playoff Single-Game Highs:

Punts - 6 (Twice, last at Baltimore, 1/11/20) Gross Avg. - 52.5 at Baltimore (1/11/20)

Net Avg. - 44.0 (three punts) at Kansas City (1/19/20)

Long Punt - 63 at Baltimore (1/11/20) In20 - 4 at New England (1/4/20)

FRANCHISE CAREER PUNTING LEADERS

Brett Kern is the all-time career leader in Titans/Oilers history in both gross punting average and net punting average. He ranks second in team annals in career punts, behind only Craig Hentrich (861).

Highest career gross punting average, franchise history (minimum 250 punts):

Player		Years	Gross Avg.	
1.	Brett Kern	2009-2019	46.0	
2.	Greg Montgomery	1988-1993	43.6	
3.	Craig Hentrich	1998-2009	42.9	
4.	Jim Norton	1960-1968	42.1	
5.	Cliff Parsley	1977-1982	39.8	
6.	Dan Pastorini	1971-1979	39.7	

Highest career net punting average, franchise history (since 1976, minimum 250 punts):

Player		Years	Net Avg.	
1.	Brett Kern	2009-2020	40.8	
2.	Craig Hentrich	1998-2009	37.2	
3.	Greg Montgomery	1988-1993	36.6	
4.	Cliff Parsley	1977-1982	32.3	

Most career punts, franchise history:

Player		Years	Punts	
1.	Craig Hentrich	1998-2009	861	
2.	Brett Kern	2009-2019	843	
3.	Jim Norton	1960-1968	522	



2019 NFL PUNTING LEADERS

Titans punter Brett Kern ranks near the top of the NFL in gross punting average and net punting average in 2019.

He also is at the top of the NFL in total punts placed inside the 20.

Highest gross punting average in 2019:

Player		Team	Gross Average
1.	Tress Way	Washington Redskins	49.6
2.	Andy Lee	Arizona Cardinals	47.8
3.	Johnny Hekker	Los Angeles Rams	47.4
4.	Brett Kern	Tennessee Titans	47.1
5.	Ty Long	Los Angeles Chargers	47.0
6.	Logan Cooke	Jacksonville Jaguars	46.8
7.	Bryan Anger	Houston Texans	46.5
8.	Cameron Johnston	Philadelphia Eagles	46.4
9.	Jamie Gillan	Cleveland Browns	46.2
	Thomas Morstead	New Orleans Saints	46.2

Highest net punting average in 2019:

Player		Team	Net Average
1.	Logan Cooke	Jacksonville Jaguars	44.5
	Bryan Anger	Houston Texans	44.5
3.	Tress Way	Washington Redskins	44.1
4.	Brett Kern	Tennessee Titans	43.1
	Thomas Morstead	New Orleans Saints	43.1
6.	Britton Colquitt	Minnesota Vikings	42.6
7.	Johnny Hekker	Los Angeles Rams	42.4
8.	Cameron Johnston	Philadelphia Eagles	42.3
	Riley Dixon	New York Giants	42.3
10.	Kevin Huber	Cincinnati Bengals	42.1

Most punts placed inside the 20 in 2019:

Player		Team	Inside the 20
1.	Brett Kern	Tennessee Titans	37
2.	Jake Bailey	New England Patriots	36
3.	Michael Dickson	Seattle Seahawks	34
	Corey Bojorquez	Buffalo Bills	34
5.	A.J. Cole	Oakland Raiders	33
6.	Sam Martin	Detroit Lions	31
7.	Kevin Huber	Cincinnati Bengals	30
	Tress Way	Washington Redskins	30
9.	Colby Wadman	Denver Broncos	29
	Thomas Morstead	New Orleans Saints	29
	J.K. Scott	Green Bay Packers	29
	Riley Dixon	New York Giants	29

PERCENT INSIDE THE 20

Titans punter Brett Kern set a franchise record with 39 punts placed inside the opponent's 20-yard line in 2018. He ranked second in the NFL in the category, but he led the NFL for the highest percentage of his punts placed inside the 20 at 52.7 percent (39 of 74).

Kern finished the season with a career-long streak of 16 consecutive punts placed inside the 20, including every punt in the final three games of the season.

His 52.7 percent of punts placed inside the 20 was the highest percentage for the franchise from 1991-2018.

Highest percentage of punts placed inside the 20 in 2018:

Player		leam	Punt	In20	Pct In20	
1.	Brett Kern	Tennessee	74	39	52.7	
2.	Tress Way	Washington	79	41	51.9	
3.	Corey Bojorquez	Buffalo	45	22	48.9	
4.	Johnny Hekker	L.A. Rams	43	21	48.8	
5.	Trevor Daniel	Houston	74	36	48.6	
6.	Dustin Colquitt	Kansas City	45	21	46.7	
7.	Pat O'Donnell	Chicago	62	28	45.2	
8.	Sam Koch	Baltimore	60	27	45.0	
9.	Jordan Berry	Pittsburgh	63	28	44.4	
10.	Sam Martin	Detroit	74	32	43.2	

NET AVERAGE IN A SEASON, TEAM HISTORY

Titans punter Brett Kern owns the top eight net punting seasons in franchise history and nine of the team's top 11 net punting seasons.

In 2017, he shattered his own franchise record (40.76 net average in 2014) by averaging 44.56 net yards on 75 punts.

He initially set the club mark for the first time in 2011 with a 39.37-yard net average, eclipsing Craig Hentrich's 1998 net average of 39.22 yards.

Highest single-season net punting average, franchise history:

Player		Year	Net Average
1.	Brett Kern	2017	44.56
2.	Brett Kern	2019	43.12
3.	Brett Kern	2018	41.69
4.	Brett Kern	2014	40.76
5.	Brett Kern	2012	40.36
6.	Brett Kern	2015	40.34
7.	Brett Kern	2013	39.70
8.	Brett Kern	2011	39.37
9.	Craig Hentrich	1998	39.22
10.	Greg Montgomery	1993	39.13
11.	Brett Kern	2010	39.06

SINGLE-SEASON GROSS AVG, TEAM HISTORY

Brett Kern's 2017 gross punting average (49.71) broke his own franchise record. He initially set the franchise mark in 2012 by surpassing Craig Hentrich's 47 22-yard gross average from 1998.

Highest single-season gross punting average, franchise history:

Player		Year	Gross Average
1.	Brett Kern	2017	49.71
2.	Brett Kern	2012	47.59
3.	Brett Kern	2015	47.44
4.	Craig Hentrich	1998	47.22
5.	Brett Kern	2019	47.08
6.	Brett Kern	2018	47.07
7.	Greg Montgomery	1992	46.92
8.	Brett Kern	2014	46.80
9.	Greg Montgomery	1993	45.59
10.	Reggie Roby	1996	44.37

SINGLE-SEASON NET AVG.

Brett Kern led the NFL with a 44.6-yard net punting average in 2017. His average ranked second in NFL history. The only better single-season net punting average in NFL history was Rams punter Johnny Hekker's 46.0-yard net average in 2016.

Highest single-season net punting average, NFL history (through

Player		Year	Team	Net Average
1.	Johnny Hekker	2016	LAR	46.0
2.	Brett Kern	2017	Ten	44.6
3.	Johnny Hekker	2017	LAR	44.3
4.	Johnny Hekker	2013	StL	44.2
	Sam Martin	2016	Det	44.2
6.	Andy Lee	2011	SF	44.0
7.	Shane Lechler	2009	Oak	43.9
8.	Johnny Hekker	2015	StL	43.7
9.	Sam Koch	2014	Bal	43.3
10.	(two tied)			43.2

SINGLE-SEASON GROSS AVG, NFL HISTORY

Titans punter Brett Kern led the NFL with a 49.7-yard gross punting average in 2017. His average ranked eighth in NFL history and was the highest of any player since 2012.

Highest single-season gross punting average, NFL history (through

Player		Year	Team	Gross Average
1.	Sammy Baugh	1940	Was	51.4
2.	Shane Lechler	2009	Oak	51.1
3.	Andy Lee	2011	SF	50.9
4.	Shane Lechler	2011	Oak	50.8
5.	Brandon Fields	2012	Mia	50.2
6.	Thomas Morstead	2012	NO	50.1
7.	Donnie Jones	2008	StL	50.0
8.	Brett Kern	2017	Ten	49.7
9.	Pat McAfee	2016	Ind	49.3
10.	Shane Lechler	2007	Oak	49.1

SINGLE-GAME GROSS AVERAGE, TEAM HISTORY

In 2017, Brett Kern has recorded three of the franchise's top seven single-game gross punting averages (minimum four punts). His average against the Seattle Seahawks on Sept. 24 was 56.8 yards, good for the fourth-highest mark in franchise history. Two weeks later visiting the Miami Dophins, his gross average was 54.9 yards, which ranks seventh (sixth at the time). On Nov. 12 against the Cincinnati Bengals, he posted a 56.5yard average, ranking fifth in team annals.

Highest single-game gross punting average, since 1976 (min. 4 punts):

					Gross
Play	/er	Date	Орр	Punts	Avg
1.	Greg Montgomery	12/27/92	Buffalo	5	59.2
2.	Greg Montgomery	09/19/93	San Diego	5	57.6
3.	Craig Hentrich	11/04/01	Jacksonville	4	57.5
4.	Brett Kern	09/24/17	Seattle	6	56.8
5.	Brett Kern	11/12/17	Cincinnati	6	56.5
6.	Craig Hentrich	11/15/98	Pittsburgh	4	55.3
7.	Brett Kern	10/08/17	Miami	10	54.9
8.	Brett Kern	12/28/14	Indianapolis	7	54.7
9.	Brett Kern	12/20/15	New England	5	54.4
10.	Brett Kern	01/03/10	Seattle	4	53.5

SINGLE-GAME NET AVERAGE, TEAM HISTOR

On Oct. 8, 2017 at Miami, Brett Kern punted 10 times for 549 yards with no blocks and no touchbacks, averaging 54.9 yards per attempt. The Dolphins returned seven of the punts for 47 total yards. Kern's net punting average of 50.2 set a career high and set the franchise's singlegame record, topping Greg Montgomery's previous mark of a 49.8-yard net average against the San Diego Chargers on Sept. 19, 1993 (statistic tracked since 1976).

In doing so, Kern became the first NFL player to punt at least 10 times and finish a game with a net punting average of at least 50 yards.

Kern has recorded nine of the franchise's top 12 net punting performances.

Highest single-game net punting average, since 1976 (min. 4 punts):

Gross

Net

Pla	yer	Date	Opp	Punt	Avg	TB	In20	Avg
1.	Brett Kern	10/8/17	Mia	10	54.9	0	4	50.2
2.	Brett Kern	11/10/19	KC	4	51.0	0	2	49.8
3.	Greg Montgomery	9/19/93	SD	5	57.6	1	0	49.8
4.	Greg Montgomery	12/27/92	Buf	5	59.2	1	2	49.4
5.	Brett Kern	10/6/19	Buf	6	49.7	0	1	49.3
6.	Brett Kern	11/25/12	Jax	4	50.3	0	1	49.0
7.	Brett Kern	11/9/14	Bal	8	51.8	0	0	48.8
8.	Brett Kern	10/26/14	Hou	6	51.7	0	2	48.7
9.	Brett Kern	9/16/12	SD	7	51.6	1	3	48.6
10.	Craig Hentrich	11/4/01	Jac	4	57.5	0	2	48.5
11.	Brett Kern	10/1/17	Hou	5	49.2	0	1	48.4
12.	Brett Kern	9/24/17	Sea	6	56.8	1	2	48.2

2017 NFL PUNTING LEADERS

Titans punter Brett Kern finished in first place on the 2017 NFL leaderboard in gross punting average and net punting average.

Highest gross punting average in 2017:

Week 2: Titans vs. Jaguars

Player		Team	Gross Average
1.	Brett Kern	Tennessee	49.7
2.	Shane Lechler	Houston	49.0
3.	Drew Kaser	LA Chargers	48.1
4.	Johnny Hekker	LA Rams	47.9
5.	Britton Colquitt	Cleveland	47.6
6.	Marquette King	Oakland	47.4
7.	Andy Lee	Arizona	47.3
8.	Thomas Morstead	New Orleans	47.0
	Pat O'Donnell	Chicago	47.0
10.	Kevin Huber	Cincinnati	46.6

Highest net punting average in 2017:

Player		Team	Net Average
1.	Brett Kern	Tennessee	44.6
2.	Johnny Hekker	LA Rams	44.3
3.	Marquette King	Oakland	42.7
4.	Rigoberto Sanchez	Indianapolis	42.6
5.	Michael Palardy	Carolina	42.4
6.	Thomas Morstead	New Orleans	42.2
7.	Justin Vogel	Green Bay	41.6
8.	Chris Jones	Dallas	41.4
9.	Drew Kaser	LA Chargers	41.3
	Shane Lechler	Houston	41.3

MOST CONSECUTIVE GAMES, TEAM HISTORY

Titans punter Brett Kern began the 2020 regular season with 170 consecutive games played in a Titans uniform. His streak currently ranks second in franchise history, behind only Hall of Fame offensive lineman Bruce Matthews (232).

Most consecutive games played in franchise history (regular season):

Play	yer	Position	Years	Consec. Games
1.	Bruce Matthews	OL	1987-2001	232
2.	Brett Kern	Р	2009-2020	171
3.	Robert Brazile	LB	1975-1984	147
4.	Craig Hentrich	Р	1998-2007	146
5.	Rob Bironas	K	2005-2013	144
6.	Keith Bulluck	LB	2000-2009	135
	Elvin Bethea	DE	1968-1977	135
8.	Gregg Bingham	LB	1973-1981	134
9.	Beau Brinkley	LS	2012-2019	129
10.	Eddie George	RB	1996–2003	128



Week 2: Titans vs. Jaguars

OLB VIC BEASLEY JR.

- ➤ Beasley Jr.'s late father, Victor, played football at Auburn from 1982-1984.
- > Played running back in high school. During his senior year, he had 120 rushes for 828 yards and seven touchdowns. Also had seven punt returns for a 17.3-yard average and two touchdowns. In his only kickoff return, he took it 80 yards for a touchdown.
- > Beasley was named all-county and all-area as a junior and senior while playing high school and AAU basketball. He averaged a double-double for the Georgia All-Stars.
- > He graduated Aug. 8, 2014, before his final season at Clemson with a degree in sociology.

FB/RB KHARI BLASINGAME

- > Blasingame enjoys playing the saxophone.
- > He originally started his Vanderbilt career at linebacker before transitioning to running back as a sophomore in 2016.
- > After his football career, Blasingame's goal is to become the CEO of a hospital or health care system. Once there, he wants to focus on improving health care outcomes for disadvantaged populations.
- ➤ He earned his undergraduate degree in medicine, health and society from Vanderbilt in 2017 and is working towards a master's degree in education, after playing his final collegiate season in 2018 as a graduate student.

C AARON BREWER

The Dallas, Texas, native competed in throws for the track and field team in high school

LS BEAU BRINKLEY

- > Brinkley's father, Mike, was an All-American defensive end and long snapper at Missouri Valley College. He taught Beau the skill of long snapping when he was just seven years old. Beau's football idol growing up was Kansas City Chiefs long snapper Kendall Gammon.
- ➤ Brinkley raced four-wheelers in the Extreme Dirt Track Racing Series while growing up in Missouri. He traveled the country competing in both motor cross and flat track competitions and won a flat track regional title in 2005.
- > As a true freshman at Missouri, he joined the team as a walk-on and improbably won the long-snapping job for both placekicks and punts in fall camp, despite his collegiate inexperience.

WR A.J. BROWN

- ➤ Brown was selected in the 19th round of the 2016 Major League Baseball Draft by the San Diego Padres as a centerfielder and he participated in the team's extended spring training program each summer from 2016-18.
- > He has a dog, Bentley Juan Brown, and runs an Instagram account for him @ bentleyjuan1.
- > During a pre-draft visit to San Francisco, Brown was able to link up and work out with Hall of Fame NFL receiver and fellow Mississippian Jerry Rice. Rice took Brown on the horse trail at Edgewood Park in Redwood City, known as one of Rice's training sites, where the pair ran hills as part of their work out. Brown's hometown Starkville, Miss., and Rice's hometown Crawford, Miss., are a 30-minute drive apart.

LB JAYON BROWN

- > Former Long Beach Poly and New England Patriots star Willie McGinest is a close friend of the Brown family.
- > Brown's younger brother, Joshua, is a defensive end at the University of Arizona, and his two older brothers also played college football. Jason played linebacker at Idaho, while Juwuan was a defensive lineman at Southern Oregon.
- ➢ He likes spending as much time as possible with his dogs, "a mutt named Lou" and a Rottweiler named Kali. He also enjoys puzzles and watching movies.

CB MALCOLM BUTLER

- > In February 2017, the production company Narrative Capital acquired the rights to the story of Butler for a film tentatively titled "The Secondary."
- > Following Butler's crucial goal line interception to seal Super Bowl XLIX, Patriots quarterback Tom Brady, who received a 2015 Chevrolet Colorado as part of his Super Bowl XLIX MVP Award, requested Chevrolet award the truck directly to Butler.
- > Prior to securing a rookie free agent tryout with the Patriots in 2014, Butler was operating the fryolator at a Popeye's restaurant.
- > Every offseason since 2015, Butler has hosted free skills and multi-sport experience camps in his hometown of Vicksburg, Miss., for 500 boys and girls in first through 12th grades.

S KEVIN BYARD

- > In July 2020, Byard was named the official spokesperson for the United Way of Greater Nashville. His first order of business was to participate in the organization's virtual Stuff the Bus school supply drive.
- ➤ In May 2020, Byard was able to accomplish a goal of helping to purchase his mother, Artina Stanley, her "forever home."
- > During the 2019 offseason, Byard hosted 200-plus youngsters at the inaugural Kevin Byard Football Camp at Ensworth School. He plans to hold the camp which was free every year.

- ➤ The Titans had an inside track in their scouting of Byard. Titans general manager Jon Robinson received glowing reports on Byard from his friend and MTSU recruiting coordinator Steve Ellis. When Robinson was a linebackers coach at Nicholls State, Ellis was one of his pupils, and the two remained close through the years. Additionally, Patrick Callaway, college scout for the Titans, was Byard's high school teammate.
- Byard says his football role models are Ed Reed, Brian Dawkins and Troy Polamalu.

OLB JADEVEON CLOWNEY (first name pronounced juh-DEV-ee-on)

- Attended South Pointe High School in Rock Hill, S.C., where he was named South Carolina's 2010 Mr. Football and lettered for the school's basketball team.
- Majored in African-American studies at South Carolina.

LB WILL COMPTON

- ➤ Prior to his first training camp as a rookie free agent, Compton typed out five personal goals in his iPad that he wanted to accomplish over the next five years. Although he truly never imagined being able to achieve each of the goals, he checked off all the boxes. They included playing a vital role for Washington, earning a starting spot, being named a captain, reaching a specific financial goal by age 27 and doing at least three speaking engagements a year despite no prior experience.
- > Compton is the co-founder of the popular podcast Bussin' With The Boys with teammate Taylor Lewan. The two friends host guests on an old Monte Carlo Budweiser bus and discuss any and everything.

OLB KAMALEI CORREA (pronounced KAH-mah-lay kor-AY-uh)

- > In the 2020 offseason, Correa incorporated boxing into his workout regimen to improve his hand and footwork.
- > Correa attended St. Louis School in Honolulu, Hawaii, where he played football for two seasons with former Titans teammate Marcus Mariota.
- Correa grew up a huge fan of the Green Bay Packers all the way from Honolulu, Hawaii.

DL JACK CRAWFORD

- Crawford was born in London, England and moved to the United States in 2005. He initially moved to the United States to pursue a career playing basketball.
- > It wasn't until 2006 that Crawford joined the football team at St. Augustine Prep (N.J.), where he found immediate success. During his senior season, he emerged as a standout, being rated the No. 15 defensive end in the nation by Scout.com.

DB DANE CRUIKSHANK (pronounced CROOK-shank)

- > Growing up a Southern California fan, his most memorable college football moment was playing the Trojans in the Coliseum. Cruikshank posted 10 tackles and one interception in the contest.
- > Cruikshank's nickname is 'Smoove.' He wore jersey No. 2 in high school, earning the nickname '2 Smoove,' which was then shortened to Smoove.
- > He lists owning his own business as a goal on his bucket list. He would one day like to open his own training facility.

WR COREY DAVIS

- > Davis' brother, Titus, played football at Central Michigan and was signed by the Chargers as a rookie free agent in 2015. Titus also spent time with the Jets, Bills and Bears.
- > One of Davis' favorite quotes is "Never die easy" by Walter Payton, who used the saying as the title to his autobiography.
- > Davis studied special education at Western Michigan.

OL NATE DAVIS

- > Growing up, Davis was 'always a pretty big kid.' He played on the offensive or defensive line during Pop Warner and estimates that in the fourth grade he weighed around 200 pounds.
- > Davis was invited to the 2019 Senior Bowl, which he credits for helping him during the draft process. He went head-to-head with defensive linemen from larger conferences, and as an athlete from a smaller conference, he credits his performance at the Senior Bowl for helping put his name into the conversation ahead of the draft.
- > Davis' father purchased him a fishing rod as a child and would take him to the pond near their home in Ashburn, Va., to fish and relax.
- > Davis is a car enthusiast who has a knack for identifying the year, make and model of a car. He lists his dream car as a Rolls-Royce.

DE MATT DICKERSON

- Dickerson's father, Clarence, played college football at Henderson State (Ark.).
- Dickerson has a twin sister named Megan.
- > Dickerson played football for the first time as a high school freshman.
- Dickerson majored in political science at UCLA.

G JAMIL DOUGLAS (first name pronounced juh-MILL)

- > Douglas was on the New England Patriots practice squad when the team won Super Bowl LI.
- > He graduated with a degree in in Criminal Justice and Criminology from Arizona State in 2013.
- ➤ Played tight end/H-back as a senior in high school after primarily being featured at left tackle during the early part of his high school career. He caught three passes for 79 yards and one touchdown and carried four times for 19 yards.

LB NICK DZUBNAR (pronounced duh-ZOOB-nar)

- > Dzubnar feels he was better at hockey than football in high school. He participated as a Junior Anaheim Duck in his youth.
- His brother-in-law is former Chargers tackle Cory Lekkerkerker.
- Earned a degree in construction management from Cal Poly San Luis Obispo.
- In high school, he was the senior class president and a four-year ASB member.

RB DARRYNTON EVANS

GAME PREVIEW

- ➤ At the NFL Scouting Combine in February, Evans raised money and brought awareness to ECANA (Endometrial Cancer Action Network for African- Americans) by getting pledges for every inch of his vertical leap. He raised more than \$3,200 with a vertical of 37 inches.
- ➤ Evans grew up with and went to high school with San Francisco 49ers running back Raheem Mostert, Tampa Bay Buccaneers safety D'Cota Dixon and Washington linebacker Cole Holcolmb. Mostert, who led the NFC champion 49ers in rushing in 2019 and was among the first to reach out to Evans on social media during the draft, tweeting three simple words: "We built different!"
- ➤ Evans got a head start on the Titans' playbook during his final season at Appalachian State. Every year, the Mountaineer coaches' study one NFL offense and incorporate some of its principles into their own playbook. It just so happened that App State chose the Titans prior to the 2019 season.
- > Evans earned a grade point average of 3.34 and was tabbed the Sun Belt's Top Scholar by Street & Smith magazine.
- ➤ Evans enjoys playing video games, particularly NBA2K, Call of Duty and Madden, solving Rubik's Cubes and producing music in his spare time.

LB RASHAAN EVANS

- > Upon being drafted by Tennessee, Evans was reunited with former Crimson Tide teammate Derrick Henry. Henry phoned Evans immediately after he was selected with the 22nd pick to congratulate him.
- \succ At Alabama, Evans shared the field with his brother, Alex, a member of the Crimson Tide spirit squad.
- > Growing up in rural Alabama, Evans would chase wild horses to work on improving his speed and athleticism.
- ➤ Evans' father, Alan, was a star running back at Auburn. Evans' mother, Chenavis, received four degrees from Auburn, including her doctorate. Evans' older sister was a cheerleader at Auburn, and despite the family ties including his cousins attending Auburn, Evans stuck with his gut and instead chose Alabama.
- > He has two pregame rituals. Evans prays before each game and pulls grass from the field early in pregame to get a feel for the turf.
- His nickname is 'Razor, because I cut up.'

TE ANTHONY FIRSKER (pronounced FERK-sir)

- > Firkser grew up playing basketball and both roller and ice hockey at elite levels and didn't begin playing football until his sophomore year of high school.
- > In the offseason, Firkser volunteers with his former high school football coach to help train and give advice to aspiring young football players in his hometown community of Manalapan, N.J.
- His brother, Josh, played football at Wagner College.

CB KRISTIAN FULTON

- > Fulton's older brother, Keith Fulton, played wide receiver at LSU. Kristian and Keith were teammates in 2018.
- > Fulton wears jersey No. 26 to fuel his competitive fire. "It just reminds me every day that I had eight corners selected before me," Fulton told the Official Titans Podcast. Two plus six equals eight, "So, if you add it up, it's a reminder for me every day."
- > Graduated in December of 2019 with a degree in sports administration from LSU.

K STEPHEN GOSTKOWSKI (pronounced gost-COW-ski)

> The Madison, Miss., native received an athletic scholarship to pitch for the University of Memphis baseball team coming out of high school. He also made the football team as a walk-on and finished his college career as the team's all-time leading scorer with 369 points.

RB DERRICK HENRY

- ➤ In high school, Henry broke the 51-year-old national high school rushing record with 12,124 yards after compiling 4,261 rushing yards as a senior.
- ➤ Henry sealed an Iron Bowl victory with an epic, career-best 271 rushing yards against the Tigers. He put the Crimson Tide on his back by carrying the ball a school-record 46 times. His 271 rushing yards were 11 more yards than Auburn had in total offense (260). He ended the game with 14 consecutive rushes to run out the clock.
- ➤ His late grandmother, Gladys Henry, helped raise him and played a key inspirational role in his development. In 2018, he fulfilled a promise to her and graduated from Alabama with his bachelor's degree. He has a portrait tattoo of her on his chest.
- \succ Gladys Henry nicknamed him "Shocka" as a baby because he "shocked the whole family" when he was born.
- > Henry has been growing out his hair since he was in elementary school.

DB AMANI HOOKER

➤ Hooker was named a finalist for Minnesota's Mr. Football in 2015, yet he had

- just two FBS scholarship offers. When the in-state university showed hesitancy after multiple workouts, Hooker knew he belonged at lowa saying, "love who loves me."
- > Amani's brother, Quinton, played basketball for North Dakota and helped take the team to the NCAA tournament his senior year. Quinton was Minnesota's Mr. Basketball in high school and currently plays basketball professionally in France.
- > In February 2019, Hooker helped crowdfund about \$1,200 for the Park Center high school football program through a Pledge-It campaign raising a dollar amount for every inch of his vertical jump at the NFL Scouting Combine. His 37-inch jump ranked fifth among safeties and equaled money for better equipment at his alma mater.

WR ADAM HUMPHRIES

- ➤ Humphries was originally a rookie tryout invitee with the Tampa Bay Buccaneers following the 2015 NFL Draft. Titans general manager Jon Robinson was a member of the Bucs player personnel department at the time and saw the 5-foot-11-inch wideout grind it out in practice and eventually earn a spot on the team's 53-man roster. "Humph came in as a tryout and won a spot on the 90-man roster," said Robinson. "He was a tough guy to cover all through training camp and he kept working and working and working. I've always had an affinity for him and liked his style. He's earned everything he's got."
- ➤ Clemson head football coach Dabo Swinney took a visit to Humphries' high school, Dorman, before the 2011 season to scout eventual signee Charone Peake during a basketball game. But once the game began, Swinney couldn't help but notice Dorman's 5-foot-11 point guard running the show. "I go watch a basketball game at Dorman High School to see Charone Peake, and I'm going, 'Dang, who's this point guard?" Swinney said. "And I've got Coach (Dave) Gutshall going, 'Well that's the best football player I've got on the team.' And I'm like, 'Really? We need to watch this guy a little bit.' He played corner, he played receiver, he played running back, he played quarterback. He was the best football player on the team. Adam Humphries was his name. I don't think he had any offers. So we offer the guy, 'Well, we're only offering the guy to get Charone Peake. No, no, no. We want Humphries."
- > Humphries maintains a friendship with former Clemson teammate DeAndre Hopkins.
- > After going down with an injury in the 2019 season, Humphries adopted a shiba inu puppy, Gigi, to keep him company.
- An avid golfer, Humphries is around a 7 handicap.
- > During the unique 2020 offseason, Humphries helped pass the time by playing video games. His main purpose was to connect with old friends from high school and college, and former teammates from the Buccaneers. He enjoys Fortnite and Rory McIlroy PGA Tour.

CB ADOREE' JACKSON

- > Jackson was a long jumper and sprinter on USC's track team in the springs of 2015 and 2016, winning the Pac-12 outdoor long jump title both years (and placing second in the Pac-12 100 meters in 2016) and earning All-American status both years after twice placing fifth in the NCAA long jump. He also placed 10th in the long jump during the U.S. Olympic Trials.
- ➤ Vianca Jackson, a survivor of breast cancer, served as the team's Honorary 12th Titan prior to the team's 2017 Breast Cancer Awareness Game (Oct. 16).
- > Jackson's father, Chris Jackson, is the ultimate grill master and can be found at Titans home games smoking turkey legs, Cornish hams, chicken, rabbits, alligator and frog legs for a pre-game tailgate among family and friends, as well as a postgame meal with players and coaches. He makes all of his own rubs and sauces and has been cooking since 1984.
- > Jackson, business partner James Moore, and Jay Levine co-founded Kor Media Entertainment (KME), a Los Angeles-based entertainment agency under the Warner Brothers Digital umbrella. Their tagline is "Where Creatives Come to Play" and their goal is to create culture relevance for both creators and brands through interactive and labs which a focus on gaming and esports.
- > Jackson is a Reese's Peanut Butter Cups enthusiast. He names creator Harry Burnett Reese as a historical person he would have loved to meet. "He's a genius. That's by far and away my favorite candy. I eat that like it ain't nothing."
- \succ Jackson watched the movie "Space Jam" continuously as a child to the point he memorized most of the movie.
- ➤ In May 2018, Jackson and his business partner James Moore paid for the burial costs of Jaylon McKenzie, an eighth-grade football player who was killed by a stray bullet. McKenzie, a St. Louis, Ill., native, grew up idolizing Jackson.

DB CHRIS JACKSON

- > A two-time state track champion in high school, Jackson runs a 4.47 second 40-yard dash. 'I still work out like a track athlete when I can,' Jackson said. 'I watch it a lot and keep up with it.'
- ➤ He has a love of cars that he attributes to his father and uncle, the latter of which does competitive drag racing. Jackson lists his top three cars as a 1969 Camaro, a 1984 Buick Grand National and a Ferrari F40.
- > Jackson was a two-time Florida state high school track champion in the 110-meter hurdles, and a runner-up in the 300 hurdles.

C BEN JONES

- ➤ Jones switched from jersey #61 to #60 prior to his senior season at Georgia, to honor his father, Steve, a former collegiate star, who was killed in a helicopter crash when he was 10 years old.
- > Jones' pregame ritual consists of walking barefoot on the field "to get a feel for the

- turf." The routine began before one game with his brother in high school and after enjoying success that night, it has continued ever since.
- > When he was 10 years old, Jones suffered a blow to the head with a baseball bat. The impact caused a blood clot to develop on his brain and fractured his skull. The injury kept him out of all athletic activity for a year.
- > In 2017, Jones established The Jones Mission Fund at The Community Foundation to provide at-risk youth with opportunities they might otherwise not have.
- > For the past three offseasons, Jones and his wife has hosted the annual Ben Jones Celebrity Clay Shoot. The three events combined have raised more than \$400,000 benefitting The Jones Mission Fund.
- > Jones hosts a free Friday Night Lights youth football camp in his native Alabama every June.
- > Jones sponsors a trip to a Titans game each fall for the seniors of his high school's football team in Alabama. The experience includes round trip transportation from his hometown, tickets, a private tailgate, swag bags, and a meet-and-greet with a tour of the Titans practice facility after the game with Jones.
- > Jones' brother, Clay, played baseball for the University of Alabama and then was drafted by the Detroit Tigers

DL DAQUAN JONES

- > Jones has a reputation as an upbeat, positive influence. "I've always had that positive mindset, even when things weren't as good," he says. "The guys laugh at me sometimes because I'm always smiling ... It's not that I'm happy all the time, but I just feel like in today's world, if you let anything get you down, it will. The smallest thing will turn into the biggest problem if you let it, so I just try my best to keep a positive mindset."
- > Jones majored in criminal justice at Penn State and spent a portion of his 2013 summer as an intern observing the Spring Township Police Department near State College.
- > Jones entered the Penn State program after being rated the second-best offensive lineman in the nation during his playing days at Johnson City High School. He switched to the other side of the ball and made an immediate impact as a true freshman.
- > Jones lists his father, Steve, as the most inspirational person in his life. Steve raised DaQuan as a single father and one of his father's greatest traits is that he works extremely hard in everything he does. Steve works as an executive chef at Cornell University.
- ➤ Jones is in the process of launching his own non-profit organization called "Create Your Legacy." In June 2019, he hosted the DaQuan Jones Create Your Legacy Football Camp for more than 100 kids ages 11-18 at Johnson City (N.Y.) High School.
- > Jones has four dogs, one of which he named Titan.

CB JOHNATHAN JOSEPH

- > Joseph established the Johnathan Joseph Foundation in December 2012 to create and support programs that emphasize character development, to promote academic excellence and to support and create initiatives for disadvantaged youth from single-parent homes.
- \succ Joseph holds an annual football camp at Northwestern High School for youth in his hometown of Rock Hill, S.C.
- > Joseph annually hosts "Operation Backpack" to offer students in Rock Hill, S.C. new backpacks for the upcoming school year.
- > During the 2017 season, Joseph donated \$5,000 per interception, \$1,000 for every pass defensed and \$250 per tackle to Habitat for Humanity in Houston for Hurricane Harvey relief.
- > Joseph's father, John, worked at a cotton mill for over 30 years taking just one sick day over that timespan. He credits his father for molding him into the man he is today and instilling core values.

DB JOSHUA KALU (pronounced kuh-LOO)

- > In the 2020 offseason during the COVID-19 pandemic, Kalu spent time giving back to his hometown of Houston, Texas. He partnered with local restaurants and hand-delivered free meals to healthcare workers fighting the pandemic.
- ➤ Kalu was heavily involved in the Lincoln community while at Nebraska. He was named to the Brook Berringer Citizenship Team and the Tom Osborne Citizenship Team as a sophomore, junior and senior for his work with Make-A-Wish, NFL Fuel Up to Play 60, the Souper Bowl of Caring, Husker Heroes and Husker Hotline, as well as local hospital and school outreach events.
- > He earned his degree in child, youth and family studies in December of 2017, finishing his undergraduate work in 3 1/2 years.

T DENNIS KELLY

- > Kelly went back to school during the 2014 offseason to earn his degree in organizational leadership from Purdue, and in May 2019, Kelly received his MBA from the Kelley School of Business at Indiana University.
- > Kelly is an avid professional wrestling fan that does not let the opportunity pass him by whenever a live WWE show is in town. He lists the Undertaker as the one person in the world he would like to have dinner with.
- > Kelly's brother, Tim, played football at Eastern Illinois and is currently the offensive coordinator for the Houston Texans.
- > Kelly's favorite football player growing up was former Titans great Jevon Kearse.
- ➤ Kelly claims that the biggest influence on his life and career has been his entire family. "We're a Southside [Chicago] Irish family, so we share a really tight bond and they've inspired me to get to where I am today."

P BRETT KERN

- ➤ Kern's father, Cal, is a former professional soccer goalie.
- > Kern is an avid golfer that sports a +1 handicap. He picked the game up late in his high school years and caddied for three summers at Inverness Golf Club while in college.
- Kern played basketball and was a long jumper and high hurdler in high school.

OLB HAROLD LANDRY III

- > Landry could have entered the NFL Draft following his 16.5-sack junior season at Boston College. However, he chose to stay in school and received his degree in communications in December 2017.
- Landry enjoys traveling. One of his favorite getaways is Destin, Fla.
- ➤ He and his son, Greyson, share the same June 5 birthday.
- ➤ Landry's 26 career sacks at Boston College were exceeded in school history by only Mathias Kiwanuka (37.5 from 2002-05).
- ➤ In 2016, he set a Boston College record and led the nation with 16.5 sacks. His seven forced fumbles also ranked first nationally.

T TAYLOR LEWAN (pronounced leh-WAHN)

- > Lewan is the co-founder of the popular podcast Bussin' With The Boys with teammate Will Compton. The two friends host guests on an old Monte Carlo Budweiser bus and discuss any and everything.
- > Lewan owns a taxidermied beaver named Steve. The fedora-donning stuffed rodent, who was a gift from Lewan's wife, Taylin, makes appearances around the Titans locker room, often appearing at the locker of an unsuspecting rookie.
- > Lewan chose to wear jersey number 77 at Michigan and then at the pro level because of the legacy of Wolverine tackles who have donned the number, including Jake Long and Jon Jansen.
- > Lewan has a mustache tattooed on his right index finger and a stick figure tattooed on the outside edge of his right hand that he calls his "right-hand man."
- > One of Lewan's close friends is former Carolina Panthers defensive end Craig Roh. The two played together as high school seniors and then went to Michigan at the same time.
- > At the 2014 NFL Scouting Combine, Lewan ran the 40-yard dash in 4.87 seconds, beating all other offensive linemen in his class and clocking the fourth-fastest time among offensive linemen from 2010-14. He also ranked among the top offensive linemen at the 2014 combine in the broad jump (first at nine feet, nine inches), vertical jump (tied for third at 30.5 inches) and three-cone drill (fourth at 7.39 seconds).

LB DAVID LONG JR.

- > David's father, David Sr., is a former professional boxer who went 12-5-2 as a heavyweight. He once fought future world champ Deontay Wilder.
- ➤ During the offseason, Long still uses on-the-bell, three-minute-round boxing training to focus on his mental awareness. In 2018, Long Jr. went into the ring with headgear against his old man for the first time. They went for three 90-second rounds. "He busted up my lip, but it was fun," Long Jr. says. "He was really iffy that I knew how to throw my hands for real. It was just jabs, but it's grown-man strength."
- Long was a high school teammate of safety Mike Edwards, who was drafted by the Tampa Bay Buccaneers in the third round of the 2019 NFL Draft.

DT ISAIAH MACK

- > For part of his time at Chattanooga, Mack's position coach was former Titans and Mocs defensive lineman Tony Brown.
- > Mack is extremely close with his mother, Sequoyah, who calls him 'D' because his middle name is Dwight.
- > Mack's mother is a nurse and he initially majored in nursing at Chattanooga. He switched to criminal justice after taking a course in violence against women as a freshman
- \succ He lists his favorite hobby as 'going mudding' in his pickup truck, and also enjoys hunting, fishing and cooking

CB CHRIS MILTON

- > Milton is related to former NFL running back Tashard Choice, who played six seasons (2008-2013) in the NFL with the Dallas Cowboys, Washington, Buffalo Bills and Indianapolis Colts.
- > Milton had the opportunity to learn from Pro Football Hall of Famer Champ Bailey. Their families were close, and when Milton was getting ready for the NFL, he reached out to Bailey for tips. They trained together during the weeks leading up to the draft. Now if he ever has questions, he still reaches out to the legendary cornerback.
- > Milton enjoys fishing in his free time and when he is not playing or training for football he feels like a full-time fisherman on the water.

C DANIEL MUNYER

- > As a senior at Colorado, Munyer was awarded the department of communication's Academic Leadership Award for his dedication to learning and strong positive presence in the classroom.
- > He earned his degree in communication, with a certificate in digital media from Colorado in December 2014. He was named to the honorable mention Pac-12 All-Academic Team as a redshirt freshman, sophomore and junior.
- ➤ He enjoys fishing, hiking, playing video games, handing out with friends and watching movies and lists the best movie he has seen recently as the Book of Eli.

PLA

TEAM NOTES

GAME PREVIEW

PLAYER NOTES

MEDIA

DL LARRELL MURCHISON

- > Murchison grew up working with his mother at her restaurant in Elizabethtown called Glenda's Just Desserts and Lunch Counter, which she has owned for 10 years. He would work doing whatever needed to be done - mopping floors, sweeping, waiting tables and taking orders. "Everything is good, but if you go, I'd say start with the fried pork chops, mac and cheese and cabbage."
- Murchison loves everything music and enjoys playing the drums. His dad played drums in the church when he was younger, and he just followed in his footsteps.

RB SENORISE PERRY (first name pronounce suh-nah-RISS)

- Perry wasn't among the rookie free agents signed in the days following the 2014 NFL Draft. He hit the tryout circuit and hoped to make an impression. Perry was one of two players signed by the Chicago Bears after a May tryout. He excelled on special teams in the preseason games and sealed his 53-man roster spot as an undrafted
- Perry excelled in track and field as a high school senior, winning the Georgia state titles in the 100 meters and long jump.
- > Perry's hobbies include photography, and he has a desire to learn how to deep sea fish.

TE MYCOLE PRUITT

- > The name MyCole has a unique origin. Pruitt's mother's name is Colette. Cole means "people's victory" in Greek baby names. She named him MyCole for My-Victory. MyCole is his mother's victory.
- Named best tight end in Missouri Valley Football Conference history as part of the MVFC's 30-year anniversary celebration.
- > Pruitt graduated in December 2014 with a bachelor's degree in industrial technology from Southern Illinois.
- Pruitt attended the same high school as former NFL wide receiver Jeremy Maclin.

WR KALIF RAYMOND

- > Raymond was a dual-sport collegiate athlete, competing in football as well as track and field during his senior season at Holy Cross. He placed second in the 100-meter dash at the 2015 New England Outdoor Championship with a time of 10.71 seconds.
- > Raymond received little interest from college football programs when he was a student at Greater Atlanta Christian (Ga.) High School, partly due to a serious injury he suffered as a senior. Undeterred, he began sending emails to colleges with football programs with high academic standards. The only schools to respond were Lehigh, Georgetown and Holy Cross, and he chose the latter.
- ➤ In preparation for the 2016 NFL Draft, Raymond, who was not invited to the NFL Scouting Combine, was allowed to participate in Harvard's pro day since Holy Cross did not host a pro day.

OLB DERICK ROBERSON

- Roberson enjoys painting on and designing sneakers and cleats.
- > Roberson is unsure how many tattoos he has at this point, but he has drawn and designed some of the ones he has inked on his body.

G RODGER SAFFOLD III

- > Saffold is the owner of competitive "Call of Duty" and "Fortnite" teams called Rise Nation. He invested in the video game industry in April 2014.
- ➤ His father, Rodger II, played football at the University of Iowa in the mid- 1970s.
- Rodger and his wife Asia grew up on the same street as eight-year olds in Ohio. The childhood friend's romance didn't begin until quite awhile later when the two reconnected on Facebook during Saffold's second-year with the Rams.

T TY SAMBRAILO

- > Sambrailo is an avid skier who as a youth earned USSA titles in the slalom, giant slalom and super-G events for his age group.
- > Sambrailo's dad, Mark, graduated from the University of Colorado, where he was a pole vaulter, his brother, Erik, also is a CU graduate and competed as a skier in the Junior Olympics, his sister, Kiersten, played volleyball at Oregon State, and his grandfather, Bill Sambrailo, played football at Santa Clara, helping the team to a berth in the Orange Bowl.

DT JEFFERY SIMMONS

- > During college Simmons was a two-time member of the SEC Academic Honor
- > Simmons' brother, Dylan Bradley, played football at Southern Miss and then spent time with the Minnesota Vikings. His uncle, Jason Hatcher, played 10 total seasons with the Dallas Cowboys and Washington.
- Away from football, Simmons enjoys fishing and spending time outdoors.

TE JONNU SMITH (first name pronounced JAH-new)

- Smith competed in weightlifting, finishing second in the county in the 219-pound weight class in high school at West Port.
- Smith credits his mother, Karen, for his successes. Jonnu's father passed away as a result of a tow truck accident when he was four years old and his mother raised all six children by herself. "My mother is my rock. It was tough, but we always got what we needed—not necessarily what we wanted all the time—but what we needed. She was so strong all the time.'

- > Smith endured a lot of challenges as a youngster in Philadelphia and after his brother was arrested and one of his friends was killed on the streets, a decision needed to be made. His family didn't have the financial means to just uproot, so for his own safety Jonnu moved in with his mother's sister and brother-in-law, Darla and Mike Kirkland, in Ocala, Fla. He started playing high school football and even though he was far from a touted recruit, he earned a scholarship to Florida International where his play took off.
- Smith's best friend Willie "Quasim" Jefferson tragically died from a gun shot in October 2016. Jonnu gave his son the middle name Quasim in honor of him.

CB TYE SMITH

- In 2018, Smith began hosting the annual "Simple Greatness" youth football clinic at St. Augustine University in his hometown of Raleigh, N.C. Smith says Simple Greatness to him means, "It can't be measured. It means heart, dedication. It's all the intangibles that we as a society overlook because we look so much at things we
- > Smith enjoys volunteering his free time in the community and he helped raise money for Habitat for Humanity in 2018 with a bowling event and kids field day activity in his hometown of Raleigh, N.C.
- He has his own website, www.simplegns.com.

TE GEOFF SWAIM

- Two-time member of the Big 12 Commissioner's Honor Roll.
- Brother, Mycal, also attended Butte College and then played safety at Eastern Michigan (2012-13) before signing as a free agent with the Tampa Bay Buccaneers following the 2014 NFL Draft.

QB RYAN TANNEHILL

- > Ryan founded the Tannehill's A.C.E.S. (Achieving Community Educations Success) program with wife, Lauren, which consisted of 17 sophomores from American Senior High School and is focused on awarding scholarships to the participating students who strive for good grades and took on an active role in their community by hosting monthly events to reward the students and help them give back to the community.
- > Ryan's father, Tim, played wide receiver at Texas Tech from 1985-87.

S KENNY VACCARO

- Vaccaro traveled to Kenya during the 2016 offseason with former Texas and Saints teammate Alex Okafor and is involved in community and fundraising efforts to construct a school in the region.
- ➤ Vaccaro's uncle, A.J. Johnson, played for Washington (1989-94), helping them to Super Bowl XXVI win before spending a season with the San Diego Chargers (1995).
- Vaccaro founded the Kenny Vaccaro Foundation to provide economically challenged students with literacy and education resources so that they can achieve academic excellence, develop confident personal skills, and make positive decisions to avoid high risk behavior.

TISAIAH WILSON

- Wilson enjoys watching cartoons, and he has a particular fondness for "SpongeBob SquarePants." "I can really dissect it deeply and learn a lot from it," he says.
- Wilson is comfortable working in the kitchen, dishing out everything from French toast to mac and cheese and collard greens to his family. He was employed at a summer camp for three summers in high school, spending much of that time in the camp kitchen
- One of his rituals is eating an ice cream sundae the night before every game.
- Wilson welcomed the opportunity to begin his career in Music City. He listens to a diverse range of music, listing Travis Scott, Brantley Gilbert, Aretha Franklin and Mötley Crüe as a sampling of his many favorites.
- > Prior to being drafted by the Titans, Wilson, a video game enthusiast, would choose the Titans when he played Madden NFL because of Derrick Henry. "You can't stop him," Wilson says.

QB LOGAN WOODSIDE

- In his free time, Woodside enjoys playing golf and fishing in his home state of
- His hometown of Frankfort, Ky., is a three-hour drive from Nashville.
- > During the 2019 offseason, Woodside played for the Alliance of American Football League's San Antonio Commanders. In seven AAF games, he completed 116 of 201 passes for 1,385 yards and seven touchdowns.

GAME PREVIEW



All media availabilities will take place via video conferencing unless otherwise noted.

15 Tuesday	16 Wednesday	17 Thursday	18 Friday	19 Saturday	20 Sunday	21 Monday
TBA Mike Vrabel Press Conference	11 a.m. Mike Vrabel Press Conference 11:15 a.m12 p.m. Ryan Tannehill, additional players available 12:20 p.m. Practice (stretch, individual periods open to media) TBA Conference call for Nashville media with Jaguars coach Doug Marrone	8:40-9:10 a.m. Coordinators available 11 a.m. Mike Vrabel Press Conference 11:15 a.m12 p.m. Derrick Henry, additional players available 12:20 p.m. Practice (stretch, individual periods open to media)	11.a.m. Mike Vrabel Press Conference 11:15 a.m12 p.m. Select players available 12:20 p.m. Practice (stretch, individual periods open to media)	No Access	Titans vs. Jaguars Noon CDT Nissan Stadium	TBA Mike Vrabel Press Conference

TITANS RADIO AFFILIATES

Titans Radio brings football to fans across the Mid-South in one of the NFL's largest radio networks, including Nashville flagship 104.5 The Zone.

Play-by-play announcer Mike Keith connection with pro football across the Mid-South dates back to 1996, a year before the Oilers arrived in Tennessee, and he became the "Voice of the Titans" in 1999. Former Titans assistant coach and NFL head coach Dave McGinnis began serving as Titans Radio's color analyst in 2017, while Titans Radio gameday host Rhett Bryan's involvement with the broadcast dates back to 1997. Jonathan **Hutton** has been a member of the Titans Radio gameday crew since 2014, while Amie Wells has been reporting on the sidelines since 2018.

TITANS RADIO AFFILIATES:

Flagship				Tri-Cities
Nashville	WGFX	FM	104.5	Union City
_				Waverly
Tennessee				
Camden	WRJB	FM	95.9	Winchester
	WFWL	AM	1220	
Centerville	WNKX	FΜ	96.7	<u>Alabama</u>
Chattanooga	WGOW	FΜ	102.3	Birminghan
		AM	1150	Florence
Clarksville	WKFN	AM	540	Huntsville
		FΜ	104.1	
Cleveland	WCLE	FΜ	104.1	Huntsville
Columbia	WMCP	AM	1280	
Cookeville	WKXD	FM	106.9	Scottsboro
Fayetteville	WYTM	FM	105.5	
Jackson	WZDQ	FM	102.3	Kentucky
Knoxville	WOKI	FM	98.7	Benton
Lawrenceburg	WTNX	FM	106.7	Bowling Gr
Lebanon	WANT	FM	98.9	Cadiz
Lebanon	WCOR	AM	1490	Elizabethto
Lewisburg	WJJM	FM	94.3	
Manchester	WMSR	FM	107.9	Hardinsbur
		AM	1230	Henderson
Memphis	WMFS	FM	92.9	
		AM	680	Madisonvill
Memphis	WMC	AM	790	Owensboro
Morristown	WCRK	FM	105.7	
Nashville	WGFX	FM	104.5	Paducah
Pulaski	WKSR	FM	100.9	
		AM	1420	

Tri-Cities	WXSM	AM	640
Union City	WQAK	FM	105.7
Waverly	WQMV	FM	93.5
,		AM	1060
Winchester	WCDT	AM	1340
Alabama			
Birmingham	WJOX	FM	94.5
Florence	WQLT	FM	107.3
Huntsville	WUMP	AM	730
		FM	103.9
Huntsville	WVNN	AM	770
		FM	92.5
Scottsboro	WWIC	AM	1050
Kentucky			
Benton	WCBL	AM	1290
Bowling Green	WPTQ	FM	105.3
Cadiz	WKDZ	FM	106.5
Elizabethtown	WIEL	FM	106.1
		AM	1400
Hardinsburg	WXBC	FM	104.3
Henderson	WSON	AM	860
		FM	96.5
Madisonville	WWKY	FM	97.7
Owensboro	WVJS	FM	92.9
		AM	1420
Paducah	WPAD	FM	99.5
		AM	1560

MVCM

MEDIA CONTACT INFORMATION

Titans Practice Facility/Training Camp Site: Saint Thomas Sports Park 460 Great Circle Road

Nashville, TN 37228

Nissan Stadium:

One Titans Way Nashville, TN 37213

Media-Only Website/Credential Application:

www.TennesseeTitans.com/media/credentials (username and password available through Titans media relations)

Phone:

(615) 565-4000 (main)

(615) 565-4100 (media relations)

(615) 565-4200 (ticket office)

Titans Media Relations:

Robbie Bohren | Senior Director of Communications

(615) 565-4101 | rbohren@titans.nfl.com

Dwight Spradlin | Assistant Director of Media Relations

(615) 565-4102 | dspradlin@titans.nfl.com

Jared Puffer | Media Relations Manager

(615) 565-4107 | jpuffer@titans.nfl.com

Kate Guerra | Team Publicist

(615) 565-4139 | kguerra@titans.nfl.com

Kim Smith | Media Relations Coordinator

(615) 565-4103 | ksmith@titans.nfl.com

Arden Shirley | Media Relations Seasonal Assistant

(615) 565-4123 | ashirley@titans.nfl.com



Click to access the 2020 Titans Media Guide

TITANS TV RATINGS

2020 Titans television ratings in the Nashville market:

Date/Opponent	Day/Time	Network	Rating/Share	Rank
9/14 at Den	Mon. 9:20 p.m.	ESPN/WZT	V TBA	TBA
9/20 vs Jax	Sun. noon	CBS	-	-
9/27 at Min	Sun. noon	CBS	-	-
10/4 vs. Pit	Sun. noon	CBS	-	-
10/11 vs Buf	Sun. noon	CBS	-	-
10/18 vs Hou	Sun. noon	CBS	-	-
11/1 at Cin	Sun. noon	CBS	-	-
11/8 vs Chi	Sun. noon	FOX	-	-
11/12 vs Ind	Thu. 7:20 p.m.	FOX/NFLN	-	-
11/22 at Bal	Sun. noon	CBS	-	-
11/29 at Ind	Sun. noon	CBS	-	-
12/6 vs Cle	Sun. noon	CBS	-	-
12/13 at Jax	Sun. noon	CBS	-	-
12/19-20 vs Det	TBD	TBD	-	-
12/27 at GB	Sun. 7:20 p.m.	NBC	-	-
1/3 at Hou	Sun. noon	CBS	-	-
2020 Regular Seas	on Average		-/-	

Note: One rating point is equal to 10,218 TV homes in the Nashville television market

Previous yearly Titans television ratings in the Nashville market (regular season only):

Dta/Shr

Sassan

Dta/Shr

Jeas	on Rig/on	Season	IXIG/OIII	Season	IXIG/OIII	
2019	24.1/44	2012	23.5/39	2005	21.8/42	
2018	22.7/39	2011	27.7/46	2004	26.5/48	
2017	19.9/35	2010	30.2/50	2003	33.4/57	
2016	22.0/38	2009	30.9/50	2002	26.8/49	
2015	21.3/37	2008	32.4/55	2001	24.5/42	
2014	20.7/36	2007	28.6/49	2000	29.1/50	
2013	25.0/41	2006	23.0/42	1999	19.8/35	

FREE LIVE ONLINE STREAMING

Local & Primetime Games Only

Watch Titans games live for free in the official Titans Mobile App (iOS & Android) and on TennesseeTitans.com mobile web.

Primetime and nationally televised games are free and available to anyone located in the United States. Local market games are restricted. Please check local TV listings for availability.

Be sure to "Allow Location Access" if and when prompted to access the live stream.

For more information, **CLICK HERE**.

DOWNLOAD THE TITANS MOBILE APP

Geographic and device restrictions apply. Local & primetime games only. Data charges may apply.

TITANS ON THE AIR

Programs listed for the Nashville market. Outside of Nashville, check local listings for Titans Radio and "Titans All Access" stations and times.

MONDAYS

Radio

"The Mike Vrabel Show" | 6-7 p.m. | Titans Radio/104.5 The Zone TUESDAYS

Radio

"Titans Tonight" with Keith Bulluck | 6-7 p.m. | Titans Radio/104.5 The Zone

"The Mike Vrabel Show" | 6:30-7 p.m. | WKRN News 2

WEDNESDAYS

Radio

"Mac Talk" with Dave McGinnis | 6-7 p.m. | 104.5 The Zone

T۱

"Titans Blitz" with Eddie George | 6:30-7 p.m. | MyTV 30

SATURDAYS

TV

"Titans All Access" | 11:30 a.m.-noon | FOX 17

SUNDAYS

ΤV

Dta/Shr

"Titans All Access" | 10:30-11 a.m. | FOX 17

Radio (Noon Kickoff)

"Countdown to Kickoff" | 10-11 a.m. | 104.5 The Zone

"Titans Countdown" | 11 a.m.-12 p.m. | Titans Radio/104.5 The Zone

"Titans Postgame Show" | 3-5 p.m. | 104.5 The Zone

THE OTP: OFFICIAL TITANS PODCAST

Hosted by **Mike Keith** and **Amie Wells**, The OTP features contributions from TennesseeTitans.com senior writer/editor **Jim Wyatt**, Titans Radio analyst **Dave McGinnis** and various Titans players and guests each week throughout the season. The OTP is available at <u>TennesseeTitans.com/podcasts</u>.

TITANS ALL ACCESS

The Titans' 30-minute, official magazine-style TV show returns for its 18th season in 2020. **Mike Keith** and **Amie Wells** co-host the show, joined by Titans general manager **Jon Robinson**.

Titans All Access features a variety of longform stories every week. The show always reviews and previews Titans games, but also shares on-and-



off-field stories about the players, coaches and their families. Other Titans All Access staples include one-on-one chats with players and exclusive insight from Robinson, plus Titans news from TennesseeTitans.com senior writer/editor **Jim Wyatt**.

Titans All Access is shown locally on Nashville's FOX 17 Saturdays at 11:30 a.m. and Sundays at 10:30 a.m. It also airs in Nashville on CW 58 and on MyTV 30.

 $\label{thm:constraint} \mbox{Titans\,All\,Access\,also\,has\,affiliates\,in\,Memphis,\,Knoxville,\,Chattanooga,\,Jackson,\,Huntsville\,\,and\,\,Paducah.}$

2020 Season

Opp.

at Den

Week

AFC DEFENSE

Rush

7T

Tot

7

Pass

9

2020 NFL DIVISIONAL STANDINGS AFC East W Pct Home Road Div Conf **New England Patriots** 1 0 0 1.000 1-0 0-0 1-0 1-0 **Buffalo Bills** 1 0 0 1.000 1-0 0-0 1-0 1-0 New York Jets 0 1 0 0.000 0-0 0-1 0-1 0-1 Miami Dolphins 0 1 0 0.000 0 - 00-1 0-1 0 - 1W AFC North Pct Div Conf Home Road **Baltimore Ravens** 1 0 0 1.000 1-0 0-0 1-0 1-0 0 Pittsburgh Steelers 1 0 1.000 0-0 1-0 0-0 0-0 Cincinnati Bengals 0 1 0 0.000 0-1 0-0 0-0 0-1 Cleveland Browns 0 1 0 0.000 0-0 0-1 0-1 0-1 **AFC South** W T Pct Home Road Div Conf Tennessee Titans 1 0 0 1.000 0-0 1-0 0-0 1-0 0 1.000 Jacksonville Jaguars 1 0 1-0 0-0 1-0 1-0 0 1 0 0.000 0-0 0-1 0-0 0-1 Houston Texans 0 0.000 0-1 0-1 0-1 Indianapolis Colts 0 1 0-0 **AFC West** W Т Pct Road Div Conf Home Kansas City Chiefs 1 0 0 1.000 1-0 0-0 0-0 1-0 Los Angeles Chargers 0 0 1.000 0-0 1-0 0-0 1-0 Las Vegas Raiders 0 0 1.000 0-0 1-0 0-0 0-0 0 Denver Broncos 1 0 0.000 0-1 0-0 0-0 0-1

NFL OFFENSE

Rush

14

Pass

12

Tot

12T

NFC East	W	L	Т	Pct	Home	Road	Div	Conf
Washington Football Team	1	0	0	1.000	1-0	0-0	1-0	1-0
New York Giants	0	1	0	0.000	0-1	0-0	0-0	0-0
Dallas Cowboys	0	1	0	0.000	0-0	0-1	0-0	0-1
Philadelphia Eagles	0	1	0	0.000	0-0	0-1	0-1	0-1
NFC North	W	L	Т	Pct	Home	Road	Div	Conf
Chicago Bears	1	0	0	1.000	0-0	1-0	1-0	1-0
Green Bay Packers	1	0	0	1.000	0-0	1-0	1-0	1-0
Minnesota Vikings	0	1	0	0.000	0-1	0-0	0-1	0-1
Detroit Lions	0	1	0	0.000	0-1	0-0	0-1	0-1
NEO O d	W	L	Т	Pct	Home	Road	Div	Conf
NFC South	V V			1 01	HOHIC	Noau	וטוע	COIII
New Orleans Saints	1	0	0	1.000	1-0	0-0	1-0	1-0
New Orleans Saints	1	0	0	1.000	1-0	0-0	1-0	1-0
New Orleans Saints Carolina Panthers	1	0	0	1.000 0.000	1-0 0-1	0-0 0-0	1-0 0-0	1-0 0-0
New Orleans Saints Carolina Panthers Atlanta Falcons	1 0 0	0 1 1	0 0 0	1.000 0.000 0.000	1-0 0-1 0-1	0-0 0-0 0-0	1-0 0-0 0-0	1-0 0-0 0-1
New Orleans Saints Carolina Panthers Atlanta Falcons	1 0 0	0 1 1	0 0 0	1.000 0.000 0.000	1-0 0-1 0-1	0-0 0-0 0-0 0-1	1-0 0-0 0-0	1-0 0-0 0-1
New Orleans Saints Carolina Panthers Atlanta Falcons Tampa Bay Buccaneers	1 0 0 0	0 1 1 1	0 0 0	1.000 0.000 0.000 0.000	1-0 0-1 0-1 0-0	0-0 0-0 0-0 0-1	1-0 0-0 0-0 0-1	1-0 0-0 0-1 0-1
New Orleans Saints Carolina Panthers Atlanta Falcons Tampa Bay Buccaneers NFC West	1 0 0 0	0 1 1 1	0 0 0 0	1.000 0.000 0.000 0.000 Pct	1-0 0-1 0-1 0-0 Home	0-0 0-0 0-0 0-1	1-0 0-0 0-0 0-1	1-0 0-0 0-1 0-1
New Orleans Saints Carolina Panthers Atlanta Falcons Tampa Bay Buccaneers NFC West Arizona Cardinals	1 0 0 0 W	0 1 1 1 L	0 0 0 0 T	1.000 0.000 0.000 0.000 Pct 1.000	1-0 0-1 0-1 0-0 Home 0-0	0-0 0-0 0-0 0-1 Road	1-0 0-0 0-0 0-1 Div	1-0 0-0 0-1 0-1 Conf 1-0
New Orleans Saints Carolina Panthers Atlanta Falcons Tampa Bay Buccaneers NFC West Arizona Cardinals Seattle Seahawks	1 0 0 0 W 1 1	0 1 1 1 L 0 0	0 0 0 0 T 0	1.000 0.000 0.000 0.000 Pct 1.000 1.000	1-0 0-1 0-1 0-0 Home 0-0 0-0	0-0 0-0 0-0 0-1 Road 1-0	1-0 0-0 0-0 0-1 Div 1-0 0-0	1-0 0-0 0-1 0-1 Conf 1-0

NFL DEFENSE

Rush

13T

Tot

11

Pass

14

TITANS OFFENSIVE AND DEFENSIVE RANKINGS BY THE WEEK AND BY THE SEASON

Pass

4

2020 Season

Opp.

at Den

Week

AFC OFFENSE

Rush

7

Tot

3T

•	at Don	121	1-7	12	01	,	-	i al Deli		101				•
2	Jax							2 Jax						
3	at Min							3 at Min						
4	Pit							4 Pit						
5	Buf							5 Buf						
6	Hou							6 Hou						
7	Bye							7 Bye						
8	at Cin							8 at Cin						
9	Chi							9 Chi						
10	Ind							10 Ind						
11	at Bal							11 at Bal						
12	at Ind							12 at Ind						
13	Cle							13 Cle						
14	at Jax							14 at Jax						
15	Det							15 Det						
16	at GB							16 at GB						
17	at Hou							17 at Hou						
Final r	egular se	ason offe	ensive te	am rankir	igs:			Final regular se	ason def	ensive te	am ranki	ngs:		
Titans i	in 2019	12	3	21	5	2	9	Titans in 2019	21	12	24	11	7	13
Titans i	in 2018	25	7	29	11	3	14	Titans in 2018	8	18	6	5	8	4
Titans i	in 2017	23	15	23	9	8	11	Titans in 2017	13	4	25	5	1	12
Titans i	in 2016	11	3	25	5	2	11	Titans in 2016	20	2	30	11	1	16
Titans i	in 2015	30	25	25T	16	10	14	Titans in 2015	12	18	7	8	12	3
Titans i	in 2014	29	26	22	14	14	11	Titans in 2014	27	31	15	16	15	9
Titans i	in 2013	22	14	21	11	7	11	Titans in 2013	14	20	11	8	8	6
Titans i	in 2012	26	21	22	12	10	11	Titans in 2012	27	24	26	15	11	14
Titans i	in 2011	17	31	12	8	16	5	Titans in 2011	18T	24	14	11	11	10
Titans i	in 2010	27	17	25	15	10	13	Titans in 2010	26	20	29	13	10	14
Titans i	in 2009	12	2	23	6	2	10	Titans in 2009	28	11T	31	14	5T	16
Titans i	in 2008	21	7	27	10	3	12	Titans in 2008	7	6	9	3	3	4
Titans i	in 2007	21	5	27	10	3	14	Titans in 2007	5	5	10	4	3	9
Titans i	in 2006	27	5	30	12	3	15	Titans in 2006	32	30	27	16	15	15
Titans i	in 2005	17	23	9	10	12	5	Titans in 2005	19	22	17	10	11	7
Titans i	in 2004	11	14	10	6	10	5	Titans in 2004	27	18	26	13	11	12
Titans i	in 2003	8	26	5	4	14	3	Titans in 2003	12	1	30	9	1	15
	in 2002	17	11	20	9	7	11	Titans in 2002	10	2	25	5	2	13
Titans i		8	12	8T	5	8	4	Titans in 2001	25	5	31	15	3	16
	in 2000	14	7	16	8	6	8	Titans in 2000	1	3	1	1	2	1
Titans i		13	13	13T	6	9	5T	Titans in 1999	17	10	25	12	6	15

TENN	ESS	EE T	ITAN	15 0	FFEN	ISIV	E AN	ID D	EFEN	ISIV	E ST	ATS,	199	19-2	019	(REC	BULA	R S	EASC	נאכ	
								1999	-2019 TI	TANS - 9	OFFENS	E									
OFFENSE	2019	2018	2017	2016	2015	2014	2013	2012	2011	2010	2009	2008	2007	2006	2005	2004	2003	2002	2001	2000	1999
GAMES (Won-Lost)	9-7	9-7	9-7	9-7	3-13	2-14	7-9	6-10	9-7	6-10	8-8	13-3	10-6	8-8	4-12	5-11	12-4	11-5	7-9	13-3	13-3
FIRST DOWNS	317	289	290	322	298	258	311	260	281	252	288	268	306	261	279	308	310	312	288	299	294
Rushing	104	106	97	115	66	75	103	70	71	73	115	108	118	105	72	85	84	112	87	107	109
Passing	177	156	157	175	195	159	172	166	185	155	154	143	171	133	191	200	211	182	179	167	167
Penalty	36	27	36	32	37	24	36	24	25	24	19	17	17	23	16	23	15	18	22	25	18
YDS GAINED (tot)	5,805	4,998	5,024	5,728	4,988	4,859	5,390	5,010	5,361	4,834	5,623	5,018	4,987	4,810	5,122	5,487	5,501	5,272	5,352	5,350	5,296
Avg per Game	362.8	312.4	314.0	358.0	311.8	303.7	336.9	313.1	335.1	302.1	351.4	313.6	311.7	300.6	320.1	342.9	343.8	329.5	334.5	334.4	331.0
RUSHING (net)	2223	2,023	1,833	2,187	1,485 92.8	1,447	1,894	1,687	1,438 89.9	1,727	2,592 162.0	2,199	2,109 131.8	2,214	1,525	1,871	1,623 101.4	1,952 122.0	1,794	2,085	1,811
Avg per Game Rushes	138.9 445	126.4 454	114.6 443	136.7 476	92.6 371	90.4 356	118.4 462	105.4 378	376	107.9 406	499	137.4 508	543	138.4 469	95.3 397	116.9 420	486	511	112.1 468	130.3 546	113.2 459
Yards per Rush	5.0	4.5	4.1	4.6	4.0	4.1	4.1	4.5	3.8	4.3	5.2	4.3	3.9	4.7	3.8	4.5	3.3	3.8	3.8	3.8	3.9
PASSING (net)	3,582	2,975	3,191	3,541	3,503	3,412	3,496	3,323	3,923	3,107	3,031	2,819	2,878	2,596	3,597	3,616	3,878	3,320	3,558	3,265	3,485
Avg per Game	223.9	185.9	199.4	221.3	218.9	213.3	218.5	207.7	245.2	194.2	189.4	176.2	179.9	162.3	224.8	226.0	242.4	207.5	222.4	204.1	217.8
Passes Att.	448	437	496	504	551	513	533	540	584	474	476	453	464	447	594	589	502	500	515	462	527
Completed	297	293	306	307	342	299	328	318	353	273	271	265	288	226	358	356	315	306	307	286	304
Pct Completed	66.3	67.0	61.7	60.9	62.1	58.3	61.5	58.9	60.4	57.6	56.9	58.5	62.1	50.6	60.3	60.4	62.7	61.2	59.6	61.9	57.7
Yards Gained	3,956	3,255	3,394	3,720	3,893	3,738	3,710	3,577	4,113	3,278	3,104	2,902	3,077	2,748	3,797	3,933	4,031	3,441	3,867	3,430	3,622
Sacked	56	47	35	28	54	50	37	39	24	27	15	12	30	29	31	44	25	21	43	28	25
Yards Lost	374	280	203	179	390	326	214	254	190	171	73	83	199	152	200	317	153	121	309	165	137
Had intercepted	8	12	17	11	17	16	16	16	14	15	15	9	17	19	14	19	9	15	17	16	13
Yards Opp Ret	204	219	262	203	263	214	132	260	167	120	121	88	116	250	293	306	264	179	163	236	227
Opp TDs on Int	0	1	2	3	3	1	1	4	3	1	0	0	0	2	4	2	3	2	2	3	2
PUNTS	78	75	75	77	88	89	79	83	86	77	69	87	73	88	78	79	71	66	85	76	90
Avg Yards	47.1	46.4	49.7	44.2	47.4	46.3	42.9	46.4	43.6	42.9	43.4	42.8	41.9	42.7	43.2	42.9	43.9	41.3	42.0	40.8	42.5
PUNT RETURNS	22	27	36	30	38	30	31	31	47	27	33	34	42	37	45	40	37	28	36	53	40
Avg Return	7.7	8.8	8.5	7.9	8.1	6.9	7.7	15.3	10.4	12.2	6.7	9.7	8.7	12.6	9.3	4.3	11.6	7.8	7.8	12.7	9.0
Returned for TD	0	0	0	0	0	0	0	3	1	1	0	0	0	3	1	0	1	0	0	1	1
KICKOFF RETURNS	30	23	28	33	33	48	44	63	32	64	69	52	52	79	70	79	68	50	71	47	56
Avg Return	21.3	32.0	22.1	19.1	20.6	23.4	24.9	23.6	26.0	24.3	20.5	25.4	21.1	23.2	24.2	19.7	19.1	19.6	19.9	26.1	18.6
Returned for TD	0	1	0	0	0	0	0	1	1	1	0	0	0	0	0	0	0	0	1	0	0
PENALTIES	99	82	85	110	93	111	101	106	104	128	98	108	101	94	125	110	110	112	119	107	114
Yards Penalized	932	727	785	1,012	779	961	900	847	960	1,040	821	855	773	803	1,002	923	887	891	1,025	870	1,069
FUMBLES BY	21	18	10	17	25	23	27	21	17	22	27	18	32	29	27	33	24	20	18	24	17
Fumbles Lost	9	6	8	7	16	10	9	12	8	14	16	8	17	7	12	12	12	10	11	14	9
Opp Fumbles	16	14	23	12	16	7	24	15	20	25	20	28	26	19	20	22	21	22	21	39	39
Opp Fum Lost	9	6	9	6	8	4	12	5	12	8	7	11	12	11	11	12	13	11	11	13	24
POSS. TIME (avg)	28:31	29:28	29:51	30:32	29:25	27:31	30:00	27:18	27:52	25:54	28:27	29:09	31:38	27:17	31:13	31:40	32:52	32:47	31:29	33:48	31:30
TOUCHDOWNS	54	34	33	46	37	28	41	36	34	40	39	41	28	36	33	41	48	42	39	38	46
Rushing	21	15	18	16	10	6	16	10	8	13	19	24	17	15	8	12	11	16	12	14	19
Passing	29	16	14	29	25	20	22	17	22	24	16	13	9	13	20	27	30	22	23	18	23
Returns	4	3	1	1	2	2	3	9	4	3	4	4	2	8	5	2	7	4	4	6	4
EXTRA-PT KICKS	50/52	28/31	31/33	39/41	29/31	27/27	41/41	35/35	34/34	38/38	37/37	40/40	28/28	32/32	30/32	39/39	43/44	36/36	34/35	37/38	43/43
2-PT CONVERSIONS	3 1/2	0/1	0/0	0/5	3/5	0/1	0/0	1/1	0/0	1/2	1/2	1/1	0/0	3/3	0/1	1/2	3/4	2/6	3/4	0/0	1/3
FIELD GOALS/FGA	8/18	26/30	35/42	22/24	14/16	19/22	25/29	25/31	29/32	24/26	27/32	29/33	35/39	22/28	23/29	19/27	32/37	25/31	20/28	27/33	21/25
POINTS SCORED	402	310	334	381	299	254	362	330	325	356	354	375	301	324	299	344	435	367	336	346	392
TURNOVER DIFF.	+6	-1	-4	0	-14	-10	0	-4	+1	-4	-4	+14	0	+2	-6	-1	+13	+4	-4	0	+19
								1999	–2019 TI	TANS - J	DEFENS	E									
DEFENSE	2019	2018	2017	2016	2015	2014	2013	2012	2011	2010	2009	2008	2007	2006	2005	2004	2003	2002	2001	2000	1999
POINTS ALLOWED	331	303	356	378	423	438	381	471	317	339	402	234	297	400	421	439	324	324	388	191	324
OPP FIRST DOWNS	335	298	323	324	317	357	329	358	324	356	323	276	268	329	294	318	275	297	300	215	300
Rushing	95	98	68	70	101	119	108	122	111	107	89	81	80	121	89	99	79	75	79	62	81
Passing	213	182	231	227	192	211	191	210	187	214	210	166	165	181	180	189	167	197	192	134	193
Penalty	27	18	24	27	24	27	30	26	26	35	24	29	23	27	25	30	29	25	29	19	26
OPP YARDS GAINED		5,334	5,248	5,720	5,475	5,968	5,407	5,999	5,682	5,883	5,850	4,698	4,665	5,915	5,110	5,724	4,901	4,964	5,515	3,814	5,245
Avg per Game	359.5	333.4	328.0	357.5	342.2	373.0	337.9	374.9	355.1	367.7	365.6	293.6	291.6	369.7	319.4	357.8	306.3	310.3	344.7	238.4	327.8
OPP RUSHING(net)	1,672	1,863	1,420	1,413	1,797	2,195	1,795	2,035	2,053	1,851	1,711	1,502	1,478	2,313	1,894	1,917	1,295	1,424	1,431	1,390	1,550
Avg per Game	104.5	116.4	88.8	88.3	112.3	137.2	112.2	127.2	128.3	115.7	106.9	93.9	92.4	144.6	118.4	119.8	80.9	89.0	89.4	86.9	96.9
Rushes	415	429	398	356	462	515	446	483	461	474	402	403	369	506	449	421	342	372	405	387	383
Yards per Rush	4.0	4.3	3.6	4.0	3.9	4.3	4.0	4.2	4.5	3.9	4.3	3.7	4.0	4.6	4.2	4.6	3.8	3.8	3.5	3.6	4.0
OPP PASSING(net)	4,080	3,471	3,828	4,307	3,678	3,773	3,612	3,964	3,629	4,032	4,139	3,196	3,187	3,602	3,216	3,807	3,606	3,540	4,084	2,424	3,695
Avg per Game	255.0	216.9	239.3	269.2	229.9	235.8	225.8	247.8	226.8	252.0	258.7	199.8	199.2	225.1	201.0	237.9	225.4	221.3	255.3	151.5	230.9
Passes Att.	598	533	605	635	502	545	545	564	591	625	604	575	569	530	470	524	546	562	559	466	557
Completed	386	337	369	388	319	347	344	374	369	410	404	342	349	335	296	333	332	339	328	242	312
Pct Completed	64.5	63.2	61.0	61.1	63.5	63.7	63.1	66.3	62.4	65.6	66.9	59.5	61.3	63.2	63.0	63.5	60.8	60.3	58.7	51.9	56.0
Sacked	43	39	43	40	39	39	36	39	28	40	32	44	40	26	41	32	38	40	32	55	54
Yards Lost	276	248	272	278	271	222	227	241	180	272	224	262	241	148	246	220	223	213	175	337	305
INTERCEPTED BY	14	11	12	12	11	12	13	19	11	17	20	20	22	17	9	18	21	18	13	17	16
Yards Returned	158	120	154	68	164	122	113	358	179	198	433	351	358	282	129	285	312	198	78	285	257
Returned for TD	1	2	0	0	1	1	1	4	1	11	4	3	2	2	2	1	3	3	0	4	1
OPP PUNT RETURN		33	41	36	47	43	35	39	36	35	29	32	31	33	32	31	30	28	36	28	45
Avg return	9.0	9.0	7.0	9.6	12.9	8.1	6.0	10.4	6.1	6.1	7.2	9.1	8.8	8.4	4.5	6.3	9.2	13.9	7.3	5.7	7.4
OPP KICKOFF RET	37	25	32	21	22	31	45	33	30	56	71	61	58	58	57	69	81	74	57	76	76
Avg return	23.7	27.8	23.4	22.0	27.2	27.6	24.4	26.1	22.7	24.8	24.1	25.0	24.2	21.8	22.6	20.1	18.8	20.0	24.9	20.9	21.0
OPP TOUCHDOWNS		32	36	43	51	48	40	55	34	32	48	25	35	46	51	52	35	40	46	20	39
Rushing	14	9	5	10	11	17	21	16	10	7	16	12	11	20	12	18	10	7	17	7	8
Passing	25	21	27	25	34	28	15	31	21	23	31	12	21	24	33	29	20	27	27	10	26
Returns	0	2	4	8	6	3	4	8	3	2	1	1	3	2	6	5	5	6	2	3	5

0 0 0

2020 TENNESSEE TITANS REGULAR SEASON STATISTICS

Week 2: Titans vs. Jaguars

Won 1, Lost 0

Date	W-L	Score OT	Opponent	Attendance
09/14	W	16-14	at Denver	0
09/20			Jacksonville	
09/27			at Minnesota	
10/04			Pittsburgh	
10/11			Buffalo	
10/18			Houston	
11/01			at Cincinnati	
11/08			Chicago	
11/12			Indianapolis	
11/22			at Baltimore	
11/29			at Indianapolis	
12/06			Cleveland	
12/13			at Jacksonville	
12/20			Detroit	
12/27			at Green Bay	
01/03			at Houston	

Statistic	Ten	n.	Opp	<u>).</u>	
Total First Downs	26		19		
Rushing	6		6		
Passing	17		12		
Penalty	3		1		
3rd Down: Made/Att	7/16	3	3/9		
3rd Down Pct.	43.8	3	33.3	3	
4th Down: Made/Att	1/1		0/1		
4th Down Pct.	100	0.0	0.0		
Possession Avg.	32:	40	27:2	20	
Total Net Yards	377	,	323		
Avg. Per Game	377	.0	323	.0	
Total Plays	78		59		
Avg. Per Play	4.8		5.5		
Net Yards Rushing	130)	107		
Avg. Per Game	130	0.0	107	.0	
Total Rushes	34		26		
Net Yards Passing	247	,	216		
Avg. Per Game	247	.0	216	.0	
Sacked/Yards Lost	1/2		0/0		
Gross Yards	249)	216		
Att./Completions	43/2	29	33/2	22	
Completion Pct.	67.4	4	66.7	7	
Had Intercepted	0		0		
Punts/Average	4/5	1.0	5/46	6.4	
Net Punting Avg.	4/4	7.0	5/42	2.6	
Penalties/Yards	5/3	7	5/56	3	
Fumbles/Ball Lost	0/0		4/1		
Touchdowns	2		2		
Rushing	0		1		
Passing	2		1		
Returns	0		0		
Score By Periods Q1	02	03	04	ОТ	PΊ

Score By Pe	riods	Q1	Q2	Q3	Q4	ОТ	F	PTS
Team		0	7	0	9	0	1	16
Opponents		7	0	0	7	0	1	14
Scoring	TD	Rush	Rec	Ret	K-PAT	FG	S	PT
Druitt	1	Λ	1	Λ			Λ	6

Scoring	TD	Rush	Rec	Ret	K-PAT	FG	S	PTS
Pruitt	1	0	1	0			0	6
J. Smith	1	0	1	0			0	6
Gostkowski	0	0	0	0	1/2	1/4	0	4
Team	2	0	2	0	1/2	1/4	0	16
Opponents	2	1	1	0	2/2	0/0	0	14

2-Pt Conv: TM 0-0, OPP 0-0

Sacks: OPP 1 FUM/Lost: None

Rushing	No.	Yds	Avg	Long	TD		
Henry	31	116	3.7	13	0		
Tannehill	3	14	4.7	11	0		
Team	34	130	3.8	13	0		
Opponents	26	107	4.1	25	1		
Deseiving	Ma	Vala	A		TD		
Receiving	No.	Yds	Avg	Long			
C. Davis	7	101	14.4	23	0		
Humphries	6	47	7.8	10	0		
A. Brown	5	39	7.8	12	0		
J. Smith	4	36	9.0	22	1		
Henry	3	15	5.0	6	0		
Firkser	2	5	2.5	6	0		
Blasingame	1	5	5.0	5	0		
Pruitt	1	1	1.0	1t	1		
Team	29	249	8.6	23	2		
Opponents	22	216	9.8	31	1		
Interceptions	No.	Yds	Avg	Long	TD		
Team	0	0			0		
Opponents	0	0			0		
Punting	No.	Yds	Avq	Net	ТВ	In	Lq
<u>Punting</u> Kern	No.	Yds 204	Avg 51.0	Net 47.0	TB	<u>In</u>	Lg 66
Kern	4	204	51.0	47.0	0	2	66
Kern Team	4 4	204 204	51.0 51.0	47.0 47.0	0 0	2 2	66 66
Kern Team	4 4	204 204	51.0 51.0	47.0 47.0	0 0	2 2 3	66 66
Kern Team Opponents	4 4 5	204 204 232	51.0 51.0 46.4	47.0 47.0 42.6	0 0 0	2 2 3	66 66
Kern Team Opponents Punt Returns	4 4 5 Ret	204 204 232 FC	51.0 51.0 46.4 Yds	47.0 47.0 42.6 Avg	0 0 0 Long	2 2 3 TD	66 66
Kern Team Opponents Punt Returns Raymond	4 4 5 Ret	204 204 232 FC	51.0 51.0 46.4 Yds	47.0 47.0 42.6 Avg 6.3	0 0 0 Long	2 2 3 TD 0	66 66
Kern Team Opponents Punt Returns Raymond Team	4 4 5 Ret 3 3	204 204 232 FC 1	51.0 51.0 46.4 Yds 19 19	47.0 47.0 42.6 Avg 6.3 6.3	0 0 0 Long 11 11	2 2 3 TD 0	66 66
Kern Team Opponents Punt Returns Raymond Team	4 4 5 Ret 3 3	204 204 232 FC 1	51.0 51.0 46.4 Yds 19 19	47.0 47.0 42.6 Avg 6.3 6.3	0 0 0 Long 11 11	2 2 3 TD 0	66 66
Kern Team Opponents Punt Returns Raymond Team Opponents	4 4 5 Ret 3 3 2	204 204 232 FC 1 1	51.0 51.0 46.4 Yds 19 19 16	47.0 47.0 42.6 Avg 6.3 6.3 8.0	0 0 0 11 11 9	2 2 3 TD 0	66 66
Kern Team Opponents Punt Returns Raymond Team Opponents Kickoff Returns	4 4 5 Ret 3 3 2	204 204 232 FC 1 1 1 Yds	51.0 51.0 46.4 Yds 19 19 16	47.0 47.0 42.6 Avg 6.3 6.3 8.0	0 0 0 Long 11 11 9	2 2 3 TD 0	66 66
Kern Team Opponents Punt Returns Raymond Team Opponents Kickoff Returns Raymond Team Team	4 4 5 Ret 3 3 2 No.	204 204 232 FC 1 1 1 Yds 19 19	51.0 51.0 46.4 Yds 19 19 16 Avg 19.0 19.0	47.0 47.0 42.6 Avg 6.3 6.3 8.0 Long 19	0 0 0 11 11 9 <u>TD</u> 0	2 2 3 TD 0	66 66
Kern Team Opponents Punt Returns Raymond Team Opponents Kickoff Returns Raymond Team Team Field Goals	4 4 5 8 Ret 3 3 2 No. 1 1	204 204 232 FC 1 1 1 Yds 19 19 20-29	51.0 51.0 46.4 Yds 19 19 16 Avg 19.0 19.0 30-39	47.0 47.0 42.6 Avg 6.3 6.3 8.0 Long 19 19	0 0 11 11 9 <u>TD</u> 0 0	2 2 3 TD 0	66 66
Kern Team Opponents Punt Returns Raymond Team Opponents Kickoff Returns Raymond Team Team Field Goals Gostkowski	4 4 5 8 8 8 3 3 2 No. 1 1 1-19	204 204 232 FC 1 1 1 1 Yds 19 19 20-29	51.0 51.0 46.4 Yds 19 19 16 Avg 19.0 19.0 30-39 0/0	47.0 47.0 42.6 Avg 6.3 6.3 8.0 Long 19 19 40-49 0/3	0 0 0 11 11 9 <u>TD</u> 0 0	2 2 3 TD 0	66 66
Kern Team Opponents Punt Returns Raymond Team Opponents Kickoff Returns Raymond Team Team Field Goals	4 4 5 8 Ret 3 3 2 No. 1 1	204 204 232 FC 1 1 1 Yds 19 19 20-29	51.0 51.0 46.4 Yds 19 19 16 Avg 19.0 19.0 30-39	47.0 47.0 42.6 Avg 6.3 6.3 8.0 Long 19 19	0 0 11 11 9 <u>TD</u> 0 0	2 2 3 TD 0	66 66

Gostkowski: (47N,44B,42N,25G)

<u>Passing</u>	Att	Cmp	Yds	Cmp%	Yds/At	tt TD	TD%	Int	Int%	Long	Sack/Lost	Rating
Tannehill	43	29	249	67.4	5.79	2	4.7	0	0.0	23	1/2	97.9
Team	43	29	249	67.4	5.79	2	4.7	0	0.0	23	1/2	97.9
Opponents	33	22	216	66.7	6.55	1	3.0	0	0.0	31	0/0	95.0

2020 TENNESSEE TITANS REGULAR SEASON DEFENSIVE STATISTICS

Week 2: Titans vs. Jaguars

		TACKLE	S	SA	CKS			INTF	RCEPTIC	ONS			FUMI	BLES	
PLAYER	Tot	Solo	Asst	Sk	Yds	QBP	TFL	No	Yds	Lg	TD	PD	FF	FR	Yds
Byard, Kevin	9	8	1	0.0	0.0	0	0	0	0	0	0	1	1	0	0
Vaccaro, Kenny	6	5	1	0.0	0.0	0	1	0	0	0	0	1	0	0	0
Brown, Jayon	5	2	3	0.0	0.0	0	1	0	0	0	0	0	0	0	0
Landry III, Harold	4	4	0	0.0	0.0	2	1	0	0	0	0	0	0	0	0
Fulton, Kristian	4	3	1	0.0	0.0	0	0	0	0	0	0	0	0	0	0
Simmons, Jeffery	4	3	1	0.0	0.0	0	0	0	0	0	0	0	0	1	0
Butler, Malcolm	3	3	0	0.0	0.0	0	0	0	0	0	0	0	0	0	0
Clowney, Jadeveon	3	2	1	0.0	0.0	1	1	0	0	0	0	0	0	0	0
Compton, Will	3	1	2	0.0	0.0	0	0	0	0	0	0	0	0	0	0
Joseph, Johnathan	2	2	0	0.0	0.0	0	0	0	0	0	0	0	0	0	0
Long Jr., David	2	2	0	0.0	0.0	0	1	0	0	0	0	0	0	0	0
Correa, Kamalei	2	1	1	0.0	0.0	2	0	0	0	0	0	0	0	0	0
Jones, DaQuan	2	1	1	0.0	0.0	0	0	0	0	0	0	0	0	0	0
Dzubnar, Nick	1	1	0	0.0	0.0	0	0	0	0	0	0	0	0	0	0
Kalu, Joshua	1	1	0	0.0	0.0	0	0	0	0	0	0	0	1	0	0
Evans, Rashaan	1	0	1	0.0	0.0	0	0	0	0	0	0	0	0	0	0
Jackson, Chris	1	0	1	0.0	0.0	0	0	0	0	0	0	0	0	0	0
Total	53	39	14	0.0	0.0	5	5	0	0	0	0	2	2	1	0

TITANS SPECIAL TEAMS STATISTICS

		TACKLE	S	FUMI	BLES	В		
PLAYER	Tot	Solo	Asst	FF	FR	PAT	FG	PUNT
Hooker, Amani	1	1	0	0	0	0	0	0
Perry, Senorise	1	1	0	0	0	0	0	0
TEAM TOTALS:	2	2	0	0	0	0	0	0

MISCELLANEOUS STATISTICS

		FUM	BLES		
PLAYER	Tot	Solo	Asst	FF	FR
(none)					
TEAM TOTALS:	0	0	0	0	0

Legend:

Tot Total Tackles Solo. . . . Unassisted Tackles Asst. Assisted Tackles Sk Quarterback Sacks Yds Yards Lost on Sack QBP..... Quarterback Pressure TFL Tackle for Loss Int Interceptions

Yds Interception Return Yards TD Interceptions Return Touchdowns

PD Passes Defensed FF Forced Fumble FR Fumble Recoveries Yds Yards on Fumble Returns

2020 JACKSONVILLE JAGUARS REGULAR SEASON STATISTICS

WON 1, LOST 0		
09/13 W 27-20	Indianapolis	14,100
09/20	at Tennessee	
09/24	Miami	
10/04	at Cincinnati	
10/11	at Houston	
10/18	Detroit	
11/01	at L.A. Chargers	
11/08	Houston	
11/15	at Green Bay	
11/22	Pittsburgh	
11/29	Cleveland	
12/06	at Minnesota	
12/13	Tennessee	
12/20	at Baltimore	
12/27	Chicago	
01/03	at Indianapolis	
	Jax O <u>r</u>	p.
TOTAL FIRST DOWN	S 17	27
Rushing	4	5
Passing	11	17
Donalts	2	5

,	Jax			Opp.					
TOTAL FIRST DOWNS		17			27				
Rushing		5							
Passing		11		17					
Penalty		2			5				
3rd Down: Made/Att		5/10		4	/12				
3rd Down Pct.		50	.0		33	. 3			
4th Down: Made/Att		0/0			1/3				
4th Down Pct.		0	.0		33	. 3			
POSSESSION AVG.	2	6:37		33	:23				
TOTAL NET YARDS		241			445				
Avg. Per Game		241	.0		445	. 0			
Total Plays		47			69				
Avg. Per Play		5	.1		6	. 4			
NET YARDS RUSHING		91			88				
Avg. Per Game		91	.0		88	. 0			
Total Rushes		23			22				
NET YARDS PASSING		150			357				
Avg. Per Game		150	.0		357	. 0			
Sacked/Yards Lost		4/23			1/6				
Gross Yards		173			363				
Att./Completions	2	0/19		46	/36				
Completion Pct.		95	.0		78	. 3			
Had Intercepted		0			2				
PUNTS/AVERAGE		3/45	.3		0/0	.0			
NET PUNTING AVG.		3/45	.3		0/0	.0			
PENALTIES/YARDS		6/61		5	/80				
FUMBLES/BALL LOST		0/0			0/0				
TOUCHDOWNS		3			2				
Rushing		0			1				
Passing		3			1				
Returns		0			0				
* SCORE BY PERIODS	Q1	Q2	Q3	Q4	OT	PTS			
TEAM	0	14	3	10	0	27			
OPPONENTS	7	10	0	3	0	20			

TEAM				0) 14 3		10		0	27	
OPPONENTS				7	1	.0	0	3		0	20
* SCORING		TD-	-Ru-	Pa-	Rt	K-P	ΑT	I	·G	S	PTS
Lambo		0	0	0	0	3/	3	2/	2	0	9
Chark		1	0	1	0					0	6
Cole		1	0	1	0					0	6
Shenault		1	0	1	0					0	6
TEAM		3	0	3	0	3/	3	2/	2	0	27
OPPONENTS		2	1	1	0	2/	2	2/	3	0	20
2 Dt Con	TTIME.	0 0	\circ	ο σ	0						

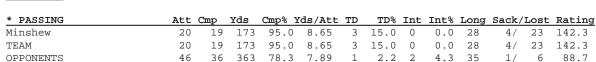
2-Pt Conv: TM 0-0, OPP 0-0 SACKS: Jack 1, TM 1, OPP 4 FUM/LOST:

* RUSHING		No	o. Y	ds	Avg	Long	TD
J. Robinson		16	5	62	3.9	12	0
Minshew		5	5	19	3.8	11	0
Shenault		2	2	10	5.0	5	0
TEAM		23	3	91	4.0	12	0
OPPONENTS		22	2	88	4.0	18	1
* RECEIVING		No). Y	ds	Avg	Long	TD
Cole		Ē	5	47	9.4	22t	1
Shenault		3	3	37	12.3	18	1
Chark		3	3	25	8.3	12	1
Thompson		2	2	6	3.0	4	0
J. Robinson		1	L	28	28.0	28	0
Johnson		1	L	14	14.0	14	0
Eifert		1	L	8	8.0	8	0
Conley		1	L	6	6.0	6	0
Miller		1	L	2	2.0	2	0
0'Shaughnessy		1	L	0	0.0	0	0
TEAM		19	9 1	73	9.1	28	3
OPPONENTS		36	5 3	63	10.1	35	1
* INTERCEPTIONS		No.	. Yd	s	Avg	Long	TD
C. Henderson		1	2	2 2	22.0	22	0
Wingard		1	1	2 1	12.0	12	0
TEAM		2	3	4 1	17.0	22	0
OPPONENTS		0		0			0
* PUNTING	No.	Yds	Avg	N€	et TB	In Lo	ј В
Cooke	3	136 4	15.3	45.	. 3 0	1 53	3 0
TEAM	3	136 4	15.3	45.	. 3 0	1 53	3 0
OPPONENTS	0	0			0	0	- 0
* PUNT RETURNS		Ret I	rC	Yds	Avg	Long	TD
OPPONENTS		0	1	0			0

No. * KICKOFF RETURNS Yds Avg Long TD Claybrooks 2 50 25.0 39 0 25.0 TEAM 2 50 39 0 OPPONENTS 3 90 30.0 41 0 * FIELD GOALS 1-19 20-29 30-39 40-49 0/0 0/0 0/0 1/1 1/ 1 Lambo

TEAM 0/0 0/0 0/0 1/1 1/1 OPPONENTS 0/0 1/1 1/1 1/2 0/0 0/0 Lambo: (50G,46G)

OPP: (38G,30N,25G)





PLAYER NOTES

GAME PREVIEW

TEAM NOTES

MEDIA

STATISTICS

REGULAR SEASON: THE LAST TIME THE TENNESSEE TITANS ...

GAMES WON

WON BY SCORING IN THE LAST TWO MINUTES OF REGULATION

By Titans—Stephen Gostkowski 25-yard FG (0:17 remaining) at Denver, 9/14/20 (W)

By Opponents—Stephen Hauschka 46-yard field goal (0:00 remaining), at Buffalo, 10/7/18 (L)

WON OVERTIME GAME

SAME PREVIEW

By Titans—Philadelphia 23, at Tennessee 26, 9/30/18 (W)

By Opponents—vs. Arizona 37, Tennessee 34, 12/15/13 (L)

WON BY 20 OR MORE POINTS

By Titans—Tennessee 35, at Houston 14, 12/29/19 (W)

By Opponents—at Indianapolis 38, Tennessee 10, 11/18/18 (L)

WON BY SHUTOUT

By Titans—Tennessee 17, at New York Giants 0, 12/16/18 (W)

By Opponents—at Denver 16, Tennessee 0, 10/13/19 (L)

TEAM SCORING

SCORED 50 POINTS

By Titans—Never in Titans era (since 1999)

By Oilers—Houston 58, vs. Cleveland 14, 12/9/90 (W)

By Opponents—at Houston 57, Tennessee 14, 10/1/17 (L)

SCORED 40 POINTS

By Titans—Tennessee 42, at Oakland 21, 12/8/19 (W)

By Opponents—at Pittsburgh 40, Tennessee 17, 11/16/17 (L)

SCORED 20 POINTS IN A QUARTER

By Titans—28 points in third quarter, vs. Jacksonville, 11/24/19 (W)

By Opponents—21 points in third quarter, vs. New Orleans, 12/22/19 (L)

SCORED 30 POINTS IN A HALF

By Titans—35 points in second half, vs. Jacksonville, 11/24/19 (W)

By Opponents—30 points in first half, at Houston, 10/1/17 (L)

SCORED TOUCHDOWNS ON OFFENSE, DEFENSE AND SPECIAL TEAMS

By Titans—One rushing, two interception returns, two punt returns, vs. Jacksonville, 12/30/12 (W)

By Opponents—Four passing, one interception return, two punt returns, at Oakland, 9/29/02 (L)

SCORED A TOUCHDOWN ON FIRST OFFENSIVE POSSESSION

By Titans—A.J. Brown 51-yard reception, at Houston, 12/29/19 (W)

By Opponents—Duke Johnson 1-yard run, at Houston,12/29/19 (W)

TEAM YARDAGE TOTALS

500 TOTAL NET YARDS

By Titans—at Oakland (552 yards), 12/8/19 (W) By Opponents—vs. Kansas City (530 yards), 11/10/19 (W)

400 TOTAL NET YARDS

By Titans—at Houston (467 yards), 12/29/19 (W)

By Opponents—vs. Kansas City (530 yards), 11/10/19 (W)

TEAM DEFENSE

HELD OPPONENT WITHOUT A TOUCHDOWN

By Titans—Tennessee 17, at New York Giants 0, 12/16/18 (W)

By Opponents—at Denver 16, Tennessee 0, 10/13/19 (L)

HELD OPPONENT TO 200 OR FEWER NET YARDS OF OFFENSE

By Titans—at Miami (178 net yards), 10/8/17 (L) **By Opponents**—vs. Baltimore (106 net yards), 10/14/18 (L)

HELD OPPONENT TO 50 OR FEWER YARDS RUSHING

By Titans—vs. L.A. Chargers (39 yards), 10/20/19 (W)

By Opponents—at Denver (39 yards), 10/13/19 (L)

HELD OPPONENT TO 100 OR FEWER NET YARDS PASSING

By Titans—at Miami (78 net yards), 10/8/17 (L) **By Opponents**—vs. Baltimore (51 net yards), 10/14/18 (L)

SEVEN OR MORE SACKS BY TEAM

By Titans—at Arizona (8 sacks), 12/10/17 (L)

By Opponents—at Denver (7 sacks), 10/13/19 (L)

SIX OR MORE SACKS BY TEAM

By Titans—at Arizona (8 sacks), 12/10/17 (L)

By Opponents—at Indianapolis (6 sacks), 12/1/19 (W)

FIVE OR MORE SACKS BY TEAM

By Titans—at Atlanta (5 sacks), 9/29/19 (W)

By Opponents—vs. New Orleans (5 sacks), 12/22/19 (L)

FORCED FIVE OR MORE OPPONENT TURNOVERS

By Titans—vs. N.Y. Jets (4 interceptions, 1 fumble), 12/17/12 (W)

By Opponents—at Houston (4 interceptions, 1 fumble), 10/1/17 (L)

FORCED FOUR OR MORE OPPONENT TURNOVERS

By Titans—vs. Tampa Bay (2 interceptions, 2 fumbles), 10/27/19 (W)

By Opponents—at Pittsburgh (4 interceptions), 11/16/17 (L)

SPECIAL TEAMS

KICKOFF RETURNED FOR TOUCHDOWN

By Titans—Darius Jennings (94 yards) at Miami, 9/9/18 (L)

By Opponents—Jakeem Grant (102 yards) at Miami, 9/9/18 (L)

OPENING KICKOFF RETURNED FOR TOUCHDOWN

By Titans—Derrick Mason (101 yards) at Cincinnati, 11/18/01 (W)

By Opponents—Josh Huff (107 yards) at Philadelphia, 11/23/14 (L)

PUNT RETURNED FOR TOUCHDOWN

By Titans—Darius Reynaud (twice—69 yards and 81 yards) vs. Jacksonville, 12/30/12 (W)

By Opponents—Jakeem Grant (74 yards) at Miami, 10/9/16 (W)

FIELD GOAL BLOCKED

By Titans—(two) Austin Johnson and Dane Cruikshank at Indianapolis (Adam Vinatieri), 12/1/19 (W)

By Opponents—Shelby Harris, at Denver (Stephen Gostkowski), 9/14/20 (W)

FIELD GOAL BLOCKED, RETURNED FOR TD

By Titans—Tye Smith (63 yards) at Indianapolis (Adam Vinatieri's FG blocked by Dane Cruikshank), 12/1/19 (W)

By Opponents—Rob Morris (68 yards) at Indianapolis (Gary Anderson's FG blocked by Montae Reagor), 12/5/04 (L)

PUNT BLOCKED

By Titans—Tim Shaw vs. Pittsburgh (Drew Butler), 10/11/12 (W)

By Opponents—Kevin Pierre-Louis vs. New York Jets (Brett Kern), 12/2/18 (W)

PUNT BLOCKED AND RETURNED FOR TD

By Titans—Jason McCourty vs. Indianapolis (Pat McAfee's punt blocked by Patrick Bailey and recovered in end zone by McCourty), 10/30/11 (W)

By Opponents—Mike Harris (19 yards) vs. Jacksonville (Brett Kern's punt blocked by Mike Harris), 12/30/12 (W)

FIVE FIELD GOALS

By Titans—Ryan Succop (5) vs. Indianapolis, 10/16/17 (W)

By Opponents—Jason Myers (5), vs. New York Jets, 12/2/18 (W)

FOUR FIELD GOALS

By Titans—Ryan Succop at Buffalo, 10/7/18 (L)
By Opponents—Harrison Butker, vs. Kansas
City, 11/10/19 (W)

THREE FIELD GOALS

By Titans—Ryan Succop (4) at Buffalo, 10/7/18

By Opponents—Harrison Butker (4), vs. Kansas City, 11/10/19 (W)

SUCCESSFUL ONSIDE KICK

By Titans—Rob Bironas kicks and Daimion Stafford recovers, vs. Arizona, 12/15/13 (L)

REGULAR SEASON: THE LAST TIME THE TENNESSEE TITANS ...

By Opponents—Connar Barth kicks and Adrian Amos recovers, at Chicago, 11/27/16 (W)

MISSED PAT

By Titans—Stephen Gostkowski at Denver, 9/14/20 (W)

By Opponents—Harrison Butker, vs. Kansas City, 11/10/19 (W)

TWO-POINT CONVERSIONS

TWO-POINT CONVERSION MADE

By Titans—Ryan Tannehill (run) vs. Kansas City, 11/10/19 (W)

By Opponents—DJ Chark (pass from Nick Foles), vs. Jacksonville, 11/24/19 (W)

TWO-POINT CONVERSION FAILED

By Titans—at Carolina (pass failed), 11/3/19 (L)
By Opponents—vs. Jacksonville (pass failed), 11/24/19 (W)

INDIVIDUAL OFFENSIVE PERFORMANCES

INDIVIDUAL WITH 200 SCRIMMAGE YARDS

By Titans—Derrick Henry (211 yards) at Houston, 12/29/19 (W)

By Opponents—Todd Gurley (276 yards), vs. Los Angeles Rams, 12/24/17 (L)

RUSHING TOUCHDOWN AND RECEIVING TOUCHDOWN

By Titans—Derrick Henry (1 rushing, 1 receiving) at Carolina, 11/3/19 (L)

By Opponents—Christian McCaffrey (2 rushing, 1 receiving), at Carolina, 11/3/19 (L)

RUSHING TOUCHDOWN AND PASSING TOUCHDOWN

By Titans—Ryan Tannehill (2 passing, 1 rushing) vs. Houston, 12/15/19 (L)

By Opponents—Deshaun Watson (2 passing, 1 rushing), at Houston, 11/26/18 (L)

INDIVIDUAL RUSHING

200 YARDS RUSHING

By Titans—Derrick Henry (211 yards) at Houston, 12/29/19 (W)

By Opponents—Le'Veon Bell (204 yards) vs. Pittsburgh, 11/17/14 (L)

150 YARDS RUSHING

By Titans—Derrick Henry (211 yards) at Houston, 12/29/19 (W)

By Opponents—Lamar Miller (162 yards), at Houston, 11/26/18 (L)

100 YARDS RUSHING

By Titans—Derrick Henry (116 yards) at Denver, 9/14/20 (W)

By Opponents—Carlos Hyde (104 yards), vs. Houston, 12/15/19 (L)

CONSECUTIVE 100-YARD RUSHING GAMES

By Titans— Derrick Henry (2) at Houston (211 yards), 12/29/19 (W); at Denver (116), 9/14/20 (W)

30 OR MORE CARRIES

By Titans—Derrick Henry (31 att) at Denver, 9/14/20 (W)

By Opponents—Melvin Gordon (32 carries) at San Diego, 11/6/16 (L)

RUSHING PLAY OF 80 OR MORE YARDS

By Titans—Derrick Henry (99 yards) vs. Jacksonville, 12/6/18 (W)

By Opponents—Lamar Miller (97 yards), at Houston, 11/26/18 (L)

RUSHING PLAY OF 50 OR MORE YARDS

By Titans—Derrick Henry (53 yards) at Houston, 12/29/19 (W)

By Opponents—Christian McCaffrey (58 yards), at Carolina, 11/3/19 (L)

THREE TOUCHDOWNS RUSHING

By Titans—Derrick Henry (3) at Houston, 12/29/19 (W)

By Opponents—Corey Dillon (4) at Cincinnati, 12/4/97 (L)

TWO TOUCHDOWNS RUSHING

By Titans—Derrick Henry (3) at Houston, 12/29/19 (W)

By Opponents—Alvin Kamara (2), vs. New Orleans, 12/22/19 (L)

INDIVIDUAL PASSING

400 YARDS PASSING

By Titans—Ryan Fitzpatrick (402 yards) vs. Arizona, 12/15/13 (L)

By Opponents—Patrick Mahomes (446 yards), vs. Kansas City, 11/10/19 (W)

300 YARDS PASSING

By Titans—Ryan Tannehill (391 yards) at Oakland, 12/8/19 (W)

By Opponents—Jacoby Brissett (319 yards), at Indianapolis, 12/1/19 (W)

CONSECUTIVE 300-YARD PASSING GAMES

By Titans—Matt Hasselbeck vs. Baltimore (358 yards), 9/18/11 (W), vs. Denver (311 yards), 9/25/11 (W)

FIVE TOUCHDOWN PASSES

By Titans—Steve McNair vs. Jacksonville, 12/26/99 (W)

By Opponents—Blake Bortles vs. Jacksonville, 12/6/15 (W)

FOUR TOUCHDOWN PASSES

By Titans—Marcus Mariota vs. Green Bay, 11/13/16 (W)

By Opponents—Jared Goff, vs. Los Angeles Rams, 12/24/17 (L)

50 OR MORE PASS ATTEMPTS

By Titans—Zach Mettenberger (51 att) vs. Houston, 12/27/15 (L)

By Opponents—Patrick Mahomes (50 att), vs. Kansas City, 11/10/19 (W)

40 OR MORE PASS ATTEMPTS

By Titans—Ryan Tannehill (43 att) at Denver, 9/14/20 (W)

By Opponents—Jacoby Brissett (40 att), at Indianapolis, 12/1/19 (W)

30 OR MORE COMPLETIONS

By Titans—Marcus Mariota (30 comp) vs. Philadelphia, 9/30/18 (W)

By Opponents—Nick Foles (32 comp), vs. Jacksonville, 11/24/19 (W)

NO SACKS ALLOWED

By Titans—at Houston, 12/29/19 (W)

By Opponents—at Denver, 9/14/20 (W)

COMPLETION OF 80 OR MORE YARDS

By Titans—Ryan Tannehill (91 yards) at Oakland, 12/8/19 (W)

By Opponents—Jared Goff (80 yards), vs. Los Angeles Rams, 12/24/17 (L)

COMPLETION OF 50 OR MORE YARDS

By Titans—Ryan Tannehill (51 yards) at Houston, 12/29/19 (W)

By Opponents—Drew Brees (61 yards), vs. New Orleans, 12/22/19 (L)

INDIVIDUAL RECEIVING

200 YARDS RECEIVING

By Titans—Kenny Britt (225 yards) vs. Philadelphia, 10/24/10 (W)

By Opponents—DeAndre Hopkins (238 yards) at Houston, 11/30/14 (L)

150 YARDS RECEIVING

By Titans—A.J. Brown (153 yards) at Oakland, 12/8/18 (W)

By Opponents—Tyreek Hill (157 yards), vs. Kansas City, 11/10/19 (W)

100 YARDS RECEIVING

By Titans—Corey Davis (101 yards) at Denver, 9/14/20 (W)

By Opponents—Michael Thomas (136 yards), vs. New Orleans, 12/22/19 (L)

CONSECUTIVE 100-YARD RECEIVING GAMES

By Titans—A.J. Brown at Oakland (153 yards), 12/8/19 (W), vs. Houston (114 yards), 12/15/19 (L)

10 OR MORE RECEPTIONS

By Titans—Delanie Walker (10 rec.) vs. Dallas, 9/14/14 (L)

By Opponents—Michael Thomas (12 rec.), vs. New Orleans, 12/22/19 (L)

RECEPTION OF 80 OR MORE YARDS

By Titans—A.J. Brown (91 yards) at Oakland, 12/8/19 (W)

By Opponents—Todd Gurley (80 yards), vs. Los Angeles Rams, 12/24/17 (L)

TEAM NOTES PLAYER NOTES

GAME PREVIEW

3

STATISTICS

ROSTERS

REGULAR SEASON: THE LAST TIME THE TENNESSEE TITANS ...

RECEPTION OF 50 OR MORE YARDS

By Titans—A.J. Brown (51 yards) at Houston, 12/29/19 (W)

By Opponents—Jared Cook (61 yards), vs. New Orleans, 12/22/19 (L)

THREE TOUCHDOWN RECEPTIONS

By Titans—Kenny Britt vs. Philadelphia, 10/24/10 (W)

By Opponents—Antonio Brown at Pittsburgh, 11/16/17 (L)

TWO TOUCHDOWN RECEPTIONS

By Titans—Tajaé Sharpe vs. New Orleans, 12/22/19 (L)

By Opponents—Jared Cook, vs. New Orleans, 12/22/19 (L)

COMBINED OFFENSIVE PERFORMANCES BY TEAMMATES

100-YARD RUSHER AND 100-YARD RECEIVER IN A GAME

By Titans—Derrick Henry (116 rush.) and Corey Davis (101 rec.) at Denver, 9/14/20 (W)

By Opponents—Carlos Hyde (104 rush.) and DeAndre Hopkins (119 rec.) vs. Houston, 12/15/19 (L)

By One Player (Opponent)—Todd Gurley (118 rush. and 158 receiving), vs. Los Angeles Rams, 12/24/17 (L)

100-YARD RUSHER, 100-YARD RECEIVER AND 300-YARD PASSER IN A GAME

By Titans—Derrick Henry (103 rush.), A.J. Brown (153 rec.) and Ryan Tannehill (391 pass.) at Oakland, 12/8/19 (W)

By Opponents—Todd Gurley (118 rush. and 158 rec.) and Jared Goff (301 pass.), vs. Los Angeles Rams, 12/24/17 (L)

300-YARD PASSER AND 100-YARD RECEIVER IN A GAME

By Titans—Ryan Tannehill (391 pass.) and A.J. Brown (153 rec.) at Oakland, 12/8/19 (W)

By Opponents—Jacoby Brissett (319 pass.), Zach Pascal (109 rec.), at Indianapolis, 12/1/19 (W)

100-YARD RUSHER AND 300-YARD PASSER IN A GAME

By Titans—Derrick Henry (103 rush.) and Ryan Tannehill (391 pass.) at Oakland, 12/8/19 (W)

By Opponents— Jared Goff (301 pass.) and Todd Gurley (118 rush.), vs. Los Angeles Rams, 12/24/17 (L)

TWO 100-YARD RUSHERS IN A GAME

By Titans—Chris Johnson (125 yards) and LenDale White (106 yards) at Detroit, 11/27/08 (W)

By Opponents—Arian Foster (115 yards) and Ben Tate (104 yards) vs. Houston, 10/23/11 (L)

TWO 100-YARD RECEIVERS IN A GAME

By Titans—Justin Hunter (109 yards) and Kendall Wright (103 yards) at Oakland, 11/24/13 (W)

By Opponents—Zach Ertz (112 rec.) and Alshon Jeffery (105 rec.), vs. Philadelphia, 9/30/18 (W)

INDIVIDUAL DEFENSE

INTERCEPTION RETURNED FOR TOUCHDOWN

By Titans—Malcolm Butler (38 yards) at Cleveland, 9/8/19 (W)

By Opponents—Trumaine Johnson (31 yards), vs. New York Jets, 12/2/18 (W)

FUMBLE RETURNED FOR TOUCHDOWN

By Titans—Jayon Brown (46 yards) at Oakland, 12/8/19 (W)

By Opponents—Yannick Ngakoue (67 yards) vs. Jacksonville, 12/31/17 (W)

SAFETY SCORED

By Titans—Browns quarterback Baker Mayfield sacked in end zone by Cameron Wake, at Cleveland, 9/8/19 (W)

By Opponents—Cameron Batson tackled in end zone vs. Jacksonville, 12/6/18 (W)

THREE INTERCEPTIONS

By Titans—Kevin Byard (3) at Cleveland, 10/22/17 (W)

By Opponents—Glover Quin (3) at Houston, 11/28/10 (L)

TWO INTERCEPTIONS

By Titans—Kevin Byard (2) vs. Jacksonville, 12/31/17 (W)

By Opponents—Reshad Jones at Miami, 9/9/18 (L)

THREE SACKS

By Titans—Jason Jones (3.5) vs. Pittsburgh, 12/21/08 (W)

By Opponents—Jordan Phillips, vs. Buffalo, 10/6/19 (L)

POSTSEASON: THE LAST TIME THE TENNESSEE TITANS ...

GAMES WON (PLAYOFFS)

WON BY SCORING IN THE LAST TWO MINUTES OF REGULATION

By Titans—Gary Anderson 46-yard field goal with 0:29 remaining, at Baltimore, 1/3/04 (W)

By Opponents—Matt Stover 43-yard field goal with 0:53 remaining, vs. Baltimore, 1/10/09 (L)

WON OVERTIME GAME

By Titans—Tennessee 34, vs. Pittsburgh 31, 1/11/03 (W)

By Opponents—at Buffalo 41, Houston 38, 1/3/93 (L)

WON BY 20 OR MORE POINTS

By Titans/Oilers—Never Happened

By Opponents—at New England 35, Tennessee 14, 1/13/18 (L)

WON BY SHUTOUT

By Titans/Oilers—Never Happened

By Opponents—Never Happened

TEAM SCORING (PLAYOFFS)

SCORED 50 POINTS

By Titans/Oilers—Never Happened

By Opponents—at Oakland 56, Houston 7, 12/21/69 (L)

SCORED 40 POINTS

By Titans/Oilers—Never Happened

By Opponents—at Oakland 41, Tennessee 24, 1/19/03 (L)

SCORED 20 POINTS IN A QUARTER

By Titans—Never in Titans era (since 1999)

By Oilers—21 points in second quarter, at Buffalo, 1/3/93 (L)

By Opponents—21 points in second quarter, at New England, 1/13/18 (L)

SCORED 30 POINTS IN A HALF

By Titans/Oilers—Never Happened

By Opponents—35 points in second half, at Buffalo, 1/3/93 (L)

SCORED TOUCHDOWNS ON OFFENSE, DEFENSE AND SPECIAL TEAMS

By Titans/Oilers—Never Happened

By Opponents—Never Happened

SCORED A TOUCHDOWN ON FIRST OFFENSIVE POSSESSION

By Titans—Anthony Firkser 12-yard pass from Ryan Tannehill, at New England, 1/4/20 (W)

By Opponents—Bethel Johnson 41-yard pass from Tom Brady, at New England, 1/10/04 (L)

TEAM YARDAGE TOTALS (PLAYOFFS)

500 TOTAL NET YARDS

By Titans/Oilers—Never Happened

By Opponents—at Baltimore (530 yards), 1/11/20 (W)

400 TOTAL NET YARDS

By Titans—vs. Pittsburgh (430 yards), 1/11/03

By Opponents—at Kansas City (404 yards), 1/19/20 (L)

POSTSEASON: THE LAST TIME THE TENNESSEE TITANS ...

TEAM DEFENSE (PLAYOFFS)

HELD OPPONENT WITHOUT A TOUCHDOWN

By Titans—Never in Titans era (since 1999) **By Oilers**—Houston 10, at San Diego 3,

By Oilers—Houston 10, at San Diego 3, 12/24/61 (W)

By Opponents—at San Diego 17, Tennessee 6, 1/6/08 (L)

HELD OPPONENT TO 200 OR FEWER NET YARDS OF OFFENSE

By Titans—vs. Baltimore (134 net yards), 1/7/01 (L)

By Opponents—vs. Buffalo (194 net yards), 1/8/00 (W)

HELD OPPONENT TO 50 OR FEWER YARDS RUSHING

By Titans—vs. Baltimore (50 yards), 1/10/09 (L) By Opponents—vs. Kansas City (39 yards), 1/16/94 (L)

HELD OPPONENT TO 100 OR FEWER NET YARDS PASSING

By Titans—vs. Buffalo (97 net yards), 1/8/00 (W)

By Opponents—at Baltimore (83 net yards), 1/11/20 (W)

SEVEN OR MORE SACKS BY TEAM

By Titans/Oilers—Never Happened

By Opponents—at New England (8 sacks), 1/13/18 (L)

SPECIAL TEAMS (PLAYOFFS)

KICKOFF RETURNED FOR TOUCHDOWN

By Titans—Derrick Mason (80 yards) at Jacksonville, 1/23/00 (W)

By Opponents—Never Happened

RETURNED OPENING KICKOFF FOR TOUCHDOWN

By Titans/Oilers—Never Happened

By Opponents—Never Happened

PUNT RETURNED FOR TOUCHDOWN

By Titans/Oilers—Never Happened

By Opponents—Never Happened

FIELD GOAL BLOCKED

By Titans/Oilers—Never Happened

By Opponents—Richard Seymour at New England (Gary Anderson), 1/10/04 (L)

FIELD GOAL BLOCKED, RETURNED FOR TD

By Titans/Oilers—Never Happened

By Opponents—Anthony Mitchell (90 yards) vs. Baltimore (Al Del Greco's FG blocked by Keith Washington), 1/7/01 (L)

PUNT BLOCKED

By Titans—Chris Coleman vs. Baltimore (Kyle Richardson, twice), 1/7/01 (L)

By Opponents—Jerry Olsavsky vs. Pittsburgh (Greg Montgomery), 12/31/89 (L)

PUNT BLOCKED AND RETURNED FOR TD

By Titans/Oilers—Never Happened

By Opponents—Never Happened

FIVE FIELD GOALS

By Titans/Oilers—Never Happened

By Opponents—Never Happened

FOUR FIELD GOALS

By Titans—Al Del Greco at Indianapolis, 1/16/00 (W)

By Opponents—Gary Anderson (OT) vs. Pittsburgh, 12/31/89 (L)

THREE FIELD GOALS

By Titans—Al Del Greco (4) at Indianapolis, 1/16/00 (W)

By Opponents—Jeff Reed vs. Pittsburgh, 1/11/03 (W)

MISSED PAT (KICK)

By Titans/Oilers—Never Happened

By Opponents—David Treadwell (Wide Left) at Denver, 1/4/92 (L)

TWO-POINT CONVERSIONS (PLAYOFFS)

TWO-POINT CONVERSION MADE

By Titans/Oilers—Never Happened

By Opponents—Plaxico Burress (pass from Hines Ward) vs. Pittsburgh, 1/11/03 (W)

TWO-POINT CONVERSION FAILED

By Titans—at New England (run failed), 1/4/20 (W)

By Opponents—at Baltimore (pass failed), 1/11/20 (W)

INDIVIDUAL OFFENSIVE PERFORMANCES (PLAYOFFS)

INDIVIDUAL WITH 200 SCRIMMAGE YARDS

By Titans—Derrick Henry (202 yards) at Baltimore, 1/11/20 (W)

By Opponents—Never Happened

RUSHING TOUCHDOWN AND RECEIVING TOUCHDOWN

By Titans—Never in Titans era (since 1999)

By Oilers—Allen Pinkett at Cleveland, 12/24/88 (W)

By Opponents—James White at New England, 1/13/18 (L)

RUSHING TOUCHDOWN AND PASSING TOUCHDOWN

By Titans—Ryan Tannehill at Baltimore, 1/11/20 (W)

By Opponents—Patrick Mahomes at Kansas City, 1/19/20 (L)

INDIVIDUAL RUSHING (PLAYOFFS)

GAME PREVIEW

TEAM NOTES

PLAYER NOTES

200 YARDS RUSHING

By Titans/Oilers—Never Happened

By Opponents—Never Happened

150 YARDS RUSHING

By Titans—Derrick Henry (195 yards) at Baltimore, 1/11/20 (W)

By Opponents—Paul Lowe (165 yards) vs. Los Angeles Chargers, 1/1/61 (W)

100 YARDS RUSHING

By Titans—Derrick Henry (195 yards) at Baltimore, 1/11/20 (W)

By Opponents—Fred Taylor (110 yards) at Jacksonville, 1/23/00 (W)

CONSECUTIVE 100-YARD RUSHING GAMES

By Titans—Derrick Henry at New England (182 yards), 1/4/20 (W), at Baltimore (195 yards), 1/11/20 (W)

30 OR MORE CARRIES

By Titans—Derrick Henry (30) at Baltimore, 1/11/20 (W)

By Opponents—Never Happened

RUSHING PLAY OF 80 OR MORE YARDS

By Titans/Oilers—Never Happened

By Opponents—Never Happened

RUSHING PLAY OF 50 OR MORE YARDS

By Titans—Derrick Henry (66 yards) at Baltimore, 1/11/20 (W)

By Opponents—Never Happened

THREE TOUCHDOWNS RUSHING

By Titans/Oilers—Never Happened

By Opponents—Never Happened

TWO TOUCHDOWNS RUSHING

By Titans—Steve McNair at Oakland, 1/19/03 (L)

By Opponents—Antowain Smith vs. Buffalo, 1/8/00 (W)

INDIVIDUAL PASSING (PLAYOFFS)

400 YARDS PASSING

By Titans/Oilers—Never Happened

By Opponents—Kurt Warner (414 yards) vs. St. Louis, 1/30/00 (L)

300 YARDS PASSING

By Titans—Steve McNair (338 yards) vs. Pittsburgh, 1/11/03 (W)

By Opponents—Lamar Jackson (365 yards), at Baltimore, 1/11/20 (W)

CONSECUTIVE 300-YARD PASSING GAMES Playoffs:

By Titans/Oilers—Never Happened

TOW ITTO

POSTSEASON: THE LAST TIME THE TENNESSEE TITANS ...

FIVE TOUCHDOWN PASSES

By Titans/Oilers—Never Happened

By Opponents-Daryle Lamonica (6) at Oakland, 12/21/69 (L)

FOUR TOUCHDOWN PASSES

By Titans—Never in Titans era (since 1999)

By Oilers—Warren Moon at Buffalo. 1/3/93 (L)

By Opponents—Frank Reich at Buffalo. 1/3/93

50 OR MORE PASS ATTEMPTS

By Titans—Never in Titans era (since 1999)

By Oilers-Warren Moon (50 att) at Buffalo,

By Opponents-Lamar Jackson (59 att), at Baltimore, 1/11/20 (W)

40 OR MORE PASS ATTEMPTS

By Titans—Kerry Collins (42 att) vs. Baltimore, 1/10/09 (L)

By Opponents-Lamar Jackson (59 att), at Baltimore, 1/11/20 (W)

30 OR MORE COMPLETIONS

By Titans—Never in Titans era (since 1999)

By Oilers— Warren Moon (32 comp) vs. Kansas City, 1/16/94 (L)

By Opponents-Lamar Jackson (31 comp), at Baltimore, 1/11/20 (W)

NO SACKS ALLOWED

By Titans—at Baltimore, 1/3/04 (W)

By Opponents—at New England, 1/4/20 (W)

COMPLETION OF 80 OR MORE YARDS

By Titans/Oilers—Never Happened

By Opponents—Never Happened

COMPLETION OF 50 OR MORE YARDS

By Titans—Never in Titans era (since 1999)

By Oilers- Dan Pastorini (71 yards) at New England, 12/31/78 (L)

By Opponents-Patrick Mahomes (60 yards), at Kansas City, 1/19/20 (L)

INDIVIDUAL RECEIVING (PLAYOFFS)

200 YARDS RECEIVING

By Titans/Oilers—Never Happened

By Opponents—Never Happened

150 YARDS RECEIVING

By Titans/Oilers—Never Happened

By Opponents—Isaac Bruce (162 yards) vs. St. Louis, 1/30/00 (L)

100 YARDS RECEIVING

By Titans-Justin Gage (135 yards) vs. Baltimore, 1/10/09 (L)

By Opponents-Sammy Watkins (114 yards), at Kansas City, 1/19/20 (L)

CONSECUTIVE 100-YARD RECEIVING GAMES

By Titans—Never in Titans era (since 1999)

By Oilers—Ernest Givins at Denver (111 yards), 1/4/92 (L), at Buffalo (117 yards), 1/3/93 (L)

10 OR MORE RECEPTIONS

By Titans—Justin Gage (11 rec.) vs. Baltimore, 1/10/09 (L)

By Opponents-Danny Amendola (11 rec.) at New England, 1/13/18 (L)

RECEPTION OF 80 OR MORE YARDS

By Titans/Oilers—Never Happened

By Opponents—Never Happened

RECEPTION OF 50 OR MORE YARDS

By Titans—Never in Titans era (since 1999)

By Oilers- Ken Burrough (71 yards) at New England, 12/31/78 (L)

By Opponents-Sammy Watkins (60 yards), at Kansas City, 1/19/20 (L)

THREE TOUCHDOWN RECEPTIONS

By Titans/Oilers—Never Happened

By Opponents—Andre Reed at Buffalo, 1/3/93

TWO TOUCHDOWN RECEPTIONS

By Titans/Oilers—Corey Davis at New England, 1/13/18 (L)

By Opponents-Tyreek Hill, at Kansas City, 1/19/20 (L)

COMBINED OFFENSIVE PERFORMANCES BY **TEAMMATES (PLAYOFFS)**

100-YARD RUSHER AND 100-YARD RECEIVER **IN A GAME**

By Titans/Oilers—Never Happened

By Opponents—Lamar Jackson (143 rush.) and Marquis Brown (126 rec.), at Baltimore, 1/11/20 (W)

100-YARD RUSHER, 100-YARD RECEIVER AND 300-YARD PASSER IN A GAME

By Titans/Oilers—Never Happened

By Opponents-Lamar Jackson (143 rush.), Lamar Jackson (365 pass.) and Marquis Brown (126 rec.), at Baltimore, 1/11/20 (W)

300-YARD PASSER AND 100-YARD RECEIVER IN A GAME

By Titans—Steve McNair (338 pass.) and Frank Wycheck (123 rec.) vs. Pittsburgh, 1/11/03 (W)

By Opponents—Lamar Jackson (365 pass.) and Marquis Brown (126 rec.), at Baltimore, 1/11/20 (W)

100-YARD RUSHER AND 300-YARD PASSER IN A GAME

By Titans/Oilers—Never Happened

By Opponents—Lamar Jackson (143 rush. and 365 pass.), at Baltimore, 1/11/20 (W)

Page 90 of 100

TWO 100-YARD RUSHERS IN A GAME

By Titans/Oilers—Never Happened

By Opponents—Hewritt Dixon (144 yards) and Pete Banaszak (116 yards) at Oakland, 12/31/67

TWO 100-YARD RECEIVERS IN A GAME

By Titans—Never in Titans era (since 1999)

By Oilers-Mike Barber (112 yards) and Ken Burrough (103 yards) at Miami, 12/24/78 (W)

By Opponents—Chris Chambers (121 yards) and Vincent Jackson (114 yards) at San Diego, 1/6/08 (L)

INDIVIDUAL DEFENSE (PLAYOFFS)

INTERCEPTION RETURNED FOR TOUCHDOWN

By Titans-Logan Ryan (9 yards) at New England, 1/4/20 (W)

By Opponents-Will Demps (56 yards), at Baltimore, 1/3/04 (W)

FUMBLE RETURNED FOR TOUCHDOWN

By Titans/Oilers—Never Happened

By Opponents—Never Happened

SAFETY SCORED

By Titans—Josh Evans and Jason Fisk (sacked Mark Brunell), at Jacksonville, 1/23/00 (W)

By Opponents- Dan Pastorini ran out of the End Zone, at Miami, 12/24/78 (W)

THREE INTERCEPTIONS

By Titans—Never in Titans era (since 1999)

By Oilers-Vernon Perry (4*) at San Diego, 12/29/79 (W)

By Opponents—Never Happened

TWO INTERCEPTIONS

By Titans—Never in Titans era (since 1999)

By Oilers-Bubba McDowell vs. N.Y. Jets, 12/29/91 (W)

By Opponents—Johnny Robinson vs. Dallas Texans, 12/23/62 (L)

THREE SACKS

By Titans—Never in Titans era (since 1999)

By Oilers-Andy Dorris vs. Denver, 12/23/79 (W)

By Opponents-Willie McGinest at New England, 1/10/04 (L)



LAST TIME IN A SEASON THE TITANS ...

TEAM OFFENSE

Ranked 1st in Overall Offense — 1990

Ranked 1st in Rushing Offense — 1967 (AFL)

Ranked 1st in Passing Offense — 1992

TEAM DEFENSE

Ranked 1st in Overall Defense — 2000

Ranked 1st in Rushing Defense — 2003

Ranked 1st in Passing Defense — 2000

GAMES WON (REGULAR SEASON)

10 Wins — 2008 (13-3)

11 Wins — 2008 (13-3)

12 Wins — 2008 (13-3) **13 Wins** — 2008 (13-3)

ADVANCED IN PLAYOFFS

Wild Card Round — 2019

Divisional Round — 2019

Conference Championship — 2019

Super Bowl — 1999

RUSHING

1,000 Yards — **Derrick Henry** (1,540), 2019

1,500 Yards — Derrick Henry (1,540), 2019

2,000 Yards — Chris Johnson (2,006), 2009

300 Attempts — Derrick Henry (303), 2019

400 Attempts — Eddie George (403), 2000

10 Touchdowns — Derrick Henry (16), 2019

15 Touchdowns — Derrick Henry (16), 2019

PASSING

3,000 Yards — Marcus Mariota (3,232), 2017

3,500 Yards — Matt Hasselbeck (3,571), 2011

4,000 Yards — Warren Moon (4,690), 1991

400 Attempts — Marcus Mariota (453), 2017

500 Attempts — Matt Hasselbeck (518), 2011

600 Attempts — Warren Moon (655), 1991

20 Touchdowns — Ryan Tannehill (22), 2019

30 Touchdowns — Warren Moon (33), 1990

90.0 Passer Rating — Ryan Tannehill (117.5), 2019 **100.0 Passer Rating — Ryan Tannehill** (117.5), 2019

RECEIVING

80 Receptions — Delanie Walker (94), 2015

90 Receptions — Delanie Walker (94), 2015

100 Receptions — Haywood Jeffires (100), 1991

1,000 Yards — **A.J. Brown** (1,051), 2019

1,500 Yards — Charlie Hennigan (1,546), 1964

10 Touchdowns — Drew Bennett (11), 2004

15 Touchdowns — Bill Groman (17), 1961

SCORING

100 Points — Derrick Henry (108), 2019

110 Points — Ryan Succop (136), 2017

120 Points — Ryan Succop (136), 2017

130 Points — Ryan Succop (136), 2017 30 Field Goals — Ryan Succop (35), 2017

35 Field Goals — Ryan Succop (35), 2017

10 Touchdowns — Derrick Henry (18), 2019

15 Touchdowns — Derrick Henry (18), 2019

DEFENSE

7 Interceptions — Kevin Byard (8), 2017

8 Interceptions — Kevin Byard (8), 2017

9 Interceptions — Mike Reinfeldt (12), 1979

10 Interceptions — Mike Reinfeldt (12), 1979

10 Sacks — Brian Orakpo (10.5), 2016

12 Sacks — Jason Babin (12.5), 2010 **14 Sacks** — Jevon Kearse (14.5), 1999

150 Tackles — Wesley Woodyard (172), 2017

175 Tackles — Keith Bulluck (180), 2002

200 Tackles — Gregg Bingham (212), 1980

TITANS RECORDS AT A GLANCE

Team record holders in major statistical categories

SCORING

Points (Game) — 30 by Billy Cannon (5 TDs) at N.Y. Titans, 12/10/61 Points (Season) — 136 by Al Del Greco, 1998; by Ryan Succop, 2017

Points (Career) — 1,060 by Al Del Greco, 1991-00

Touchdowns (Game) — 5 by Billy Cannon at N.Y. Titans, 12/10/61

Touchdowns (Season) — 19 by Earl Campbell, 1979

Touchdowns (Career) — 74 by Eddie George, 1996-03

Field Goals (Game) — 8 by Rob Bironas at Hou., 10/21/07

Field Goals (Season) — 36 by Al Del Greco, 1998

Field Goals (Career) — 246 by Al Del Greco, 1991-00

RUSHING

Rushing Yards (Game) — 238 by Derrick Henry vs. Jax, 12/6/18

Rushing Yards (Season) — 2,006 by Chris Johnson, 2009

Rushing Yards (Career) — 10,009 by Eddie George, 1996-03

Rushing Touchdowns (Game) — 4 by Earl Campbell vs. Mia., 11/20/78;

Lorenzo White vs. Cle., 12/9/90; Derrick Henry vs. Jax, 12/6/18 Rushing Touchdowns (Season) — 19 by Earl Campbell, 1979

Rushing Touchdowns (Career) — 73 by Earl Campbell, 1978-84

PASSING

Passing Yards (Game) — 527 by Warren Moon at K.C., 12/16/90

Passing Yards (Season) — 4,690 by Warren Moon, 1991

Passing Yards (Career) — 33,685 by Warren Moon, 1984-93

Passing Touchdowns (Game) — 7 by George Blanda vs. N.Y. Titans,

11/19/61

Passing Touchdowns (Season) — 36 by George Blanda, 1961

Passing Touchdowns (Career) — 196 by Warren Moon, 1984-93

Passer Rating (Game) — 158.3 by Chris Chandler at Cin., 9/24/95

Passer Rating (Season) — 117.5 by Ryan Tannehill, 2019

Passer Rating (Career) — 90.5 by Marcus Mariota, 2015-19

RECEIVING

Receptions (Game) — 13 (three times, last by Drew Bennett at Oak., (12/19/04)

Receptions (Season) — 101 by Charlie Hennigan, 1964

Receptions (Career) — 542 by Ernest Givins, 1986-94

Receiving Yards (Game) — 272 by Charlie Hennigan at Bos., 10/13/61

Receiving Yards (Season) — 1,746 by Charlie Hennigan, 1961

Receiving Yards (Career) — 7,935 by Ernest Givins, 1986-94

Receiving Touchdowns (Game) — 3 (17 times, last by Kenny Britt vs.

Phi., 10/24/10)

Receiving Touchdowns (Season) — 17 by Bill Groman, 1961

Receiving Touchdowns (Career) — 51 by Charlie Hennigan, 1960-66

PUNTING

Punts (Game) — 11 (twice by Rich Camarillo, last at Pit., 12/3/95)

Punts (Season) — 96 by Rich Camarillo, 1994

Punts (Career) — 861 by Craig Hentrich, 1998-09

PUNT RETURNS

Punt Return Yards (Game) — 160 by Darius Reynaud vs. Jax., 12/30/12 Punt Return Average (Season) — 15.4 by Billy Johnson, 1977

Punt Return Average (Career) — 13.2 by Billy Johnson, 1974-80

KICKOFF RETURNS

Kickoff Return Yards (Game) — 240 by Bobby Jancik at Oak.,

Kickoff Return Average (Season) — 31.7 by Darius Jennings, 2018 Kickoff Return Average (Career) — 26.5 by Bobby Jancik, 1962-67

INTERCEPTIONS

Interceptions (Game) — 3 (nine times, last by Kevin Byard at Cle., 10/22/17)

Interceptions (Season) — 12 by Freddy Glick, 1963; by Mike Reinfeldt, 1979

Interceptions (Career) — 45 by Jim Norton, 1960-68

SACKS

Sacks (Game) — 4 (five times, last by William Fuller vs. Pit., 11/28/93)

Sacks (Season) — 17 by Elvin Bethea, 1973

Sacks (Career) — 105 by Elvin Bethea, 1968-83

Page 92 of 100

			TI	ENN	ESSI	EE T	ITAN	S 2	020	PAI	RTICI	PAT	ION	CHA	ART					
	9/14	9/20	9/27	10/4	10/11	10/18	11/1	11/8	11/12	11/22	11/29	12/6	12/131	2/19-2	012/27	1/3	l	Seasor	Totals	
Player	@Den	Jax	@Min	Pit	Buf	Hou	@Cin	Chi	Ind	@Bal	@Ind	Cle	@Jax	Det	@GB	@Hou		GS	DNP	_IA_
Bates, Daren Batson, Cameron																	0	0 0	0	0 0
Beasley Jr., Vic																	ő	0	0	1
Blasingame, Khar																	1	0	0	0
Brewer, Aaron																	1	0	0	0
Brinkley, Beau Brown, A.J																	1 1	0 1	0	0 0
Brown, Jayon																		1	0	0
Butler, Malcolm																	1	1	0	0
Byard, Kevin																	1	11	0	0
Clowney, Jadeved																	1 1	1 0	0	0 0
Compton, Will Correa, Kamalei .																		0	0	0
Crawford, Jack																	1	Ö	Ö	0
Cruikshank, Dane																	0	0	0	0
Davis II, Jamal																	0	0	0	0
Davis, Corey Davis, Nate																		1 1	0	0 0
Dickerson, Matt																	1	Ö	Ö	0
Douglas, Jamil																	0	0	0	1
Dzubnar, Nick																	1	0	0	0
Evans, Darrynton Evans, Rashaan.																	0	0 1	0	1 0
Firkser, Anthony .																	1	Ó	0	0
Fulton, Kristian																	1	0	0	0
Gostkowski, Step																	1	0	0	0
Henry, Derrick Hollister, Cody																	1 1	1 0	0	0 0
Hooker, Amani																	Ι'n	0	0	0
Hudson, Tommy.																	0	0	0	0
Humphries, Adam																	1	0	0	0
Jackson, Adoree' Jackson, Chris																	0	0 1	0	0 0
Jones, Ben																	Ι'n	1	0	0
Jones, DaQuan	NT																1	1	0	0
Joseph, Johnatha																	1	1	0	0
Kalu, Joshua Kelly, Dennis																	1 1	0 1	0	0
Kemp, Brandon																	ľ	0	0	0
Kern, Brett																	1	0	0	0
Landry III, Harold																	1	1	0	0
Lewan, Taylor Long Jr., David																	1 1	1 0	0 0	0
Mack, Isaiah																	1	0	0	0
McCann, Tucker.	PS																0	0	0	0
McKinney, Anthor	-																0	0	0	0
McNichols, Jerem Milton, Chris																	1 1	0 0	0	0 0
Munyer, Daniel																		0	0	0
Murchison, Larrel	IA																0	0	0	1
Orr, Kareem																	0	0	0	0
Perry, Senorise Pruitt, MyCole																	1 1	0 1	0	0 0
Quessenberry, Da																	ľ	Ó	0	0
Ray, Wyatt	PS																0	0	0	0
Raymond, Kalif																	1	0	0	0
Roberson, Derick Saffold III, Rodge																	0	0 1	0	1 0
Sambrailo, Ty																	1	Ó	0	0
Siemian, Trevor .																	0	0	0	0
Simmons, Jeffery																	1	1	0	0
Smith, Jonnu Smith, Kobe																	1 0	1 0	0	0
Smith, Tye																	1	0	0	0
Swaim, Geoff																	0	0	0	1
Tannehill, Ryan											-			-			1	1	0	0
Tart, Teair Vaccaro, Kenny .																	0	0 1	0	0 0
Westbrook-Ikhine, N																	0	0	0	1
Wilson, Isaiah																	0	0	0	0
Woodside, Logan	. DNP						-	_						_			0	0	1	0
Starters indicated	bv posi	tion (C)B. RB. I	ILB. etc	c.): P =	plaved	but did	not sta	art: DNI	⊃ = acti	ve but c	lid not	plav: IA	= inac	tive for	game: I	PS =	practice	sauad:	PS-I =

Starters indicated by position (QB, RB, ILB, etc.); P = played but did not start; DNP = active but did not play; IA = inactive for game; PS = practice squad; PS-I = practice squad injured reserve; X = not on roster; IR = injured reserve; SUS = reserve/suspended; NFI = non-football injury; PUP = physically unable to perform; R/O = reserve/opt-out; R/C = reserve/COVID-19

August 26

TENNESSEE TITANS 2020 TRANSACTIONS

	TENNESSEE TITANS
January 20	Signed DE AMANI BLEDSOE, RB DALYN DAWKINS, LB NIGEL HARRIS, TE PARKER HESSE, C DANIEL MUNYER, CB KAREEM ORR, OL DAVID QUESSENBERRY, WR TREVION THOMPSON, RB SHAUN WILSON and QB LOGAN WOODSIDE to future contracts
January 21	Signed OLB JOSH SMITH to a future contract
January 23	Signed CB KENNETH DURDEN to a future contract
January 30	Hired ANTHONY MIDGET as secondary coach
February 3	Signed TE COLE HERDMAN to a future contract
February 6	Hired JIM HASLETT as inside linebackers coach; elevated RYAN CROW to assistant special teams coach, MATT EDWARDS to defensive assistant and SCOTT BOOKER to safeties coach
February 24	Hired ZAK KUHR as defensive quality control
March 11	Terminated vested veteran CB CHRIS MILTON
March 12	Signed free agent CB CHRIS MILTON ; terminated vested veterans RB DION LEWIS and OLB CAMERON WAKE
March 13	Terminated vested veteran K RYAN SUCCOP; terminated vested veteran TE DELANIE WALKER with failed physical
March 16	Designated RB DERRICK HENRY as the Franchise Player
March 19	Traded DT JURRELL CASEY to the Denver Broncos for their 2020 seventh-round selection (237th overall)
March 21	Signed unrestricted free agent T DENNIS KELLY
March 24	Signed unrestricted free agent TE MYCOLE PRUITT
March 25	Signed free agent T TY SAMBRAILO
March 26	Signed unrestricted free agent LB NICK DZUBNAR
March 31	Signed unrestricted free agent OLB VIC BEASLEY JR.
April 2	Signed RB DERRICK HENRY as the Franchise Player
April 8	Signed unrestricted free agent DL JACK CRAWFORD
April 10	Signed unrestricted free agent OLB KAMALEI CORREA
April 17	Signed free agent OL AVERY GENNESY
April 21	Signed unrestricted free agent CB TYE SMITH
April 23	Drafted T ISAIAH WILSON (first round, 29th overall)
April 24	Drafted CB KRISTIAN FULTON (second round, 61st overall) and RB DARRYNTON EVANS (third round, 93rd overall)
April 25	Drafted DL LARRELL MURCHISON (fifth round, 174th overall) and QB COLE McDONALD (seventh round, 224th overall); traded a 2020 seventh-round pick (237th overall) to the Kansas City Chiefs for their 2021 sixth-round pick; drafted DB CHRIS JACKSON (seventh round, 243rd overall)
April 29	Signed free agent G ZAC KERIN
April 30	Signed free agent RB SENORISE PERRY
May 1	Signed free agent DB IBRAHEIM CAMPBELL
May 6	Signed free agent CB JOHNATHAN JOSEPH
May 7	Signed the following undrafted free agents: C AARON BREWER, LB CALE GARRETT, TE TOMMY HUDSON, LB KHAYLAN KEARSE-THOMAS, T BRANDON KEMP, WR MASON KINSEY, K TUCKER McCANN, T ANTHONY McKINNEY, RB CAMERON SCARLETT, NT KOBE SMITH, DT TEAIR TART, WR NICK WESTBROOK-IKHINE, WR KRISTIAN WILKERSON and WR KYLE WILLIAMS
May 27	Signed fifth-round choice DL LARRELL MURCHISON and seventh-round choice DB CHRIS JACKSON
June 22	Signed seventh-round choice QB COLE McDONALD
July 22	Signed third-round choice RB DARRYNTON EVANS
July 26	Terminated vested veteran G ZAC KERIN; waived DE AMANI BLEDSOE, LB NIGEL HARRIS, TE COLE HERDMAN and WR TREVION THOMPSON; waived RB SHAUN WILSON non-football injury
July 28	Signed second-round choice CB KRISTIAN FULTON; terminated vested veteran OLB JORDAN WILLIAMS; placed LB JAYON BROWN and WR COREY DAVIS on physically unable to perform placed OLB VIC REASLEY IR

physically unable to perform; placed OLB VIC BEASLEY JR.

on reserve/did not report; placed T ANTHONY McKINNEY

	on reserve/voluntary opt-out; placed T ISAIAH WILSON on reserve/COVID-19
August 3	Signed first-round choice T ISAIAH WILSON; activated T ISAIAH WILSON off reserve/COVID-19; signed free agent G ZAC KERIN
August 5	Moved LB JAYON BROWN from physically unable to perform to active roster
August 7	Activated OLB VIC BEASLEY JR. from reserve/did not report; placed DL JACK CRAWFORD on reserve/COVID-19
August 10	Placed OLB JOSH SMITH on reserve/COVID-19
August 11	Placed OLB VIC BEASLEY JR. on non-football injury; waived injured OLB REGGIE GILBERT
August 13	Signed free agent OLB WYATT RAY
August 16	Signed free agent OLB JAMAL DAVIS II
August 17	Moved WR COREY DAVIS from physically unable to perform to active roster
August 19	Waived RB DALYN DAWKINS, TE PARKER HESSE, QB COLE McDONALD and WR KYLE WILLIAMS; signed free agents WR KRISHAWN HOGAN, RB MARCUS MARSHALL, QB TREVOR SIEMIAN and TE GEOFF SWAIM
August 20	Activated DL JACK CRAWFORD off reserve/COVID-19
August 22	Activated OLB JOSH SMITH off reserve/COVID-19; waived OLB JOSH SMITH

	MICHIGHOLS	
ugust 27	Signed free agent LB WILL COMPTON	

September 2 Waived OL AVERY GENNESY; signed free agent DB DOUG MIDDLETON

September 3 Waived K GREG JOSEPH; signed free agent K STEPHEN GOSTKOWSKI

September 5 Activated OLB VIC BEASLEY JR. from non-football injury; terminated vested veterans DB IBRAHEIM CAMPBELL, G ZAC KERIN, DB DOUG MIDDLETON, CB CHRIS MILTON, RB SENORISE PERRY, QB TREVOR SIEMIAN and CB TYE SMITH; waived OLB JAMAL DAVIS II, WR RASHARD DAVIS, CB KENNETH DURDEN, LB CALE GARRETT, WR KRISHAWN HOGAN, TE TOMMY HUDSON, DT JOEY IVIE, T BRANDON KEMP, WR MASON KINSEY, RB MARCUS MARSHALL, K TUCKER McCANN, RB JEREMY McNICHOLS, CB KAREEM ORR, T DAVID QUESSENBERRY, OLB WYATT RAY, NT KOBE SMITH, DT TEAIR TART, OLB D'ANDRE WALKER, WR NICK WESTBROOK-IKHINE and WR KRISTIAN WILKERSON

Waived LB KHAYLAN KEARSE-THOMAS and RB

CAMERON SCARLETT; signed free agent RB JEREMY

September 6 Signed OLB JAMAL DAVIS II, TE TOMMY HUDSON, T BRANDON KEMP, K TUCKER McCANN, RB JEREMY McNICHOLS, CB KAREEM ORR, T DAVID QUESSENBERRY, OLB WYATT RAY, QB TREVOR SIEMIAN, NT KOBE SMITH, CB TYE SMITH, DT TEAIR TART and WR NICK WESTBROOK-IKHINE to the practice squad; placed DB DANE CRUIKSHANK on injured reserve; placed T ISAIAH WILSON on reserve/COVID-19; signed free agents CB CHRIS MILTON and RB SENORISE PERRY

September 7	Waived WR	CAMERON BATSON
-------------	-----------	-----------------------

September 8 Signed free agent OLB JADEVEON CLOWNEY; signed DB CHRIS MILLER to the practice squad; waived OLB REGGIE GILBERT from reserve/injured with an injury settlement

September 9 Signed WR CAMERON BATSON and LB MALIK JEFFERSON to the practice squad

September 13 Released LB MALIK JEFFERSON and DB CHRIS MILLER from the practice squad; signed LB DAREN BATES to the practice squad

September 14 Placed CB ADOREE' JACKSON on injured reserve; signed CB TYE SMITH from the practice squad to the active roster; activated RB JEREMY McNICHOLS and WR NICK WESTBROOK-IKHINE from the practice squad to the active roster standard elevation

TEAM NOTES

GAME PREVIEW

TENNESSEE TITANS UNOFFICIAL DEPTH CHART

Week 2: Titans vs. Jaguars

OFFENSE

WR	84	Corey Davis	16	Cody Hollister		
TE	81	Jonnu Smith	85	MyCole Pruitt	86	Anthony Firkser
					87	Geoff Swaim
LT	77	Taylor Lewan	70	Ty Sambrailo		
LG	76	Rodger Saffold III	52	Daniel Munyer		
С	60	Ben Jones	62	Aaron Brewer		
RG	64	Nate Davis	75	Jamil Douglas		
RT	71	Dennis Kelly	70	Ty Sambrailo		
WR	10	Adam Humphries				
WR	11	A.J. Brown	14	Kalif Raymond		
QB	17	Ryan Tannehill	5	Logan Woodside		
RB	22	Derrick Henry	<u>32</u>	Darrynton Evans	20	Senorise Perry
					41	Khari Blasingame (FB)

DEFENSE

DE	94	Jack Crawford	91	Larrell Murchison		
NT	90	DaQuan Jones	92	Matt Dickerson		
DT	98	Jeffery Simmons	97	Isaiah Mack		
OLB	99	Jadeveon Clowney	44	Vic Beasley Jr.		
ILB	54	Rashaan Evans	53	Will Compton	49	Nick Dzubnar
ILB	55	Jayon Brown	51	David Long Jr.		
OLB	58	Harold Landry III	40	Kamalei Correa	50	Derick Roberson
СВ	33	Johnathan Joseph	<u>35</u>	Chris Jackson	23	Tye Smith
SS	24	Kenny Vaccaro	46	Joshua Kalu		
FS	31	Kevin Byard	37	Amani Hooker		
СВ	21	Malcolm Butler	<u>26</u>	Kristian Fulton	30	Chris Milton

SPECIAL TEAMS

K	3	Stephen Gostkowski	6	Brett Kern
KO	3	Stephen Gostkowski	6	Brett Kern
Р	6	Brett Kern	3	Stephen Gostkowski
Н	6	Brett Kern	17	Ryan Tannehill
PR	14	Kalif Raymond	10	Adam Humphries
KOR	14	Kalif Raymond		
LS	48	Beau Brinkley	60	Ben Jones

As of Sept. 14, 2020

Rookies are underlined

TITANS PRONUNCIATION GUIDE

Kevin BYARD (BY-urd); KAMALEI CORREA (KAH-mah-lay corr-A-uh); JAMIL Douglas (juh-MILL); Nick DZUBNAR (duh-ZOOB-nar); Stephen GOSTKOWSKI (gost-COW-ski); DAQUAN Jones (day-QUAN); Joshua KALU (kuh-LOO); Taylor LEWAN (leh-WAHN); SENORISE Perry (suh-NAH-riss); TY SAMBRAILO (sam-BRY-low); JONNU Smith (JAH-new); Ryan TANNEHILL (TAN-uh-hill)

TENNESSEE TITANS ROSTER BY EXPERIENCE

K CB
Р
G
LS DL C T QB
S
CB OLB LB DL T

6TH YEAR	
Vic Beasley Jr.	OLB
Nick Dzubnar	LB
Adam Humphries	WR
Senorise Perry	RB
Ty Sambrailo	Т
Geoff Swaim	TE
5TH YEAR	

Geoff Swaim	TE
5TH YEAR	
Kevin Byard	S
Kamalei Correa	OLB
Derrick Henry	RB
Chris Milton	CB
MyCole Pruitt	TE
Tye Smith	СВ
4TH YEAR	
Jayon Brown	IB

4TH YEAR	
Jayon Brown	LB
Corey Davis	WR
Adoree' Jackson (IR)	CB
Jonnu Smith	TE

ROUND 4 Player

Amani Hooker

<u>3RD YEAR</u>	
Dane Cruikshank (IR)	DB
Matt Dickerson	DE
Jamil Douglas	G
Rashaan Evans	LB
Anthony Firkser	TE
Cody Hollister	WR
Harold Landry III	OLB
Daniel Munyer	С
Kalif Raymond	WR

<u>2ND YEAR</u>	
Khari Blasingame	FB/RB
A.J. Brown	WR
Nate Davis	OL
Amani Hooker	DB
Joshua Kalu	DB
David Long Jr.	LB
Isaiah Mack	DT
Derick Roberson	OLB
Jeffery Simmons	DL

<u>1ST YEAR</u>	
Logan Woodside	QB

ROOKIE DRAFT PICKS

ROOKIE FREE AGENTS

Aaron Brewer	C
Anthony McKinney (R/Opt-Out)	Т

As of Sept. 14, 2020

TENNESSEE TITANS ROSTER BY DRAFT ROUNI

Pos.

DB

Year

2019

ROUND 1		
Player	Pos.	Year
Isaiah Wilson (R/COVID)	Т	2020
Jeffery Simmons	DL	2019
Rashaan Evans	LB	2018
Corey Davis	WR	2017
Adoree' Jackson (IR)	CB	2017
Vic Beasley Jr.	OLB	2015 (Atl)
Jadeveon Clowney	OLB	2014 (Hou)
Taylor Lewan	T	2014
Kenny Vaccaro	S	2013 (NO)
Ryan Tannehill	QB	2012 (Mia)
Johnathan Joseph	CB	2006 (Cin)
ROUND 2 Player	Pos.	Year
Kristian Fulton	СВ	2020
A.J. Brown	WR	2019
Harold Landry III	OLB	2018
Kamalei Correa	OLB	2016 (Bal)
Derrick Henry	RB	2016
Ty Sambrailo	Т	2015 (Den)
Rodger Saffold III	G	2010 (StL)
ROUND 3	_	` '
Trate Barrie		
*		
Kevin Byard	5	2016
Player Darrynton Evans Nate Davis Jonnu Smith Kevin Byard	Pos. RB OL TE S	Year 2020 2019 2017 2016

Jamil Douglas	G	2015 (Mia)
DaQuan Jones	DL	2014
Ben Jones	С	2012 (Hou)
Stephen Gostkowski	K	2006 (NE)
ROUND 5		
Player	Pos.	Year
Larrell Murchison	DL	2020
Dane Cruikshank (IR)	DB	2018
Jayon Brown	LB	2017
MyCole Pruitt	TE	2015 (Min)
Tye Smith	CB	2015 (Sea)
Jack Crawford	DL	2012 (Oak)
Dennis Kelly	G/T	2012 (Phi)
ROUND 6		
Player	Pos.	Year
David Long Jr.	LB	2019
ROUND 7		
Player	Pos.	Year
Chris Jackson	DB	2020
Logan Woodside	QB	2018 (Cin)
Geoff Swaim	TE	2015 (Dal)

II.O.O.II.O		
UNDRAFTED		
<u>Player</u>	Pos.	Year
Aaron Brewer	С	2020
Anthony McKinney (R/Opt-Ou	ut)T	2020
Khari Blasingame	FB/RB	2019 (Min)
Isaiah Mack	DT	2019
Derick Roberson	OLB	2019
Matt Dickerson	DE	2018
Joshua Kalu	DB	2018
Cody Hollister	WR	2018 (NE)
Anthony Firkser	TE	2017 (NYJ)
Chris Milton	CB	2016 (Ind)
Kalif Raymond	WR	2016 (Den)
Nick Dzubnar	LB	2015 (SD)
Adam Humphries	WR	2015 (TB)
Daniel Munyer	С	2015 (KC)
Malcolm Butler	CB	2014 (NE)
Senorise Perry	RB	2014 (Chi)
Will Compton	LB	2013 (Was)
Beau Brinkley	LS	2012
Brett Kern	Р	2008 (Den)

As of Sept. 14, 2020

Page 96 of 100

		HOW	THE TEN	INESSEE TITANS WER	E BUIL1	
YEAR	DR	AFTEES (18)	FRE	EE AGENTS (31)	TRA	ADES/WAIVERS (4)
2020	CB RB DL DB	Kristian Fulton (2) Darrynton Evans (3) Larrell Murchison (5) Chris Jackson (7b)	T LB OLB DL CB C TE LB K CB RB	Ty Sambrailo (FA) Nick Dzubnar (UFA-LAC) Vic Beasley Jr. (UFA-ATL) Jack Crawford (UFA-ATL) Johnathan Joseph (FA) Aaron Brewer (FA) Geoff Swaim (FA) Will Compton (FA) Stephen Gostkowski (FA) Chris Milton (FA) Senorise Perry (FA)		
2019	DL WR OL DB LB	Jeffery Simmons (1) A.J. Brown (2) Nate Davis (3) Amani Hooker (4) David Long Jr. (6)	WR G QB DT OLB WR FB/R C	Adam Humphries (UFA-TB) Rodger Saffold III (UFA-LAR) Logan Woodside (FA) Isaiah Mack (FA) Derick Roberson (FA) Cody Hollister (FA) BKhari Blasingame (FA) Daniel Munyer (FA)	QB	Ryan Tannehill (T-MIA)
2018	LB OLB	Rashaan Evans (1) Harold Landry III (2)	CB DE S WR TE DB TE G/C WR	Malcolm Butler (UFA-NE) Matt Dickerson (FA) Kenny Vaccaro (FA) Cameron Batson (FA) Anthony Firkser (FA) Joshua Kalu (FA) MyCole Pruitt (FA) Jamil Douglas (FA) Khalif Raymond (FA)	OLB	Kamalei Correa (T-BAL)
2017	WR TE LB	Corey Davis (1a) Jonnu Smith (3b) Jayon Brown (5)	СВ	Tye Smith (FA)		
2016	RB S	Derrick Henry (2c) Kevin Byard (3)	С	Ben Jones (UFA-HOU)	Т	Dennis Kelly (T-PHI)
2014	T DL	Taylor Lewan (1) DaQuan Jones (4a)				
2012			LS	Beau Brinkley (FA)		
2009					Р	Brett Kern (W-DEN)

Reserve/COVID-19: T Isaiah Wilson (D1-2020)

Reserve/Injured: DB Dane Cruikshank (D5-2018); CB Adoree' Jackson (D1-2017)

Reserve/Voluntary Opt-Out: T Anthony McKinney (FA-2020)

As of Sept. 14, 2020

		TEN	NESS	EE TI	TANS PO	ISITI	ONAL ROSTER	- OFFENSE	
OLIAI	RTERBACKS (2)								
17	Tannehill, Ryan	QB	6-4	217	7/27/88	9	Texas A&M	Big Spring, Texas	T (MIA)-'19
5	Woodside, Logan	QB	6-1	213	1/27/95	1	Toledo	Frankfort, Ky.	FA-'19
3	Woodside, Logan	QD	0-1	210	1/2//95	'	Toledo	i ialikioit, ity.	1 A- 19
RUNI	NING BACKS (4)								
41	Blasingame, Khari	FB/RB	6-0	233	7/1/96	2	Vanderbilt	New Market, Ala.	FA-'19
32	Evans, Darrynton	RB	5-10	203	7/9/98	R	Appalachian State	Oak Hill, Fla.	D3-'20
22	Henry, Derrick	RB	6-3	247	1/4/94	5	Alabama	Yulee, Fla.	D2c-'16
20	Perry, Senorise	RB	6-0	210	9/19/91	6	Louisville	Summerville, Ga.	FA-'20
WIDE	RECEIVERS (6)								
13	Batson, Cameron	WR	5-8	175	12/20/95	3	Texas Tech	Oklahoma City, Okla.	FA-'18
11	Brown, A.J.	WR	6-1	226	6/30/97	2	Mississippi	Starkville, Miss.	D2-'19
84	Davis, Corey	WR	6-3	209	1/11/95	4	Western Michigan	Wheaton, III.	D1a-'17
16	Hollister, Cody	WR	6-4	216	11/18/93	3	Arkansas	Bend, Ore.	FA-'19
10	Humphries, Adam	WR	5-11	195	6/24/93	6	Clemson	Spartanburg, S.C.	UFA (TB)-'19
14	Raymond, Kalif	WR	5-8	182	8/8/94	3	Holy Cross	Lawrenceville, Ga.	FA-'18
					5,5,5 .	Ü	, c.ess		.,
	<u>T ENDS (4)</u>								
86	Firkser, Anthony	TE	6-2	246	2/19/95	3	Harvard	Manalapan, N.J.	FA-'18
85	Pruitt, MyCole	TE	6-2	245	3/24/92	5	Southern Illinois	South Bend, Ind.	FA-'18
81	Smith, Jonnu	TE	6-3	248	8/22/95	4	Florida International	Ocala, Fla.	D3b-'17
87	Swaim, Geoff	TE	6-4	260	9/16/93	6	Texas	Chico, Calif.	FA-'20
CEN1	TERS (3)								
62	Brewer, Aaron	С	6-1	274	10/28/97	R	Texas State	Dallas, Texas	FA-'20
60	Jones, Ben	С	6-3	308	7/2/89	9	Georgia	Brent, Ala.	UFA (HOU)-'16
52	Munyer, Daniel	С	6-1	305	3/4/92	3	Colorado	Harbor City, Calif.	FA-'19
GUAI	RDS (3)								
64	Davis, Nate	OL	6-3	316	9/23/96	2	Charlotte	Ashburn, Va.	D3-'19
75	Douglas, Jamil	G/C	6-4	309	2/28/92	3	Arizona State	Cypress, Calif.	FA-'18
76	Saffold III, Rodger	G	6-5	325	6/6/88	11	Indiana	Bedford, Ohio	UFA (LAR)-'19
TACK	(LES (3)								
71	Kelly, Dennis	Т	6-8	321	1/16/90	9	Purdue	Chicago Heights, III.	T (PHI)-'16
77	Lewan, Taylor	Т	6-7	309	7/22/91	7	Michigan	Cave Creek, Ariz.	D1-'14
70	Sambrailo, Ty	T	6-5	311	3/10/92	6	Colorado State	Watsonville, Calif.	FA-'20
	-	-			.,	-		, , , , , , , , , , , , , , , , , , , ,	
	G SNAPPER (1)								
48	Brinkley, Beau	LS	6-4	260	1/25/90	9	Missouri	Kearney, Mo.	FA-'12
PLAC	CEKICKERS (1)								
3	Gostkowski, Stephen	K	6-1	215	1/28/84	15	Memphis	Madison, Miss.	FA-'20
-	.,					-	'	,	-

Week 2: Titans vs. Jaguars

As of Sept. 14, 2020

TENNESSEE TITANS POSITIONAL ROSTER - DEFENSE

					IIAIIO I		DITAL ROOTER		
DEFE	ENSIVE LINEMEN (6)								
94	Crawford, Jack	DL	6-5	274	9/7/88	9	Penn State	London, United Kingdom	UFA (ATL)-'20
92	Dickerson, Matt	DE	6-5	292	11/9/95	3	UCLA	San Mateo, Calif.	FA-'18
90	Jones, DaQuan	DL	6-4	322	12/27/91	7	Penn State	Johnson City, N.Y.	D4a-'14
97	Mack, Isaiah	DT	6-1	299	3/19/96	2	Chattanooga	Tunnel Hill, Ga.	FA-'19
91	Murchison, Larrell	DL	6-2	297	4/24/97	R	North Carolina State	Elizabethtown, N.C.	D5-'20
98	Simmons, Jeffery	DL	6-4	305	7/28/97	2	Mississippi State	Macon, Miss.	D1-'19
LINE	BACKERS (9)								
44	Beasley Jr., Vic	OLB	6-3	246	7/8/92	6	Clemson	Adairsville, Ga.	UFA (ATL)-'20
55	Brown, Jayon	LB	6-0	226	2/26/95	4	UCLA	Long Beach, Calif.	D5-'17
53	Compton, Will	LB	6-1	235	9/19/89	7	Nebraska	Bonne Terre, Mo.	FA-'20
40	Correa, Kamalei	OLB	6-3	241	4/27/94	5	Boise State	Honolulu, Hawaii	T (BAL)-'18
49	Dzubnar, Nick	LB	6-1	240	8/15/91	6	Cal Poly-San Luis Obispo	Mission Viejo, Calif.	UFA (LAC)-'20
54	Evans, Rashaan	LB	6-2	232	11/8/95	3	Alabama	Auburn, Ala.	D1-'18
58	Landry III, Harold	OLB	6-2	252	6/5/96	3	Boston College	Spring Lake, N.C.	D2-'18
51	Long Jr., David	LB	5-11	227	10/12/96	2	West Virginia	Cincinnati, Ohio	D6-'19
50	Roberson, Derick	OLB	6-3	250	11/15/95	2	Sam Houston State	San Antonio, Texas	FA-'19
CORI	NERBACKS (6)								
21	Butler, Malcolm	CB	5-11	190	3/2/90	7	West Alabama	Vicksburg, Miss.	UFA (NE)-'18
26	Fulton, Kristian	CB	5-11	197	9/3/98	R	Louisiana State	New Orleans, La.	D2-'20
35	Jackson, Chris	DB	5-10	193	4/13/98	R	Marshall	Tallahassee, Fla.	D7b-'20
33	Joseph, Johnathan	CB	5-11	186	4/16/84	15	South Carolina	Rock Hill, S.C.	FA-'20
30	Milton, Chris	CB	5-11	190	9/15/92	5	Georgia Tech	Folkston, Ga.	W (IND)-'19
23	Smith, Tye	СВ	6-0	195	5/3/93	5	Towson	Raleigh, N.C.	FA-'17
SAFE	ETIES (4)								
31	Byard, Kevin	S	5-11	212	8/17/93	5	Middle Tennessee State	Lithonia, Ga.	D3-'16
37	Hooker, Amani	DB	5-11	210	6/14/98	2	Iowa	Minneapolis, Minn.	D4-'19
46	Kalu, Joshua	DB	6-0	203	8/28/95	2	Nebraska	Houston, Texas	FA-'18
24	Vaccaro, Kenny	S	6-0	214	2/15/91	8	Texas	Brownwood, Texas	FA-'18
PUNT	ΓERS (1)								
6	Kern, Brett	Р	6-2	214	2/17/86	13	Toledo	Grand Island, N.Y.	W (DEN)-'09

As of Sept. 14, 2020

GAME PREVIEW

TEAM NOTES

PLAYER NOTES

,	TENNESSEE TITANS ALPHABETICAL ROSTER									
NO.	NAME December 15 Vice	POS.	HT.	WT.	BIRTHDATE	EXP.	COLLEGE	HOMETOWN	ACQUIRED	
44 41	Beasley Jr., Vic Blasingame, Khari	OLB FB/RB	6-3 6-0	246 233	7/8/92 7/1/96	6 2	Clemson Vanderbilt	Adairsville, Ga. New Market, Ala.	UFA (ATL)-'20 FA-'19	
62	Brewer, Aaron	C C	6-1	233 274	10/28/97	R	Texas State	Dallas, Texas	FA-19 FA-'20	
48	Brinkley, Beau	LS	6-4	260	1/25/90	9	Missouri	Kearney, Mo.	FA-'12	
11	Brown, A.J.	WR	6-1	226	6/30/97	2	Mississippi	Starkville, Miss.	D2-'19	
55	Brown, Jayon	LB	6-0	226	2/26/95	4	UCLA	Long Beach, Calif.	D5-'17	
21	Butler, Malcolm	CB	5-11	190	3/2/90	7	West Alabama	Vicksburg, Miss.	UFA (NE)-'18	
31	Byard, Kevin	S	5-11	212	8/17/93	5	Middle Tennessee State	Lithonia, Ga.	D3-'16	
99	Clowney, Jadeveon	OLB	6-5	255	2/14/93	7	South Carolina	Rock Hill, S.C.	FA-'20	
53	Compton, Will	LB	6-1	235	9/19/89	7	Nebraska	Bonne Terre, Mo.	FA-'20	
40 94	Correa, Kamalei Crawford, Jack	OLB DL	6-3 6-5	241 274	4/27/94 9/7/88	5 9	Boise State Penn State	Honolulu, Hawaii London, United Kingdom	T (BAL)-'18	
94 84	Davis, Corey	WR	6-3	209	1/11/95	4	Western Michigan	Wheaton, III.	UFA (ATL)-'20 D1a-'17	
64	Davis, Corey Davis, Nate	OL	6-3	316	9/23/96	2	Charlotte	Ashburn, Va.	D3-'19	
92	Dickerson, Matt	DE	6-5	292	11/9/95	3	UCLA	San Mateo, Calif.	FA-'18	
75	Douglas, Jamil	G/C	6-4	309	2/28/92	3	Arizona State	Cypress, Calif.	FA-'18	
49	Dzubnar, Nick	LB	6-1	240	8/15/91	6	Cal Poly - San Luis Obispo	Mission Viejo, Calif.	UFA (LAC)-'20	
32	Evans, Darrynton	RB	5-10	203	7/9/98	R	Appalachian State	Oak Hill, Fla.	D3-'20	
54	Evans, Rashaan	LB	6-2	232	11/8/95	3	Alabama	Auburn, Ala.	D1-'18	
86	Firkser, Anthony	TE	6-2	246	2/19/95	3	Harvard	Manalapan, N.J.	FA-'18	
26	Fulton, Kristian	CB	5-11	197	9/3/98	R	Louisiana State	New Orleans, La.	D2-'20	
3	Gostkowski, Stephen	K	6-1	215	1/28/84	15	Memphis	Madison, Miss.	FA-'20	
22	Henry, Derrick	RB	6-3	247	1/4/94	5	Alabama	Yulee, Fla.	D2c-'16	
16	Hollister, Cody	WR	6-4	216	11/18/93	3	Arkansas	Bend, Ore.	FA-'19	
37	Hooker, Amani	DB	5-11	210	6/14/98	2	lowa	Minneapolis, Minn.	D4-'19	
10	Humphries, Adam	WR	5-11	195	6/24/93	6	Clemson	Spartanburg, S.C.	UFA (TB)-'19	
35	Jackson, Chris	DB	5-10	193	4/13/98	R	Marshall	Tallahassee, Fla.	D7b-'20	
60	Jones, Ben	С	6-3	308	7/2/89	9	Georgia	Brent, Ala.	UFA (HOU)-'16	
90 33	Jones, DaQuan Joseph, Johnathan	DL CB	6-4 5-11	322 186	12/27/91 4/16/84	7 15	Penn State South Carolina	Johnson City, N.Y. Rock Hill, S.C.	D4a-'14 FA-'20	
46	Kalu, Joshua	DB	6-0	203	8/28/95	2	Nebraska	Houston, Texas	FA-'18	
71	Kelly, Dennis	T	6-8	321	1/16/90	9	Purdue	Chicago Heights, III.	T (PHI)-'16	
6	Kern, Brett	P	6-2	214	2/17/86	13	Toledo	Grand Island, N.Y.	W (DEN)-'09	
58	Landry III, Harold	OLB	6-2	252	6/5/96	3	Boston College	Spring Lake, N.C.	D2-'18	
77	Lewan, Taylor	T	6-7	309	7/22/91	7	Michigan	Cave Creek, Ariz.	D1-'14	
51	Long Jr., David	LB	5-11	227	10/12/96	2	West Virginia	Cincinnati, Ohio	D6-'19	
97	Mack, Isaiah	DT	6-1	299	3/19/96	2	Chattanooga	Tunnel Hill, Ga.	FA-'19	
30	Milton, Chris	CB	5-11	190	9/15/92	5	Georgia Tech	Folkston, Ga.	W (IND)-'19	
52	Munyer, Daniel	С	6-1	305	3/4/92	3	Colorado	Harbor City, Calif.	FA-'19	
91	Murchison, Larrell	DL	6-2	297	4/24/97	R	North Carolina State	Elizabethtown, N.C.	D5-'20	
20	Perry, Senorise	RB	6-0	210	9/19/91	6	Louisville	Summerville, Ga.	FA-'20	
85	Pruitt, MyCole	TE	6-2	245	3/24/92	5	Southern Illinois	South Bend, Ind.	FA-'18	
14	Raymond, Kalif	WR	5-8	182	8/8/94	3	Holy Cross	Lawrenceville, Ga.	FA-'18	
50	Roberson, Derick	OLB	6-3	250	11/15/95	2	Sam Houston State	San Antonio, Texas	FA-'19	
76	Saffold III, Rodger	G	6-5	325	6/6/88	11	Indiana	Bedford, Ohio	UFA (LAR)-'19	
70 98	Sambrailo, Ty	T DL	6-5 6-4	311 305	3/10/92 7/28/97	6 2	Colorado State Mississippi State	Watsonville, Calif. Macon, Miss.	FA-'20 D1-'19	
96 81	Simmons, Jeffery Smith, Jonnu	TE	6-3	248	8/22/95	4	Florida International	Ocala, Fla.	D3b-'17	
23	Smith, Tye	CB	6-0	195	5/3/93	5	Towson	Raleigh, N.C.	FA-'17	
87	Swaim, Geoff	TE	6-4	260	9/16/93	6	Texas	Chico, Calif.	FA-'20	
17	Tannehill, Ryan	QB	6-4	217	7/27/88	9	Texas A&M	Big Spring, Texas	T (MIA)-'19	
24	Vaccaro, Kenny	S	6-0	214	2/15/91	8	Texas	Brownwood, Texas	FA-'18	
5	Woodside, Logan	QB	6-1	213	1/27/95	1	Toledo	Frankfort, Ky.	FA-'19	
PRA	CTICE SQUAD (14):							÷		
56	Bates, Daren	LB	5-11	225	11/27/90	8	Auburn	Olive Branch, Miss.	FA-'20	
13	Batson, Cameron	WR	5-8	175	12/20/95	3	Texas Tech	Oklahoma City, Okla.	FA-'18	
59	Davis II, Jamal	OLB	6-4	240	7/9/95	1	Akron	Canton, Ohio	FA-'20	
89	Hudson, Tommy	TE	6-3	255	2/22/97	R	Arizona State	San Jose, Calif.	FA-'20	
66	Kemp, Brandon		6-6	317	1/18/97	R	Valdosta State	Atlanta, Ga.	FA-'20	
7	McCann, Tucker	K	6-0	218	11/10/97	R	Missouri	O'Fallon, III.	FA-'20	
28	McNichols, Jeremy	RB CB	5-9 5-11	205	12/26/95	1	Boise State	Santa Margarita, Calif.	FA-'20	
36	Orr, Kareem	CB	5-11	195	1/2/97	1 2	Chattanooga San Jose State	Chattanooga, Tenn.	FA-'19 FA-'18	
72 57	Quessenberry, David Ray, Wyatt	OL OLB	6-5 6-3	310 255	8/24/90 10/24/96	1	Boston College	La Jolla, Calif. Boca Raton, Fla.	FA-18 FA-'20	
4	Siemian, Trevor	QB	6-3	220	12/26/91	6	Northwestern	Windermere, Fla.	FA-'20	
73	Smith, Kobe	NT	6-2	312	6/23/98	R	South Carolina	Lawrenceville, Ga.	FA-'20	
78	Tart, Teair	DT	6-2	304	2/28/97	R	Florida International	Philadelphia, Pa.	FA-'20	
15	Westbrook-Ikhine, Nick	WR	6-2	211	3/21/97	R	Indiana	Lake Mary, Fla.	FA-'20	
	ERVE/COVID-19 (1):					•		.,,	-	
79	Wilson, Isaiah	T	6-6	350	2/12/99	R	Georgia	Brooklyn, N.Y.	D1-'20	
	ERVE/INJURED (2):						-	• •		
29	Cruikshank, Dane	DB	6-1	209	4/27/95	3	Arizona	Chino Hills, Calif.	D5-'18	
25	Jackson, Adoree'	CB	5-11	185	9/18/95	4	Southern California	East St. Louis, III.	D1b-'17	
	ERVE/VOLUNTARY OPT-	. ,								
61	McKinney, Anthony	T	6-7	316	10/25/97	R	Texas Christian	Rockford, III.	FA-'20	

Active Roster Count: 53 As of Sept. 14, 2020

HEAD COACH: MIKE VRABEL

ASSISTANT COACHES: ARTHUR SMITH (offensive coordinator), CRAIG AUKERMAN (special teams), BRIAN BELL (strength and conditioning assistant), SCOTT BOOKER (safeties), SHANE BOWEN (outside linebackers), KEITH CARTER (offensive line), RYAN CROW (assistant special teams), TONY DEWS (running backs), TODD DOWNING (tight ends), MATT EDWARDS (defensive assistant), MONDRAY GEE (strength and conditioning assistant), JIM HASLETT (inside linebackers), CHANDLER HENLEY (quality control), ZAK KUHR (defensive quality control), ANTHONY MIDGET (secondary), ROB MOORE (wide receivers), PAT O'HARA (quarterbacks), FRANK PIRAINO (strength and conditioning), LUKE STECKEL (offensive assistant), MIKE SULLIVAN (assistant offensive line), TERRELL WILLIAMS (defensive line)

				TENNE	SSEE		ANS NUMERICAL	RUSTER	
Ο.	NAME	POS.	HT.	WT.	AGE	EXP.	COLLEGE	HOMETOWN	ACQUIRED
	Stephen Gostkowski	K	6-1	215	36	15	Memphis	Madison, Miss.	FA-'20
	Logan Woodside	QB	6-1	213	25	1	Toledo	Frankfort, Ky.	FA-'19
	Brett Kern	Р	6-2	214	34	13	Toledo	Grand Island, N.Y.	W (DEN)-'09
	Adam Humphries	WR	5-11	195	27	6	Clemson	Spartanburg, S.C.	UFA (TB)-'19
	A.J. Brown	WR	6-1	226	23	2	Mississippi	Starkville, Miss.	D2-'19
1	Kalif Raymond	WR	5-8	182	26	3	Holy Cross	Lawrenceville, Ga.	FA-'18
6	Cody Hollister	WR	6-4	216	26	3	Arkansas	Bend, Ore.	FA-'19
	Ryan Tannehill	QB	6-4	217	32	9	Texas A&M	Big Spring, Texas	T (MIA)-'19
)	Senorise Perry	RB	6-0	210	28	6	Louisville	Summerville, Ga.	FA-'20
	Malcolm Butler	CB	5-11	190	30	7	West Alabama	Vicksburg, Miss.	UFA (NE)-'18
	Derrick Henry	RB	6-3	247	26	5	Alabama	Yulee, Fla.	D2c-'16
3	Tye Smith	СВ	6-0	195	27	5	Towson	Raleigh, N.C.	FA-'17
	Kenny Vaccaro	S	6-0	214	29	8	Texas	Brownwood, Texas	FA-'18
	Kristian Fulton	СВ	5-11	197	22	R	Louisiana State	New Orleans, La.	D2-'20
	Chris Milton	СВ	5-11	190	27	5	Georgia Tech	Folkston, Ga.	W (IND)-'19
	Kevin Byard	S	5-11	212	27	5	Middle Tennessee State	Lithonia, Ga.	D3-'16
	Darrynton Evans	RB	5-10	203	22	R	Appalachian State	Oak Hill, Fla.	D3-'20
	Johnathan Joseph	CB	5-11	186	36	15	South Carolina	Rock Hill, S.C.	FA-'20
	Chris Jackson	DB	5-10	193	22	R	Marshall	Tallahassee, Fla.	D7b-'20
	Amani Hooker	DB	5-11	210	22	2	Iowa	Minneapolis, Minn.	D4-'19
	Kamalei Correa	OLB	6-3	241	26	5	Boise State	Honolulu, Hawaii	T (BAL)-'18
	Khari Blasingame	FB/RB	6-0	233	24	2	Vanderbilt	New Market, Ala.	FA-'19
	Vic Beasley Jr.	OLB	6-3	246	28	6	Clemson	Adairsville, Ga.	UFA (ATL)-'20
	Joshua Kalu	DB	6-0	203	25	2	Nebraska	Houston, Texas	FA-'18
	Beau Brinkley	LS	6-4	260	30	9	Missouri	Kearney, Mo.	FA-'12
	Nick Dzubnar	LB	6-1	240	29	6	Cal Poly - San Luis Obispo	Mission Viejo, Calif.	UFA (LAC)-'20
	Derick Roberson	OLB	6-3	250	24	2	Sam Houston State	San Antonio, Texas	FA-'19
	David Long Jr.	LB	5-11	227	23	2	West Virginia	Cincinnati, Ohio	D6-'19
	Daniel Munyer	С	6-1	305	28	3	Colorado	Harbor City, Calif.	FA-'19
	Will Compton	LB	6-1	235	30	7	Nebraska	Bonne Terre, Mo.	FA-'20
	Rashaan Evans	LB	6-2	232	24	3	Alabama	Auburn, Ala.	D1-'18
	Jayon Brown	LB	6-0	226	25	4	UCLA	Long Beach, Calif.	D5-'17
	Harold Landry III	OLB	6-2	252	24	3	Boston College	Spring Lake, N.C.	D2-'18
	Ben Jones	C	6-3	308	31	9	Georgia	Brent, Ala.	UFA (HOU)-'16
	Aaron Brewer	C	6-1	274	22	R	Texas State	Dallas, Texas	FA-'20
	Nate Davis	OL	6-3	316	23	2	Charlotte	Ashburn, Va.	D3-'19
	Ty Sambrailo	T	6-5	311	28	6	Colorado State	Watsonville, Calif.	FA-'20
	Dennis Kelly	†	6-8	321	30	9	Purdue	Chicago Heights, III.	T (PHI)-'16
		G/C	6-4	309	28	3	Arizona State		FA-'18
	Jamil Douglas							Cypress, Calif.	
<u>. </u>	Rodger Saffold III	G	6-5	325	32	11	Indiana	Bedford, Ohio	UFA (LAR)-'19
•	Taylor Lewan	T	6-7	309	29	7	Michigan	Cave Creek, Ariz.	D1-'14
	Jonnu Smith	TE	6-3	248	25	4	Florida International	Ocala, Fla.	D3b-'17
	Corey Davis	WR	6-3	209	25	4	Western Michigan	Wheaton, III.	D1a-'17
	MyCole Pruitt	TE	6-2	245	28	5	Southern Illinois	South Bend, Ind.	FA-'18
<u>. </u>	Anthony Firkser	TE	6-2	246	25	3	Harvard	Manalapan, N.J.	FA-'18
	Geoff Swaim	TE	6-4	260	26	6	Texas	Chico, Calif.	FA-'20
	DaQuan Jones	DL	6-4	322	28	7	Penn State	Johnson City, N.Y.	D4a-'14
	Larrell Murchison	DL	6-2	297	23	R	North Carolina State	Elizabethtown, N.C.	D5-'20
	Matt Dickerson	DE	6-5	292	24	3	UCLA	San Mateo, Calif.	FA-'18
	Jack Crawford	DL	6-5	274	32	9	Penn State	London, United Kingdom	UFA (ATL)-'20
Ī	Isaiah Mack	DT	6-1	299	24	2	Chattanooga	Tunnel Hill, Ga.	FA-'19
	Jeffery Simmons	DL	6-4	305	23	2	Mississippi State	Macon, Miss.	D1-'19
	Jadeveon Clowney	OLB	6-5	255	27	7	South Carolina	Rock Hill, S.C.	FA-'20
RΑ	CTICE SQUAD (14):								
	Trevor Siemian	QB	6-3	220	28	6	Northwestern	Windermere, Fla.	FA-'20
	Tucker McCann	K	6-0	218	22	R	Missouri	O'Fallon, III.	FA-'20
	Cameron Batson	WR	5-8	175	24	3	Texas Tech	Oklahoma City, Okla.	FA-'18
	Nick Westbrook-Ikhine	WR	6-2	211	23	R	Indiana	Lake Mary, Fla.	FA-'20
	Jeremy McNichols	RB	5-9	205	24	1	Boise State	Santa Margarita, Calif.	FA-'20
	Kareem Orr	СВ	5-11	195	23	1	Chattanooga	Chattanooga, Tenn.	FA-'19
	Daren Bates	LB	5-11	225	29	8	Auburn	Olive Branch, Miss.	FA-'20
	Wyatt Ray	OLB	6-3	255	23	1	Boston College	Boca Raton, Fla.	FA-'20
	Jamal Davis II	OLB	6-4	240	25	1	Akron	Canton, Ohio	FA-'20
	Brandon Kemp	T	6-6	317	23	Ŕ	Valdosta State	Atlanta, Ga.	FA-'20
	David Quessenberry	OL	6-5	305	30	2	San Jose State	La Jolla, Calif.	FA-'18
	Kobe Smith	NT	6-2	312	22	R	South Carolina	Lawrenceville, Ga.	FA-'20
	Teair Tart	DT	6-2	304	23	R	Florida International	Philadelphia, Pa.	FA-'20
		TE	6-2 6-3		23 23	R R	Arizona State		
	Tommy Hudson	1 =	0-3	255	23	ĸ	Alizulia State	San Jose, Calif.	FA-'20
	ERVE/COVID-19 (1):	_	6.0	0.50	04	_	Coordia	December N.V	D4 200
	Isaiah Wilson	T	6-6	350	21	R	Georgia	Brooklyn, N.Y.	D1-'20
	ERVE/INJURED (2):								
	Adoree' Jackson	CB	5-10	186	24	4	Southern California	East St. Louis, III.	D1b-'17
	Dane Cruikshank	DB	6-1	209	25	3	Arizona	Chino Hills, Calif.	D5-'18
	EDVENIOLINITA DV OD	T-OUT (1)							
S	ERVE/VOLUNTARY OP Anthony McKinney	T (1,).	6-7	316	22	R	Texas Christian	Rockford, III.	FA-'20

Active Roster Count: 53 As of Sept. 14, 2020

HEAD COACH: MIKE VRABEL

ASSISTANT COACHES: ARTHUR SMITH (offensive coordinator), CRAIG AUKERMAN (special teams), BRIAN BELL (strength and conditioning assistant), SCOTT BOOKER (safeties), SHANE BOWEN (outside linebackers), KEITH CARTER (offensive line), RYAN CROW (assistant special teams), TONY DEWS (running backs), TODD DOWNING (tight ends), MATT EDWARDS (defensive assistant), MONDRAY GEE (strength and conditioning assistant), JIM HASLETT (inside linebackers), CHANDLER HENLEY (quality control), ZAK KUHR (defensive quality control), ANTHONY MIDGET (secondary), ROB MOORE (wide receivers), PAT O'HARA (quarterbacks), FRANK PIRAINO (strength and conditioning), LUKE STECKEL (offensive assistant), MIKE SULLIVAN (assistant offensive line), TERRELL WILLIAMS (defensive line)